# 2021 Annual Compliance Report

# State of Maine Workers' Compensation Board



January 1, 2021—December 31, 2021

Office of Monitoring, Audit & Enforcement

John Rohde, Esq. Executive Director/Chair

27 State House Station Augusta, Maine 04333-0027 (207) 287-3751

### MAINE WORKERS' COMPENSATION BOARD 2021 ANNUAL COMPLIANCE REPORT

### **Table of Contents**

Section	Page
Executive Summary	1-3
Annual Compliance Summary	4
High Compliance Performers	5
Lost Time First Report Filings	6
Initial Indemnity Payments	7
Initial Memorandum of Payment Filings	8
Initial Indemnity Notice of Controversy Filings	9
Wage Information	10
Utilization Analysis	11
In-State vs.Out-of-State Comparisons	12
Volume by Type of Insurer	13
Compliance by Type of Insurer	14
Entity Overview	15-16
Quarterly and Annual Insurance Group Compliance Charts	17-68

#### **Tables**

#	Title	Page
1	Quarterly Compliance Reports	4
2	Annual Compliance	4
3	Percentage Change Over Time	4
4	Lost Time First Report Filings: Timeliness Distribution	6
5	Lost Time First Report Filings: % of Insurers Above vs. Below 85% Benchmark	6
6	Initial Indemnity Payments: Timeliness Distribution	7
7	Initial Indemnity Payments: % of Insurers Above vs. Below 87% Benchmark	7
8	Initial Memorandum of Payment Filings: Timeliness Distribution	8
9	Initial Memorandum of Payment Filings: % of Insurers Above vs. Below 85% Benchmark	8
10	Initial Indemnity Notice of Controversy Filings: Timeliness Distribution	9
11	Initial Indemnity Notice of Controversy Filings: % of Insurers Above vs. Below 90% Benchmark	9
12	Wage Statement: Timeliness Distribution	10
13	Fringe Benefit Worksheet: Timeliness Distribution	10
14	Utilization Analysis: % of Lost Time First Reports Denied	11
15	Utilization Analysis: % of Claims for Compensation Denied	11

### Charts

#	Title	Page
1	Lost Time First Report Filings: Timeliness Distribution	6
2	Lost Time First Report Filings: % of Insurers Above vs. Below 85% Benchmark	6
3	Lost Time First Report Filings: Compliance Trend	6
4	Initial Indemnity Payments: Timeliness Distribution	7
5	Initial Indemnity Payments: % of Insurers Above vs. Below 87% Benchmark	7
6	Initial Indemnity Payments: Compliance Trend	7
7	Initial Memorandum of Payment Filings: Timeliness Distribution	8
8	Initial Memorandum of Payment Filings: % of Insurers Above vs. Below 85% Benchmark	8
9	Initial Memorandum of Payment Filings: Compliance Trend	8
10	Initial Indemnity Notice of Controversy Filings: Timeliness Distribution	9
11	Initial Indemnity Notice of Controversy Filings: % of Insurers Above vs. Below 90% Benchmark	9
12	Initial Indemnity Notice of Controversy Filings: Compliance Trend	9
13	Wage Statement: Timeliness Distribution	10
14	Fringe Benefit Worksheet: Timeliness Distribution	10
15	Utilization Analysis: Distribution of Lost Time First Reports	11
16	Utilization Analysis: Lost Time First Reports	11
17	Utilization Analysis: Claims for Compensation	11

#	Appendices	Page
Α	Insurance Group Compliance – Lost Time FROI Filings and Initial Indemnity Payments	A1-17
В	Insurance Group Compliance – Initial MOP and Initial Indemnity NOC Filings	B1-17
С	In-State Group Compliance – Lost Time FROI Filings and Initial Indemnity Payments	C1-2
D	In-State Group Compliance – Initial MOP and Initial Indemnity NOC Filings	D1-2
Е	Out-of-State Group Compliance – Lost Time FROI Filings and Initial Indemnity Payments	E1-5
F	Out-of-State Group Compliance – Initial MOP and Initial Indemnity NOC Filings	F1-6
G	Type of Insurer Group Compliance – Lost Time FROI Filings and Initial Indemnity Payments	G1-5
Н	Type of Insurer Group Compliance – Initial MOP and Initial Indemnity NOC Filings	H1-4
I	Insurance Group Compliance -Wage Statements and Fringe Benefit Form Filings	I1-16

On September 13, 2022 the Maine Workers' Compensation Board of Directors approved the 2021 Annual Compliance Report (**January 1, 2021** through **December 31, 2021**). This report represents the efforts of the Office of Monitoring, Audit and Enforcement (MAE Program) and the workers' compensation community.

#### I. HISTORY

In 1997, the Maine Legislature, with the support of Governor Angus S. King, Jr., enacted Public Law 1997, Chapter 486 to establish the Office of Monitoring, Audit, and Enforcement with the goals of: (1) providing timely and reliable data to policymakers; (2) monitoring and auditing payments and filings; and (3) identifying those insurers, self-administered employers, and third-party administrators (collectively "insurers") not complying with minimum standards.

#### II. COMPLIANCE OVERVIEW

The 2021 quarterly compliance in Table 1 represents static results based upon data received by the deadline for each quarter. This 2021 Annual Compliance Report represents static results based upon data received by April 28, 2022.

### A. Lost Time First Report Filings

The Board's benchmark for lost time first report (FROI) filings within 7 days is 85%.

• **Benchmark Not Met.** Seventy-eight percent (78%) of lost time FROI filings were within 7 days.

#### **B.** Initial Indemnity Payments

The Board's benchmark for initial indemnity payments within 14 days is 87%.

• **Benchmark Not Met.** Eighty-four percent (84%) of initial indemnity payments were within 14 days.

#### C. Initial Memorandum of Payment Filings

The Board's benchmark for initial Memorandum of Payment (MOP) filings within 17 days is 85%.

• Benchmark Not Met. Sixty-seven percent (67%) of initial MOP filings were within 17 days.

### D. Initial Indemnity Notice of Controversy Filings

The Board's benchmark for initial indemnity Notice of Controversy (NOC) filings within 14 days is 90%.

• **Benchmark Exceeded.** Ninety-two percent (92%) of initial indemnity NOC filings were within 14 days.

#### E. Wage Information

The Board's benchmark for (WCB-2 and WCB-2b) filings within 30 days of the employer receiving notice or knowledge of incapacity is 75%. This benchmark was implemented on July 1, 2019.

• **Benchmark Not Met.** Sixty-five percent (65%) of wage forms were received within 30 days and sixty-four percent (64%) of fringe benefit forms were received within 30 days.

#### F. Utilization Analysis

Twenty-three percent (23%) of all lost time first reports were denied and forty-three percent (45%) of all claims for compensation were denied.

#### **III. CAVEATS & EXPLANATIONS**

#### A. General

 Question marks ("?") within this report indicate that the insurer did not provide all the data required to measure compliance.

### B. Lost Time First Report Filings

- Compliance with the lost time first report filing obligation exists when the lost time first report is filed (accepted Electronic Data Interchange (EDI) transaction, with or without errors) within 7 days of the employer receiving notice or knowledge of an employee injury that has caused the employee to lose a day's work.
- When a medical only first report was received and later converted to a lost time first report, if the received date minus the date of the employer's notice or knowledge of incapacity was less than zero, the filing was considered compliant.

### C. Initial Indemnity Payments

 Compliance with the Initial Indemnity Payment obligation exists when the check is mailed within the later of: (a) 14 days after the employer's notice or knowledge of incapacity or (b) the first day of compensability plus 6 days.

### D. Initial Memorandum of Payment Filings

• Compliance with the Initial Memorandum of Payment filing obligation exists when the MOP is received within 17 days of the employer's notice or knowledge of incapacity.

#### E. Initial Indemnity Notice of Controversy Filings

Measurement excludes filings submitted with full denial reason codes 3A-3H (No Coverage).

Compliance with the Initial Indemnity Notice of Controversy filing obligation exists when the NOC is filed (accepted EDI transaction, with or without errors) within 14 days of the employer receiving notice or knowledge of the incapacity or death.

#### F. Wage Information

Compliance with this benchmark (WCB-2 and WCB-2b forms) exists when the wage information is filed within 30 days of the employer receiving notice or knowledge of incapacity.

#### **IV. COMPLETED AUDITS**

The Board conducts compliance audits of insurers to ensure that all obligations under the Workers' Compensation Act are met. The functions of the audit program include, but are not limited to: ensuring that all reporting requirements of the Board are met, auditing the timeliness of benefit payments, auditing the accuracy of indemnity payments, evaluating claims-handling techniques, and determining whether claims are unreasonably contested.

The following had audits completed in 2021:

Auditee (alpha order)	Total Penalties
Acuity Insurance	\$500.00
Brotherhood Mutual Insurance	\$200.00
Chubb National Insurance Group	\$20,100.00
Constitution State Services	\$12,300.00
Cottingham & Butler Claims Services	\$0.00
Macy's Retain Holdings, Inc	\$0.00
MEMIC	\$17,450.00
Protective Insurance	\$2,700.00
State of Maine Office of Workers Compensation	\$9,900.00

This 2021 Annual Compliance Report was prepared by the following MAE staff members:

Name	Position	Annual Report Role
Seanna Crasnick	Deputy General Counsel	Editor
Carrie Pomeroy	Management Analyst II	Research & Compilation
Matt Dunn	Management Analyst I	Research & Compilation
Dolores Toothaker	Office Associate II	Administrative Support

# **Annual Compliance Summary**

Table 1 **Quarterly Compliance Reports** 

	Benchmark	First Quarter	Second Quarter	Third Quarter	Fourth Quarter
Lost Time First Report Filings Received within 7 Days	85%	78%	80%	79%	79%
Initial Indemnity Payments Made within 14 Days	87%	84%	84%	84%	86%
Initial Memorandum of Payment Filings Received within 17 Days	85%	67%	64%	67%	69%
Initial Indemnity Notice of Controversy Filings Received within 14 Days	90%	87%	94%	92%	93%
Wage Information (WBC-2) Received with 30 days of an employer's notice of knowledge of a claim for compensation	75%	66%	69%	65%	63%
Wage Information (WCB-2B) Received with 30 days of an employer's notice of knowledge of a claim for compensation	75%	64%	67%	64%	63%

#### Table 2 **Annual Compliance**

	1997[1]	2012	2013	2014	2015	2016	2017	2018	2019	2020	2021
Lost Time First Report Filings Received within 7 Days	37%	85%	85%	84%	83%	83%	83%	83%	82%	82%	78%
<b>Initial Indemnity Payments</b> Made within 14 Days	59%	90%	91%	90%	87%	89%	90%	88%	86%	87%	84%
Initial Memorandum of Payment Filings Received within 17 Days	57%	89%	90%	89%	86%	88%	89%	87%	84%	81%	67%
Initial Indemnity Notice of Controversy Filings Received within 14 Days		95%	95%	94%	94%	93%	93%	94%	94%	94%	92%
Wage Statements Due and Received within 30 Days									*71%	70%	65%
Fringe Benefit Forms Due and Received within 30 Days									*71%	69%	64%

Table 3 **Percentage Over Time** 

	1997[1]	2012	2013	2014	2015	2016	2017	2018	2019	2020	2021
Lost Time First Report Filings Received within 7 Days	0%	132%	133%	128%	126%	126%	127%	125%	122%	123%	111%
Initial Indemnity Payments Made within 14 Days	0%	51%	52%	51%	47%	50%	51%	48%	45%	47%	42%
Initial Memorandum of Payment Filings Received within 17 Days	0%	56%	58%	56%	52%	56%	57%	52%	48%	42%	17%
Initial Indemnity Notice of Controversy Filings Received within 14 Days		4%	4%	2%	3%	1%	1%	3%	3%	2%	0%

<sup>[1]</sup> Based on sample data.
\* Wage/Fringe benchmark started with 3<sup>rd</sup> Qtr. of 2019

### **High Compliance Performers**

Entities large and small have developed the policies, processes and systems necessary to achieve or exceed the benchmark compliance levels relative to form filing, as well as the initial indemnity payments that put money into injured Maine employees' households. The Board wishes to recognize them for their excellence in these areas.

These high-performing entities run the gamut of size, location and organization type, i.e. insurer, TPA, self-insured self-administered employer.

Benchmark Category:	First Report	Initial	Initial MOP	Initial NOC
	Filings	Payments	Filings	Filings

Insurers/TPAs								
Cross Insurance	91%	96%	94%	100%				
Electric Insurance	93%	100%	100%	100%				
Sedgwick Claims Management Services	85%	87%	88%	96%				
Synernet	91%	94%	85%	96%				

Self-Insureds								
Bath Iron Works	96%	100%	97%	92%				
Maine Municipal Association	95%	92%	91%	98%				
Maine School Management Association	93%	94%	94%	97%				
Walmart Claims Services	94%	94%	88%	99%				

#### **Board Benchmarks:**

85% of Lost Time First Report filings received within 7 days

87% of Initial Indemnity Payments made within 14 days

85% of Initial Memorandum of Payment filings received within 17 days

90% of Initial Indemnity Notice of Controversy filings received within 14 days

#### Qualifications:

Must have filed more than one MOP in the year.

Must have filed more than one NOC in the year.

### LOST TIME FIRST REPORT OF INJURY FILINGS

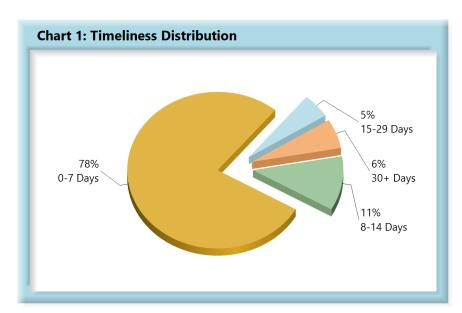
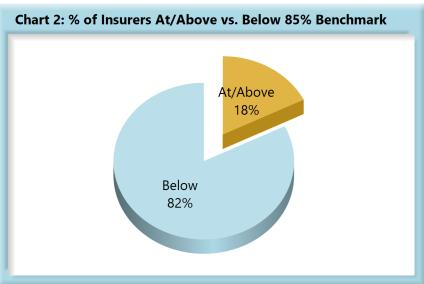
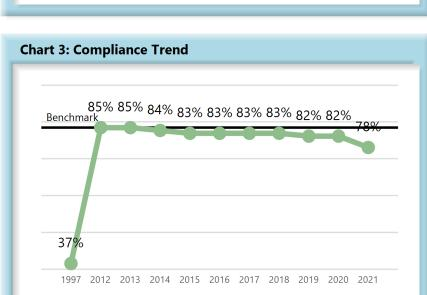


Table 4: Received Within		
0-7 Days	12,313	78%
8-14 Days	1,772	11%
15-29 Days	798	5%
30+ Days	965	6%
? Days	0	0%
Total	15,848	100%

\*The percentages may not always add to 100% due to rounding

Table 5: Above vs.	Below Ber	nchmark
At/Above	15	18%
Below	70	82%
Total	85	100%





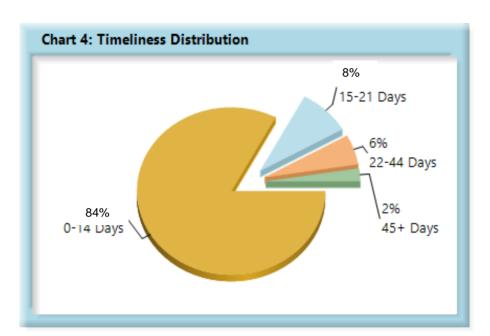
### **Summary**

The Board received 15,848 lost time first reports. This represents 2,783 more reports than in 2020.

The 2021 compliance rate of 78% for lost time first report filings declined 4% from the 2020 compliance rate. As can be seen on Chart 2, 18% of insurers were at or above the benchmark in 2021, a decrease from 2020, which had 23% at or above the benchmark.

Incorrect or unknown employer UIAN numbers continue to be an issue. Accurate UIAN data ensures that claims received at the Board are linked to the appropriate insurance policy and claim administrator in a timely manner, thus reducing workloads for all parties. Attention will continue to be placed on improving this area.

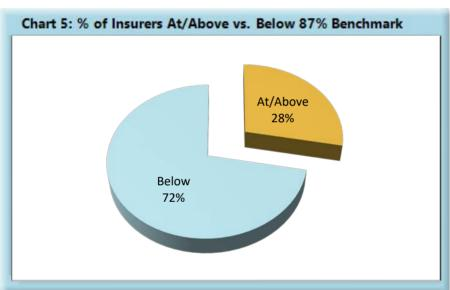
### **INITIAL INDEMNITY PAYMENTS**

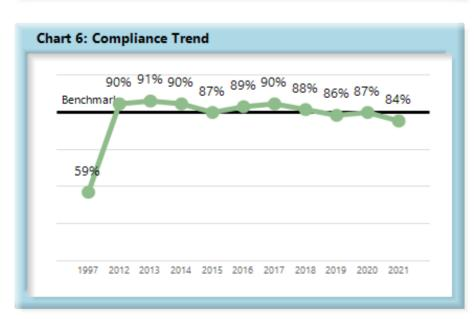


Within	Table 6: Received
3,671 84%	0-14 Days
336 8%	15-21 Days
245 6%	22-44 Days
108 2%	45+ Days
1 0%	? Days
4,361 100%	Total
4,361 10	Total

<sup>\*</sup>The percentages may not always add to 100% due to rounding

Table 7: Above vs Belo	ow Benchn	nark
At/Above	21	28%
Below	54	72%
Total	75	100%





### **Summary**

Injured workers in the State of Maine received a (84%) compliance rate of initial indemnity payments.

Although not at the benchmark in 2021, compliance has improved by 25 points since monitoring began, from 59% to 84%, resulting in Maine households receiving much-needed money on time.

On a broader level, timely initial indemnity payments are a key factor in controlling workers' compensation claim costs.

However, as can be seen in Chart 5, work still remains in this area. Analysis will continue to focus on identifying best practices follwed by those with high compliance rates in order to identify solutions that might help those at the other end of the spectrum to improve their results.

### INITIAL MEMORANDUM OF PAYMENT FILINGS

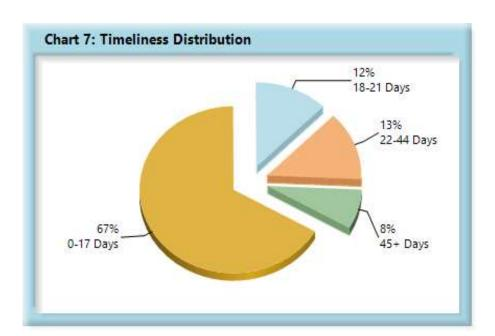
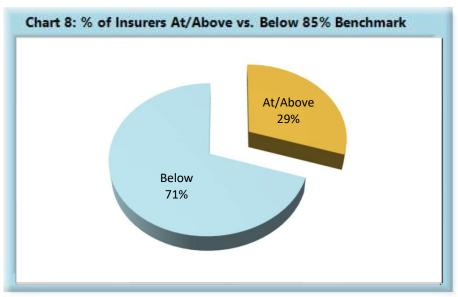


Table 8: Received W	ithin	
0-17 Days	2,903	67%
18-21 Days	543	12%
22-44 Days	581	13%
45+ Days	333	8%
? Days	1	0%
Total	4,361	100%

\*The percentages may not always add to 100% due to rounding

Table 9: Above vs Belov	w Bench	mark
At/Above	22	29%
Below	52	71%
Total	74	100%





### Summary

Studies by the Workers' Compensation Research Institute indicate that proper claims administration and timely payment of claims reduces both the overall cost of claims and also the time required to process a claim through the dispute resolution system.

As can be seen in Chart 7, the benchmark is not being met at an aggregate level, and as Chart 8 indicates, seventy-one percent of all insurers are below benchmark, showing a significant opportunity for improvement going forward.

While a Memorandum of Payment filing does not have the same tangible benefit to the injured employee as the payment itself, it is a key indicator of how well insurers are complying with the administrative requirements of the Act.

### INITIAL INDEMNITY NOTICE OF CONTROVERSY FILINGS

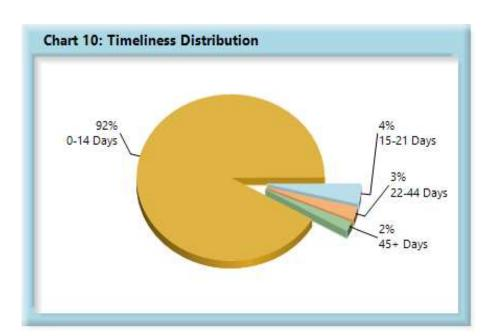
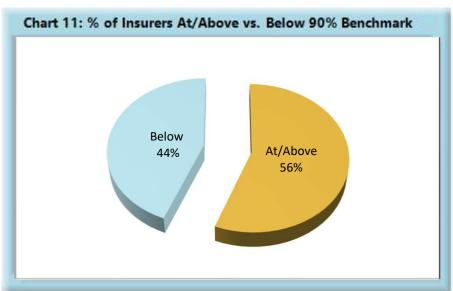


Table 10: Received \	Within	
0-14 Days	3,306	92%
15-21 Days	143	4%
22-44 Days	92	3%
45+ Days	69	2%
? Days	1	0%
Total	3,611	100%

<sup>\*</sup>The percentages may not always add to 100% due to rounding

Table 11: Above vs Be	low Bencl	nmark
At/Above	35	56%
Below	27	44%
Total	62	100%

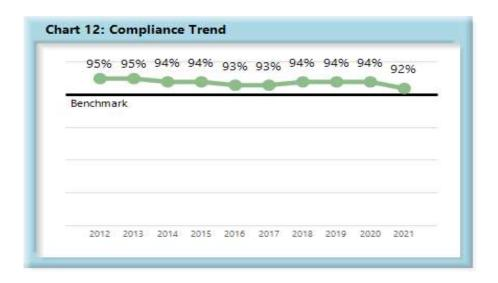


# Summary

The benchmark for the timely filing of the Initial Indemnity Notice of Controversy was changed from 17 to 14 days effective 2007.

In 2021, there was a compliance rate of 92%, exceeding the benchmark. However, this represents a 2% decrease in compliance from 2020.

56% of insurers were at or above benchmark in 2021, down from 58% in 2020.



### **WAGE INFORMATION**

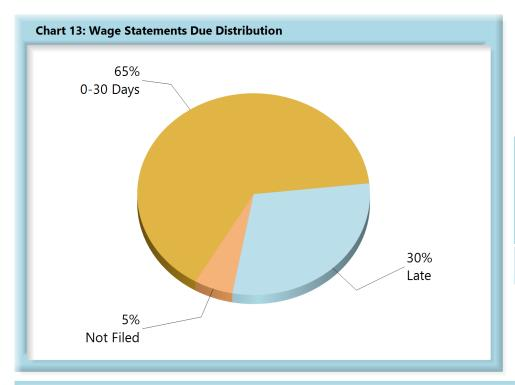


Table 5: Wage Sta	tements [	Due
0-30 Days	6,377	65%
Late	2,912	30%
Not Filed	530	5%
Total	9,819	100%

\*The percentages may not always add to 100% due to rounding

Wage Statement(s) Received: 2,198 (70%) of the 3,130 Wage Statement(s) that were received this quarter were filed timely, 932 (30%) were filed late.

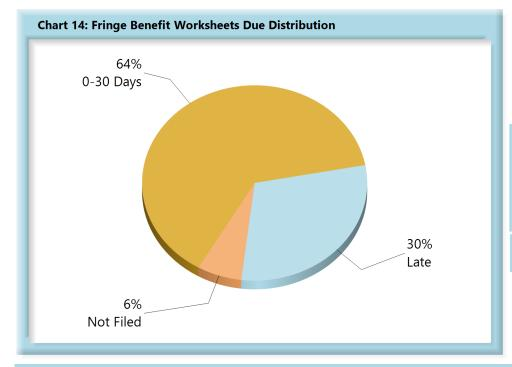


Table 6: Fringe \	Worksheets Due	
0-30 Days	6,257 64	ŀ%
Late	2,931 30	)%
Not Filed	631 6	8%
Total	9,819 100	%

\*The percentages may not always add to 100% due to rounding

**Fringe Benefit Worksheet(s) Received:** 2,164 (71%) of the 3,065 Fringe Benefit Worksheet(s) received this quarter were filed timely, 901 (29%) were filed late.

## **UTILIZATION ANALYSIS**

#### **Summary**

Of the 15,848 lost time First Report filings in 2021, 50% resulted in the employee returning to work within the waiting period. Also, 23% of all lost time First Reports and 45% of all claims for compensation were "denied" in 2021.

The number of initial indemnity NOCs filed by an insurer, contrasted with the number of Initial MOPs filed by the insurer, may be used as one of many claims administration indicators that result in an insurer being referred for audit for possible violations of the Act.

**Chart 15 Distribution of Lost Time First Reports** 

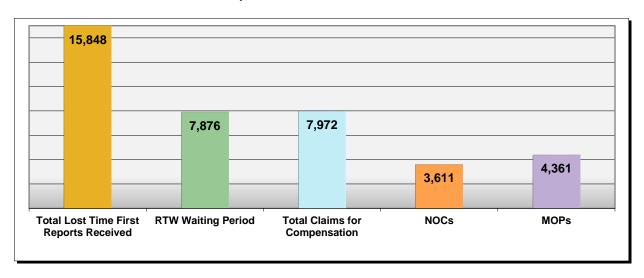


Table 14 % of Lost Time First Reports Denied
(Initial Indemnity NOCs / Lost Time First Reports)

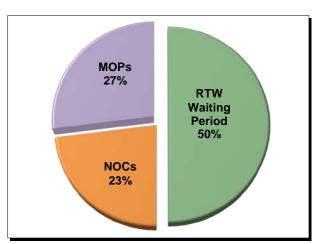
2021	23%
2020	23%
2019	20%

Table 15 % of Claims for Compensation Denied

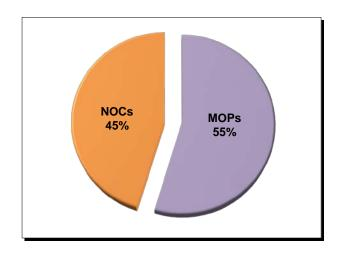
(Initial Indemnity NOCs / Claims for Compensation)

2021	45%
2020	43%
2019	43%

Chart 16 Lost Time First Reports Analysis



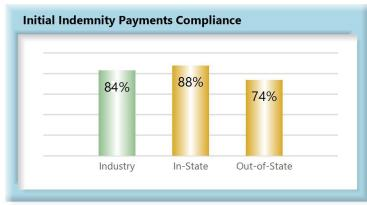
**Chart 17 Claims for Compensation Analysis** 

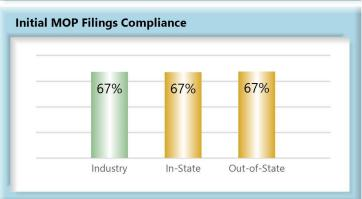


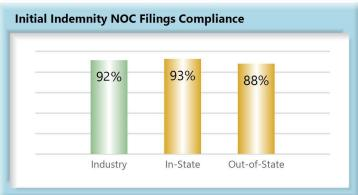
# In-State vs. Out-of-State Comparisons

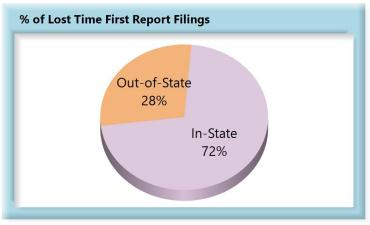
As can be seen in the charts below, In-State insurers out-perform their Out-of-State counterparts in all four benchmarks. In-State insurers also make up roughly two-thirds of all filings.

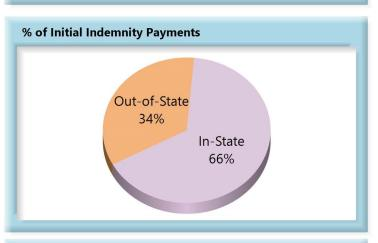


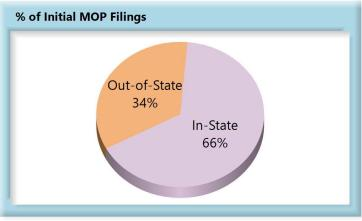


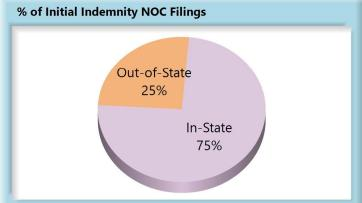




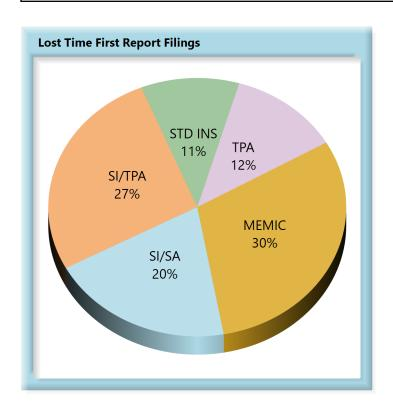


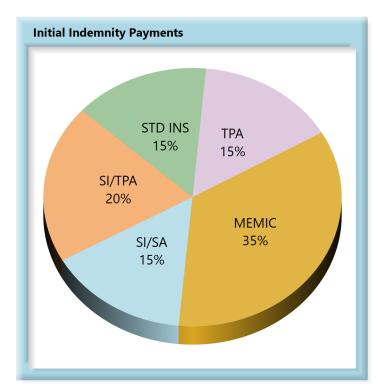





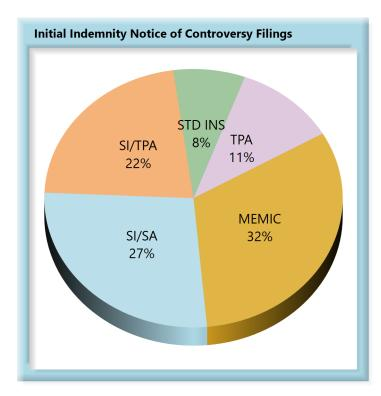


# **Volume by Type of Insurer**









**KEY:** SI/SA Self-Insured, Self-Administered Employer

**SI/TPA** Self-Insured, TPA-Administered Employer


**STD INS** Standard Insurer (excluding MEMIC), Self-Administered

TPA Standard Insurer (excluding MEMIC), TPA-Administered

# **Compliance by Type of Insurer**









**KEY:** SI/SA Self-Insured, Self-Administered Employer

**SI/TPA** Self-Insured, TPA-Administered Employer

STD INS Standard Insurer (excluding MEMIC), Self-Administered

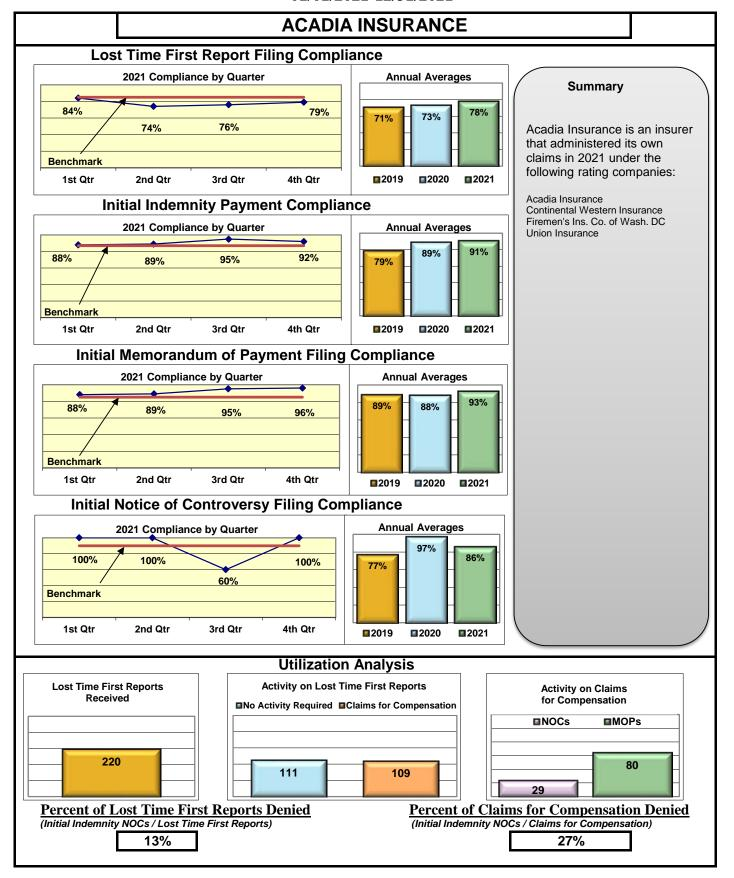
TPA Standard Insurer (excluding MEMIC), TPA-Administered

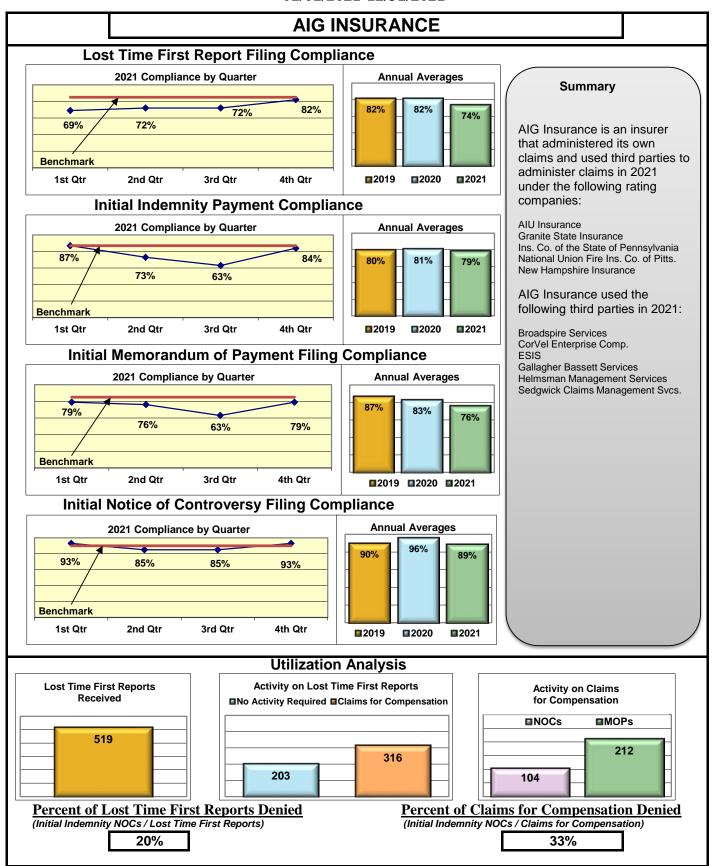
### **ENTITY OVERVIEW**

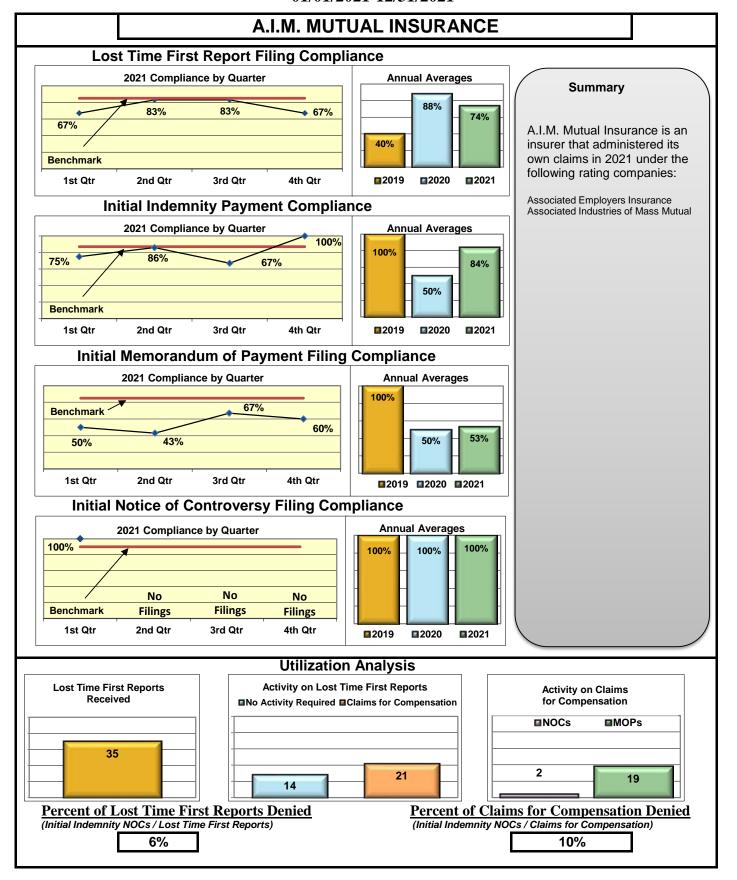
Insurance Group	FROI Compliance Benchmark: 85%	PAY Compliance Benchmark: 87%	MOP Compliance Benchmark: 85%	NOC Compliance Benchmark: 90%
A CARLA INCUIRANCE	700/	0.40/	000/	000/
ACADIA INSURANCE	78%	91%	93%	86%
ACCIDENT FUND INSURANCE*	43%	67%	11%	100%
ACUITY MUTUAL INSURANCE*	50%	67%	67%	No filings
AIG INSURANCE	74%	79%	76%	89%
AIM MUTUAL GROUP	74%	84%	53%	100%
ALLIANZ INSURANCE*	0%	No filings	No filings	No filings
ALTERNATIVE SERVICE CONCEPTS LLC*	0%	No filings	No filings	0%
AMERICAN FINANCIAL GROUP*	71%	100%	67%	50%
AMTRUST INSURANCE*	23%	63%	25%	20%
ARCH INSURANCE	68%	66%	54%	94%
BATH IRON WORKS	96%	100%	97%	92%
BENCHMARK INSURANCE*	0%	0%	0%	No filings
BERKLEY CASUALTY CO*	0%	No filings	No filings	No filings
BERKSHIRE HATHAWAY INSURANCE*	57%	0%	0%	No filings
BROADSPIRE SERVICES	77%	82%	76%	93%
BROTHERHOOD MUTUAL INSURANCE COMPANY*	50%	50%	50%	No filings
CANNON COCHRAN MANAGEMENT SERVICES	70%	75%	56%	79%
CAROLINA CASULTY INSURANCE*	33%	60%	60%	No filings
CHESTERFIELD SERVICES*	33%	100%	100%	No filings
CHUBB INSURANCE	75%	75%	74%	92%
CIANBRO CORPORATION*	100%	0%	100%	100%
CINCINNATI INSURANCE*	22%	75%	75%	50%
CNA INSURANCE	64%	80%	70%	100%
CONSTITUTION STATE SERVICES	25%	82%	59%	No filings
CONTINENTAL INDEMNITY*	50%	0%	No filings	100%
CORVEL ENTERPRISE COMP	62%	63%	51%	87%
COTTINGHAM & BUTLER CLAIMS SERVICES	73%	54%	62%	100%
CROSS INSURANCE	91%	96%	94%	100%
EASTERN ALLIANCE INSURANCE	77%	82%	84%	100%
ELECTRIC INSURANCE	93%	100%	100%	100%
EMPLOYERS HOLDING INSURANCE	56%	86%	100%	100%
ESIS	20%	38%	43%	75%
EVEREST REINS HOLDINGS GROUP*	63%	100%	100%	80%
FAIRFAX FINANCIAL GROUP	56%	67%	67%	100%
FEDERATED MUTUAL INSURANCE	56%	83%	0%	60%
FRANKENMUTH INSURANCE*	0%	100%	50%	No filings
FUTURECOMP	95%	77%	81%	100%
GALLAGHER BASSETT SERVICES	67%	73%	66%	85%
GREAT WEST INSURANCE*	0%	67%	33%	No filings
GUARD INSURANCE	59%	83%	33%	50%
HANNAFORD BROTHERS	81%	79%	77%	88%

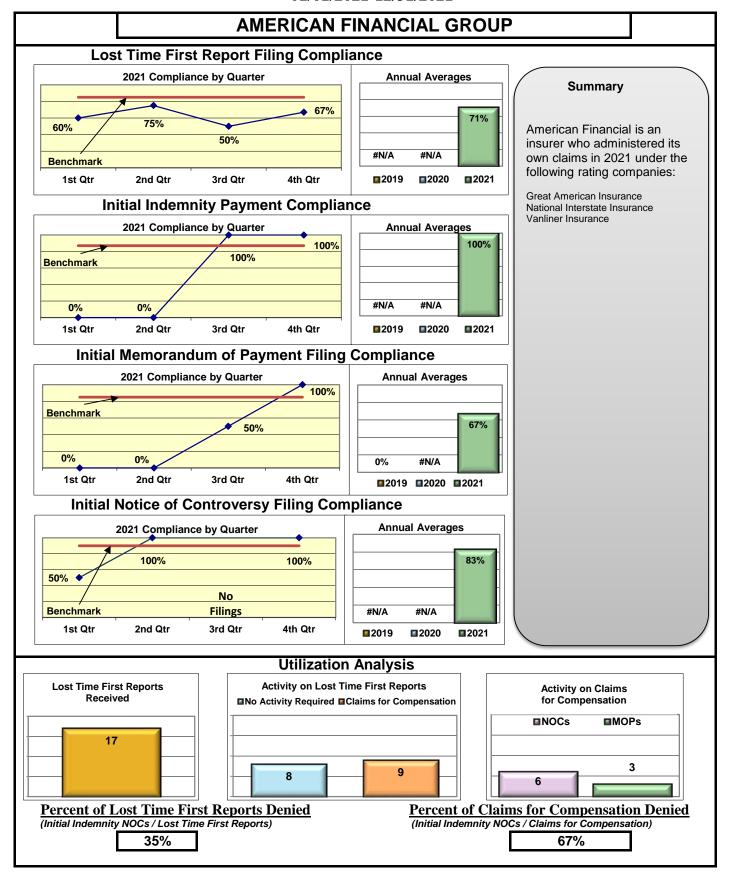
### **ENTITY OVERVIEW**

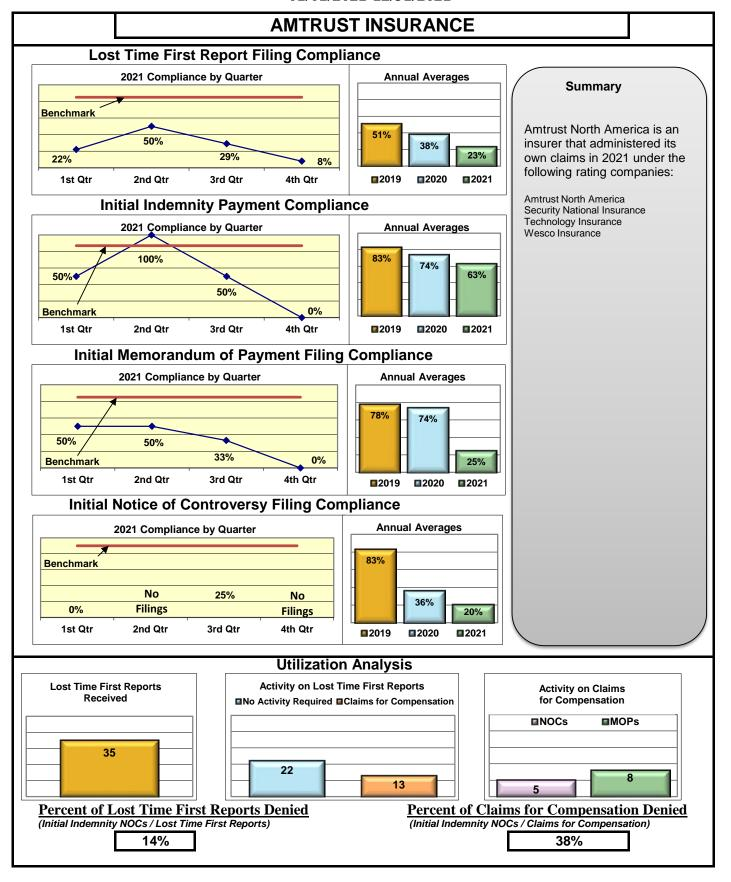
Insurance Group	FROI Compliance Benchmark: 85%	PAY Compliance Benchmark: 87%	MOP Compliance Benchmark: 85%	NOC Compliance Benchmark: 90%
HANOVER INSURANCE	55%	80%	80%	56%
HARTFORD INSURANCE	74%	88%	84%	97%
HELMSMAN MANAGEMENT SERVICES	61%	76%	62%	82%
LIBERTY MUTUAL INSURANCE	62%	80%	71%	91%
MAINE AUTOMOBILE DEALERS ASSOCIATION*	0%	13%	0%	0%
MAINE EMPLOYERS' MUTUAL INSURANCE	70%	86%	45%	86%
MAINE HEALTHCARE ASSOCIATION	61%	71%	73%	73%
MAINE MOTOR TRANSPORT ASSOCIATION	96%	86%	90%	100%
MAINE MUNICIPAL ASSOCIATION	95%	92%	91%	98%
MAINE SCHOOL MANAGEMENT ASSOCIATION	93%	94%	94%	97%
MARKEL CORP GROUP*	40%	50%	50%	100%
MATRIX ABSENCE MANAGEMENT	42%	100%	0%	0%
MEADOWBROOK INSURANCE*	50%	100%	100%	No filings
MITSUI SUMITOMO INS CO OF AMERICA*	0%	No filings	No filings	0%
NATIONAL LIABILITY & FIRE INSURANCE*	100%	No filings	No filings	No filings
NATIONWIDE INSURANCE*	0%	100%	100%	No filings
NEXT LEVEL ADMINISTRATOR LLC	25%	78%	11%	20%
NGM INSURANCE*	0%	100%	100%	No filings
NORTH AMERICAN RISK SERVICES*	0%	100%	0%	No filings
OLD REPUBLIC INSURANCE	56%	63%	55%	61%
PENNSYLVANIA MFG ASSN	43%	56%	56%	91%
PROTECTIVE INSURANCE	69%	64%	82%	100%
QBE INSURANCE GROUP	72%	86%	100%	100%
RYDER SERVICES*	0%	No filings	No filings	No filings
SAFETY NATIONAL CASUALTY CORP	72%	81%	67%	86%
SEDGWICK CLAIMS MANAGEMENT SERVICES	85%	87%	88%	96%
SENTRY INSURANCE	54%	86%	86%	88%
SERVICE AMERICAN INDEMNITY	79%	82%	73%	86%
SOMPO JAPAN INSURANCE*	25%	100%	100%	No filings
STARR INDEMNITY INSURANCE	77%	80%	67%	93%
STARSTONE NATIONAL INSURANCE*	25%	No filings	No filings	No filings
STATE OF MAINE WORKERS' COMPENSATION TRUST	86%	92%	81%	98%
SYNERNET	91%	94%	85%	96%
THE AMERICAN EQUITY UNDERWRITERS*	50%	No filings	No filings	No filings
TOKIO MARINE INSURANCE*	0%	0%	33%	No filings
TRAVELERS INSURANCE	33%	64%	52%	59%
TYSON FOODS INC*	67%	50%	100%	100%
UTICA MUTUAL INSURANCE*	33%	100%	100%	No filings
WALMART CLAIMS SERVICES	94%	94%	88%	99%
XL INSURANCE	80%	65%	65%	100%
YORK RISK SERVICES	90%	75%	75%	100%
ZURICH INSURANCE	68%	82%	81%	94%

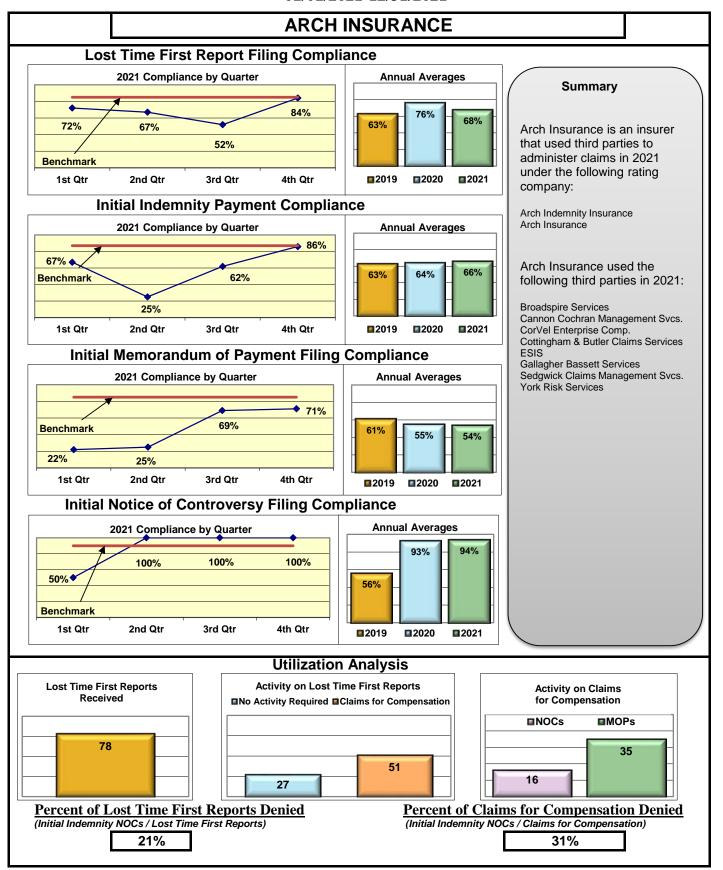


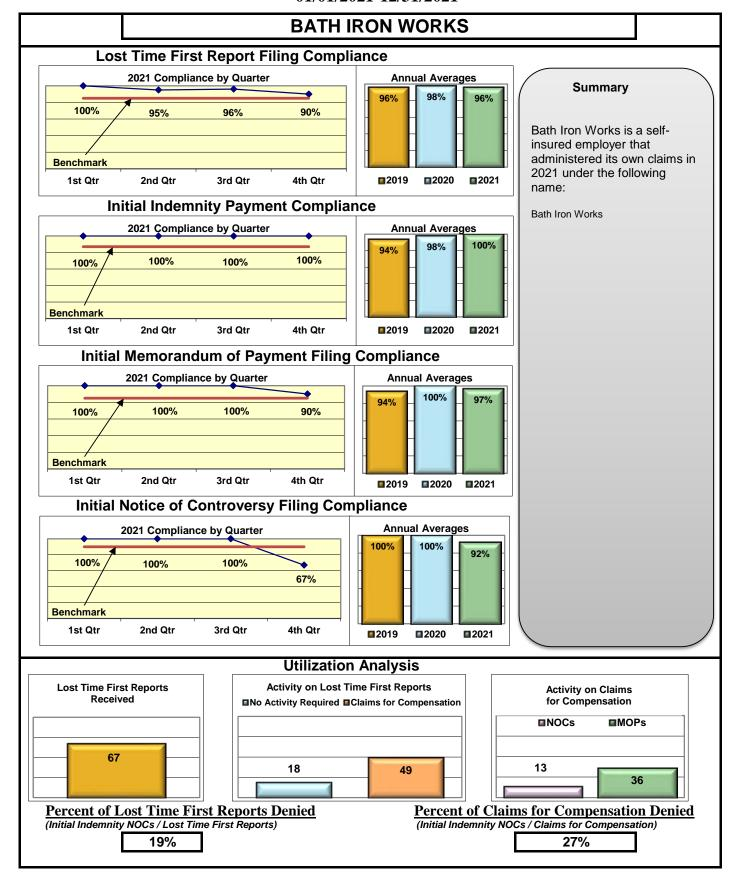


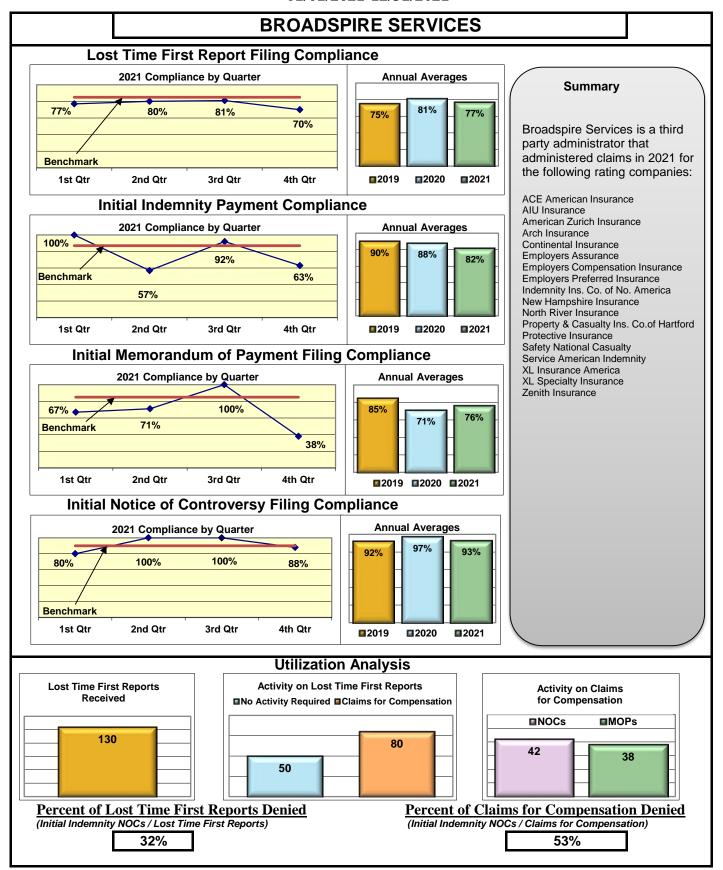


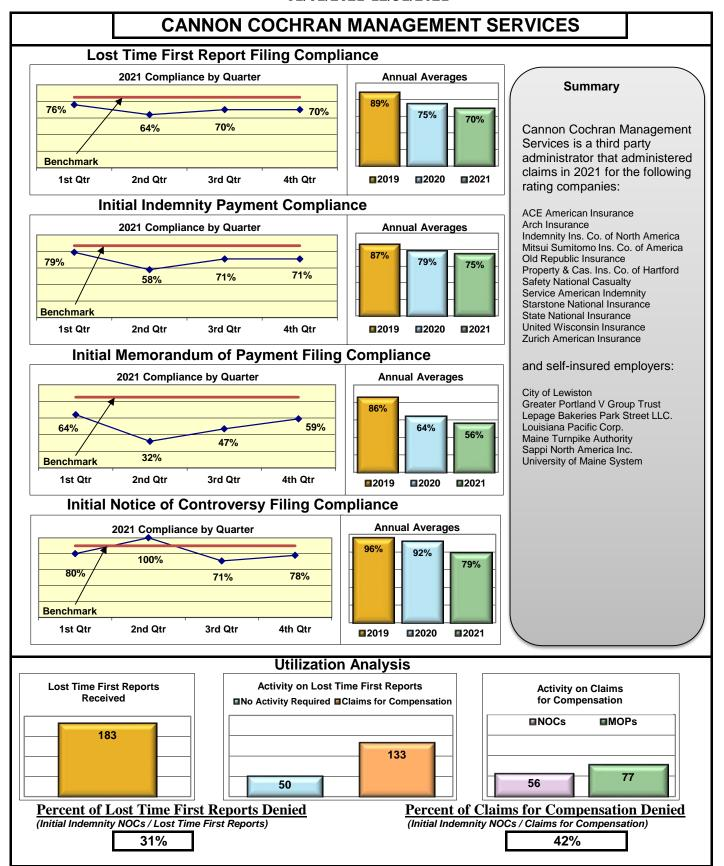


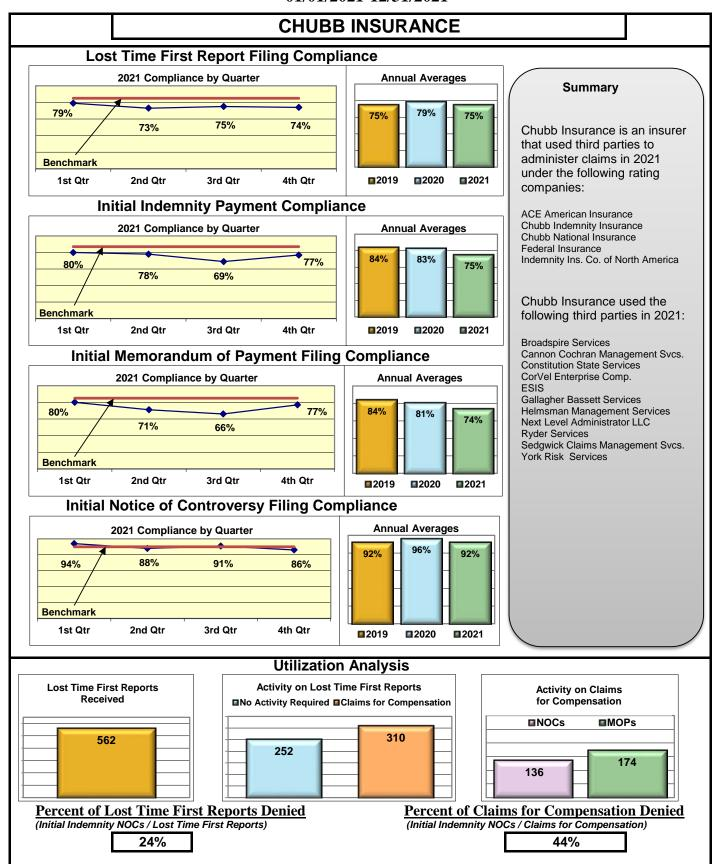


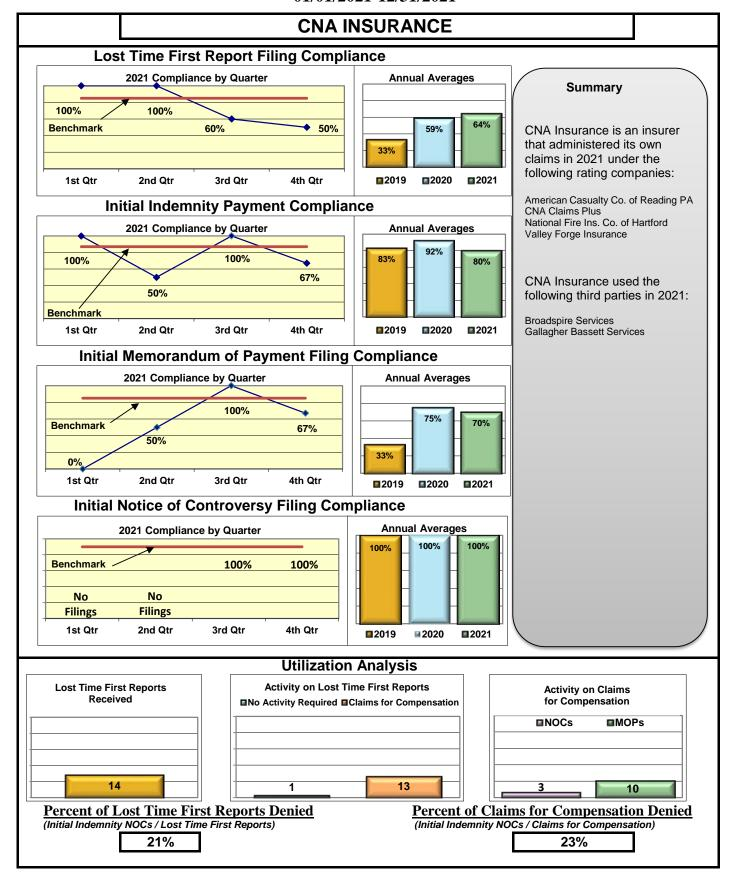


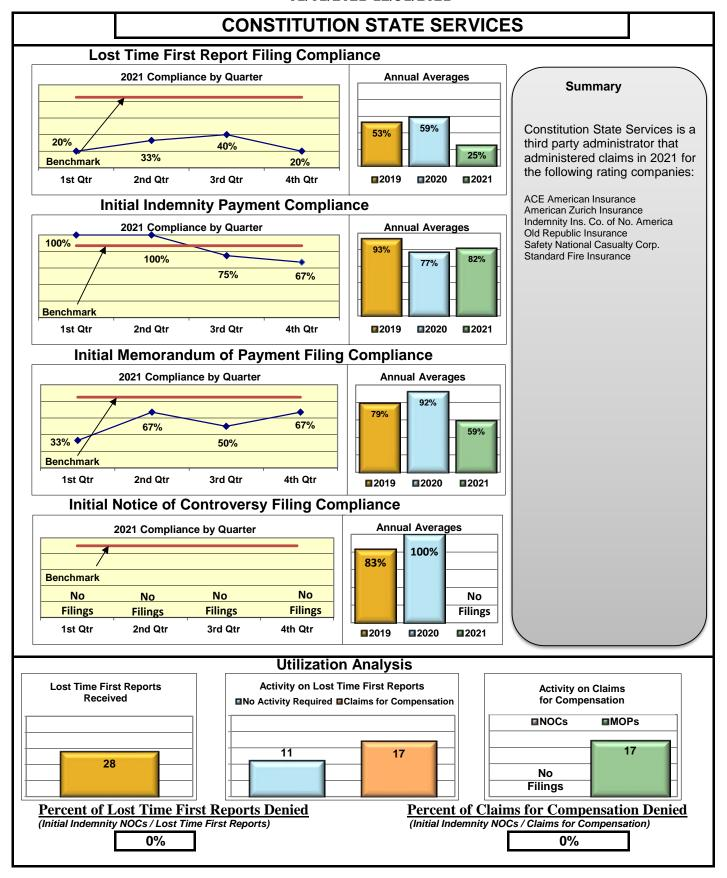


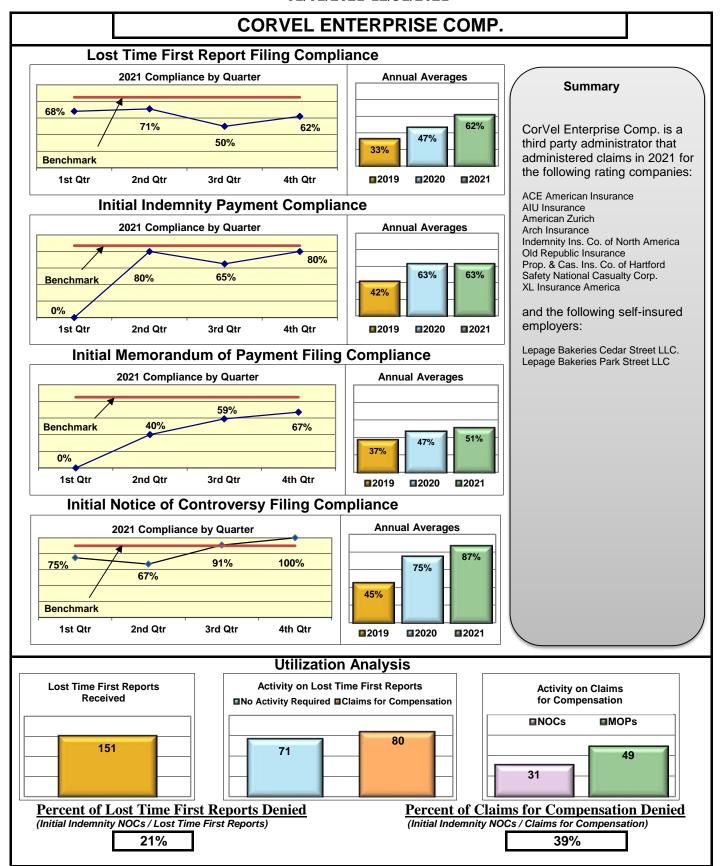


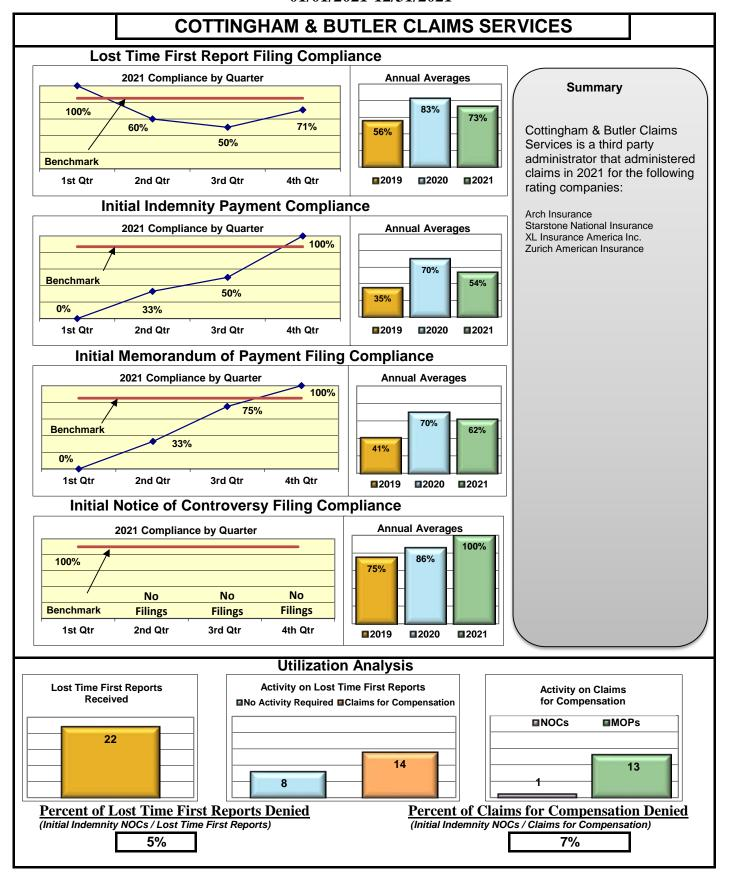


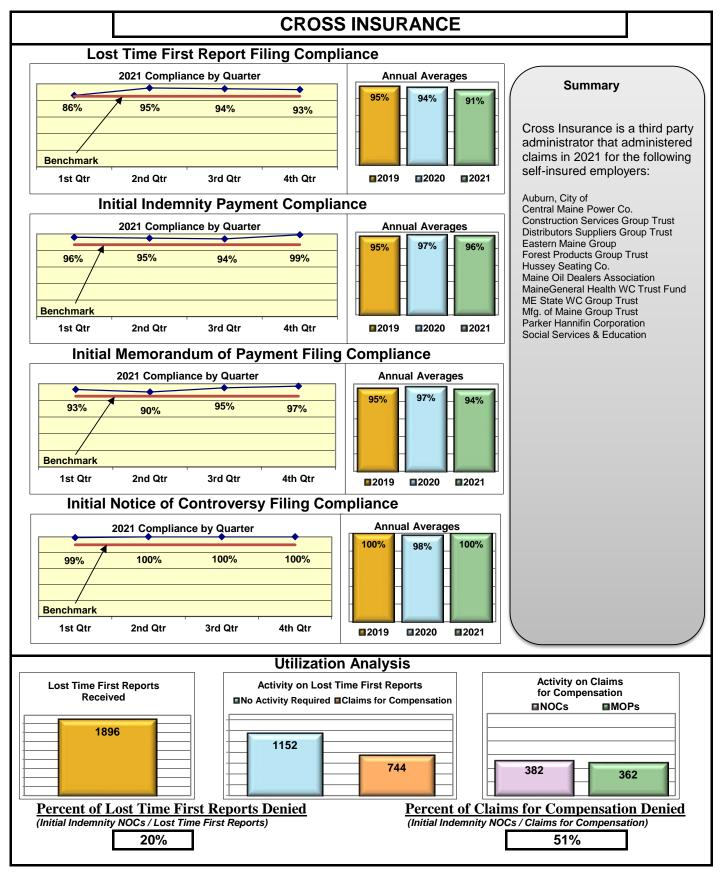


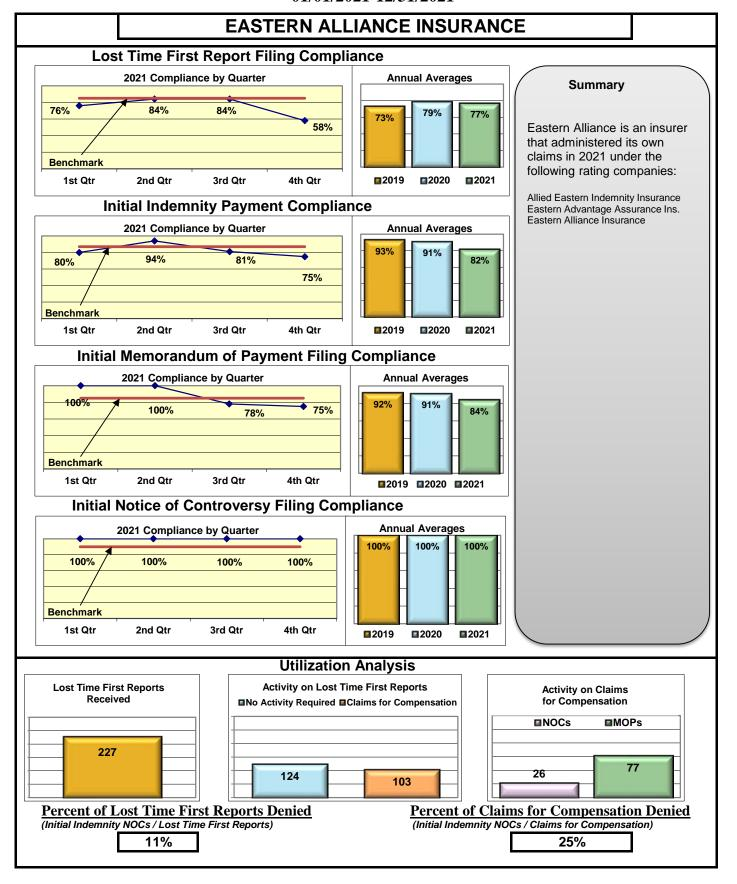


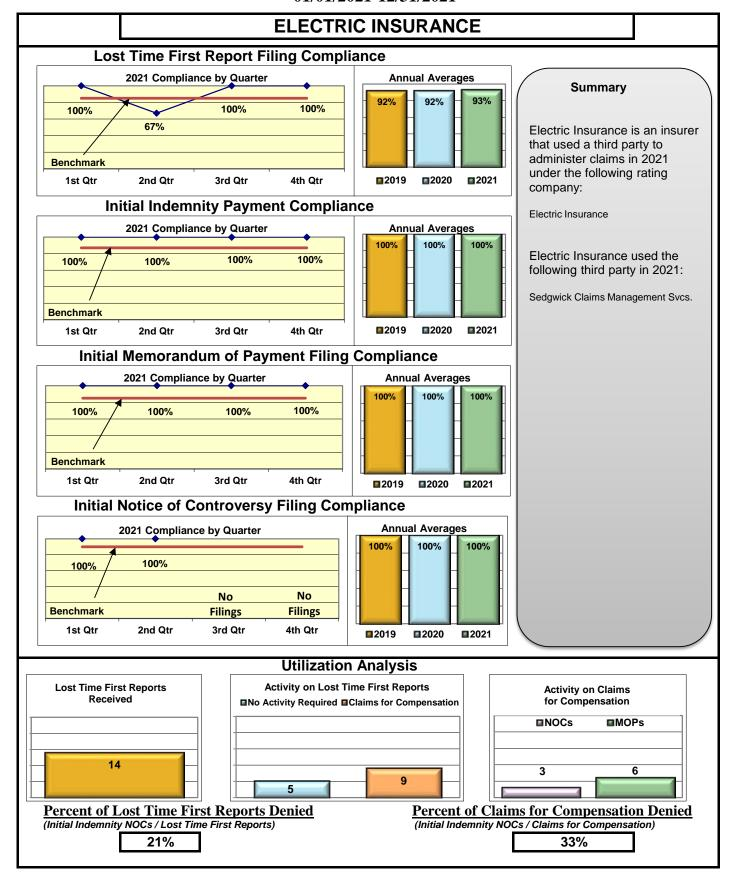


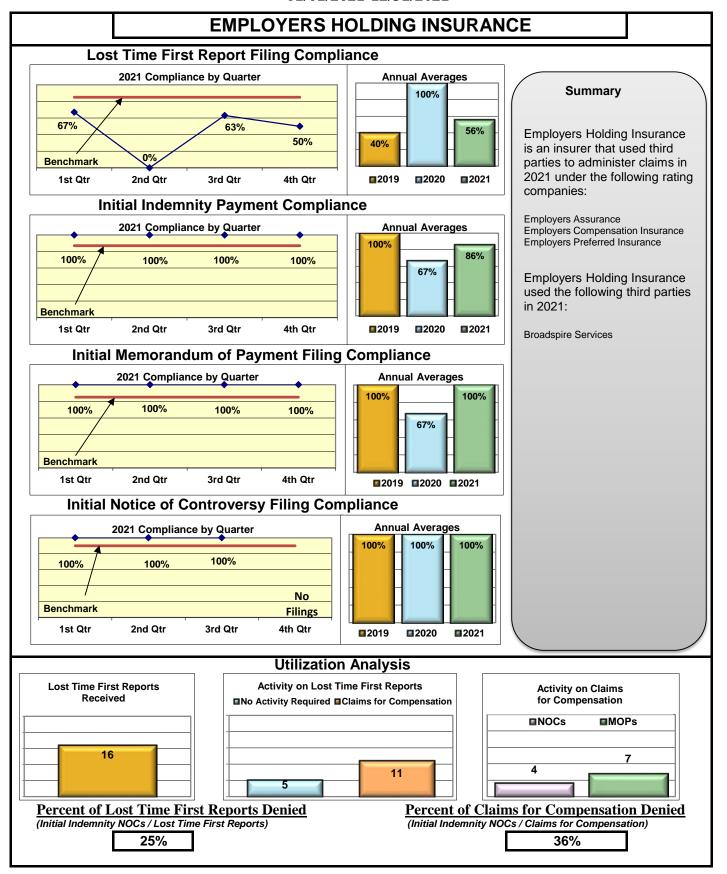


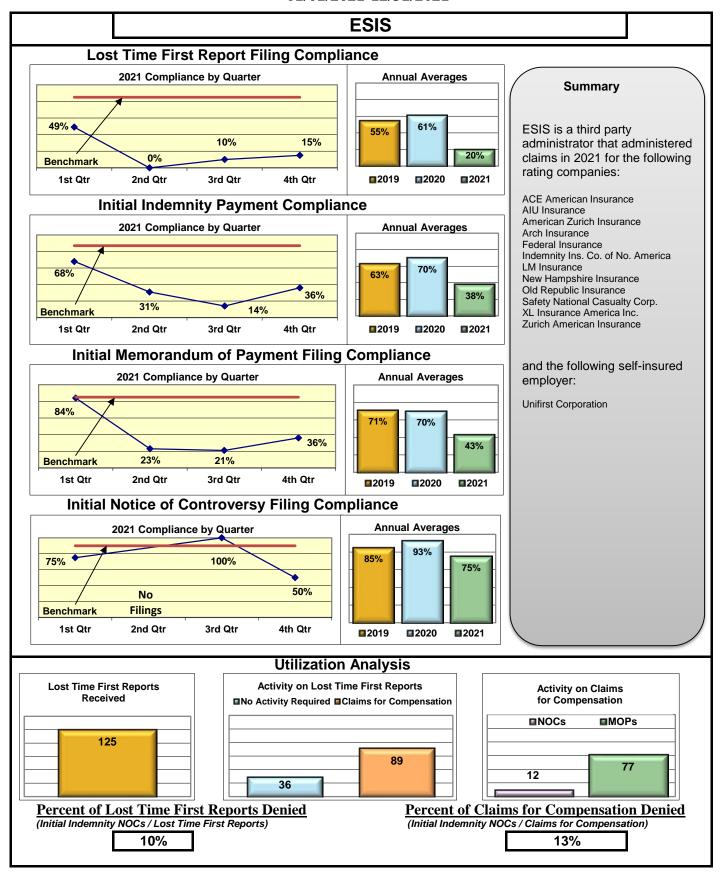


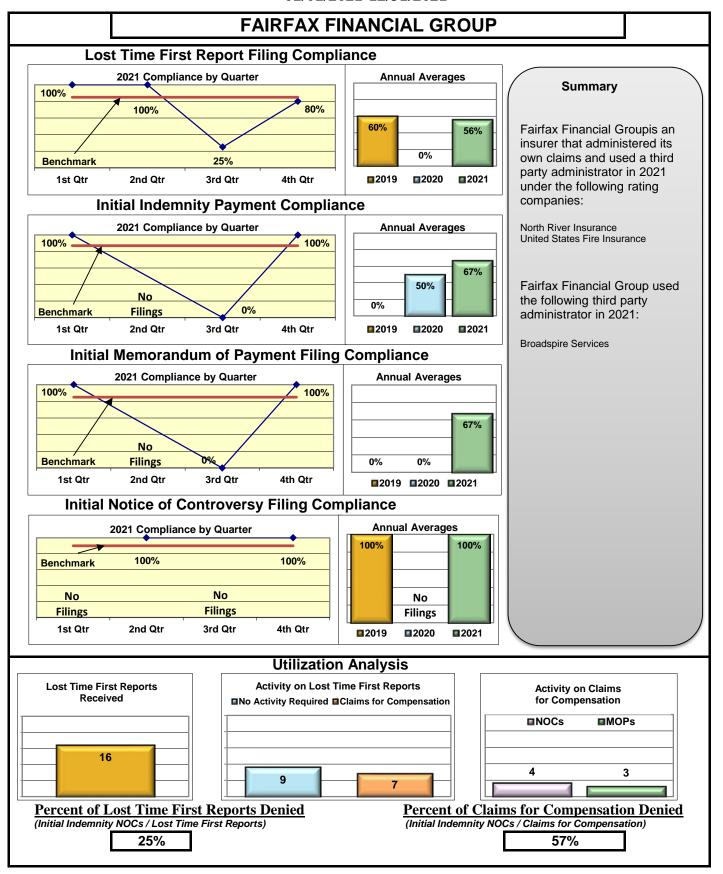


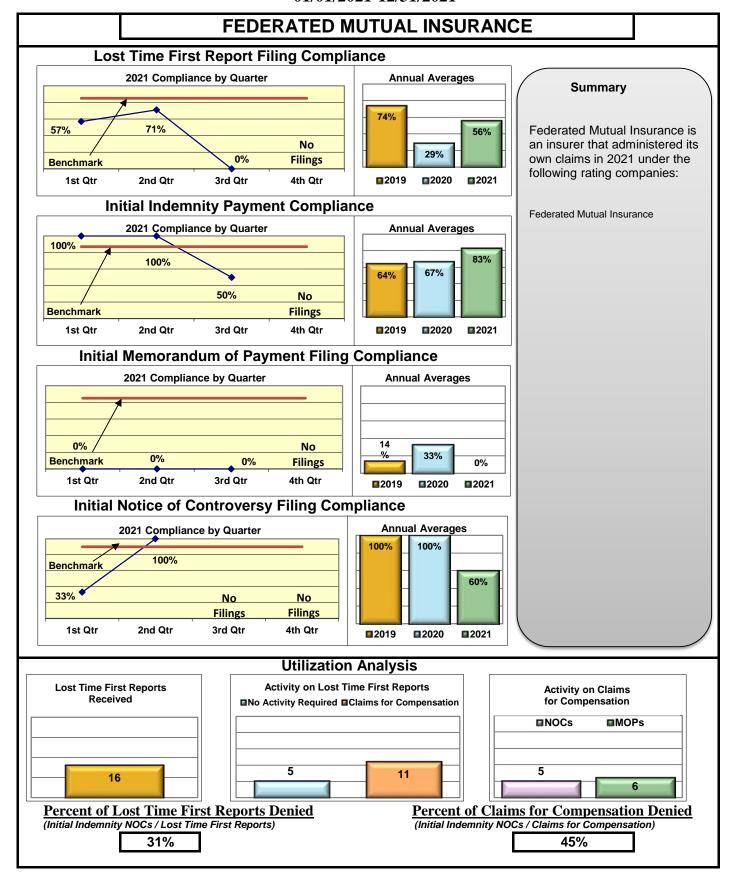


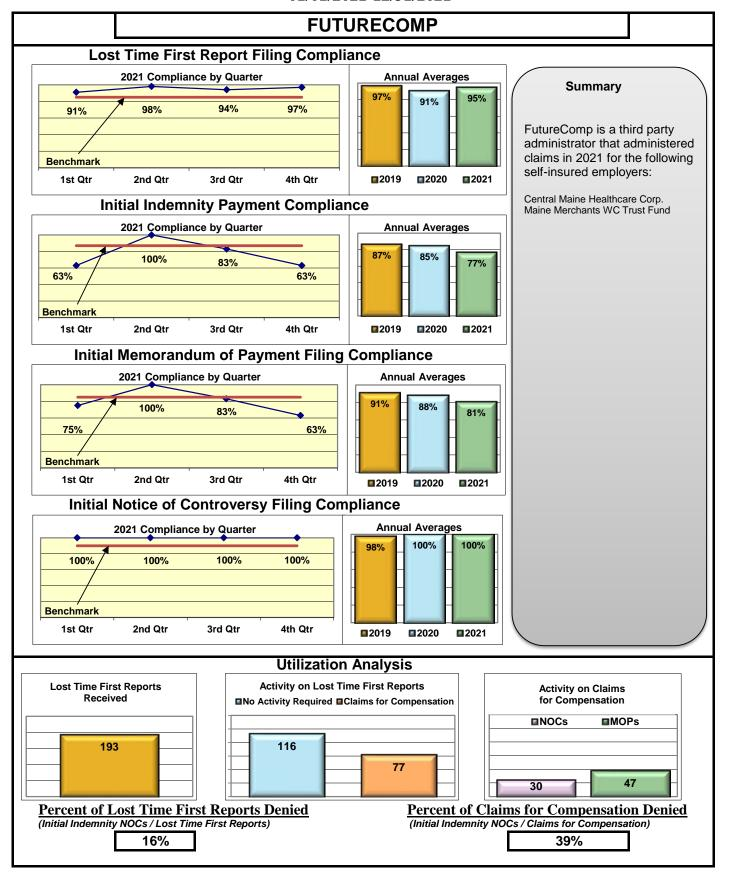


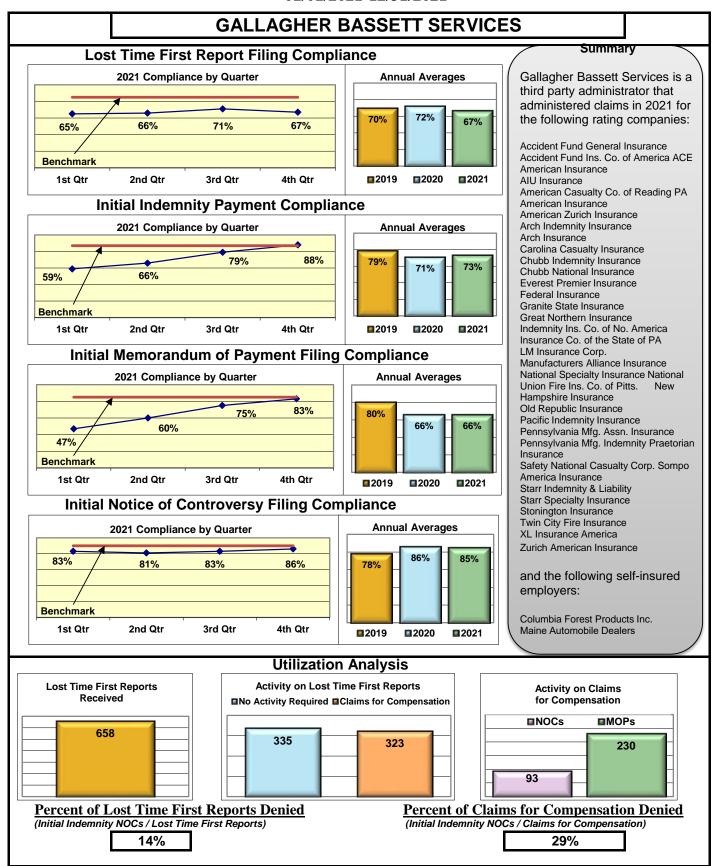


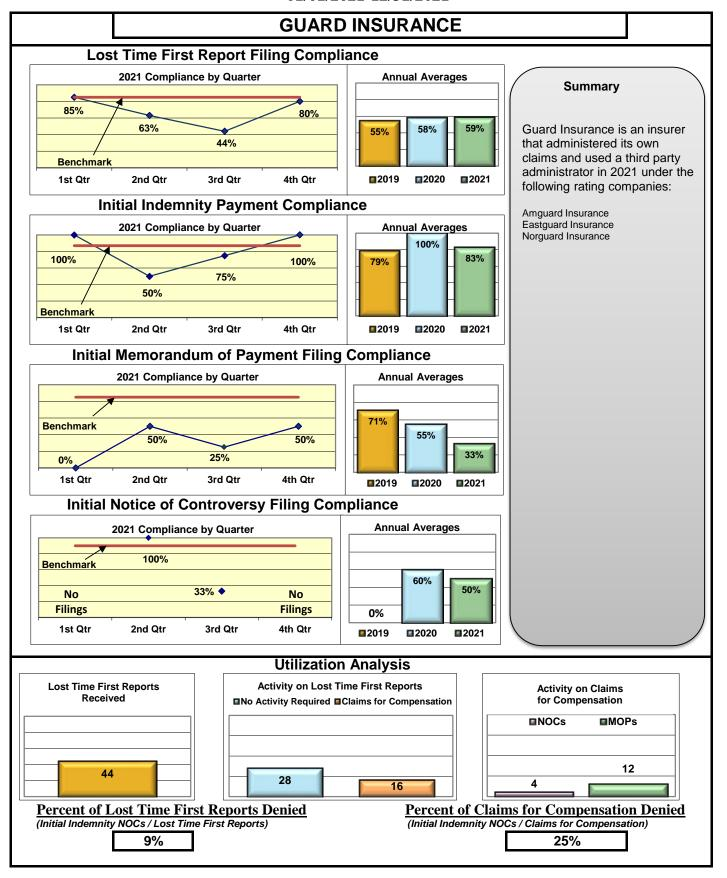


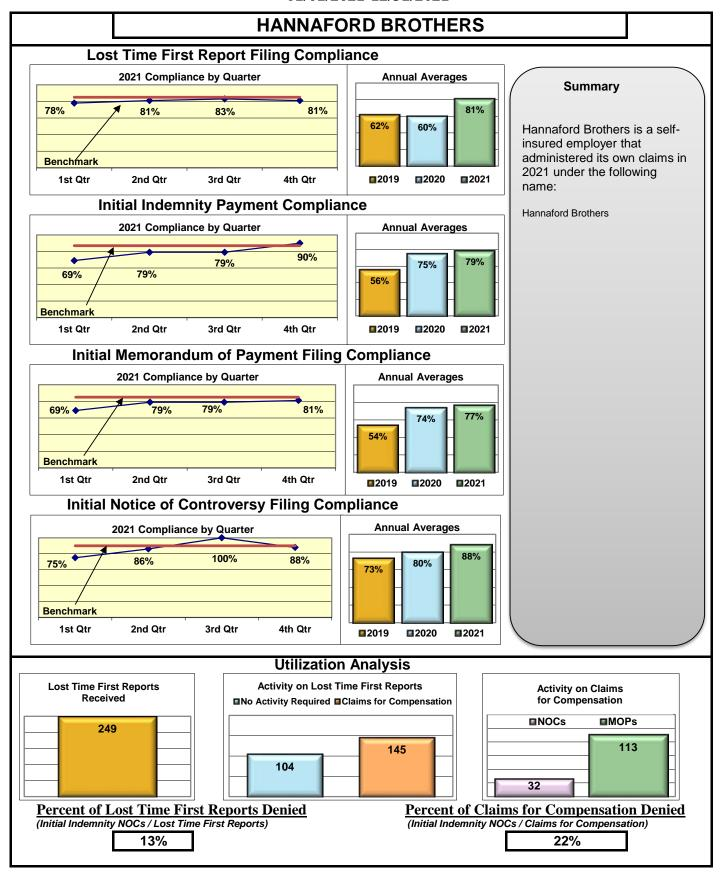


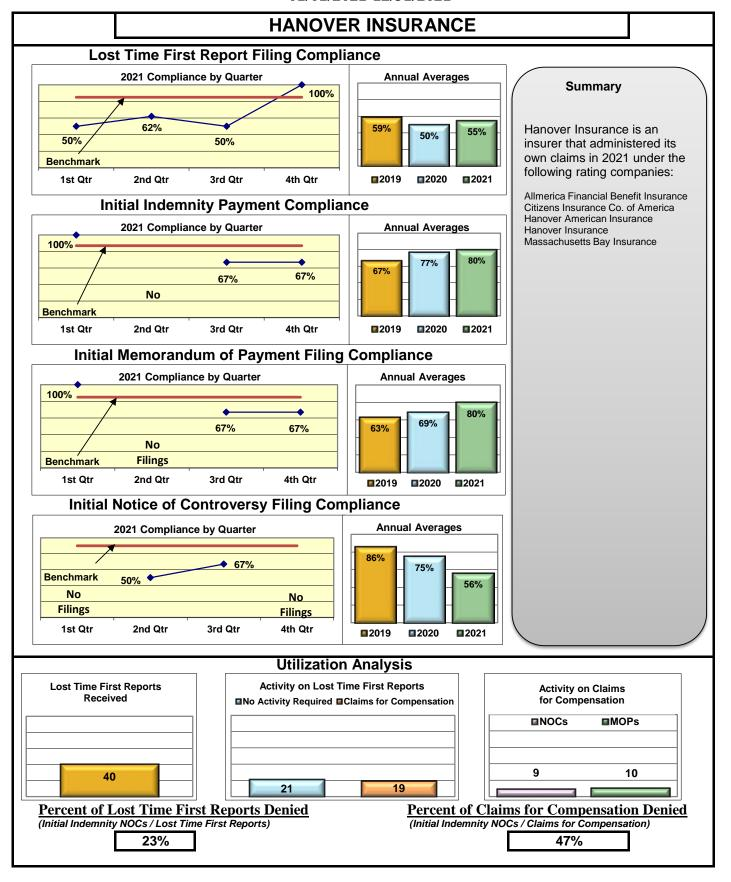


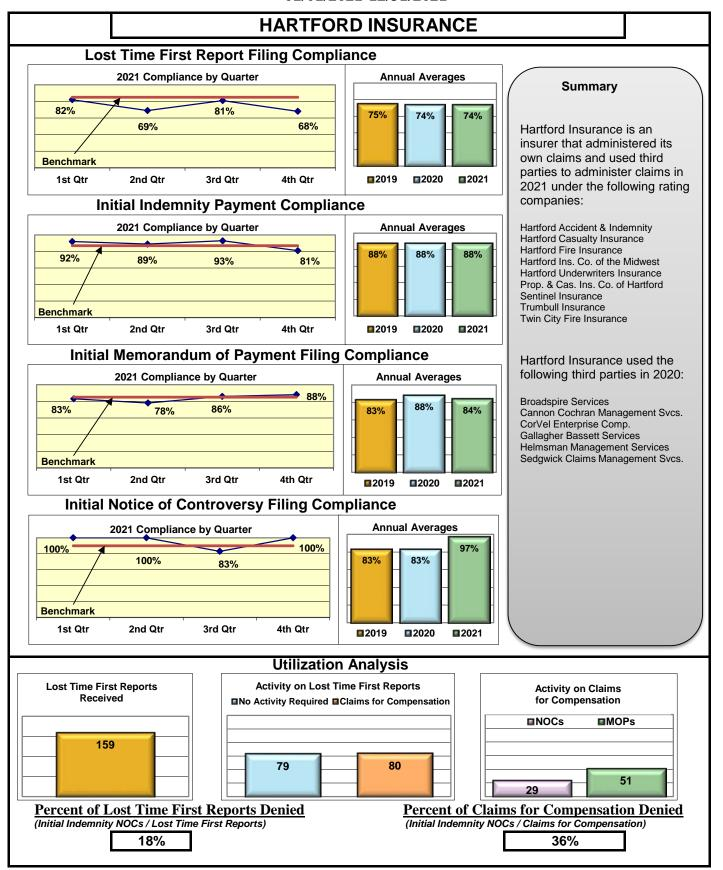


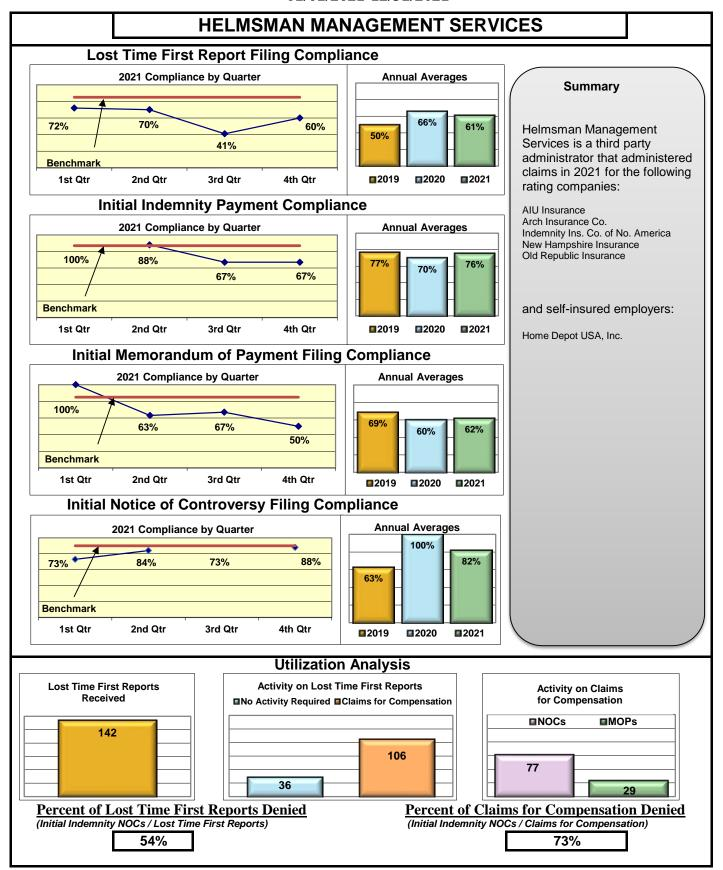


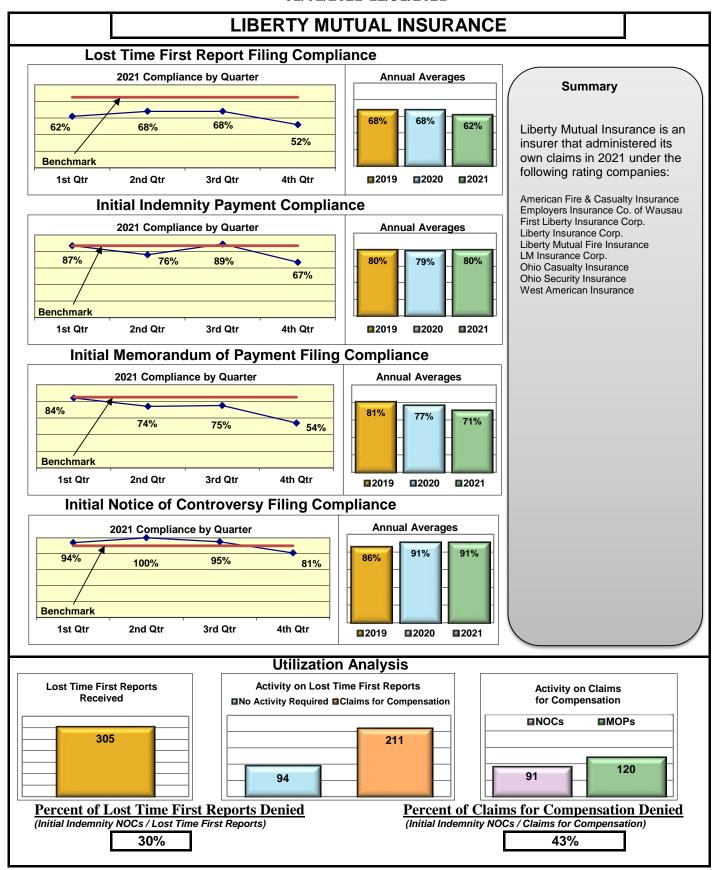


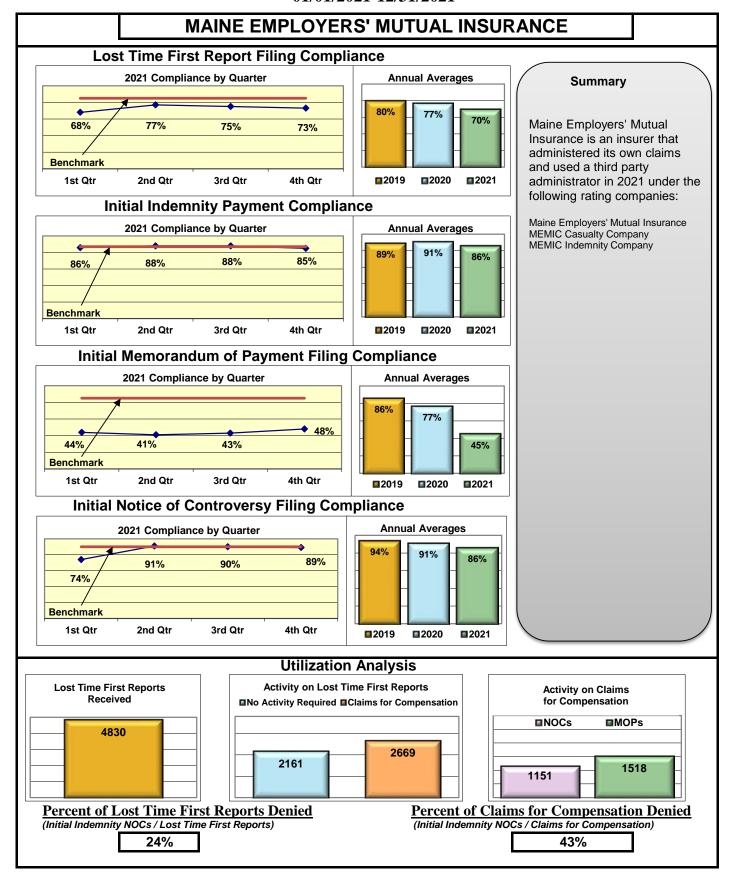


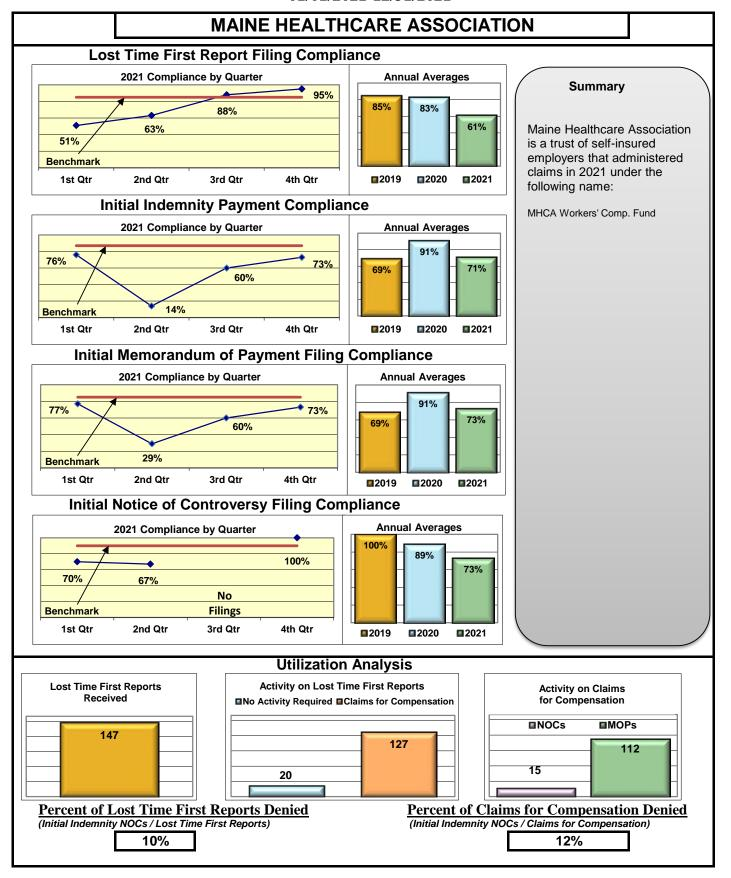


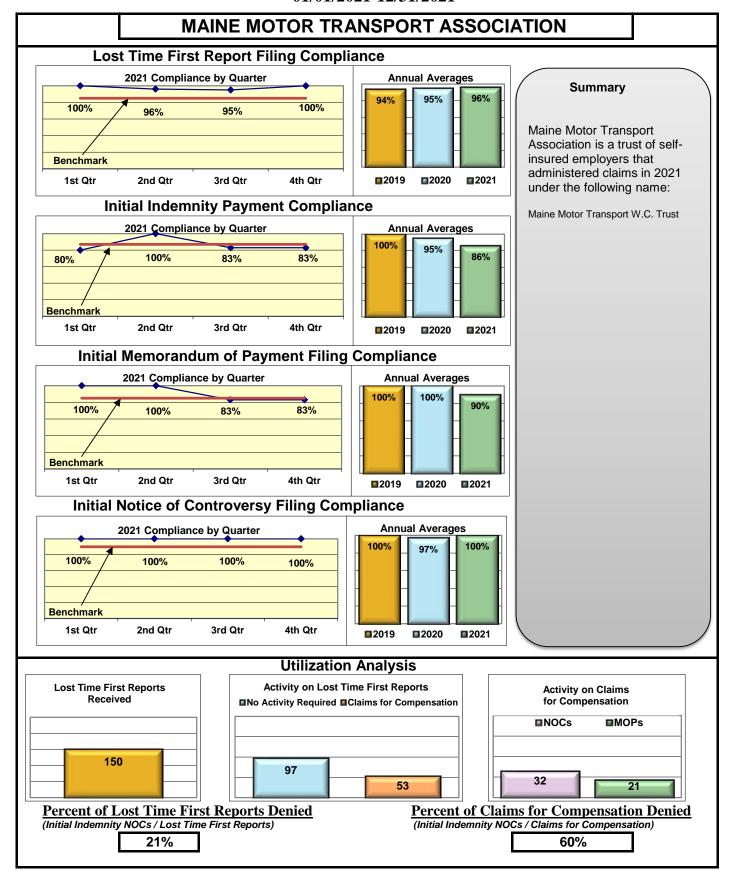


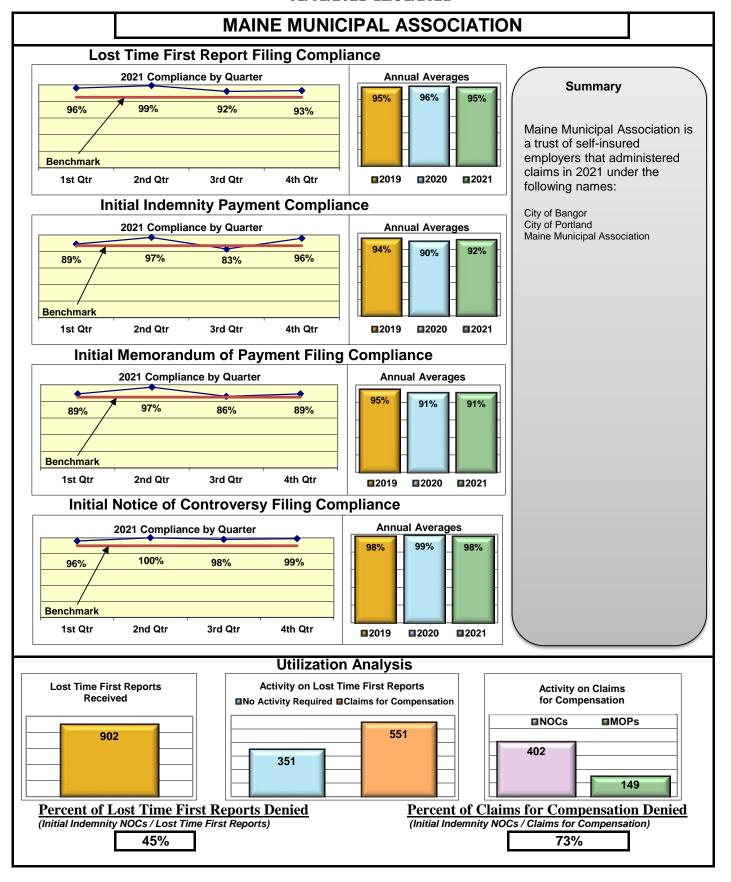


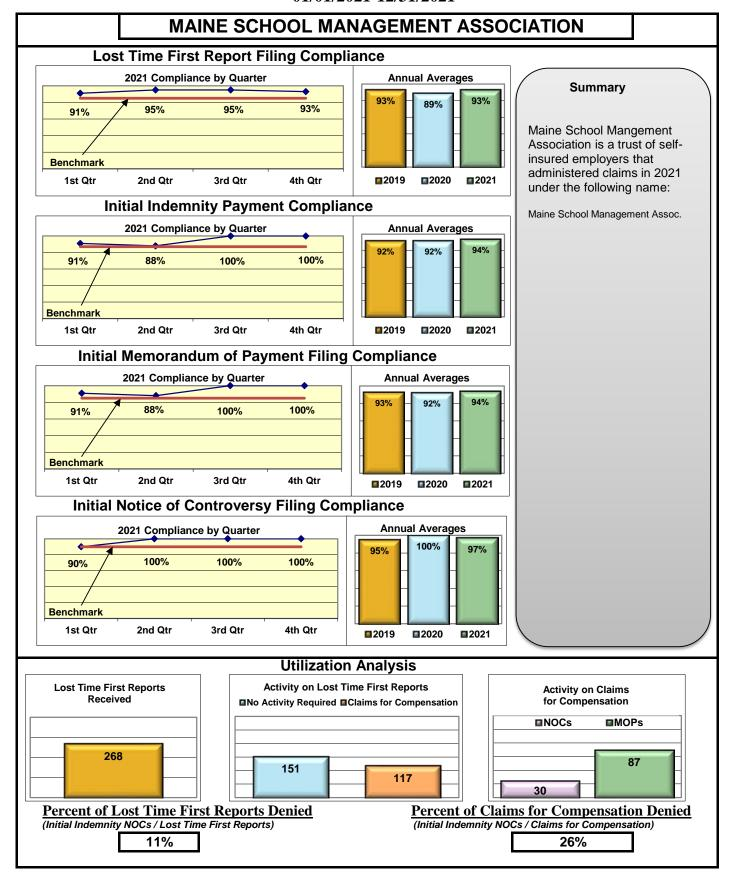


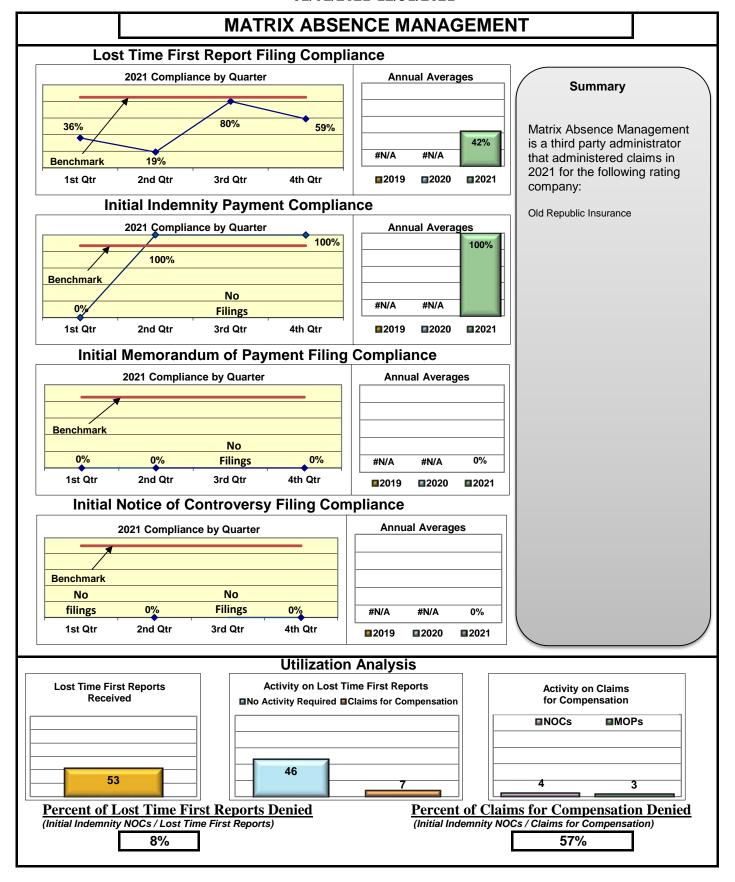


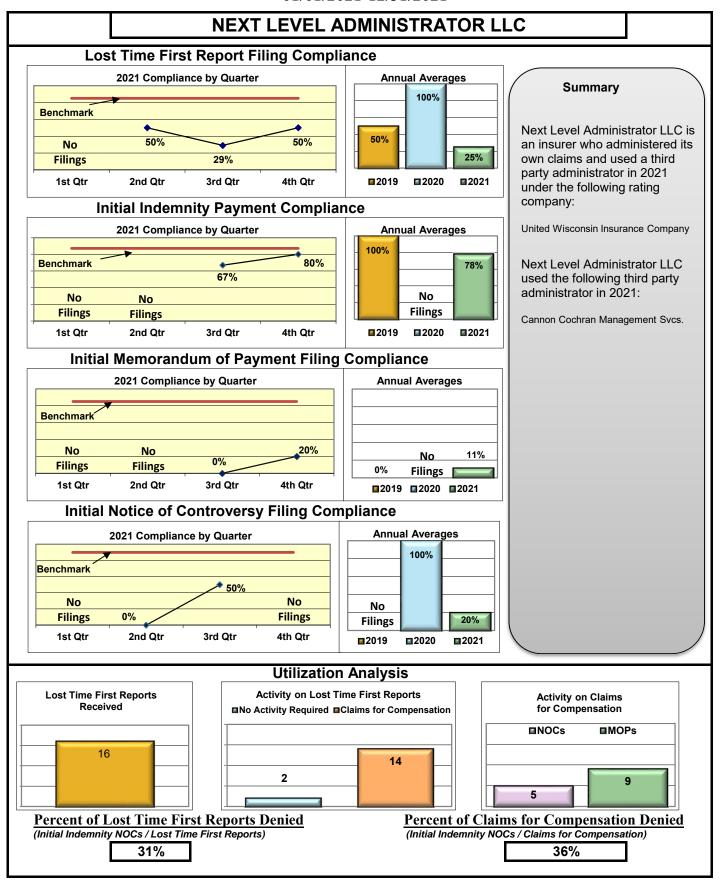


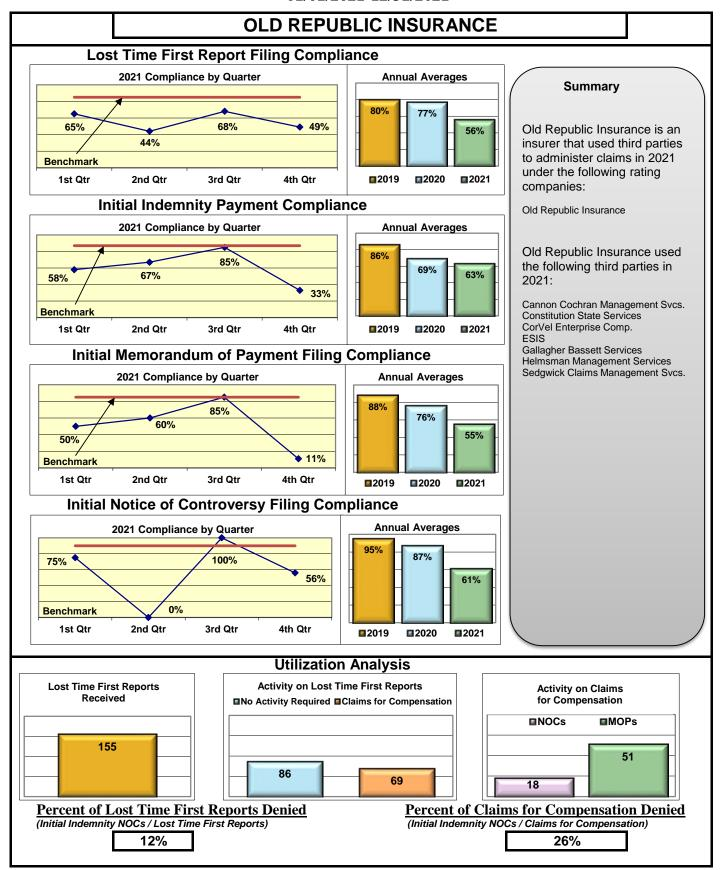


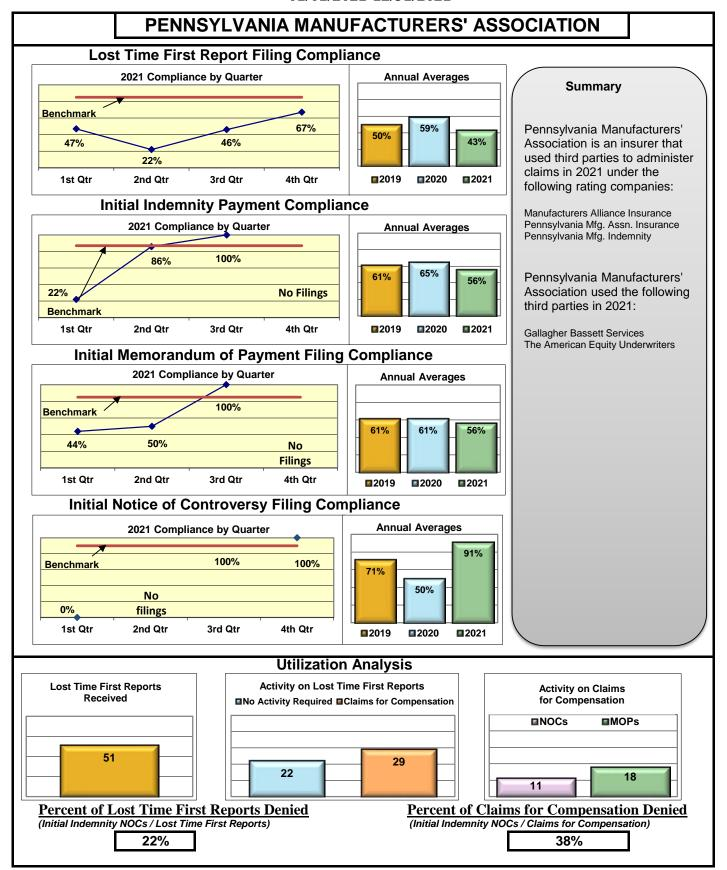


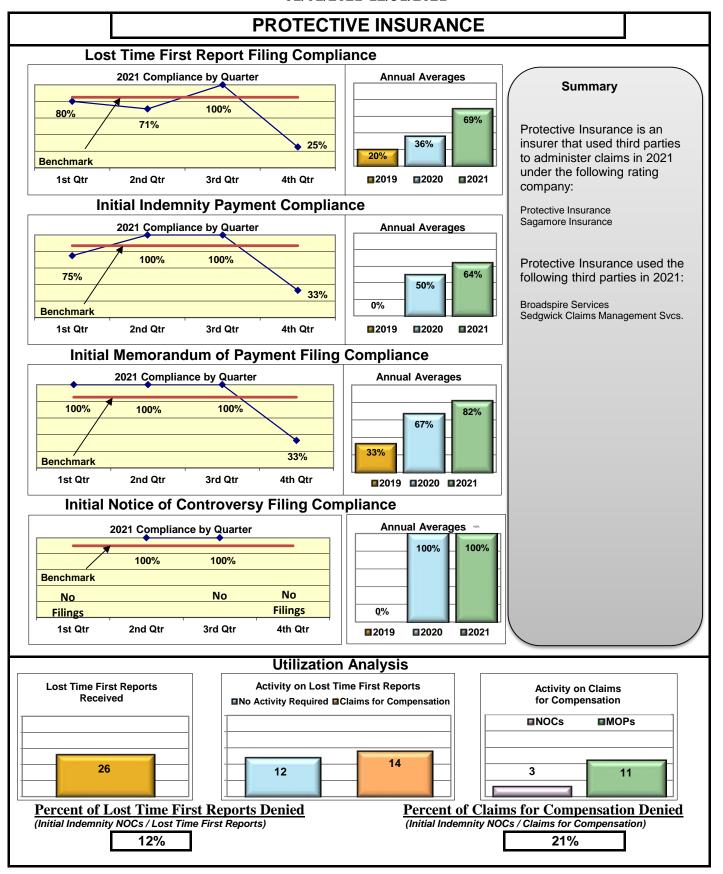


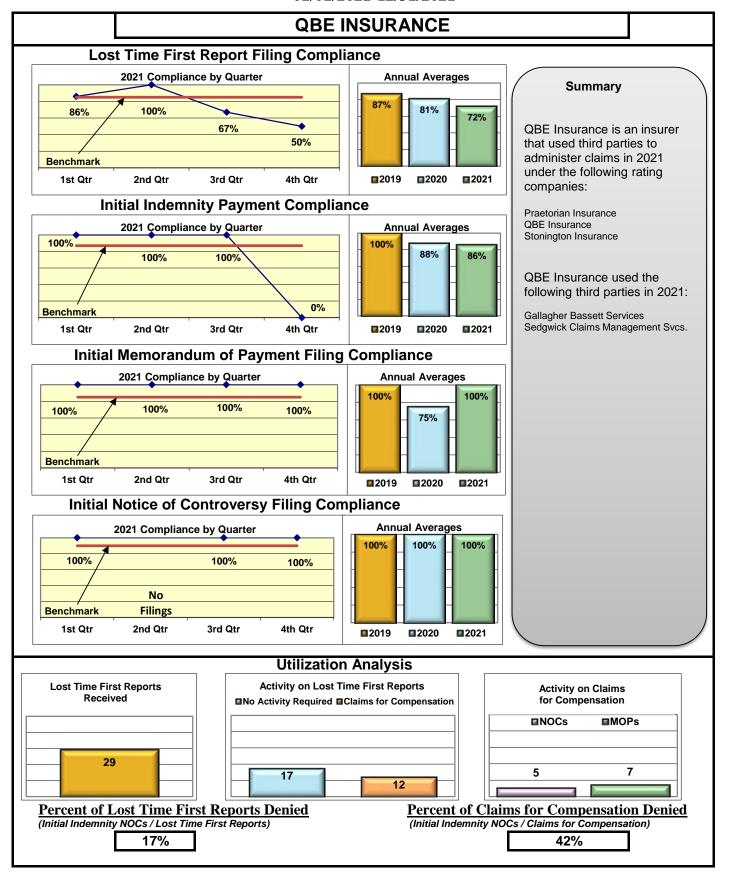


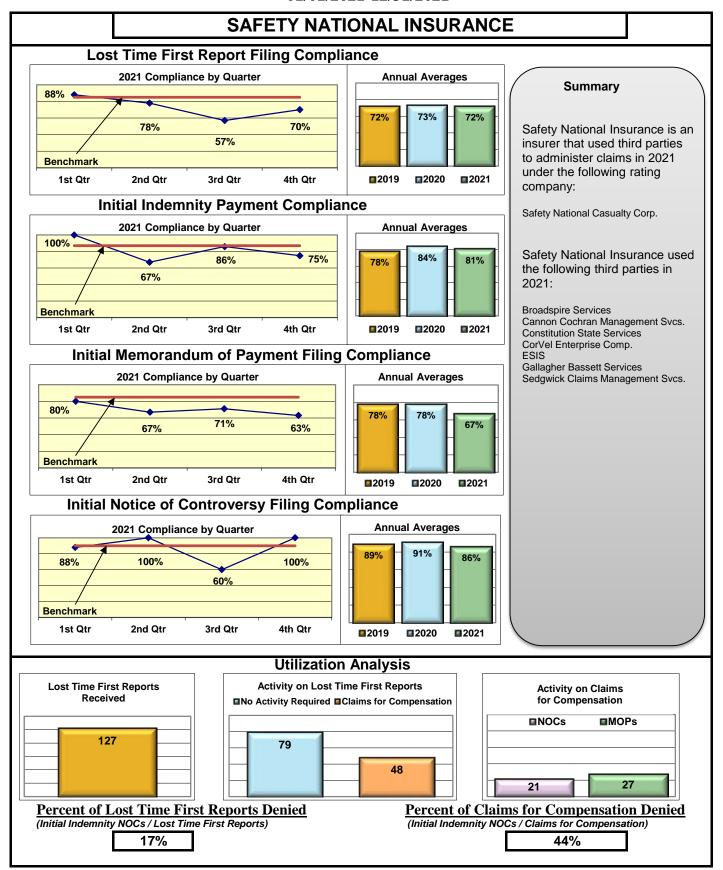


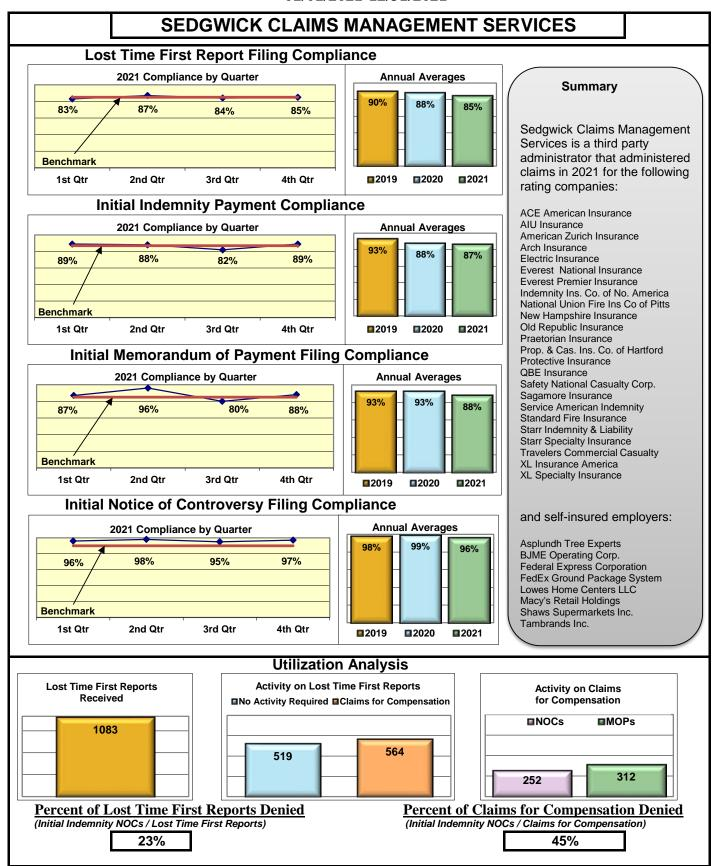


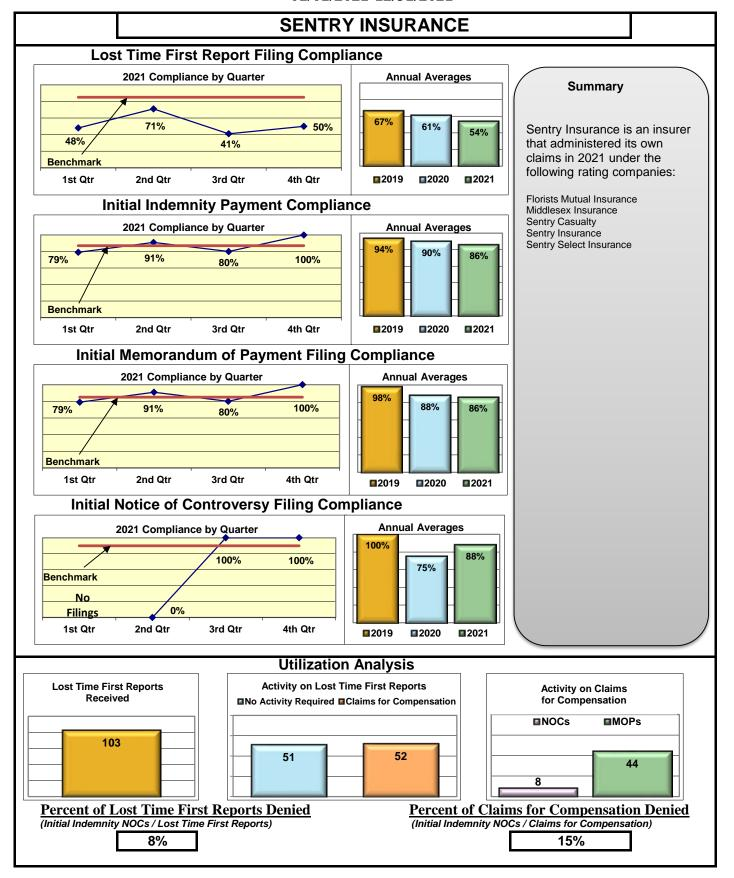


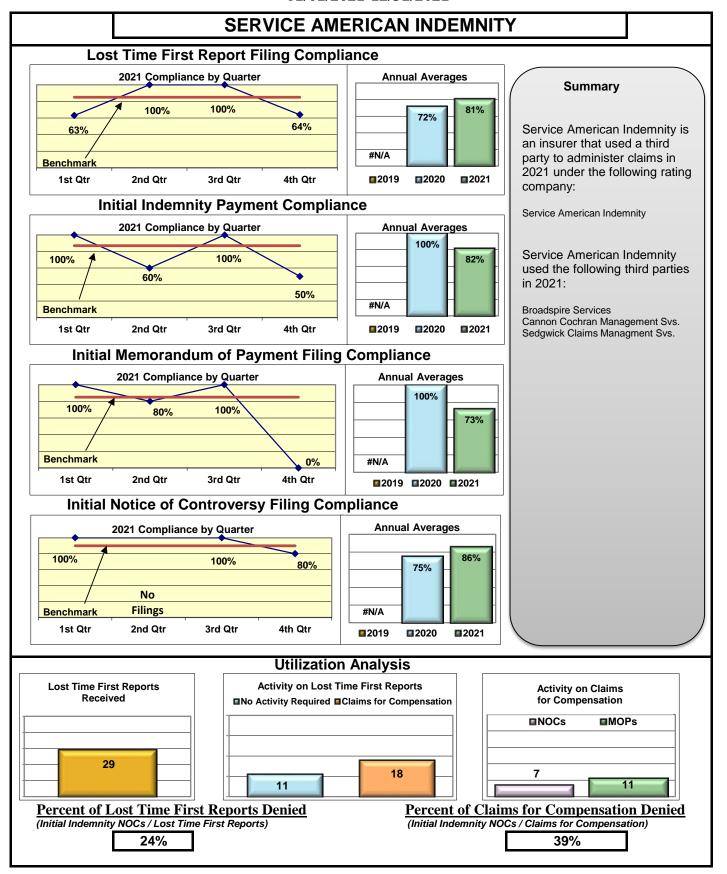


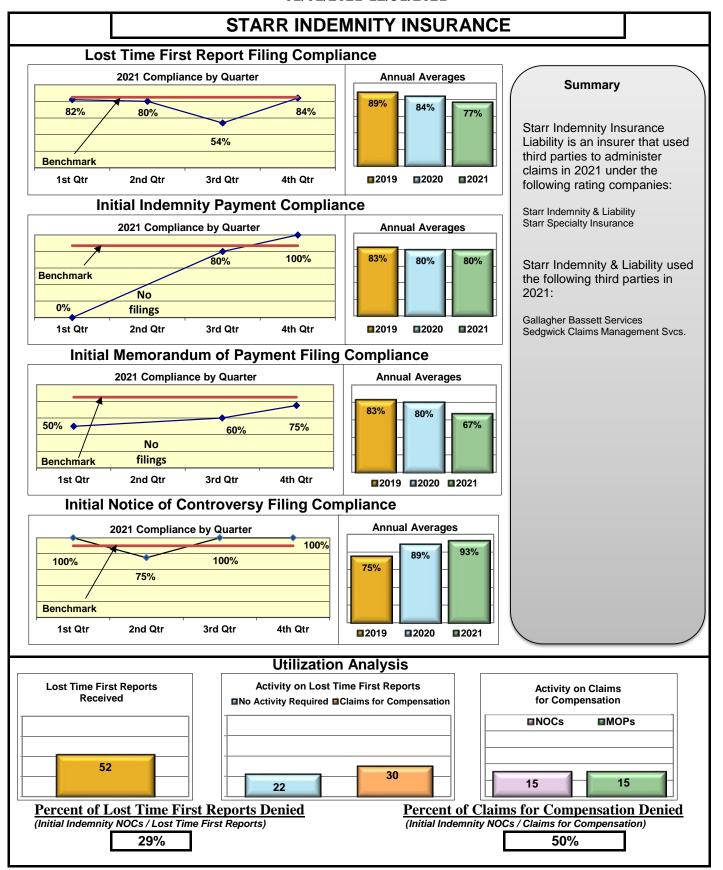


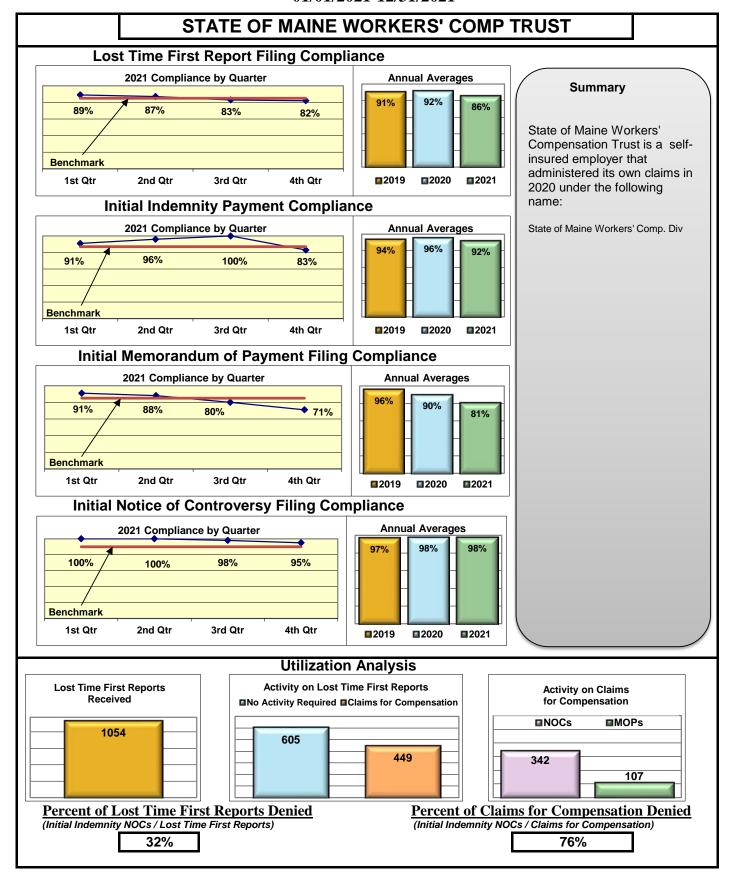


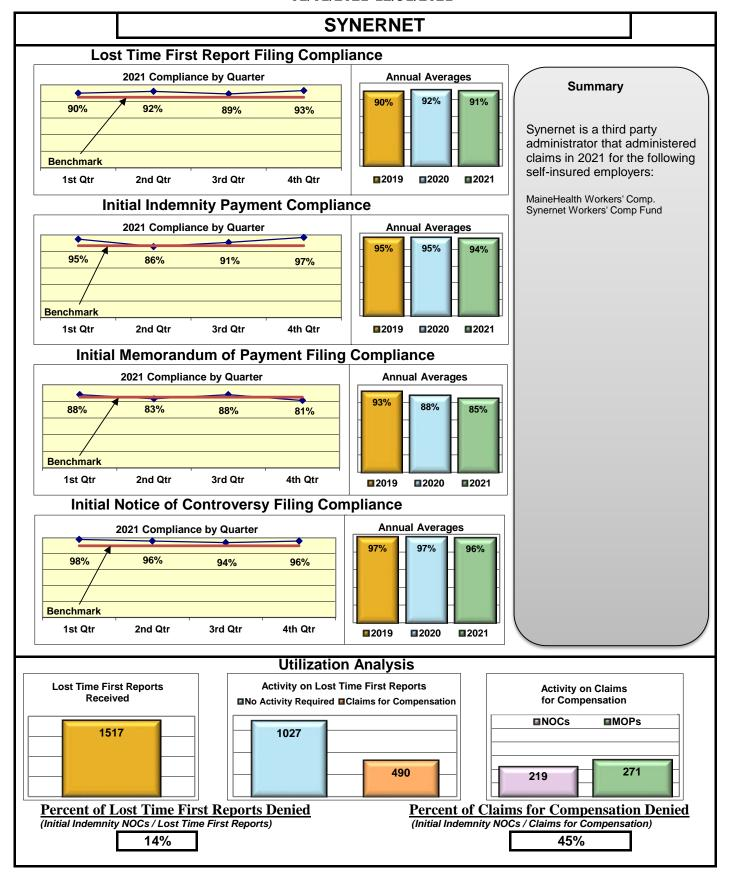


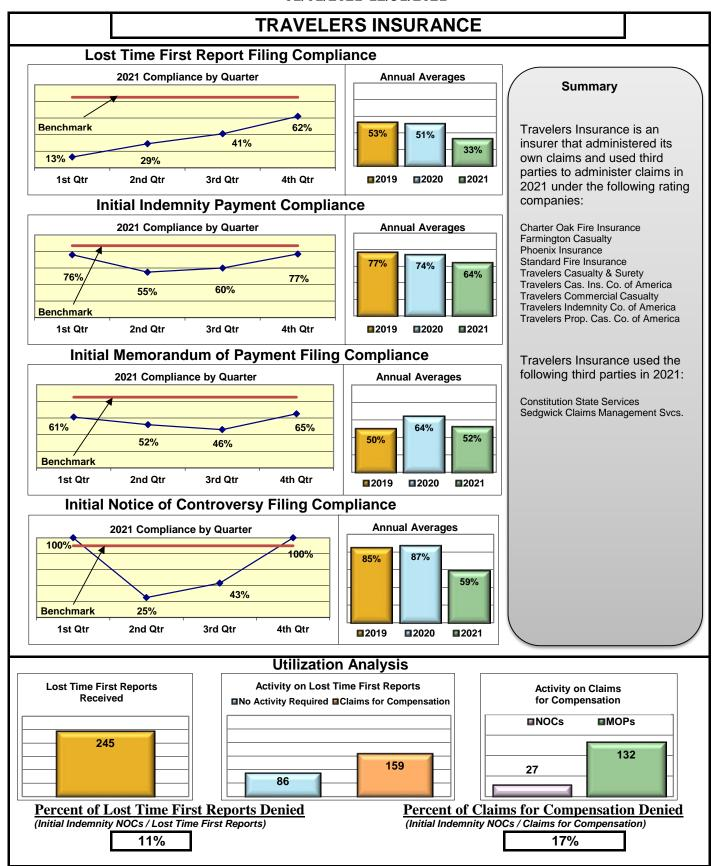





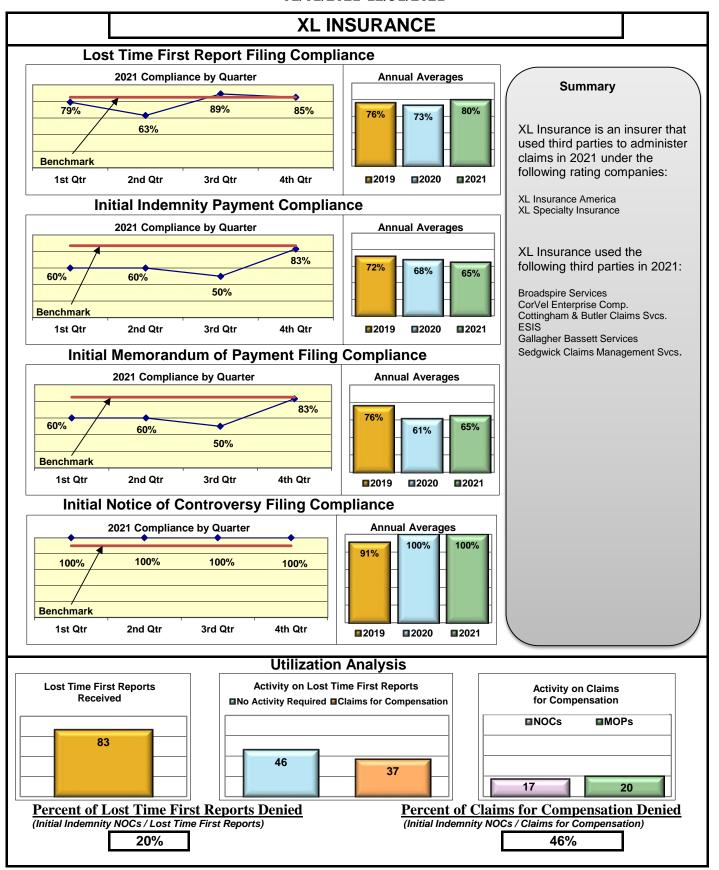


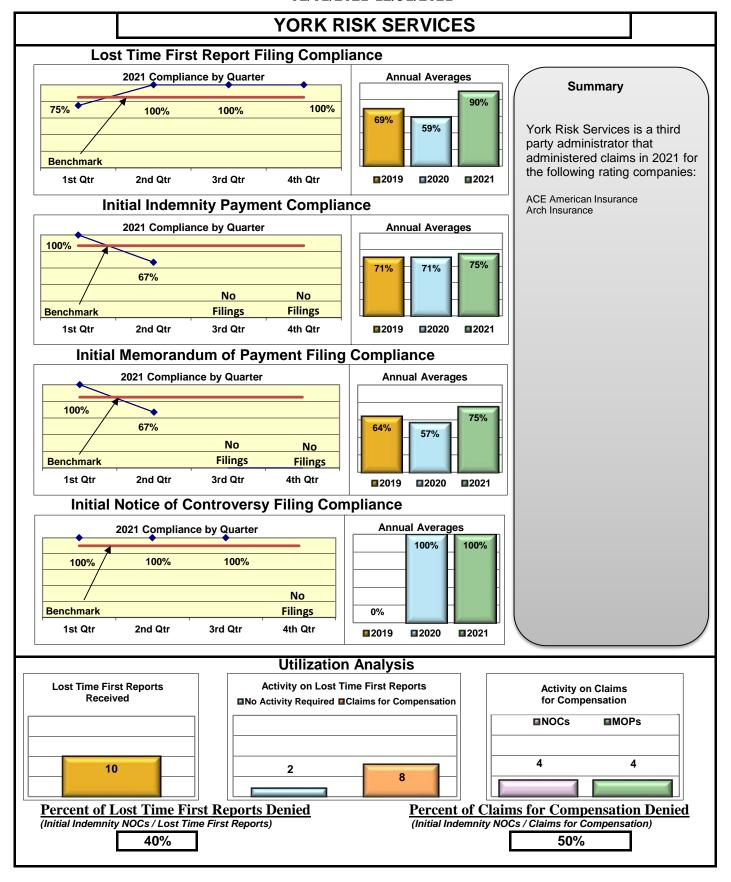


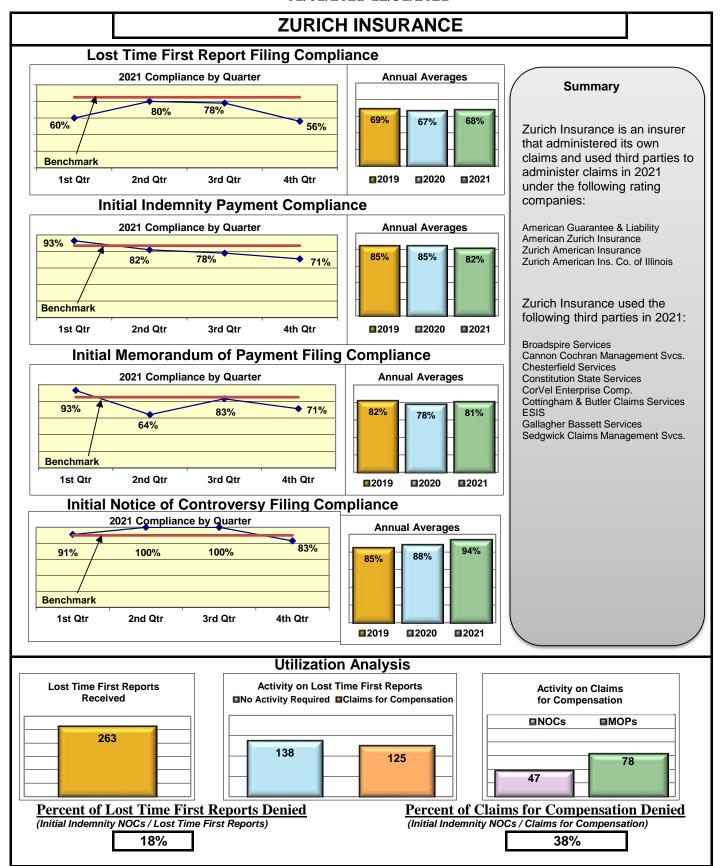












#### **INSURANCE GROUP COMPLIANCE**

#### Lost Time FROI and Initial Indemnity Payments Annual

1/1/2021 - 12/31/2021

Insurance Company	Total Lost Time FROIs Filed	Lost Time FROIs Filed Timely	Compliance Percentage	Total Initial Indemnity Payments Made	Initial Indemnity Payments Made Timely	Compliance Percentage	
ACADIA INSURANCE	FROIs Filed	Timely FROIs	Compliance	Payments Made	Timely Payments	Complia	nce
CA010 ACADIA INSURANCE	220	171	78%	80	73	91%	
Total	220	171	78% ▼	80	73	91%	<b>A</b>
ACADIA INSURANCE Group Total	220	171	78% ▼	80	73	91%	<b>A</b>
ACCIDENT FUND INSURANCE  ACCIDENT FUND INSURANCE	FROIs Filed	Timely FROIs	Compliance *	Payments Made	Timely Payments	Compliance *	
Total	*	*	*	*	*	*	
ACCIDENT FUND INSURANCE TPA Administered Claims CA190 GALLAGHER BASSETT SERVICES	7	3	43%	9	6	67%	
TPA Total	7	3	43% ▼	9	6	67%	▼
ACCIDENT FUND INSURANCE Group Total	7	3	43% ▼	9	6	67%	•
ACUITY MUTUAL INSURANCE CA418 ACUITY MUTUAL INSURANCE	FROIs Filed	Timely FROIs	Compliance 50%	Payments Made	Timely Payments	Complia 67%	nce
Total	6	3	50% ▼	3	2	67%	_
ACUITY MUTUAL INSURANCE Group Total	6	3	50%	3	2	67%	<b>V</b>
AIG INSURANCE	FROIs Filed	Timely FROIs	Compliance	Payments Made	Timely Payments	Complia	nce
CA015 AIG CLAIMS, INC	21	18	86%	4	3	75%	100
Total	21	18	86%	4	3	75%	_
AIG INSURANCE TPA Administered Claims CA040 BROADSPIRE SERVICES	7	5	71%	1	1	100%	
CA116 CORVEL ENTERPRISE COMP	10	4	40%	3	2	67%	
CA160 ESIS	40	11	28%	22	4	18%	
CA190 GALLAGHER BASSETT SERVICES	132	100	76%	41	27	66%	
CA204 HELMSMAN MANAGEMENT SERVICES	6	4	67%	3	3	100%	
CA300 SEDGWICK CLAIMS MANAGEMENT SERVICES	303	241	80%	138	127	92%	
TPA Total	498	365	73% ▼	208	164	79%	▼
AIG INSURANCE Group Total	519	383	74%	212	167	79%	•
AIM MUTUAL GROUP	FROIs Filed	Timely FROIs	Compliance	Payments Made	Timely Payments	Complia	nce
CA472 AIM MUTUAL INSURANCE	33	26	79%	17	14	82%	
CA470 ASSOCIATED EMPLOYERS INSURANCE	2	0	0%	2	2	100%	
Total	35	26	74% <b>▼</b>	19	16	84%	▼
AIM MUTUAL GROUP Group Total	35	26	74%	19	16	84%	▼

<sup>▲</sup> Indicates benchmark met or exceeded

<sup>▼</sup> Indicates benchmark not met

# Lost Time FROI and Initial Indemnity Payments Annual

Insurance Company	Total Lost Time FROIs Filed	Lost Time FROIs Filed Timely	Compliance Percentage	Total Initial Indemnity Payments Made	Initial Indemnity Payments Made Timely	Compliance Percentage
ALLIANZ INSURANCE  AMERICAN INSURANCE	FROIs Filed	Timely FROIs	Compliance	Payments Made	Timely Payments	Compliance
Total	*	*	*	*	*	*
ALLIANZ INSURANCE TPA Administered Claims						
CA190 GALLAGHER BASSETT SERVICES	1	0	0%	No Filings	No Filings	No Filings
TPA Total	1	0	0% ▼	No Filings	No Filings	No Filings
ALLIANZ INSURANCE Group Total	1	0	0% 🔻	No Filings	No Filings	No Filings
ALTERNATIVE SERVICE CONCEPTS LLC	FROIs Filed	Timely FROIs	Compliance	Payments Made	Timely Payments	Complianc
CA012 ALTERNATIVE SERVICE CONCEPTS LLC	1	0	0%	No Filings	No Filings	No Filings
Total	1	0	0% 🔻	No Filings	No Filings	No Filings
ALTERNATIVE SERVICE CONCEPTS LLC Group Total	1	0	0%	No Filings	No Filings	No Filings
AMERICAN FINANCIAL GROUP	FROIs Filed	Timely FROIs	Compliance	Payments Made	Timely Payments	Complianc
CA193 GREAT AMERICAN INSURANCE	5	2	40%	3	3	100%
CA267 NATIONAL INTERSTATE INSURANCE COMPANY	2	2	100%	No Filings	No Filings	No Filings
CA379 VANLINER INSURANCE	6	5	83%	No Filings	No Filings	No Filings
Total	13	9	69%	3	3	100%
AMERICAN FINANCIAL GROUP TPA Administered Claims						
CA323 THE AMERICAN EQUITY UNDERWRITERS	4	3	75%	No Filings	No Filings	No Filings
TPA Total	4	3	75% ▼	No Filings	No Filings	No Filings
AMERICAN FINANCIAL GROUP Group Total	17	12	71%	3	3	100%
AMTRUST INSURANCE	FROIs Filed	Timely FROIs	Compliance	Payments Made	Timely Payments	Complianc
CA437 AMTURST NORTH AMERICA	4	1	25%	1	1	100%
CA490 SECURITY NATIONAL INSURANCE	1	0	0%	1	0	0%
CA342 TECHNOLOGY INSURANCE	15	4	27%	3	2	67%
CA381 WESCO INSURANCE	15	3	20%	3	2	67%
Total	35	8	20% ▼	8	5	63%
AMTRUST INSURANCE Group Total	35	8	23%	8	5	63%

# Lost Time FROI and Initial Indemnity Payments Annual

Insurance Company	Total Lost Time FROIs Filed	Lost Time FROIs Filed Timely	Compliance Percentage	Total Initial Indemnity Payments Made	Initial Indemnity Payments Made Timely	Compliand Percentag	
ARCH INSURANCE	FROIs Filed	Timely FROIs	Compliance	Payments Made	Timely Payments	Complian	се
ARCH INSURANCE	*	*	*	*	*	*	
CA072 CHARTER OAK FIRE INSURANCE	*	*	*	*	*	*	
Total	*	*	*	*	*	*	
ARCH INSURANCE TPA Administered Claims							
CA040 BROADSPIRE SERVICES	15	14	93%	4	4	100%	
CA070 CANNON COCHRAN MANAGEMENT SERVICES	3	2	67%	3	2	67%	
CA116 CORVEL ENTERPRISE COMP	9	5	56%	4	3	75%	
CA117 COTTINGHAM & BUTLER CLAIMS SERVICES	12	10	83%	12	6	50%	
CA160 ESIS	1	0	0%	1	1	100%	
CA190 GALLAGHER BASSETT SERVICES	25	13	52%	9	6	67%	
CA204 HELMSMAN MANAGEMENT SERVICES	1	0	0%	1	1	100%	
CA300 SEDGWICK CLAIMS MANAGEMENT SERVICES	11	8	73%	1	0	0%	
CA340 YORK RISK SERVICES	1	1	100%	No Filings	No Filings	No Filings	
TPA Total	78	53	68% ▼	35	23	66%	•
ARCH INSURANCE Group Total	78	53	68% ▼	35	23	66%	٠,
BATH IRON WORKS	FROIs Filed	Timely FROIs	Compliance	Payments Made	Timely Payments	Complian	се
CA036 BATH IRON WORKS	67	64	96%	36	36	100%	
Total	67	64	96%	36	36	100%	4
BATH IRON WORKS Group Total	67	64	96%	36	36	100%	_
BENCHMARK INSURANCE	FROIs Filed	Timely FROIs	Compliance	Payments Made	Timely Payments	Complian	се
CA034 BENCHMARK INSURANCE	2	0	0%	1	0	0%	
Total	2	0	0% ▼	1	0	0%	•
BENCHMARK INSURANCE Group Total	2	0	0% 🔻	1	0	0%	٠,
BERKLEY CASUALTY CO	FROIs Filed	Timely FROIs	Compliance	Payments Made	Timely Payments	Complian	ce
CA485 BERKLEY CASUALTY	1	0	0%	No Filings	No Filings	No Filings	
Total	1	0	0% ▼	No Filings	No Filings	No Filings	_
BERKLEY CASUALTY CO Group Total	1	0	0% 🔻	No Filings	No Filings	No Filings	
BERKSHIRE HATHAWAY INSURANCE	FROIs Filed	Timely FROIs	Compliance	Payments Made	Timely Payments	Complian	Ce
CA037 BERKSHIRE HATHAWAY DIRECT INSURANCE	1	1	100%	No Filings	No Filings	No Filings	-
CA114 BERKSHIRE HATHAWAY HOMESTATE INSURANCE	3	1	33%	1	0	0%	
		2	67%	No Filings	No Filings	No Filings	
CA474 NATIONAL LIABILITY AND FIRE INSURANCE	3	_	01/0				
CA474 NATIONAL LIABILITY AND FIRE INSURANCE  Total	7	4	57% <b>▼</b>	1	0	0%	•

# Lost Time FROI and Initial Indemnity Payments Annual

Insurance Company	Total Lost Time FROIs Filed	Lost Time FROIs Filed Timely	Compliance Percentage	Total Initial Indemnity Payments Made	Initial Indemnity Payments Made Timely	Compliand Percentag	
BROADSPIRE SERVICES	FROIs Filed	Timely FROIs	Compliance	Payments Made	Timely Payments	Complian	се
CA040 BROADSPIRE SERVICES	130	100	77%	38	31	82%	
Total	130	100	<b>77</b> % ▼	38	31	82%	▼
BROADSPIRE SERVICES Group Total	130	100	77% 🔻	38	31	82%	•
BROTHERHOOD MUTUAL INSURANCE COMPANY	FROIs Filed	Timely FROIs	Compliance	Payments Made	Timely Payments	Complian	се
CA043 BROTHERHOOD MUTUAL INSURANCE COMPANY	2	1	50%	2	1	50%	
Total	2	1	50% ▼	2	1	50%	•
BROTHERHOOD MUTUAL INSURANCE COMPANY Group Total	2	1	50% ▼	2	1	50%	•
CANNON COCHRAN MANAGEMENT SERVICES	FROIs Filed	Timely FROIs	Compliance	Payments Made	Timely Payments	Complian	се
CA070 CANNON COCHRAN MANAGEMENT SERVICES	183	129	70%	77	58	75%	
Total	183	129	70% ▼	77	58	75%	•
CANNON COCHRAN MANAGEMENT SERVICES Group Total	183	129	70%	77	58	75%	•
CAROLINA CASULTY INSURANCE CAROLINA CASULTY INSURANCE	FROIs Filed	Timely FROIs	Compliance *	Payments Made	Timely Payments	Complian	се
Total	*	*	*	*	*	*	
CAROLINA CASULTY INSURANCE TPA Administered Claims							
CA190 GALLAGHER BASSETT SERVICES	9	3	33%	5	3	60%	
TPA Total	9	3	33% ▼	5	3	60%	•
CAROLINA CASULTY INSURANCE Group Total	9	3	33% 🔻	5	3	60%	•
CHESTERFIELD SERVICES	FROIs Filed	Timely FROIs	Compliance	Payments Made	Timely Payments	Complian	се
CA080 CHESTERFIELD SERVICES	3	1	33%	4	4	100%	
Total	3	1	33% ▼	4	4	100%	<b>A</b>
CHESTERFIELD SERVICES Group Total	3	1	33%	4	4	100%	$\blacksquare$

# Lost Time FROI and Initial Indemnity Payments Annual

Insurance Company	Total Lost Time FROIs Filed	Lost Time FROIs Filed Timely	Compliance Percentage	Total Initial Indemnity Payments Made	Initial Indemnity Payments Made Timely	Complian Percenta	
CHUBB INSURANCE	FROIs Filed	Timely FROIs	Compliance	Payments Made	Timely Payments	Compliar	ıce
ACE AMERICAN INSURANCE COMPANY	*	*	*	*	*	*	
ACE INSURANCE	*	*	*	*	*	*	
CA046 CHUBB INSURANCE	*	*	*	*	*	*	
CA090 FEDERAL INSURANCE	*	*	*	*	*	*	
INDEMNITY INS CO OF NORTH AMERICA	*	*	*	*	*	*	
CA268 NORTH AMERICAN RISK SERVICES	*	*	*	*	*	*	
Total	*	*	*	*	*	*	
CHUBB INSURANCE TPA Administered Claims							
CA040 BROADSPIRE SERVICES	5	3	60%	No Filings	No Filings	No Filings	
CA070 CANNON COCHRAN MANAGEMENT SERVICES	6	3	50%	2	0	0%	
CA110 CONSTITUTION STATE SERVICES	20	5	25%	13	10	77%	
CA116 CORVEL ENTERPRISE COMP	38	25	66%	8	4	50%	
CA160 ESIS	55	7	13%	39	20	51%	
CA190 GALLAGHER BASSETT SERVICES	107	79	74%	42	29	69%	
CA204 HELMSMAN MANAGEMENT SERVICES	4	2	50%	4	4	100%	
CA433 NEXT LEVEL ADMINISTRATOR LLC	1	0	0%	No Filings	No Filings	No Filings	
CA295 RYDER SERVICES	2	0	0%	No Filings	No Filings	No Filings	
CA300 SEDGWICK CLAIMS MANAGEMENT SERVICES	315	289	92%	62	60	97%	
CA340 YORK RISK SERVICES	9	8	89%	4	3	75%	
TPA Total	562	421	75% ▼	174	130	75%	•
CHUBB INSURANCE Group Total	562	421	75%	174	130	75%	•
CIANBRO CORPORATION	FROIs Filed	Timely FROIs	Compliance	Payments Made	Timely Payments	Compliar	ıce
CA085 CIANBRO CORPORATION	2	2	100%	1	0	0%	
Total	2	2	100%	1	0	0%	,
CIANBRO CORPORATION Group Total	2	2	100%	1	0	0%	,
CINCINNATI INSURANCE	FROIs Filed	Timely FROIs	Compliance	Payments Made	Timely Payments	Compliar	ice
CA438 CINCINNATI INSURANCE	9	2	22%	4	3	75%	
Total	9	2	22% 🔻	4	3	75%	•
CINCINNATI INSURANCE Group Total	9	2	22%	4	3	75%	٠,

# Lost Time FROI and Initial Indemnity Payments Annual

Insurance Company	Total Lost Time FROIs Filed	Lost Time FROIs Filed Timely	Compliance Percentage	Total Initial Indemnity Payments Made	Initial Indemnity Payments Made Timely	Complia Percenta	
CNA INSURANCE	FROIs Filed	Timely FROIs	Compliance	Payments Made	Timely Payments	Complia	nce
CA017 AMERICAN CASUALTY COMPANY OF READING PA	1	0	0%	1	1	100%	
CA083 CNA CLAIMS PLUS	4	1	25%	4	3	75%	
CA271 NATIONAL FIRE INSURANCE	3	2	67%	3	3	100%	
CA329 VALLEY FORGE INSURANCE COMPANY	No Filings	No Filings	No Filings	1	1	100%	
Total	8	3	38% ▼	9	8	89%	<b>A</b>
CNA INSURANCE TPA Administered Claims							
CA040 BROADSPIRE SERVICES	2	2	100%	No Filings	No Filings	No Filings	3
CA190 GALLAGHER BASSETT SERVICES	4	4	100%	1	0	0%	
TPA Total	6	6	100%	1	0	0%	•
CNA INSURANCE Group Total	14	9	64%	10	8	80%	•
CONSTITUTION STATE SERVICES	FROIs Filed	Timely FROIs	Compliance	Payments Made	Timely Payments	Complia	nce
CA110 CONSTITUTION STATE SERVICES	28	7	25%	17	14	82%	
Total	28	7	25% ▼	17	14	82%	•
CONSTITUTION STATE SERVICES Group Total	28	7	25%	17	14	82%	,
CONTINENTAL INDEMNITY	FROIs Filed	Timely FROIs	Compliance	Payments Made	Timely Payments	Complia	nce
CA115 CONTINENTAL INDEMNITY	2	1	50%	1	0	0%	
Total	2	1	50% ▼	1	0	0%	•
CONTINENTAL INDEMNITY Group Total	2	1	50% ▼	1	0	0%	•
CORVEL ENTERPRISE COMP CA116 CORVEL ENTERPRISE COMP	FROIs Filed 151	Timely FROIs 93	Compliance 62%	Payments Made 49	Timely Payments	Complia 63%	nce
Total	151	93	62% ▼	49	31	63%	1
CORVEL ENTERPRISE COMP Group Total	151	93	62%	49	31	63%	•
COTTINGHAM & BUTLER CLAIMS SERVICES	FROIs Filed	Timely FROIs	Compliance	Payments Made	Timely Payments	Complia	nce
CA117 COTTINGHAM & BUTLER CLAIMS SERVICES	22	16	73%	13	7	54%	
Total	22	16	73% ▼	13	7	54%	•
COTTINGHAM & BUTLER CLAIMS SERVICES Group Total	22	16	73%	13	7	54%	٠,
CROSS INSURANCE	FROIs Filed	Timely FROIs	Compliance	Payments Made	Timely Payments	Complia	nce
CA093 CROSS INSURANCE	1896	1725	91%	362	349	96%	
Total	1896	1725	91%	362	349	96%	4
CROSS INSURANCE Group Total	1896	1725	91% 🔺	362	349	96%	4
EASTERN ALLIANCE INSURANCE	FROIs Filed	Timely FROIs	Compliance	Payments Made	Timely Payments	Complia	nce
CA141 EASTERN ALLIANCE INSURANCE	227	174	77%	77	63	82%	
Total	227	174	77% 🔻	77	63	82%	•
EASTERN ALLIANCE INSURANCE Group Total	227	174	77%	77	63	82%	

<sup>▼</sup> Indicates benchmark not met

# Lost Time FROI and Initial Indemnity Payments Annual

Insurance Company	Total Lost Time FROIs Filed	Lost Time FROIs Filed Timely	Compliance Percentage	Total Initial Indemnity Payments Made	Initial Indemnity Payments Made Timely	Complian Percenta	
ELECTRIC INSURANCE	FROIs Filed	Timely FROIs	Compliance	Payments Made	Timely Payments	Complian	ıce
CA150 ELECTRIC INSURANCE	*	*	*	*	*	*	
Tota	*	*	*	*	*	*	
ELECTRIC INSURANCE TPA Administered Claims CA300 SEDGWICK CLAIMS MANAGEMENT SERVICES	14	13	93%	6	6	100%	
TPA Tota	I 14	13	93%	6	6	100%	<b>A</b>
ELECTRIC INSURANCE Group Tota	14	13	93% 🔺	6	6	100%	<b>A</b>
EMPLOYERS HOLDING INSURANCE CA480 EMPLOYERS ASSURANCE COMPANY	FROIs Filed	Timely FROIs	Compliance	Payments Made	Timely Payments	Compliar	ice
CA481 EMPLOYERS COMPENSATION INSURANCE	*	*	*	*	*	*	
CA479 EMPLOYERS PREFERRED INSURANCE	*	*	*	*	*	*	
Tota	*	*	*	*	*	*	
EMPLOYERS HOLDING INSURANCE TPA Administered Claims CA040 BROADSPIRE SERVICES	16	9	56%	7	6	86%	
TPA Tota	I 16	9	56% ▼	7	6	86%	•
EMPLOYERS HOLDING INSURANCE Group Tota	16	9	56% ▼	7	6	86%	•
ESIS	FROIs Filed	Timely FROIs	Compliance	Payments Made	Timely Payments	Complian	ıce
CA160 ESIS	125	25	20%	77	29	38%	
Tota	I 125	25	20% ▼	77	29	38%	•
ESIS Group Tota	125	25	20% 🔻	77	29	38%	•
EVEREST REINS HOLDINGS GROUP EVEREST REINS HOLDINGS	FROIs Filed	Timely FROIs	Compliance	Payments Made	Timely Payments	Compliar	ice
Tota	*	*	*	*	*	*	
EVEREST REINS HOLDINGS GROUP TPA Administered Claims CA190 GALLAGHER BASSETT SERVICES	7	4	57%	1	1	100%	
CA300 SEDGWICK CLAIMS MANAGEMENT SERVICES	9	6	57% 67%	No Filings	No Filings	No Filings	
TPA Tota	-	10	63% <b>▼</b>	1	1	100%	<b>A</b>
EVEREST REINS HOLDINGS GROUP Group Tota	I 16	10	63% 🔻	1	1	100%	<b>A</b>
FAIRFAX FINANCIAL GROUP	FROIs Filed	Timely FROIs	Compliance	Payments Made	Timely Payments	Compliar	ice
CA257 NORTH RIVER INSURANCE	1	0	0%	No Filings	No Filings	No Filings	
CA375 UNITED STATES FIRE INSURANCE	8	2	25%	1	0	0%	
Tota	9	2	22% ▼	1	0	0%	•
FAIRFAX FINANCIAL GROUP TPA Administered Claims	7	7	4000/		2	4000/	
CA040 BROADSPIRE SERVICES  TPA Tota	7	7 <b>7</b>	100% <b>100%</b>	2 2	2	100% <b>100%</b>	_
					_		
FAIRFAX FINANCIAL GROUP Group Tota	I 16	9	56% ▼	3	2	67%	▼

<sup>▲</sup> Indicates benchmark met or exceeded

<sup>▼</sup> Indicates benchmark not met

# Lost Time FROI and Initial Indemnity Payments Annual

Insurance Company	Total Lost Time FROIs Filed	Lost Time FROIs Filed Timely	Compliance Percentage	Total Initial Indemnity Payments Made	Initial Indemnity Payments Made Timely	Complian Percenta	
FEDERATED MUTUAL INSURANCE	FROIs Filed	Timely FROIs	Compliance	Payments Made	Timely Payments	Compliar	псе
CA091 FEDERATED MUTUAL INSURANCE	16	9	56%	6	5	83%	
Total	16	9	56% ▼	6	5	83%	•
FEDERATED MUTUAL INSURANCE Group Total	16	9	56% ▼	6	5	83%	•
FEDERATED RURAL ELECTRIC INSURANCE CA475 FEDERATED RURAL ELECTRIC INSURANCE	FROIs Filed	Timely FROIs	Compliance *	Payments Made	Timely Payments	Compliar *	ıce
Total	*	*	*	*	*	*	
FEDERATED RURAL ELECTRIC INSURANCE Group Total	*	*	*	*	*	*	
FRANKENMUTH INSURANCE CA095 FRANKENMUTH INSURANCE	FROIs Filed	Timely FROIs	Compliance 0%	Payments Made 2	Timely Payments	Compliar 100%	ıce
Total	3	0	0% ▼	2	2	100%	<b>A</b>
FRANKENMUTH INSURANCE Group Total	3	0	0% 🔻	2	2	100%	_
FUTURECOMP CA175 FUTURECOMP	FROIs Filed	Timely FROIs	Compliance 95%	Payments Made	Timely Payments	Compliar 77%	ıce
Total	193	184	95%	47	36	77%	_
FUTURECOMP Group Total	193	184	95%	47	36	77%	_
GALLAGHER BASSETT SERVICES CA190 GALLAGHER BASSETT SERVICES	FROIs Filed 658	Timely FROIs 443	Compliance 67%	Payments Made 230	Timely Payments	Compliar 73%	ıce
Total	658	443	67% ▼	230	167	73%	_
GALLAGHER BASSETT SERVICES Group Total	658	443	67%	230	167	73%	•
GREAT WEST INSURANCE CA196 GREAT WEST INSURANCE	FROIs Filed	Timely FROIs	Compliance 0%	Payments Made	Timely Payments	Compliar 67%	ıce
Total	3	0	0% ▼	3	2	67%	•
GREAT WEST INSURANCE Group Total	3	0	0% 🔻	3	2	67%	•
GUARD INSURANCE CA019 AMGUARD INSURANCE CA140 EASTGUARD INSURANCE	FROIs Filed 21 6	Timely FROIs 11 5	Compliance 52% 83%	Payments Made 7	Timely Payments 6	<b>Compliar</b> 86% 100%	ıce
CA140 EASTGUARD INSURANCE CA272 NORGUARD INSURANCE	17	5 10	83% 59%	4	3	75%	
Total	44	26	59% ▼	12	10	83%	_
GUARD INSURANCE Group Total	44	26	59%	12	10	83%	·
HANNAFORD BROTHERS	FROIs Filed	Timely FROIs	Compliance	Payments Made	Timely Payments	Compliar	nce
CA201 HANNAFORD BROTHERS	249	201	81%	113	89	79%	100
Total	249	201	81% 🔻	113	89	79%	•
HANNAFORD BROTHERS Group Total	249	201	81%	113	89	79%	_

<sup>▲</sup> Indicates benchmark met or exceeded

<sup>▼</sup> Indicates benchmark not met

# Lost Time FROI and Initial Indemnity Payments Annual

Insurance Company	Total Lost Time FROIs Filed	Lost Time FROIs Filed Timely	Compliance Percentage	Total Initial Indemnity Payments Made	Initial Indemnity Payments Made Timely	Compliance Percentage
HANOVER INSURANCE	FROIs Filed	Timely FROIs	Compliance	Payments Made	Timely Payments	Compliance
CA428 ALLMERICA FINANCIAL BENEFIT INSURANCE	11	6	55%	3	3	100%
CA048 CITIZENS INSURANCE COMPANY OF AMERICA	7	4	57%	3	2	67%
CA429 HANOVER AMERICAN INSURANCE	6	5	83%	1	1	100%
CA202 HANOVER INSURANCE	12	5	42%	3	2	67%
CA228 MASSACHUSETTS BAY INSURANCE	4	2	50%	No Filings	No Filings	No Filings
Total	40	22	55% ▼	10	8	80%
HANOVER INSURANCE Group Total	40	22	55%	10	8	80%
HARTFORD INSURANCE	FROIs Filed	Timely FROIs	Compliance	Payments Made	Timely Payments	Compliance
CA188 HARTFORD ACCIDENT & INDEMNITY	6	4	67%	2	1	50%
CA185 HARTFORD CASUALTY INSURANCE	7	6	86%	5	4	80%
CA203 HARTFORD FIRE INSURANCE	26	20	77%	6	6	100%
CA186 HARTFORD INSURANCE COMPANY OF THE MIDWEST	10	5	50%	7	6	86%
CA187 HARTFORD UNDERWRITERS INSURANCE	18	16	89%	11	9	82%
CA288 PROPERTY & CASUALTY INSURANCE COMPANY OF HARTFORD	27	22	81%	8	8	100%
CA296 SENTINEL INSURANCE	2	1	50%	No Filings	No Filings	No Filings
CA319 TRUMBULL INSURANCE	21	17	81%	3	3	100%
CA321 TWIN CITY FIRE INSURANCE	13	8	62%	6	5	83%
Total	130	99	76% ▼	48	42	88%
HARTFORD INSURANCE TPA Administered Claims						
CA040 BROADSPIRE SERVICES	1	1	100%	No Filings	No Filings	No Filings
CA070 CANNON COCHRAN MANAGEMENT SERVICES	5	3	60%	No Filings	No Filings	No Filings
CA116 CORVEL ENTERPRISE COMP	7	3	43%	No Filings	No Filings	No Filings
CA190 GALLAGHER BASSETT SERVICES	2	0	0%	No Filings	No Filings	No Filings
CA204 HELMSMAN MANAGEMENT SERVICES	1	1	100%	1	1	100%
CA300 SEDGWICK CLAIMS MANAGEMENT SERVICES	13	11	85%	2	2	100%
TPA Total	29	19	66% ▼	3	3	100%
HARTFORD INSURANCE Group Total	159	118	74%	51	45	88%
HELMSMAN MANAGEMENT SERVICES CA204 HELMSMAN MANAGEMENT SERVICES	FROIs Filed 142	Timely FROIs 86	Compliance 61%	Payments Made 29	Timely Payments 22	Compliance 76%
Total	142	86	61%	29	22	76%
HELMSMAN MANAGEMENT SERVICES Group Total	142	86	61%	29	22	76%

# Lost Time FROI and Initial Indemnity Payments Annual

Insurance Company	Total Lost Time FROIs Filed	Lost Time FROIs Filed Timely	Compliance Percentage	Total Initial Indemnity Payments Made	Initial Indemnity Payments Made Timely	Compliar Percenta	
LIBERTY MUTUAL INSURANCE	FROIs Filed	Timely FROIs	Compliance	Payments Made	Timely Payments	Complia	nce
CA003 AMERICAN FIRE & CASUALTY INSURANCE	7	6	86%	5	4	80%	
CA380 EMPLOYERS INSURANCE OF WAUSAU	10	4	40%	6	3	50%	
CA210 LIBERTY MUTUAL INSURANCE	255	155	61%	89	73	82%	
CA406 OHIO CASUALTY INSURANCE	10	7	70%	5	5	100%	
CA407 OHIO SECURITY INSURANCE	22	17	77%	14	10	71%	
CA408 WEST AMERICAN INSURANCE	1	0	0%	1	1	100%	
Total	305	189	62% ▼	120	96	80%	▼
LIBERTY MUTUAL INSURANCE Group Total	305	189	62%	120	96	80%	•
MAINE AUTOMOBILE DEALERS ASSOCIATION	FROIs Filed	Timely FROIs	Compliance	Payments Made	Timely Payments	Complia	nce
CA220 MAINE AUTOMOBILE DEALERS ASSOCIATION	3	0	0%	8	1	13%	
Total	3	0	0% ▼	8	1	13%	▼
MAINE AUTOMOBILE DEALERS ASSOCIATION Group Total	3	0	0% ▼	8	1	13%	•
MAINE EMPLOYERS' MUTUAL INSURANCE	FROIs Filed	Timely FROIs	Compliance	Payments Made	Timely Payments	Complia	nce
CA260 MAINE EMPLOYERS' MUTUAL INSURANCE	4830	3361	70%	1518	1313	87%	
Total	4830	3361	70% ▼	1518	1313	87%	<b>A</b>
MAINE EMPLOYERS' MUTUAL INSURANCE Group Total	4830	3361	70% ▼	1518	1313	87%	•
MAINE HEALTHCARE ASSOCIATION CA234 MAINE HEALTHCARE ASSOCIATION	FROIs Filed	Timely FROIs	Compliance 61%	Payments Made	Timely Payments	Complia 71%	nce
Total	147	89	61%	112	80	71%	_
				112			
MAINE HEALTHCARE ASSOCIATION Group Total	147	89	61%	112	80	71%	•
MAINE MOTOR TRANSPORT ASSOCIATION	FROIs Filed	Timely FROIs	Compliance	Payments Made	Timely Payments	Complia	nce
CA230 MAINE MOTOR TRANSPORT ASSOCIATION	150	144	96%	21	18	86%	
Total	150	144	96%	21	18	86%	▼
MAINE MOTOR TRANSPORT ASSOCIATION Group Total	150	144	96%	21	18	86%	•
MAINE MUNICIPAL ASSOCIATION	FROIs Filed	Timely FROIs	Compliance	Payments Made	Timely Payments	Complia	nce
CA225 MAINE MUNICIPAL ASSOCIATION	902	853	95%	149	137	92%	
Total	902	853	95%	149	137	92%	<b>A</b>
MAINE MUNICIPAL ASSOCIATION Group Total	902	853	95%	149	137	92%	<b>A</b>
MAINE SCHOOL MANAGEMENT ASSOCIATION	FROIs Filed	Timely FROIs	Compliance	Payments Made	Timely Payments	Complia	nce
CA250 MAINE SCHOOL MANAGEMENT ASSOCIATION	268	250	93%	87	82	94%	
Total	268	250	93%	87	82	94%	<b>A</b>
MAINE SCHOOL MANAGEMENT ASSOCIATION Group Total	268	250	93%	87	82	94%	<b>A</b>

# Lost Time FROI and Initial Indemnity Payments Annual

Insurance Company	Total Lost Time FROIs Filed	Lost Time FROIs Filed Timely	Compliance Percentage	Total Initial Indemnity Payments Made	Initial Indemnity Payments Made Timely	Compliance Percentage
MARKEL CORP GROUP STATE NATIONAL INSURANCE	FROIs Filed	Timely FROIs	Compliance	Payments Made	Timely Payments	Compliance
Total	*	*	*	*	*	*
MARKEL CORP GROUP TPA Administered Claims						
CA070 CANNON COCHRAN MANAGEMENT SERVICES	4	1	25%	1	0	0%
CA190 GALLAGHER BASSETT SERVICES	1	1	100%	1	1	100%
TPA Total	5	2	40%	2	1	50% ▼
MARKEL CORP GROUP Group Total	5	2	40%	2	1	50% ▼
MATRIX ABSENCE MANAGEMENT	FROIs Filed	Timely FROIs	Compliance	Payments Made	Timely Payments	Compliance
CA252 MATRIX ABSENCE MANAGEMENT, INC.	53	22	42%	3	3	100%
Total	53	22	42% ▼	3	3	100%
MATRIX ABSENCE MANAGEMENT Group Total	53	22	42%	3	3	100% 🔺
MEADOWBROOK INSURANCE	FROIs Filed	Timely FROIs	Compliance	Payments Made	Timely Payments	Compliance
CA255 MEADOWBROOK INSURANCE	4	2	50%	2	2	100%
Total	4	2	50% ▼	2	2	100%
MEADOWBROOK INSURANCE Group Total	4	2	50% ▼	2	2	100% 🔺
MITSUI SUMITOMO INS CO OF AMERICA MITSUI SUMITOMO INS CO OF AMERICA	FROIs Filed	Timely FROIs	Compliance *	Payments Made	Timely Payments	Compliance
Total	*	*	*	*	*	*
MITSUI SUMITOMO INS CO OF AMERICA TPA Administered Claims						
CA070 CANNON COCHRAN MANAGEMENT SERVICES	1	0	0%	No Filings	No Filings	No Filings
CA300 SEDGWICK CLAIMS MANAGEMENT SERVICES	1	0	0%	No Filings	No Filings	No Filings
TPA Total	2	0	0% ▼	No Filings	No Filings	No Filings
MITSUI SUMITOMO INS CO OF AMERICA Group Total	2	0	0% ▼	No Filings	No Filings	No Filings
NATIONAL LIABILITY & FIRE INSURANCE	FROIs Filed	Timely FROIs	Compliance	Payments Made	Timely Payments	Compliance
CA474 NATIONAL LIABILITY AND FIRE INSURANCE	3	2	67%	No Filings	No Filings	No Filings
Total	3	2	67%	No Filings	No Filings	No Filings
NATIONAL LIABILITY & FIRE INSURANCE Group Total	3	2	67%	No Filings	No Filings	No Filings
NATIONWIDE INSURANCE	FROIs Filed	Timely FROIs	Compliance	Payments Made	Timely Payments	Compliance
CA291 NATIONWIDE AGRIBUSINESS INSURANCE	1	0	0%	1	1	100%
Total	1	0	0% ▼	1	1	100%
NATIONWIDE INSURANCE Group Total	1	0	0% 🔻	1	1	100%

# Lost Time FROI and Initial Indemnity Payments Annual

Insurance Company	Total Lost Time FROIs Filed	Lost Time FROIs Filed Timely	Compliance Percentage	Total Initial Indemnity Payments Made	Initial Indemnity Payments Made Timely	Compliand Percentag	
NEXT LEVEL ADMINISTRATOR LLC	FROIs Filed	Timely FROIs	Compliance	Payments Made	Timely Payments	Compliano	се
CA433 NEXT LEVEL ADMINISTRATORS LLC	12	4	33%	7	6	86%	
Total	12	4	33% ▼	7	6	86%	•
NEXT LEVEL ADMINISTRATOR LLC TPA Administered Claims							
CA070 CANNON COCHRAN MANAGEMENT SERVICES	4	0	0%	2	1	50%	
TPA Total	4	0	0% ▼	2	1	50%	▼
NEXT LEVEL ADMINISTRATOR LLC Group Total	16	4	25%	9	7	78%	•
NGM INSURANCE	FROIs Filed	Timely FROIs	Compliance	Payments Made	Timely Payments	Compliano	ce
CA265 NGM INSURANCE	2	0	0%	1	1	100%	
Total	2	0	0% ▼	1	1	100%	<b>A</b>
NGM INSURANCE Group Total	2	0	0% ▼	1	1	100%	<b>A</b>
NORTH AMERICAN RISK SERVICES	FROIs Filed	Timely FROIs	Compliance	Payments Made	Timely Payments	Compliano	се
CA268 NORTH AMERICAN RISK SERVICES	1	0	0%	1	1	100%	
Total	1	0	0% ▼	1	1	100%	•
NORTH AMERICAN RISK SERVICES Group Total	1	0	0% ▼	1	1	100%	•
OLD REPUBLIC INSURANCE	FROIs Filed	Timely FROIs	Compliance	Payments Made	Timely Payments	Compliano	се
OLD REPUBLIC GENERAL INSURANCE CORP.	*	*	*	*	*	*	
OLD REPUBLIC INSURANCE	*	*	*	*	*	*	
Total	*	*	*	*	*	*	
OLD REPUBLIC INSURANCE TPA Administered Claims							
CA070 CANNON COCHRAN MANAGEMENT SERVICES	32	21	66%	13	7	54%	
CA110 CONSTITUTION STATE SERVICES	2	0	0%	No Filings	No Filings	No Filings	
CA116 CORVEL ENTERPRISE COMP	2	1	50%	2	1	50%	
CA160 ESIS	4	0	0%	4	1	25%	
CA190 GALLAGHER BASSETT SERVICES	37	23	62%	15	13	87%	
CA204 HELMSMAN MANAGEMENT SERVICES	3	2	67%	2	2	100%	
CA252 MATRIX ABSENCE MANAGEMENT, INC.	53	22	42%	3	3	100%	
CA300 SEDGWICK CLAIMS MANAGEMENT SERVICES	22	18	82%	12	5	42%	
TPA Total	155	87	56% ▼	51	32	63%	•
OLD REPUBLIC INSURANCE Group Total	155	87	56%	51	32	63%	▼

<sup>▲</sup> Indicates benchmark met or exceeded

<sup>▼</sup> Indicates benchmark not met

# Lost Time FROI and Initial Indemnity Payments Annual

Insurance Company	Total Lost Time FROIs Filed	Lost Time FROIs Filed Timely	Compliance Percentage	Total Initial Indemnity Payments Made	Initial Indemnity Payments Made Timely	Complian Percenta	
PENNSYLVANIA MFG ASSN	FROIs Filed	Timely FROIs	Compliance	Payments Made	Timely Payments	Compliar	nce
MANUFACTURERS ALLIANCE INSURANCE	*	*	*	*	*	*	
PENNSYLVANIA MFG ASSN	*	*	*	*	*	*	
PENNSYLVANIA MFG INDEMNITY CO	*	*	*	*	*	*	
Total	*	*	*	*	*	*	
PENNSYLVANIA MFG ASSN TPA Administered Claims CA190 GALLAGHER BASSETT SERVICES	49	22	45%	18	10	56%	
CA323 THE AMERICAN EQUITY UNDERWRITERS	2	0	0%	No Filings	No Filings	No Filings	:
TPA Total	51	22	43% ▼	18	10	56%	_
PENNSYLVANIA MFG ASSN Group Total	51	22	43%	18	10	56%	
PROTECTIVE INSURANCE CA277 PROTECTIVE INSURANCE COMPANY	FROIs Filed	Timely FROIs *	Compliance *	Payments Made	Timely Payments  *	Compliar *	nce
Total	*	*	*	*	*	*	
PROTECTIVE INSURANCE TPA Administered Claims							
CA040 BROADSPIRE SERVICES	20	12	60%	10	7	70%	
CA300 SEDGWICK CLAIMS MANAGEMENT SERVICES	6	6	100%	1	0	0%	
TPA Total	26	18	69% ▼	11	7	64%	_
PROTECTIVE INSURANCE Group Total	26	18	69% 🔻	11	7	64%	•
QBE INSURANCE GROUP CA268 NORTH AMERICAN RISK SERVICES	FROIs Filed *	Timely FROIs	Compliance	Payments Made	Timely Payments	Compliar *	nce
Total	*	*	*	*	*	*	
QBE INSURANCE GROUP TPA Administered Claims							
CA190 GALLAGHER BASSETT SERVICES	1	0	0%	No Filings	No Filings	No Filings	;
CA300 SEDGWICK CLAIMS MANAGEMENT SERVICES	28	21	75%	7	6	86%	
TPA Total	29	21	72%	7	6	86%	•
QBE INSURANCE GROUP Group Total	29	21	72%	7	6	86%	•
RYDER SERVICES	FROIs Filed	Timely FROIs	Compliance	Payments Made	Timely Payments	Compliar	nce
CA295 RYDER SERVICES	2	0	0%	No Filings	No Filings	No Filings	;
Total	2	0	0% ▼	No Filings	No Filings	No Filings	
RYDER SERVICES Group Total	2	0	0% 🔻	No Filings	No Filings	No Filings	_

# Lost Time FROI and Initial Indemnity Payments Annual

SAFETY NATIONAL CASUALTY CORP	Insurance Company	Total Lost Time FROIs Filed	Lost Time FROIs Filed Timely	Compliance Percentage	Total Initial Indemnity Payments Made	Initial Indemnity Payments Made Timely	Compliar Percenta	
SAFETY NATIONAL CASUALTY CORP	SAFETY NATIONAL CASUALTY CORP	FROIs Filed	Timely FROIs	Compliance	Payments Made	Timely Payments	Complia	nce
SAFETY NATIONAL CASUALTY CORP TPA Administered Claims	CA252 MATRIX ABSENCE MANAGEMENT, INC.	*	*	*	*	*	*	
SAFETY NATIONAL CASUALTY CORP TPA Administered Claims	SAFETY NATIONAL CASUALTY CORP	*	*	*	*	*	*	
CA040 BROADSPIRE SERVICES	Total	*	*	*	*	*	*	
CA070 CANNON COCHRAN MANAGEMENT SERVICES   5	SAFETY NATIONAL CASUALTY CORP TPA Administered Claims							
CA110 CONSTITUTION STATE SERVICES   2 0 0 0%   2 2 2 100%   CA116 CORVEL ENTERPRISE COMP   10 4 40%   44 3 3 75%   CA190 GALLAGHER BASSETT SERVICES   9 7 78%   2 1 1 50%   CA190 GALLAGHER BASSETT SERVICES   53 44 83%   6 6 6 6 100%   CA300 SEDGWICK CLAIMS MANAGEMENT SERVICES   53 44 83%   6 6 6 6 100%   CA300 SEDGWICK CLAIMS MANAGEMENT SERVICES   53 44 83%   6 6 6 6 100%   CA300 SEDGWICK CLAIMS MANAGEMENT SERVICES   TPA Total   127 92 72%   7 27 22 81%   CA300 SEDGWICK CLAIMS MANAGEMENT SERVICES   TOTAL   1083 917 85%   A 312 272 87%   SEDGWICK CLAIMS MANAGEMENT SERVICES   TOTAL   1083 917 85%   A 312 272 87%   SEDGWICK CLAIMS MANAGEMENT SERVICES   TOTAL   1083 917 85%   A 312 272 87%   SEDGWICK CLAIMS MANAGEMENT SERVICES   TOTAL   1083 917 85%   A 312 272 87%   SEDGWICK CLAIMS MANAGEMENT SERVICES Group Total   1083 917 85%   A 312 272 87%   SEDGWICK CLAIMS MANAGEMENT SERVICES Group Total   1083 917 85%   A 312 272 87%   SEDGWICK CLAIMS MANAGEMENT SERVICES GROUP Total   1083 917 85%   A 312 272 87%   SEDGWICK CLAIMS MANAGEMENT SERVICES GROUP Total   1083 917 85%   A 312 272 87%   SEDGWICK CLAIMS MANAGEMENT SERVICES GROUP Total   1083 917 85%   A 312 272 87%   SEDGWICK CLAIMS MANAGEMENT SERVICES GROUP TOTAL   1083 917 85%   A 312 272 87%   SEDGWICK CLAIMS MANAGEMENT SERVICES GROUP TOTAL   1083 917 85%   A 312 272 87%   SEDGWICK CLAIMS MANAGEMENT SERVICES GROUP TOTAL   1083 917 85%   A 312 272 87%   SEDGWICK CLAIMS MANAGEMENT SERVICES GROUP TOTAL   1083 917 85%   A 312 272 87%   SEDGWICK CLAIMS MANAGEMENT SERVICES GROUP TOTAL   1083 917 85%   A 312 272 87%   SEDGWICK CLAIMS MANAGEMENT SERVICES GROUP TOTAL   1083 917 85%   A 312 272 87%   SEDGWICK CLAIMS MANAGEMENT SERVICES GROUP TOTAL   1083 917 85%   A 312 272 87%   SEDGWICK CLAIMS MANAGEMENT SERVICES GROUP TOTAL   1083 917 85%   A 312 272 87%   SEDGWICK CLAIMS MANAGEMENT SERVICES GROUP TOTAL   1083 917 85%   A 312 272 87%   SEDGWICK CLAIMS MANAGEMENT SERVICES GROUP TOTAL   1083 917 85%   A 312 85%   A 312 272 87%   SEDGWICK CLAIMS MANAGEMENT SERVICES GROUP T	CA040 BROADSPIRE SERVICES	14	12	86%	3	2	67%	
CA116 CORVEL ENTERPRISE COMP	CA070 CANNON COCHRAN MANAGEMENT SERVICES	5	4	80%	3	1	33%	
CA160 ESIS CA190 GALLAGHER BASSETT SERVICES CA300 SEDGWICK CLAIMS MANAGEMENT SERVICES  SAFETY NATIONAL CASUALTY CORP Group Total CA300 SEDGWICK CLAIMS MANAGEMENT SERVICES  SEDGWICK CLAIMS MANAGEMENT SERVICES CA300 SEDGWICK CLAIMS MANAGEMENT SERVICES CA300 SEDGWICK CLAIMS MANAGEMENT SERVICES CA300 SEDGWICK CLAIMS MANAGEMENT SERVICES  CA300 SEDGWICK CLAIMS MANAGEMENT SERVICES  CA300 SEDGWICK CLAIMS MANAGEMENT SERVICES  Total  SEDGWICK CLAIMS MANAGEMENT SERVICES  Total CA207 FLORISTS MUTUAL INSURANCE CA207 FLORISTS MUTUAL INSURANCE CA207 SENTRY INSURANCE CA308 SENTRY SELECT INSURANCE CA308 SENTRY SELECT INSURANCE  Total SERVICE AMERICAN INDEMNITY SERVICE AMERICAN INDEMNITY SERVICE AMERICAN INDEMNITY TOTAL SERVICE AMERICAN INDEMNITY TPA Administered Claims CA070 CANNON COCHRAN MANAGEMENT SERVICES  CA300 CANNON COCHRAN MANAGEMENT SERVICES  TPA Total  TTA TOTAL  TIME TRUE TRUE TORM TIME TRUE TR	CA110 CONSTITUTION STATE SERVICES	2	0	0%	2	2	100%	
CA190 GALLAGHER BASSETT SERVICES   34   21   62%   7   7   100%   CA300 SEDGWICK CLAIMS MANAGEMENT SERVICES   53   44   83%   6   6   100%	CA116 CORVEL ENTERPRISE COMP	10	4	40%	4	3	75%	
TPA Total   127   92   72%   ▼   27   22   81%	CA160 ESIS	9	7	78%	2	1	50%	
TPA Total SAFETY NATIONAL CASUALTY CORP Group Total   127   92   72%   ▼   27   22   81%	CA190 GALLAGHER BASSETT SERVICES	34	21	62%	7	7	100%	
SAFETY NATIONAL CASUALTY CORP Group Total  SEDGWICK CLAIMS MANAGEMENT SERVICES CA300 SEDGWICK CLAIMS MANAGEMENT SERVICES CA300 SEDGWICK CLAIMS MANAGEMENT SERVICES  Total  Total  SEDGWICK CLAIMS MANAGEMENT SERVICES  Total  Total  Total  Total  Total  Total  Total  Timely FROIs  Tim	CA300 SEDGWICK CLAIMS MANAGEMENT SERVICES	53	44	83%	6	6	100%	
FROIS FILED   Timely FROIS   1083   917   85%   312   272   87%   37%   312   272   87%   312   312   312   312   312   313	TPA Total	127	92	72% ▼	27	22	81%	•
Total   1083   917   85%   312   272   87%	SAFETY NATIONAL CASUALTY CORP Group Total	127	92	72%	27	22	81%	•
Total   1083   917   85%	SEDGWICK CLAIMS MANAGEMENT SERVICES	FROIs Filed	Timely FROIs	Compliance	Payments Made	Timely Payments	Complia	nce
SEDGWICK CLAIMS MANAGEMENT SERVICES Group Total   1083   917   85%	CA300 SEDGWICK CLAIMS MANAGEMENT SERVICES	1083	917	85%	312	272	87%	
FROIS Filed   Timely FROIS   Compliance   CA207 FLORISTS MUTUAL INSURANCE   12   6   50%   2   2   100%	Total	1083	917	85%	312	272	87%	4
CA207 FLORISTS MUTUAL INSURANCE       12       6       50%       2       2       100%         CA426 MIDDLESEX INSURANCE COMPANY       16       12       75%       4       4       100%         CA402 SENTRY CASUALTY       56       30       54%       33       28       85%         CA305 SENTRY INSURANCE       18       7       39%       5       4       80%         CA308 SENTRY SELECT INSURANCE       1       1       100%       No Filings       No Filings </td <td>SEDGWICK CLAIMS MANAGEMENT SERVICES Group Total</td> <td>1083</td> <td>917</td> <td>85%</td> <td>312</td> <td>272</td> <td>87%</td> <td></td>	SEDGWICK CLAIMS MANAGEMENT SERVICES Group Total	1083	917	85%	312	272	87%	
CA426 MIDDLESEX INSURANCE COMPANY       16       12       75%       4       4       100%         CA402 SENTRY CASUALTY       56       30       54%       33       28       85%         CA305 SENTRY INSURANCE       18       7       39%       5       4       80%         CA308 SENTRY SELECT INSURANCE       1       1       100%       No Filings       No F	SENTRY INSURANCE	FROIs Filed	Timely FROIs	Compliance	Payments Made	Timely Payments	Complia	nce
CA402 SENTRY CASUALTY         56         30         54%         33         28         85%           CA305 SENTRY INSURANCE         18         7         39%         5         4         80%           CA308 SENTRY SELECT INSURANCE         1         1         100%         No Filings	CA207 FLORISTS MUTUAL INSURANCE	12	6	50%	2	2	100%	
CA305 SENTRY INSURANCE       18       7       39%       5       4       80%         CA308 SENTRY SELECT INSURANCE       1       1       100%       No Filings       No Filing	CA426 MIDDLESEX INSURANCE COMPANY	16	12	75%	4	4	100%	
CA308 SENTRY SELECT INSURANCE         1         1         100%         No Filings         No Filings<	CA402 SENTRY CASUALTY	56	30	54%	33	28	85%	
Total   103   56   54%   ▼   44   38   86%	CA305 SENTRY INSURANCE	18	7	39%	5	4	80%	
SENTRY INSURANCE Group Total         103         56         54%         ▼         44         38         86%           SERVICE AMERICAN INDEMNITY         FROIs Filed         Timely FROIs         Compliance         Payments Made         Timely Payments         Compliance	CA308 SENTRY SELECT INSURANCE	1	1	100%	No Filings	No Filings	No Filings	3
SERVICE AMERICAN INDEMNITY SERVICE AMERICAN INDEMNITY  Total  * * * * * * * * * * * * * * * * * * *	Total	103	56	54% ▼	44	38	86%	•
SERVICE AMERICAN INDEMNITY	SENTRY INSURANCE Group Total	103	56	54% ▼	44	38	86%	•
Total         * <td></td> <td>FROIs Filed</td> <td>Timely FROIs</td> <td>Compliance</td> <td>Payments Made</td> <td>Timely Payments</td> <td>Complia</td> <td>nce</td>		FROIs Filed	Timely FROIs	Compliance	Payments Made	Timely Payments	Complia	nce
SERVICE AMERICAN INDEMNITY TPA Administered Claims   CA040 BROADSPIRE SERVICES   26   21   81%   11   9   82%		*	*	*	*	*	*	
CA040 BROADSPIRE SERVICES       26       21       81%       11       9       82%         CA070 CANNON COCHRAN MANAGEMENT SERVICES       3       2       67%       No Filings       No Filings       No Filings         TPA Total       29       23       79%       ▼       11       9       82%		*	*	*	*	*	*	
CA070 CANNON COCHRAN MANAGEMENT SERVICES         3         2         67%         No Filings         No Filings         No Filings           TPA Total         29         23         79%         ▼         11         9         82%		26	21	81%	11	9	82%	
TPA Total 29 23 79% ▼ 11 9 82%						-		:
								,
	SERVICE AMERICAN INDEMNITY Group Total	29	23	79%	11	9	82%	ij

<sup>▲</sup> Indicates benchmark met or exceeded

<sup>▼</sup> Indicates benchmark not met

# Lost Time FROI and Initial Indemnity Payments Annual

Insurance Company	Total Lost Time FROIs Filed	Lost Time FROIs Filed Timely	Compliance Percentage	Total Initial Indemnity Payments Made	Initial Indemnity Payments Made Timely	Compliance Percentage
SOMPO JAPAN INSURANCE	FROIs Filed	Timely FROIs	Compliance	Payments Made	Timely Payments	Compliance
SOMPO JAPAN INSURANCE COMPANY OF AMERICA	*	*	*	*	*	*
Total	*	*	*	*	*	*
SOMPO JAPAN INSURANCE TPA Administered Claims		4	050/		4	4000/
CA190 GALLAGHER BASSETT SERVICES  TPA Total	4	1	25% <b>25%</b> ▼	1	1	100% <b>100%</b>
		•				
SOMPO JAPAN INSURANCE Group Total	4	1	25% ▼	1	1	100%
STARR INDEMNITY INSURANCE	FROIs Filed	Timely FROIs	Compliance	Payments Made	Timely Payments	Compliance
STARR INDEMNITY INSURANCE	*	*	*	*	*	*
Total	*	*	*	*	*	*
STARR INDEMNITY INSURANCE TPA Administered Claims		22	700/	4.4	•	000/
CA190 GALLAGHER BASSETT SERVICES CA300 SEDGWICK CLAIMS MANAGEMENT SERVICES	33 19	26 14	79% 74%	11	9 3	82% 75%
TPA Total	52	40	74% <b>▼</b>	15	12	75% <b>80%</b> ▼
11.11.23					- =	
STARR INDEMNITY INSURANCE Group Total	52	40	77% 🔻	15	12	80%
STARSTONE NATIONAL INSURANCE STARSTONE NATIONAL INSURANCE	FROIs Filed	Timely FROIs	Compliance *	Payments Made	Timely Payments *	Compliance *
Total	*	*	*	*	*	*
STARSTONE NATIONAL INSURANCE TPA Administered Claims						
CA070 CANNON COCHRAN MANAGEMENT SERVICES	1	0	0%	No Filings	No Filings	No Filings
CA117 COTTINGHAM & BUTLER CLAIMS SERVICES	3	1	33%	No Filings	No Filings	No Filings
TPA Total	4	1	25% ▼	No Filings	No Filings	No Filings
STARSTONE NATIONAL INSURANCE Group Total	4	1	25%	No Filings	No Filings	No Filings
STATE OF MAINE WORKERS' COMPENSATION TRUST	FROIs Filed	Timely FROIs	Compliance	Payments Made	Timely Payments	Compliance
CA307 STATE OF MAINE WORKERS' COMPENSATION TRUST	1054	910	86%	107	98	92%
Total	1054	910	86%	107	98	92%
STATE OF MAINE WORKERS' COMPENSATION TRUST Group Total	1054	910	86% ▲	107	98	92%
SYNERNET	FROIs Filed	Timely FROIs	Compliance	Payments Made	Timely Payments	Compliance
CA320 SYNERNET	1517	1378	91%	271	254	94%
Total	1517	1378	91%	271	254	94%
SYNERNET Group Total	1517	1378	91% 🔺	271	254	94%
THE AMERICAN EQUITY UNDERWRITERS	FROIs Filed	Timely FROIs	Compliance	Payments Made	Timely Payments	Compliance
CA323 THE AMERICAN EQUITY UNDERWRITERS	6	3	50%	No Filings	No Filings	No Filings
Total	6	3	50% ▼	No Filings	No Filings	No Filings
THE AMERICAN EQUITY UNDERWRITERS Group Total	6	3	50%	No Filings	No Filings	No Filings

# Lost Time FROI and Initial Indemnity Payments Annual

Insurance Company	Total Lost Time FROIs Filed	Lost Time FROIs Filed Timely	Compliance Percentage	Total Initial Indemnity Payments Made	Initial Indemnity Payments Made Timely	Compliar Percenta	
TOKIO MARINE INSURANCE	FROIs Filed	Timely FROIs	Compliance	Payments Made	Timely Payments	Complia	nce
CA414 TOKIO MARINE AMERICA INSURANCE	6	0	0%	3	0	0%	
Total	6	0	0% ▼	3	0	0%	•
TOKIO MARINE INSURANCE Group Total	6	0	0% ▼	3	0	0%	•
TRAVELERS INSURANCE	FROIs Filed	Timely FROIs	Compliance	Payments Made	Timely Payments	Complia	nce
CA072 CHARTER OAK FIRE INSURANCE	147	53	36%	69	44	64%	
CA164 FARMINGTON CASUALTY	7	1	14%	6	2	33%	
CA284 PHOENIX INSURANCE	10	6	60%	5	4	80%	
CA306 STANDARD FIRE INSURANCE	22	5	23%	15	10	67%	
CA347 TRAVELERS CASUALTY & SURETY	6	0	0%	3	2	67%	
CA348 TRAVELERS CASUALTY INSURANCE COMPANY OF AMERICA	18	4	22%	11	7	64%	
CA349 TRAVELERS COMMERCIAL CASUALTY	8	0	0%	7	2	29%	
CA343 TRAVELERS INDEMNITY COMPANY	1	1	100%	No Filings	No Filings	No Filings	6
CA346 TRAVELERS INDEMNITY COMPANY OF AMERICA	6	2	33%	3	3	100%	
CA345 TRAVELERS PROPERTY CASUALTY INSURANCE	10	5	50%	6	6	100%	
Total	235	77	33% ▼	125	80	64%	_
TRAVELERS INSURANCE TPA Administered Claims							
CA110 CONSTITUTION STATE SERVICES	3	1	33%	2	2	100%	
CA300 SEDGWICK CLAIMS MANAGEMENT SERVICES	7	4	57%	5	3	60%	
TPA Total	10	5	50% ▼	7	5	71%	_
TRAVELERS INSURANCE Group Total	245	82	33% 🔻	132	85	64%	•
TYSON FOODS INC	FROIs Filed	Timely FROIs	Compliance	Payments Made	Timely Payments	Complia	nce
CA435 TYSON FOODS INC	3	2	67%	2	1	50%	
Total	3	2	67%	2	1	50%	_
TYSON FOODS INC Group Total	3	2	67%	2	1	50%	•
UTICA MUTUAL INSURANCE	FROIs Filed	Timely FROIs	Compliance	Payments Made	Timely Payments	Complia	nce
CA324 UTICA MUTUAL INSURANCE	3	1	33%	1	1	100%	
Total	3	1	33% 🔻	1	1	100%	<b>A</b>
UTICA MUTUAL INSURANCE Group Total	3	1	33% ▼	1	1	100%	
WALMART CLAIMS SERVICES	FROIs Filed	Timely FROIs	Compliance	Payments Made	Timely Payments	Complia	nce
CA100 WALMART CLAIMS SERVICES	329	309	94%	34	32	94%	
Total	329	309	94%	34	32	94%	•
WALMART CLAIMS SERVICES Group Total	329	309	94%	34	32	94%	
WALIMANT CLAIMS SERVICES GROUP TOTAL	329	309	J+70 ▲	34	32	9470	_

# Lost Time FROI and Initial Indemnity Payments Annual

Insurance Company	Total Lost Time FROIs Filed	Lost Time FROIs Filed Timely	Compliance Percentage	Total Initial Indemnity Payments Made	Initial Indemnity Payments Made Timely	Complian Percenta	
XL INSURANCE	FROIs Filed	Timely FROIs	Compliance	Payments Made	Timely Payments	Complian	ice
CA317 T.H.E. INSURANCE	*	*	*	*	*	*	
CA384 XL INSURANCE	*	*	*	*	*	*	
Tota	· *	*	*	*	*	*	
XL INSURANCE TPA Administered Claims							
CA040 BROADSPIRE SERVICES	8	8	100%	No Filings	No Filings	No Filings	
CA116 CORVEL ENTERPRISE COMP	1	1	100%	1	1	100%	
CA117 COTTINGHAM & BUTLER CLAIMS SERVICES	5	4	80%	No Filings	No Filings	No Filings	
CA160 ESIS	1	0	0%	1	0	0%	
CA190 GALLAGHER BASSETT SERVICES	31	20	65%	9	3	33%	
CA300 SEDGWICK CLAIMS MANAGEMENT SERVICES	37	33	89%	9	9	100%	
TPA Tota	I 83	66	80% ▼	20	13	65%	•
XL INSURANCE Group Tota	l 83	66	80% 🔻	20	13	65%	•
YORK RISK SERVICES	FROIs Filed	Timely FROIs	Compliance	Payments Made	Timely Payments	Complian	се
CA340 YORK RISK SERVICES	10	9	90%	4	3	75%	
Tota	I 10	9	90%	4	3	75%	•
YORK RISK SERVICES Group Tota	l 10	9	90% 🔺	4	3	75%	•
ZURICH INSURANCE	FROIs Filed	Timely FROIs	Compliance	Payments Made	Timely Payments	Complian	ice
CA021 AMERICAN GUARANTEE & LIABILITY	1	1	100%	No Filings	No Filings	No Filings	
CA022 AMERICAN ZURICH	96	63	66%	23	18	78%	
CA400 ZURICH AMERICAN INSURANCE	34	18	53%	17	14	82%	
CA404 ZURICH AMERICAN INSURANCE COMPANY OF ILLINOIS	5	1	20%	1	0	0%	
Tota	I 136	83	61%	41	32	78%	•
ZURICH INSURANCE TPA Administered Claims							
CA040 BROADSPIRE SERVICES	5	3	60%	No Filings	No Filings	No Filings	
CA070 CANNON COCHRAN MANAGEMENT SERVICES	1	0	0%	No Filings	No Filings	No Filings	
CA080 CHESTERFIELD SERVICES	3	1	33%	4	4	100%	
CA110 CONSTITUTION STATE SERVICES	1	1	100%	No Filings	No Filings	No Filings	
CA116 CORVEL ENTERPRISE COMP	25	14	56%	13	10	77%	
CA117 COTTINGHAM & BUTLER CLAIMS SERVICES	2	1	50%	1	1	100%	
CA160 ESIS	4	0	0%	2	1	50%	
CA190 GALLAGHER BASSETT SERVICES	44	34	77%	14	13	93%	
CA300 SEDGWICK CLAIMS MANAGEMENT SERVICES	42	41	98%	3	3	100%	
TPA Tota	127	95	75% ▼	37	32	86%	•
ZURICH INSURANCE Group Tota	l 263	178	68%	78	64	82%	▼

Initial MOP and Initial Indemnity NOC Filings Annual 2021 1/1/2021 - 12/31/2021

Insurance Company	Total Initial MOPs Filed	Initial MOPs Filed Timely	Compliance Percentage	Total Initial Indemnity NOCs Filed	Initial Indemnity NOCs Filed Timely	Compliand Percentag	
ACADIA INSURANCE	MOPs Filed	Timely MOPs	Compliance	NOCs Filed	Timely NOCs	Complian	се
CA010 ACADIA INSURANCE	80	74	93%	29	25	86%	
Tota	80	74	93%	29	25	86%	•
ACADIA INSURANCE Group Tota	80	74	93%	29	25	86%	•
ACCIDENT FUND INSURANCE  ACCIDENT FUND INSURANCE	MOPs Filed	Timely MOPs	Compliance	NOCs Filed	Timely NOCs	Complian	се
Tota	*	*	*	*	*	*	
ACCIDENT FUND INSURANCE TPA Administered Claims CA190 GALLAGHER BASSETT SERVICES	9	1	11%	2	2	100%	
TPA Tota	9	1	11%	2	2	100%	<b>A</b>
ACCIDENT FUND INSURANCE Group Tota	9	1	11%	2	2	100%	•
ACUITY MUTUAL INSURANCE CA418 ACUITY MUTUAL INSURANCE	MOPs Filed	Timely MOPs	Compliance 67%	NOCs Filed No Filings	Timely NOCs No Filings	Complian No Filings	се
Tota		2	67%		No Filings	No Filings	
ACUITY MUTUAL INSURANCE Group Tota	3	2	67%	No Filings	No Filings	No Filings	
AIG INSURANCE	MOPs Filed	Timely MOPs	Compliance	NOCs Filed	Timely NOCs	Complian	ce
CA015 AIG CLAIMS, INC	4	3	75%	5	4	80%	
Tota	4	3	75%	5	4	80%	_
AIG INSURANCE TPA Administered Claims CA040 BROADSPIRE SERVICES	1	1	100%	2	2	100%	
CA116 CORVEL ENTERPRISE COMP	3	2	67%	3	1	33%	
CA160 ESIS	22	4	18%	6	4	67%	
CA190 GALLAGHER BASSETT SERVICES	41	26	63%	21	17	81%	
CA204 HELMSMAN MANAGEMENT SERVICES	3	3	100%	1	1	100%	
CA300 SEDGWICK CLAIMS MANAGEMENT SERVICES	138	122	88%	66	64	97%	
TPA Tota	208	158	76%	99	89	90%	<b>A</b>
AIG INSURANCE Group Tota	212	161	76%	104	93	89%	•
AIM MUTUAL GROUP	MOPs Filed	Timely MOPs	Compliance	NOCs Filed	Timely NOCs	Complian	се
CA472 AIM MUTUAL INSURANCE	17	8	47%	2	2	100%	
CA470 ASSOCIATED EMPLOYERS INSURANCE	2	2	100%	No Filings	No Filings	No Filings	
Tota	19	10	53%	2	2	100%	<b>A</b>
AIM MUTUAL GROUP Group Tota	19	10	53%	2	2	100%	<b>A</b>

<sup>▲</sup> Indicates benchmark met or exceeded

Initial MOP and Initial Indemnity NOC Filings Annual 2021

1/1	/2021	_	12	/31	/2021
1/1	/ 202		16	<i>/</i> )	/ 202

Insurance Company	Total Initial MOPs Filed	Initial MOPs Filed Timely	Compliance Percentage	Total Initial Indemnity NOCs Filed	Initial Indemnity NOCs Filed Timely	Compliance Percentage
ALLIANZ INSURANCE AMERICAN INSURANCE	MOPs Filed	Timely MOPs	Compliance *	NOCs Filed	Timely NOCs	Compliance *
Total	*	*	*	*	*	*
ALLIANZ INSURANCE TPA Administered Claims						
CA190 GALLAGHER BASSETT SERVICES	No Filings	No Filings	No Filings	No Filings	No Filings	No Filings
TPA Total	No Filings	No Filings	No Filings	No Filings	No Filings	No Filings
ALLIANZ INSURANCE Group Total	No Filings	No Filings	No Filings	No Filings	No Filings	No Filings
ALTERNATIVE SERVICE CONCEPTS LLC	MOPs Filed	Timely MOPs	Compliance	NOCs Filed	Timely NOCs	Compliance
CA012 ALTERNATIVE SERVICE CONCEPTS LLC	No Filings	No Filings	No Filings	1	0	0%
Total	No Filings	No Filings	No Filings	1	0	0% ▼
ALTERNATIVE SERVICE CONCEPTS LLC Group Total	No Filings	No Filings	No Filings	1	0	0% ▼
AMERICAN FINANCIAL GROUP	MOPs Filed	Timely MOPs	Compliance	NOCs Filed	Timely NOCs	Compliance
CA193 GREAT AMERICAN INSURANCE	3	2	67%	1	0	0%
CA267 NATIONAL INTERSTATE INSURANCE COMPANY	No Filings	No Filings	No Filings	1	1	100%
CA379 VANLINER INSURANCE	No Filings	No Filings	No Filings	4	4	100%
Total	3	2	67% ▼	6	5	83% 🔻
AMERICAN FINANCIAL GROUP TPA Administered Claims						
CA323 THE AMERICAN EQUITY UNDERWRITERS	No Filings	No Filings	No Filings	No Filings	No Filings	No Filings
TPA Total	No Filings	No Filings	No Filings	No Filings	No Filings	No Filings
AMERICAN FINANCIAL GROUP Group Total	3	2	67%	6	5	83% ▼
AMTRUST INSURANCE	MOPs Filed	Timely MOPs	Compliance	NOCs Filed	Timely NOCs	Compliance
CA437 AMTURST NORTH AMERICA	1	1	100%	No Filings	No Filings	No Filings
CA490 SECURITY NATIONAL INSURANCE	1	0	0%	No Filings	No Filings	No Filings
CA342 TECHNOLOGY INSURANCE	3	1	33%	2	0	0%
CA381 WESCO INSURANCE	3	1	33%	3	1	33%
Total	8	3	38% ▼	5	1	20%
AMTRUST INSURANCE Group Total	8	3	38% ▼	5	1	20% ▼

<sup>▲</sup> Indicates benchmark met or exceeded

<sup>▼</sup> Indicates benchmark not met

Initial MOP and Initial Indemnity NOC Filings Annual 2021

1/1	/2021	_	12	/31	/2021
1/1	/ _ U _ I			/ 」 :	/ _ U _ I

Insurance Company	Total Initial MOPs Filed	Initial MOPs Filed Timely	Compliance Percentage	Total Initial Indemnity NOCs Filed	Initial Indemnity NOCs Filed Timely	Compliance Percentage
ARCH INSURANCE	MOPs Filed	Timely MOPs	Compliance	NOCs Filed	Timely NOCs	Compliance
ARCH INSURANCE	*	*	*	*	*	*
CA072 CHARTER OAK FIRE INSURANCE	*	*	*	*	*	*
Total	*	*	*	*	*	*
ARCH INSURANCE TPA Administered Claims						
CA040 BROADSPIRE SERVICES	4	1	25%	7	6	86%
CA070 CANNON COCHRAN MANAGEMENT SERVICES	3	2	67%	No Filings	No Filings	No Filings
CA116 CORVEL ENTERPRISE COMP	4	3	75%	1	1	100%
CA117 COTTINGHAM & BUTLER CLAIMS SERVICES	12	7	58%	No Filings	No Filings	No Filings
CA160 ESIS	1	1	100%	No Filings	No Filings	No Filings
CA190 GALLAGHER BASSETT SERVICES	9	4	44%	7	7	100%
CA204 HELMSMAN MANAGEMENT SERVICES	1	1	100%	No Filings	No Filings	No Filings
CA300 SEDGWICK CLAIMS MANAGEMENT SERVICES	1	0	0%	No Filings	No Filings	No Filings
CA340 YORK RISK SERVICES	No Filings	No Filings	No Filings	1	1	100%
TPA Total	35	19	54% ▼	16	15	94%
ARCH INSURANCE Group Total	35	19	54%	16	15	94%
BATH IRON WORKS	MOPs Filed	Timely MOPs	Compliance	NOCs Filed	Timely NOCs	Compliance
CA036 BATH IRON WORKS	36	35	97%	13	12	92%
Total	36	35	97%	13	12	92%
BATH IRON WORKS Group Total	36	35	97% 🔺	13	12	92%
BENCHMARK INSURANCE	MOPs Filed	Timely MOPs	Compliance	NOCs Filed	Timely NOCs	Compliance
CA034 BENCHMARK INSURANCE	1	0	0%	No Filings	No Filings	No Filings
Total	1	0	0% ▼	No Filings	No Filings	No Filings
BENCHMARK INSURANCE Group Total	1	0	0% ▼	No Filings	No Filings	No Filings
BERKLEY CASUALTY CO	MOPs Filed	Timely MOPs	Compliance	NOCs Filed	Timely NOCs	Compliance
CA485 BERKLEY CASUALTY	No Filings	No Filings	No Filings	No Filings	No Filings	No Filings
Total	No Filings	No Filings	No Filings	No Filings	No Filings	No Filings
BERKLEY CASUALTY CO Group Total	No Filings	No Filings	No Filings	No Filings	No Filings	No Filings
BERKSHIRE HATHAWAY INSURANCE	MOPs Filed	Timely MOPs	Compliance	NOCs Filed	Timely NOCs	Compliance
CA037 BERKSHIRE HATHAWAY DIRECT INSURANCE	No Filings	No Filings	No Filings	No Filings	No Filings	No Filings
CA114 BERKSHIRE HATHAWAY HOMESTATE INSURANCE	1	0	0%	No Filings	No Filings	No Filings
CA474 NATIONAL LIABILITY AND FIRE INSURANCE	No Filings	No Filings	No Filings	No Filings	No Filings	No Filings
Total	1	0	0% ▼	No Filings	No Filings	No Filings

<sup>▲</sup> Indicates benchmark met or exceeded

<sup>▼</sup> Indicates benchmark not met

Initial MOP and Initial Indemnity NOC Filings Annual 2021

Insurance Company	Total Initial MOPs Filed	Initial MOPs Filed Timely	Compliance Percentage	Total Initial Indemnity NOCs Filed	Initial Indemnity NOCs Filed Timely	Compliance Percentage
BROADSPIRE SERVICES	MOPs Filed	Timely MOPs	Compliance	NOCs Filed	Timely NOCs	Compliance
CA040 BROADSPIRE SERVICES	38	29	76%	42	39	93%
Total	38	29	76% ▼	42	39	93% 🔺
BROADSPIRE SERVICES Group Total	38	29	76%	42	39	93% 🔺
BROTHERHOOD MUTUAL INSURANCE COMPANY CA043 BROTHERHOOD MUTUAL INSURANCE COMPANY	MOPs Filed 2	Timely MOPs	Compliance 50%	NOCs Filed No Filings	Timely NOCs No Filings	Compliance No Filings
Total	2	1	50% ▼	No Filings	No Filings	No Filings
BROTHERHOOD MUTUAL INSURANCE COMPANY Group Total	2	1	50% ▼	No Filings	No Filings	No Filings
CANNON COCHRAN MANAGEMENT SERVICES	MOPs Filed	Timely MOPs	Compliance	NOCs Filed	Timely NOCs	Compliance
CA070 CANNON COCHRAN MANAGEMENT SERVICES	77	43	56%	56	44	79%
Total	77	43	56% ▼	56	44	79% ▼
CANNON COCHRAN MANAGEMENT SERVICES Group Total	77	43	56% ▼	56	44	79% ▼
CAROLINA CASULTY INSURANCE CAROLINA CASULTY INSURANCE	MOPs Filed	Timely MOPs	Compliance *	NOCs Filed	Timely NOCs	Compliance *
Total	*	*	*	*	*	*
CAROLINA CASULTY INSURANCE TPA Administered Claims CA190 GALLAGHER BASSETT SERVICES	5	3	60%	No Filings	No Filings	No Filings
TPA Total	5	3	60% ▼	No Filings	No Filings	No Filings
CAROLINA CASULTY INSURANCE Group Total	5	3	60% ▼	No Filings	No Filings	No Filings
CHESTERFIELD SERVICES	MOPs Filed	Timely MOPs	Compliance	NOCs Filed	Timely NOCs	Compliance
CA080 CHESTERFIELD SERVICES	4	4	100%	No Filings	No Filings	No Filings
Total	4	4	100%	No Filings	No Filings	No Filings
CHESTERFIELD SERVICES Group Total	4	4	100%	No Filings	No Filings	No Filings

<sup>▲</sup> Indicates benchmark met or exceeded

<sup>▼</sup> Indicates benchmark not met

Initial MOP and Initial Indemnity NOC Filings Annual 2021

1/1/2021	- 12/31/2021
----------	--------------

Insurance Company	Total Initial MOPs Filed	Initial MOPs Filed Timely	Compliance Percentage	Total Initial Indemnity NOCs Filed	Initial Indemnity NOCs Filed Timely	Complianc Percentag	
CHUBB INSURANCE	MOPs Filed	Timely MOPs	Compliance	NOCs Filed	Timely NOCs	Compliano	e
ACE AMERICAN INSURANCE COMPANY	*	*	*	*	*	*	
ACE INSURANCE	*	*	*	*	*	*	
CA046 CHUBB INSURANCE	*	*	*	*	*	*	
CA090 FEDERAL INSURANCE	*	*	*	*	*	*	
INDEMNITY INS CO OF NORTH AMERICA	*	*	*	*	*	*	
CA268 NORTH AMERICAN RISK SERVICES	*	*	*	*	*	*	
Total	*	*	*	*	*	*	
CHUBB INSURANCE TPA Administered Claims							
CA040 BROADSPIRE SERVICES	No Filings	No Filings	No Filings	1	1	100%	
CA070 CANNON COCHRAN MANAGEMENT SERVICES	2	0	0%	4	2	50%	
CA110 CONSTITUTION STATE SERVICES	13	8	62%	No Filings	No Filings	No Filings	
CA116 CORVEL ENTERPRISE COMP	8	3	38%	7	6	86%	
CA160 ESIS	39	23	59%	3	2	67%	
CA190 GALLAGHER BASSETT SERVICES	42	27	64%	16	12	75%	
CA204 HELMSMAN MANAGEMENT SERVICES	4	4	100%	No Filings	No Filings	No Filings	
CA433 NEXT LEVEL ADMINISTRATOR LLC	No Filings	No Filings	No Filings	No Filings	No Filings	No Filings	
CA295 RYDER SERVICES	No Filings	No Filings	No Filings	No Filings	No Filings	No Filings	
CA300 SEDGWICK CLAIMS MANAGEMENT SERVICES	62	60	97%	102	99	97%	
CA340 YORK RISK SERVICES	4	3	75%	3	3	100%	
TPA Total	174	128	74% ▼	136	125	92%	4
CHUBB INSURANCE Group Total	174	128	74%	136	125	92%	4
CIANBRO CORPORATION	MOPs Filed	Timely MOPs	Compliance	NOCs Filed	Timely NOCs	Complianc	е
CA085 CIANBRO CORPORATION	1	1	100%	1	1	100%	
Total	1	1	100%	1	1	100%	-
CIANBRO CORPORATION Group Total	1	1	100%	1	1	100%	
CINCINNATI INSURANCE	MOPs Filed	Timely MOPs	Compliance	NOCs Filed	Timely NOCs	Complianc	е
CA438 CINCINNATI INSURANCE	4	3	75%	2	1	50%	
Total	4	3	75%	2	1	50%	•
CINCINNATI INSURANCE Group Total	4	3	75%	2	1	50%	•

<sup>▲</sup> Indicates benchmark met or exceeded

<sup>▼</sup> Indicates benchmark not met

Initial MOP and Initial Indemnity NOC Filings Annual 2021

Insurance Company	Total Initial MOPs Filed	Initial MOPs Filed Timely	Compliance Percentage	Total Initial Indemnity NOCs Filed	Initial Indemnity NOCs Filed Timely	Compliance Percentage
CNA INSURANCE	MOPs Filed	Timely MOPs	Compliance	NOCs Filed	Timely NOCs	Compliance
CA017 AMERICAN CASUALTY COMPANY OF READING PA	1	1	100%	No Filings	No Filings	No Filings
CA083 CNA CLAIMS PLUS	4	3	75%	No Filings	No Filings	No Filings
CA271 NATIONAL FIRE INSURANCE	3	3	100%	No Filings	No Filings	No Filings
CA329 VALLEY FORGE INSURANCE COMPANY	1	0	0%	No Filings	No Filings	No Filings
Total	9	7	78% ▼	No Filings	No Filings	No Filings
CNA INSURANCE TPA Administered Claims						
CA040 BROADSPIRE SERVICES	No Filings	No Filings	No Filings	2	2	100%
CA190 GALLAGHER BASSETT SERVICES	1	0	0%	1	1	100%
TPA Total	1	0	0% ▼	3	3	100%
CNA INSURANCE Group Total	10	7	70%	3	3	100% 🔺
CONSTITUTION STATE SERVICES	MOPs Filed	Timely MOPs	Compliance	NOCs Filed	Timely NOCs	Compliance
CA110 CONSTITUTION STATE SERVICES	17	10	59%	No Filings	No Filings	No Filings
Total	17	10	59% ▼	No Filings	No Filings	No Filings
CONSTITUTION STATE SERVICES Group Total	17	10	59% ▼	No Filings	No Filings	No Filings
CONTINENTAL INDEMNITY	MOPs Filed	Timely MOPs	Compliance	NOCs Filed	Timely NOCs	Compliance
CA115 CONTINENTAL INDEMNITY	1	0	0%	1	1	100%
Total	1	0	0%	1	1	100%
CONTINENTAL INDEMNITY Group Total	1	0	0%	1	1	100% 🔺
CORVEL ENTERPRISE COMP	MOPs Filed	Timely MOPs	Compliance	NOCs Filed	Timely NOCs	Compliance
CA116 CORVEL ENTERPRISE COMP	49	25	51%	31	27	87%
Total	49	25	51% ▼	31	27	87%
CORVEL ENTERPRISE COMP Group Total	49	25	51% ▼	31	27	87% ▼
COTTINGHAM & BUTLER CLAIMS SERVICES	MOPs Filed	Timely MOPs	Compliance	NOCs Filed	Timely NOCs	Compliance
CA117 COTTINGHAM & BUTLER CLAIMS SERVICES	13	8	62%	1	1	100%
Total	13	8	62% <b>v</b>	1	1	100%
COTTINGHAM & BUTLER CLAIMS SERVICES Group Total	13	8	62%	1	1	100% 🔺
CROSS INSURANCE	MOPs Filed	Timely MOPs	Compliance	NOCs Filed	Timely NOCs	Compliance
CA093 CROSS INSURANCE	362	341	94%	382	381	100%
Total	362	341	94%	382	381	100%
CROSS INSURANCE Group Total	362	341	94%	382	381	100% 🔺
EASTERN ALLIANCE INSURANCE	MOPs Filed	Timely MOPs	Compliance	NOCs Filed	Timely NOCs	Compliance
CA141 EASTERN ALLIANCE INSURANCE	77	65	84%	26	26	100%
Total	77	65	84% 🔻	26	26	100%
EASTERN ALLIANCE INSURANCE Group Total	77	65	84%	26	26	100%

# Initial MOP and Initial Indemnity NOC Filings Annual 2021

1/1/2021 - 12/31/2021

Insurance Company	Total Initial MOPs Filed	Initial MOPs Filed Timely	Compliance Percentage	Total Initial Indemnity NOCs Filed	Initial Indemnity NOCs Filed Timely	Compliand Percentag	
ELECTRIC INSURANCE	MOPs Filed	Timely MOPs	Compliance	NOCs Filed	Timely NOCs	Complian	се
CA150 ELECTRIC INSURANCE	*	*	*	*	*	*	
То	al *	*	*	*	*	*	
ELECTRIC INSURANCE TPA Administered Claims CA300 SEDGWICK CLAIMS MANAGEMENT SERVICES	6	6	100%	3	3	100%	
TPA To	al 6	6	100%	3	3	100%	<b>A</b>
ELECTRIC INSURANCE Group To	al 6	6	100% 🔺	3	3	100%	•
EMPLOYERS HOLDING INSURANCE CA480 EMPLOYERS ASSURANCE COMPANY	MOPs Filed	Timely MOPs	Compliance	NOCs Filed	Timely NOCs	Complian	се
CA481 EMPLOYERS COMPENSATION INSURANCE	*	*	*	*	*	*	
CA479 EMPLOYERS PREFERRED INSURANCE	*	*	*	*	*	*	
To	al *	*	*	*	*	*	_
EMPLOYERS HOLDING INSURANCE TPA Administered Claims CA040 BROADSPIRE SERVICES	7	7	100%	4	4	100%	
TPA To		7	100%	4	4	100%	<b>A</b>
EMPLOYERS HOLDING INSURANCE Group To		7	100%	4	4	100%	•
ESIS	MOPs Filed	Timely MOPs	Compliance	NOCs Filed	Timely NOCs	Complian	00
CA160 ESIS	WIOPS FILED	33	43%	12	9	75%	ce
To		33	43% ▼	12	9	75%	_
ESIS Group To	al 77	33	43%	12	9	75%	•
EVEREST REINS HOLDINGS GROUP EVEREST REINS HOLDINGS	MOPs Filed	Timely MOPs	Compliance	NOCs Filed	Timely NOCs	Complian	се
To	al *	*	*	*	*	*	
EVEREST REINS HOLDINGS GROUP TPA Administered Claims							
CA190 GALLAGHER BASSETT SERVICES	1	1	100%	1	0	0%	
CA300 SEDGWICK CLAIMS MANAGEMENT SERVICES	No Filings	No Filings	No Filings	4	4	100%	
TPA To		1	100%	5	4	80%	•
EVEREST REINS HOLDINGS GROUP Group To	al 1	1	100%	5	4	80%	•
FAIRFAX FINANCIAL GROUP	MOPs Filed	Timely MOPs	Compliance	NOCs Filed	Timely NOCs	Complian	се
CA257 NORTH RIVER INSURANCE	No Filings	No Filings	No Filings	1	1	100%	
CA375 UNITED STATES FIRE INSURANCE	1	0	0%	No Filings	No Filings	No Filings	
To FAIRFAX FINANCIAL GROUP TPA Administered Claims	al 1	0	0% ▼	1	1	100%	<b>A</b>
CA040 BROADSPIRE SERVICES	2	2	100%	3	3	100%	
TPA To	al 2	2	100%	3	3	100%	•
FAIRFAX FINANCIAL GROUP Group To	al 3	2	67%	4	4	100%	•

Maine Workers' Compensation Board

Initial MOP Filing Benchmark: 85% Initial Indemnity NOC Benchmark: 90%

<sup>▲</sup> Indicates benchmark met or exceeded

Initial MOP and Initial Indemnity NOC Filings Annual 2021

Insurance Company	Total Initial MOPs Filed	Initial MOPs Filed Timely	Compliance Percentage	Total Initial Indemnity NOCs Filed	Initial Indemnity NOCs Filed Timely	Compliance Percentage	
FEDERATED MUTUAL INSURANCE	MOPs Filed	Timely MOPs	Compliance	NOCs Filed	Timely NOCs	Compliance	Э
CA091 FEDERATED MUTUAL INSURANCE	6	0	0%	5	3	60%	
Total	6	0	0% ▼	5	3	60%	•
FEDERATED MUTUAL INSURANCE Group Total	6	0	0% ▼	5	3	60%	•
FEDERATED RURAL ELECTRIC INSURANCE CA475 FEDERATED RURAL ELECTRIC INSURANCE	MOPs Filed	Timely MOPs	Compliance	NOCs Filed	Timely NOCs	Compliance	)
Total	*	*	*	*	*	*	_
FEDERATED RURAL ELECTRIC INSURANCE Group Total	*	*	*	*	*	*	Ξ
FRANKENMUTH INSURANCE	MOPs Filed	Timely MOPs	Compliance	NOCs Filed	Timely NOCs	Compliance	Э
CA095 FRANKENMUTH INSURANCE	2	1	50%	No Filings	No Filings	No Filings	
Total	2	1	50% ▼	No Filings	No Filings	No Filings	
FRANKENMUTH INSURANCE Group Total	2	1	50% ▼	No Filings	No Filings	No Filings	
FUTURECOMP	MOPs Filed	Timely MOPs	Compliance	NOCs Filed	Timely NOCs	Compliance	Э
CA175 FUTURECOMP	47	38	81%	30	30	100%	
Total	47	38	81% 🔻	30	30	100%	4
FUTURECOMP Group Total	47	38	81%	30	30	100%	A
GALLAGHER BASSETT SERVICES	MOPs Filed	Timely MOPs	Compliance	NOCs Filed	Timely NOCs	Compliance	Э
CA190 GALLAGHER BASSETT SERVICES	230	151	66%	93	79	85%	
Total	230	151	66% ▼	93	79	85%	•
GALLAGHER BASSETT SERVICES Group Total	230	151	66% ▼	93	79	85%	1
GREAT WEST INSURANCE CA196 GREAT WEST INSURANCE	MOPs Filed	Timely MOPs	Compliance 33%	NOCs Filed No Filings	Timely NOCs No Filings	Compliance No Filings	è
Total	3	1	33% ▼	No Filings	No Filings	No Filings	
GREAT WEST INSURANCE Group Total	3	1	33% 🔻	No Filings	No Filings	No Filings	
GUARD INSURANCE CA019 AMGUARD INSURANCE	MOPs Filed	Timely MOPs	Compliance 29%	NOCs Filed	Timely NOCs	Compliance 50%	þ
CA140 EASTGUARD INSURANCE	1	1	100%	No Filings	No Filings	No Filings	
CA272 NORGUARD INSURANCE	4	1	25%	2	1	50%	
Total	12	4	33% ▼	4	2	50%	1
GUARD INSURANCE Group Total	12	4	33% ▼	4	2	50%	1
HANNAFORD BROTHERS	MOPs Filed	Timely MOPs	Compliance	NOCs Filed	Timely NOCs	Compliance	9
CA201 HANNAFORD BROTHERS	113	87	77%	32	28	88%	
Total	113	87	77% 🔻	32	28	88%	•
HANNAFORD BROTHERS Group Total	113	87	77%	32	28	88%	•

<sup>▲</sup> Indicates benchmark met or exceeded

<sup>▼</sup> Indicates benchmark not met

Initial MOP and Initial Indemnity NOC Filings Annual 2021

Insurance Company	Total Initial MOPs Filed	Initial MOPs Filed Timely	Compliance Percentage	Total Initial Indemnity NOCs Filed	Initial Indemnity NOCs Filed Timely	Complian Percenta	
HANOVER INSURANCE	MOPs Filed	Timely MOPs	Compliance	NOCs Filed	Timely NOCs	Compliar	ıce
CA428 ALLMERICA FINANCIAL BENEFIT INSURANCE	3	3	100%	3	2	67%	
CA048 CITIZENS INSURANCE COMPANY OF AMERICA	3	2	67%	3	1	33%	
CA429 HANOVER AMERICAN INSURANCE	1	1	100%	No Filings	No Filings	No Filings	
CA202 HANOVER INSURANCE	3	2	67%	1	1	100%	
CA228 MASSACHUSETTS BAY INSURANCE	No Filings	No Filings	No Filings	2	1	50%	
Total	10	8	80% ▼	9	5	56%	,
HANOVER INSURANCE Group Total	10	8	80% 🔻	9	5	56%	٠,
IARTFORD INSURANCE	MOPs Filed	Timely MOPs	Compliance	NOCs Filed	Timely NOCs	Complian	ıce
CA188 HARTFORD ACCIDENT & INDEMNITY	2	1	50%	1	1	100%	
CA185 HARTFORD CASUALTY INSURANCE	5	3	60%	1	1	100%	
CA203 HARTFORD FIRE INSURANCE	6	5	83%	5	4	80%	
CA186 HARTFORD INSURANCE COMPANY OF THE MIDWEST	7	6	86%	1	1	100%	
CA187 HARTFORD UNDERWRITERS INSURANCE	11	10	91%	1	1	100%	
CA288 PROPERTY & CASUALTY INSURANCE COMPANY OF HARTFORD	8	7	88%	7	7	100%	
CA296 SENTINEL INSURANCE	No Filings	No Filings	No Filings	1	1	100%	
CA319 TRUMBULL INSURANCE	3	3	100%	4	4	100%	
CA321 TWIN CITY FIRE INSURANCE	6	5	83%	1	1	100%	
Total	48	40	83% 🔻	22	21	95%	
HARTFORD INSURANCE TPA Administered Claims							
CA040 BROADSPIRE SERVICES	No Filings	No Filings	No Filings	1	1	100%	
CA070 CANNON COCHRAN MANAGEMENT SERVICES	No Filings	No Filings	No Filings	1	1	100%	
CA116 CORVEL ENTERPRISE COMP	No Filings	No Filings	No Filings	No Filings	No Filings	No Filings	
CA190 GALLAGHER BASSETT SERVICES	No Filings	No Filings	No Filings	1	1	100%	
CA204 HELMSMAN MANAGEMENT SERVICES	1	1	100%	No Filings	No Filings	No Filings	
CA300 SEDGWICK CLAIMS MANAGEMENT SERVICES	2	2	100%	4	4	100%	
TPA Total	3	3	100%	7	7	100%	
HARTFORD INSURANCE Group Total	51	43	84%	29	28	97%	
HELMSMAN MANAGEMENT SERVICES	MOPs Filed	Timely MOPs	Compliance	NOCs Filed	Timely NOCs	Complian	106
CA204 HELMSMAN MANAGEMENT SERVICES	29	18	62%	77	63	82%	
Total	29	18	62% ▼	77	63	82%	
HELMSMAN MANAGEMENT SERVICES Group Total	29	18	62%	77	63	82%	

<sup>▼</sup> Indicates benchmark not met

Initial MOP and Initial Indemnity NOC Filings Annual 2021 1/1/2021 - 12/31/2021

Insurance Company	Total Initial MOPs Filed	Initial MOPs Filed Timely	Compliance Percentage	Total Initial Indemnity NOCs Filed	Initial Indemnity NOCs Filed Timely	Compliand Percentag	
LIBERTY MUTUAL INSURANCE	MOPs Filed	Timely MOPs	Compliance	NOCs Filed	Timely NOCs	Complian	се
CA003 AMERICAN FIRE & CASUALTY INSURANCE	5	3	60%	1	1	100%	
CA380 EMPLOYERS INSURANCE OF WAUSAU	6	3	50%	2	2	100%	
CA210 LIBERTY MUTUAL INSURANCE	89	68	76%	83	76	92%	
CA406 OHIO CASUALTY INSURANCE	5	4	80%	3	2	67%	
CA407 OHIO SECURITY INSURANCE	14	6	43%	2	2	100%	
CA408 WEST AMERICAN INSURANCE	1	1	100%	No Filings	No Filings	No Filings	
Total	120	85	71% 🔻	91	83	91%	<b>A</b>
LIBERTY MUTUAL INSURANCE Group Total	120	85	71% 🔻	91	83	91%	<b>A</b>
MAINE AUTOMOBILE DEALERS ASSOCIATION	MOPs Filed	Timely MOPs	Compliance	NOCs Filed	Timely NOCs	Complian	се
CA220 MAINE AUTOMOBILE DEALERS ASSOCIATION	8	0	0%	1	0	0%	
Total	8	0	0% ▼	1	0	0%	▼
MAINE AUTOMOBILE DEALERS ASSOCIATION Group Total	8	0	0% 🔻	1	0	0%	•
MAINE EMPLOYERS' MUTUAL INSURANCE	MOPs Filed	Timely MOPs	Compliance	NOCs Filed	Timely NOCs	Complian	се
CA260 MAINE EMPLOYERS' MUTUAL INSURANCE	1518	682	45%	1151	989	86%	
Total	1518	682	45% ▼	1151	989	86%	•
MAINE EMPLOYERS' MUTUAL INSURANCE Group Total	1518	682	45% ▼	1151	989	86%	▼
MAINE HEALTHCARE ASSOCIATION CA234 MAINE HEALTHCARE ASSOCIATION	MOPs Filed	Timely MOPs 82	Compliance 73%	NOCs Filed	Timely NOCs	Complian 73%	ice
Total	112	82	73%	15	11	73%	▼
MAINE HEALTHCARE ASSOCIATION Group Total	112	82	73% 🔻	15	11	73%	▼
MAINE MOTOR TRANSPORT ASSOCIATION	MOPs Filed	Timely MOPs	Compliance	NOCs Filed	Timely NOCs	Complian	ce
CA230 MAINE MOTOR TRANSPORT ASSOCIATION	21	19	90%	32	32	100%	
Total	21	19	90% 🔺	32	32	100%	<b>A</b>
MAINE MOTOR TRANSPORT ASSOCIATION Group Total	21	19	90%	32	32	100%	<b>A</b>
MAINE MUNICIPAL ASSOCIATION	MOPs Filed	Timely MOPs	Compliance	NOCs Filed	Timely NOCs	Complian	се
CA225 MAINE MUNICIPAL ASSOCIATION	149	135	91%	402	395	98%	
Total	149	135	91% 🔺	402	395	98%	<b>A</b>
MAINE MUNICIPAL ASSOCIATION Group Total	149	135	91% 🔺	402	395	98%	<b>A</b>
MAINE SCHOOL MANAGEMENT ASSOCIATION	MOPs Filed	Timely MOPs	Compliance	NOCs Filed	Timely NOCs	Complian	се
CA250 MAINE SCHOOL MANAGEMENT ASSOCIATION	87	82	94%	30	29	97%	
Total	87	82	94%	30	29	97%	<b>A</b>
MAINE SCHOOL MANAGEMENT ASSOCIATION Group Total	87	82	94%	30	29	97%	<b>A</b>

<sup>▲</sup> Indicates benchmark met or exceeded

<sup>▼</sup> Indicates benchmark not met

Initial MOP and Initial Indemnity NOC Filings Annual 2021

1/1	/2021	_	12	/31	/2021
1/1	/ _ U _ I			/ 」 :	/ _ U _ I

Insurance Company	Total Initial MOPs Filed	Initial MOPs Filed Timely	Compliance Percentage	Total Initial Indemnity NOCs Filed	Initial Indemnity NOCs Filed Timely	Compliance Percentage
MARKEL CORP GROUP STATE NATIONAL INSURANCE	MOPs Filed	Timely MOPs	Compliance *	NOCs Filed	Timely NOCs	Compliance
Total	*	*	*	*	*	*
MARKEL CORP GROUP TPA Administered Claims						
CA070 CANNON COCHRAN MANAGEMENT SERVICES	1	0	0%	3	2	100%
CA190 GALLAGHER BASSETT SERVICES	1	1	100%	No Filings	No Filings	No Filings
TPA Total	2	1	50% ▼	3	2	67%
MARKEL CORP GROUP Group Total	2	1	50%	3	2	67%
MATRIX ABSENCE MANAGEMENT	MOPs Filed	Timely MOPs	Compliance	NOCs Filed	Timely NOCs	Compliance
CA252 MATRIX ABSENCE MANAGEMENT, INC.	3	0	0%	4	0	0%
Total	3	0	0% ▼	4	0	0%
MATRIX ABSENCE MANAGEMENT Group Total	3	0	0% ▼	4	0	0%
MEADOWBROOK INSURANCE	MOPs Filed	Timely MOPs	Compliance	NOCs Filed	Timely NOCs	Compliance
CA255 MEADOWBROOK INSURANCE	2	2	100%	No Filings	No Filings	No Filings
Total	2	2	100%	No Filings	No Filings	No Filings
MEADOWBROOK INSURANCE Group Total	2	2	100%	No Filings	No Filings	No Filings
MITSUI SUMITOMO INS CO OF AMERICA MITSUI SUMITOMO INS CO OF AMERICA	MOPs Filed	Timely MOPs	Compliance *	NOCs Filed	Timely NOCs	Compliance
Total	*	*	*	*	*	*
MITSUI SUMITOMO INS CO OF AMERICA TPA Administered Claims						
CA070 CANNON COCHRAN MANAGEMENT SERVICES	No Filings	No Filings	No Filings	1	0	0%
CA300 SEDGWICK CLAIMS MANAGEMENT SERVICES	No Filings	No Filings	No Filings	No Filings	No Filings	No Filings
TPA Total	No Filings	No Filings	No Filings	1	0	0%
MITSUI SUMITOMO INS CO OF AMERICA Group Total	No Filings	No Filings	No Filings	1	0	0%
NATIONAL LIABILITY & FIRE INSURANCE	MOPs Filed	Timely MOPs	Compliance	NOCs Filed	Timely NOCs	Compliance
CA474 NATIONAL LIABILITY AND FIRE INSURANCE	No Filings	No Filings	No Filings	No Filings	No Filings	No Filings
Total	No Filings	No Filings	No Filings	No Filings	No Filings	No Filings
NATIONAL LIABILITY & FIRE INSURANCE Group Total	No Filings	No Filings	No Filings	No Filings	No Filings	No Filings
NATIONWIDE INSURANCE	MOPs Filed	Timely MOPs	Compliance	NOCs Filed	Timely NOCs	Compliance
CA291 NATIONWIDE AGRIBUSINESS INSURANCE	1	1	100%	No Filings	No Filings	No Filings
Total	1	1	100%	No Filings	No Filings	No Filings
NATIONWIDE INSURANCE Group Total	1	1	100%	No Filings	No Filings	No Filings

Initial MOP and Initial Indemnity NOC Filings Annual 2021 1/1/2021 - 12/31/2021

Insurance Company	Total Initial MOPs Filed	Initial MOPs Filed Timely	Compliance Percentage	Total Initial Indemnity NOCs Filed	Initial Indemnity NOCs Filed Timely	Compliance Percentage
NEXT LEVEL ADMINISTRATOR LLC	MOPs Filed	Timely MOPs	Compliance	NOCs Filed	Timely NOCs	Compliance
CA433 NEXT LEVEL ADMINISTRATORS LLC	7	1	14%	3	1	33%
Tot	al 7	1	14%	3	1	33% ▼
NEXT LEVEL ADMINISTRATOR LLC TPA Administered Claims						
CA070 CANNON COCHRAN MANAGEMENT SERVICES	2	0	0%	2	0	0%
TPA Tot	al 2	0	0% ▼	2	0	0% ▼
NEXT LEVEL ADMINISTRATOR LLC Group Tot	al 9	1	11% 🔻	5	1	20% ▼
NGM INSURANCE	MOPs Filed	Timely MOPs	Compliance	NOCs Filed	Timely NOCs	Compliance
CA265 NGM INSURANCE	1	1	100%	No Filings	No Filings	No Filings
Tot	al 1	1	100%	No Filings	No Filings	No Filings
NGM INSURANCE Group Tot	al 1	1	100% 🔺	No Filings	No Filings	No Filings
NORTH AMERICAN RISK SERVICES	MOPs Filed	Timely MOPs	Compliance	NOCs Filed	Timely NOCs	Compliance
CA268 NORTH AMERICAN RISK SERVICES	1	0	0%	No Filings	No Filings	No Filings
Tot	al 1	0	0% ▼	No Filings	No Filings	No Filings
NORTH AMERICAN RISK SERVICES Group Tot	al 1	0	0% ▼	No Filings	No Filings	No Filings
OLD REPUBLIC INSURANCE	MOPs Filed	Timely MOPs	Compliance	NOCs Filed	Timely NOCs	Compliance
OLD REPUBLIC GENERAL INSURANCE CORP.	*	*	*	*	*	*
OLD REPUBLIC INSURANCE	*	*	*	*	*	*
Tot	al *	*	*	*	*	*
OLD REPUBLIC INSURANCE TPA Administered Claims						
CA070 CANNON COCHRAN MANAGEMENT SERVICES	13	6	46%	8	7	88%
CA110 CONSTITUTION STATE SERVICES	No Filings	No Filings	No Filings	No Filings	No Filings	No Filings
CA116 CORVEL ENTERPRISE COMP	2	1	50%	No Filings	No Filings	No Filings
CA160 ESIS	4	1	25%	No Filings	No Filings	No Filings
CA190 GALLAGHER BASSETT SERVICES	15	12	80%	6	3	50%
CA204 HELMSMAN MANAGEMENT SERVICES	2	1	50%	No Filings	No Filings	No Filings
CA252 MATRIX ABSENCE MANAGEMENT, INC.	3	0	0%	4	0	0%
CA300 SEDGWICK CLAIMS MANAGEMENT SERVICES	12	7	58%	No Filings	No Filings	No Filings
TPA Tot	al 51	28	55% ▼	18	10	56% ▼
OLD REPUBLIC INSURANCE Group Tot	al 51	28	55%	18	10	56% ▼

lacktriangle Indicates benchmark met or exceeded

Initial MOP and Initial Indemnity NOC Filings Annual 2021 1/1/2021 - 12/31/2021

Insurance Company	Total Initial MOPs Filed	Initial MOPs Filed Timely	Compliance Percentage		Total Initial Indemnity NOCs Filed	Initial Indemnity NOCs Filed Timely	Compliar Percenta	
PENNSYLVANIA MFG ASSN	MOPs Filed	Timely MOPs	Compliance		NOCs Filed	Timely NOCs	Compliar	nce
MANUFACTURERS ALLIANCE INSURANCE	*	*	*		*	*	*	
PENNSYLVANIA MFG ASSN	*	*	*		*	*	*	
PENNSYLVANIA MFG INDEMNITY CO	*	*	*		*	*	*	
Total	*	*	*		*	*	*	
PENNSYLVANIA MFG ASSN TPA Administered Claims								
CA190 GALLAGHER BASSETT SERVICES	18	10	56%		11	10	91%	
CA323 THE AMERICAN EQUITY UNDERWRITERS	No Filings	No Filings	No Filings		No Filings	No Filings	No Filings	3
TPA Total	18	10	56%	▼	11	10	91%	_
PENNSYLVANIA MFG ASSN Group Total	18	10	56%	▼	11	10	91%	<b>A</b>
PROTECTIVE INSURANCE CA277 PROTECTIVE INSURANCE COMPANY	MOPs Filed	Timely MOPs	Compliance		NOCs Filed	Timely NOCs	Compliar *	nce
Total	*	*	*		*	*	*	
PROTECTIVE INSURANCE TPA Administered Claims								
CA040 BROADSPIRE SERVICES	10	8	80%		2	2	100%	
CA300 SEDGWICK CLAIMS MANAGEMENT SERVICES	1	1	100%		1	1	100%	
TPA Total	11	9	82%	▼	3	3	100%	<b>A</b>
PROTECTIVE INSURANCE Group Total	11	9	82%	▼	3	3	100%	<b>A</b>
QBE INSURANCE GROUP	MOPs Filed	Timely MOPs	Compliance		NOCs Filed	Timely NOCs	Complian	nce
CA268 NORTH AMERICAN RISK SERVICES	*	*	*		*	*	*	
QBE INSURANCE GROUP	*	*	*		*	*	*	
Total	*	*	*		*	*	*	
QBE INSURANCE GROUP TPA Administered Claims								
CA190 GALLAGHER BASSETT SERVICES	No Filings	No Filings	No Filings		1	1	100%	
CA300 SEDGWICK CLAIMS MANAGEMENT SERVICES	7	7	100%		4	4	100%	
TPA Total	7	7	,	<b>A</b>	5	5	100%	_
QBE INSURANCE GROUP Group Total	7	7	100%	<b>A</b>	5	5	100%	<b>A</b>
RYDER SERVICES	MOPs Filed	Timely MOPs	Compliance		NOCs Filed	Timely NOCs	Complian	nce
CA295 RYDER SERVICES	No Filings	No Filings	No Filings		No Filings	No Filings	No Filings	3
Total	No Filings	No Filings	No Filings		No Filings	No Filings	No Filings	s
RYDER SERVICES Group Total	No Filings	No Filings	No Filings		No Filings			

Initial MOP and Initial Indemnity NOC Filings Annual 2021

Insurance Company	Total Initial MOPs Filed	Initial MOPs Filed Timely	Compliance Percentage	Total Initial Indemnity NOCs Filed	Initial Indemnity NOCs Filed Timely	Complian Percenta	
SAFETY NATIONAL CASUALTY CORP SAFETY NATIONAL CASUALTY CORP	MOPs Filed	Timely MOPs	Compliance	NOCs Filed	Timely NOCs	Compliar *	nce
Total	*	*	*	*	*	*	
SAFETY NATIONAL CASUALTY CORP TPA Administered Claims CA040 BROADSPIRE SERVICES	3	2	67%	4	4	100%	
CA070 CANNON COCHRAN MANAGEMENT SERVICES	3	1	33%	1	0	0%	
CA110 CONSTITUTION STATE SERVICES	2	1	50%	No Filings	No Filings	No Filings	5
CA116 CORVEL ENTERPRISE COMP	4	1	25%	No Filings	No Filings	No Filings	5
CA160 ESIS	2	1	50%	2	2	100%	
CA190 GALLAGHER BASSETT SERVICES	7	6	86%	No Filings	No Filings	No Filings	;
CA300 SEDGWICK CLAIMS MANAGEMENT SERVICES	6	6	100%	14	12	86%	
TPA Total	27	18	67% ▼	21	18	86%	•
SAFETY NATIONAL CASUALTY CORP Group Total	27	18	67% ▼	21	18	86%	•
SEDGWICK CLAIMS MANAGEMENT SERVICES	MOPs Filed	Timely MOPs	Compliance	NOCs Filed	Timely NOCs	Complian	nce
CA300 SEDGWICK CLAIMS MANAGEMENT SERVICES	312	274	88%	252	243	96%	
Total	312	274	88%	252	243	96%	<b>A</b>
SEDGWICK CLAIMS MANAGEMENT SERVICES Group Total	312	274	88% 🔺	252	243	96%	_
SENTRY INSURANCE	MOPs Filed	Timely MOPs	Compliance	NOCs Filed	Timely NOCs	Complian	nce
CA207 FLORISTS MUTUAL INSURANCE	2	2	100%	No Filings	No Filings	No Filings	;
CA426 MIDDLESEX INSURANCE COMPANY	4	4	100%	No Filings	No Filings	No Filings	;
CA402 SENTRY CASUALTY	33	28	85%	5	5	100%	
CA305 SENTRY INSURANCE	5	4	80%	3	2	67%	
CA308 SENTRY SELECT INSURANCE	No Filings	No Filings	No Filings	No Filings	No Filings	No Filings	ذ
Total	44	38	86%	8	7	88%	•
SENTRY INSURANCE Group Total	44	38	86%	8	7	88%	•
SERVICE AMERICAN INDEMNITY SERVICE AMERICAN INDEMNITY	MOPs Filed	Timely MOPs	Compliance	NOCs Filed	Timely NOCs	Compliar *	nce
Total	*	*	*	*	*	*	
SERVICE AMERICAN INDEMNITY TPA Administered Claims							
CA040 BROADSPIRE SERVICES	11	8	73%	6	5	83%	
CA070 CANNON COCHRAN MANAGEMENT SERVICES	No Filings	No Filings	No Filings	1	1	100%	
TPA Total	11	8	73% ▼	7	6	86%	_
SERVICE AMERICAN INDEMNITY Group Total	11	8	73% 🔻	7	6	86%	_

<sup>▲</sup> Indicates benchmark met or exceeded

<sup>▼</sup> Indicates benchmark not met

Initial MOP and Initial Indemnity NOC Filings Annual 2021

Insurance Company	Total Initial MOPs Filed	Initial MOPs Filed Timely	Compliance Percentage	Total Initial Indemnity NOCs Filed	Initial Indemnity NOCs Filed Timely	Compliance Percentage
SOMPO JAPAN INSURANCE	MOPs Filed	Timely MOPs	Compliance	NOCs Filed	Timely NOCs	Compliance
SOMPO JAPAN INSURANCE COMPANY OF AMERICA	*	*	*	*	*	*
Total	*	*	*	*	*	*
SOMPO JAPAN INSURANCE TPA Administered Claims CA190 GALLAGHER BASSETT SERVICES	1	1	100%	No Filings	No Filings	No Filings
TPA Total	1	1	100%	No Filings	No Filings	No Filings
SOMPO JAPAN INSURANCE Group Total	1	1	100%	No Filings	No Filings	No Filings
STARR INDEMNITY INSURANCE STARR INDEMNITY INSURANCE	MOPs Filed	Timely MOPs	Compliance	NOCs Filed	Timely NOCs	Compliance
Total	*	*	*	*	*	*
STARR INDEMNITY INSURANCE TPA Administered Claims						
CA190 GALLAGHER BASSETT SERVICES	11	6	55%	11	6	55%
CA300 SEDGWICK CLAIMS MANAGEMENT SERVICES	4	4	100%	4	4	100%
TPA Total	15	10	67%	15	10	67%
STARR INDEMNITY INSURANCE Group Total	15	10	67% ▼	15	10	67%
STARSTONE NATIONAL INSURANCE STARSTONE NATIONAL INSURANCE	MOPs Filed	Timely MOPs	Compliance *	NOCs Filed	Timely NOCs	Compliance
Total	*	*	*	*	*	*
STARSTONE NATIONAL INSURANCE TPA Administered Claims						
CA070 CANNON COCHRAN MANAGEMENT SERVICES	No Filings	No Filings	No Filings	No Filings	No Filings	No Filings
CA117 COTTINGHAM & BUTLER CLAIMS SERVICES	No Filings	No Filings	No Filings	No Filings	No Filings	No Filings
TPA Total	No Filings	No Filings	No Filings	No Filings	No Filings	No Filings
STARSTONE NATIONAL INSURANCE Group Total	No Filings	No Filings	No Filings	No Filings	No Filings	No Filings
STATE OF MAINE WORKERS' COMPENSATION TRUST	MOPs Filed	Timely MOPs	Compliance	NOCs Filed	Timely NOCs	Compliance
CA307 STATE OF MAINE WORKERS' COMPENSATION TRUST	107	87	81%	342	336	98%
Total	107	87	81%	342	336	98%
STATE OF MAINE WORKERS' COMPENSATION TRUST Group Total	107	87	81%	342	336	98%
SYNERNET	MOPs Filed	Timely MOPs	Compliance	NOCs Filed	Timely NOCs	Compliance
CA320 SYNERNET	271	230	85%	219	210	96%
Total	271	230	85%	219	210	96%
SYNERNET Group Total	271	230	85%	219	210	96%
THE AMERICAN EQUITY UNDERWRITERS	MOPs Filed	Timely MOPs	Compliance	NOCs Filed	Timely NOCs	Compliance
CA323 THE AMERICAN EQUITY UNDERWRITERS	No Filings	No Filings	No Filings	No Filings	No Filings	No Filings
Total	No Filings	No Filings	No Filings	No Filings	No Filings	No Filings
THE AMERICAN EQUITY UNDERWRITERS Group Total	No Filings	No Filings	No Filings	No Filings	No Filings	No Filings

<sup>▼</sup> Indicates benchmark not met

# Initial MOP and Initial Indemnity NOC Filings Annual 2021

Insurance Company	Total Initial MOPs Filed	Initial MOPs Filed Timely	Compliance Percentage	Total Initial Indemnity NOCs Filed	Initial Indemnity NOCs Filed Timely	Compliance Percentage
TOKIO MARINE INSURANCE	MOPs Filed	Timely MOPs	Compliance	NOCs Filed	Timely NOCs	Compliance
CA414 TOKIO MARINE AMERICA INSURANCE	3	1	33%	No Filings	No Filings	No Filings
Total	3	1	33% ▼	No Filings	No Filings	No Filings
TOKIO MARINE INSURANCE Group Total	3	1	33% 🔻	No Filings	No Filings	No Filings
TRAVELERS INSURANCE	MOPs Filed	Timely MOPs	Compliance	NOCs Filed	Timely NOCs	Compliance
CA072 CHARTER OAK FIRE INSURANCE	69	37	54%	18	12	67%
CA164 FARMINGTON CASUALTY	6	2	33%	No Filings	No Filings	No Filings
CA284 PHOENIX INSURANCE	5	4	80%	2	2	100%
CA306 STANDARD FIRE INSURANCE	15	6	40%	1	0	0%
CA347 TRAVELERS CASUALTY & SURETY	3	1	33%	No Filings	No Filings	No Filings
CA348 TRAVELERS CASUALTY INSURANCE COMPANY OF AMERICA	11	6	55%	3	0	0%
CA349 TRAVELERS COMMERCIAL CASUALTY	7	3	43%	No Filings	No Filings	No Filings
CA343 TRAVELERS INDEMNITY COMPANY	No Filings	No Filings	No Filings	No Filings	No Filings	No Filings
CA346 TRAVELERS INDEMNITY COMPANY OF AMERICA	3	2	67%	No Filings	No Filings	No Filings
CA345 TRAVELERS PROPERTY CASUALTY INSURANCE	6	5	83%	2	1	50%
Total	125	66	53% ▼	26	15	58%
TRAVELERS INSURANCE TPA Administered Claims						
CA110 CONSTITUTION STATE SERVICES	2	1	50%	No Filings	No Filings	No Filings
CA300 SEDGWICK CLAIMS MANAGEMENT SERVICES	5	2	40%	1	1	100%
TPA Total	7	3	43% ▼	1	1	100%
TRAVELERS INSURANCE Group Total	132	69	52% ▼	27	16	59%
TYSON FOODS INC	MOPs Filed	Timely MOPs	Compliance	NOCs Filed	Timely NOCs	Compliance
CA435 TYSON FOODS INC	2	2	100%	1	1	100%
Total	2	2	100%	1	1	100%
TYSON FOODS INC Group Total	2	2	100%	1	1	100%
UTICA MUTUAL INSURANCE	MOPs Filed	Timely MOPs	Compliance	NOCs Filed	Timely NOCs	Compliance
CA324 UTICA MUTUAL INSURANCE	1	1	100%	No Filings	No Filings	No Filings
Total	1	1	100%	No Filings	No Filings	No Filings
UTICA MUTUAL INSURANCE Group Total	1	1	100%	No Filings	No Filings	No Filings
WALMART CLAIMS SERVICES	MOPs Filed	Timely MOPs	Compliance	NOCs Filed	Timely NOCs	Compliance
CA100 WALMART CLAIMS SERVICES	34	30	88%	111	110	99%
Total	34	30	88%	111	110	99%
WALMART CLAIMS SERVICES Group Total	34	30	88%	111	110	99%
WALIWAKI CLAIWS SERVICES GROUP TOTAL	34	ა0	UU /0	111	170	99%

# Initial MOP and Initial Indemnity NOC Filings Annual 2021

Insurance Company	Total Initial MOPs Filed	Initial MOPs Filed Timely	Compliance Percentage	Total Initial Indemnity NOCs Filed	Initial Indemnity NOCs Filed Timely	Complian Percenta	
XL INSURANCE	MOPs Filed	Timely MOPs	Compliance	NOCs Filed	Timely NOCs	Complian	ice
CA317 T.H.E. INSURANCE	*	*	*	*	*	*	
CA384 XL INSURANCE	*	*	*	*	*	*	
Tota	al *	*	*	*	*	*	
XL INSURANCE TPA Administered Claims							
CA040 BROADSPIRE SERVICES	No Filings	No Filings	No Filings	4	4	100%	
CA116 CORVEL ENTERPRISE COMP	1	1	100%	No Filings	No Filings	No Filings	
CA117 COTTINGHAM & BUTLER CLAIMS SERVICES	No Filings	No Filings	No Filings	1	1	100%	
CA160 ESIS	1	0	0%	No Filings	No Filings	No Filings	
CA190 GALLAGHER BASSETT SERVICES	9	3	33%	5	5	100%	
CA300 SEDGWICK CLAIMS MANAGEMENT SERVICES	9	9	100%	7	7	100%	
TPA Tota	al 20	13	65% ▼	17	17	100%	_
XL INSURANCE Group Total	al 20	13	65%	17	17	100%	•
YORK RISK SERVICES	MOPs Filed	Timely MOPs	Compliance	NOCs Filed	Timely NOCs	Complian	ice
CA340 YORK RISK SERVICES	4	3	75%	4	4	100%	
Tota	al 4	3	75% ▼	4	4	100%	<b>A</b>
YORK RISK SERVICES Group Total	al 4	3	75%	4	4	100%	<b>A</b>
ZURICH INSURANCE	MOPs Filed	Timely MOPs	Compliance	NOCs Filed	Timely NOCs	Complian	ice
CA021 AMERICAN GUARANTEE & LIABILITY	No Filings	No Filings	No Filings	1	1	100%	
CA022 AMERICAN ZURICH	23	20	87%	23	21	91%	
CA400 ZURICH AMERICAN INSURANCE	17	14	82%	7	7	100%	
CA404 ZURICH AMERICAN INSURANCE COMPANY OF ILLINOIS	1	0	0%	No Filings	No Filings	No Filings	
Tota	al 41	34	83% 🔻	31	29	94%	<b>A</b>
ZURICH INSURANCE TPA Administered Claims							
CA040 BROADSPIRE SERVICES	No Filings	No Filings	No Filings	2	1	50%	
CA070 CANNON COCHRAN MANAGEMENT SERVICES	No Filings	No Filings	No Filings	1	1	100%	
CA080 CHESTERFIELD SERVICES	4	4	100%	No Filings	No Filings	No Filings	
CA110 CONSTITUTION STATE SERVICES	No Filings	No Filings	No Filings	No Filings	No Filings	No Filings	
CA116 CORVEL ENTERPRISE COMP	13	7	54%	3	3	100%	
CA117 COTTINGHAM & BUTLER CLAIMS SERVICES	1	1	100%	No Filings	No Filings	No Filings	
CA160 ESIS	2	1	50%	No Filings	No Filings	No Filings	
CA190 GALLAGHER BASSETT SERVICES	14	13	93%	3	3	100%	
CA300 SEDGWICK CLAIMS MANAGEMENT SERVICES	3	3	100%	7	7	100%	
TPA Tota	al 37	29	78% ▼	16	15	94%	<b>A</b>
ZURICH INSURANCE Group Total	al 78	63	81%	47	44	94%	_

# **IN-STATE GROUP COMPLIANCE**

# Lost Time FROI and Initial Indemnity Payments Annual 1/1/2021 - 12/31/2021

		Total Lost Time FROIs Filed	Lost Time FROIs Filed Timely	Compliance Percentage	Total Initial Indemnity Payments Made	Initial Indemnity Payments Made Timely	Compliance Percentage
	ACADIA INSURANCE	FROIs Filed	Timely FROIs	Compliance	Payments Made	Timely Payments	Compliance
CA010	Group Total	220	171	78% ▼	80	73	91% 🔺
	BATH IRON WORKS	FROIs Filed	Timely FROIs	Compliance	Payments Made	Timely Payments	Compliance
CA036	Group Total	67	64	96% 🔺	36	36	100% 🔺
	CANNON COCHRAN MANAGEMENT SERVICES	FROIs Filed	Timely FROIs	Compliance	Payments Made	Timely Payments	Compliance
CA070	Group Total	183	129	70% 🔻	77	58	75% ▼
	CIANBRO CORPORATION	FROIs Filed	Timely FROIs	Compliance	Payments Made	Timely Payments	Compliance
CA085	Group Total	2	2	100%	1	0	0% ▼
	CROSS INSURANCE	FROIs Filed	Timely FROIs	Compliance	Payments Made	Timely Payments	Compliance
CA093	Group Total	1896	1725	91% 🔺	362	349	96% 🔺
	FRANKENMUTH INSURANCE	FROIs Filed	Timely FROIs	Compliance	Payments Made	Timely Payments	Compliance
CA095	Group Total	3	0	0% 🔻	2	2	100%
	FUTURECOMP	FROIs Filed	Timely FROIs	Compliance	Payments Made	Timely Payments	Compliance
CA175	Group Total	193	184	95%	47	36	77% 🔻
	HANNAFORD BROTHERS	FROIs Filed	Timely FROIs	Compliance	Payments Made	Timely Payments	Compliance
CA201	Group Total	249	201	81%	113	89	79% ▼
	MAINE AUTOMOBILE DEALERS ASSOCIATION	FROIs Filed	Timely FROIs	Compliance	Payments Made	Timely Payments	Compliance
CA220	Group Total	3	0	0% 🔻	8	1	13% 🔻
	MAINE EMPLOYERS' MUTUAL INSURANCE	FROIs Filed	Timely FROIs	Compliance	Payments Made	Timely Payments	Compliance
CA260	Group Total	4830	3361	70%	1518	1313	87%
	MAINE HEALTHCARE ASSOCIATION	FROIs Filed	Timely FROIs	Compliance	Payments Made	Timely Payments	Compliance
CA234	Group Total	147	89	61%	112	80	71% 🔻
	MAINE MOTOR TRANSPORT ASSOCIATION	FROIs Filed	Timely FROIs	Compliance	Payments Made	Timely Payments	Compliance
CA230	Group Total	150	144	96% 🔺	21	18	86% ▼
	MAINE MUNICIPAL ASSOCIATION	FROIs Filed	Timely FROIs	Compliance	Payments Made	Timely Payments	Compliance
CA225	Group Total	902	853	95% 🔺	149	137	92% 🔺
	MAINE SCHOOL MANAGEMENT ASSOCIATION	FROIs Filed	Timely FROIs	Compliance	Payments Made	Timely Payments	Compliance
CA250	Group Total	268	250	93% 🔺	87	82	94% 🔺

Maine Workers' Compensation Board

Lost Time FROI Filing Benchmark: 85% Initial Indemnity Payment Benchmark: 87%

<sup>\*</sup> Indicates no claims activity

<sup>▲</sup> Indicates benchmark met or exceeded

# **IN-STATE GROUP COMPLIANCE**

# Lost Time FROI and Initial Indemnity Payments Annual

1/1/2021 - 12/31/2021

		Total Lost Time FROIs Filed	Lost Time FROIs Filed Timely	Compliance Percentage	Total Initial Indemnity Payments Made	Initial Indemnity Payments Made Timely	Compliance Percentage
	SEDGWICK CLAIMS MANAGEMENT SERVICES	FROIs Filed	Timely FROIs	Compliance	Payments Made	Timely Payments	Compliance
CA300	Group Total	1083	917	85% 🔺	312	272	87% 🔺
	STATE OF MAINE WORKERS' COMPENSATION TRUST	FROIs Filed	Timely FROIs	Compliance	Payments Made	Timely Payments	Compliance
CA307	Group Total	1054	910	86% 🔺	107	98	92% 🔺
	SYNERNET	FROIs Filed	Timely FROIs	Compliance	Payments Made	Timely Payments	Compliance
CA320	Group Total	1517	1378	91% 🔺	271	254	94%
		FROIs Filed	Timely FROIs	Compliance	Payments Made	Timely Payments	Compliance
	TOTAL IN-STATE	12,767	10,378	81% ▼	3,303	2,898	88% ▼

Initial Indemnity Payment Benchmark: 85%

Maine Workers' Compensation Board
Lost Time FROI Filing Benchmark: 85%

<sup>▲</sup> Indicates benchmark met or exceeded

# **IN-STATE GROUP COMPLIANCE**

# Initial MOP and Initial Indemnity NOC Filings Annual 1/1/2021 - 12/31/2021

		Total Initial MOPs Filed	Initial MOPs Filed Timely	Compliance Percentage	Total Initial Indemnity NOCs Filed	Initial Indemnity NOCs Filed Timely	Compliance Percentage
	ACADIA INSURANCE	MOPs Filed	Timely MOPSs	Compliance	NOCs Filed	Timely NOCs	Compliance
CA010	Group Total	80	74	93%	29	25	86% ▼
	BATH IRON WORKS	MOPs Filed	Timely MOPSs	Compliance	NOCs Filed	Timely NOCs	Compliance
CA036	Group Total	36	35	97%	13	12	92% 🔺
	CANNON COCHRAN MANAGEMENT SERVICES	MOPs Filed	Timely MOPSs	Compliance	NOCs Filed	Timely NOCs	Compliance
CA070	Group Total	77	43	56% ▼	56	44	79% ▼
	CIANBRO CORPORATION	MOPs Filed	Timely MOPSs	Compliance	NOCs Filed	Timely NOCs	Compliance
CA085	Group Total	1	1	100%	1	1	100%
	CROSS INSURANCE	MOPs Filed	Timely MOPSs	Compliance	NOCs Filed	Timely NOCs	Compliance
CA093	Group Total	362	341	94%	382	381	100%
	FRANKENMUTH INSURANCE	MOPs Filed	Timely MOPSs	Compliance	NOCs Filed	Timely NOCs	Compliance
CA095	Group Total	2	1	50% ▼	No Filings	No Filings	No Filings
	FUTURECOMP	MOPs Filed	Timely MOPSs	Compliance	NOCs Filed	Timely NOCs	Compliance
CA175	Group Total	47	38	81% 🔻	30	30	100%
	HANNAFORD BROTHERS	MOPs Filed	Timely MOPSs	Compliance	NOCs Filed	Timely NOCs	Compliance
CA201	Group Total	113	87	77% 🔻	32	28	88% ▼
	MAINE AUTOMOBILE DEALERS ASSOCIATION	MOPs Filed	Timely MOPSs	Compliance	NOCs Filed	Timely NOCs	Compliance
CA220	Group Total	8	0	0% ▼	1	0	0% ▼
	MAINE EMPLOYERS' MUTUAL INSURANCE	MOPs Filed	Timely MOPSs	Compliance	NOCs Filed	Timely NOCs	Compliance
CA260	Group Total	1518	682	45% ▼	1151	989	86% ▼
	MAINE HEALTHCARE ASSOCIATION	MOPs Filed	Timely MOPSs	Compliance	NOCs Filed	Timely NOCs	Compliance
CA234	Group Total	112	82	73% ▼	15	11	73% ▼
	MAINE MOTOR TRANSPORT ASSOCIATION	MOPs Filed	Timely MOPSs	Compliance	NOCs Filed	Timely NOCs	Compliance
CA230	Group Total	21	19	90%	32	32	100%
	MAINE MUNICIPAL ASSOCIATION	MOPs Filed	Timely MOPSs	Compliance	NOCs Filed	Timely NOCs	Compliance
CA225	Group Total	149	135	91%	402	395	98% 🔺

Maine Workers' Compensation Board Initial MOP Filing Benchmark: 85% Initial Indemnity NOC Benchmark: 90%

<sup>\*</sup> Indicates no claims activity

<sup>▲</sup> Indicates benchmark met or exceeded

### **IN-STATE GROUP COMPLIANCE**

Initial MOP and Initial Indemnity NOC Filings
Annual
1/1/2021 - 12/31/2021

		Total Initial MOPs Filed	Initial MOPs Filed Timely	Compliance Percentage	Total Initial Indemnity NOCs Filed	Initial Indemnity NOCs Filed Timely	Compliance Percentage	
	MAINE SCHOOL MANAGEMENT ASSOCIATION	MOPs Filed	Timely MOPSs	Compliance	NOCs Filed	Timely NOCs	Compliance	
CA250	Group Total	87	82	94%	30	29	97%	
	SEDGWICK CLAIMS MANAGEMENT SERVICES	MOPs Filed	Timely MOPSs	Compliance	NOCs Filed	Timely NOCs	Compliance	
CA300	Group Total	312	274	88% 🔺	252	243	96%	
s	TATE OF MAINE WORKERS' COMPENSATION TRUST	MOPs Filed	Timely MOPSs	Compliance	NOCs Filed	Timely NOCs	Compliance	
CA307	Group Total	107	87	81% 🔻	342	336	98%	
	SYNERNET	MOPs Filed	Timely MOPSs	Compliance	NOCs Filed	Timely NOCs	Compliance	
CA320	Group Total	271	230	85%	219	210	96%	
		MOPs Filed	Timely MOPs	Compliance	NOCs Filed	Timely NOCs	Compliance	
	TOTAL IN-STATE	3,303	2,211	67%	2,987	2,766	93%	

<sup>\*</sup> Indicates no claims activity

<sup>▲</sup> Indicates benchmark met or exceeded ▼ Indicates benchmark not met

Maine Workers' Compensation Board Initial MOP Filing Benchmark: 85% Initial Indemnity NOC Benchmark: 90%

Lost Time FROI and Initial Indemnity Payments
Annual
1/1/2021 - 12/31/2021

		Total Lost Time FROIs Filed	Lost Time FROIs Filed Timely	Compliance Percentage	Total Initial Indemnity Payments Made	Initial Indemnity Payments Made Timely	Compliance Percentage
	ACCIDENT FUND INSURANCE	FROIs Filed	Timely FROIs	Compliance	Payments Made	Timely Payments	Compliance
	Group To	otal 7	3	43% ▼	9	6	67% ▼
	ACUITY MUTUAL INSURANCE	FROIs Filed	Timely FROIs	Compliance	Payments Made	Timely Payments	Compliance
CA418	Group To	otal 6	3	50% ▼	3	2	67% ▼
	AIG INSURANCE	FROIs Filed	Timely FROIs	Compliance	Payments Made	Timely Payments	Compliance
	Group To	otal 519	383	74%	212	167	79% ▼
	AIM MUTUAL GROUP	FROIs Filed	Timely FROIs	Compliance	Payments Made	Timely Payments	Compliance
	Group To	otal 35	26	74%	19	16	84% 🔻
	ALLIANZ INSURANCE	FROIs Filed	Timely FROIs	Compliance	Payments Made	Timely Payments	Compliance
	Group To	otal 1	0	0% ▼	No Filings	No Filings	No Filings
	ALTERNATIVE SERVICE CONCEPTS LLC	FROIs Filed	Timely FROIs	Compliance	Payments Made	Timely Payments	Compliance
CA012	Group To	otal 1	0	0% ▼	No Filings	No Filings	No Filings
	AMERICAN FINANCIAL GROUP	FROIs Filed	Timely FROIs	Compliance	Payments Made	Timely Payments	Compliance
	Group To	otal 21	15	71%	3	3	100% 🔺
	AMTRUST INSURANCE	FROIs Filed	Timely FROIs	Compliance	Payments Made	Timely Payments	Compliance
	Group To	otal 35	8	23%	8	5	63% 🔻
	ARCH INSURANCE	FROIs Filed	Timely FROIs	Compliance	Payments Made	Timely Payments	Compliance
	Group To	otal 78	53	68%	35	23	66% 🔻
	BENCHMARK INSURANCE	FROIs Filed	Timely FROIs	Compliance	Payments Made	Timely Payments	Compliance
CA034	Group To	otal 2	0	0% 🔻	1	0	0% ▼
	BERKLEY CASUALTY CO	FROIs Filed	Timely FROIs	Compliance	Payments Made	Timely Payments	Compliance
CA485	Group To	otal 1	0	0% 🔻	No Filings	No Filings	No Filings
	BERKSHIRE HATHAWAY INSURANCE	FROIs Filed	Timely FROIs	Compliance	Payments Made	Timely Payments	Compliance
	Group To	otal 7	4	57% ▼	1	0	0% ▼
	BROADSPIRE SERVICES	FROIs Filed	Timely FROIs	Compliance	Payments Made	Timely Payments	Compliance
CA040	Group To	otal 130	100	77% 🔻	38	31	82% 🔻
	BROTHERHOOD MUTUAL INSURANCE COMPANY	FROIs Filed	Timely FROIs	Compliance	Payments Made	Timely Payments	Compliance
CA043	Group To	otal 2	1	50%	2	1	50%

Maine Workers' Compensation Board Lost Time FROI Filing Benchmark: 85% Initial Indemnity Payment Benchmark: 87%

<sup>\*</sup> Indicates no claims activity

<sup>▲</sup> Indicates benchmark met or exceeded

Lost Time FROI and Initial Indemnity Payments
Annual
1/1/2021 - 12/31/2021

		Total Lost Time FROIs Filed	Lost Time FROIs Filed Timely	Compliance Percentage	Total Initial Indemnity Payments Made	Initial Indemnity Payments Made Timely	Compliance Percentage
	CAROLINA CASULTY INSURANCE	FROIs Filed	Timely FROIs	Compliance	Payments Made	Timely Payments	Compliance
	Group Total	9	3	33% ▼	5	3	60% ▼
	CHESTERFIELD SERVICES	FROIs Filed	Timely FROIs	Compliance	Payments Made	Timely Payments	Compliance
CA080	Group Total	3	1	33% ▼	4	4	100%
	CHUBB INSURANCE	FROIs Filed	Timely FROIs	Compliance	Payments Made	Timely Payments	Compliance
	Group Total	562	421	75%	174	130	75% ▼
	CINCINNATI INSURANCE	FROIs Filed	Timely FROIs	Compliance	Payments Made	Timely Payments	Compliance
CA438	Group Total	9	2	22%	4	3	75% ▼
	CNA INSURANCE	FROIs Filed	Timely FROIs	Compliance	Payments Made	Timely Payments	Compliance
	Group Total	14	9	64%	10	8	80% ▼
	CONSTITUTION STATE SERVICES	FROIs Filed	Timely FROIs	Compliance	Payments Made	Timely Payments	Compliance
CA110	Group Total	28	7	25%	17	14	82% 🔻
	CONTINENTAL INDEMNITY	FROIs Filed	Timely FROIs	Compliance	Payments Made	Timely Payments	Compliance
CA115	Group Total	2	1	50% ▼	1	0	0% ▼
	CORVEL ENTERPRISE COMP	FROIs Filed	Timely FROIs	Compliance	Payments Made	Timely Payments	Compliance
CA116	Group Total	151	93	62%	49	31	63% ▼
	COTTINGHAM & BUTLER CLAIMS SERVICES	FROIs Filed	Timely FROIs	Compliance	Payments Made	Timely Payments	Compliance
CA117	Group Total	22	16	73%	13	7	54% ▼
	EASTERN ALLIANCE INSURANCE	FROIs Filed	Timely FROIs	Compliance	Payments Made	Timely Payments	Compliance
CA141	Group Total	227	174	77%	77	63	82% ▼
	ELECTRIC INSURANCE	FROIs Filed	Timely FROIs	Compliance	Payments Made	Timely Payments	Compliance
CA150	Group Total	14	13	93% 🔺	6	6	100%
	EMPLOYERS HOLDING INSURANCE	FROIs Filed	Timely FROIs	Compliance	Payments Made	Timely Payments	Compliance
CA480	Group Total	16	9	56%	7	6	86% 🔻
	ESIS	FROIs Filed	Timely FROIs	Compliance	Payments Made	Timely Payments	Compliance
CA160	Group Total	125	25	20%	77	29	38% ▼
	EVEREST REINS HOLDINGS GROUP	FROIs Filed	Timely FROIs	Compliance	Payments Made	Timely Payments	Compliance
	Group Total	16	10	63%	1	1	100%
	FAIRFAX FINANCIAL GROUP	FROIs Filed	Timely FROIs	Compliance	Payments Made	Timely Payments	Compliance
	Group Total	16	9	56%	3	2	67% 🔻

Maine Workers' Compensation Board Lost Time FROI Filing Benchmark: 85%

<sup>\*</sup> Indicates no claims activity

<sup>▲</sup> Indicates benchmark met or exceeded

Lost Time FROI and Initial Indemnity Payments
Annual
1/1/2021 - 12/31/2021

		Total Lost Time FROIs Filed	Lost Time FROIs Filed Timely	Compliance Percentage	Total Initial Indemnity Payments Made	Initial Indemnity Payments Made Timely	Compliance Percentage
	FEDERATED MUTUAL INSURANCE	FROIs Filed	Timely FROIs	Compliance	Payments Made	Timely Payments	Compliance
CA091	Group Tot	al 16	9	56%	6	5	83% 🔻
	GALLAGHER BASSETT SERVICES	FROIs Filed	Timely FROIs	Compliance	Payments Made	Timely Payments	Compliance
CA190	Group Tot	al 658	443	67%	230	167	73% ▼
	GREAT WEST INSURANCE	FROIs Filed	Timely FROIs	Compliance	Payments Made	Timely Payments	Compliance
CA196	Group Tot	al 3	0	0% 🔻	3	2	67% ▼
	GUARD INSURANCE	FROIs Filed	Timely FROIs	Compliance	Payments Made	Timely Payments	Compliance
	Group Tot	al 44	26	59% ▼	12	10	83% ▼
	HANOVER INSURANCE	FROIs Filed	Timely FROIs	Compliance	Payments Made	Timely Payments	Compliance
	Group Tot	al 40	22	55% 🔻	10	8	80% ▼
	HARTFORD INSURANCE	FROIs Filed	Timely FROIs	Compliance	Payments Made	Timely Payments	Compliance
	Group Tot	al 159	118	74% 🔻	51	45	88% 🔺
	HELMSMAN MANAGEMENT SERVICES	FROIs Filed	Timely FROIs	Compliance	Payments Made	Timely Payments	Compliance
CA204	Group Tot	al 142	86	61%	29	22	76% ▼
	LIBERTY MUTUAL INSURANCE	FROIs Filed	Timely FROIs	Compliance	Payments Made	Timely Payments	Compliance
CA003	Group Tot	al 305	189	62%	120	96	80% ▼
	MARKEL CORP GROUP	FROIs Filed	Timely FROIs	Compliance	Payments Made	Timely Payments	Compliance
	Group Tot	al 5	2	40% 🔻	2	1	50% ▼
	MATRIX ABSENCE MANAGEMENT	FROIs Filed	Timely FROIs	Compliance	Payments Made	Timely Payments	Compliance
CA252	Group Tot	al 53	22	42% 🔻	3	3	100%
	MEADOWBROOK INSURANCE	FROIs Filed	Timely FROIs	Compliance	Payments Made	Timely Payments	Compliance
CA255	Group Tot	al 4	2	50% ▼	2	2	100%
	MITSUI SUMITOMO INS CO OF AMERICA	FROIs Filed	Timely FROIs	Compliance	Payments Made	Timely Payments	Compliance
	Group Tot	al 2	0	0% 🔻	No Filings	No Filings	No Filings
	NATIONAL LIABILITY & FIRE INSURANCE	FROIs Filed	Timely FROIs	Compliance	Payments Made	Timely Payments	Compliance
CA474	Group Tot	al 3	2	67%	No Filings	No Filings	No Filings
	NATIONWIDE INSURANCE	FROIs Filed	Timely FROIs	Compliance	Payments Made	Timely Payments	Compliance
CA291	Group Tot	al 1	0	0% 🔻	1	1	100%
	NEXT LEVEL ADMINISTRATOR LLC	FROIs Filed	Timely FROIs	Compliance	Payments Made	Timely Payments	Compliance
CA433	Group Tot	al 16	4	25% 🔻	9	7	78% ▼

Maine Workers' Compensation Board Lost Time FROI Filing Benchmark: 85%

<sup>\*</sup> Indicates no claims activity

<sup>▲</sup> Indicates benchmark met or exceeded

Lost Time FROI and Initial Indemnity Payments
Annual
1/1/2021 - 12/31/2021

			Total Lost Time FROIs Filed	Lost Time FROIs Filed Timely	Compliance Percentage	Total Initial Indemnity Payments Made	Initial Indemnity Payments Made Timely	Compliance Percentage
	NGM INSURANCE		FROIs Filed	Timely FROIs	Compliance	Payments Made	Timely Payments	Compliance
CA265		Group Total	2	0	0% ▼	1	1	100%
	NORTH AMERICAN RISK SERVICES		FROIs Filed	Timely FROIs	Compliance	Payments Made	Timely Payments	Compliance
CA268		Group Total	1	0	0% ▼	1	1	100%
	OLD REPUBLIC INSURANCE		FROIs Filed	Timely FROIs	Compliance	Payments Made	Timely Payments	Compliance
		Group Total	155	87	56% ▼	51	32	63% ▼
	PENNSYLVANIA MFG ASSN		FROIs Filed	Timely FROIs	Compliance	Payments Made	Timely Payments	Compliance
		Group Total	51	22	43% ▼	18	10	56% ▼
	PROTECTIVE INSURANCE		FROIs Filed	Timely FROIs	Compliance	Payments Made	Timely Payments	Compliance
CA277		Group Total	26	18	69% ▼	11	7	64% ▼
	QBE INSURANCE GROUP		FROIs Filed	Timely FROIs	Compliance	Payments Made	Timely Payments	Compliance
		Group Total	29	21	72%	7	6	86% ▼
	RYDER SERVICES		FROIs Filed	Timely FROIs	Compliance	Payments Made	Timely Payments	Compliance
CA295		Group Total	2	0	0% ▼	No Filings	No Filings	No Filings
	SAFETY NATIONAL CASUALTY CORP		FROIs Filed	Timely FROIs	Compliance	Payments Made	Timely Payments	Compliance
		Group Total	127	92	72%	27	22	81% 🔻
	SENTRY INSURANCE		FROIs Filed	Timely FROIs	Compliance	Payments Made	Timely Payments	Compliance
		Group Total	103	56	54% ▼	44	38	86% ▼
	SERVICE AMERICAN INDEMNITY		FROIs Filed	Timely FROIs	Compliance	Payments Made	Timely Payments	Compliance
		Group Total	29	23	79%	11	9	82% ▼
	SOMPO JAPAN INSURANCE		FROIs Filed	Timely FROIs	Compliance	Payments Made	Timely Payments	Compliance
		Group Total	4	1	25% ▼	1	1	100%
	STARR INDEMNITY INSURANCE		FROIs Filed	Timely FROIs	Compliance	Payments Made	Timely Payments	Compliance
		Group Total	52	40	77% 🔻	15	12	80% ▼
	STARSTONE NATIONAL INSURANCE		FROIs Filed	Timely FROIs	Compliance	Payments Made	Timely Payments	Compliance
		Group Total	4	1	25% ▼	No Filings	No Filings	No Filings
	THE AMERICAN EQUITY UNDERWRITERS		FROIs Filed	Timely FROIs	Compliance	Payments Made	Timely Payments	Compliance
CA323		Group Total	6	3	50% ▼	No Filings	No Filings	No Filings
	TOKIO MARINE INSURANCE		FROIs Filed	Timely FROIs	Compliance	Payments Made	Timely Payments	Compliance
CA414		Group Total	6	0	0% ▼	3	0	0% ▼

Maine Workers' Compensation Board Lost Time FROI Filing Benchmark: 85%

Lost Time FROI Filing Benchmark: 85%
Initial Indemnity Payment Benchmark: 87%

<sup>\*</sup> Indicates no claims activity

<sup>▲</sup> Indicates benchmark met or exceeded

Lost Time FROI and Initial Indemnity Payments
Annual
1/1/2021 - 12/31/2021

		Total Lost Time FROIs Filed	Lost Time FROIs Filed Timely	Compliance Percentage	Total Initial Indemnity Payments Made	Initial Indemnity Payments Made Timely	Compliance Percentage
	TRAVELERS INSURANCE	FROIs Filed	Timely FROIs	Compliance	Payments Made	Timely Payments	Compliance
	Group Total	245	82	33% 🔻	132	85	64%
	TYSON FOODS INC	FROIs Filed	Timely FROIs	Compliance	Payments Made	Timely Payments	Compliance
CA435	Group Total	3	2	67%	2	1	50% ▼
	UTICA MUTUAL INSURANCE	FROIs Filed	Timely FROIs	Compliance	Payments Made	Timely Payments	Compliance
CA324	Group Total	3	1	33% 🔻	1	1	100% 🔺
	WALMART CLAIMS SERVICES	FROIs Filed	Timely FROIs	Compliance	Payments Made	Timely Payments	Compliance
CA100	Group Total	329	309	94% 🔺	34	32	94% 🔺
	XL INSURANCE	FROIs Filed	Timely FROIs	Compliance	Payments Made	Timely Payments	Compliance
CA384	Group Total	83	66	80% 🔻	20	13	65% ▼
	YORK RISK SERVICES	FROIs Filed	Timely FROIs	Compliance	Payments Made	Timely Payments	Compliance
CA340	Group Total	10	9	90%	4	3	75%
	ZURICH INSURANCE	FROIs Filed	Timely FROIs	Compliance	Payments Made	Timely Payments	Compliance
CA022	Group Total	263	178	68%	78	64	82% 🔻
		FROIs Filed	Timely FROIs	Compliance	Payments Made	Timely Payments	Compliance
	TOTAL OUT-OF-STATE	5,028	3,313	66% ▼	1,714	1,265	74%

<sup>\*</sup> Indicates no claims activity

<sup>▲</sup> Indicates benchmark met or exceeded

<sup>▼</sup> Indicates benchmark not met

Initial MOP and Initial Indemnity NOC Filings Annual 1/1/2021 - 12/31/2021

		Total Initial MOPs Filed	Initial MOPs Filed Timely	Compliance Percentage	Total Initial Indemnity NOCs Filed	Initial Indemnity NOCs Filed Timely	Compliance Percentage
	ACCIDENT FUND INSURANCE	MOPs Filed	Timely MOPSs	Compliance	NOCs Filed	Timely NOCs	Compliance
	Group Tota	9	1	11%	2	2	100% 🔺
	ACUITY MUTUAL INSURANCE	MOPs Filed	Timely MOPSs	Compliance	NOCs Filed	Timely NOCs	Compliance
CA418	Group Tota	3	2	67% ▼	No Filings	No Filings	No Filings
	AIG INSURANCE	MOPs Filed	Timely MOPSs	Compliance	NOCs Filed	Timely NOCs	Compliance
CA160	Group Tota	212	161	76% ▼	104	93	89% ▼
	AIM MUTUAL GROUP	MOPs Filed	Timely MOPSs	Compliance	NOCs Filed	Timely NOCs	Compliance
	Group Tota	19	10	53% ▼	2	2	100%
	ALLIANZ INSURANCE	MOPs Filed	Timely MOPSs	Compliance	NOCs Filed	Timely NOCs	Compliance
	Group Tota	No Filings	No Filings	No Filings	No Filings	No Filings	No Filings
	ALTERNATIVE SERVICE CONCEPTS LLC	MOPs Filed	Timely MOPSs	Compliance	NOCs Filed	Timely NOCs	Compliance
CA012	Group Tota	No Filings	No Filings	No Filings	1	0	0% ▼
	AMERICAN FINANCIAL GROUP	MOPs Filed	Timely MOPSs	Compliance	NOCs Filed	Timely NOCs	Compliance
	Group Tota	3	2	67%	6	5	83% 🔻
	AMTRUST INSURANCE	MOPs Filed	Timely MOPSs	Compliance	NOCs Filed	Timely NOCs	Compliance
	Group Tota	8	3	38% ▼	5	1	20% ▼
	ARCH INSURANCE	MOPs Filed	Timely MOPSs	Compliance	NOCs Filed	Timely NOCs	Compliance
	Group Tota	35	19	54% ▼	16	15	94%
	BENCHMARK INSURANCE	MOPs Filed	Timely MOPSs	Compliance	NOCs Filed	Timely NOCs	Compliance
CA034	Group Tota	1	0	0% ▼	No Filings	No Filings	No Filings
	BERKLEY CASUALTY CO	MOPs Filed	Timely MOPSs	Compliance	NOCs Filed	Timely NOCs	Compliance
CA485	Group Tota	l No Filings	No Filings	No Filings	No Filings	No Filings	No Filings
	BERKSHIRE HATHAWAY INSURANCE	MOPs Filed	Timely MOPSs	Compliance	NOCs Filed	Timely NOCs	Compliance
	Group Tota	1	0	0% ▼	No Filings	No Filings	No Filings
	BROADSPIRE SERVICES	MOPs Filed	Timely MOPSs	Compliance	NOCs Filed	Timely NOCs	Compliance
CA040	Group Tota	1 38	29	76% ▼	42	39	93% 🔺

<sup>\*</sup> Indicates no claims activity

<sup>▲</sup> Indicates benchmark met or exceeded

Initial MOP and Initial Indemnity NOC Filings Annual 1/1/2021 - 12/31/2021

		Total Initial MOPs Filed	Initial MOPs Filed Timely	Compliance Percentage	Total Initial Indemnity NOCs Filed	Initial Indemnity NOCs Filed Timely	Compliance Percentage
1	BROTHERHOOD MUTUAL INSURANCE COMPANY	MOPs Filed	Timely MOPSs	Compliance	NOCs Filed	Timely NOCs	Compliance
CA043	Group Tot	al 2	1	50% ▼	No Filings	No Filings	No Filings
	CAROLINA CASULTY INSURANCE	MOPs Filed	Timely MOPSs	Compliance	NOCs Filed	Timely NOCs	Compliance
	Group Tot	al 5	3	60% ▼	No Filings	No Filings	No Filings
	CHESTERFIELD SERVICES	MOPs Filed	Timely MOPSs	Compliance	NOCs Filed	Timely NOCs	Compliance
CA080	Group Tot	al 4	4	100%	No Filings	No Filings	No Filings
	CHUBB INSURANCE	MOPs Filed	Timely MOPSs	Compliance	NOCs Filed	Timely NOCs	Compliance
	Group Tot	al 174	128	74% ▼	136	125	92% 🔺
	CINCINNATI INSURANCE	MOPs Filed	Timely MOPSs	Compliance	NOCs Filed	Timely NOCs	Compliance
	Group Tot	al 4	3	75% ▼	2	1	50% ▼
	CNA INSURANCE	MOPs Filed	Timely MOPSs	Compliance	NOCs Filed	Timely NOCs	Compliance
	Group Tot	al 10	7	70% ▼	3	3	100%
	CONSTITUTION STATE SERVICES	MOPs Filed	Timely MOPSs	Compliance	NOCs Filed	Timely NOCs	Compliance
CA110	Group Tot	al 17	10	59% ▼	No Filings	No Filings	No Filings
	CONTINENTAL INDEMNITY	MOPs Filed	Timely MOPSs	Compliance	NOCs Filed	Timely NOCs	Compliance
CA115	Group Tot	al 1	0	0%	1	1	100% 🔺
	CORVEL ENTERPRISE COMP	MOPs Filed	Timely MOPSs	Compliance	NOCs Filed	Timely NOCs	Compliance
CA116	Group Tot	al 49	25	51% ▼	31	27	87% ▼
	COTTINGHAM & BUTLER CLAIMS SERVICES	MOPs Filed	Timely MOPSs	Compliance	NOCs Filed	Timely NOCs	Compliance
CA117	Group Tot	al 13	8	62% ▼	1	1	100%
	EASTERN ALLIANCE INSURANCE	MOPs Filed	Timely MOPSs	Compliance	NOCs Filed	Timely NOCs	Compliance
CA141	Group Tot	al 77	65	84%	26	26	100%
	ELECTRIC INSURANCE	MOPs Filed	Timely MOPSs	Compliance	NOCs Filed	Timely NOCs	Compliance
CA150	Group Tot	al 6	6	100%	3	3	100%
	EMPLOYERS HOLDING INSURANCE	MOPs Filed	Timely MOPSs	Compliance	NOCs Filed	Timely NOCs	Compliance
	Group Tot	al 7	7	100%	4	4	100%

<sup>\*</sup> Indicates no claims activity

<sup>▲</sup> Indicates benchmark met or exceeded

Initial MOP and Initial Indemnity NOC Filings Annual 1/1/2021 - 12/31/2021

			Total Initial MOPs Filed	Initial MOPs Filed Timely	Compliance Percentage	Total Initial Indemnity NOCs Filed	Initial Indemnity NOCs Filed Timely	Compliance Percentage
	ESIS		MOPs Filed	Timely MOPSs	Compliance	NOCs Filed	Timely NOCs	Compliance
CA160	Gr	roup Total	77	33	43% ▼	12	9	75% ▼
	EVEREST REINS HOLDINGS GROUP		MOPs Filed	Timely MOPSs	Compliance	NOCs Filed	Timely NOCs	Compliance
	Gr	roup Total	1	1	100%	5	4	80% ▼
	FAIRFAX FINANCIAL GROUP		MOPs Filed	Timely MOPSs	Compliance	NOCs Filed	Timely NOCs	Compliance
	Gr	roup Total	3	2	67%	4	4	100%
	FEDERATED MUTUAL INSURANCE		MOPs Filed	Timely MOPSs	Compliance	NOCs Filed	Timely NOCs	Compliance
CA091	Gr	roup Total	6	0	0% ▼	5	3	60% ▼
	GALLAGHER BASSETT SERVICES		MOPs Filed	Timely MOPSs	Compliance	NOCs Filed	Timely NOCs	Compliance
CA190	Gr	roup Total	230	151	66% ▼	93	79	85% ▼
	GREAT WEST INSURANCE		MOPs Filed	Timely MOPSs	Compliance	NOCs Filed	Timely NOCs	Compliance
CA196	Gr	roup Total	3	1	33% 🔻	No Filings	No Filings	No Filings
	GUARD INSURANCE		MOPs Filed	Timely MOPSs	Compliance	NOCs Filed	Timely NOCs	Compliance
CA019	Gr	roup Total	12	4	33% ▼	4	2	50% ▼
	HANOVER INSURANCE		MOPs Filed	Timely MOPSs	Compliance	NOCs Filed	Timely NOCs	Compliance
	Gr	roup Total	10	8	80%	9	5	56% ▼
	HARTFORD INSURANCE		MOPs Filed	Timely MOPSs	Compliance	NOCs Filed	Timely NOCs	Compliance
	Gr	roup Total	51	43	84%	29	28	97% 🔺
	HELMSMAN MANAGEMENT SERVICES		MOPs Filed	Timely MOPSs	Compliance	NOCs Filed	Timely NOCs	Compliance
CA204	Gr	roup Total	29	18	62%	77	63	82% 🔻
	LIBERTY MUTUAL INSURANCE		MOPs Filed	Timely MOPSs	Compliance	NOCs Filed	Timely NOCs	Compliance
	Gr	roup Total	120	85	71% 🔻	91	83	91% 🔺
	MARKEL CORP GROUP		MOPs Filed	Timely MOPSs	Compliance	NOCs Filed	Timely NOCs	Compliance
	Gr	roup Total	2	1	50% ▼	3	2	67% 🔺
	MATRIX ABSENCE MANAGEMENT		MOPs Filed	Timely MOPSs	Compliance	NOCs Filed	Timely NOCs	Compliance
CA252	Gr	roup Total	3	0	0% ▼	4	0	0% ▼

<sup>\*</sup> Indicates no claims activity

<sup>▲</sup> Indicates benchmark met or exceeded

Initial MOP and Initial Indemnity NOC Filings Annual 1/1/2021 - 12/31/2021

			Total Initial MOPs Filed	Initial MOPs Filed Timely	Compliance Percentage	Total Initial Indemnity NOCs Filed	Initial Indemnity NOCs Filed Timely	Compliance Percentage
	MEADOWBROOK INSURANCE		MOPs Filed	Timely MOPSs	Compliance	NOCs Filed	Timely NOCs	Compliance
CA255	Gro	up Total	2	2	100%	No Filings	No Filings	No Filings
	MITSUI SUMITOMO INS CO OF AMERICA		MOPs Filed	Timely MOPSs	Compliance	NOCs Filed	Timely NOCs	Compliance
	Gro	up Total	No Filings	No Filings	No Filings	1	0	0% ▼
	NATIONAL LIABILITY & FIRE INSURANCE		MOPs Filed	Timely MOPSs	Compliance	NOCs Filed	Timely NOCs	Compliance
CA474	Gro	up Total	No Filings	No Filings	No Filings	No Filings	No Filings	No Filings
	NATIONWIDE INSURANCE		MOPs Filed	Timely MOPSs	Compliance	NOCs Filed	Timely NOCs	Compliance
CA291	Gro	up Total	1	1	100%	No Filings	No Filings	No Filings
	NEXT LEVEL ADMINISTRATOR LLC		MOPs Filed	Timely MOPSs	Compliance	NOCs Filed	Timely NOCs	Compliance
CA433	Gro	up Total	9	1	11% 🔻	5	1	20% ▼
	NGM INSURANCE		MOPs Filed	Timely MOPSs	Compliance	NOCs Filed	Timely NOCs	Compliance
CA265	Gro	up Total	1	1	100%	No Filings	No Filings	No Filings
	NORTH AMERICAN RISK SERVICES		MOPs Filed	Timely MOPSs	Compliance	NOCs Filed	Timely NOCs	Compliance
CA268	Gro	up Total	1	0	0% 🔻	No Filings	No Filings	No Filings
	OLD REPUBLIC INSURANCE		MOPs Filed	Timely MOPSs	Compliance	NOCs Filed	Timely NOCs	Compliance
	Gro	up Total	51	28	55% ▼	18	10	56% ▼
	PENNSYLVANIA MFG ASSN		MOPs Filed	Timely MOPSs	Compliance	NOCs Filed	Timely NOCs	Compliance
	Gro	up Total	18	10	56% ▼	11	10	91% 🔺
	PROTECTIVE INSURANCE		MOPs Filed	Timely MOPSs	Compliance	NOCs Filed	Timely NOCs	Compliance
	Gro	up Total	11	9	82% 🔻	3	3	100%
	QBE INSURANCE GROUP		MOPs Filed	Timely MOPSs	Compliance	NOCs Filed	Timely NOCs	Compliance
	Gro	up Total	7	7	100%	5	5	100%
	RYDER SERVICES		MOPs Filed	Timely MOPSs	Compliance	NOCs Filed	Timely NOCs	Compliance
CA295	Gro	up Total	No Filings	No Filings	No Filings	No Filings	No Filings	No Filings
	SAFETY NATIONAL CASUALTY CORP		MOPs Filed	Timely MOPSs	Compliance	NOCs Filed	Timely NOCs	Compliance
	Gro	up Total	27	18	67%	21	18	86% 🔻

<sup>\*</sup> Indicates no claims activity

<sup>▲</sup> Indicates benchmark met or exceeded

Initial MOP and Initial Indemnity NOC Filings Annual 1/1/2021 - 12/31/2021

		Total Initial MOPs Filed	Initial MOPs Filed Timely	Compliance Percentage	Total Initial Indemnity NOCs Filed	Initial Indemnity NOCs Filed Timely	Compliance Percentage
	SENTRY INSURANCE	MOPs Filed	Timely MOPSs	Compliance	NOCs Filed	Timely NOCs	Compliance
	Group To	tal 44	38	86%	8	7	88% ▼
	SERVICE AMERICAN INDEMNITY	MOPs Filed	Timely MOPSs	Compliance	NOCs Filed	Timely NOCs	Compliance
	Group To	tal 11	8	73% ▼	6	5	83% 🔻
	SOMPO JAPAN INSURANCE	MOPs Filed	Timely MOPSs	Compliance	NOCs Filed	Timely NOCs	Compliance
	Group To	tal 1	1	100%	No Filings	No Filings	No Filings
	STARR INDEMNITY INSURANCE	MOPs Filed	Timely MOPSs	Compliance	NOCs Filed	Timely NOCs	Compliance
	Group To	tal 15	10	67%	15	10	67% ▼
	STARSTONE NATIONAL INSURANCE	MOPs Filed	Timely MOPSs	Compliance	NOCs Filed	Timely NOCs	Compliance
	Group To	tal No Filings	No Filings	No Filings	No Filings	No Filings	No Filings
	THE AMERICAN EQUITY UNDERWRITERS	MOPs Filed	Timely MOPSs	Compliance	NOCs Filed	Timely NOCs	Compliance
CA323	Group To	tal No Filings	No Filings	No Filings	No Filings	No Filings	No Filings
	TOKIO MARINE INSURANCE	MOPs Filed	Timely MOPSs	Compliance	NOCs Filed	Timely NOCs	Compliance
CA414	Group To	tal 3	1	33% ▼	No Filings	No Filings	No Filings
	TRAVELERS INSURANCE	MOPs Filed	Timely MOPSs	Compliance	NOCs Filed	Timely NOCs	Compliance
	Group To	tal 132	69	52% ▼	27	16	59% ▼
	TYSON FOODS INC	MOPs Filed	Timely MOPSs	Compliance	NOCs Filed	Timely NOCs	Compliance
CA435	Group To	tal 2	2	100%	1	1	100%
	UTICA MUTUAL INSURANCE	MOPs Filed	Timely MOPSs	Compliance	NOCs Filed	Timely NOCs	Compliance
CA324	Group To	tal 1	1	100% 🔺	No Filings	No Filings	No Filings
	WALMART CLAIMS SERVICES	MOPs Filed	Timely MOPSs	Compliance	NOCs Filed	Timely NOCs	Compliance
CA100	Group To	tal 34	30	88%	111	110	99% 🔺
	XL INSURANCE	MOPs Filed	Timely MOPSs	Compliance	NOCs Filed	Timely NOCs	Compliance
	Group To	tal 20	13	65% ▼	17	17	100%
	YORK RISK SERVICES	MOPs Filed	Timely MOPSs	Compliance	NOCs Filed	Timely NOCs	Compliance
CA340	Group To	tal 4	3	75%	4	4	100%

<sup>\*</sup> Indicates no claims activity

<sup>▲</sup> Indicates benchmark met or exceeded

Initial MOP and Initial Indemnity NOC Filings Annual 1/1/2021 - 12/31/2021

	Total Initial MOPs Filed	Initial MOPs Filed Timely	Compliance Percentage	Total Initial Indemnity NOCs Filed	Initial Indemnity NOCs Filed Timely	Compliance Percentage
ZURICH INSURANCE	MOPs Filed	Timely MOPSs	Compliance	NOCs Filed	Timely NOCs	Compliance
Group Total	78	63	81%	47	44	94% 🔺
	MOPs Filed	Timely MOPs	Compliance	NOCs Filed	Timely NOCs	Compliance
TOTAL OUT-OF-STATE	1,713	1,154	67%	1,017	893	88% 🔻

Maine Workers' Compensation Board Initial MOP Filing Benchmark: 85% Initial Indemnity NOC Benchmark: 90%

<sup>\*</sup> Indicates no claims activity

<sup>▲</sup> Indicates benchmark met or exceeded

# Lost Time FROI Filings and Initial Indemnity Payments Annual 1/1/2021 - 12/31/2021

		Total Lost Time FROIs Filed	Lost Time FROIs Filed Timely	Compliance Percentage	Total Initial Indemnity Payments Made	Initial Indemnity Payments Made Timely	Compliance Percentage
INSURAN	CE COMPANY						
CA010	ACADIA INSURANCE	220	171	78%	80	73	91%
CA418	ACUITY MUTUAL INSURANCE	6	3	50%	3	2	67%
CA015	AIG CLAIMS, INC	21	18	86%	4	3	75%
CA472	AIM MUTUAL INSURANCE	33	26	79%	17	14	82%
CA428	ALLMERICA FINANCIAL BENEFIT INSURANCE	11	6	55%	3	3	100%
CA017	AMERICAN CASUALTY COMPANY OF READING PA	1	0	0%	1	1	100%
CA003	AMERICAN FIRE & CASUALTY INSURANCE	7	6	86%	5	4	80%
CA021	AMERICAN GUARANTEE & LIABILITY	1	1	100%	No filings	No filings	No filings
CA022	AMERICAN ZURICH	96	63	66%	23	18	78%
CA019	AMGUARD INSURANCE	21	11	52%	7	6	86%
CA437	AMTRUST NORTH AMERICA	4	1	25%	1	1	100%
CA470	ASSOCIATED EMPLOYERS INSURANCE	2	0	0%	2	2	100%
CA034	BENCHMARK INSURANCE	2	0	0%	1	0	0%
CA037	BERKSHIRE HATHAWAY DIRECT INSURANCE	1	1	100%	No filings	No filings	No filings
CA114	BERKSHIRE HATHAWAY HOMESTATE INSURANCE	3	1	33%	1	0	0%
CA043	BROTHERHOOD MUTUAL INSURANCE COMPANY	2	1	50%	2	1	50%
CA072	CHARTER OAK FIRE INSURANCE	147	53	36%	69	44	64%
CA438	CINCINNATI INSURANCE	9	2	22%	4	3	75%
CA048	CITIZENS INSURANCE COMPANY OF AMERICA	7	4	57%	3	2	67%
CA083	CNA CLAIMS PLUS	4	1	25%	4	3	75%
CA115	CONTINENTAL INDEMNITY	2	1	50%	1	0	0%
CA141	EASTERN ALLIANCE INSURANCE	227	174	77%	77	63	82%
CA140	EASTGUARD INSURANCE	6	5	83%	1	1	100%
CA380	EMPLOYERS INSURANCE OF WAUSAU	10	4	40%	6	3	50%
CA164	FARMINGTON CASUALTY	7	1	14%	6	2	33%
CA091	FEDERATED MUTUAL INSURANCE	16	9	56%	6	5	83%

Maine Workers' Compensation Board

Lost Time FROI Filing Benchmark: 85%

# Lost Time FROI Filings and Initial Indemnity Payments Annual 1/1/2021 - 12/31/2021

		Total Lost Time FROIs	Lost Time FROIs Filed Timely	Compliance Percentage	Total Initial Indemnity Payments Made	Initial Indemnity Payments Made Timely	Compliance Percentage
CA207	FLORISTS MUTUAL INSURANCE	12	6	50%	2	2	100%
CA095	FRANKENMUTH INSURANCE	3	0	0%	2	2	100%
CA193	GREAT AMERICAN INSURANCE	5	2	40%	3	3	100%
CA196	GREAT WEST INSURANCE	3	0	0%	3	2	67%
CA429	HANOVER AMERICAN INSURANCE	6	5	83%	1	1	100%
CA202	HANOVER INSURANCE	12	5	42%	3	2	67%
CA188	HARTFORD ACCIDENT & INDEMNITY	6	4	67%	2	1	50%
CA185	HARTFORD CASUALTY INSURANCE	7	6	86%	5	4	80%
CA203	HARTFORD FIRE INSURANCE	26	20	77%	6	6	100%
CA186	HARTFORD INSURANCE COMPANY OF THE MIDWEST	10	5	50%	7	6	86%
CA187	HARTFORD UNDERWRITERS INSURANCE	18	16	89%	11	9	82%
CA210	LIBERTY MUTUAL INSURANCE	255	155	61%	89	73	82%
CA260	MAINE EMPLOYERS' MUTUAL INSURANCE	4,830	3,361	70%	1,518	1,313	86%
CA228	MASSACHUSETTS BAY INSURANCE	4	2	50%	No filings	No filings	No filings
CA252	MATRIX ABSENCE MANAGEMENT, INC.	53	22	42%	3	3	100%
CA255	MEADOWBROOK INSURANCE	4	2	50%	2	2	100%
CA426	MIDDLESEX INSURANCE COMPANY	16	12	75%	4	4	100%
CA271	NATIONAL FIRE INSURANCE	3	2	67%	3	3	100%
CA267	NATIONAL INTERSTATE INSURANCE COMPANY	2	2	100%	No filings	No filings	No filings
CA474	NATIONAL LIABILITY AND FIRE INSURANCE	3	2	67%	No filings	No filings	No filings
CA291	NATIONWIDE AGRIBUSINESS INSURANCE	1	0	0%	1	1	100%
CA433	NEXT LEVEL ADMINISTRATOR LLC	11	4	33%	7	6	86%
CA265	NGM INSURANCE	2	0	0%	1	1	100%
CA272	NORGUARD INSURANCE	17	10	59%	4	3	75%
CA268	NORTH AMERICAN RISK SERVICES	1	0	0%	1	1	100%
CA257	NORTH RIVER INSURANCE	1	0	0%	No filings	No filings	No filings
CA406	OHIO CASUALTY INSURANCE	10	7	70%	5	5	100%

Maine Workers' Compensation Board

Lost Time FROI Filing Benchmark: 85%

# Lost Time FROI Filings and Initial Indemnity Payments Annual 1/1/2021 - 12/31/2021

		Total Lost Time FROIs	Lost Time FROIs Filed Timely	Compliance Percentage	Total Initial Indemnity Payments Made	Initial Indemnity Payments Made Timely	Compliance Percentage
CA407	OHIO SECURITY INSURANCE	22	17	77%	14	10	71%
CA284	PHOENIX INSURANCE	10	6	60%	5	4	80%
CA288	PROPERTY & CASUALTY INSURANCE COMPANY OF HARTFORD	27	22	81%	8	8	100%
CA490	SECURITY NATIONAL INSURANCE	1	0	0%	1	0	0%
CA296	SENTINEL INSURANCE	2	1	50%	No filings	No filings	No filings
CA402	SENTRY CASUALTY	56	30	54%	33	28	85%
CA305	SENTRY INSURANCE	18	7	39%	5	4	80%
CA308	SENTRY SELECT INSURANCE	1	1	100%	No filings	No filings	No filings
CA306	STANDARD FIRE INSURANCE	22	5	23%	15	10	67%
CA342	TECHNOLOGY INSURANCE	15	4	27%	3	2	67%
CA414	TOKIO MARINE AMERICA INSURANCE	6	0	0%	3	0	0%
CA347	TRAVELERS CASUALTY & SURETY	6	0	0%	3	2	67%
CA348	TRAVELERS CASUALTY INSURANCE COMPANY OF AMERICA	18	4	22%	11	7	64%
CA349	TRAVELERS COMMERCIAL CASUALTY	8	0	0%	7	2	29%
CA343	TRAVELERS INDEMNITY COMPANY	1	1	100%	No filings	No filings	No filings
CA346	TRAVELERS INDEMNITY COMPANY OF AMERICA	6	2	33%	3	3	100%
CA345	TRAVELERS PROPERTY CASUALTY INSURANCE	10	5	50%	6	6	100%
CA319	TRUMBULL INSURANCE	21	17	81%	3	3	100%
CA321	TWIN CITY FIRE INSURANCE	13	8	62%	6	5	83%
CA375	UNITED STATES FIRE INSURANCE	8	2	25%	1	0	0%
CA324	UTICA MUTUAL INSURANCE	3	1	33%	1	1	100%
CA329	VALLEY FORGE INSURANCE COMPANY	No filings	No filings	No filings	1	1	100%
CA379	VANLINER INSURANCE	6	5	83%	No filings	No filings	No filings
CA381	WESCO INSURANCE	15	3	20%	3	2	67%
CA408	WEST AMERICAN INSURANCE	1	0	0%	1	1	100%
CA400	ZURICH AMERICAN INSURANCE	34	18	53%	17	14	82%

Maine Workers' Compensation Board

Lost Time FROI Filing Benchmark: 85%

# Lost Time FROI Filings and Initial Indemnity Payments Annual 1/1/2021 - 12/31/2021

		Total Lost Time FROIs	Lost Time FROIs Filed Timely	Compliance Percentage	Total Initial Indemnity Payments Made	Initial Indemnity Payments Made Timely	Compliance Percentage
CA404	ZURICH AMERICAN INSURANCE COMPANY OF ILLINOIS	5	1	20%	1	0	0%
	Total:	6,522	4,373	67%	2,161	1,837	84%
SELF INSU	JRED SELF ADMINISTERED						
CA036	BATH IRON WORKS	67	64	96%	36	36	100%
CA085	CIANBRO CORPORATION	2	2	100%	1	0	0%
CA201	HANNAFORD BROTHERS	249	201	81%	113	89	79%
CA220	MAINE AUTOMOBILE DEALERS ASSOCIATION	3	0	0%	8	1	13%
CA234	MAINE HEALTHCARE ASSOCIATION	147	89	61%	112	80	71%
CA230	MAINE MOTOR TRANSPORT ASSOCIATION	150	144	96%	21	18	86%
CA225	MAINE MUNICIPAL ASSOCIATION	902	853	95%	149	137	92%
CA250	MAINE SCHOOL MANAGEMENT ASSOCIATION	268	250	93%	87	82	94%
CA307	STATE OF MAINE WORKERS' COMPENSATION TRUST	1,054	910	86%	107	98	92%
CA435	TYSON FOODS INC	3	2	67%	2	1	50%
CA100	WALMART CLAIMS SERVICES	329	309	94%	34	32	94%
	Total:	3,174	2,824	89%	670	574	86%
TPAS ADM	IINISTERING FOR INSURERS						
CA012	ALTERNATIVE SERVICE CONCEPTS LLC	1	0	0%	No filings	No filings	No filings
CA040	BROADSPIRE SERVICES	130	100	77%	38	31	82%
CA070	CANNON COCHRAN MANAGEMENT SERVICES	67	37	55%	26	12	46%
CA080	CHESTERFIELD SERVICES	3	1	33%	4	4	100%
CA110	CONSTITUTION STATE SERVICES	28	7	25%	17	14	82%
CA116	CORVEL ENTERPRISE COMP	102	57	56%	35	24	69%
CA117	COTTINGHAM & BUTLER CLAIMS SERVICES	22	16	73%	13	7	54%
CA160	ESIS	118	25	21%	74	29	39%
CA190	GALLAGHER BASSETT SERVICES	534	357	67%	184	129	70%
CA204	HELMSMAN MANAGEMENT SERVICES	15	9	60%	11	11	100%
CA433	NEXT LEVEL ADMINISTRATOR LLC	1	0	0%	No filings	No filings	No filings

Maine Workers' Compensation Board

Lost Time FROI Filing Benchmark: 85% Initial Indemnity Payment Benchmark: 87%

# Lost Time FROI Filings and Initial Indemnity Payments Annual 1/1/2021 - 12/31/2021

CA295	RYDER SERVICES		2	0	0%	No filings	No filings	No filings
CA300	SEDGWICK CLAIMS MANAGEMENT SERVICES		884	752	85%	258	232	90%
CA323	THE AMERICAN EQUITY UNDERWRITERS		6	3	50%	No filings	No filings	No filings
CA340	YORK RISK SERVICES		10	9	90%	4	3	75%
		Total:	1,924	1,373	71%	664	496	75%
TPAS ADM	IINISTERING FOR SELF INSURED							
CA070	CANNON COCHRAN MANAGEMENT SERVICES		116	92	79%	51	46	90%
CA116	CORVEL ENTERPRISE COMP		49	36	73%	14	7	50%
CA093	CROSS INSURANCE		1,896	1,725	91%	362	349	96%
CA160	ESIS		7	0	0%	3	0	0%
CA175	FUTURECOMP		193	184	95%	47	36	77%
CA190	GALLAGHER BASSETT SERVICES		124	86	69%	46	38	83%
CA204	HELMSMAN MANAGEMENT SERVICES		127	77	61%	18	11	61%
CA300	SEDGWICK CLAIMS MANAGEMENT SERVICES		199	165	83%	54	40	74%
CA320	SYNERNET		1,517	1,378	91%	271	254	94%
		Total:	4,228	3,743	89%	866	781	90%
	Gr	and Total:	15,848	12,313	78%	4,361	2,903	84%

# Initial MOP and Initial Indemnity NOC Filings Annual 1/1/2021 - 12/31/2021

		Total Initial MOPs Filed	Initial MOPs Filed Timely	Compliance Percentage	Total Initial Indemnity	y Initial Indemnity NOCs Filed Timely	Compliance Percentage
INSURAN	CE COMPANY	Tiled	Timery	rercentage	NOCSTILECT	Theu Timery	rercentage
CA010	ACADIA INSURANCE	80	74	93%	29	25	86%
CA418	ACUITY MUTUAL INSURANCE	3	2	67%	No filings	No filings	No filings
CA015	AIG CLAIMS, INC	4	3	75%	5	4	80%
CA472	AIM MUTUAL INSURANCE	17	8	47%	2	2	100%
CA428	ALLMERICA FINANCIAL BENEFIT INSURANCE	3	3	100%	3	2	67%
CA017	AMERICAN CASUALTY COMPANY OF READING PA	1	1	100%	No filings	No filings	No filings
CA003	AMERICAN FIRE & CASUALTY INSURANCE	5	3	60%	1	1	100%
CA003	AMERICAN GUARANTEE & LIABILITY				1	1	100%
		No filings	No filings	No filings			
CA022	AMERICAN ZURICH	23	20	87%	23	21	91%
CA019	AMGUARD INSURANCE	7	2	29%	2	1	50%
CA437	AMTRUST NORTH AMERICA	1	1	100%	No filings	No filings	No filings
CA470	ASSOCIATED EMPLOYERS INSURANCE	2	2	100%	No filings	No filings	100%
CA034	BENCHMARK INSURANCE	1	0	0%	No filings	No filings	No filings
CA037	BERKSHIRE HATHAWAY DIRECT INSURANCE	No filings	No filings	No filings	No filings	No filings	No filings
CA114	BERKSHIRE HATHAWAY HOMESTATE INSURANCE	1	0	0%	No filings	No filings	No filings
CA043	BROTHERHOOD MUTUAL INSURANCE COMPANY	2	1	50%	No filings	No filings	No filings
CA072	CHARTER OAK FIRE INSURANCE	69	37	54%	18	12	67%
CA438	CINCINNATI INSURANCE	4	3	75%	2	1	50%
CA048	CITIZENS INSURANCE COMPANY OF AMERICA	3	2	67%	3	1	33%
CA083	CNA CLAIMS PLUS	4	3	75%	No filings	No filings	No filings
CA115	CONTINENTAL INDEMNITY	1	0	0%	1	1	100%
CA141	EASTERN ALLIANCE INSURANCE	77	65	84%	26	26	100%
CA140	EASTGUARD INSURANCE	1	1	100%	No filings	No filings	No filings
CA380	EMPLOYERS INSURANCE OF WAUSAU	6	3	50%	2	2	100%
CA164	FARMINGTON CASUALTY	6	2	33%	No filings	No filings	No filings
CA091	FEDERATED MUTUAL INSURANCE	6	0	0%	5	3	60%

Maine Workers' Compensation Board

MOP Filing Benchmark: 85%

# Initial MOP and Initial Indemnity NOC Filings Annual 1/1/2021 - 12/31/2021

		Total Initial MOPs Filed	Initial MOPs Filed Timely	Compliance Percentage	Total Initial Indemnity NOCs Filed	Initial Indemnity NOCs Filed Timely	Compliance Percentage
CA207	FLORISTS MUTUAL INSURANCE	2	2	100%	No filings	No filings	No filings
CA095	FRANKENMUTH INSURANCE	2	1	50%	No filings	No filings	No filings
CA193	GREAT AMERICAN INSURANCE	3	2	67%	1	0	0%
CA196	GREAT WEST INSURANCE	3	1	33%	No filings	No filings	No filings
CA429	HANOVER AMERICAN INSURANCE	1	1	100%	No filings	No filings	No filings
CA202	HANOVER INSURANCE	3	2	67%	1	1	100%
CA188	HARTFORD ACCIDENT & INDEMNITY	2	1	50%	1	1	100%
CA185	HARTFORD CASUALTY INSURANCE	5	3	60%	1	1	100%
CA203	HARTFORD FIRE INSURANCE	6	5	83%	5	4	80%
CA186	HARTFORD INSURANCE COMPANY OF THE MIDWEST	7	6	86%	1	1	100%
A187	HARTFORD UNDERWRITERS INSURANCE	11	10	91%	1	1	100%
CA210	LIBERTY MUTUAL INSURANCE	89	68	76%	83	76	92%
CA260	MAINE EMPLOYERS' MUTUAL INSURANCE	1,518	682	45%	1,151	989	86%
CA228	MASSACHUSETTS BAY INSURANCE	No filings	No filings	No filings	2	1	50%
CA252	MATRIX ABSENCE MANAGEMENT, INC.	3	0	0%	4	0	0%
CA255	MEADOWBROOK INSURANCE	2	2	100%	No filings	No filings	No filings
CA426	MIDDLESEX INSURANCE COMPANY	4	4	100%	No filings	No filings	No filings
CA271	NATIONAL FIRE INSURANCE	3	3	100%	No filings	No filings	No filings
CA267	NATIONAL INTERSTATE INSURANCE COMPANY	No filings	No filings	No filings	1	1	100%
A291	NATIONWIDE AGRIBUSINESS INSURANCE	1	1	100%	No filings	No filings	No filings
CA433	NEXT LEVEL ADMINISTRATOR LLC	7	1	14%	3	1	33%
A265	NGM INSURANCE	1	1	100%	No filings	No filings	No filings
A272	NORGUARD INSURANCE	4	1	25%	2	1	50%
A268	NORTH AMERICAN RISK SERVICES	1	0	0%	No filings	No filings	No filings
A257	NORTH RIVER INSURANCE	No filings	No filings	No filings	1	1	100%
A406	OHIO CASUALTY INSURANCE	5	4	80%	3	2	67%

Maine Workers' Compensation Board

MOP Filing Benchmark: 85%

# Initial MOP and Initial Indemnity NOC Filings Annual 1/1/2021 - 12/31/2021

		Total Initial MOPs Filed	Initial MOPs Filed Timely	Compliance Percentage	Total Initial Indemnity NOCs Filed	Initial Indemnity NOCs Filed Timely	Compliance Percentage
CA407	OHIO SECURITY INSURANCE	14	6	43%	2	2	100%
CA284	PHOENIX INSURANCE	5	4	80%	2	2	100%
CA288	PROPERTY & CASUALTY INSURANCE COMPANY OF HARTFORD	8	7	88%	7	7	100%
CA490	SECURITY NATIONAL INSURANCE	1	0	0%	No filings	No filings	No filings
CA296	SENTINEL INSURANCE	No filings	No filings	No filings	1	1	100%
CA402	SENTRY CASUALTY	33	28	85%	5	5	100%
CA305	SENTRY INSURANCE	5	4	80%	3	2	67%
CA306	STANDARD FIRE INSURANCE	15	6	40%	1	0	0%
CA342	TECHNOLOGY INSURANCE	3	1	33%	2	0	0%
CA414	TOKIO MARINE AMERICA INSURANCE	3	1	33%	No filings	No filings	No filings
CA347	TRAVELERS CASUALTY & SURETY	3	1	33%	No filings	No filings	No filings
CA348	TRAVELERS CASUALTY INSURANCE COMPANY OF AMERICA	11	6	55%	3	0	0%
CA349	TRAVELERS COMMERCIAL CASUALTY	7	3	43%	No filings	No filings	No filings
CA346	TRAVELERS INDEMNITY COMPANY OF AMERICA	3	2	67%	No filings	No filings	No filings
CA345	TRAVELERS PROPERTY CASUALTY INSURANCE	6	5	83%	2	1	50%
CA319	TRUMBULL INSURANCE	3	3	100%	4	4	100%
CA321	TWIN CITY FIRE INSURANCE	6	5	83%	1	1	100%
CA375	UNITED STATES FIRE INSURANCE	1	0	0%	No filings	No filings	No filings
CA433	UNITED WISCONSIN INSURANCE	7	1	14%	3	1	33%
CA324	UTICA MUTUAL INSURANCE	1	1	100%	No filings	No filings	No filings
CA329	VALLEY FORGE INSURANCE COMPANY	1	0	0%	No filings	No filings	No filings
CA379	VANLINER INSURANCE	No filings	No filings	No filings	4	4	100%
A381	WESCO INSURANCE	3	1	33%	3	1	33%
A408	WEST AMERICAN INSURANCE	1	1	100%	No filings	No filings	No filings
A400	ZURICH AMERICAN INSURANCE	17	14	82%	7	7	100%

Maine Workers' Compensation Board

MOP Filing Benchmark: 85%

# Initial MOP and Initial Indemnity NOC Filings Annual 1/1/2021 - 12/31/2021

		Total Initial MOPs Filed	Initial MOPs Filed Timely	Compliance Percentage	Total Initial Indemnity NOCs Filed	Initial Indemnity NOCs Filed Timely	Compliance Percentage
CA404	ZURICH AMERICAN INSURANCE COMPANY OF ILLINOIS	1	0	0%	No filings	No filings	No filings
	Total:	2,168	1,137	53%	1,434	1,223	85%
SELF INSU	JRED SELF ADMINISTERED						
CA036	BATH IRON WORKS	36	35	97%	13	12	92%
CA085	CIANBRO CORPORATION	1	1	100%	1	1	100%
CA100	CLAIMS MANAGEMENT (WALMART)	34	30	88%	111	110	99%
CA201	HANNAFORD BROTHERS	113	87	77%	32	28	88%
CA220	MAINE AUTOMOBILE DEALERS ASSOCIATION	8	0	0%	1	0	0%
CA234	MAINE HEALTHCARE ASSOCIATION	112	82	73%	15	11	73%
CA230	MAINE MOTOR TRANSPORT ASSOCIATION	21	19	90%	32	32	100%
CA225	MAINE MUNICIPAL ASSOCIATION	149	135	91%	402	395	98%
CA250	MAINE SCHOOL MANAGEMENT ASSOCIATION	87	82	94%	30	29	97%
CA307	STATE OF MAINE WORKERS' COMPENSATION TRUST	107	87	81%	342	336	98%
CA435	TYSON FOODS INC	2	2	100%	1	1	100%
	Total:	670	560	84%	980	955	97%
TPAS ADM	IINISTERING FOR INSURERS						
CA012	ALTERNATIVE SERVICE CONCEPTS LLC	No filings	No filings	No filings	1	0	0%
CA040	BROADSPIRE SERVICES	38	29	76%	42	39	93%
CA070	CANNON COCHRAN MANAGEMENT SERVICES	26	9	35%	22	15	68%
CA080	CHESTERFIELD SERVICES	4	4	100%	No filings	No filings	No filings
CA110	CONSTITUTION STATE SERVICES	17	10	59%	No filings	No filings	No filings
CA116	CORVEL ENTERPRISE COMP	35	18	51%	14	11	79%
CA117	COTTINGHAM & BUTLER CLAIMS SERVICES	13	8	62%	1	1	100%
CA160	ESIS	74	32	43%	11	8	73%
CA190	GALLAGHER BASSETT SERVICES	184	114	62%	81	69	85%
CA204	HELMSMAN MANAGEMENT SERVICES	11	10	91%	1	1	100%
CA433	NEXT LEVEL ADMINISTRATOR LLC	1	0		No filings	No filings	No filings

Maine Workers' Compensation Board

MOP Filing Benchmark: 85%

# Initial MOP and Initial Indemnity NOC Filings Annual 1/1/2021 - 12/31/2021

			Total Initial MOPs Filed	Initial MOPs Filed Timely	Compliance Percentage	Total Initial Indemnity NOCs Filed	Initial Indemnity NOCs Filed Timely	Compliance Percentage
CA295	RYDER SERVICES		No filings	No filings	No filings	No filings	No filings	No filings
CA300	SEDGWICK CLAIMS MANAGEMENT SERVICES		258	231	90%	223	215	96%
CA340	YORK RISK SERVICES		4	3	75%	4	4	100%
		Total:	664	468	70%	400	363	91%
TPAS ADN	IINISTERING FOR SELF INSURED							
CA070	CANNON COCHRAN MANAGEMENT SERVICES		51	34	67%	34	29	85%
CA116	CORVEL ENTERPRISE COMP		14	7	50%	17	16	94%
CA093	CROSS INSURANCE		362	341	94%	382	381	100%
CA160	ESIS		3	1	33%	1	1	100%
CA175	FUTURECOMP		47	38	81%	30	30	100%
CA190	GALLAGHER BASSETT SERVICES		46	37	80%	12	10	83%
CA204	HELMSMAN MANAGEMENT SERVICES		18	8	44%	76	62	82%
CA300	SEDGWICK CLAIMS MANAGEMENT SERVICES		54	43	80%	29	28	97%
CA320	SYNERNET		271	230	85%	219	210	96%
		Total:	866	739	85%	800	767	96%
		Grand Total:	4,361	2,903	67%	3,611	3,306	92%

# Wage Statements and Fringe Benefit Forms Annual

1/1/2021 - 12/31/2021

Insurance Company	Total Wage Statement(s) Due	Wage Statement(s) Filed Timely	Compliance Percentage	Total Fringe Benefit Form(s) Due	Fringe Benefit Form(s) Filed Timely	Compliar Percenta	
ACADIA INSURANCE	Wage(s) Due	Timely Wage(s)	Compliance	Fringe(s) Due	Timely Fringe(s)	Complia	nce
CA010 ACADIA INSURANCE	128	110	86%	128	110	86%	
Total	128	110	86%	128	110	86%	<b>A</b>
ACADIA INSURANCE Group Total	128	110	86%	128	110	86%	<b>A</b>
ACCIDENT FUND INSURANCE  ACCIDENT FUND INSURANCE	Wage(s) Due	Timely Wage(s)	Compliance *	Fringe(s) Due	Timely Fringe(s)	Complia:	nce
Total	*	*	*	*	*	*	
ACCIDENT FUND INSURANCE TPA Administered Claims CA190 GALLAGHER BASSETT SERVICES	11	2	18%	11	8	73%	
TPA Total	11	2	18% ▼	11	8	73%	▼
ACCIDENT FUND INSURANCE Group Total	11	2	18%	11	8	73%	•
ACUITY MUTUAL INSURANCE CA418 ACUITY MUTUAL INSURANCE	Wage(s) Due	Timely Wage(s)	Compliance 100%	Fringe(s) Due	Timely Fringe(s)	Complia 100%	nce
Total	2	2	100%	2	2	100%	<b>A</b>
ACUITY MUTUAL INSURANCE Group Total	2	2	100%	2	2	100%	<b>A</b>
AIG INSURANCE	Wage(s) Due	Timely Wage(s)	Compliance	Fringe(s) Due	Timely Fringe(s)	Complia	nce
CA015 AIG CLAIMS, INC	17	14	82%	17	14	82%	
Total	17	14	82%	17	14	82%	<b>A</b>
AIG INSURANCE TPA Administered Claims CA040 BROADSPIRE SERVICES	6	4	67%	6	4	67%	
CA116 CORVEL ENTERPRISE COMP	6	2	33%	6	1	17%	
CA160 ESIS	36	18	50%	36	15	42%	
CA190 GALLAGHER BASSETT SERVICES	83	62	75%	83	67	81%	
CA204 HELMSMAN MANAGEMENT SERVICES	4	1	25%	4	0	0%	
CA300 SEDGWICK CLAIMS MANAGEMENT SERVICES	206	187	91%	206	185	90%	
TPA Total	341	274	80% 🔺	341	272	80%	<b>A</b>
AIG INSURANCE Group Total	358	288	80%	358	286	80%	•
AIM MUTUAL GROUP	Wage(s) Due	Timely Wage(s)	Compliance	Fringe(s) Due	Timely Fringe(s)	Complia	nce
CA472 AIM MUTUAL INSURANCE	18	8	44%	18	8	44%	
CA470 ASSOCIATED EMPLOYERS INSURANCE	2	0	0%	2	0	0%	
Total	20	8	40% ▼	20	8	40%	•
AIM MUTUAL GROUP Group Total	20	8	40%	20	8	40%	_

Maine Workers' Compensation Board

<sup>\*</sup> Indicates no claims activity

<sup>▲</sup> Indicates benchmark met or exceeded

<sup>▼</sup> Indicates benchmark not met

# Wage Statements and Fringe Benefit Forms Annual

1/1/2021 - 12/31/2021

Insurance Company	Total Wage Statement(s) Due	Wage Statement(s) Filed Timely	Compliance Percentage	Total Fringe Benefit Form(s) Due	Fringe Benefit Form(s) Filed Timely	Compliar Percenta	
ALTERNATIVE SERVICE CONCEPTS LLC	Wage(s) Due	Timely Wage(s)	Compliance	Fringe(s) Due	Timely Fringe(s)	Complian	nce
CA012 ALTERNATIVE SERVICE CONCEPTS LLC	1	0	0%	1	0	0%	
Total	1	0	0% ▼	1	0	0%	•
ALTERNATIVE SERVICE CONCEPTS LLC Group Total	1	0	0% ▼	1	0	0%	•
AMERICAN FINANCIAL TPA Administered Claims	Wage(s) Due	Timely Wage(s)	Compliance	Fringe(s) Due	Timely Fringe(s)	Compliar	nce
CA323 THE AMERICAN EQUITY UNDERWRITERS	1	0	0%	1	0	0%	
TPA Total	1	0	0% ▼	1	0	0%	▼
AMERICAN FINANCIAL Group Total	1	0	0% 🔻	1	0	0%	•
AMERICAN FINANCIAL GROUP	Wage(s) Due	Timely Wage(s)	Compliance	Fringe(s) Due	Timely Fringe(s)	Compliar	nce
CA193 GREAT AMERICAN INSURANCE	4	2	50%	4	0	0%	
CA267 NATIONAL INTERSTATE INSURANCE COMPANY	*	*	*	*	*	*	
CA379 VANLINER INSURANCE	5	3	60%	5	3	60%	
Total	9	5	56% ▼	14	6	43%	•
AMERICAN FINANCIAL GROUP Group Total	9	5	56% ▼	14	6	43%	•
AMTRUST INSURANCE	Wage(s) Due	Timely Wage(s)	Compliance	Fringe(s) Due	Timely Fringe(s)	Complian	nce
CA490 AMTRUST NORTH AMERICA	1	0	0%	1	0	0%	
CA437 SECURITY NATIONAL INSURANCE	1	0	0%	1	0	0%	
CA342 TECHNOLOGY INSURANCE	12	2	17%	12	2	17%	
CA381 WESCO INSURANCE	9	1	11%	9	1	11%	
Total	23	3	13% ▼	23	3	13%	•
AMTRUST INSURANCE Group Total	23	3	13%	23	3	13%	▼

Maine Workers' Compensation Board

<sup>\*</sup> Indicates no claims activity

<sup>▲</sup> Indicates benchmark met or exceeded

# Wage Statements and Fringe Benefit Forms Annual

1/1/2021 - 12/31/2021

Insurance Company	Total Wage Statement(s) Due	Wage Statement(s) Filed Timely	Compliance Percentage	Total Fringe Benefit Form(s) Due	Fringe Benefit Form(s) Filed Timely	Complia Percenta	
ARCH INSURANCE	Wage(s) Due	Timely Wage(s)	Compliance	Fringe(s) Due	Timely Fringe(s)	Complia	nce
ARCH INSURANCE	*	*	*	*	*	*	
CA072 CHARTER OAK FIRE INSURANCE	*	*	*	*	*	*	
Total	*	*	*	*	*	*	
ARCH INSURANCE TPA Administered Claims							
CA040 BROADSPIRE SERVICES	12	12	100%	12	12	100%	
CA070 CANNON COCHRAN MANAGEMENT SERVICES	3	0	0%	3	0	0%	
CA116 CORVEL ENTERPRISE COMP	6	4	67%	6	4	67%	
CA117 COTTINGHAM & BUTLER CLAIMS SERVICES	12	11	92%	12	11	92%	
CA160 ESIS	1	1	100%	1	1	100%	
CA190 GALLAGHER BASSETT SERVICES	16	11	69%	16	10	63%	
CA204 HELMSMAN MANAGEMENT SERVICES	1	0	0%	1	0	0%	
CA300 SEDGWICK CLAIMS MANAGEMENT SERVICES	3	2	67%	3	2	67%	
CA340 YORK RISK SERVICES	1	0	0%	1	0	0%	
TPA Total	55	41	75% 🔺	55	40	73%	_
ARCH INSURANCE Group Total	55	41	<b>75%</b> •	55	40	73%	_
BATH IRON WORKS	Wage(s) Due	Timely Wage(s)	Compliance	Fringe(s) Due	Timely Fringe(s)	Complia	nce
CA036 BATH IRON WORKS	48	41	85%	48	41	85%	
Total	48	41	85%	48	41	85%	<b>A</b>
BATH IRON WORKS Group Total	48	41	85%	48	41	85%	•
BENCHMARK INSURANCE CA034 BENCHMARK INSURANCE	Wage(s) Due	Timely Wage(s)	Compliance 0%	Fringe(s) Due	Timely Fringe(s)	Complia 0%	nce
Total	1	0	0% ▼	1	0	0%	_
BENCHMARK INSURANCE Group Total	1	0	0% 🔻	1	0	0%	_
BERKLEY CASUALTY CO	Maga(a) Dua	Timely Maga(a)	Compliance	Frings(s) Due	Timely Fringe(s)	Complia	
CA485 BERKLEY CASUALTY CO	Wage(s) Due	Timely Wage(s)	100%	Fringe(s) Due	nimely Fringe(s)	0%	nce
Total	1	1	100%	1	0	0%	_
BERKLEY CASUALTY CO Group Total	1	1	100%	1	0	0%	Ţ
BERKLEY CASUALTY CO Group Total	1	•	100 /6	1		0%	•
BERKSHIRE HATHAWAY INSURANCE	Wage(s) Due	Timely Wage(s)	Compliance	Fringe(s) Due	Timely Fringe(s)	Complia	nce
CA114 BERKSHIRE HATHAWAY HOMESTATE INSURANCE CA474 NATIONAL LIABILITY AND FIRE INSURANCE	2	1	50%	2	0	0%	
Total	2	1	50% ▼	2	0	0%	•
			50%				

Maine Workers' Compensation Board

<sup>\*</sup> Indicates no claims activity

<sup>▲</sup> Indicates benchmark met or exceeded

# Wage Statements and Fringe Benefit Forms Annual

1/1/2021 - 12/31/2021

Insurance Company	Total Wage Statement(s) Due	Wage Statement(s) Filed Timely	Compliance Percentage	Total Fringe Benefit Form(s) Due	Fringe Benefit Form(s) Filed Timely	Complianc Percentag	
BROADSPIRE SERVICES	Wage(s) Due	Timely Wage(s)	Compliance	Fringe(s) Due	Timely Fringe(s)	Compliano	e:e
CA040 BROADSPIRE SERVICES	88	77	88%	88	76	86%	
Total	88	77	88%	88	76	86%	<b>A</b>
BROADSPIRE SERVICES Group Total	88	77	88%	88	76	86%	<b>A</b>
BROTHERHOOD MUTUAL INSURANCE COMPANY CA043 BROTHERHOOD MUTUAL INSURANCE COMPANY	Wage(s) Due	Timely Wage(s)	Compliance 100%	Fringe(s) Due	Timely Fringe(s) 2	Compliand	e:e
Total	2	2	100%	2	2	100%	<b>A</b>
BROTHERHOOD MUTUAL INSURANCE COMPANY Group Total	2	2	100% 🔺	2	2	100%	<b>A</b>
CANNON COCHRAN MANAGEMENT SERVICES CA070 CANNON COCHRAN MANAGEMENT SERVICES	Wage(s) Due 148	Timely Wage(s) 102	Compliance 69%	Fringe(s) Due 148	Timely Fringe(s) 102	Compliano	e
Total	148	102	69% ▼	148	102	69%	•
CANNON COCHRAN MANAGEMENT SERVICES Group Total	148	102	69% ▼	148	102	69%	•
CAROLINA CASULTY INSURANCE CAROLINA CASULTY INSURANCE	Wage(s) Due	Timely Wage(s)	Compliance	Fringe(s) Due	Timely Fringe(s)	Compliand	;e
Total	*	*	*	*	*	*	
CAROLINA CASULTY INSURANCE TPA Administered Claims							
CA485 BERKLEY CASUALTY CO	1	1	100%	1	0	0%	
CA190 GALLAGHER BASSETT SERVICES	7	2	29%	7	2	29%	
TPA Total	8	3	38% ▼	8	2	25%	•
CAROLINA CASULTY INSURANCE Group Total	8	3	38% ▼	8	2	25%	•
CHESTERFIELD SERVICES	Wage(s) Due	Timely Wage(s)	Compliance	Fringe(s) Due	Timely Fringe(s)	Compliano	e
CA080 CHESTERFIELD SERVICES	4	4	100%	4	4	100%	
Total	4	4	100%	4	4	100%	<b>A</b>
CHESTERFIELD SERVICES Group Total	4	4	100%	4	4	100%	$\blacksquare$

Maine Workers' Compensation Board

<sup>\*</sup> Indicates no claims activity

<sup>▲</sup> Indicates benchmark met or exceeded

# Wage Statements and Fringe Benefit Forms Annual

1/1/2021 - 12/31/2021

Insurance Company	Total Wage Statement(s) Due	Wage Statement(s) Filed Timely	Compliance Percentage	Total Fringe Benefit Form(s) Due	Fringe Benefit Form(s) Filed Timely	Compliand Percentag	
CHUBB INSURANCE	Wage(s) Due	Timely Wage(s)	Compliance	Fringe(s) Due	Timely Fringe(s)	Compliand	ce
ACE AMERICAN INSURANCE COMPANY	*	*	*	*	*	*	
ACE INSURANCE	*	*	*	*	*	*	
CA046 CHUBB INSURANCE	*	*	*	*	*	*	
CA090 FEDERAL INSURANCE	*	*	*	*	*	*	
INDEMNITY INS CO OF NORTH AMERICA	*	*	*	*	*	*	
CA268 NORTH AMERICAN RISK SERVICES	*	*	*	*	*	*	
PACIFIC INDEMNITY CO	*	*	*	*	*	*	
Total	*	*	*	*	*	*	
CHUBB INSURANCE TPA Administered Claims							
CA040 BROADSPIRE SERVICES	1	0	0%	1	0	0%	
CA070 CANNON COCHRAN MANAGEMENT SERVICES	6	1	17%	6	1	17%	
CA110 CONSTITUTION STATE SERVICES	19	15	79%	19	15	79%	
CA116 CORVEL ENTERPRISE COMP	22	18	82%	22	18	82%	
CA160 ESIS	50	26	52%	50	24	48%	
CA190 GALLAGHER BASSETT SERVICES	67	49	73%	67	47	70%	
CA204 HELMSMAN MANAGEMENT SERVICES	5	1	20%	5	2	40%	
CA300 SEDGWICK CLAIMS MANAGEMENT SERVICES	216	204	94%	216	207	96%	
CA340 YORK RISK SERVICES	8	5	63%	8	1	13%	
TPA Total	394	319	81%	394	315	80%	-
CHUBB INSURANCE Group Total	394	319	81% 🔺	394	315	80%	-
CIANBRO CORPORATION	Wage(s) Due	Timely Wage(s)	Compliance	Fringe(s) Due	Timely Fringe(s)	Compliand	ce
CA085 CIANBRO CORPORATION	2	1	50%	2	1	50%	
Total	2	1	50% ▼	2	1	50%	,
CIANBRO CORPORATION Group Total	2	1	50%	2	1	50%	,
CINCINNATI INSURANCE	Wage(s) Due	Timely Wage(s)	Compliance	Fringe(s) Due	Timely Fringe(s)	Compliand	ce
CA438 CINCINNATI INSURANCE	5	4	80%	5	3	60%	
Total	5	4	80%	5	3	60%	
CINCINNATI INSURANCE Group Total	5	4	80%	5	3	60%	٠,

Maine Workers' Compensation Board

<sup>\*</sup> Indicates no claims activity

<sup>▲</sup> Indicates benchmark met or exceeded

# Wage Statements and Fringe Benefit Forms Annual

1/1/2021 - 12/31/2021

Insurance Company	Total Wage Statement(s) Due	Wage Statement(s) Filed Timely	Compliance Percentage	Total Fringe Benefit Form(s) Due	Fringe Benefit Form(s) Filed Timely	Complia Percenta	
CNA INSURANCE	Wage(s) Due	Timely Wage(s)	Compliance	Fringe(s) Due	Timely Fringe(s)	Complia	nce
CA017 AMERICAN CASUALTY COMPANY OF READING PA	1	1	100%	1	1	100%	
CA083 CNA CLAIMS PLUS	3	2	67%	3	2	67%	
CA271 NATIONAL FIRE INSURANCE	3	3	100%	3	3	100%	
CA329 VALLEY FORGE INSURANCE COMPANY	*	*	*	*	*	*	
Tota	I 7	6	86%	7	6	86%	<b>A</b>
CNA INSURANCE TPA Administered Claims							
CA040 BROADSPIRE SERVICES	1	1	100%	1	1	100%	
CA190 GALLAGHER BASSETT SERVICES	3	3	100%	3	3	100%	
TPA Tota	1 4	4	100%	4	4	100%	<b>A</b>
CNA INSURANCE Group Tota	l 11	10	91% 🔺	11	10	91%	_
CONSTITUTION STATE SERVICES	Wage(s) Due	Timely Wage(s)	Compliance	Fringe(s) Due	Timely Fringe(s)	Complia	nce
CA110 CONSTITUTION STATE SERVICES	25	16	64%	25	17	68%	
Tota	I 25	16	64%	25	17	68%	_
CONSTITUTION STATE SERVICES Group Total	I 25	16	64%	25	17	68%	•
CONTINENTAL INDEMNITY	Wage(s) Due	Timely Wage(s)	Compliance	Fringe(s) Due	Timely Fringe(s)	Complia	nce
CA115 CONTINENTAL INDEMNITY	2	0	0%	2	0	0%	1100
Tota	_	0	0% 🔻	2	0	0%	_
CONTINENTAL INDEMNITY Group Tota	1 2	0	0% 🔻	2	0	0%	
CORVEL ENTERPRISE COMP	Wage(s) Due	Timely Wage(s)	Compliance	Fringe(s) Due	Timely Fringe(s)	Complia	nce
CA116 CORVEL ENTERPRISE COMP	106	80	75%	106	77	73%	
Tota	I 106	80	75%	106	77	73%	•
CORVEL ENTERPRISE COMP Group Total	I 106	80	75% ▲	106	77	73%	•
COTTINGHAM & BUTLER CLAIMS SERVICES	Wage(s) Due	Timely Wage(s)	Compliance	Fringe(s) Due	Timely Fringe(s)	Complia	nce
CA117 COTTINGHAM & BUTLER CLAIMS SERVICES	15	11	73%	15	11	73%	
Tota	I 15	11	73% ▼	15	11	73%	•
COTTINGHAM & BUTLER CLAIMS SERVICES Group Total	I 15	11	73%	15	11	73%	٠,
CROSS INSURANCE	Wage(s) Due	Timely Wage(s)	Compliance	Fringe(s) Due	Timely Fringe(s)	Complia	nce
CA093 CROSS INSURANCE	1312	1130	86%	1312	1131	86%	
Tota	I 1312	1130	86%	1312	1131	86%	4
CROSS INSURANCE Group Tota	1312	1130	86%	1312	1131	86%	_
EASTERN ALLIANCE INSURANCE	Wage(s) Due	Timely Wage(s)	Compliance	Fringe(s) Due	Timely Fringe(s)	Complia	nce
CA141 EASTERN ALLIANCE INSURANCE	116	84	72%	116	87	75%	
Tota	I 116	84	72%	116	87	75%	•
EASTERN ALLIANCE INSURANCE Group Tota	I 116	84	72%	116	87	75%	

Maine Workers' Compensation Board

<sup>\*</sup> Indicates no claims activity

<sup>▲</sup> Indicates benchmark met or exceeded

<sup>▼</sup> Indicates benchmark not met

# Wage Statements and Fringe Benefit Forms Annual

1/1/2021 - 12/31/2021

Insurance Company	Total Wage Statement(s) Due	Wage Statement(s) Filed Timely	Compliance Percentage	Total Fringe Benefit Form(s) Due	Fringe Benefit Form(s) Filed Timely	Compliance Percentage
ELECTRIC INSURANCE	Wage(s) Due	Timely Wage(s)	Compliance	Fringe(s) Due	Timely Fringe(s)	Compliance
CA150 ELECTRIC INSURANCE	*	*	*	*	*	*
Total	*	*	*	*	*	*
ELECTRIC INSURANCE TPA Administered Claims CA300 SEDGWICK CLAIMS MANAGEMENT SERVICES	12	12	100%	12	12	100%
TPA Total	12	12	100%	12	12	100%
ELECTRIC INSURANCE Group Total	12	12	100%	12	12	100%
EMPLOYERS HOLDING INSURANCE CA480 EMPLOYERS ASSURANCE COMPANY	Wage(s) Due	Timely Wage(s) *	Compliance	Fringe(s) Due	Timely Fringe(s) *	Compliance *
CA481 EMPLOYERS COMPENSATION INSURANCE	*	*	*	*	*	*
CA479 EMPLOYERS PREFERRED INSURANCE	*	*	*	*	*	*
Total	*	*	*	*	*	*
EMPLOYERS HOLDING INSURANCE TPA Administered Claims						
CA040 BROADSPIRE SERVICES	12	10	83%	12	10	83%
TPA Total	12	10	83% 🔺	12	10	83% 🔺
EMPLOYERS HOLDING INSURANCE Group Total	12	10	83% 🔺	12	10	83%
ESIS	Wage(s) Due	Timely Wage(s)	Compliance	Fringe(s) Due	Timely Fringe(s)	Compliance
CA160 ESIS	107	50	47%	107	44	41%
Total	107	50	47% ▼	107	44	41% 🔻
ESIS Group Total	107	50	47%	107	44	41%
EVEREST REINS HOLDINGS GROUP  EVEREST REINS HOLDINGS	Wage(s) Due	Timely Wage(s)	Compliance *	Fringe(s) Due	Timely Fringe(s)	Compliance *
Total	*	*	*	*	*	*
EVEREST REINS HOLDINGS GROUP TPA Administered Claims						
CA190 GALLAGHER BASSETT SERVICES	2	2	100%	2	2	100%
CA300 SEDGWICK CLAIMS MANAGEMENT SERVICES	5 <b>7</b>	<u>4</u>	80% <b>86%</b>	5 <b>7</b>	5 	100%
TPA Total			3070		-	10070
EVEREST REINS HOLDINGS GROUP Group Total	7	6	86%	7	7	100%
FAIRFAX FINANCIAL GROUP CA257 NORTH RIVER INSURANCE	Wage(s) Due	Timely Wage(s) *	Compliance	Fringe(s) Due	Timely Fringe(s) *	Compliance *
CA375 UNITED STATES FIRE INSURANCE	*	*	*	*	*	*
Total	*	*	*	*	*	*
FAIRFAX FINANCIAL GROUP TPA Administered Claims						
CA040 BROADSPIRE SERVICES	5	5	100%	5	5	100%
TPA Total	5	5	100%	5	5	100%
FAIRFAX FINANCIAL GROUP Group Total	5	5	100%	5	5	100%

Maine Workers' Compensation Board

<sup>\*</sup> Indicates no claims activity

<sup>▲</sup> Indicates benchmark met or exceeded

<sup>▼</sup> Indicates benchmark not met

# Wage Statements and Fringe Benefit Forms Annual

1/1/2021 - 12/31/2021

Insurance Company	Total Wage Statement(s) Due	Wage Statement(s) Filed Timely	Compliance Percentage	Total Fringe Benefit Form(s) Due	Fringe Benefit Form(s) Filed Timely	Compliance Percentage
FEDERATED MUTUAL INSURANCE CA091 FEDERATED MUTUAL INSURANCE	Wage(s) Due	Timely Wage(s)	Compliance 58%	Fringe(s) Due	Timely Fringe(s)	Compliance 58%
CA439 FEDERATED MOTUAL INSURANCE CA439 FEDERATED RESERVE	12	<i>/</i>	58%	12	<i>/</i> *	58%
CA439 FEDERATED RESERVE CA092 FEDERATED SERVICE INSURANCE	*	*	*	*	*	*
Total	12	7	58% ▼	12	7	58%
FEDERATED MUTUAL INSURANCE Group Total	12	7	58% ▼	12	7	58%
FRANKENMUTH INSURANCE	Mana(a) Dua	Time also Mana (a)	Commiliance	Frimms (a) Due	Time also Enimera (a)	Camplianas
CA095 FRANKENMUTH INSURANCE	Wage(s) Due	Timely Wage(s)	Compliance 100%	Fringe(s) Due	Timely Fringe(s)	Compliance 0%
Total	2	2	100%	2	0	0%
FRANKENMUTH INSURANCE Group Total	2	2	100%	2	0	0%
			0			
FUTURECOMP CA175 FUTURECOMP	Wage(s) Due 103	Timely Wage(s) 88	Compliance 85%	Fringe(s) Due 103	Timely Fringe(s) 86	Compliance 83%
Total	103	88	85%	103	86	83%
FUTURECOMP Group Total	103	88	85%	103	86	83%
GALLAGHER BASSETT SERVICES CA190 GALLAGHER BASSETT SERVICES	Wage(s) Due 400	Timely Wage(s) 275	Compliance 69%	Fringe(s) Due 400	Timely Fringe(s) 290	Compliance 73%
Total	400	275 275	69% <b>▼</b>	400	290 <b>290</b>	73% <b>73%</b>
	400	275		400	290	
GALLAGHER BASSETT SERVICES Group Total	400	2/5	69% ▼	400	290	73%
GREAT WEST INSURANCE	Wage(s) Due	Timely Wage(s)	Compliance	Fringe(s) Due	Timely Fringe(s)	Compliance
CA196 GREAT WEST INSURANCE	4	4	100%	4	4	100%
Total		•	10070		•	10070
GREAT WEST INSURANCE Group Total	4	4	100%	4	4	100%
GUARD INSURANCE	Wage(s) Due	Timely Wage(s)	Compliance	Fringe(s) Due	Timely Fringe(s)	Compliance
CA019 AMGUARD INSURANCE	7	0	0%	7	0	0%
CA140 EASTGUARD INSURANCE	1	0	0%	1	0	0%
CA272 NORGUARD INSURANCE	5	0	0%	5	1	20%
Total	13	0	0% ▼	13	1	8%
GUARD INSURANCE Group Total	13	0	0% 🔻	13	1	8% 🔻

Maine Workers' Compensation Board

<sup>\*</sup> Indicates no claims activity

<sup>▲</sup> Indicates benchmark met or exceeded

<sup>▼</sup> Indicates benchmark not met

# Wage Statements and Fringe Benefit Forms Annual

1/1/2021 - 12/31/2021

Insurance Company	Total Wage Statement(s) Due	Wage Statement(s) Filed Timely	Compliance Percentage	Total Fringe Benefit Form(s) Due	Fringe Benefit Form(s) Filed Timely	Complia Percenta	
HANNAFORD BROTHERS	Wage(s) Due	Timely Wage(s)	Compliance	Fringe(s) Due	Timely Fringe(s)	Complia	nce
CA201 HANNAFORD BROTHERS	158	101	64%	158	82	52%	
Total	158	101	64% ▼	158	82	52%	•
HANNAFORD BROTHERS Group Total	158	101	64%	158	82	52%	•
HANOVER INSURANCE	Wage(s) Due	Timely Wage(s)	Compliance	Fringe(s) Due	Timely Fringe(s)	Complia	nce
CA428 ALLMERICA FINANCIAL BENEFIT INSURANCE	6	5	83%	6	4	67%	
CA048 CITIZENS INSURANCE COMPANY OF AMERICA	5	3	60%	5	3	60%	
CA429 HANOVER AMERICAN INSURANCE	1	0	0%	1	0	0%	
CA202 HANOVER INSURANCE	6	4	67%	6	4	67%	
CA228 MASSACHUSETTS BAY INSURANCE	2	1	50%	2	1	50%	
Total	20	13	65%	20	12	60%	_
HANOVER INSURANCE Group Total	20	13	65% ▼	20	12	60%	<b>V</b>
HARTFORD INSURANCE	Wage(s) Due	Timely Wage(s)	Compliance	Fringe(s) Due	Timely Fringe(s)	Complia	nce
CA188 HARTFORD ACCIDENT & INDEMNITY	3	3	100%	3	3	100%	
CA185 HARTFORD CASUALTY INSURANCE	5	3	60%	5	3	60%	
CA203 HARTFORD FIRE INSURANCE	10	4	40%	10	5	50%	
CA186 HARTFORD INSURANCE COMPANY OF THE MIDWEST	11	9	82%	11	9	82%	
CA187 HARTFORD UNDERWRITERS INSURANCE	9	7	78%	9	7	78%	
CA288 PROPERTY & CASUALTY INSURANCE COMPANY OF	14	8	57%	14	10	71%	
HARTFORD	14	O	31 /6	14	10	1 1 /0	
CA296 SENTINEL INSURANCE	2	1	50%	2	1	50%	
CA319 TRUMBULL INSURANCE	8	5	63%	8	6	75%	
CA321 TWIN CITY FIRE INSURANCE	7	7	100%	7	7	100%	
Total	69	47	68% ▼	69	51	74%	•
HARTFORD INSURANCE TPA Administered Claims			4000/		,	4000/	
CA040 BROADSPIRE SERVICES	1	1	100%	1	1	100%	
CA070 CANNON COCHRAN MANAGEMENT SERVICES	3	0	0%	3	0	0%	
CA116 CORVEL ENTERPRISE COMP	1	0	0%	1	0	0%	
CA190 GALLAGHER BASSETT SERVICES	1	1	100%	1	1	100%	
CA204 HELMSMAN MANAGEMENT SERVICES	1	1	100%	1	1	100%	
CA300 SEDGWICK CLAIMS MANAGEMENT SERVICES	10	9	90%	10	8	80%	
TPA Total	17	12	71%	17	11	65%	•
HARTFORD INSURANCE Group Total	86	59	69%	86	62	72%	_
HELMSMAN MANAGEMENT SERVICES	Wage(s) Due	Timely Wage(s)	Compliance	Fringe(s) Due	Timely Fringe(s)	Complia	nce
CA204 HELMSMAN MANAGEMENT SERVICES	102	54	53%	102	51	50%	
Total	102	54	53% ▼	102	51	50%	•
HELMSMAN MANAGEMENT SERVICES Group Total	102	54	53%	102	51	50%	_

Maine Workers' Compensation Board

<sup>\*</sup> Indicates no claims activity

<sup>▲</sup> Indicates benchmark met or exceeded

<sup>▼</sup> Indicates benchmark not met

# Wage Statements and Fringe Benefit Forms Annual

1/1/2021 - 12/31/2021

Insurance Company	Total Wage Statement(s) Due	Wage Statement(s) Filed Timely	Compliance Percentage	Total Fringe Benefit Form(s) Due	Fringe Benefit Form(s) Filed Timely	Compliar Percenta	
LIBERTY MUTUAL INSURANCE	Wage(s) Due	Timely Wage(s)	Compliance	Fringe(s) Due	Timely Fringe(s)	Complia	nce
CA003 AMERICAN FIRE & CASUALTY INSURANCE	6	5	83%	6	5	83%	
CA380 EMPLOYERS INSURANCE OF WAUSAU	9	6	67%	9	4	44%	
CA210 LIBERTY MUTUAL INSURANCE	207	104	50%	207	106	51%	
CA406 OHIO CASUALTY INSURANCE	8	6	75%	8	6	75%	
CA407 OHIO SECURITY INSURANCE	16	14	88%	16	13	81%	
CA408 WEST AMERICAN INSURANCE	1	1	100%	1	1	100%	
Total	247	136	55% ▼	247	135	55%	•
LIBERTY MUTUAL INSURANCE Group Total	247	136	55%	247	135	55%	•
MAINE AUTOMOBILE DEALERS ASSOCIATION	Wage(s) Due	Timely Wage(s)	Compliance	Fringe(s) Due	Timely Fringe(s)	Complia	nce
CA220 MAINE AUTOMOBILE DEALERS ASSOCIATION	3	0	0%	3	0	0%	
Total	3	0	0% ▼	3	0	0%	•
MAINE AUTOMOBILE DEALERS ASSOCIATION Group Total	3	0	0% 🔻	3	0	0%	•
MAINE EMPLOYERS' MUTUAL INSURANCE	Wage(s) Due	Timely Wage(s)	Compliance	Fringe(s) Due	Timely Fringe(s)	Complia	псе
CA260 MAINE EMPLOYERS' MUTUAL INSURANCE	3055	1102	36%	3055	1085	36%	
Total	3055	1102	36% ▼	3055	1085	36%	▼
MAINE EMPLOYERS' MUTUAL INSURANCE Group Total	3055	1102	36% ▼	3055	1085	36%	•
MAINE HEALTHCARE ASSOCIATION CA234 MAINE HEALTHCARE ASSOCIATION	Wage(s) Due 136	Timely Wage(s) 105	Compliance 77%	Fringe(s) Due 136	Timely Fringe(s)	Complia 51%	nce
Total	136	105	77% 🔺	136	69	51%	•
MAINE HEALTHCARE ASSOCIATION Group Total	136	105	77% 🔺	136	69	51%	•
MAINE MOTOR TRANSPORT ASSOCIATION	Wage(s) Due	Timely Wage(s)	Compliance	Fringe(s) Due	Timely Fringe(s)	Complia	nce
CA230 MAINE MOTOR TRANSPORT ASSOCIATION	89	81	91%	89	80	90%	
Total	89	81	91% 🔺	89	80	90%	<b>A</b>
MAINE MOTOR TRANSPORT ASSOCIATION Group Total	89	81	91% 🔺	89	80	90%	<b>A</b>
MAINE MUNICIPAL ASSOCIATION	Wage(s) Due	Timely Wage(s)	Compliance	Fringe(s) Due	Timely Fringe(s)	Complia	nce
CA225 MAINE MUNICIPAL ASSOCIATION	614	559	91%	614	558	91%	
Total	614	559	91% 🔺	614	558	91%	<b>A</b>
MAINE MUNICIPAL ASSOCIATION Group Total	614	559	91% 🔺	614	558	91%	<b>A</b>
MAINE SCHOOL MANAGEMENT ASSOCIATION	Wage(s) Due	Timely Wage(s)	Compliance	Fringe(s) Due	Timely Fringe(s)	Complia	nce
CA250 MAINE SCHOOL MANAGEMENT ASSOCIATION	126	101	80%	126	104	83%	
Total	126	101	80%	126	104	83%	<b>A</b>
MAINE SCHOOL MANAGEMENT ASSOCIATION Group Total	126	101	80%	126	104	83%	<b>A</b>

Maine Workers' Compensation Board

<sup>\*</sup> Indicates no claims activity

<sup>▲</sup> Indicates benchmark met or exceeded

<sup>▼</sup> Indicates benchmark not met

# Wage Statements and Fringe Benefit Forms Annual

1/1/2021 - 12/31/2021

Insurance Company	Total Wage Statement(s) Due	Wage Statement(s) Filed Timely	Compliance Percentage	Total Fringe Benefit Form(s) Due	Fringe Benefit Form(s) Filed Timely	Compliar Percenta	
MARKEL CORP GROUP STATE NATIONAL INSURANCE	Wage(s) Due	Timely Wage(s) *	Compliance *	Fringe(s) Due	Timely Fringe(s)	Complia:	nce
Total	*	*	*	*	*	*	
MARKEL CORP GROUP TPA Administered Claims CA070 CANNON COCHRAN MANAGEMENT SERVICES	4	0	0%	4	0	0%	
CA190 GALLAGHER BASSETT SERVICES	1	1	100%	1	1	100%	
TPA Total	5	1	20%	5	1	20%	•
MARKEL CORP GROUP Group Total	5	1	20%	5	1	20%	•
MATRIX ABSENCE MANAGEMENT CA252 MATRIX ABSENCE MANAGEMENT, INC.	Wage(s) Due	Timely Wage(s)	Compliance 0%	Fringe(s) Due	Timely Fringe(s)	Complia 0%	nce
Total	14	0	0% ▼	14	0	0%	•
MATRIX ABSENCE MANAGEMENT Group Total	14	0	0% 🔻	14	0	0%	_
MITSUI SUMITOMO INS CO OF AMERICA MITSUI SUMITOMO INS CO OF AMERICA	Wage(s) Due	Timely Wage(s)	Compliance	Fringe(s) Due	Timely Fringe(s)	Complia	nce
Total	*	*	*	*	*	*	
MITSUI SUMITOMO INS CO OF AMERICA TPA Administered Claims CA070 CANNON COCHRAN MANAGEMENT SERVICES	1	0	0%	1	0	0%	
TPA Total	1	0	0% ▼	1	0	0%	•
MITSUI SUMITOMO INS CO OF AMERICA Group Total	1	0	0% ▼	1	0	0%	•
NATIONAL LIABILITY & FIRE INSURANCE CA474 NATIONAL LIABILITY AND FIRE INSURANCE	Wage(s) Due	Timely Wage(s)	Compliance 0%	Fringe(s) Due	Timely Fringe(s)	Complia:	nce
Total	1	0	0%	1	0	0%	_
NATIONAL LIABILITY & FIRE INSURANCE Group Total	1	0	0%	1	0	0%	
NATIONWIDE INSURANCE	Wage(s) Due	Timely Wage(s)	Compliance	Fringe(s) Due	Timely Fringe(s)	Complia	
CA291 NATIONWIDE AGRIBUSINESS INSURANCE	1	1	100%	1	1	100%	
Total	1	1	100%	1	1	100%	<b>A</b>
NATIONWIDE INSURANCE Group Total	1	1	100% 🔺	1	1	100%	<b>A</b>
NEXT LEVEL ADMINISTRATOR LLC CA433 NEXT LEVEL ADMINISTRATOR LLC	Wage(s) Due	Timely Wage(s)	Compliance *	Fringe(s) Due	Timely Fringe(s)	Complia:	nce
Total	*	*	*	*	*	*	
NEXT LEVEL ADMINISTRATOR LLC TPA Administered Claims CA070 CANNON COCHRAN MANAGEMENT SERVICES	5	1	20%	5	1	20%	
TPA Total	5	1	20% ▼	5	1	20%	_
NEXT LEVEL ADMINISTRATOR LLC Group Total	5	1	20%	5	1	20%	_

Maine Workers' Compensation Board

<sup>\*</sup> Indicates no claims activity

<sup>▲</sup> Indicates benchmark met or exceeded

# Wage Statements and Fringe Benefit Forms Annual

1/1/2021 - 12/31/2021

Insurance Company		otal Wage ement(s) Due	Wage Statement(s) Filed Timely	Compliance Percentage	Total Fringe Benefit Form(s) Due	Fringe Benefit Form(s) Filed Timely	Complia Percent	
NGM INSURANCE	Wa	age(s) Due	Timely Wage(s)	Compliance	Fringe(s) Due	Timely Fringe(s)	Complia	ınce
CA265 NGM INSURANCE		3	2	67%	3	2	67%	
	Total	3	2	67% ▼	3	2	67%	•
NGM INSURANCE Group	Total	3	2	67% ▼	3	2	67%	_
OLD REPUBLIC INSURANCE	Wa	age(s) Due	Timely Wage(s)	Compliance	Fringe(s) Due	Timely Fringe(s)	Complia	ince
OLD REPUBLIC GENERAL INSURANCE CORP.		*	*	*	*	*	*	
OLD REPUBLIC INSURANCE		*	*	*	*	*	*	
	Total	*	*	*	*	*	*	
OLD REPUBLIC INSURANCE TPA Administered Claims								
CA040 BROADSPIRE SERVICES		1	1	100%	1	1	100%	
CA070 CANNON COCHRAN MANAGEMENT SERVICES		21	16	76%	21	16	76%	
CA110 CONSTITUTION STATE SERVICES		2	0	0%	2	1	50%	
CA116 CORVEL ENTERPRISE COMP		1	1	100%	1	0	0%	
CA160 ESIS		4	2	50%	4	1	25%	
CA190 GALLAGHER BASSETT SERVICES		23	15	65%	23	14	61%	
CA204 HELMSMAN MANAGEMENT SERVICES		2	1	50%	2	0	0%	
CA300 SEDGWICK CLAIMS MANAGEMENT SERVICES		16	12	75%	16	11	69%	
TPA T	Total	70	48	69% ▼	70	44	63%	_
OLD REPUBLIC INSURANCE Group	Total	70	48	69%	70	44	63%	<b>V</b>
PENNSYLVANIA MFG ASSN	W	age(s) Due	Timely Wage(s)	Compliance	Fringe(s) Due	Timely Fringe(s)	Complia	ince
MANUFACTURERS ALLIANCE INSURANCE		*	*	*	*	*	*	
PENNSYLVANIA MFG ASSN		*	*	*	*	*	*	
PENNSYLVANIA MFG INDEMNITY CO		*	*	*	*	*	*	
•	Total	*	*	*	*	*	*	
PENNSYLVANIA MFG ASSN TPA Administered Claims								
CA190 GALLAGHER BASSETT SERVICES		36	21	58%	36	26	72%	
TPA T	Total	36	21	58% ▼	36	26	72%	•
PENNSYLVANIA MFG ASSN Group	Total	36	21	58% ▼	36	26	72%	•
PROTECTIVE INSURANCE CA277 PROTECTIVE INSURANCE COMPANY	Wa	age(s) Due	Timely Wage(s)	Compliance	Fringe(s) Due	Timely Fringe(s)	Complia *	nce
-	Total	*	*	*	*	*	*	
PROTECTIVE INSURANCE TPA Administered Claims								
CA040 BROADSPIRE SERVICES		12	12	100%	12	12	100%	
CA300 SEDGWICK CLAIMS MANAGEMENT SERVICES		2	2	100%	2	2	100%	
TPA	Total	14	14	100%	14	14	100%	4

Maine Workers' Compensation Board

<sup>\*</sup> Indicates no claims activity

<sup>▲</sup> Indicates benchmark met or exceeded

<sup>▼</sup> Indicates benchmark not met

# Wage Statements and Fringe Benefit Forms Annual

1/1/2021 - 12/31/2021

Insurance Company	Total Wage Statement(s) Due	Wage Statement(s) Filed Timely	Compliance Percentage	Total Fringe Benefit Form(s) Due	Fringe Benefit Form(s) Filed Timely	Complian Percenta	
QBE INSURANCE GROUP  QBE INSURANCE GROUP	Wage(s) Due	Timely Wage(s)	Compliance	Fringe(s) Due	Timely Fringe(s)	Compliar *	тсе
Total	*	*	*	*	*	*	
QBE INSURANCE GROUP TPA Administered Claims							
CA190 GALLAGHER BASSETT SERVICES	2	0	0%	2	0	0%	
CA300 SEDGWICK CLAIMS MANAGEMENT SERVICES	14	12	86%	14	12	86%	
TPA Total	16	12	75% ▲	16	12	75%	•
QBE INSURANCE GROUP Group Total	16	12	75% ▲	16	12	75%	•
SAFETY NATIONAL CASUALTY CORP	Wage(s) Due	Timely Wage(s)	Compliance	Fringe(s) Due	Timely Fringe(s)	Compliar	псе
CA252 MATRIX ABSENCE MANAGEMENT, INC.	*	*	*	*	*	*	
SAFETY NATIONAL CASUALTY CORP	*	*	*	*	*	*	
Total	*	*	*	*	*	*	
SAFETY NATIONAL CASUALTY CORP TPA Administered Claims							
CA040 BROADSPIRE SERVICES	7	6	86%	7	5	71%	
CA070 CANNON COCHRAN MANAGEMENT SERVICES	4	1	25%	4	1	25%	
CA110 CONSTITUTION STATE SERVICES	2	0	0%	2	0	0%	
CA116 CORVEL ENTERPRISE COMP	4	3	75%	4	2	50%	
CA160 ESIS	4	0	0%	4	0	0%	
CA190 GALLAGHER BASSETT SERVICES	15	14	93%	15	13	87%	
CA300 SEDGWICK CLAIMS MANAGEMENT SERVICES	29	20	69%	29	20	69%	
TPA Total	65	44	68% ▼	65	41	63%	•
SAFETY NATIONAL CASUALTY CORP Group Total	65	44	68% ▼	65	41	63%	•
SEDGWICK CLAIMS MANAGEMENT SERVICES CA300 SEDGWICK CLAIMS MANAGEMENT SERVICES	Wage(s) Due 690	Timely Wage(s) 621	Compliance 90%	Fringe(s) Due 690	Timely Fringe(s) 624	Compliar 90%	тсе
Total	690	621	90%	690	624	90%	•
SEDGWICK CLAIMS MANAGEMENT SERVICES Group Total	690	621	90% 🔺	690	624	90%	<b>A</b>
SENTRY INSURANCE	Wage(s) Due	Timely Wage(s)	Compliance	Fringe(s) Due	Timely Fringe(s)	Compliar	nce
CA207 FLORISTS MUTUAL INSURANCE	3	2	67%	3	2	67%	
CA426 MIDDLESEX INSURANCE COMPANY	6	5	83%	6	5	83%	
CA402 SENTRY CASUALTY	41	32	78%	41	33	80%	
CA305 SENTRY INSURANCE	9	6	67%	9	6	67%	
CA308 SENTRY SELECT INSURANCE	*	*	*	*	*	*	
Total	59	45	76%	59	46	78%	<b>A</b>
SENTRY INSURANCE Group Total	59	45	76% ▲	59	46	78%	_

Maine Workers' Compensation Board

<sup>\*</sup> Indicates no claims activity

<sup>▲</sup> Indicates benchmark met or exceeded

# Wage Statements and Fringe Benefit Forms Annual

1/1/2021 - 12/31/2021

Insurance Company	Total Wage Statement(s) Due	Wage Statement(s) Filed Timely	Compliance Percentage	Total Fringe Benefit Form(s) Due	Fringe Benefit Form(s) Filed Timely	Compliar Percenta	
SERVICE AMERICAN INDEMNITY	Wage(s) Due	Timely Wage(s)	Compliance	Fringe(s) Due	Timely Fringe(s)	Complia	nce
SERVICE AMERICAN INDEMNITY	*	*	*	*	*	*	
Total	*	*	*	*	*	*	
SERVICE AMERICAN INDEMNITY TPA Administered Claims							
CA040 BROADSPIRE SERVICES	18	15	83%	18	15	83%	
TPA Total	18	15	83%	18	15	83%	•
SERVICE AMERICAN INDEMNITY Group Total	18	15	83%	18	15	83%	_
STARR INDEMNITY INSURANCE STARR INDEMNITY INSURANCE	Wage(s) Due	Timely Wage(s)	Compliance *	Fringe(s) Due	Timely Fringe(s)	Complia *	nce
Total	*	*	*	*	*	*	
STARR INDEMNITY INSURANCE TPA Administered Claims							
CA160 ESIS	1	0	0%	1	0	0%	
CA190 GALLAGHER BASSETT SERVICES	18	11	61%	18	13	72%	
CA300 SEDGWICK CLAIMS MANAGEMENT SERVICES	15	12	80%	15	13	87%	
TPA Total	34	23	68% ▼	34	26	76%	•
STARR INDEMNITY INSURANCE Group Total	34	23	68%	34	26	76%	_
STARSTONE NATIONAL INSURANCE STARSTONE NATIONAL INSURANCE	Wage(s) Due	Timely Wage(s)	Compliance	Fringe(s) Due	Timely Fringe(s)	Complia	nce
Total	*	*	*	*	*	*	
STARSTONE NATIONAL INSURANCE TPA Administered Claims CA070 CANNON COCHRAN MANAGEMENT SERVICES	1	0	0%	1	0	0%	
TPA Total	1	0	0%	1	0	0%	_
STARSTONE NATIONAL INSURANCE Group Total	1	0	0%	1	0	0%	Ţ
		The state of the s					
STATE OF MAINE WORKERS' COMPENSATION TRUST CA307 STATE OF MAINE WORKERS' COMPENSATION TRUST	Wage(s) Due 647	Timely Wage(s) 588	Compliance 91%	Fringe(s) Due 647	Timely Fringe(s) 586	Complia 91%	nce
Total	647	588	91%	647	586	91%	<b>A</b>
STATE OF MAINE WORKERS' COMPENSATION TRUST Group Total	647	588	91% 🔺	647	586	91%	_
SYNERNET CA320 SYNERNET	Wage(s) Due 560	Timely Wage(s)	Compliance 73%	Fringe(s) Due	Timely Fringe(s)	Complia 68%	nce
Total	560	407	73% 🔻	560	381	68%	_
SYNERNET Group Total	560	407	73%	560	381	68%	_
THE AMERICAN EQUITY UNDERWRITERS	Wage(s) Due	Timely Wage(s)	Compliance	Fringe(s) Due	Timely Fringe(s)	Complia	nce
CA323 THE AMERICAN EQUITY UNDERWRITERS	1	O (Similary Wage(S)	0%	1		0%	1100
Total	1	0	0%	1	0	0%	_
THE AMERICAN EQUITY UNDERWRITERS Group Total	1	0	0% 🔻	1	0	0%	_
THE AMERICAN EQUIT TONDERWRITERS Group Total		U	U /0		U	U 70	

Maine Workers' Compensation Board

<sup>\*</sup> Indicates no claims activity

<sup>▲</sup> Indicates benchmark met or exceeded

<sup>▼</sup> Indicates benchmark not met

# Wage Statements and Fringe Benefit Forms Annual

1/1/2021 - 12/31/2021

Insurance Company	Total Wage Statement(s) Due	Wage Statement(s) Filed Timely	Compliance Percentage	Total Fringe Benefit Form(s) Due	Fringe Benefit Form(s) Filed Timely	Filed Compliance Percentage inge(s) Compliance	
TOKIO MARINE INSURANCE	Wage(s) Due	Timely Wage(s)	Compliance	Fringe(s) Due	Timely Fringe(s)		
CA414 TOKIO MARINE AMERICA INSURANCE	3	3	100%	3	3	100%	
Total	3	3	100%	3	3	100%	_
TOKIO MARINE INSURANCE Group Total	3	3	100%	3	3	100%	_
TRAVELERS INSURANCE	Wage(s) Due	Timely Wage(s)	Compliance	Fringe(s) Due	Timely Fringe(s)	Compliance	
CA072 CHARTER OAK FIRE INSURANCE	101	32	32%	101	28	28%	
CA164 FARMINGTON CASUALTY	5	1	20%	5	1	20%	
CA284 PHOENIX INSURANCE	9	3	33%	9	3	33%	
CA306 STANDARD FIRE INSURANCE	20	6	30%	20	4	20%	
CA347 TRAVELERS CASUALTY & SURETY	5	2	40%	5	0	0%	
CA348 TRAVELERS CASUALTY INSURANCE COMPANY OF AMERICA	13	7	54%	13	6	46%	
CA349 TRAVELERS COMMERCIAL CASUALTY	8	3	38%	8	2	25%	
CA343 TRAVELERS INDEMNITY COMPANY	*	*	*	*	*	*	
CA346 TRAVELERS INDEMNITY COMPANY OF AMERICA	4	4	100%	4	2	50%	
CA345 TRAVELERS PROPERTY CASUALTY INSURANCE	7	3	43%	7	4	57%	
Total	172	61	35% ▼	172	50	29%	•
TRAVELERS INSURANCE TPA Administered Claims							
CA110 CONSTITUTION STATE SERVICES	1	1	100%	1	1	100%	
CA300 SEDGWICK CLAIMS MANAGEMENT SERVICES	6	5	83%	6	5	83%	
TPA Total	7	6	86%	7	6	86%	<b>A</b>
TRAVELERS INSURANCE Group Total	179	67	37% 🔻	179	56	31%	_
TYSON FOODS INC	Wage(s) Due	Timely Wage(s)	Compliance	Fringe(s) Due	Timely Fringe(s)	Complian	тсе
CA435 TYSON FOODS INC	4	3	75%	4	3	75%	
Total	4	3	75%	4	3	75%	•
TYSON FOODS INC Group Total	4	3	75% 🔺	4	3	75%	•
UTICA MUTUAL INSURANCE	Wage(s) Due	Timely Wage(s)	Compliance	Fringe(s) Due	Timely Fringe(s)	Complian	nce
CA324 UTICA MUTUAL INSURANCE	2	1	50%	2	0	0%	
Total	2	1	50% ▼	2	0	0%	•
UTICA MUTUAL INSURANCE Group Total	2	1	50% ▼	2	0	0%	•
WALMART CLAIMS SERVICES	Wage(s) Due	Timely Wage(s)	Compliance	Fringe(s) Due	Timely Fringe(s)	Compliar	nce
CA100 WALMART CLAIMS SERVICES	190	139	73%	190	134	71%	- •
Total	190	139	73% 🔻	190	134	71%	_
WALMART CLAIMS SERVICES Group Total	190	139	73%	190	134	71%	_
The Land Control of Co	.00	. 50	•	.00	.07	. 1 /0	

Maine Workers' Compensation Board

<sup>\*</sup> Indicates no claims activity

<sup>▲</sup> Indicates benchmark met or exceeded

# Wage Statements and Fringe Benefit Forms Annual

1/1/2021 - 12/31/2021

Insurance Company	Total Wage Statement(s) Due	Wage Statement(s) Filed Timely	Compliance Percentage	Total Fringe Benefit Form(s) Due	Fringe Benefit Form(s) Filed Timely	Compliance Percentage Compliance	
XL INSURANCE	Wage(s) Due	Timely Wage(s)	Compliance	Fringe(s) Due	Timely Fringe(s)		
CA317 T.H.E. INSURANCE	*	*	*	*	*	*	
CA384 XL INSURANCE	*	*	*	*	*	*	
Total	*	*	*	*	*	*	
XL INSURANCE TPA Administered Claims							
CA040 BROADSPIRE SERVICES	4	4	100%	4	4	100%	
CA116 CORVEL ENTERPRISE COMP	1	1	100%	1	1	100%	
CA117 COTTINGHAM & BUTLER CLAIMS SERVICES	2	0	0%	2	0	0%	
CA160 ESIS	1	0	0%	1	0	0%	
CA190 GALLAGHER BASSETT SERVICES	20	10	50%	20	10	50%	
CA300 SEDGWICK CLAIMS MANAGEMENT SERVICES	24	23	96%	24	24	100%	
TPA Total	52	38	73%	52	39	75%	•
XL INSURANCE Group Total	52	38	73%	52	39	75%	•
YORK RISK SERVICES	Wage(s) Due	Timely Wage(s)	Compliance	Fringe(s) Due	Timely Fringe(s)	Complia	nce
CA340 YORK RISK SERVICES	9	5	56%	9	1	11%	
Total	9	5	56% ▼	9	1	11%	•
YORK RISK SERVICES Group Total	9	5	56% ▼	9	1	11%	•
ZURICH INSURANCE	Wage(s) Due	Timely Wage(s)	Compliance	Fringe(s) Due	Timely Fringe(s)	Complia	nce
CA021 AMERICAN GUARANTEE & LIABILITY	1	1	100%	1	1	100%	
CA022 AMERICAN ZURICH	63	36	57%	63	37	59%	
CA400 ZURICH AMERICAN INSURANCE	25	23	92%	25	23	92%	
CA404 ZURICH AMERICAN INSURANCE COMPANY OF ILLINOIS	3	0	0%	3	0	0%	
Total	92	60	65%	92	61	66%	_
ZURICH INSURANCE TPA Administered Claims	02		<b>30</b> 70 <b>,</b>		٠.	0070	·
CA040 BROADSPIRE SERVICES	4	3	75%	4	3	75%	
CA070 CANNON COCHRAN MANAGEMENT SERVICES	1	0	0%	1	0	0%	
CA080 CHESTERFIELD SERVICES	4	4	100%	4	4	100%	
CA110 CONSTITUTION STATE SERVICES	1	0	0%	1	0	0%	
CA116 CORVEL ENTERPRISE COMP	20	12	60%	20	12	60%	
CA117 COTTINGHAM & BUTLER CLAIMS SERVICES	1	0	0%	1	0	0%	
CA117 COTTINGTIAM & BOTTLER CLAIMS SERVICES	3	1	33%	3	1	33%	
CA190 GALLAGHER BASSETT SERVICES	26	14	54%	26	15	58%	
CA300 SEDGWICK CLAIMS MANAGEMENT SERVICES	16	14	88%	16	15	94%	
TPA Total	76	48	63% <b>▼</b>	76	50	66%	
							Ť
ZURICH INSURANCE Group Total	168	108	64%	168	111	66%	▼

Maine Workers' Compensation Board

<sup>\*</sup> Indicates no claims activity

<sup>▲</sup> Indicates benchmark met or exceeded