

## QUARTERLY COMPLIANCE REPORT

STATE OF MAINE WORKERS' COMPENSATION BOARD

Fourth Quarter 2021 October 1, 2021 - December 31, 2021

Office of Monitoring, Audit & Enforcement

John C. Rohde Executive Director

27 State House Station Augusta, Maine 04333-0027

## State of Maine Workers' Compensation Board Quarterly Compliance Report Fourth Quarter 2021

## **Table of Contents**

| 1.<br>2.<br>3.<br>4.<br>5.<br>6.               | Executive Summary Lost Time First Report of Injury Filings Initial Indemnity Payments Initial Memorandum of Payment Filings Initial Indemnity Notice of Controversy Filings Wage Information  | Pages 1-2<br>Page 3<br>Page 4<br>Page 5<br>Page 6<br>Page 7                                       |
|--|---|---|
|  | <b>Table of Charts</b>  |   |
| 1. 2. 3. 4. 5. 6. 7. 8. 9. 10. 11. 12. 13. 14. | Lost Time First Report of Injury Filings Timeliness Distribution Lost Time First Report of Injury Filings Quarterly Compliance Lost Time First Report of Injury Filings Compliance Trend Initial Indemnity Payments Timeliness Distribution Initial Indemnity Payments Quarterly Compliance Initial Indemnity Payments Compliance Trend Initial Memorandum of Payment Filings Timeliness Distribution Initial Memorandum of Payment Filings Quarterly Compliance Initial Memorandum of Payment Filings Compliance Trend Initial Indemnity Notice of Controversy Filings Timeliness Distribution Initial Indemnity Notice of Controversy Filings Quarterly Compliance Initial Indemnity Notice of Controversy Filings Compliance Trend Wage Statement Timeliness Distribution Fringe Benefits Worksheet(s) Timeliness Distribution | Page 3 Page 3 Page 3 Page 4 Page 4 Page 4 Page 5 Page 5 Page 5 Page 6 Page 6 Page 6 Page 7 Page 7 |
|  | Appendices  |   |
| A.<br>B.<br>C.                                 | Insurance Group Compliance Lost Time FROI Filings and Initial Indemnity Payments Insurance Group Compliance Initial MOP and Initial Indemnity NOC Filings Insurance Group Compliance Wage Statements and Fringe Benefit Form Filings  | Pages A1-A15 Pages B1-B14 Pages C1-C14  |

#### **Executive Summary**

On April 12, 2022 the Maine Workers' Compensation Board of Directors approved the 2021 Fourth Quarter (October 1, 2021 – December 31, 2021). This report represents the efforts of the Office of Monitoring, Audit and Enforcement and insurers, self-insurers, and third-party administrators (collectively "insurers").

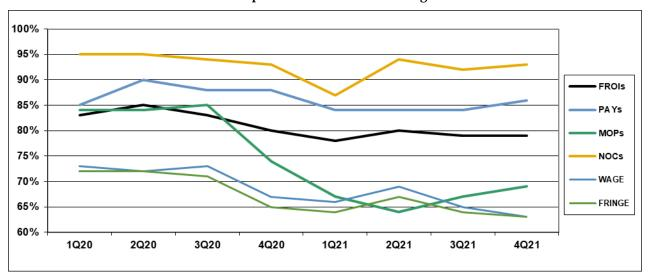
#### I. COMPLIANCE OVERVIEW

The Reconciliation Report was sent to 108 insurers on January 21, 2022; 85 responded, 19 were not required to respond and 4 did not respond.

The 4Q21 report represents results based upon data received by February 23, 2022. The results are:

|        | Number of Days | Benchmark | 1Q20 | 2Q20 | 3Q20 | 4Q20 | 1Q21 | 2Q21 | 3Q21 | 4Q21 |
|--------|----------------|-----------|------|------|------|------|------|------|------|------|
| FROIs  | 7              | 85%       | 83%  | 85%  | 83%  | 80%  | 78%  | 80%  | 79%  | 79%  |
| PAYs   | 14             | 87%       | 85%  | 90%  | 88%  | 88%  | 84%  | 84%  | 84%  | 86%  |
| MOPs   | 17             | 85%       | 84%  | 84%  | 85%  | 74%  | 67%  | 64%  | 67%  | 69%  |
| NOCs   | 14             | 90%       | 95%  | 95%  | 94%  | 93%  | 87%  | 94%  | 92%  | 93%  |
| WAGE   | 30             | 75%       | 73%  | 72%  | 73%  | 67%  | 66%  | 69%  | 65%  | 63%  |
| FRINGE | 30             | 75%       | 72%  | 72%  | 71%  | 65%  | 64%  | 67%  | 64%  | 63%  |

#### **Compliance Benchmark Tracking**



#### II. CAVEATS & EXPLANATIONS

#### A. General

• Question marks ("?") within this report indicate that the insurer did not provide all of the data required to measure compliance in that particular area.

#### B. Lost Time First Report of Injury (FROI) Filings

• Compliance with this benchmark exists when the FROI is filed (accepted EDI transaction, with or without errors) within 7 days after the employer receives notice or knowledge of an employee injury that has caused the employee to lose a day's work.

#### C. Initial Indemnity Payments (PAYs)

- Compliance with this benchmark exists when the check is mailed within the later of (i) 14 days after the employer's notice or knowledge of incapacity or (ii) the first day of compensability plus 6 days.
- If an employer continues to pay the employee's salary, payments are deemed timely for purposes of compliance if made consistent with the employer's usual payroll practice.

#### D. Initial Memorandum of Payment (MOP) Filings

• Compliance with this benchmark exists when the MOP is received within 17 days of the employer's notice or knowledge of incapacity.

#### E. Initial Indemnity Notice of Controversy (NOC) Filings

• Compliance with this benchmark exists when the NOC is filed (accepted EDI transaction, with or without errors) within 14 days after the employer receives notice or knowledge of the incapacity or death. Measurement excludes filings submitted with full denial reason codes 3A-3H (No Coverage).

#### F. Wage Information

• Compliance with the benchmark (WCB-2 and WCB-2B forms) exists when the wage information is filed within 30 days of the employer receiving notice or knowledge of incapacity.

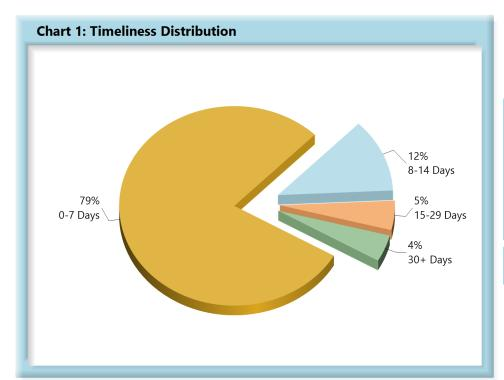
#### III. COMPLETED AUDITS

The Board conducts compliance audits of insurers to ensure that all obligations under the Workers' Compensation Act are met. The functions of the audit program include, but are not limited to: ensuring that all reporting requirements of the Board are met, auditing the timeliness of benefit payments, auditing the accuracy of indemnity payments, evaluating claims-handling techniques, and determining whether claims are unreasonably contested.

Audits completed in the 4th Quarter of 2021:

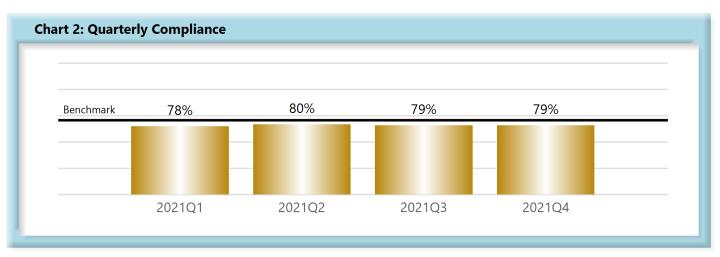
| Auditee (alpha order)                         | Total Penalties |
|---|-----------------|
| Chubb National Insurance Group                | \$20,100.00     |
| Cottingham & Butler Claims Services           | \$0.00          |
| Macy's Retain Holdings, Inc                   | \$0.00          |
| MEMIC   | \$17,450.00     |
| State of Maine Office of Workers Compensation | \$9,900.00      |

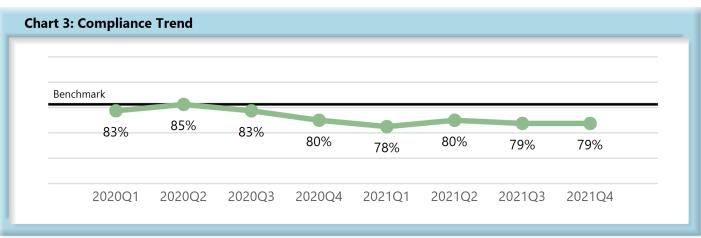
#### LOST TIME FIRST REPORT OF INJURY FILINGS



| Table 1: Received Within |       |      |  |  |  |  |  |
|--------------------------|-------|------|--|--|--|--|--|
| 0-7 Days                 | 3,047 | 79%  |  |  |  |  |  |
| 8-14 Days                | 460   | 12%  |  |  |  |  |  |
| 15-29 Days               | 183   | 5%   |  |  |  |  |  |
| 30+ Days                 | 167   | 4%   |  |  |  |  |  |
| ? Days                   | 0     | 0%   |  |  |  |  |  |
| Total                    | 3,857 | 100% |  |  |  |  |  |

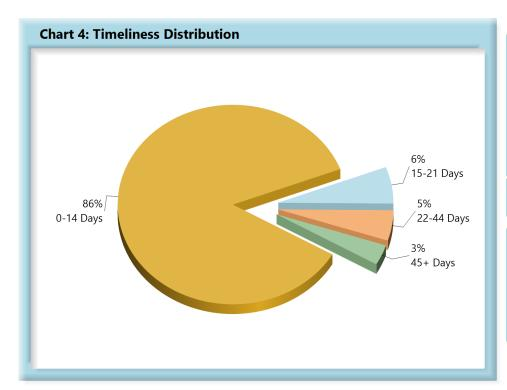
\*The percentages may not always add to 100% due to rounding





# Fourth Quarter Compliance Report 10/1/2021 - 12/31/2021

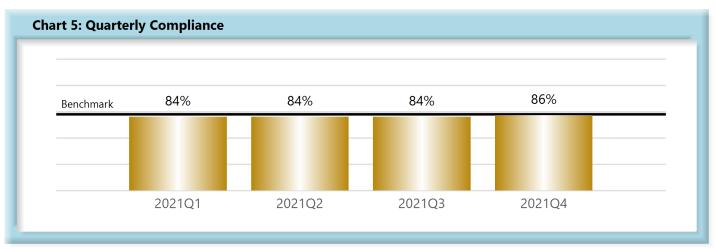
### **INITIAL INDEMNITY PAYMENTS**

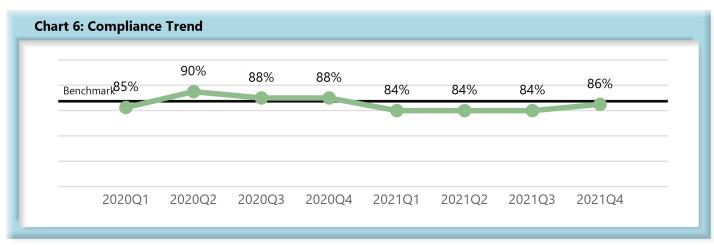


| Table 2: Made Within |       |      |  |  |  |  |  |
|----------------------|-------|------|--|--|--|--|--|
| 0-14 Days            | 942   | 86%  |  |  |  |  |  |
| 15-21 Days           | 65    | 6%   |  |  |  |  |  |
| 22-44 Days           | 54    | 5%   |  |  |  |  |  |
| 45+ Days             | 36    | 3%   |  |  |  |  |  |
| ? Days               | 1     | 0%   |  |  |  |  |  |
| Total                | 1,098 | 100% |  |  |  |  |  |

\*The percentages may not always add to 100% due to rounding

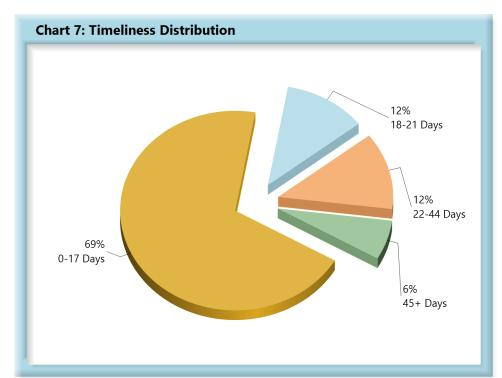
Initial indemnity payments are monitored to ensure that payments are initiated within the time limits established in Section 205. As a result of these efforts, \$17,700 was issued to claimants in penalties and there is another \$7,600 in penalties awaiting resolution.





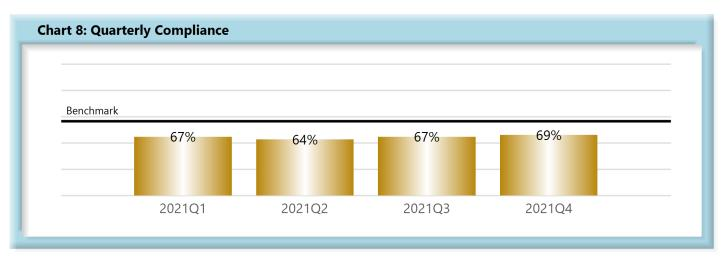
# Fourth Quarter Compliance Report 10/1/2021 - 12/31/2021

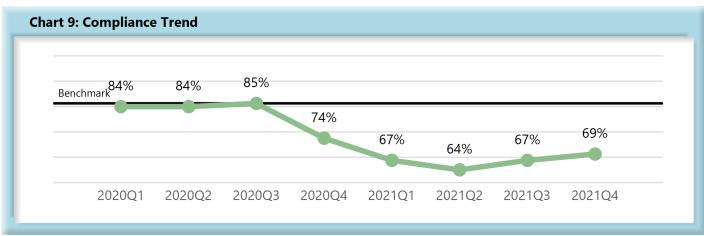
### **INITIAL MEMORANDUM OF PAYMENT FILINGS**



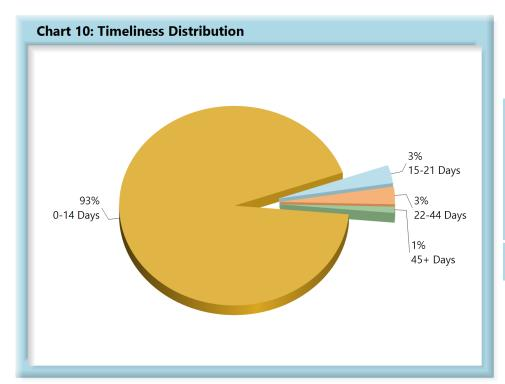
| Table 3: Rece | ived Within |      |
|---------------|-------------|------|
| 0-17 Days     | 762         | 69%  |
| 18-21 Days    | 128         | 12%  |
| 22-44 Days    | 137         | 12%  |
| 45+ Days      | 70          | 6%   |
| ? Days        | 1           | 0%   |
| Total         | 1,098       | 100% |

\*The percentages may not always add to 100% due to rounding



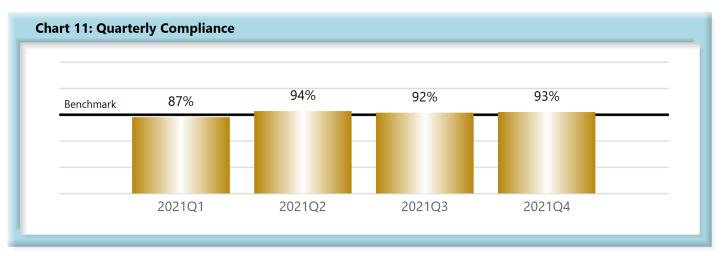


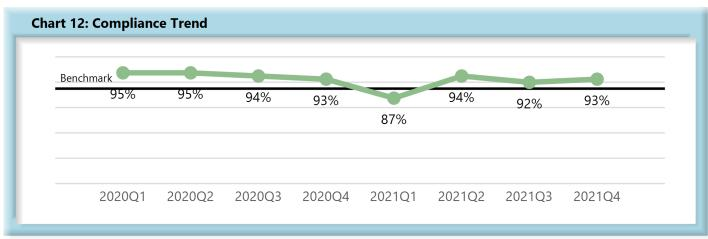
### **INITIAL INDEMNITY NOTICE OF CONTROVERSY FILINGS**



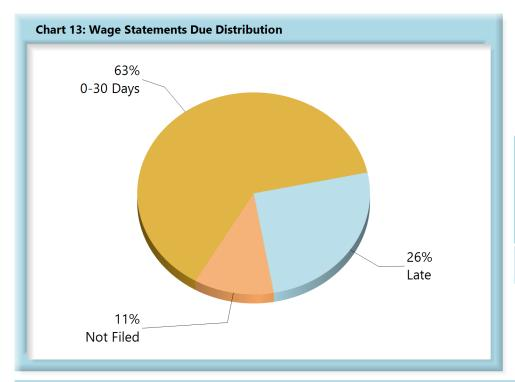
| Table 4: Received Within |       |      |  |  |  |  |  |
|--------------------------|-------|------|--|--|--|--|--|
| 0-14 Days                | 1,017 | 93%  |  |  |  |  |  |
| 15-21 Days               | 32    | 3%   |  |  |  |  |  |
| 22-44 Days               | 31    | 3%   |  |  |  |  |  |
| 45+ Days                 | 11    | 1%   |  |  |  |  |  |
| ? Days                   | 0     | 0%   |  |  |  |  |  |
| Total                    | 1,091 | 100% |  |  |  |  |  |

\*The percentages may not always add to 100% due to rounding





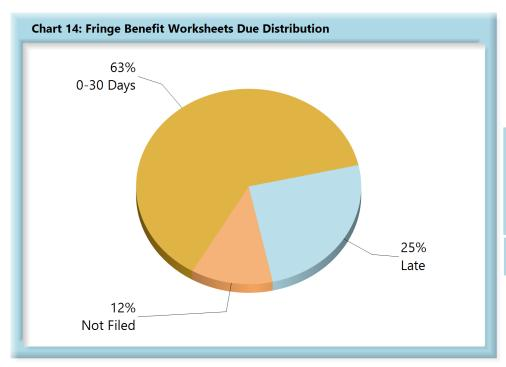
## **WAGE INFORMATION**



| Table 5: Wage Statements Due |       |      |  |  |  |  |
|------------------------------|-------|------|--|--|--|--|
| 0-30 Days                    | 1,641 | 63%  |  |  |  |  |
| Late                         | 662   | 26%  |  |  |  |  |
| Not Filed                    | 288   | 11%  |  |  |  |  |
| Total                        | 2,591 | 100% |  |  |  |  |

\*The percentages may not always add to 100% due to rounding

Wage Statement(s) Received: 1,140 (77%) of the 1,497 Wage Statement(s) that were received this quarter were filed timely, 357 (24%) were filed late.



| Table 6: Fringe W | orksheets | Due  |
|-------------------|-----------|------|
| 0-30 Days         | 1,636     | 63%  |
| Late              | 650       | 25%  |
| Not Filed         | 305       | 12%  |
| Total             | 2,591     | 100% |

\*The percentages may not always add to 100% due to rounding

**Fringe Benefit Worksheet(s) Received:** 1,133 (77%) of the 1,468 Fringe Benefit Worksheet(s) received this quarter were filed timely, 335 (23%) were filed late.

| Insurance Company  | Total Lost Time<br>FROIs Filed | Lost Time FROIs<br>Filed Timely | Compliance<br>Percentage | Total Initial<br>Indemnity<br>Payments Made | Initial Indemnity<br>Payments Made<br>Timely | Complian<br>Percenta   |          |
|--|--------------------------------|---------------------------------|--------------------------|---|--|------------------------|----------|
| ACADIA INSURANCE   | FROIs Filed                    | Timely FROIs                    | Compliance               | Payments Made                               | Timely Payments                              | Complian               | ice      |
| CA010 ACADIA INSURANCE   | 67                             | 53                              | 79%                      | 26  | 24   | 92%                    |          |
| Total  | 67                             | 53                              | 79%                      | 26  | 24   | 92%                    | <b>A</b> |
| ACADIA INSURANCE Group Total   | 67                             | 53                              | 79% 🔻                    | 26  | 24   | 92%                    | <b>A</b> |
| ACCIDENT FUND INSURANCE  ACCIDENT FUND INSURANCE                                 | FROIs Filed                    | Timely FROIs                    | Compliance<br>*          | Payments Made                               | Timely Payments                              | Complian<br>*          | се       |
| Total  | *                              | *                               | *                        | *   | *  | *                      |          |
| ACCIDENT FUND INSURANCE TPA Administered Claims CA190 GALLAGHER BASSETT SERVICES | 2                              | 1                               | 50%                      | 1   | 0  | 0%                     |          |
| TPA Total  | 2                              | 1                               | 50% ▼                    | 1   | 0  | 0%                     | ▼        |
| ACCIDENT FUND INSURANCE Group Total  | 2                              | 1                               | 50% ▼                    | 1   | 0  | 0%                     | •        |
| ACUITY MUTUAL INSURANCE CA418 ACUITY MUTUAL INSURANCE                            | FROIs Filed                    | Timely FROIs                    | Compliance 0%            | Payments Made<br>No Filings                 | Timely Payments No Filings                   | Complian<br>No Filings |          |
| Total  | 1                              | 0                               | 0% 🔻                     | No Filings                                  | No Filings                                   | No Filings             | ,        |
| ACUITY MUTUAL INSURANCE Group Total  | 1                              | 0                               | 0% ▼                     | No Filings                                  | No Filings                                   | No Filings             |          |
| AIG INSURANCE  | FROIs Filed                    | Timely FROIs                    | Compliance               | Payments Made                               | Timely Payments                              | Complian               | ıce      |
| CA015 AIG CLAIMS, INC  | 1                              | 1                               | 100%                     | 1   | 1  | 100%                   |          |
| Total  | 1                              | 1                               | 100%                     | 1   | 1  | 100%                   | <b>A</b> |
| AIG INSURANCE TPA Administered Claims CA040 BROADSPIRE SERVICES                  | 3                              | 3                               | 100%                     | No Filings                                  | No Filings                                   | No Filings             |          |
| CA116 CORVEL ENTERPRISE COMP   | 2                              | 2                               | 100%                     | 1   | 1  | 100%                   |          |
| CA160 ESIS   | 6                              | 4                               | 67%                      | 5   | 0  | 0%                     |          |
| CA190 GALLAGHER BASSETT SERVICES   | 35                             | 25                              | 71%                      | 11  | 10   | 91%                    |          |
| CA204 HELMSMAN MANAGEMENT SERVICES   | 2                              | 2                               | 100%                     | 1   | 1  | 100%                   |          |
| CA300 SEDGWICK CLAIMS MANAGEMENT SERVICES  | 93                             | 79                              | 85%                      | 38  | 35   | 92%                    |          |
| TPA Total  | 141                            | 115                             | 82% ▼                    | 56  | 47   | 84%                    | •        |
| AIG INSURANCE Group Total  | 142                            | 116                             | 82% 🔻                    | 57  | 48   | 84%                    | •        |
| AIM MUTUAL GROUP   | FROIs Filed                    | Timely FROIs                    | Compliance               | Payments Made                               | Timely Payments                              | Complian               | ice      |
| CA472 AIM MUTUAL INSURANCE   | 11                             | 8                               | 73%                      | 4   | 4  | 100%                   |          |
| CA470 ASSOCIATED EMPLOYERS INSURANCE   | 1                              | 0                               | 0%                       | 1   | 1  | 100%                   |          |
| Total  | 12                             | 8                               | 67% ▼                    | 5   | 5  | 100%                   | <b>A</b> |
| AIM MUTUAL GROUP Group Total   | 12                             | 8                               | 67%                      | 5   | 5  | 100%                   | <b>A</b> |

<sup>▲</sup> Indicates benchmark met or exceeded

<sup>▼</sup> Indicates benchmark not met

| Insurance Company   | Total Lost Time<br>FROIs Filed | Lost Time FROIs<br>Filed Timely | Compliance<br>Percentage | Total Initial<br>Indemnity<br>Payments Made | Initial Indemnity<br>Payments Made<br>Timely | Compliand<br>Percentag |          |
|---|--------------------------------|---------------------------------|--------------------------|---|--|------------------------|----------|
| AMERICAN FINANCIAL GROUP  | FROIs Filed                    | Timely FROIs                    | Compliance               | Payments Made                               | Timely Payments                              | Compliano              | ce       |
| CA193 GREAT AMERICAN INSURANCE  | 1                              | 0                               | 0%                       | 1   | 1  | 100%                   |          |
| CA267 NATIONAL INTERSTATE INSURANCE COMPANY   | 1                              | 1                               | 100%                     | No Filings                                  | No Filings                                   | No Filings             |          |
| Total   | 2                              | 1                               | 50% ▼                    | 1   | 1  | 100%                   | <b>A</b> |
| AMERICAN FINANCIAL Group TPA Administered Claims CA323 THE AMERICAN EQUITY UNDERWRITERS | 1                              | 1                               | 100%                     | No Filings                                  | No Filings                                   | No Filings             |          |
| TPA Total   | 1                              | 1                               | 100%                     | No Filings                                  | No Filings                                   | No Filings             |          |
| AMERICAN FINANCIAL Group Group Total  | 3                              | 2                               | 67%                      | 1   | 1  | 100%                   | •        |
|   |                                |                                 |                          |   |  |                        |          |
| AMTRUST INSURANCE   | FROIs Filed                    | Timely FROIs                    | Compliance               | Payments Made                               | Timely Payments                              | Compliand              | ce       |
| CA437 SECURITY NATIONAL INSURANCE   | 2                              | 1                               | 50%                      | No Filings                                  | No Filings                                   | No Filings             |          |
| CA342 TECHNOLOGY INSURANCE CA381 WESCO INSURANCE  | 6                              | 0                               | 0%<br>0%                 | No Filings                                  | No Filings<br>0                              | No Filings<br>0%       |          |
| CA361 WESCO INSURANCE Total   | 12                             | 1                               |                          | 1   | 0  | 0%                     | _        |
|   |                                | · ·                             |                          |   | -  |                        |          |
| AMTRUST INSURANCE Group Total   | 12                             | 1                               | 8% 🔻                     | 1   | 0  | 0%                     | _        |
| ARCH INSURANCE ARCH INSURANCE   | FROIs Filed                    | Timely FROIs                    | Compliance<br>*          | Payments Made                               | Timely Payments                              | Compliand              | се       |
| Total   | *                              | *                               | *                        | *   | *  | *                      |          |
| ARCH INSURANCE TPA Administered Claims  |                                |                                 |                          |   |  |                        |          |
| CA040 BROADSPIRE SERVICES   | 5                              | 5                               | 100%                     | 1   | 1  | 100%                   |          |
| CA116 CORVEL ENTERPRISE COMP  | 5                              | 3                               | 60%                      | 1   | 1  | 100%                   |          |
| CA117 COTTINGHAM & BUTLER CLAIMS SERVICES   | 2                              | 2                               | 100%                     | 2   | 2  | 100%                   |          |
| CA190 GALLAGHER BASSETT SERVICES  | 4                              | 4                               | 100%                     | 3   | 2  | 67%                    |          |
| CA300 SEDGWICK CLAIMS MANAGEMENT SERVICES   | 3                              | 2                               | 67%                      | No Filings                                  | No Filings                                   | No Filings             |          |
| TPA Total   | 19                             | 16                              | 84%                      | 7   | 6  | 86%                    | •        |
| ARCH INSURANCE Group Total  | 19                             | 16                              | 84% 🔻                    | 7   | 6  | 86%                    | •        |
| BATH IRON WORKS   | FROIs Filed                    | Timely FROIs                    | Compliance               | Payments Made                               | Timely Payments                              | Compliano              | ce       |
| CA036 BATH IRON WORKS   | 10                             | 9                               | 90%                      | 10  | 10   | 100%                   |          |
| Total   | 10                             | 9                               | 90%                      | 10  | 10   | 100%                   | <b>A</b> |
| BATH IRON WORKS Group Total   | 10                             | 9                               | 90% 🔺                    | 10  | 10   | 100%                   | •        |
| BENCHMARK INSURANCE   | FROIs Filed                    | Timely FROIs                    | Compliance               | Payments Made                               | Timely Payments                              | Compliano              | ce       |
| CA034 BENCHMARK INSURANCE   | 1                              | 0                               | 0%                       | No Filings                                  | No Filings                                   | No Filings             | - •      |
| Total   | 1                              | 0                               | 0% ▼                     | No Filings                                  | No Filings                                   | No Filings             |          |
| BENCHMARK INSURANCE Group Total   | 1                              | 0                               | 0% 🔻                     | No Filings                                  | No Filings                                   | No Filings             |          |

<sup>▲</sup> Indicates benchmark met or exceeded

| Insurance Company   | Total Lost Time<br>FROIs Filed | Lost Time FROIs<br>Filed Timely | Compliance<br>Percentage          | Total Initial<br>Indemnity<br>Payments Made | Initial Indemnity<br>Payments Made<br>Timely | Compliance<br>Percentage          |
|---|--------------------------------|---------------------------------|-----------------------------------|---|--|-----------------------------------|
| BERKLEY CASUALTY CO CA485 BERKLEY CASUALTY CO                                       | FROIs Filed                    | Timely FROIs                    | Compliance 0%                     | Payments Made<br>No Filings                 | Timely Payments No Filings                   | Compliance<br>No Filings          |
| Total   | 1                              | 0                               | 0% ▼                              | No Filings                                  | No Filings                                   | No Filings                        |
| BERKLEY CASUALTY CO Group Total   | 1                              | 0                               | 0% 🔻                              | No Filings                                  | No Filings                                   | No Filings                        |
| BROADSPIRE SERVICES  CA040 BROADSPIRE SERVICES  Total                               | FROIs Filed<br>43<br>43        | Timely FROIs 30 30              | Compliance<br>70%<br><b>70%</b> ▼ | Payments Made<br>8<br>8                     | Timely Payments 5                            | Compliance 63%                    |
| BROADSPIRE SERVICES Group Total   | 43                             | 30                              | 70% <b>▼</b>                      | 8   | 5  | 63%                               |
| CANNON COCHRAN MANAGEMENT SERVICES CA070 CANNON COCHRAN MANAGEMENT SERVICES Total   | FROIs Filed<br>47<br>47        | Timely FROIs 33 33              | 70% <b>Compliance</b>             | Payments Made<br>17                         | Timely Payments 12 12                        | Compliance<br>71%<br><b>71%</b> ▼ |
| CANNON COCHRAN MANAGEMENT SERVICES Group Total                                      | 47                             | 33                              | 70% <b>▼</b>                      | 17  | 12   | 71%                               |
| CAROLINA CASULTY INSURANCE CAROLINA CASULTY INSURANCE                               | FROIs Filed                    | Timely FROIs                    | Compliance                        | Payments Made                               | Timely Payments                              | Compliance                        |
| Total   | *                              | *                               | *                                 | *   | *  | *                                 |
| CAROLINA CASULTY INSURANCE TPA Administered Claims CA190 GALLAGHER BASSETT SERVICES | 2                              | 0                               | 0%                                | No Filings                                  | No Filings                                   | No Filings                        |
| TPA Total   | 2                              | 0                               | 0% ▼                              | No Filings                                  | No Filings                                   | No Filings                        |
| CAROLINA CASULTY INSURANCE Group Total  | 2                              | 0                               | 0% 🔻                              | No Filings                                  | No Filings                                   | No Filings                        |

| Insurance Company                         | Total Lost Time<br>FROIs Filed | Lost Time FROIs<br>Filed Timely | Compliance<br>Percentage | Total Initial<br>Indemnity<br>Payments Made | Initial Indemnity<br>Payments Made<br>Timely | Compliand<br>Percentaç |    |
|---|--------------------------------|---------------------------------|--------------------------|---|--|------------------------|----|
| CHUBB INSURANCE                           | FROIs Filed                    | Timely FROIs                    | Compliance               | Payments Made                               | Timely Payments                              | Complian               | се |
| ACE AMERICAN INSURANCE COMPANY            | *                              | *                               | *                        | *   | *  | *                      |    |
| ACE INSURANCE                             | *                              | *                               | *                        | *   | *  | *                      |    |
| CA046 CHUBB INSURANCE                     | *                              | *                               | *                        | *   | *  | *                      |    |
| CA090 FEDERAL INSURANCE                   | *                              | *                               | *                        | *   | *  | *                      |    |
| INDEMNITY INS CO OF NORTH AMERICA         | *                              | *                               | *                        | *   | *  | *                      |    |
| CA268 NORTH AMERICAN RISK SERVICES        | *                              | *                               | *                        | *   | *  | *                      |    |
| Total                                     | *                              | *                               | *                        | *   | *  | *                      |    |
| CHUBB INSURANCE TPA Administered Claims   |                                |                                 |                          |   |  |                        |    |
| CA040 BROADSPIRE SERVICES                 | 3                              | 1                               | 33%                      | No Filings                                  | No Filings                                   | No Filings             |    |
| CA070 CANNON COCHRAN MANAGEMENT SERVICES  | 2                              | 1                               | 50%                      | 1   | 0  | 0%                     |    |
| CA110 CONSTITUTION STATE SERVICES         | 2                              | 0                               | 0%                       | 1   | 0  | 0%                     |    |
| CA116 CORVEL ENTERPRISE COMP              | 9                              | 5                               | 56%                      | 3   | 2  | 67%                    |    |
| CA160 ESIS                                | 18                             | 1                               | 6%                       | 12  | 7  | 58%                    |    |
| CA190 GALLAGHER BASSETT SERVICES          | 34                             | 26                              | 76%                      | 9   | 8  | 89%                    |    |
| CA204 HELMSMAN MANAGEMENT SERVICES        | 1                              | 1                               | 100%                     | 1   | 1  | 100%                   |    |
| CA300 SEDGWICK CLAIMS MANAGEMENT SERVICES | 82                             | 77                              | 94%                      | 12  | 12   | 100%                   |    |
| CA340 YORK RISK SERVICES                  | 1                              | 1                               | 100%                     | No Filings                                  | No Filings                                   | No Filings             |    |
| TPA Total                                 | 152                            | 113                             | 74%                      | 39  | 30   | 77%                    | •  |
| CHUBB INSURANCE Group Total               | 152                            | 113                             | 74%                      | 39  | 30   | 77%                    | 7  |
| CIANBRO CORPORATION                       | FROIs Filed                    | Timely FROIs                    | Compliance               | Payments Made                               | Timely Payments                              | Complian               | ce |
| CA085 CIANBRO CORPORATION                 | 1                              | 1                               | 100%                     | 1   | 0  | 0%                     |    |
| Total                                     | 1                              | 1                               | 100%                     | 1   | 0  | 0%                     | •  |
| CIANBRO CORPORATION Group Total           | 1                              | 1                               | 100% 🔺                   | 1   | 0  | 0%                     | ,  |
| CINCINNATI INSURANCE                      | FROIs Filed                    | Timely FROIs                    | Compliance               | Payments Made                               | Timely Payments                              | Complian               | ce |
| CA438 CINCINNATI INSURANCE                | 4                              | 2                               | 50%                      | No Filings                                  | No Filings                                   | No Filings             |    |
| Total                                     | 4                              | 2                               | 50% ▼                    | No Filings                                  | No Filings                                   | No Filings             |    |
| CINCINNATI INSURANCE Group Total          | 4                              | 2                               | 50%                      | No Filings                                  | No Filings                                   | No Filings             |    |

| Insurance Company                               | Total Lost Time<br>FROIs Filed | Lost Time FROIs<br>Filed Timely | Compliance<br>Percentage | Total Initial<br>Indemnity<br>Payments Made | Initial Indemnity<br>Payments Made<br>Timely | Complia<br>Percenta |          |
|---|--------------------------------|---------------------------------|--------------------------|---|--|---------------------|----------|
| CNA INSURANCE                                   | FROIs Filed                    | Timely FROIs                    | Compliance               | Payments Made                               | Timely Payments                              | Complia             | nce      |
| CA083 CNA CLAIMS PLUS                           | 2                              | 0                               | 0%                       | 2   | 1  | 50%                 |          |
| CA050 CONTINENTAL CASUALTY                      | *                              | *                               | *                        | *   | *  | *                   |          |
| CA271 NATIONAL FIRE INSURANCE                   | 1                              | 1                               | 100%                     | 1   | 1  | 100%                |          |
| CA087 THE CONTINENTAL INSURANCE                 | *                              | *                               | *                        | *   | *  | *                   |          |
| Total   | 3                              | 1                               | 33% ▼                    | 3   | 2  | 67%                 | ▼        |
| CNA INSURANCE TPA Administered Claims           |                                |                                 |                          |   |  |                     |          |
| CA040 BROADSPIRE SERVICES                       | 1                              | 1                               | 100%                     | No Filings                                  | No Filings                                   | No Filings          | 3        |
| TPA Total                                       | 1                              | 1                               | 100%                     | No Filings                                  | No Filings                                   | No Filing           | s        |
| CNA INSURANCE Group Total                       | 4                              | 2                               | 50% ▼                    | 3   | 2  | 67%                 | •        |
| CONSTITUTION STATE SERVICES                     | FROIs Filed                    | Timely FROIs                    | Compliance               | Payments Made                               | Timely Payments                              | Complia             | nce      |
| CA110 CONSTITUTION STATE SERVICES               | 5                              | 1                               | 20%                      | 3   | 2  | 67%                 |          |
| Total   | 5                              | 1                               | 20%                      | 3   | 2  | 67%                 | _        |
| CONSTITUTION STATE SERVICES Group Total         | 5                              | 1                               | 20% 🔻                    | 3   | 2  | 67%                 | _        |
| CONTINENTAL INDEMNITY                           | FROIs Filed                    | Timely FROIs                    | Compliance               | Payments Made                               | Timely Payments                              | Complia             | nco      |
| CA115 CONTINENTAL INDEMNITY                     | No Filings                     | No Filings                      | No Filings               | 1   |  | 0%                  | lice     |
| Total   | No Filings                     | No Filings                      | No Filings               | 1   | 0  | 0%                  | _        |
| CONTINENTAL INDEMNITY Group Total               | No Filings                     | No Filings                      | No Filings               | 1   | 0  | 0%                  | <u> </u> |
|   | .,                             |                                 |                          | ·   | · ·  |                     |          |
| CORVEL ENTERPRISE COMP                          | FROIs Filed                    | Timely FROIs                    | Compliance               | Payments Made                               | Timely Payments                              | Complia             | nce      |
| CA116 CORVEL ENTERPRISE COMP                    | 39                             | 24                              | 62%                      | 15  | 12   | 80%                 |          |
| Total   | 39                             | 24                              | 62%                      | 15  | 12   | 80%                 | •        |
| CORVEL ENTERPRISE COMP Group Total              | 39                             | 24                              | 62%                      | 15  | 12   | 80%                 | ▼        |
| COTTINGHAM & BUTLER CLAIMS SERVICES             | FROIs Filed                    | Timely FROIs                    | Compliance               | Payments Made                               | Timely Payments                              | Complia             | nce      |
| CA117 COTTINGHAM & BUTLER CLAIMS SERVICES       | 7                              | 5                               | 71%                      | 3   | 3  | 100%                |          |
| Total   | 7                              | 5                               | 71% 🔻                    | 3   | 3  | 100%                | <b>A</b> |
| COTTINGHAM & BUTLER CLAIMS SERVICES Group Total | 7                              | 5                               | 71% 🔻                    | 3   | 3  | 100%                | <b>A</b> |
| CROSS INSURANCE                                 | FROIs Filed                    | Timely FROIs                    | Compliance               | Payments Made                               | Timely Payments                              | Complia             | nce      |
| CA093 CROSS INSURANCE                           | 428                            | 396                             | 93%                      | 117   | 116  | 99%                 |          |
| Total   | 428                            | 396                             | 93%                      | 117   | 116  | 99%                 | <b>A</b> |
| CROSS INSURANCE Group Total                     | 428                            | 396                             | 93% 🔺                    | 117   | 116  | 99%                 | <b>A</b> |
| EASTERN ALLIANCE INSURANCE                      | FROIs Filed                    | Timely FROIs                    | Compliance               | Payments Made                               | Timely Payments                              | Complia             | nce      |
| CA141 EASTERN ALLIANCE INSURANCE                | 50                             | 29                              | 58%                      | 24  | 18   | 75%                 |          |
| Total   | 50                             | 29                              | 58% ▼                    | 24  | 18   | 75%                 | _        |
| EASTERN ALLIANCE INSURANCE Group Total          | 50                             | 29                              | 58% ▼                    | 24  | 18   | 75%                 | _        |

Lost Time FROI and Initial Indemnity Payments Fourth Quarter 10/1/2021 - 12/31/2021

| Insurance Company  | Total Lost Time<br>FROIs Filed | Lost Time FROIs<br>Filed Timely | Compliance<br>Percentage | Total Initial<br>Indemnity<br>Payments Made | Initial Indemnity<br>Payments Made<br>Timely | Compliance<br>Percentage |
|--|--------------------------------|---------------------------------|--------------------------|---|--|--------------------------|
| ELECTRIC INSURANCE   | FROIs Filed                    | Timely FROIs                    | Compliance               | Payments Made                               | Timely Payments                              | Compliance               |
| CA150 ELECTRIC INSURANCE   | *                              | *                               | *                        | *   | *  | *                        |
| Total  | ^                              | *                               | *                        | *   | *  | *                        |
| ELECTRIC INSURANCE TPA Administered Claims CA300 SEDGWICK CLAIMS MANAGEMENT SERVICES | 4                              | 4                               | 100%                     | 2   | 2  | 100%                     |
| TPA Total  | 4                              | 4                               | 100%                     | 2   | 2  | 100%                     |
| ELECTRIC INSURANCE Group Total   | 4                              | 4                               | 100%                     | 2   | 2  | 100%                     |
|  |                                |                                 |                          |   |  |                          |
| EMPLOYERS HOLDING INSURANCE  | FROIs Filed                    | Timely FROIs                    | Compliance               | Payments Made                               | Timely Payments                              | Compliance               |
| CA480 EMPLOYERS ASSURANCE COMPANY  | *                              | *                               | *                        | *   | *  | *                        |
| CA481 EMPLOYERS COMPENSATION INSURANCE   | *                              | *                               | *                        | *   | *  | *                        |
| CA479 EMPLOYERS PREFERRED INSURANCE  Total   | *                              | *                               | *                        | *   | *  | *                        |
| EMPLOYERS HOLDING INSURANCE TPA Administered Claims                                  |                                |                                 |                          |   |  |                          |
| CA040 BROADSPIRE SERVICES  | 2                              | 1                               | 50%                      | 1   | 1  | 100%                     |
| TPA Total  | 2                              | 1                               | 50% ▼                    | 1   | 1  | 100%                     |
| EMPLOYERS HOLDING INSURANCE Group Total  | 2                              | 1                               | 50%                      | 1   | 1  | 100% 🔺                   |
| ESIS<br>CA160 ESIS   | FROIs Filed<br>34              | Timely FROIs                    | Compliance<br>15%        | Payments Made<br>25                         | Timely Payments                              | Compliance<br>36%        |
| Total  | 34                             | 5                               | 15%                      | 25  | 9  | 36% ▼                    |
| ESIS Group Total   | 34                             | 5                               | 15%                      | 25  | 9  | 36% ▼                    |
|  |                                |                                 |                          |   |  |                          |
| EVEREST REINS HOLDINGS GROUP EVEREST REINS HOLDINGS                                  | FROIs Filed                    | Timely FROIs *                  | Compliance<br>*          | Payments Made                               | Timely Payments *                            | Compliance<br>*          |
| Total  | *                              | *                               | *                        | *   | *  | *                        |
| EVEREST REINS HOLDINGS GROUP TPA Administered Claims                                 |                                |                                 |                          |   |  |                          |
| CA190 GALLAGHER BASSETT SERVICES   | 2                              | 2                               | 100%                     | No Filings                                  | No Filings                                   | No Filings               |
| CA300 SEDGWICK CLAIMS MANAGEMENT SERVICES  | 4                              | 3                               | 75%                      | No Filings                                  | No Filings                                   | No Filings               |
| TPA Total  | 6                              | 5                               | 83% 🔻                    | No Filings                                  | No Filings                                   | No Filings               |
| EVEREST REINS HOLDINGS GROUP Group Total   | 6                              | 5                               | 83% 🔻                    | No Filings                                  | No Filings                                   | No Filings               |
| FAIRFAX FINANCIAL GROUP  | FROIs Filed                    | Timely FROIs                    | Compliance               | Payments Made                               | Timely Payments                              | Compliance               |
| CA257 NORTH RIVER INSURANCE  | 1                              | 0                               | 0%                       | No Filings                                  | No Filings                                   | No Filings               |
| CA375 UNITED STATES FIRE INSURANCE   | *                              | *                               | *                        | *   | *  | *                        |
| Total  | 1                              | 0                               | 0% ▼                     | No Filings                                  | No Filings                                   | No Filings               |
| FAIRFAX FINANCIAL GROUP TPA Administered Claims                                      |                                |                                 |                          |   |  |                          |
| CA040 BROADSPIRE SERVICES  | 4                              | 4                               | 100%                     | 1   | 1  | 100%                     |
| TPA Total  | 4                              | 4                               | 100%                     | 1   | 1  | 100%                     |
| FAIRFAX FINANCIAL GROUP Group Total  | 5                              | 4                               | 80% 🔻                    | 1   | 1  | 100% 🔺                   |

Maine Workers' Compensation Board Lost Time FROI Filing Benchmark: 85% Initial Indemnity Payment Benchmark: 87%

<sup>▲</sup> Indicates benchmark met or exceeded

<sup>▼</sup> Indicates benchmark not met

| Insurance Company  | Total Lost Time<br>FROIs Filed | Lost Time FROIs<br>Filed Timely | Compliance<br>Percentage         | Total Initial<br>Indemnity<br>Payments Made | Initial Indemnity<br>Payments Made<br>Timely | Compliance<br>Percentage |
|--|--------------------------------|---------------------------------|----------------------------------|---|--|--------------------------|
| FRANKENMUTH INSURANCE  | FROIs Filed                    | Timely FROIs                    | Compliance                       | Payments Made                               | Timely Payments                              | Compliance               |
| CA095 FRANKENMUTH INSURANCE  | 1                              | 0                               | 0%                               | 1   | 1  | 100%                     |
| To   | tal 1                          | 0                               | 0% ▼                             | 1   | 1  | 100%                     |
| FRANKENMUTH INSURANCE Group To   | tal 1                          | 0                               | 0% ▼                             | 1   | 1  | 100% 🔺                   |
| FUTURECOMP CA175 FUTURECOMP  | FROIs Filed<br>38              | Timely FROIs<br>37              | Compliance<br>97%                | Payments Made<br>8                          | Timely Payments 5                            | Compliance<br>63%        |
| To   | tal 38                         | 37                              | 97% 🔺                            | 8   | 5  | 63% ▼                    |
| FUTURECOMP Group To  | tal 38                         | 37                              | 97% 🔺                            | 8   | 5  | 63% ▼                    |
| GALLAGHER BASSETT SERVICES CA190 GALLAGHER BASSETT SERVICES  | FROIs Filed<br>166             | Timely FROIs<br>112             | Compliance<br>67%                | Payments Made 52                            | Timely Payments<br>46                        | Compliance<br>88%        |
| To   | tal 166                        | 112                             | 67%                              | 52  | 46   | 88% 🔺                    |
| GALLAGHER BASSETT SERVICES Group To  | tal 166                        | 112                             | 67%                              | 52  | 46   | 88% 🔺                    |
| GUARD INSURANCE  | FROIs Filed                    | Timely FROIs                    | Compliance                       | Payments Made                               | Timely Payments                              | Compliance               |
| CA019 AMGUARD INSURANCE  | 1                              | 1                               | 100%                             | 1   | 1  | 100%                     |
| CA140 EASTGUARD INSURANCE  | 1                              | 1                               | 100%                             | 1   | 1  | 100%                     |
| CA272 NORGUARD INSURANCE   | 3                              | 2                               | 67%                              | 2   | 2  | 100%                     |
| To   | tal 5                          | 4                               | 80% ▼                            | 4   | 4  | 100%                     |
| GUARD INSURANCE Group To   | tal 5                          | 4                               | 80% 🔻                            | 4   | 4  | 100%                     |
| HANNAFORD BROTHERS   | FROIs Filed                    | Timely FROIs                    | Compliance                       | Payments Made                               | Timely Payments                              | Compliance               |
| CA201 HANNAFORD BROTHERS   | 53                             | 43                              | 81%                              | 21  | 19   | 90%                      |
| To   | tal 53                         | 43                              | 81% ▼                            | 21  | 19   | 90% 🔺                    |
| HANNAFORD BROTHERS Group To  | tal 53                         | 43                              | 81%                              | 21  | 19   | 90% 🔺                    |
| HANOVER INSURANCE CA048 CITIZENS INSURANCE COMPANY OF AMERICA CA429 HANOVER AMERICAN INSURANCE CA202 HANOVER INSURANCE | FROIs Filed No Filings 1       | Timely FROIs No Filings 1 *     | Compliance<br>No Filings<br>100% | Payments Made 2 1                           | Timely Payments  1 1 1 *                     | Compliance 50% 100%      |
|  | tal 1                          | 1                               | 100%                             | 3   | 2  | 67% ▼                    |
| HANOVER INSURANCE Group To   |                                | . 1                             | 100%                             | 3   |  |                          |
| HANOVER INSURANCE Group To   | tai 1                          | 1                               | 100 /0                           | 3   | 2  | 67% ▼                    |

<sup>▼</sup> Indicates benchmark not met

| Insurance Company   | Total Lost Time<br>FROIs Filed | Lost Time FROIs<br>Filed Timely | Compliance<br>Percentage | Total Initial<br>Indemnity<br>Payments Made | Initial Indemnity<br>Payments Made<br>Timely | Compliar<br>Percenta |          |
|---|--------------------------------|---------------------------------|--------------------------|---|--|----------------------|----------|
| HARTFORD INSURANCE  | FROIs Filed                    | Timely FROIs                    | Compliance               | Payments Made                               | Timely Payments                              | Complia              | nce      |
| CA188 HARTFORD ACCIDENT & INDEMNITY   | 3                              | 1                               | 33%                      | 2   | 1  | 50%                  |          |
| CA185 HARTFORD CASUALTY INSURANCE   | 2                              | 2                               | 100%                     | 1   | 1  | 100%                 |          |
| CA203 HARTFORD FIRE INSURANCE   | 7                              | 6                               | 86%                      | 2   | 2  | 100%                 |          |
| CA187 HARTFORD UNDERWRITERS INSURANCE   | 5                              | 5                               | 100%                     | 6   | 5  | 83%                  |          |
| CA288 PROPERTY & CASUALTY INSURANCE COMPANY OF HARTFORD                             | 8                              | 6                               | 75%                      | 2   | 2  | 100%                 |          |
| CA296 SENTINEL INSURANCE  | 2                              | 1                               | 50%                      | No Filings                                  | No Filings                                   | No Filings           | 3        |
| CA319 TRUMBULL INSURANCE  | 3                              | 3                               | 100%                     | No Filings                                  | No Filings                                   | No Filings           | 3        |
| CA321 TWIN CITY FIRE INSURANCE  | 5                              | 3                               | 60%                      | 2   | 1  | 50%                  |          |
| Total   | 35                             | 27                              | 77%                      | 15  | 12   | 80%                  | _        |
| HARTFORD INSURANCE TPA Administered Claims CA070 CANNON COCHRAN MANAGEMENT SERVICES | 4                              | 2                               | 50%                      | No Filings                                  | No Filings                                   | No Filings           | 9        |
| CA116 CORVEL ENTERPRISE COMP  | 1                              | 0                               | 0%                       | No Filings                                  | No Filings                                   | No Filings           |          |
| CA190 GALLAGHER BASSETT SERVICES  | 1                              | 0                               | 0%                       | No Filings                                  | No Filings                                   | No Filings           |          |
| CA300 SEDGWICK CLAIMS MANAGEMENT SERVICES   | 3                              | 1                               | 33%                      | 1   | 1  | 100%                 | •        |
| TPA Total   | 9                              | 3                               | 33% ▼                    | 1   | 1  | 100%                 | <b>A</b> |
| HARTFORD INSURANCE Group Total  | 44                             | 30                              | 68%                      | 16  | 13   | 81%                  | •        |
| HELMSMAN MANAGEMENT SERVICES  | FROIs Filed                    | Timely FROIs                    | Compliance               | Payments Made                               | Timely Payments                              | Complia              | nce      |
| CA204 HELMSMAN MANAGEMENT SERVICES  | 48                             | 29                              | 60%                      | 12  | 8  | 67%                  |          |
| Total   | 48                             | 29                              | 60% ▼                    | 12  | 8  | 67%                  | _        |
| HELMSMAN MANAGEMENT SERVICES Group Total  | 48                             | 29                              | 60%                      | 12  | 8  | 67%                  | •        |
| LIBERTY MUTUAL INSURANCE  | FROIs Filed                    | Timely FROIs                    | Compliance               | Payments Made                               | Timely Payments                              | Complia              | nce      |
| CA003 AMERICAN FIRE & CASUALTY INSURANCE  | 3                              | 2                               | 67%                      | 2   | 1  | 50%                  |          |
| CA380 EMPLOYERS INSURANCE OF WAUSAU   | 1                              | 0                               | 0%                       | 1   | 0  | 0%                   |          |
| CA210 LIBERTY MUTUAL INSURANCE  | 49                             | 24                              | 49%                      | 14  | 10   | 71%                  |          |
| CA406 OHIO CASUALTY INSURANCE   | 2                              | 1                               | 50%                      | No Filings                                  | No Filings                                   | No Filings           | 3        |
| CA407 OHIO SECURITY INSURANCE   | 10                             | 7                               | 70%                      | 7   | 5  | 71%                  |          |
| Total   | 65                             | 34                              | 52% ▼                    | 24  | 16   | 67%                  | _        |
| LIBERTY MUTUAL INSURANCE Group Total  | 65                             | 34                              | 52% ▼                    | 24  | 16   | 67%                  | •        |
| MAINE AUTOMOBILE DEALERS ASSOCIATION  | FROIs Filed                    | Timely FROIs                    | Compliance               | Payments Made                               | Timely Payments                              | Complia              | nce      |
| CA220 MAINE AUTOMOBILE DEALERS ASSOCIATION  | No Filings                     | No Filings                      | No Filings               | 1   | 0  | 0%                   |          |
| Total   | No Filings                     | No Filings                      | No Filings               | 1   | 0  | 0%                   | •        |
| MAINE AUTOMOBILE DEALERS ASSOCIATION Group Total                                    | No Filings                     | No Filings                      | No Filings               | 1   | 0  | 0%                   | _        |

Lost Time FROI and Initial Indemnity Payments Fourth Quarter 10/1/2021 - 12/31/2021

| Insurance Company   | Total Lost Time<br>FROIs Filed | Lost Time FROIs<br>Filed Timely | Compliance<br>Percentage | Total Initial<br>Indemnity<br>Payments Made | Initial Indemnity<br>Payments Made<br>Timely | Compliand<br>Percentag |          |
|---|--------------------------------|---------------------------------|--------------------------|---|--|------------------------|----------|
| MAINE EMPLOYERS' MUTUAL INSURANCE   | FROIs Filed                    | Timely FROIs                    | Compliance               | Payments Made                               | Timely Payments                              | Complian               | се       |
| CA260 MAINE EMPLOYERS' MUTUAL INSURANCE                                       | 1156                           | 842                             | 73%                      | 344   | 293  | 85%                    |          |
| Total   | 1156                           | 842                             | 73% ▼                    | 344   | 293  | 85%                    | •        |
| MAINE EMPLOYERS' MUTUAL INSURANCE Group Total                                 | 1156                           | 842                             | 73%                      | 344   | 293  | 85%                    | •        |
| MAINE HEALTHCARE ASSOCIATION  | FROIs Filed                    | Timely FROIs                    | Compliance               | Payments Made                               | Timely Payments                              | Complian               | се       |
| CA234 MAINE HEALTHCARE ASSOCIATION  | 19                             | 18                              | 95%                      | 11  | 8  | 73%                    |          |
| Total   | 19                             | 18                              | 95%                      | 11  | 8  | 73%                    | •        |
| MAINE HEALTHCARE ASSOCIATION Group Total                                      | 19                             | 18                              | 95% ▲                    | 11  | 8  | 73%                    | •        |
| MAINE MOTOR TRANSPORT ASSOCIATION   | FROIs Filed                    | Timely FROIs                    | Compliance               | Payments Made                               | Timely Payments                              | Complian               | се       |
| CA230 MAINE MOTOR TRANSPORT ASSOCIATION                                       | 25                             | 25                              | 100%                     | 6   | 5  | 83%                    |          |
| Total   | 25                             | 25                              | 100%                     | 6   | 5  | 83%                    | •        |
| MAINE MOTOR TRANSPORT ASSOCIATION Group Total                                 | 25                             | 25                              | 100%                     | 6   | 5  | 83%                    | •        |
| MAINE MUNICIPAL ASSOCIATION   | FROIs Filed                    | Timely FROIs                    | Compliance               | Payments Made                               | Timely Payments                              | Complian               | се       |
| CA225 MAINE MUNICIPAL ASSOCIATION   | 288                            | 268                             | 93%                      | 45  | 43   | 96%                    |          |
| Total   | 288                            | 268                             | 93% 🔺                    | 45  | 43   | 96%                    | <b>A</b> |
| MAINE MUNICIPAL ASSOCIATION Group Total                                       | 288                            | 268                             | 93% 🔺                    | 45  | 43   | 96%                    | <b>A</b> |
| MAINE SCHOOL MANAGEMENT ASSOCIATION CA250 MAINE SCHOOL MANAGEMENT ASSOCIATION | FROIs Filed<br>76              | Timely FROIs 71                 | Compliance<br>93%        | Payments Made<br>24                         | Timely Payments                              | Compliand              | се       |
| Total   | 76                             | 71                              | 93%                      | 24  | 24   | 100%                   | <b>A</b> |
| MAINE SCHOOL MANAGEMENT ASSOCIATION Group Total                               | 76                             | 71                              | 93%                      | 24  | 24   | 100%                   | <b>A</b> |
| MARKEL CORP GROUP STATE NATIONAL INSURANCE                                    | FROIs Filed                    | Timely FROIs                    | Compliance               | Payments Made                               | Timely Payments                              | Complian               | ce       |
| Total  MARKEL CORP GROUP TPA Administered Claims                              | *                              | *                               | *                        | *   | *  | *                      |          |
| CA190 GALLAGHER BASSETT SERVICES  | 1                              | 1                               | 100%                     | 1   | 1  | 100%                   |          |
| TPA Total   | 1                              | 1                               | 100%                     | 1   | 1  | 100%                   | <b>A</b> |
| MARKEL CORP GROUP Group Total   | 1                              | 1                               | 100%                     | 1   | 1  | 100%                   | A        |
| MATRIX ABSENCE MANAGEMENT CA252 MATRIX ABSENCE MANAGEMENT, INC.               | FROIs Filed                    | Timely FROIs                    | Compliance<br>59%        | Payments Made                               | Timely Payments                              | Complian               | се       |
| Total   | 17                             | 10                              | 59% ▼                    | 1   | 1  | 100%                   | <b>A</b> |
| MATRIX ABSENCE MANAGEMENT Group Total   | 17                             | 10                              | 59%                      | 1   | 1  | 100%                   | <b>A</b> |
| MEADOWBROOK INSURANCE   | FROIs Filed                    | Timely FROIs                    | Compliance               | Payments Made                               | Timely Payments                              | Complian               | ce       |
| CA255 MEADOWBROOK INSURANCE   | 3                              | 1                               | 33%                      | 2   | 2  | 100%                   |          |
| Total   | 3                              | 1                               | 33% ▼                    | 2   | 2  | 100%                   | <b>A</b> |
| MEADOWBROOK INSURANCE Group Total   | 3                              | 1                               | 33% 🔻                    | 2   | 2  | 100%                   | •        |

Maine Workers' Compensation Board Lost Time FROI Filing Benchmark: 85% Initial Indemnity Payment Benchmark: 87%

<sup>▲</sup> Indicates benchmark met or exceeded

<sup>▼</sup> Indicates benchmark not met

| Insurance Company  | Total Lost Time<br>FROIs Filed | Lost Time FROIs<br>Filed Timely | Compliance<br>Percentage | Total Initial<br>Indemnity<br>Payments Made | Initial Indemnity<br>Payments Made<br>Timely | Compliance<br>Percentage |
|--|--------------------------------|---------------------------------|--------------------------|---|--|--------------------------|
| MITSUI SUMITOMO INS CO OF AMERICA MITSUI SUMITOMO INS CO OF AMERICA                                | FROIs Filed                    | Timely FROIs                    | Compliance<br>*          | Payments Made                               | Timely Payments                              | Compliance<br>*          |
| Total  | *                              | *                               | *                        | *   | *  | *                        |
| MITSUI SUMITOMO INS CO OF AMERICA TPA Administered Claims CA070 CANNON COCHRAN MANAGEMENT SERVICES | No Filings                     | No Filings                      | No Filings               | No Filings                                  | No Filings                                   | No Filings               |
| TPA Total  | No Filings                     | No Filings                      | No Filings               | No Filings                                  | No Filings                                   | No Filings               |
| MITSUI SUMITOMO INS CO OF AMERICA Group Total  | No Filings                     | No Filings                      | No Filings               | No Filings                                  | No Filings                                   | No Filings               |
| NEXT LEVEL ADMINISTRATOR LLC CA433 NEXT LEVEL ADMINISTRATOR LLC                                    | FROIs Filed<br>2               | Timely FROIs                    | Compliance 50%           | Payments Made 5                             | Timely Payments                              | Compliance<br>80%        |
| Total  | 2                              | 1                               | 50% ▼                    | 5   | 4  | 80% ▼                    |
| NEXT LEVEL ADMINISTRATOR LLC Group Total   | 2                              | 1                               | 50% ▼                    | 5   | 4  | 80% ▼                    |
| NGM INSURANCE CA265 NGM INSURANCE  | FROIs Filed                    | Timely FROIs                    | Compliance<br>0%         | Payments Made                               | Timely Payments                              | Compliance               |
| Total  | 1                              | 0                               | 0% ▼                     | 1   | 1  | 100%                     |
| NGM INSURANCE Group Total  | 1                              | 0                               | 0% ▼                     | 1   | 1  | 100% 🔺                   |
| OLD REPUBLIC INSURANCE   | FROIs Filed                    | Timely FROIs                    | Compliance               | Payments Made                               | Timely Payments                              | Compliance               |
| OLD REPUBLIC GENERAL INSURANCE CORP.   | *                              | *                               | *                        | *   | *  | *                        |
| OLD REPUBLIC INSURANCE   | *                              | *                               | *                        | *   | *  | *                        |
| Total  | *                              | *                               | *                        | *   | *  | *                        |
| OLD REPUBLIC INSURANCE TPA Administered Claims   |                                |                                 |                          |   |  |                          |
| CA070 CANNON COCHRAN MANAGEMENT SERVICES   | 10                             | 5                               | 50%                      | 1   | 0  | 0%                       |
| CA160 ESIS   | 2                              | 0                               | 0%                       | 2   | 0  | 0%                       |
| CA190 GALLAGHER BASSETT SERVICES   | 6                              | 1                               | 17%                      | 1   | 1  | 100%                     |
| CA204 HELMSMAN MANAGEMENT SERVICES   | 1                              | 1                               | 100%                     | 1   | 1  | 100%                     |
| CA252 MATRIX ABSENCE MANAGEMENT, INC.  | 17                             | 10                              | 59%                      | 1   | 1  | 100%                     |
| CA300 SEDGWICK CLAIMS MANAGEMENT SERVICES  | 3                              | 2                               | 67%                      | 3   | 0  | 0%                       |
| TPA Total  | 39                             | 19                              | 49% ▼                    | 9   | 3  | 33% ▼                    |
| OLD REPUBLIC INSURANCE Group Total   | 39                             | 19                              | 49%                      | 9   | 3  | 33% ▼                    |

| Insurance Company   | Total Lost Time<br>FROIs Filed | Lost Time FROIs<br>Filed Timely | Compliance<br>Percentage | Total Initial<br>Indemnity<br>Payments Made | Initial Indemnity<br>Payments Made<br>Timely | Compliance<br>Percentage |
|---|--------------------------------|---------------------------------|--------------------------|---|--|--------------------------|
| PENNSYLVANIA MFG ASSN                                       | FROIs Filed                    | Timely FROIs                    | Compliance               | Payments Made                               | Timely Payments                              | Compliance               |
| MANUFACTURERS ALLIANCE INSURANCE                            | *                              | *                               | *                        | *   | *  | *                        |
| PENNSYLVANIA MFG ASSN                                       | *                              | *                               | *                        | *   | *  | *                        |
| PENNSYLVANIA MFG INDEMNITY CO                               | *                              | *                               | *                        | *   | *  | *                        |
| Tota  | ıl *                           | *                               | *                        | *   | *  | *                        |
| PENNSYLVANIA MFG ASSN TPA Administered Claims               |                                |                                 |                          |   |  |                          |
| CA190 GALLAGHER BASSETT SERVICES                            | 6                              | 4                               | 67%                      | No Filings                                  | No Filings                                   | No Filings               |
| TPA Tota  | ıl 6                           | 4                               | 67% ▼                    | No Filings                                  | No Filings                                   | No Filings               |
| PENNSYLVANIA MFG ASSN Group Total                           | ıl 6                           | 4                               | 67%                      | No Filings                                  | No Filings                                   | No Filings               |
| PROTECTIVE INSURANCE  | FROIs Filed                    | Timely FROIs                    | Compliance               | Payments Made                               | Timely Payments                              | Compliance               |
| CA277 PROTECTIVE INSURANCE COMPANY                          | *                              | *                               | *                        | *   | *  | *                        |
| Tota  | ıl *                           | *                               | *                        | *   | *  | *                        |
| PROTECTIVE INSURANCE TPA Administered Claims                |                                |                                 |                          |   |  |                          |
| CA040 BROADSPIRE SERVICES                                   | 8                              | 2                               | 25%                      | 3   | 1  | 33%                      |
| TPA Tota  | l 8                            | 2                               | 25% ▼                    | 3   | 1  | 33% ▼                    |
| PROTECTIVE INSURANCE Group Total                            | 1 8                            | 2                               | 25%                      | 3   | 1  | 33% ▼                    |
| QBE INSURANCE GROUP  QBE INSURANCE GROUP                    | FROIs Filed                    | Timely FROIs                    | Compliance               | Payments Made                               | Timely Payments                              | Compliance               |
| Tota  | ıl *                           | *                               | *                        | *   | *  | *                        |
| QBE INSURANCE GROUP TPA Administered Claims                 |                                |                                 |                          |   |  |                          |
| CA300 SEDGWICK CLAIMS MANAGEMENT SERVICES                   | 8                              | 4                               | 50%                      | 1   | 0  | 0%                       |
| TPA Tota  | l 8                            | 4                               | 50% ▼                    | 1   | 0  | 0% ▼                     |
| QBE INSURANCE GROUP Group Total                             | ıl 8                           | 4                               | 50% ▼                    | 1   | 0  | 0% ▼                     |
| SAFETY NATIONAL CASUALTY CORP SAFETY NATIONAL CASUALTY CORP | FROIs Filed                    | Timely FROIs                    | Compliance               | Payments Made                               | Timely Payments                              | Compliance               |
| Tota  | *                              | *                               | *                        | *   | *  | *                        |
| SAFETY NATIONAL CASUALTY CORP TPA Administered Claims       |                                |                                 |                          |   |  |                          |
| CA040 BROADSPIRE SERVICES                                   | 5                              | 4                               | 80%                      | No Filings                                  | No Filings                                   | No Filings               |
| CA070 CANNON COCHRAN MANAGEMENT SERVICES                    | 1                              | 1                               | 100%                     | 1   | 1  | 100%                     |
| CA116 CORVEL ENTERPRISE COMP                                | 3                              | 0                               | 0%                       | 3   | 2  | 67%                      |
| CA160 ESIS  | 1                              | 0                               | 0%                       | 1   | 0  | 0%                       |
| CA190 GALLAGHER BASSETT SERVICES                            | 15                             | 11                              | 73%                      | 3   | 3  | 100%                     |
| CA300 SEDGWICK CLAIMS MANAGEMENT SERVICES                   | 12                             | 10                              | 83%                      | No Filings                                  | No Filings                                   | No Filings               |
| TPA Tota  | ıl 37                          | 26                              | 70%                      | 8   | 6  | 75% ▼                    |
| SAFETY NATIONAL CASUALTY CORP Group Total                   | ıl 37                          | 26                              | 70%                      | 8   | 6  | 75% ▼                    |

| Insurance Company   | Total Lost Time<br>FROIs Filed | Lost Time FROIs<br>Filed Timely | Compliance<br>Percentage | Total Initial<br>Indemnity<br>Payments Made | Initial Indemnity<br>Payments Made<br>Timely | Compliance<br>Percentage |
|---|--------------------------------|---------------------------------|--------------------------|---|--|--------------------------|
| SEDGWICK CLAIMS MANAGEMENT SERVICES   | FROIs Filed                    | Timely FROIs                    | Compliance               | Payments Made                               | Timely Payments                              | Compliance               |
| CA300 SEDGWICK CLAIMS MANAGEMENT SERVICES   | 291                            | 246                             | 85%                      | 73  | 65   | 89%                      |
| Total   | 291                            | 246                             | 85%                      | 73  | 65   | 89% 🔺                    |
| SEDGWICK CLAIMS MANAGEMENT SERVICES Group Total                                     | 291                            | 246                             | 85%                      | 73  | 65   | 89% 🔺                    |
| SENTRY INSURANCE  | FROIs Filed                    | Timely FROIs                    | Compliance               | Payments Made                               | Timely Payments                              | Compliance               |
| CA207 FLORISTS MUTUAL INSURANCE   | 2                              | 1                               | 50%                      | No Filings                                  | No Filings                                   | No Filings               |
| CA426 MIDDLESEX INSURANCE COMPANY   | 2                              | 1                               | 50%                      | 1   | 1  | 100%                     |
| CA402 SENTRY CASUALTY   | 18                             | 10                              | 56%                      | 7   | 7  | 100%                     |
| CA305 SENTRY INSURANCE  | 5                              | 1                               | 20%                      | 1   | 1  | 100%                     |
| CA308 SENTRY SELECT INSURANCE   | 1                              | 1                               | 100%                     | No Filings                                  | No Filings                                   | No Filings               |
| Total   | 28                             | 14                              | 50% ▼                    | 9   | 9  | 100%                     |
| SENTRY INSURANCE Group Total  | 28                             | 14                              | 50% ▼                    | 9   | 9  | 100% 🔺                   |
| STARNET INSURANCE   | FROIs Filed                    | Timely FROIs                    | Compliance               | Payments Made                               | Timely Payments                              | Compliance               |
| STARNET INSURANCE   | *                              | *                               | *                        | *   | *  | *                        |
| Total STARNET INSURANCE TPA Administered Claims CA485 BERKLEY CASUALTY CO TPA Total | 1                              | 0                               | 0%<br><b>0%</b>          | No Filings No Filings                       | No Filings No Filings                        | No Filings               |
| STARNET INSURANCE Group Total   | 1                              | 0                               | 0%                       | No Filings                                  | No Filings                                   | No Filings               |
|   |                                | · ·                             |                          |   |  |                          |
| STARR INDEMNITY INSURANCE STARR INDEMNITY INSURANCE                                 | FROIs Filed                    | Timely FROIs *                  | Compliance<br>*          | Payments Made *                             | Timely Payments *                            | Compliance<br>*          |
| Total STARR INDEMNITY INSURANCE TPA Administered Claims                             | *                              | *                               | *                        | *   | *  | *                        |
| CA190 GALLAGHER BASSETT SERVICES  | 15                             | 13                              | 87%                      | 7   | 7  | 100%                     |
| CA300 SEDGWICK CLAIMS MANAGEMENT SERVICES   | 4                              | 3                               | 75%                      | 1   | 1  | 100%                     |
| TPA Total   | 19                             | 16                              | 84% 🔻                    | 8   | 8  | 100% 🔺                   |
| STARR INDEMNITY INSURANCE Group Total   | 19                             | 16                              | 84%                      | 8   | 8  | 100%                     |
| STARSTONE NATIONAL INSURANCE STARSTONE NATIONAL INSURANCE                           | FROIs Filed                    | Timely FROIs                    | Compliance               | Payments Made                               | Timely Payments                              | Compliance               |
| Total   | *                              | *                               | *                        | *   | *  | *                        |
| STARSTONE NATIONAL INSURANCE TPA Administered Claims                                |                                |                                 |                          |   |  |                          |
| CA117 COTTINGHAM & BUTLER CLAIMS SERVICES   | 2                              | 1                               | 50%                      | No Filings                                  | No Filings                                   | No Filings               |
| TPA Total   | 2                              | 1                               | 50% ▼                    | No Filings                                  | No Filings                                   | No Filings               |
| STARSTONE NATIONAL INSURANCE Group Total  | 2                              | 1                               | 50% ▼                    | No Filings                                  | No Filings                                   | No Filings               |

| Insurance Company                                      | Total Lost Time<br>FROIs Filed | Lost Time FROIs<br>Filed Timely | Compliance<br>Percentage | Total Initial<br>Indemnity<br>Payments Made | Initial Indemnity<br>Payments Made<br>Timely | Compliance<br>Percentage |
|--|--------------------------------|---------------------------------|--------------------------|---|--|--------------------------|
| STATE OF MAINE WORKERS' COMPENSATION TRUST             | FROIs Filed                    | Timely FROIs                    | Compliance               | Payments Made                               | Timely Payments                              | Compliance               |
| CA307 STATE OF MAINE WORKERS' COMPENSATION TRUST       | 233                            | 192                             | 82%                      | 35  | 29   | 83%                      |
| Total  | 233                            | 192                             | 82% ▼                    | 35  | 29   | 83% ▼                    |
| STATE OF MAINE WORKERS' COMPENSATION TRUST Group Total | 233                            | 192                             | 82%                      | 35  | 29   | 83% 🔻                    |
| SYNERNET   | FROIs Filed                    | Timely FROIs                    | Compliance               | Payments Made                               | Timely Payments                              | Compliance               |
| CA320 SYNERNET   | 357                            | 332                             | 93%                      | 95  | 92   | 97%                      |
| Total  | 357                            | 332                             | 93% 🔺                    | 95  | 92   | 97% 🔺                    |
| SYNERNET Group Total                                   | 357                            | 332                             | 93% 🔺                    | 95  | 92   | 97% 🔺                    |
| THE AMERICAN EQUITY UNDERWRITERS                       | FROIs Filed                    | Timely FROIs                    | Compliance               | Payments Made                               | Timely Payments                              | Compliance               |
| CA323 THE AMERICAN EQUITY UNDERWRITERS                 | 1                              | 1                               | 100%                     | No Filings                                  | No Filings                                   | No Filings               |
| Total  | 1                              | 1                               | 100%                     | No Filings                                  | No Filings                                   | No Filings               |
| THE AMERICAN EQUITY UNDERWRITERS Group Total           | 1                              | 1                               | 100%                     | No Filings                                  | No Filings                                   | No Filings               |
| TRAVELERS INSURANCE                                    | FROIs Filed                    | Timely FROIs                    | Compliance               | Payments Made                               | Timely Payments                              | Compliance               |
| CA072 CHARTER OAK FIRE INSURANCE                       | 27                             | 19                              | 70%                      | 17  | 12   | 71%                      |
| CA164 FARMINGTON CASUALTY                              | *                              | *                               | *                        | *   | *  | *                        |
| CA284 PHOENIX INSURANCE                                | 4                              | 3                               | 75%                      | No Filings                                  | No Filings                                   | No Filings               |
| CA306 STANDARD FIRE INSURANCE                          | 3                              | 0                               | 0%                       | 3   | 3  | 100%                     |
| CA347 TRAVELERS CASUALTY & SURETY                      | 1                              | 0                               | 0%                       | No Filings                                  | No Filings                                   | No Filings               |
| CA348 TRAVELERS CASUALTY INSURANCE COMPANY OF AMERICA  | 1                              | 0                               | 0%                       | 2   | 1  | 50%                      |
| CA349 TRAVELERS COMMERCIAL CASUALTY                    | 1                              | 0                               | 0%                       | No Filings                                  | No Filings                                   | No Filings               |
| CA346 TRAVELERS INDEMNITY COMPANY OF AMERICA           | 1                              | 1                               | 100%                     | 1   | 1  | 100%                     |
| CA345 TRAVELERS PROPERTY CASUALTY INSURANCE            | 2                              | 2                               | 100%                     | 3   | 3  | 100%                     |
| Total  | 40                             | 25                              | 63%                      | 26  | 20   | 77% ▼                    |
| TRAVELERS INSURANCE TPA Administered Claims            |                                |                                 |                          |   |  |                          |
| CA300 SEDGWICK CLAIMS MANAGEMENT SERVICES              | 2                              | 1                               | 50%                      | No Filings                                  | No Filings                                   | No Filings               |
| TPA Total  | 2                              | 1                               | 50% ▼                    | No Filings                                  | No Filings                                   | No Filings               |
| TRAVELERS INSURANCE Group Total                        | 42                             | 26                              | 62%                      | 26  | 20   | 77% ▼                    |
| TYSON FOODS INC  | FROIs Filed                    | Timely FROIs                    | Compliance               | Payments Made                               | Timely Payments                              | Compliance               |
| CA435 TYSON FOODS INC                                  | 1                              | 1                               | 100%                     | No Filings                                  | No Filings                                   | No Filings               |
| Total  | 1                              | 1                               | 100%                     | No Filings                                  | No Filings                                   | No Filings               |
| TYSON FOODS INC Group Total                            | 1                              | 1                               | 100%                     | No Filings                                  | No Filings                                   | No Filings               |
| UTICA MUTUAL INSURANCE                                 | FROIs Filed                    | Timely FROIs                    | Compliance               | Payments Made                               | Timely Payments                              | Compliance               |
| CA324 UTICA MUTUAL INSURANCE                           | 1                              | 0                               | 0%                       | 1   | 1  | 100%                     |
| Total  | 1                              | 0                               | 0% ▼                     | 1   | 1  | 100%                     |
| UTICA MUTUAL INSURANCE Group Total                     | 1                              | 0                               | 0% ▼                     | 1   | 1  | 100%                     |

<sup>▲</sup> Indicates benchmark met or exceeded

<sup>▼</sup> Indicates benchmark not met

| Insurance Company                         | Total Lost Time<br>FROIs Filed | Lost Time FROIs<br>Filed Timely | Compliance<br>Percentage | Total Initial<br>Indemnity<br>Payments Made | Initial Indemnity<br>Payments Made<br>Timely | Compliance<br>Percentage |
|---|--------------------------------|---------------------------------|--------------------------|---|--|--------------------------|
| VANLINER INSURANCE                        | FROIs Filed                    | Timely FROIs                    | Compliance               | Payments Made                               | Timely Payments                              | Compliance               |
| CA379 VANLINER INSURANCE                  | 2                              | 2                               | 100%                     | No Filings                                  | No Filings                                   | No Filings               |
| Total                                     | 2                              | 2                               | 100%                     | No Filings                                  | No Filings                                   | No Filings               |
| VANLINER INSURANCE Group Total            | 2                              | 2                               | 100%                     | No Filings                                  | No Filings                                   | No Filings               |
| WALMART CLAIMS SERVICES                   | FROIs Filed                    | Timely FROIs                    | Compliance               | Payments Made                               | Timely Payments                              | Compliance               |
| CA100 WALMART CLAIMS SERVICES             | 95                             | 91                              | 96%                      | 7   | 5  | 71%                      |
| Total                                     | 95                             | 91                              | 96%                      | 7   | 5  | 71%                      |
| WALMART CLAIMS SERVICES Group Total       | 95                             | 91                              | 96%                      | 7   | 5  | 71%                      |
| XL INSURANCE CA384 XL INSURANCE           | FROIs Filed                    | Timely FROIs                    | Compliance               | Payments Made                               | Timely Payments                              | Compliance               |
| Total                                     | *                              | *                               | *                        | *   | *  | *                        |
| XL INSURANCE TPA Administered Claims      |                                |                                 |                          |   |  |                          |
| CA040 BROADSPIRE SERVICES                 | 2                              | 2                               | 100%                     | No Filings                                  | No Filings                                   | No Filings               |
| CA116 CORVEL ENTERPRISE COMP              | 1                              | 1                               | 100%                     | 1   | 1  | 100%                     |
| CA117 COTTINGHAM & BUTLER CLAIMS SERVICES | 1                              | 1                               | 100%                     | No Filings                                  | No Filings                                   | No Filings               |
| CA160 ESIS                                | 1                              | 0                               | 0%                       | 1   | 0  | 0%                       |
| CA190 GALLAGHER BASSETT SERVICES          | 4                              | 3                               | 75%                      | 1   | 1  | 100%                     |
| CA300 SEDGWICK CLAIMS MANAGEMENT SERVICES | 11                             | 10                              | 91%                      | 3   | 3  | 100%                     |
| TPA Total                                 | 20                             | 17                              | 85%                      | 6   | 5  | 83%                      |
| XL INSURANCE Group Total                  | 20                             | 17                              | 85%                      | 6   | 5  | 83%                      |
| YORK RISK SERVICES                        | FROIs Filed                    | Timely FROIs                    | Compliance               | Payments Made                               | Timely Payments                              | Compliance               |
| CA340 YORK RISK SERVICES                  | 1                              | 1                               | 100%                     | No Filings                                  | No Filings                                   | No Filings               |
| Total                                     | 1                              | 1                               | 100%                     | No Filings                                  | No Filings                                   | No Filings               |
| YORK RISK SERVICES Group Total            | 1                              | 1                               | 100%                     | No Filings                                  | No Filings                                   | No Filings               |

| Insurance Company                                   | Total Lost Time<br>FROIs Filed | Lost Time FROIs<br>Filed Timely | Compliance<br>Percentage | Total Initial<br>Indemnity<br>Payments Made | Initial Indemnity<br>Payments Made<br>Timely | Compliance<br>Percentage |   |
|---|--------------------------------|---------------------------------|--------------------------|---|--|--------------------------|---|
| ZURICH INSURANCE                                    | FROIs Filed                    | Timely FROIs                    | Compliance               | Payments Made                               | Timely Payments                              | Compliance               |   |
| CA021 AMERICAN GUARANTEE & LIABILITY                | *                              | *                               | *                        | *   | *  | *                        |   |
| CA022 AMERICAN ZURICH                               | 29                             | 14                              | 48%                      | 8   | 6  | 75%                      |   |
| CA400 ZURICH AMERICAN INSURANCE                     | 9                              | 5                               | 56%                      | 3   | 1  | 33%                      |   |
| CA404 ZURICH AMERICAN INSURANCE COMPANY OF ILLINOIS | 1                              | 0                               | 0%                       | No Filings                                  | No Filings                                   | No Filings               |   |
| Total   | 39                             | 19                              | 49% ▼                    | 11  | 7  | 64%                      | ▼ |
| ZURICH INSURANCE TPA Administered Claims            |                                |                                 |                          |   |  |                          |   |
| CA040 BROADSPIRE SERVICES                           | 2                              | 1                               | 50%                      | No Filings                                  | No Filings                                   | No Filings               |   |
| CA116 CORVEL ENTERPRISE COMP                        | 10                             | 6                               | 60%                      | 4   | 3  | 75%                      |   |
| CA117 COTTINGHAM & BUTLER CLAIMS SERVICES           | 2                              | 1                               | 50%                      | 1   | 1  | 100%                     |   |
| CA160 ESIS  | 3                              | 0                               | 0%                       | 2   | 1  | 50%                      |   |
| CA190 GALLAGHER BASSETT SERVICES                    | 6                              | 4                               | 67%                      | 3   | 3  | 100%                     |   |
| CA300 SEDGWICK CLAIMS MANAGEMENT SERVICES           | 9                              | 9                               | 100%                     | No Filings                                  | No Filings                                   | No Filings               |   |
| TPA Total   | 32                             | 21                              | 66% ▼                    | 10  | 8  | 80%                      | • |
| ZURICH INSURANCE Group Total                        | 71                             | 40                              | 56% ▼                    | 21  | 15   | 71%                      | ▼ |

| Insurance Company  | Total Initial MOPs<br>Filed | Initial MOPs Filed<br>Timely | Compliance<br>Percentage | Total Initial<br>Indemnity NOCs<br>Filed | Initial Indemnity<br>NOCs Filed Timely | Compliance<br>Percentage |
|--|-----------------------------|------------------------------|--------------------------|--|--|--------------------------|
| ACADIA INSURANCE   | MOPs Filed                  | Timely MOPs                  | Compliance               | NOCs Filed                               | Timely NOCs                            | Compliance               |
| CA010 ACADIA INSURANCE   | 26                          | 25                           | 96%                      | 9  | 9                                      | 100%                     |
| Total  | 26                          | 25                           | 96%                      | 9  | 9                                      | 100%                     |
| ACADIA INSURANCE Group Total   | 26                          | 25                           | 96%                      | 9  | 9                                      | 100% 🔺                   |
| ACCIDENT FUND INSURANCE  ACCIDENT FUND INSURANCE                                 | MOPs Filed                  | Timely MOPs                  | Compliance<br>*          | NOCs Filed                               | Timely NOCs                            | Compliance               |
| Total  | *                           | *                            | *                        | *  | *                                      | *                        |
| ACCIDENT FUND INSURANCE TPA Administered Claims CA190 GALLAGHER BASSETT SERVICES | 1                           | 1                            | 100%                     | 1  | 1                                      | 100%                     |
| TPA Total  | 1                           | 1                            | 100%                     | 1  | 1                                      | 100%                     |
| ACCIDENT FUND INSURANCE Group Total  | 1                           | 1                            | 100%                     | 1  | 1                                      | 100%                     |
| ACUITY MUTUAL INSURANCE CA418 ACUITY MUTUAL INSURANCE                            | MOPs Filed<br>No Filings    | Timely MOPs No Filings       | Compliance<br>No Filings | NOCs Filed<br>No Filings                 | Timely NOCs<br>No Filings              | Compliance<br>No Filings |
| Total  | No Filings                  | No Filings                   | No Filings               | No Filings                               | No Filings                             | No Filings               |
| ACUITY MUTUAL INSURANCE Group Total  | No Filings                  | No Filings                   | No Filings               | No Filings                               | No Filings                             | No Filings               |
| AIG INSURANCE CA015 AIG CLAIMS, INC  | MOPs Filed                  | Timely MOPs                  | Compliance               | NOCs Filed<br>No Filings                 | Timely NOCs<br>No Filings              | Compliance<br>No Filings |
| Total  | 1                           | 1                            | 100%                     | No Filings                               | No Filings                             | No Filings               |
| AIG INSURANCE TPA Administered Claims CA040 BROADSPIRE SERVICES                  | No Filings                  | No Filings                   | No Filings               | 1  | 1                                      | 100%                     |
| CA116 CORVEL ENTERPRISE COMP   | 1                           | 1                            | 100%                     | No Filings                               | No Filings                             | No Filings               |
| CA160 ESIS   | 5                           | 0                            | 0%                       | 1  | 0                                      | 0%                       |
| CA190 GALLAGHER BASSETT SERVICES   | 11                          | 9                            | 82%                      | 9  | 8                                      | 89%                      |
| CA204 HELMSMAN MANAGEMENT SERVICES   | 1                           | 1                            | 100%                     | No Filings                               | No Filings                             | No Filings               |
| CA300 SEDGWICK CLAIMS MANAGEMENT SERVICES  | 38                          | 33                           | 87%                      | 18                                       | 18                                     | 100%                     |
| TPA Total  | 56                          | 44                           | 79% ▼                    | 29                                       | 27                                     | 93% 🔺                    |
| AIG INSURANCE Group Total  | 57                          | 45                           | 79%                      | 29                                       | 27                                     | 93% 🔺                    |
| AIM MUTUAL GROUP   | MOPs Filed                  | Timely MOPs                  | Compliance               | NOCs Filed                               | Timely NOCs                            | Compliance               |
| CA472 AIM MUTUAL INSURANCE   | 4                           | 2                            | 50%                      | No Filings                               | No Filings                             | No Filings               |
| CA470 ASSOCIATED EMPLOYERS INSURANCE   | 1                           | 1                            | 100%                     | No Filings                               | No Filings                             | No Filings               |
| Total  | 5                           | 3                            | 60% ▼                    | No Filings                               | No Filings                             | No Filings               |
| AIM MUTUAL GROUP Group Total   | 5                           | 3                            | 60%                      | No Filings                               | No Filings                             | No Filings               |

<sup>▲</sup> Indicates benchmark met or exceeded

<sup>▼</sup> Indicates benchmark not met

| Insurance Company                                | Total Initial MOPs<br>Filed | Initial MOPs Filed<br>Timely | Compliance<br>Percentage | Total Initial<br>Indemnity NOCs<br>Filed | Initial Indemnity<br>NOCs Filed Timely | Compliance<br>Percentage |
|--|-----------------------------|------------------------------|--------------------------|--|--|--------------------------|
| AMERICAN FINANCIAL GROUP                         | MOPs Filed                  | Timely MOPs                  | Compliance               | NOCs Filed                               | Timely NOCs                            | Compliance               |
| CA193 GREAT AMERICAN INSURANCE                   | 1                           | 1                            | 100%                     | No Filings                               | No Filings                             | No Filings               |
| CA267 NATIONAL INTERSTATE INSURANCE COMPANY      | No Filings                  | No Filings                   | No Filings               | 1  | 1                                      | 100%                     |
| Total  | 1                           | 1                            | 100%                     | 1  | 1                                      | 100%                     |
| AMERICAN FINANCIAL Group TPA Administered Claims |                             |                              |                          |  |  |                          |
| CA323 THE AMERICAN EQUITY UNDERWRITERS           | No Filings                  | No Filings                   | No Filings               | No Filings                               | No Filings                             | No Filings               |
| TPA Total  | No Filings                  | No Filings                   | No Filings               | No Filings                               | No Filings                             | No Filings               |
| AMERICAN FINANCIAL Group Group Total             | 1                           | 1                            | 100%                     | 1  | 1                                      | 100%                     |
| AMTRUST INSURANCE                                | MOPs Filed                  | Timely MOPs                  | Compliance               | NOCs Filed                               | Timely NOCs                            | Compliance               |
| CA437 SECURITY NATIONAL INSURANCE                | No Filings                  | No Filings                   | No Filings               | No Filings                               | No Filings                             | No Filings               |
| CA342 TECHNOLOGY INSURANCE                       | No Filings                  | No Filings                   | No Filings               | No Filings                               | No Filings                             | No Filings               |
| CA381 WESCO INSURANCE                            | 1                           | 0                            | 0%                       | No Filings                               | No Filings                             | No Filings               |
| Total  | 1                           | 0                            | 0% ▼                     | No Filings                               | No Filings                             | No Filings               |
| AMTRUST INSURANCE Group Total                    | 1                           | 0                            | 0%                       | No Filings                               | No Filings                             | No Filings               |
| ARCH INSURANCE                                   | MOPs Filed                  | Timely MOPs                  | Compliance               | NOCs Filed                               | Timely NOCs                            | Compliance               |
| ARCH INSURANCE                                   | *                           | *                            | *                        | *  | *                                      | *                        |
| Total  | *                           | *                            | *                        | *  | *                                      | *                        |
| ARCH INSURANCE TPA Administered Claims           |                             |                              |                          |  |  |                          |
| CA040 BROADSPIRE SERVICES                        | 1                           | 0                            | 0%                       | 3  | 3                                      | 100%                     |
| CA116 CORVEL ENTERPRISE COMP                     | 1                           | 1                            | 100%                     | 1  | 1                                      | 100%                     |
| CA117 COTTINGHAM & BUTLER CLAIMS SERVICES        | 2                           | 2                            | 100%                     | No Filings                               | No Filings                             | No Filings               |
| CA190 GALLAGHER BASSETT SERVICES                 | 3                           | 2                            | 67%                      | 3  | 3                                      | 100%                     |
| CA300 SEDGWICK CLAIMS MANAGEMENT SERVICES        | No Filings                  | No Filings                   | No Filings               | No Filings                               | No Filings                             | No Filings               |
| TPA Total  | 7                           | 5                            | 71%                      | 7  | 7                                      | 100%                     |
| ARCH INSURANCE Group Total                       | 7                           | 5                            | 71%                      | 7  | 7                                      | 100%                     |
| BATH IRON WORKS                                  | MOPs Filed                  | Timely MOPs                  | Compliance               | NOCs Filed                               | Timely NOCs                            | Compliance               |
| CA036 BATH IRON WORKS                            | 10                          | 9                            | 90%                      | 3  | 2                                      | 67%                      |
| Total  | 10                          | 9                            | 90%                      | 3  | 2                                      | 67%                      |
| BATH IRON WORKS Group Total                      | 10                          | 9                            | 90% 🔺                    | 3  | 2                                      | 67%                      |
| BENCHMARK INSURANCE                              | MOPs Filed                  | Timely MOPs                  | Compliance               | NOCs Filed                               | Timely NOCs                            | Compliance               |
| CA034 BENCHMARK INSURANCE                        | No Filings                  | No Filings                   | No Filings               | No Filings                               | No Filings                             | No Filings               |
| Total  | No Filings                  | No Filings                   | No Filings               | No Filings                               | No Filings                             | No Filings               |
| BENCHMARK INSURANCE Group Total                  | No Filings                  | No Filings                   | No Filings               | No Filings                               | No Filings                             | No Filings               |

<sup>▲</sup> Indicates benchmark met or exceeded

<sup>▼</sup> Indicates benchmark not met

| Insurance Company   | Total Initial MOPs<br>Filed | Initial MOPs Filed<br>Timely | Compliance<br>Percentage | Total Initial<br>Indemnity NOCs<br>Filed | Initial Indemnity<br>NOCs Filed Timely | Compliance<br>Percentage |
|---|-----------------------------|------------------------------|--------------------------|--|--|--------------------------|
| BERKLEY CASUALTY CO CA485 BERKLEY CASUALTY CO                                       | MOPs Filed<br>No Filings    | Timely MOPs<br>No Filings    | Compliance<br>No Filings | NOCs Filed<br>No Filings                 | Timely NOCs<br>No Filings              | Compliance<br>No Filings |
| Total   | No Filings                  | No Filings                   | No Filings               | No Filings                               | No Filings                             | No Filings               |
| BERKLEY CASUALTY CO Group Total   | No Filings                  | No Filings                   | No Filings               | No Filings                               | No Filings                             | No Filings               |
| BROADSPIRE SERVICES CA040 BROADSPIRE SERVICES                                       | MOPs Filed<br>8             | Timely MOPs                  | Compliance<br>38%        | NOCs Filed<br>17                         | Timely NOCs<br>15                      | Compliance<br>88%        |
| Total   | 8                           | 3                            | 38% ▼                    | 17                                       | 15                                     | 88% ▼                    |
| BROADSPIRE SERVICES Group Total   | 8                           | 3                            | 38% ▼                    | 17                                       | 15                                     | 88% ▼                    |
| CANNON COCHRAN MANAGEMENT SERVICES CA070 CANNON COCHRAN MANAGEMENT SERVICES         | MOPs Filed<br>17            | Timely MOPs<br>10            | Compliance<br>59%        | NOCs Filed<br>18                         | Timely NOCs<br>14                      | Compliance<br>78%        |
| Total   | 17                          | 10                           | 59% ▼                    | 18                                       | 14                                     | 78% ▼                    |
| CANNON COCHRAN MANAGEMENT SERVICES Group Total                                      | 17                          | 10                           | 59% ▼                    | 18                                       | 14                                     | 78% ▼                    |
| CAROLINA CASULTY INSURANCE CAROLINA CASULTY INSURANCE                               | MOPs Filed                  | Timely MOPs                  | Compliance<br>*          | NOCs Filed                               | Timely NOCs                            | Compliance<br>*          |
| Total   | *                           | *                            | *                        | *  | *                                      | *                        |
| CAROLINA CASULTY INSURANCE TPA Administered Claims CA190 GALLAGHER BASSETT SERVICES | No Filings                  | No Filings                   | No Filings               | No Filings                               | No Filings                             | No Filings               |
| TPA Total   | No Filings                  | No Filings                   | No Filings               | No Filings                               | No Filings                             | No Filings               |
| CAROLINA CASULTY INSURANCE Group Total  | No Filings                  | No Filings                   | No Filings               | No Filings                               | No Filings                             | No Filings               |

Initial MOP and Initial Indemnity NOC Filings Fourth Quarter 10/1/2021 - 12/31/2021

| Insurance Company                         | Total Initial MOPs<br>Filed | Initial MOPs Filed<br>Timely | Compliance<br>Percentage | Total Initial<br>Indemnity NOCs<br>Filed | Initial Indemnity<br>NOCs Filed Timely | Compliance<br>Percentage |
|---|-----------------------------|------------------------------|--------------------------|--|--|--------------------------|
| CHUBB INSURANCE                           | MOPs Filed                  | Timely MOPs                  | Compliance               | NOCs Filed                               | Timely NOCs                            | Compliance               |
| ACE AMERICAN INSURANCE COMPANY            | *                           | *                            | *                        | *  | *                                      | *                        |
| ACE INSURANCE                             | *                           | *                            | *                        | *  | *                                      | *                        |
| CA046 CHUBB INSURANCE                     | *                           | *                            | *                        | *  | *                                      | *                        |
| CA090 FEDERAL INSURANCE                   | *                           | *                            | *                        | *  | *                                      | *                        |
| INDEMNITY INS CO OF NORTH AMERICA         | *                           | *                            | *                        | *  | *                                      | *                        |
| CA268 NORTH AMERICAN RISK SERVICES        | *                           | *                            | *                        | *  | *                                      | *                        |
| Total                                     | *                           | *                            | *                        | *  | *                                      | *                        |
| CHUBB INSURANCE TPA Administered Claims   |                             |                              |                          |  |  |                          |
| CA040 BROADSPIRE SERVICES                 | No Filings                  | No Filings                   | No Filings               | 1  | 1                                      | 100%                     |
| CA070 CANNON COCHRAN MANAGEMENT SERVICES  | 1                           | 0                            | 0%                       | 2  | 0                                      | 0%                       |
| CA110 CONSTITUTION STATE SERVICES         | 1                           | 1                            | 100%                     | No Filings                               | No Filings                             | No Filings               |
| CA116 CORVEL ENTERPRISE COMP              | 3                           | 2                            | 67%                      | No Filings                               | No Filings                             | No Filings               |
| CA160 ESIS                                | 12                          | 7                            | 58%                      | 1  | 1                                      | 100%                     |
| CA190 GALLAGHER BASSETT SERVICES          | 9                           | 7                            | 78%                      | 4  | 3                                      | 75%                      |
| CA204 HELMSMAN MANAGEMENT SERVICES        | 1                           | 1                            | 100%                     | No Filings                               | No Filings                             | No Filings               |
| CA300 SEDGWICK CLAIMS MANAGEMENT SERVICES | 12                          | 12                           | 100%                     | 28                                       | 26                                     | 93%                      |
| CA340 YORK RISK SERVICES                  | No Filings                  | No Filings                   | No Filings               | No Filings                               | No Filings                             | No Filings               |
| TPA Total                                 | 39                          | 30                           | <b>77</b> % ▼            | 36                                       | 31                                     | 86%                      |
| CHUBB INSURANCE Group Total               | 39                          | 30                           | 77% 🔻                    | 36                                       | 31                                     | 86%                      |
| CIANBRO CORPORATION                       | MOPs Filed                  | Timely MOPs                  | Compliance               | NOCs Filed                               | Timely NOCs                            | Compliance               |
| CA085 CIANBRO CORPORATION                 | 1                           | 1                            | 100%                     | No Filings                               | No Filings                             | No Filings               |
| Total                                     | 1                           | 1                            | 100%                     | No Filings                               | No Filings                             | No Filings               |
| CIANBRO CORPORATION Group Total           | 1                           | 1                            | 100%                     | No Filings                               | No Filings                             | No Filings               |
| CINCINNATI INSURANCE                      | MOPs Filed                  | Timely MOPs                  | Compliance               | NOCs Filed                               | Timely NOCs                            | Compliance               |
| CA438 CINCINNATI INSURANCE                | No Filings                  | No Filings                   | No Filings               | 2  | 2                                      | 100%                     |
| Total                                     | No Filings                  | No Filings                   | No Filings               | 2  | 2                                      | 100%                     |
| CINCINNATI INSURANCE Group Total          | No Filings                  | No Filings                   | No Filings               | 2  | 2                                      | 100%                     |
| CNA INSURANCE                             | MOPs Filed                  | Timely MOPs                  | Compliance               | NOCs Filed                               | Timely NOCs                            | Compliance               |
| CA083 CNA CLAIMS PLUS                     | 2                           | 1                            | 50%                      | No Filings                               | No Filings                             | No Filings               |
| CA050 CONTINENTAL CASUALTY                | *                           | *                            | *                        | *  | *                                      | *                        |
| CA271 NATIONAL FIRE INSURANCE             | 1                           | 1                            | 100%                     | No Filings                               | No Filings                             | No Filings               |
| CA087 THE CONTINENTAL INSURANCE           | *                           | *                            | *                        | *  | *                                      | *                        |
| Total                                     | 3                           | 2                            | 67%                      | No Filings                               | No Filings                             | No Filings               |
| CNA INSURANCE TPA Administered Claims     |                             |                              |                          |  |  |                          |
| CA040 BROADSPIRE SERVICES                 | No Filings                  | No Filings                   | No Filings               | 1  | 1                                      | 100%                     |
| TPA Total                                 | No Filings                  | No Filings                   | No Filings               | 1  | 1                                      | 100%                     |
| CNA INSURANCE Group Total                 | 3                           | 2                            | 67%                      | 1  | 1                                      | 100%                     |

Maine Workers' Compensation Board

Initial MOP Filing Benchmark: 85% Initial Indemnity NOC Benchmark: 90%

<sup>▲</sup> Indicates benchmark met or exceeded

<sup>▼</sup> Indicates benchmark not met

| Insurance Company  | Total Initial MOPs<br>Filed | Initial MOPs Filed<br>Timely | Compliance<br>Percentage | Total Initial<br>Indemnity NOCs<br>Filed | Initial Indemnity<br>NOCs Filed Timely  | Compliance<br>Percentage               |
|--|-----------------------------|------------------------------|--------------------------|--|---|--|
| CONSTITUTION STATE SERVICES CA110 CONSTITUTION STATE SERVICES                                | MOPs Filed<br>3             | Timely MOPs<br>2             | Compliance<br>67%        | NOCs Filed<br>No Filings                 | Timely NOCs<br>No Filings               | Compliance<br>No Filings               |
| Total  | 3                           | 2                            | 67% ▼                    | No Filings                               | No Filings                              | No Filings                             |
| CONSTITUTION STATE SERVICES Group Total  | 3                           | 2                            | 67%                      | No Filings                               | No Filings                              | No Filings                             |
| CONTINENTAL INDEMNITY CA115 CONTINENTAL INDEMNITY  | MOPs Filed<br>No Filings    | Timely MOPs<br>No Filings    | Compliance<br>No Filings | NOCs Filed<br>No Filings                 | Timely NOCs<br>No Filings               | Compliance<br>No Filings               |
| Total  | No Filings                  | No Filings                   | No Filings               | No Filings                               | No Filings                              | No Filings                             |
| CONTINENTAL INDEMNITY Group Total  | No Filings                  | No Filings                   | No Filings               | No Filings                               | No Filings                              | No Filings                             |
| CORVEL ENTERPRISE COMP  CA116 CORVEL ENTERPRISE COMP  Total                                  | MOPs Filed<br>15<br>15      | Timely MOPs<br>10<br>10      | 67% ▼                    | NOCs Filed                               | Timely NOCs                             | 100% <b>Compliance</b>                 |
| CORVEL ENTERPRISE COMP Group Total   |                             | 10                           | 67%                      | 1  | 1                                       | 100%                                   |
| COTTINGHAM & BUTLER CLAIMS SERVICES  CA117 COTTINGHAM & BUTLER CLAIMS SERVICES  Total        | MOPs Filed<br>3             | Timely MOPs 3 3              | Compliance 100%          | NOCs Filed<br>No Filings<br>No Filings   | Timely NOCs<br>No Filings<br>No Filings | Compliance<br>No Filings<br>No Filings |
| COTTINGHAM & BUTLER CLAIMS SERVICES Group Total  | 3                           | 3                            | 100%                     | No Filings                               | No Filings                              | No Filings                             |
| CROSS INSURANCE CA093 CROSS INSURANCE  | MOPs Filed<br>117           | Timely MOPs<br>113           | Compliance<br>97%        | NOCs Filed<br>109                        | Timely NOCs<br>109                      | Compliance<br>100%                     |
| Total  | 117                         | 113                          | 97%                      | 109                                      | 109                                     | 100%                                   |
| CROSS INSURANCE Group Total  | 117                         | 113                          | 97% 🔺                    | 109                                      | 109                                     | 100%                                   |
| EASTERN ALLIANCE INSURANCE CA141 EASTERN ALLIANCE INSURANCE                                  | MOPs Filed<br>24            | Timely MOPs<br>18            | Compliance 75%           | NOCs Filed                               | Timely NOCs                             | Compliance<br>100%                     |
| Total  | 24                          | 18                           | <b>75%</b> ▼             | 3  | 3                                       | 100%                                   |
| EASTERN ALLIANCE INSURANCE Group Total   | 24                          | 18                           | 75% 🔻                    | 3  | 3                                       | 100% 🔺                                 |
| ELECTRIC INSURANCE CA150 ELECTRIC INSURANCE  | MOPs Filed                  | Timely MOPs                  | Compliance<br>*          | NOCs Filed                               | Timely NOCs                             | Compliance<br>*                        |
| Total  ELECTRIC INSURANCE TPA Administered Claims  CA300 SEDGWICK CLAIMS MANAGEMENT SERVICES | *                           | *                            | * 100%                   | *<br>No Filings                          | *                                       | *<br>No Filings                        |
| CA300 SEDGWICK CLAIMS MANAGEMENT SERVICES  TPA Total   |                             | 2<br><b>2</b>                | 100%                     | No Filings No Filings                    | No Filings No Filings                   | No Filings No Filings                  |
| ELECTRIC INSURANCE Group Total   | _                           | 2                            | 100%                     | No Filings                               | No Filings                              | No Filings                             |
| ELECTRIC INSURANCE Group Total   |                             |                              | 100 /0                   | NO FIIIIIgS                              | NO FIIINGS                              | NO FIIINGS                             |

<sup>▲</sup> Indicates benchmark met or exceeded

<sup>▼</sup> Indicates benchmark not met

| Insurance Company   | Total Initial MOPs<br>Filed | Initial MOPs Filed<br>Timely | Compliance<br>Percentage | Total Initial<br>Indemnity NOCs<br>Filed | Initial Indemnity<br>NOCs Filed Timely | Compliance<br>Percentage |
|---|-----------------------------|------------------------------|--------------------------|--|--|--------------------------|
| EMPLOYERS HOLDING INSURANCE   | MOPs Filed                  | Timely MOPs                  | Compliance               | NOCs Filed                               | Timely NOCs                            | Compliance               |
| CA480 EMPLOYERS ASSURANCE COMPANY   | *                           | *                            | *                        | *  | *                                      | *                        |
| CA481 EMPLOYERS COMPENSATION INSURANCE  | *                           | *                            | *                        | *  | *                                      | *                        |
| CA479 EMPLOYERS PREFERRED INSURANCE   | *                           | *                            | *                        | *  | *                                      | *                        |
| Total   | *                           | *                            | *                        | *  | *                                      | *                        |
| EMPLOYERS HOLDING INSURANCE TPA Administered Claims CA040 BROADSPIRE SERVICES         | 1                           | 1                            | 100%                     | No Filings                               | No Filings                             | No Filings               |
| TPA Total   | 1                           | 1                            | 100%                     | No Filings                               | No Filings                             | No Filings               |
| EMPLOYERS HOLDING INSURANCE Group Total   | 1                           | 1                            | 100% 🔺                   | No Filings                               | No Filings                             | No Filings               |
| ESIS  | MOPs Filed                  | Timely MOPs                  | Compliance               | NOCs Filed                               | Timely NOCs                            | Compliance               |
| CA160 ESIS  | 25                          | 9                            | 36%                      | 2  | 1                                      | 50%                      |
| Total   | 25                          | 9                            | 36% ▼                    | 2  | 1                                      | 50% ▼                    |
| ESIS Group Total  | 25                          | 9                            | 36% ▼                    | 2  | 1                                      | 50% ▼                    |
| EVEREST REINS HOLDINGS GROUP EVEREST REINS HOLDINGS                                   | MOPs Filed                  | Timely MOPs                  | Compliance<br>*          | NOCs Filed                               | Timely NOCs                            | Compliance<br>*          |
| Total   | *                           | *                            | *                        | *  | *                                      | *                        |
| EVEREST REINS HOLDINGS GROUP TPA Administered Claims CA190 GALLAGHER BASSETT SERVICES | No Filings                  | No Filings                   | No Filings               | 1  | 0                                      | 0%                       |
| CA300 SEDGWICK CLAIMS MANAGEMENT SERVICES   | No Filings                  | No Filings                   | No Filings               | 3  | 3                                      | 100%                     |
| TPA Total   |                             | No Filings                   | No Filings               | 4  | 3                                      | 75% 🔻                    |
| EVEREST REINS HOLDINGS GROUP Group Total  | No Filings                  | No Filings                   | No Filings               | 4  | 3                                      | <b>75%</b> ▼             |
| FAIRFAX FINANCIAL GROUP   | MOPs Filed                  | Timely MOPs                  | Compliance               | NOCs Filed                               | Timely NOCs                            | Compliance               |
| CA257 NORTH RIVER INSURANCE   | No Filings                  | No Filings                   | No Filings               | 1  | 1                                      | 100%                     |
| CA375 UNITED STATES FIRE INSURANCE  | *                           | *                            | *                        | *  | *                                      | *                        |
| Total   | No Filings                  | No Filings                   | No Filings               | 1  | 1                                      | 100%                     |
| FAIRFAX FINANCIAL GROUP TPA Administered Claims                                       |                             |                              |                          |  |  |                          |
| CA040 BROADSPIRE SERVICES   | 1                           | 1                            | 100%                     | 2  | 2                                      | 100%                     |
| TPA Total   | 1                           | 1                            | 100%                     | 2  | 2                                      | 100% 🔺                   |
| FAIRFAX FINANCIAL GROUP Group Total   | 1                           | 1                            | 100%                     | 3  | 3                                      | 100%                     |
| FRANKENMUTH INSURANCE   | MOPs Filed                  | Timely MOPs                  | Compliance               | NOCs Filed                               | Timely NOCs                            | Compliance               |
| CA095 FRANKENMUTH INSURANCE   | 1                           | 0                            | 0%                       | No Filings                               | No Filings                             | No Filings               |
| Total   | 1                           | 0                            | 0% ▼                     | No Filings                               | No Filings                             | No Filings               |
| FRANKENMUTH INSURANCE Group Total   | 1                           | 0                            | 0%                       | No Filings                               | No Filings                             | No Filings               |

<sup>▲</sup> Indicates benchmark met or exceeded

<sup>▼</sup> Indicates benchmark not met

| Insurance Company                           | Total Initial MOPs<br>Filed | Initial MOPs Filed<br>Timely | Compliance<br>Percentage | Total Initial<br>Indemnity NOCs<br>Filed | Initial Indemnity<br>NOCs Filed Timely | Compliance<br>Percentage |
|---|-----------------------------|------------------------------|--------------------------|--|--|--------------------------|
| FUTURECOMP                                  | MOPs Filed                  | Timely MOPs                  | Compliance               | NOCs Filed                               | Timely NOCs                            | Compliance               |
| CA175 FUTURECOMP                            | 8                           | 5                            | 63%                      | 11                                       | 11                                     | 100%                     |
| Total                                       | 8                           | 5                            | 63% ▼                    | 11                                       | 11                                     | 100%                     |
| FUTURECOMP Group Total                      | 8                           | 5                            | 63%                      | 11                                       | 11                                     | 100%                     |
| GALLAGHER BASSETT SERVICES                  | MOPs Filed                  | Timely MOPs                  | Compliance               | NOCs Filed                               | Timely NOCs                            | Compliance               |
| CA190 GALLAGHER BASSETT SERVICES            | 52                          | 43                           | 83%                      | 37                                       | 32                                     | 86%                      |
| Total                                       | 52                          | 43                           | 83% 🔻                    | 37                                       | 32                                     | 86% ▼                    |
| GALLAGHER BASSETT SERVICES Group Total      | 52                          | 43                           | 83% 🔻                    | 37                                       | 32                                     | 86% ▼                    |
| GUARD INSURANCE                             | MOPs Filed                  | Timely MOPs                  | Compliance               | NOCs Filed                               | Timely NOCs                            | Compliance               |
| CA019 AMGUARD INSURANCE                     | 1                           | 0                            | 0%                       | No Filings                               | No Filings                             | No Filings               |
| CA140 EASTGUARD INSURANCE                   | 1                           | 1                            | 100%                     | No Filings                               | No Filings                             | No Filings               |
| CA272 NORGUARD INSURANCE                    | 2                           | 1                            | 50%                      | No Filings                               | No Filings                             | No Filings               |
| Total                                       | 4                           | 2                            | 50% ▼                    | No Filings                               | No Filings                             | No Filings               |
| GUARD INSURANCE Group Total                 | 4                           | 2                            | 50% ▼                    | No Filings                               | No Filings                             | No Filings               |
| HANNAFORD BROTHERS                          | MOPs Filed                  | Timely MOPs                  | Compliance               | NOCs Filed                               | Timely NOCs                            | Compliance               |
| CA201 HANNAFORD BROTHERS                    | 21                          | 17                           | 81%                      | 8  | 7                                      | 88%                      |
| Total                                       | 21                          | 17                           | 81% 🔻                    | 8  | 7                                      | 88% ▼                    |
| HANNAFORD BROTHERS Group Total              | 21                          | 17                           | 81% 🔻                    | 8  | 7                                      | 88% ▼                    |
| HANOVER INSURANCE                           | MOPs Filed                  | Timely MOPs                  | Compliance               | NOCs Filed                               | Timely NOCs                            | Compliance               |
| CA048 CITIZENS INSURANCE COMPANY OF AMERICA | 2                           | 1                            | 50%                      | No Filings                               | No Filings                             | No Filings               |
| CA429 HANOVER AMERICAN INSURANCE            | 1                           | 1                            | 100%                     | No Filings                               | No Filings                             | No Filings               |
| CA202 HANOVER INSURANCE                     | *                           | *                            | *                        | *  | *                                      | *                        |
| Total                                       | 3                           | 2                            | 67% ▼                    | No Filings                               | No Filings                             | No Filings               |
| HANOVER INSURANCE Group Total               | 3                           | 2                            | 67%                      | No Filings                               | No Filings                             | No Filings               |

lacktriangle Indicates benchmark met or exceeded

| Insurance Company  | Total Initial MOPs<br>Filed | Initial MOPs Filed<br>Timely | Compliance<br>Percentage | Total Initial<br>Indemnity NOCs<br>Filed | Initial Indemnity<br>NOCs Filed Timely | Compliance<br>Percentage |
|--|-----------------------------|------------------------------|--------------------------|--|--|--------------------------|
| HARTFORD INSURANCE   | MOPs Filed                  | Timely MOPs                  | Compliance               | NOCs Filed                               | Timely NOCs                            | Compliance               |
| CA188 HARTFORD ACCIDENT & INDEMNITY  | 2                           | 1                            | 50%                      | No Filings                               | No Filings                             | No Filings               |
| CA185 HARTFORD CASUALTY INSURANCE  | 1                           | 1                            | 100%                     | 1  | 1                                      | 100%                     |
| CA203 HARTFORD FIRE INSURANCE  | 2                           | 2                            | 100%                     | 3  | 3                                      | 100%                     |
| CA187 HARTFORD UNDERWRITERS INSURANCE  | 6                           | 6                            | 100%                     | No Filings                               | No Filings                             | No Filings               |
| CA288 PROPERTY & CASUALTY INSURANCE COMPANY OF HARTFORD  | 2                           | 2                            | 100%                     | 1  | 1                                      | 100%                     |
| CA296 SENTINEL INSURANCE   | No Filings                  | No Filings                   | No Filings               | 1  | 1                                      | 100%                     |
| CA319 TRUMBULL INSURANCE   | No Filings                  | No Filings                   | No Filings               | 1  | 1                                      | 100%                     |
| CA321 TWIN CITY FIRE INSURANCE   | 2                           | 1                            | 50%                      | No Filings                               | No Filings                             | No Filings               |
| Total  | 15                          | 13                           | 87%                      | 7  | 7                                      | 100%                     |
| HARTFORD INSURANCE TPA Administered Claims CA070 CANNON COCHRAN MANAGEMENT SERVICES CA116 CORVEL ENTERPRISE COMP | No Filings<br>No Filings    | No Filings<br>No Filings     | No Filings<br>No Filings | No Filings<br>No Filings                 | No Filings<br>No Filings               | No Filings<br>No Filings |
| CA190 GALLAGHER BASSETT SERVICES   | No Filings                  | No Filings                   | No Filings               | 1  | 1                                      | 100%                     |
| CA300 SEDGWICK CLAIMS MANAGEMENT SERVICES  | 1                           | 1                            | 100%                     | 1  | 1                                      | 100%                     |
| TPA Total  | 1                           | 1                            | 100%                     | 2  | 2                                      | 100%                     |
| HARTFORD INSURANCE Group Total   | _                           | 14                           | 88%                      | 9  | 9                                      | 100%                     |
|  |                             |                              |                          |  |  |                          |
| HELMSMAN MANAGEMENT SERVICES CA204 HELMSMAN MANAGEMENT SERVICES  | MOPs Filed<br>12            | <b>Timely MOPs</b><br>6      | Compliance 50%           | NOCs Filed<br>32                         | Timely NOCs<br>28                      | Compliance<br>88%        |
| Total  | 12                          | 6                            | 50% ▼                    | 32                                       | 28                                     | 88% ▼                    |
| HELMSMAN MANAGEMENT SERVICES Group Total   | 12                          | 6                            | 50% ▼                    | 32                                       | 28                                     | 88% ▼                    |
| LIBERTY MUTUAL INSURANCE   | MOPs Filed                  | Timely MOPs                  | Compliance               | NOCs Filed                               | Timely NOCs                            | Compliance               |
| CA003 AMERICAN FIRE & CASUALTY INSURANCE   | 2                           | 1                            | 50%                      | No Filings                               | No Filings                             | No Filings               |
| CA380 EMPLOYERS INSURANCE OF WAUSAU  | 1                           | 0                            | 0%                       | No Filings                               | No Filings                             | No Filings               |
| CA210 LIBERTY MUTUAL INSURANCE   | 14                          | 9                            | 64%                      | 24                                       | 20                                     | 83%                      |
| CA406 OHIO CASUALTY INSURANCE  | No Filings                  | No Filings                   | No Filings               | 1  | 0                                      | 0%                       |
| CA407 OHIO SECURITY INSURANCE  | 7                           | 3                            | 43%                      | 1  | 1                                      | 100%                     |
| Total  | 24                          | 13                           | 54% ▼                    | 26                                       | 21                                     | 81% 🔻                    |
| LIBERTY MUTUAL INSURANCE Group Total   | 24                          | 13                           | 54%                      | 26                                       | 21                                     | 81% ▼                    |
| MAINE AUTOMOBILE DEALERS ASSOCIATION   | MOPs Filed                  | Timely MOPs                  | Compliance               | NOCs Filed                               | Timely NOCs                            | Compliance               |
| CA220 MAINE AUTOMOBILE DEALERS ASSOCIATION   | 1                           | 0                            | 0%                       | No Filings                               | No Filings                             | No Filings               |
| Total  | 1                           | 0                            | 0% ▼                     | No Filings                               | No Filings                             | No Filings               |
| MAINE AUTOMOBILE DEALERS ASSOCIATION Group Total   | 1                           | 0                            | 0%                       | No Filings                               | No Filings                             | No Filings               |

Initial MOP and Initial Indemnity NOC Filings Fourth Quarter 10/1/2021 - 12/31/2021

| Insurance Company   | Total Initial MOPs<br>Filed | Initial MOPs Filed<br>Timely | Compliance<br>Percentage | Total Initial<br>Indemnity NOCs<br>Filed | Initial Indemnity<br>NOCs Filed Timely | Compliance<br>Percentage |
|---|-----------------------------|------------------------------|--------------------------|--|--|--------------------------|
| MAINE EMPLOYERS' MUTUAL INSURANCE   | MOPs Filed                  | Timely MOPs                  | Compliance               | NOCs Filed                               | Timely NOCs                            | Compliance               |
| CA260 MAINE EMPLOYERS' MUTUAL INSURANCE                                       | 344                         | 164                          | 48%                      | 351                                      | 314                                    | 89%                      |
| Total   | 344                         | 164                          | 48% ▼                    | 351                                      | 314                                    | 89% ▼                    |
| MAINE EMPLOYERS' MUTUAL INSURANCE Group Total                                 | 344                         | 164                          | 48%                      | 351                                      | 314                                    | 89% ▼                    |
| MAINE HEALTHCARE ASSOCIATION  | MOPs Filed                  | Timely MOPs                  | Compliance               | NOCs Filed                               | Timely NOCs                            | Compliance               |
| CA234 MAINE HEALTHCARE ASSOCIATION  | 11                          | 8                            | 73%                      | 2  | 2                                      | 100%                     |
| Total   | 11                          | 8                            | 73%                      | 2  | 2                                      | 100%                     |
| MAINE HEALTHCARE ASSOCIATION Group Total                                      | 11                          | 8                            | 73% ▼                    | 2  | 2                                      | 100% 🔺                   |
| MAINE MOTOR TRANSPORT ASSOCIATION   | MOPs Filed                  | Timely MOPs                  | Compliance               | NOCs Filed                               | Timely NOCs                            | Compliance               |
| CA230 MAINE MOTOR TRANSPORT ASSOCIATION                                       | 6                           | 5                            | 83%                      | 3  | 3                                      | 100%                     |
| Total   | 6                           | 5                            | 83% 🔻                    | 3  | 3                                      | 100% 🔺                   |
| MAINE MOTOR TRANSPORT ASSOCIATION Group Total                                 | 6                           | 5                            | 83% 🔻                    | 3  | 3                                      | 100% 🔺                   |
| MAINE MUNICIPAL ASSOCIATION   | MOPs Filed                  | Timely MOPs                  | Compliance               | NOCs Filed                               | Timely NOCs                            | Compliance               |
| CA225 MAINE MUNICIPAL ASSOCIATION   | 45                          | 40                           | 89%                      | 153                                      | 151                                    | 99%                      |
| Total   | 45                          | 40                           | 89% 🔺                    | 153                                      | 151                                    | 99% 🔺                    |
| MAINE MUNICIPAL ASSOCIATION Group Total                                       | 45                          | 40                           | 89% 🔺                    | 153                                      | 151                                    | 99% 🔺                    |
| MAINE SCHOOL MANAGEMENT ASSOCIATION CA250 MAINE SCHOOL MANAGEMENT ASSOCIATION | MOPs Filed<br>24            | Timely MOPs<br>24            | Compliance<br>100%       | NOCs Filed                               | Timely NOCs                            | Compliance<br>100%       |
| Total   | 24                          | 24                           | 100%                     | 7  | 7                                      | 100%                     |
| MAINE SCHOOL MANAGEMENT ASSOCIATION Group Total                               | 24                          | 24                           | 100%                     | 7  | 7                                      | 100%                     |
| MARKEL CORP GROUP STATE NATIONAL INSURANCE                                    | MOPs Filed                  | Timely MOPs                  | Compliance               | NOCs Filed                               | Timely NOCs                            | Compliance               |
| Total  MARKEL CORP GROUP TPA Administered Claims                              | *                           | *                            | *                        | *  | *                                      | *                        |
| CA190 GALLAGHER BASSETT SERVICES  | 1                           | 1                            | 100%                     | No Filings                               | No Filings                             | No Filings               |
| TPA Total   | 1                           | 1                            | 100%                     | No Filings                               | No Filings                             | No Filings               |
| MARKEL CORP GROUP Group Total   | 1                           | 1                            | 100%                     | No Filings                               | No Filings                             | No Filings               |
| MATRIX ABSENCE MANAGEMENT CA252 MATRIX ABSENCE MANAGEMENT, INC.               | MOPs Filed                  | Timely MOPs                  | Compliance               | NOCs Filed                               | Timely NOCs                            | Compliance               |
| Total   | 1                           | 0                            | 0%                       | 2  | 0                                      | 0% ▼                     |
| MATRIX ABSENCE MANAGEMENT Group Total   | 1                           | 0                            | 0% 🔻                     | 2  | 0                                      | 0% 🔻                     |
| MEADOWBROOK INSURANCE   | MOPs Filed                  | Timely MOPs                  | Compliance               | NOCs Filed                               | Timely NOCs                            | Compliance               |
| CA255 MEADOWBROOK INSURANCE   | 2                           | 2                            | 100%                     | No Filings                               | No Filings                             | No Filings               |
| Total   | 2                           | 2                            | 100%                     | No Filings                               | No Filings                             | No Filings               |
|   |                             |                              |                          | Ū  |  |                          |

Maine Workers' Compensation Board

Initial MOP Filing Benchmark: 85% Initial Indemnity NOC Benchmark: 90%

<sup>▲</sup> Indicates benchmark met or exceeded

<sup>▼</sup> Indicates benchmark not met

Initial MOP and Initial Indemnity NOC Filings Fourth Quarter 10/1/2021 - 12/31/2021

| Insurance Company  | Total Initial MOPs<br>Filed | Initial MOPs Filed<br>Timely | Compliance<br>Percentage | Total Initial<br>Indemnity NOCs<br>Filed | Initial Indemnity<br>NOCs Filed Timely | Compliance<br>Percentage |
|--|-----------------------------|------------------------------|--------------------------|--|--|--------------------------|
| MITSUI SUMITOMO INS CO OF AMERICA  | MOPs Filed                  | Timely MOPs                  | Compliance               | NOCs Filed                               | Timely NOCs                            | Compliance               |
| MITSUI SUMITOMO INS CO OF AMERICA  | *                           | *                            | *                        | *  | *                                      | *                        |
| Total  | *                           | *                            | *                        | *  | *                                      | *                        |
| MITSUI SUMITOMO INS CO OF AMERICA TPA Administered Claims CA070 CANNON COCHRAN MANAGEMENT SERVICES | No Filings                  | No Filings                   | No Filings               | 1  | 0                                      | 0%                       |
| TPA Total  | No Filings                  | No Filings                   | No Filings               | 1  | 0                                      | 0% ▼                     |
| MITSUI SUMITOMO INS CO OF AMERICA Group Total  | No Filings                  | No Filings                   | No Filings               | 1  | 0                                      | 0%                       |
| NEXT LEVEL ADMINISTRATOR LLC CA433 NEXT LEVEL ADMINISTRATOR LLC                                    | MOPs Filed                  | Timely MOPs                  | Compliance 20%           | NOCs Filed<br>No Filings                 | Timely NOCs<br>No Filings              | Compliance<br>No Filings |
| Total  | 5                           | 1                            | 20%                      | No Filings                               | No Filings                             | No Filings               |
| NEXT LEVEL ADMINISTRATOR LLC Group Total   | 5                           | 1                            | 20%                      | No Filings                               | No Filings                             | No Filings               |
|  |                             | _                            |                          |  |  |                          |
| NGM INSURANCE CA265 NGM INSURANCE  | MOPs Filed                  | Timely MOPs 1                | Compliance<br>100%       | NOCs Filed No Filings                    | Timely NOCs<br>No Filings              | Compliance<br>No Filings |
| Total  | 1                           | 1                            | 100%                     | No Filings                               | No Filings                             | No Filings               |
| NGM INSURANCE Group Total  | 1                           | 1                            | 100%                     | No Filings                               | No Filings                             | No Filings               |
| OLD REPUBLIC INSURANCE   | MOPs Filed                  | Timely MOPs                  | Compliance               | NOCs Filed                               | Timely NOCs                            | Compliance               |
| OLD REPUBLIC GENERAL INSURANCE CORP. OLD REPUBLIC INSURANCE  | *                           | *                            | *                        | *  | *                                      | *                        |
| Total  | *                           | *                            | *                        | *  | *                                      | *                        |
| OLD REPUBLIC INSURANCE TPA Administered Claims   |                             |                              |                          |  |  |                          |
| CA070 CANNON COCHRAN MANAGEMENT SERVICES   | 1                           | 0                            | 0%                       | 4  | 3                                      | 75%                      |
| CA160 ESIS   | 2                           | 0                            | 0%                       | No Filings                               | No Filings                             | No Filings               |
| CA190 GALLAGHER BASSETT SERVICES   | 1                           | 1                            | 100%                     | 3  | 2                                      | 67%                      |
| CA204 HELMSMAN MANAGEMENT SERVICES   | 1                           | 0                            | 0%                       | No Filings                               | No Filings                             | No Filings               |
| CA252 MATRIX ABSENCE MANAGEMENT, INC.  | 1                           | 0                            | 0%                       | 2  | 0                                      | 0%                       |
| CA300 SEDGWICK CLAIMS MANAGEMENT SERVICES  | 3                           | 0                            | 0%                       | No Filings                               | No Filings                             | No Filings               |
| TPA Total  | 9                           | 1                            | 11% 🔻                    | 9  | 5                                      | 56%                      |
| OLD REPUBLIC INSURANCE Group Total   | 9                           | 1                            | 11%                      | 9  | 5                                      | 56%                      |
| PENNSYLVANIA MFG ASSN  | MOPs Filed                  | Timely MOPs                  | Compliance               | NOCs Filed                               | Timely NOCs                            | Compliance               |
| MANUFACTURERS ALLIANCE INSURANCE   | *                           | *                            | *                        | *  | *                                      | *                        |
| PENNSYLVANIA MFG ASSN  | *                           | *                            | *                        | *  | *                                      | *                        |
| PENNSYLVANIA MFG INDEMNITY CO  | *                           | *                            | *                        | *  | *                                      | *                        |
| Total PENNSYLVANIA MFG ASSN TPA Administered Claims  | *                           | *                            | *                        | *  | *                                      | *                        |
| CA190 GALLAGHER BASSETT SERVICES   | No Filings                  | No Filings                   | No Filings               | 3  | 3                                      | 100%                     |
| TPA Total  | No Filings                  | No Filings                   | No Filings               | 3  | 3                                      | 100%                     |
| PENNSYLVANIA MFG ASSN Group Total  | No Filings                  | No Filings                   | No Filings               | 3  | 3                                      | 100%                     |

Maine Workers' Compensation Board

Initial MOP Filing Benchmark: 85% Initial Indemnity NOC Benchmark: 90% ▲ Indicates benchmark met or exceeded

▼ Indicates benchmark not met

| Insurance Company   | Total Initial MOPs<br>Filed | Initial MOPs Filed<br>Timely | Compliance<br>Percentage | Total Initial<br>Indemnity NOCs<br>Filed | Initial Indemnity<br>NOCs Filed Timely | Compliance<br>Percentage |
|---|-----------------------------|------------------------------|--------------------------|--|--|--------------------------|
| PROTECTIVE INSURANCE CA277 PROTECTIVE INSURANCE COMPANY                         | MOPs Filed                  | Timely MOPs                  | Compliance<br>*          | NOCs Filed                               | Timely NOCs                            | Compliance<br>*          |
| Total   | *                           | *                            | *                        | *  | *                                      | *                        |
| PROTECTIVE INSURANCE TPA Administered Claims                                    |                             |                              |                          |  |  |                          |
| CA040 BROADSPIRE SERVICES   | 3                           | 1                            | 33%                      | No Filings                               | No Filings                             | No Filings               |
| TPA Total   | 3                           | 1                            | 33% ▼                    | No Filings                               | No Filings                             | No Filings               |
| PROTECTIVE INSURANCE Group Total  | 3                           | 1                            | 33% 🔻                    | No Filings                               | No Filings                             | No Filings               |
| QBE INSURANCE GROUP   | MOPs Filed                  | Timely MOPs                  | Compliance               | NOCs Filed                               | Timely NOCs                            | Compliance               |
| QBE INSURANCE GROUP   | *                           | *                            | *                        | *  | *                                      | *                        |
| Total   | *                           | *                            | *                        | *  | *                                      | *                        |
| QBE INSURANCE GROUP TPA Administered Claims                                     |                             |                              |                          |  |  |                          |
| CA300 SEDGWICK CLAIMS MANAGEMENT SERVICES                                       | 1                           | 1                            | 100%                     | 1  | 1                                      | 100%                     |
| TPA Total   | 1                           | 1                            | 100%                     | 1  | 1                                      | 100% 🔺                   |
| QBE INSURANCE GROUP Group Total   | 1                           | 1                            | 100%                     | 1  | 1                                      | 100%                     |
| SAFETY NATIONAL CASUALTY CORP   | MOPs Filed                  | Timely MOPs                  | Compliance               | NOCs Filed                               | Timely NOCs                            | Compliance               |
| SAFETY NATIONAL CASUALTY CORP Total   |                             | *                            | *                        | *  | *                                      |                          |
|   |                             |                              |                          |  |  |                          |
| SAFETY NATIONAL CASUALTY CORP TPA Administered Claims CA040 BROADSPIRE SERVICES | No Ellinos                  | No Ellinos                   | No Ellinas               | 4  | 4                                      | 100%                     |
| CA040 BROADSPIRE SERVICES  CA070 CANNON COCHRAN MANAGEMENT SERVICES             | No Filings                  | No Filings                   | No Filings<br>100%       |  | •                                      |                          |
| CA116 CORVEL ENTERPRISE COMP  | 3                           | 1                            | 33%                      | No Filings                               | No Filings                             | No Filings               |
| CA116 CORVEL ENTERPRISE COMP  | 3                           | 1                            | 0%                       | No Filings<br>No Filings                 | No Filings<br>No Filings               | No Filings<br>No Filings |
| CA190 GALLAGHER BASSETT SERVICES  | 3                           | 2                            | 100%                     | No Filings                               | No Filings<br>No Filings               | No Filings               |
| CA300 SEDGWICK CLAIMS MANAGEMENT SERVICES                                       | No Filings                  | No Filings                   | No Filings               | 2  | 2                                      | 100%                     |
| TPA Total   | 8                           | 5                            | 63% <b>▼</b>             | 6  | 6                                      | 100%                     |
|   | -                           | -                            |                          |  | -                                      |                          |
| SAFETY NATIONAL CASUALTY CORP Group Total                                       | 8                           | 5                            | 63%                      | 6  | 6                                      | 100%                     |
| SEDGWICK CLAIMS MANAGEMENT SERVICES   | MOPs Filed                  | Timely MOPs                  | Compliance               | NOCs Filed                               | Timely NOCs                            | Compliance               |
| CA300 SEDGWICK CLAIMS MANAGEMENT SERVICES                                       | 73                          | 64                           | 88%                      | 66                                       | 64                                     | 97%                      |
| Total   | 73                          | 64                           | 88%                      | 66                                       | 64                                     | 97% 🔺                    |
| SEDGWICK CLAIMS MANAGEMENT SERVICES Group Total                                 | 73                          | 64                           | 88%                      | 66                                       | 64                                     | 97%                      |

<sup>▲</sup> Indicates benchmark met or exceeded

<sup>▼</sup> Indicates benchmark not met

| Insurance Company  | Total Initial MOPs<br>Filed | Initial MOPs Filed<br>Timely | Compliance<br>Percentage | Total Initial<br>Indemnity NOCs<br>Filed | Initial Indemnity<br>NOCs Filed Timely | Compliance<br>Percentage |
|--|-----------------------------|------------------------------|--------------------------|--|--|--------------------------|
| SENTRY INSURANCE   | MOPs Filed                  | Timely MOPs                  | Compliance               | NOCs Filed                               | Timely NOCs                            | Compliance               |
| CA207 FLORISTS MUTUAL INSURANCE  | No Filings                  | No Filings                   | No Filings               | No Filings                               | No Filings                             | No Filings               |
| CA426 MIDDLESEX INSURANCE COMPANY  | 1                           | 1                            | 100%                     | No Filings                               | No Filings                             | No Filings               |
| CA402 SENTRY CASUALTY  | 7                           | 7                            | 100%                     | 3  | 3                                      | 100%                     |
| CA305 SENTRY INSURANCE   | 1                           | 1                            | 100%                     | 1  | 1                                      | 100%                     |
| CA308 SENTRY SELECT INSURANCE  | No Filings                  | No Filings                   | No Filings               | No Filings                               | No Filings                             | No Filings               |
| Total  | 9                           | 9                            | 100%                     | 4  | 4                                      | 100%                     |
| SENTRY INSURANCE Group Total   | 9                           | 9                            | 100%                     | 4  | 4                                      | 100%                     |
| STARNET INSURANCE STARNET INSURANCE  | MOPs Filed                  | Timely MOPs *                | Compliance<br>*          | NOCs Filed                               | Timely NOCs                            | Compliance<br>*          |
| Total  | *                           | *                            | *                        | *  | *                                      | *                        |
| STARNET INSURANCE TPA Administered Claims  |                             |                              |                          |  |  |                          |
| CA485 BERKLEY CASUALTY CO  | No Filings                  | No Filings                   | No Filings               | No Filings                               | No Filings                             | No Filings               |
| TPA Total  | No Filings                  | No Filings                   | No Filings               | No Filings                               | No Filings                             | No Filings               |
| STARNET INSURANCE Group Total  | No Filings                  | No Filings                   | No Filings               | No Filings                               | No Filings                             | No Filings               |
| STARR INDEMNITY INSURANCE STARR INDEMNITY INSURANCE  | MOPs Filed                  | Timely MOPs                  | Compliance               | NOCs Filed                               | Timely NOCs                            | Compliance               |
| Total  | *                           | *                            | *                        | *  | *                                      | *                        |
| STARR INDEMNITY INSURANCE TPA Administered Claims  |                             |                              |                          |  |  |                          |
| CA190 GALLAGHER BASSETT SERVICES   | 7                           | 5                            | 71%                      | 4  | 4                                      | 100%                     |
| CA300 SEDGWICK CLAIMS MANAGEMENT SERVICES  | 1                           | 1                            | 100%                     | 3  | 3                                      | 100%                     |
| TPA Total  | 8                           | 6                            | 75%                      | 7  | 7                                      | 100%                     |
| STARR INDEMNITY INSURANCE Group Total  | 8                           | 6                            | 75%                      | 7  | 7                                      | 100%                     |
| STARSTONE NATIONAL INSURANCE STARSTONE NATIONAL INSURANCE                                      | MOPs Filed                  | Timely MOPs                  | Compliance               | NOCs Filed                               | Timely NOCs                            | Compliance               |
| Total  | *                           | *                            | *                        | *  | *                                      | *                        |
| STARSTONE NATIONAL INSURANCE TPA Administered Claims CA117 COTTINGHAM & BUTLER CLAIMS SERVICES | No Filings                  | No Filings                   | No Filings               | No Filings                               | No Filings                             | No Filings               |
| TPA Total  | No Filings                  | No Filings                   | No Filings               | No Filings                               | No Filings                             | No Filings               |
| STARSTONE NATIONAL INSURANCE Group Total   | No Filings                  | No Filings                   | No Filings               | No Filings                               | No Filings                             | No Filings               |
| STATE OF MAINE WORKERS' COMPENSATION TRUST   | MOPs Filed                  |                              | Compliance               | NOCs Filed                               |  |                          |
| CA307 STATE OF MAINE WORKERS' COMPENSATION TRUST   | MOPS FILED<br>35            | Timely MOPs<br>25            | Compliance<br>71%        | 102                                      | Timely NOCs<br>97                      | Compliance<br>95%        |
| Total  | 35                          | 25<br><b>25</b>              | 71% <b>▼</b>             | 102                                      | 97                                     | 95%<br><b>95%</b>        |
|  |                             |                              |                          |  |  | ***                      |
| STATE OF MAINE WORKERS' COMPENSATION TRUST Group Total   | 35                          | 25                           | 71%                      | 102                                      | 97                                     | 95%                      |

Initial MOP and Initial Indemnity NOC Filings Fourth Quarter 10/1/2021 - 12/31/2021

| Insurance Company                                     | Total Initial MOPs<br>Filed | Initial MOPs Filed<br>Timely | Compliance<br>Percentage | Total Initial<br>Indemnity NOCs<br>Filed | Initial Indemnity<br>NOCs Filed Timely | Compliance<br>Percentage |
|---|-----------------------------|------------------------------|--------------------------|--|--|--------------------------|
| SYNERNET  | MOPs Filed                  | Timely MOPs                  | Compliance               | NOCs Filed                               | Timely NOCs                            | Compliance               |
| CA320 SYNERNET  | 95                          | 77                           | 81%                      | 54                                       | 52                                     | 96%                      |
| Total   | 95                          | 77                           | 81% ▼                    | 54                                       | 52                                     | 96%                      |
| SYNERNET Group Total                                  | 95                          | 77                           | 81% 🔻                    | 54                                       | 52                                     | 96%                      |
| THE AMERICAN EQUITY UNDERWRITERS                      | MOPs Filed                  | Timely MOPs                  | Compliance               | NOCs Filed                               | Timely NOCs                            | Compliance               |
| CA323 THE AMERICAN EQUITY UNDERWRITERS                | No Filings                  | No Filings                   | No Filings               | No Filings                               | No Filings                             | No Filings               |
| Total   | No Filings                  | No Filings                   | No Filings               | No Filings                               | No Filings                             | No Filings               |
| THE AMERICAN EQUITY UNDERWRITERS Group Total          | No Filings                  | No Filings                   | No Filings               | No Filings                               | No Filings                             | No Filings               |
| TRAVELERS INSURANCE                                   | MOPs Filed                  | Timely MOPs                  | Compliance               | NOCs Filed                               | Timely NOCs                            | Compliance               |
| CA072 CHARTER OAK FIRE INSURANCE                      | 17                          | 13                           | 76%                      | 4  | 4                                      | 100%                     |
| CA164 FARMINGTON CASUALTY                             | *                           | *                            | *                        | *  | *                                      | *                        |
| CA284 PHOENIX INSURANCE                               | No Filings                  | No Filings                   | No Filings               | 2  | 2                                      | 100%                     |
| CA306 STANDARD FIRE INSURANCE                         | 3                           | 1                            | 33%                      | No Filings                               | No Filings                             | No Filings               |
| CA347 TRAVELERS CASUALTY & SURETY                     | No Filings                  | No Filings                   | No Filings               | No Filings                               | No Filings                             | No Filings               |
| CA348 TRAVELERS CASUALTY INSURANCE COMPANY OF AMERICA | 2                           | 0                            | 0%                       | No Filings                               | No Filings                             | No Filings               |
| CA349 TRAVELERS COMMERCIAL CASUALTY                   | No Filings                  | No Filings                   | No Filings               | No Filings                               | No Filings                             | No Filings               |
| CA346 TRAVELERS INDEMNITY COMPANY OF AMERICA          | 1                           | 1                            | 100%                     | No Filings                               | No Filings                             | No Filings               |
| CA345 TRAVELERS PROPERTY CASUALTY INSURANCE           | 3                           | 2                            | 67%                      | 1  | 1                                      | 100%                     |
| Total TRAVELERS INSURANCE TPA Administered Claims     | 26                          | 17                           | 65% ▼                    | 7  | 7                                      | 100%                     |
| CA300 SEDGWICK CLAIMS MANAGEMENT SERVICES             | No Filings                  | No Filings                   | No Filings               | 1  | 1                                      | 100%                     |
| TPA Total   | No Filings                  | No Filings                   | No Filings               | 1  | 1                                      | 100% 🔺                   |
| TRAVELERS INSURANCE Group Total                       | 26                          | 17                           | 65%                      | 8  | 8                                      | 100%                     |
| TYSON FOODS INC                                       | MOPs Filed                  | Timely MOPs                  | Compliance               | NOCs Filed                               | Timely NOCs                            | Compliance               |
| CA435 TYSON FOODS INC                                 | No Filings                  | No Filings                   | No Filings               | 1  | 1                                      | 100%                     |
| Total   | No Filings                  | No Filings                   | No Filings               | 1  | 1                                      | 100%                     |
| TYSON FOODS INC Group Total                           | No Filings                  | No Filings                   | No Filings               | 1  | 1                                      | 100% 🔺                   |
| UTICA MUTUAL INSURANCE CA324 UTICA MUTUAL INSURANCE   | MOPs Filed                  | Timely MOPs                  | Compliance<br>100%       | NOCs Filed<br>No Filings                 | Timely NOCs<br>No Filings              | Compliance<br>No Filings |
| Total   | 1                           | 1                            | 100%                     | No Filings                               | No Filings                             | No Filings               |
| UTICA MUTUAL INSURANCE Group Total                    | 1                           | 1                            | 100%                     | No Filings                               | No Filings                             | No Filings               |
| VANLINER INSURANCE                                    | MOPs Filed                  | Timely MOPs                  | Compliance               | NOCs Filed                               | Timely NOCs                            | Compliance               |
|   |                             |                              |                          |  |  |                          |
| CA379 VANLINER INSURANCE                              | No Filings                  | No Filings                   | No Filings               | 2  | 2                                      | 100%                     |
| CA379 VANLINER INSURANCE Total                        | No Filings No Filings       | No Filings No Filings        | No Filings No Filings    | 2<br><b>2</b>                            | 2<br><b>2</b>                          | 100%<br><b>100%</b>      |

Maine Workers' Compensation Board
Initial MOP Filing Benchmark: 85%

▼ Indicates benchmark not met

▲ Indicates benchmark met or exceeded

Initial MOP and Initial Indemnity NOC Filings Fourth Quarter 10/1/2021 - 12/31/2021

| Insurance Company                                     | Total Initial MOP | s Initial MOPs Filed<br>Timely | Compliance<br>Percentage | Total Initial<br>Indemnity NOCs<br>Filed | Initial Indemnity<br>NOCs Filed Timely | Compliand<br>Percentag |          |
|---|-------------------|--------------------------------|--------------------------|--|--|------------------------|----------|
| WALMART CLAIMS SERVICES CA100 WALMART CLAIMS SERVICES | MOPs Filed        | Timely MOPs                    | Compliance 71%           | NOCs Filed                               | Timely NOCs                            | Compliand              | e:e      |
| To  |                   | 5                              | 71%                      | 41                                       | 41                                     | 100%                   | <b>A</b> |
| WALMART CLAIMS SERVICES Group To                      | tal 7             | 5                              | 71%                      | 41                                       | 41                                     | 100%                   | lack     |
| XL INSURANCE  |                   |                                |                          |  |  | 100,0                  |          |
| CA384 XL INSURANCE                                    | MOPs Filed        | Timely MOPs *                  | Compliance               | NOCs Filed                               | Timely NOCs                            | Compliand              | e        |
| To  | tal *             | *                              | *                        | *  | *                                      | *                      |          |
| XL INSURANCE TPA Administered Claims                  |                   |                                |                          |  |  |                        |          |
| CA040 BROADSPIRE SERVICES                             | No Filings        | No Filings                     | No Filings               | No Filings                               | No Filings                             | No Filings             |          |
| CA116 CORVEL ENTERPRISE COMP                          | 1                 | 1                              | 100%                     | No Filings                               | No Filings                             | No Filings             |          |
| CA117 COTTINGHAM & BUTLER CLAIMS SERVICES             | No Filings        | No Filings                     | No Filings               | No Filings                               | No Filings                             | No Filings             |          |
| CA160 ESIS  | 1                 | 0                              | 0%                       | No Filings                               | No Filings                             | No Filings             |          |
| CA190 GALLAGHER BASSETT SERVICES                      | 1                 | 1                              | 100%                     | 2  | 2                                      | 100%                   |          |
| CA300 SEDGWICK CLAIMS MANAGEMENT SERVICES             | 3                 | 3                              | 100%                     | 3  | 3                                      | 100%                   |          |
| TPA To  | tal 6             | 5                              | 83% 🔻                    | 5  | 5                                      | 100%                   | <b>A</b> |
| XL INSURANCE Group To                                 | tal 6             | 5                              | 83% 🔻                    | 5  | 5                                      | 100%                   | <b>A</b> |
| YORK RISK SERVICES                                    | MOPs Filed        | Timely MOPs                    | Compliance               | NOCs Filed                               | Timely NOCs                            | Compliano              | :e       |
| CA340 YORK RISK SERVICES                              | No Filings        | No Filings                     | No Filings               | No Filings                               | No Filings                             | No Filings             |          |
| To  | tal No Filings    | No Filings                     | No Filings               | No Filings                               | No Filings                             | No Filings             |          |
| YORK RISK SERVICES Group To                           | tal No Filings    | No Filings                     | No Filings               | No Filings                               | No Filings                             | No Filings             |          |
| ZURICH INSURANCE                                      | MOPs Filed        | Timely MOPs                    | Compliance               | NOCs Filed                               | Timely NOCs                            | Compliano              | :e       |
| CA021 AMERICAN GUARANTEE & LIABILITY                  | *                 | *                              | *                        | *  | *                                      | *                      |          |
| CA022 AMERICAN ZURICH                                 | 8                 | 7                              | 88%                      | 6  | 5                                      | 83%                    |          |
| CA400 ZURICH AMERICAN INSURANCE                       | 3                 | 1                              | 33%                      | 3  | 3                                      | 100%                   |          |
| CA404 ZURICH AMERICAN INSURANCE COMPANY OF ILLINOIS   | . 3               | No Filings                     | No Filings               | No Filings                               | No Filings                             | No Filings             |          |
| То  | tal 11            | 8                              | 73% ▼                    | 9  | 8                                      | 89%                    | •        |
| ZURICH INSURANCE TPA Administered Claims              |                   |                                |                          |  |  |                        |          |
| CA040 BROADSPIRE SERVICES                             | No Filings        | No Filings                     | No Filings               | 1  | 0                                      | 0%                     |          |
| CA116 CORVEL ENTERPRISE COMP                          | 4                 | 2                              | 50%                      | No Filings                               | No Filings                             | No Filings             |          |
| CA117 COTTINGHAM & BUTLER CLAIMS SERVICES             | 1                 | 1                              | 100%                     | No Filings                               | No Filings                             | No Filings             |          |
| CA160 ESIS  | 2                 | 1                              | 50%                      | No Filings                               | No Filings                             | No Filings             |          |
| CA190 GALLAGHER BASSETT SERVICES                      | 3                 | 3                              | 100%                     | 2  | 2                                      | 100%                   |          |
| CA300 SEDGWICK CLAIMS MANAGEMENT SERVICES             | No Filings        | No Filings                     | No Filings               | No Filings                               | No Filings                             | No Filings             |          |
| TPA To  |                   | 7                              | 70% ▼                    | 3  | 2                                      | 67%                    | •        |
| ZURICH INSURANCE Group To                             | tal 21            | 15                             | 71%                      | 12                                       | 10                                     | 83%                    | ▼        |

<sup>▲</sup> Indicates benchmark met or exceeded

<sup>▼</sup> Indicates benchmark not met

Wage Statements and Fringe Benefit Forms Fourth Quarter 10/1/2021 - 12/31/2021

| Insurance Company   | Total Wage<br>Statement(s) Due | Wage<br>Statement(s)<br>Filed Timely | Compliance<br>Percentage | Total Fringe<br>Benefit Form(s)<br>Due | Fringe Benefit<br>Form(s) Filed<br>Timely | Complia<br>Percenta |          |
|---|--------------------------------|--------------------------------------|--------------------------|--|---|---------------------|----------|
| ACADIA INSURANCE CA010 ACADIA INSURANCE                         | Wage(s) Due<br>34              | Timely Wage(s)                       | Compliance<br>85%        | Fringe(s) Due<br>34                    | Timely Fringe(s)<br>29                    | Complia<br>85%      | nce      |
| Tota  | I 34                           | 29                                   | 85%                      | 34                                     | 29  | 85%                 | <b>A</b> |
| ACADIA INSURANCE Group Tota                                     | I 34                           | 29                                   | 85%                      | 34                                     | 29  | 85%                 | _        |
| ACCIDENT FUND INSURANCE  ACCIDENT FUND INSURANCE                | Wage(s) Due                    | Timely Wage(s)                       | Compliance               | Fringe(s) Due                          | Timely Fringe(s)                          | Complia<br>*        | nce      |
| Tota ACCIDENT FUND INSURANCE TPA Administered Claims            | *                              | *                                    | *                        | *                                      | *   | *                   |          |
| CA190 GALLAGHER BASSETT SERVICES                                | 2                              | 0                                    | 0%                       | 2                                      | 1   | 50%                 |          |
| TPA Tota  | 1 2                            | 0                                    | 0% ▼                     | 2                                      | 1   | 50%                 | •        |
| ACCIDENT FUND INSURANCE Group Total                             | 1 2                            | 0                                    | 0% ▼                     | 2                                      | 1   | 50%                 | •        |
| AIG INSURANCE<br>CA015 AIG CLAIMS, INC                          | Wage(s) Due                    | Timely Wage(s)                       | Compliance<br>100%       | Fringe(s) Due                          | Timely Fringe(s)                          | Complia<br>100%     | nce      |
| Tota  | I 1                            | 1                                    | 100%                     | 1                                      | 1   | 100%                | <b>A</b> |
| AIG INSURANCE TPA Administered Claims CA040 BROADSPIRE SERVICES | 2                              | 1                                    | 50%                      | 2                                      | 1   | 50%                 |          |
| CA116 CORVEL ENTERPRISE COMP                                    | 1                              | 0                                    | 0%                       | 1                                      | 0   | 0%                  |          |
| CA160 ESIS  | 6                              | 2                                    | 33%                      | 6                                      | 1   | 17%                 |          |
| CA190 GALLAGHER BASSETT SERVICES                                | 24                             | 20                                   | 83%                      | 24                                     | 21  | 88%                 |          |
| CA204 HELMSMAN MANAGEMENT SERVICES                              | 1                              | 0                                    | 0%                       | 1                                      | 0   | 0%                  |          |
| CA300 SEDGWICK CLAIMS MANAGEMENT SERVICES                       | 59                             | 54                                   | 92%                      | 59                                     | 53  | 90%                 |          |
| TPA Tota  | I 93                           | 77                                   | 83%                      | 93                                     | 76  | 82%                 | _        |
| AIG INSURANCE Group Tota  | 94                             | 78                                   | 83%                      | 94                                     | 77  | 82%                 | <b>A</b> |
| AIM MUTUAL GROUP CA472 AIM MUTUAL INSURANCE                     | Wage(s) Due                    | Timely Wage(s)                       | Compliance 33%           | Fringe(s) Due                          | Timely Fringe(s)                          | Complia<br>33%      | nce      |
| CA470 ASSOCIATED EMPLOYERS INSURANCE                            | 1                              | 0                                    | 0%                       | 1                                      | 0   | 0%                  |          |
| Tota  | 1 4                            | 1                                    | 25% ▼                    | 4                                      | 1   | 25%                 | •        |
| AIM MUTUAL GROUP Group Tota                                     | 1 4                            | 1                                    | 25% ▼                    | 4                                      | 1   | 25%                 | •        |
| AMERICAN FINANCIAL GROUP CA193 GREAT AMERICAN INSURANCE         | Wage(s) Due                    | Timely Wage(s)                       | Compliance<br>0%         | Fringe(s) Due                          | Timely Fringe(s)                          | Complia<br>0%       | nce      |
| CA267 NATIONAL INTERSTATE INSURANCE COMPANY                     | *                              | *                                    | *                        | *                                      | *   | *                   |          |
| Tota  AMERICAN FINANCIAL GROUP TPA Administered Claims          | 1                              | 0                                    | 0% ▼                     | 1                                      | 0   | 0%                  | •        |
| CA323 THE AMERICAN EQUITY UNDERWRITERS                          | 1                              | 0                                    | 0%                       | 1                                      | 0   | 0%                  |          |
| TPA Tota  | 1 1                            | 0                                    | 0% ▼                     | 1                                      | 0   | 0%                  | •        |
| AMERICAN FINANCIAL GROUP Group Tota                             | 1 2                            | 0                                    | 0% 🔻                     | 2                                      | 0   | 0%                  | _        |

Maine Workers' Compensation Board

<sup>\*</sup> Indicates no claims activity

<sup>▲</sup> Indicates benchmark met or exceeded

<sup>▼</sup> Indicates benchmark not met

Wage Statements and Fringe Benefit Forms Fourth Quarter 10/1/2021 - 12/31/2021

| Insurance Company   | Total Wage<br>Statement(s) Due | Wage<br>Statement(s)<br>Filed Timely | Compliance<br>Percentage | Total Fringe<br>Benefit Form(s)<br>Due | Fringe Benefit<br>Form(s) Filed<br>Timely | Compliand<br>Percentag |          |
|---|--------------------------------|--------------------------------------|--------------------------|--|---|------------------------|----------|
| AMTRUST INSURANCE   | Wage(s) Due                    | Timely Wage(s)                       | Compliance               | Fringe(s) Due                          | Timely Fringe(s)                          | Compliand              | e:e      |
| CA437 SECURITY NATIONAL INSURANCE   | *                              | *                                    | *                        | *                                      | *   | *                      |          |
| CA342 TECHNOLOGY INSURANCE  | 2                              | 0                                    | 0%                       | 2                                      | 0   | 0%                     |          |
| CA381 WESCO INSURANCE   | 1                              | 0                                    | 0%                       | 1                                      | 0   | 0%                     |          |
| Total   | 3                              | 0                                    | 0% ▼                     | 3                                      | 0   | 0%                     | •        |
| AMTRUST INSURANCE Group Total   | 3                              | 0                                    | 0% 🔻                     | 3                                      | 0   | 0%                     | •        |
| ARCH INSURANCE ARCH INSURANCE   | Wage(s) Due                    | Timely Wage(s)                       | Compliance<br>*          | Fringe(s) Due                          | Timely Fringe(s)                          | Compliand              | е        |
| Total   | *                              | *                                    | *                        | *                                      | *   | *                      |          |
| ARCH INSURANCE TPA Administered Claims CA040 BROADSPIRE SERVICES                    | 5                              | 5                                    | 100%                     | 5                                      | 5   | 100%                   |          |
| CA116 CORVEL ENTERPRISE COMP  | 4                              | 2                                    | 50%                      | 4                                      | 2   | 50%                    |          |
| CA117 COTTINGHAM & BUTLER CLAIMS SERVICES   | 3                              | 3                                    | 100%                     | 3                                      | 3   | 100%                   |          |
| CA190 GALLAGHER BASSETT SERVICES  | 3                              | 3                                    | 100%                     | 3                                      | 3   | 100%                   |          |
| TPA Total   | 15                             | 13                                   | 87%                      | 15                                     | 13  | 87%                    | <b>A</b> |
| ARCH INSURANCE Group Total  | 15                             | 13                                   | 87% ▲                    | 15                                     | 13  | 87%                    | •        |
| BATH IRON WORKS   | Wage(s) Due                    | Timely Wage(s)                       | Compliance               | Fringe(s) Due                          | Timely Fringe(s)                          | Compliano              | :e       |
| CA036 BATH IRON WORKS   | 11                             | 9                                    | 82%                      | 11                                     | 9   | 82%                    |          |
| Total   | 11                             | 9                                    | 82%                      | 11                                     | 9   | 82%                    | •        |
| BATH IRON WORKS Group Total   | 11                             | 9                                    | 82%                      | 11                                     | 9   | 82%                    | •        |
| BROADSPIRE SERVICES   | Wage(s) Due                    | Timely Wage(s)                       | Compliance               | Fringe(s) Due                          | Timely Fringe(s)                          | Compliano              | e:e      |
| CA040 BROADSPIRE SERVICES   | 27                             | 22                                   | 81%                      | 27                                     | 22  | 81%                    |          |
| Total   | 27                             | 22                                   | 81%                      | 27                                     | 22  | 81%                    | •        |
| BROADSPIRE SERVICES Group Total   | 27                             | 22                                   | 81% 🔺                    | 27                                     | 22  | 81%                    | •        |
| CANNON COCHRAN MANAGEMENT SERVICES CA070 CANNON COCHRAN MANAGEMENT SERVICES         | Wage(s) Due                    | Timely Wage(s)                       | Compliance               | Fringe(s) Due                          | Timely Fringe(s)                          | Compliand              | e:       |
| Total   | 43                             | 33                                   | 77%                      | 43                                     | 33  | 77%                    | <b>A</b> |
| CANNON COCHRAN MANAGEMENT SERVICES Group Total                                      | 43                             | 33                                   | 77% 🔺                    | 43                                     | 33  | 77%                    | •        |
| CAROLINA CASULTY INSURANCE CAROLINA CASULTY INSURANCE                               | Wage(s) Due                    | Timely Wage(s)                       | Compliance               | Fringe(s) Due                          | Timely Fringe(s)                          | Compliand<br>*         | e:       |
| Total   | *                              | *                                    | *                        | *                                      | *   | *                      |          |
| CAROLINA CASULTY INSURANCE TPA Administered Claims CA190 GALLAGHER BASSETT SERVICES | 2                              | 0                                    | 0%                       | 2                                      | 0   | 0%                     |          |
| TPA Total   | 2                              | 0                                    | 0%                       | 2                                      | 0   | 0%                     | _        |
| CAROLINA CASULTY INSURANCE Group Total  | 2                              | 0                                    | 0% 🔻                     | 2                                      | 0   | 0%                     | Ť        |
| CARULINA CASULT I INSURANCE Group Total   |                                | U                                    | U /0                     |  | U   | U%                     |          |

Maine Workers' Compensation Board

<sup>\*</sup> Indicates no claims activity

<sup>▲</sup> Indicates benchmark met or exceeded

<sup>▼</sup> Indicates benchmark not met

| Insurance Company                         | Total Wage<br>Statement(s) Due | Wage<br>Statement(s)<br>Filed Timely | Compliance<br>Percentage | Total Fringe<br>Benefit Form(s)<br>Due | Fringe Benefit<br>Form(s) Filed<br>Timely | Complian<br>Percenta |     |
|---|--------------------------------|--------------------------------------|--------------------------|--|---|----------------------|-----|
| CHUBB INSURANCE                           | Wage(s) Due                    | Timely Wage(s)                       | Compliance               | Fringe(s) Due                          | Timely Fringe(s)                          | Compliar             | nce |
| ACE AMERICAN INSURANCE COMPANY            | *                              | *                                    | *                        | *                                      | *   | *                    |     |
| ACE INSURANCE                             | *                              | *                                    | *                        | *                                      | *   | *                    |     |
| CA046 CHUBB INSURANCE                     | *                              | *                                    | *                        | *                                      | *   | *                    |     |
| CA090 FEDERAL INSURANCE                   | *                              | *                                    | *                        | *                                      | *   | *                    |     |
| INDEMNITY INS CO OF NORTH AMERICA         | *                              | *                                    | *                        | *                                      | *   | *                    |     |
| CA268 NORTH AMERICAN RISK SERVICES        | *                              | *                                    | *                        | *                                      | *   | *                    |     |
| PACIFIC INDEMNITY CO                      | *                              | *                                    | *                        | *                                      | *   | *                    |     |
| Total                                     | *                              | *                                    | *                        | *                                      | *   | *                    |     |
| CHUBB INSURANCE TPA Administered Claims   |                                |                                      |                          |  |   |                      |     |
| CA040 BROADSPIRE SERVICES                 | 1                              | 0                                    | 0%                       | 1                                      | 0   | 0%                   |     |
| CA070 CANNON COCHRAN MANAGEMENT SERVICES  | 2                              | 1                                    | 50%                      | 2                                      | 1   | 50%                  |     |
| CA110 CONSTITUTION STATE SERVICES         | 2                              | 1                                    | 50%                      | 2                                      | 1   | 50%                  |     |
| CA116 CORVEL ENTERPRISE COMP              | 5                              | 3                                    | 60%                      | 5                                      | 3   | 60%                  |     |
| CA160 ESIS                                | 9                              | 4                                    | 44%                      | 9                                      | 3   | 33%                  |     |
| CA190 GALLAGHER BASSETT SERVICES          | 17                             | 13                                   | 76%                      | 17                                     | 13  | 76%                  |     |
| CA204 HELMSMAN MANAGEMENT SERVICES        | 1                              | 1                                    | 100%                     | 1                                      | 1   | 100%                 |     |
| CA300 SEDGWICK CLAIMS MANAGEMENT SERVICES | 54                             | 49                                   | 91%                      | 54                                     | 52  | 96%                  |     |
| CA340 YORK RISK SERVICES                  | 1                              | 0                                    | 0%                       | 1                                      | 0   | 0%                   |     |
| TPA Total                                 | 92                             | 72                                   | 78% ▲                    | 92                                     | 74  | 80%                  | 4   |
| CHUBB INSURANCE Group Total               | 92                             | 72                                   | 78% ▲                    | 92                                     | 74  | 80%                  | _   |
| CIANBRO CORPORATION                       | Wage(s) Due                    | Timely Wage(s)                       | Compliance               | Fringe(s) Due                          | Timely Fringe(s)                          | Compliar             | nce |
| CA085 CIANBRO CORPORATION                 | 1                              | 1                                    | 100%                     | 1                                      | 1   | 100%                 |     |
| Total                                     | 1                              | 1                                    | 100%                     | 1                                      | 1   | 100%                 | -   |
| CIANBRO CORPORATION Group Total           | 1                              | 1                                    | 100% 🔺                   | 1                                      | 1   | 100%                 |     |
| CINCINNATI INSURANCE                      | Wage(s) Due                    | Timely Wage(s)                       | Compliance               | Fringe(s) Due                          | Timely Fringe(s)                          | Compliar             | nce |
| CA438 CINCINNATI INSURANCE                | 2                              | 1                                    | 50%                      | 2                                      | 0   | 0%                   |     |
| Total                                     | 2                              | 1                                    | 50% ▼                    | 2                                      | 0   | 0%                   |     |
| CINCINNATI INSURANCE Group Total          | 2                              | 1                                    | 50%                      | 2                                      | 0   | 0%                   | ٠,  |

Maine Workers' Compensation Board

Wage Statement Filing Benchmark: 75% Fringe Benefit Form Filing Benchmark: 75%

<sup>\*</sup> Indicates no claims activity

<sup>▲</sup> Indicates benchmark met or exceeded

| Insurance Company   | Total Wage<br>Statement(s) Due | Wage<br>Statement(s)<br>Filed Timely | Compliance<br>Percentage | Total Fringe<br>Benefit Form(s)<br>Due | Fringe Benefit<br>Form(s) Filed<br>Timely | Compliar<br>Percenta |          |
|---|--------------------------------|--------------------------------------|--------------------------|--|---|----------------------|----------|
| CNA INSURANCE   | Wage(s) Due                    | Timely Wage(s)                       | Compliance               | Fringe(s) Due                          | Timely Fringe(s)                          | Complia              | nce      |
| CA083 CNA CLAIMS PLUS   | 3                              | 2                                    | 67%                      | 3                                      | 2   | 67%                  |          |
| CA050 CONTINENTAL CASUALTY  | *                              | *                                    | *                        | *                                      | *   | *                    |          |
| CA271 NATIONAL FIRE INSURANCE   | 1                              | 1                                    | 100%                     | 1                                      | 1   | 100%                 |          |
| CA087 THE CONTINENTAL INSURANCE   | *                              | *                                    | *                        | *                                      | *   | *                    |          |
| Total   | 4                              | 3                                    | 75%                      | 4                                      | 3   | 75%                  | ▼        |
| CNA INSURANCE TPA Administered Claims   |                                |                                      |                          |  |   |                      |          |
| CA190 GALLAGHER BASSETT SERVICES  | 1                              | 1                                    | 100%                     | 1                                      | 1   | 100%                 |          |
| TPA Total   | 1                              | 1                                    | 100%                     | 1                                      | 1   | 100%                 | <b>A</b> |
| CNA INSURANCE Group Total   | 5                              | 4                                    | 80%                      | 5                                      | 4   | 80%                  |          |
|   |                                |                                      |                          |  |   |                      |          |
| CONSTITUTION STATE SERVICES   | Wage(s) Due                    | Timely Wage(s)                       | Compliance               | Fringe(s) Due                          | Timely Fringe(s)                          | Complia              | nce      |
| CA110 CONSTITUTION STATE SERVICES   | 3                              | 2                                    | 67%                      | 3                                      | 2   | 67%                  |          |
| Total   | 3                              | 2                                    | 67% ▼                    | 3                                      | 2   | 67%                  | ▼        |
| CONSTITUTION STATE SERVICES Group Total                                       | 3                              | 2                                    | 67%                      | 3                                      | 2   | 67%                  | ▼        |
| CORVEL ENTERPRISE COMP CA116 CORVEL ENTERPRISE COMP                           | Wage(s) Due                    | Timely Wage(s)                       | Compliance<br>69%        | Fringe(s) Due                          | Timely Fringe(s)                          | Complia<br>63%       | nce      |
| Total   | 35                             | 24                                   | 69% ▼                    | 35                                     | 22  | 63%                  | ▼        |
| CORVEL ENTERPRISE COMP Group Total  | 35                             | 24                                   | 69%                      | 35                                     | 22  | 63%                  | _        |
| COTTINGHAM & BUTLER CLAIMS SERVICES CA117 COTTINGHAM & BUTLER CLAIMS SERVICES | Wage(s) Due                    | Timely Wage(s)                       | Compliance               | Fringe(s) Due                          | Timely Fringe(s)                          | Complia<br>100%      | nce      |
| Total   | 3                              | 3                                    | 100%                     | 3                                      | 3   | 100%                 | <b>A</b> |
| COTTINGHAM & BUTLER CLAIMS SERVICES Group Total                               | 3                              | 3                                    | 100%                     | 3                                      | 3   | 100%                 | <b>A</b> |
| CROSS INSURANCE   | Wage(s) Due                    | Timely Wage(s)                       | Compliance               | Fringe(s) Due                          | Timely Fringe(s)                          | Complia              | nce      |
| CA093 CROSS INSURANCE   | 331                            | 307                                  | 93%                      | 331                                    | 305                                       | 92%                  |          |
| Total   | 331                            | 307                                  | 93%                      | 331                                    | 305                                       | 92%                  | <b>A</b> |
| CROSS INSURANCE Group Total   | 331                            | 307                                  | 93% 🔺                    | 331                                    | 305                                       | 92%                  | •        |
| EASTERN ALLIANCE INSURANCE CA141 EASTERN ALLIANCE INSURANCE                   | Wage(s) Due                    | Timely Wage(s)                       | Compliance<br>75%        | Fringe(s) Due                          | Timely Fringe(s)                          | Complia<br>72%       | nce      |
| Total   | 36                             | 27                                   | 75%                      | 36                                     | 26  | 72%                  | _        |
| EASTERN ALLIANCE INSURANCE Group Total  | 36                             | 27                                   | <b>75%</b>               | 36                                     | 26  | 72%                  | _        |

Maine Workers' Compensation Board

Wage Statement Filing Benchmark: 75% Fringe Benefit Form Filing Benchmark: 75%

<sup>\*</sup> Indicates no claims activity

<sup>▲</sup> Indicates benchmark met or exceeded

Wage Statements and Fringe Benefit Forms Fourth Quarter 10/1/2021 - 12/31/2021

| Insurance Company  | Total Wage<br>Statement(s) Due | Wage<br>Statement(s)<br>Filed Timely | Compliance<br>Percentage | Total Fringe<br>Benefit Form(s)<br>Due | Fringe Benefit<br>Form(s) Filed<br>Timely | Compliance<br>Percentage |
|--|--------------------------------|--------------------------------------|--------------------------|--|---|--------------------------|
| ELECTRIC INSURANCE   | Wage(s) Due                    | Timely Wage(s)                       | Compliance               | Fringe(s) Due                          | Timely Fringe(s)                          | Compliance               |
| CA150 ELECTRIC INSURANCE   | *                              | *                                    | *                        | *                                      | *   | *                        |
| Total  | *                              | *                                    | *                        | *                                      | *   | *                        |
| ELECTRIC INSURANCE TPA Administered Claims CA300 SEDGWICK CLAIMS MANAGEMENT SERVICES | 4                              | 4                                    | 100%                     | 4                                      | 4   | 100%                     |
| TPA Total  | 4                              | 4                                    | 100%                     | 4                                      | 4   | 100%                     |
| ELECTRIC INSURANCE Group Total   | 4                              | 4                                    | 100%                     | 4                                      | 4   | 100%                     |
| EMPLOYERS HOLDING INSURANCE  | Waga(a) Dua                    | Timely Wage(s)                       | Compliance               | Frings(s) Due                          | Timely Frings(s)                          |                          |
| CA480 EMPLOYERS ASSURANCE COMPANY  | Wage(s) Due                    | * *                                  | Compliance<br>*          | Fringe(s) Due                          | Timely Fringe(s) *                        | Compliance<br>*          |
| CA481 EMPLOYERS COMPENSATION INSURANCE   | *                              | *                                    | *                        | *                                      | *   | *                        |
| CA479 EMPLOYERS PREFERRED INSURANCE  | *                              | *                                    | *                        | *                                      | *   | *                        |
| Total  | *                              | *                                    | *                        | *                                      | *   | *                        |
| EMPLOYERS HOLDING INSURANCE TPA Administered Claims                                  |                                |                                      |                          |  |   |                          |
| CA040 BROADSPIRE SERVICES  | 2                              | 2                                    | 100%                     | 2                                      | 2   | 100%                     |
| TPA Total  | 2                              | 2                                    | 100%                     | 2                                      | 2   | 100% 🔺                   |
| EMPLOYERS HOLDING INSURANCE Group Total  | 2                              | 2                                    | 100%                     | 2                                      | 2   | 100%                     |
| ESIS   | Wage(s) Due                    | Timely Wage(s)                       | Compliance               | Fringe(s) Due                          | Timely Fringe(s)                          | Compliance               |
| CA160 ESIS   | 22                             | 8                                    | 36%                      | 22                                     | 5   | 23%                      |
| Total  | 22                             | 8                                    | 36% ▼                    | 22                                     | 5   | 23% 🔻                    |
| ESIS Group Total   | 22                             | 8                                    | 36% ▼                    | 22                                     | 5   | 23% 🔻                    |
| EVEREST REINS HOLDINGS GROUP  EVEREST REINS HOLDINGS                                 | Wage(s) Due                    | Timely Wage(s)                       | Compliance               | Fringe(s) Due                          | Timely Fringe(s)                          | Compliance<br>*          |
| Total  | *                              | *                                    | *                        | *                                      | *   | *                        |
| EVEREST REINS HOLDINGS GROUP TPA Administered Claims                                 |                                |                                      |                          |  |   |                          |
| CA190 GALLAGHER BASSETT SERVICES   | 1                              | 1                                    | 100%                     | 1                                      | 1   | 100%                     |
| CA300 SEDGWICK CLAIMS MANAGEMENT SERVICES  | 2                              | 2                                    | 100%                     | 2                                      | 2   | 100%                     |
| TPA Total  | 3                              | 3                                    | 100%                     | 3                                      | 3   | 100%                     |
| EVEREST REINS HOLDINGS GROUP Group Total   | 3                              | 3                                    | 100%                     | 3                                      | 3   | 100%                     |
| FAIRFAX FINANCIAL GROUP  | Wage(s) Due                    | Timely Wage(s)                       | Compliance               | Fringe(s) Due                          | Timely Fringe(s)                          | Compliance               |
| CA257 NORTH RIVER INSURANCE  | 1                              | 0                                    | 0%                       | 1                                      | 0   | 0%                       |
| CA375 UNITED STATES FIRE INSURANCE  Total  | 1                              | 0                                    | 0% ▼                     | 1                                      | 0   | 0% ▼                     |
| FAIRFAX FINANCIAL GROUP TPA Administered Claims                                      | '                              | U                                    | U /0 V                   | '                                      | U   | U /0 V                   |
| CA040 BROADSPIRE SERVICES  | 2                              | 2                                    | 100%                     | 2                                      | 2   | 100%                     |
| TPA Total  | 2                              | 2                                    | 100%                     | 2                                      | 2   | 100%                     |
| FAIRFAX FINANCIAL GROUP Group Total  | 3                              | 2                                    | 67%                      | 3                                      | 2   | 67% ▼                    |
| I AIN AX I IIIAI OIAE ONOOI GIOUP IOUI   |                                |                                      | V. /V                    |  |   | <b>0170</b> ₹            |

Maine Workers' Compensation Board

<sup>\*</sup> Indicates no claims activity

<sup>▲</sup> Indicates benchmark met or exceeded

<sup>▼</sup> Indicates benchmark not met

Wage Statements and Fringe Benefit Forms Fourth Quarter 10/1/2021 - 12/31/2021

| Insurance Company   | Total Wage<br>Statement(s) Due | Wage<br>Statement(s)<br>Filed Timely | Compliance<br>Percentage | Total Fringe<br>Benefit Form(s)<br>Due | Fringe Benefit<br>Form(s) Filed<br>Timely | Compliance<br>Percentage |
|---|--------------------------------|--------------------------------------|--------------------------|--|---|--------------------------|
| FEDERATED MUTUAL INSURANCE                                  | Wage(s) Due                    | Timely Wage(s)                       | Compliance               | Fringe(s) Due                          | Timely Fringe(s)                          | Compliance               |
| CA091 FEDERATED MUTUAL INSURANCE                            | 1                              | 1                                    | 100%                     | 1                                      | 1   | 100%                     |
| CA439 FEDERATED RESERVE                                     | *                              | *                                    | *                        | *                                      | *   | *                        |
| CA092 FEDERATED SERVICE INSURANCE                           | *                              | *                                    | *                        | *                                      | *   | *                        |
| Total   | 1                              | 1                                    | 100%                     | 1                                      | 1   | 100%                     |
| FEDERATED MUTUAL INSURANCE Group Total                      | 1                              | 1                                    | 100%                     | 1                                      | 1   | 100% 🔺                   |
| FRANKENMUTH INSURANCE CA095 FRANKENMUTH INSURANCE           | Wage(s) Due                    | Timely Wage(s)                       | Compliance<br>100%       | Fringe(s) Due                          | Timely Fringe(s)                          | Compliance<br>0%         |
| Total   | 1                              | 1                                    | 100%                     | 1                                      | 0   | 0% ▼                     |
| FRANKENMUTH INSURANCE Group Total                           | 1                              | 1                                    | 100%                     | 1                                      | 0   | 0% ▼                     |
| FUTURECOMP CA175 FUTURECOMP                                 | Wage(s) Due                    | Timely Wage(s)                       | Compliance 77%           | Fringe(s) Due                          | Timely Fringe(s)                          | Compliance               |
| Total   | 31                             | 24                                   | 77% 🔺                    | 31                                     | 24  | 77% 🔺                    |
| FUTURECOMP Group Total                                      | 31                             | 24                                   | <b>77%</b> ▲             | 31                                     | 24  | 77% 🔺                    |
| GALLAGHER BASSETT SERVICES CA190 GALLAGHER BASSETT SERVICES | Wage(s) Due<br>107             | Timely Wage(s)                       | Compliance<br>74%        | Fringe(s) Due<br>107                   | Timely Fringe(s)                          | Compliance<br>82%        |
| Total   | 107                            | 79                                   | 74%                      | 107                                    | 88  | 82%                      |
| GALLAGHER BASSETT SERVICES Group Total                      | 107                            | 79                                   | 74%                      | 107                                    | 88  | 82% 🔺                    |
| GREAT WEST INSURANCE CA196 GREAT WEST INSURANCE             | Wage(s) Due                    | Timely Wage(s)                       | Compliance<br>*          | Fringe(s) Due                          | Timely Fringe(s)                          | Compliance<br>*          |
| Total   | *                              | *                                    | *                        | *                                      | *   | *                        |
| GREAT WEST INSURANCE Group Total                            | *                              | *                                    | *                        | *                                      | *   | *                        |
| GUARD INSURANCE CA019 AMGUARD INSURANCE                     | Wage(s) Due                    | Timely Wage(s)                       | Compliance 0%            | Fringe(s) Due                          | Timely Fringe(s)                          | Compliance 0%            |
| CA140 EASTGUARD INSURANCE                                   | 1                              | 0                                    | 0%                       | 1                                      | 0   | 0%                       |
| CA272 NORGUARD INSURANCE                                    | 2                              | 0                                    | 0%                       | 2                                      | 1   | 50%                      |
| Total   | 5                              | 0                                    | 0% ▼                     | 5                                      | 1   | 20% ▼                    |
| GUARD INSURANCE Group Total                                 | 5                              | 0                                    | 0% ▼                     | 5                                      | 1   | 20% ▼                    |
| HANNAFORD BROTHERS CA201 HANNAFORD BROTHERS                 | Wage(s) Due<br>31              | Timely Wage(s)                       | Compliance<br>61%        | Fringe(s) Due<br>31                    | Timely Fringe(s) 17                       | Compliance<br>55%        |
| Total   | 31                             | 19                                   | 61%                      | 31                                     | 17  | 55% ▼                    |
| HANNAFORD BROTHERS Group Total                              | 31                             | 19                                   | 61%                      | 31                                     | 17  | 55% ▼                    |

Maine Workers' Compensation Board

<sup>\*</sup> Indicates no claims activity

<sup>▲</sup> Indicates benchmark met or exceeded

<sup>▼</sup> Indicates benchmark not met

Wage Statements and Fringe Benefit Forms Fourth Quarter 10/1/2021 - 12/31/2021

| Insurance Company                                       | Total Wage<br>Statement(s) Due | Wage<br>Statement(s)<br>Filed Timely | Compliance<br>Percentage | Total Fringe<br>Benefit Form(s)<br>Due | Fringe Benefit<br>Form(s) Filed<br>Timely | Complian<br>Percenta |     |
|---|--------------------------------|--------------------------------------|--------------------------|--|---|----------------------|-----|
| HANOVER INSURANCE                                       | Wage(s) Due                    | Timely Wage(s)                       | Compliance               | Fringe(s) Due                          | Timely Fringe(s)                          | Compliar             | тсе |
| CA048 CITIZENS INSURANCE COMPANY OF AMERICA             | 1                              | 1                                    | 100%                     | 1                                      | 1   | 100%                 |     |
| CA429 HANOVER AMERICAN INSURANCE                        | 1                              | 0                                    | 0%                       | 1                                      | 0   | 0%                   |     |
| CA202 HANOVER INSURANCE                                 | *                              | *                                    | *                        | *                                      | *   | *                    |     |
| Total   | 2                              | 1                                    | 50% ▼                    | 2                                      | 1   | 50%                  | •   |
| HANOVER INSURANCE Group Total                           | 2                              | 1                                    | 50% ▼                    | 2                                      | 1   | 50%                  | •   |
| HARTFORD INSURANCE                                      | Wage(s) Due                    | Timely Wage(s)                       | Compliance               | Fringe(s) Due                          | Timely Fringe(s)                          | Compliar             | nce |
| CA188 HARTFORD ACCIDENT & INDEMNITY                     | 2                              | 2                                    | 100%                     | 2                                      | 2   | 100%                 |     |
| CA185 HARTFORD CASUALTY INSURANCE                       | 1                              | 1                                    | 100%                     | 1                                      | 1   | 100%                 |     |
| CA203 HARTFORD FIRE INSURANCE                           | 5                              | 2                                    | 40%                      | 5                                      | 3   | 60%                  |     |
| CA186 HARTFORD INSURANCE COMPANY OF THE MIDWEST         | *                              | *                                    | *                        | *                                      | *   | *                    |     |
| CA187 HARTFORD UNDERWRITERS INSURANCE                   | 3                              | 2                                    | 67%                      | 3                                      | 2   | 67%                  |     |
| CA288 PROPERTY & CASUALTY INSURANCE COMPANY OF HARTFORD | 2                              | 0                                    | 0%                       | 2                                      | 1   | 50%                  |     |
| CA296 SENTINEL INSURANCE                                | 1                              | 1                                    | 100%                     | 1                                      | 1   | 100%                 |     |
| CA319 TRUMBULL INSURANCE                                | 1                              | 1                                    | 100%                     | 1                                      | 1   | 100%                 |     |
| CA321 TWIN CITY FIRE INSURANCE                          | 2                              | 1                                    | 50%                      | 2                                      | 2   | 100%                 |     |
| Total   | 17                             | 10                                   | 59% ▼                    | 17                                     | 13  | 76%                  | •   |
| HARTFORD INSURANCE TPA Administered Claims              |                                |                                      |                          |  |   |                      |     |
| CA070 CANNON COCHRAN MANAGEMENT SERVICES                | 2                              | 0                                    | 0%                       | 2                                      | 0   | 0%                   |     |
| CA116 CORVEL ENTERPRISE COMP                            | 1                              | 0                                    | 0%                       | 1                                      | 0   | 0%                   |     |
| CA190 GALLAGHER BASSETT SERVICES                        | 1                              | 1                                    | 100%                     | 1                                      | 1   | 100%                 |     |
| CA300 SEDGWICK CLAIMS MANAGEMENT SERVICES               | 1                              | 1                                    | 100%                     | 1                                      | 1   | 100%                 |     |
| TPA Total   | 5                              | 2                                    | 40% ▼                    | 5                                      | 2   | 40%                  | •   |
| HARTFORD INSURANCE Group Total                          | 22                             | 12                                   | 55%                      | 22                                     | 15  | 68%                  | •   |
| HELMSMAN MANAGEMENT SERVICES                            | Wage(s) Due                    | Timely Wage(s)                       | Compliance               | Fringe(s) Due                          | Timely Fringe(s)                          | Compliar             | тсе |
| CA204 HELMSMAN MANAGEMENT SERVICES                      | 33                             | 16                                   | 48%                      | 33                                     | 14  | 42%                  |     |
| Total   | 33                             | 16                                   | 48% ▼                    | 33                                     | 14  | 42%                  | •   |
| HELMSMAN MANAGEMENT SERVICES Group Total                | 33                             | 16                                   | 48%                      | 33                                     | 14  | 42%                  | _   |

Maine Workers' Compensation Board

<sup>\*</sup> Indicates no claims activity

<sup>▲</sup> Indicates benchmark met or exceeded

| Insurance Company   | Total Wage<br>Statement(s) Due | Wage<br>Statement(s)<br>Filed Timely | Compliance<br>Percentage | Total Fringe<br>Benefit Form(s)<br>Due | Fringe Benefit<br>Form(s) Filed<br>Timely | Complian<br>Percenta |          |
|---|--------------------------------|--------------------------------------|--------------------------|--|---|----------------------|----------|
| LIBERTY MUTUAL INSURANCE  | Wage(s) Due                    | Timely Wage(s)                       | Compliance               | Fringe(s) Due                          | Timely Fringe(s)                          | Compliar             | nce      |
| CA003 AMERICAN FIRE & CASUALTY INSURANCE                                      | 1                              | 1                                    | 100%                     | 1                                      | 1   | 100%                 |          |
| CA380 EMPLOYERS INSURANCE OF WAUSAU   | 2                              | 1                                    | 50%                      | 2                                      | 1   | 50%                  |          |
| CA210 LIBERTY MUTUAL INSURANCE  | 43                             | 16                                   | 37%                      | 43                                     | 15  | 35%                  |          |
| CA406 OHIO CASUALTY INSURANCE   | 2                              | 1                                    | 50%                      | 2                                      | 1   | 50%                  |          |
| CA407 OHIO SECURITY INSURANCE   | 6                              | 5                                    | 83%                      | 6                                      | 4   | 67%                  |          |
| CA408 WEST AMERICAN INSURANCE   | *                              | *                                    | *                        | *                                      | *   | *                    |          |
| Total   | 54                             | 24                                   | 44%                      | 54                                     | 22  | 41%                  | •        |
| LIBERTY MUTUAL INSURANCE Group Total  | 54                             | 24                                   | 44%                      | 54                                     | 22  | 41%                  | •        |
| MAINE EMPLOYERS' MUTUAL INSURANCE CA260 MAINE EMPLOYERS' MUTUAL INSURANCE     | Wage(s) Due<br>808             | Timely Wage(s)                       | Compliance<br>31%        | Fringe(s) Due<br>808                   | Timely Fringe(s) 250                      | Compliar<br>31%      | псе      |
| Total   | 808                            | 254                                  | 31% 🔻                    | 808                                    | 250                                       | 31%                  | _        |
| MAINE EMPLOYERS' MUTUAL INSURANCE Group Total                                 | 808                            | 254                                  | 31%                      | 808                                    | 250                                       | 31%                  | •        |
| MAINE HEALTHCARE ASSOCIATION CA234 MAINE HEALTHCARE ASSOCIATION               | Wage(s) Due                    | Timely Wage(s)                       | Compliance<br>63%        | Fringe(s) Due                          | Timely Fringe(s)                          | Compliar<br>63%      | псе      |
| Total   | 8                              | 5                                    | 63% ▼                    | 8                                      | 5   | 63%                  | •        |
| MAINE HEALTHCARE ASSOCIATION Group Total                                      | 8                              | 5                                    | 63%                      | 8                                      | 5   | 63%                  | •        |
| MAINE MOTOR TRANSPORT ASSOCIATION CA230 MAINE MOTOR TRANSPORT ASSOCIATION     | Wage(s) Due                    | Timely Wage(s)                       | Compliance<br>85%        | Fringe(s) Due                          | Timely Fringe(s)                          | Compliar<br>85%      | nce      |
| Total   | 20                             | 17                                   | 85%                      | 20                                     | 17  | 85%                  | <b>A</b> |
| MAINE MOTOR TRANSPORT ASSOCIATION Group Total                                 | 20                             | 17                                   | 85% ▲                    | 20                                     | 17  | 85%                  | •        |
| MAINE MUNICIPAL ASSOCIATION CA225 MAINE MUNICIPAL ASSOCIATION                 | Wage(s) Due                    | Timely Wage(s)                       | Compliance<br>88%        | Fringe(s) Due                          | Timely Fringe(s)                          | Compliar<br>88%      | псе      |
| Total   | 204                            | 180                                  | 88%                      | 204                                    | 180                                       | 88%                  | <b>A</b> |
| MAINE MUNICIPAL ASSOCIATION Group Total                                       | 204                            | 180                                  | 88%                      | 204                                    | 180                                       | 88%                  | <b>A</b> |
| MAINE SCHOOL MANAGEMENT ASSOCIATION CA250 MAINE SCHOOL MANAGEMENT ASSOCIATION | Wage(s) Due                    | Timely Wage(s)                       | Compliance<br>76%        | Fringe(s) Due                          | Timely Fringe(s)                          | Compliar<br>82%      | псе      |
| Total   | 34                             | 26                                   | <b>76%</b>               | 34                                     | 28  | 82%                  | <b>A</b> |
| MAINE SCHOOL MANAGEMENT ASSOCIATION Group Total                               | 34                             | 26                                   | <b>76%</b>               | 34                                     | 28  | 82%                  | <b>A</b> |

Maine Workers' Compensation Board

Wage Statement Filing Benchmark: 75% Fringe Benefit Form Filing Benchmark: 75%

<sup>\*</sup> Indicates no claims activity

<sup>▲</sup> Indicates benchmark met or exceeded

Wage Statements and Fringe Benefit Forms Fourth Quarter 10/1/2021 - 12/31/2021

| Insurance Company  | Total Wage<br>Statement(s) Due                    | Wage<br>Statement(s)<br>Filed Timely                   | Compliance<br>Percentage  | Total Fringe<br>Benefit Form(s)<br>Due                | Fringe Benefit<br>Form(s) Filed<br>Timely                    | Complianc<br>Percentag                                     |          |
|--|---|--|---|---|--|--|----------|
| MARKEL CORP GROUP  | Wage(s) Due                                       | Timely Wage(s)   | Compliance  | Fringe(s) Due   | Timely Fringe(s)   | Compliand  | се       |
| STATE NATIONAL INSURANCE   | *   | *  | *   | *   | *  | *  |          |
| Total  | *   | *  | *   | *   | *  | *  |          |
| MARKEL CORP GROUP TPA Administered Claims CA190 GALLAGHER BASSETT SERVICES   | 1   | 1  | 100%  | 1   | 1  | 100%   |          |
| TPA Total  | 1   | 1  | 100%  | 1   | 1  | 100%   |          |
|  |   | •  |   |   |  |  |          |
| MARKEL CORP GROUP Group Total  | 1   | 1  | 100%  | 1   | 1  | 100%   |          |
| MATRIX ABSENCE MANAGEMENT CA252 MATRIX ABSENCE MANAGEMENT, INC.  | Wage(s) Due                                       | Timely Wage(s)   | Compliance<br>0%  | Fringe(s) Due   | Timely Fringe(s)   | Compliand  | се       |
| Total  | 7   | 0  | 0% ▼  | 7   | 0  | 0%   | ▼        |
| MATRIX ABSENCE MANAGEMENT Group Total  | 7   | 0  | 0%  | 7   | 0  | 0%   | _        |
|  |   |  |   |   |  |  |          |
| MITSUI SUMITOMO INS CO OF AMERICA MITSUI SUMITOMO INS CO OF AMERICA  | Wage(s) Due                                       | Timely Wage(s)  *                                      | Compliance<br>*   | Fringe(s) Due   | Timely Fringe(s)  *  | Compliand<br>*   | е        |
| Total MITSUI SUMITOMO INS CO OF AMERICA TPA Administered Claims  | *   | *  | *   | *   | *  | *  |          |
| CA070 CANNON COCHRAN MANAGEMENT SERVICES   | 1   | 0  | 0%  | 1   | 0  | 0%   |          |
| TPA Total  | 1   | •  | 0%  |   |  | 0,0  |          |
|  |   | 0  | 0%  | 1   | 0  | 0%   | •        |
| MITSUI SUMITOMO INS CO OF AMERICA Group Total  | 1   | 0  | 0%  | 1   | 0  |  | <b>*</b> |
| NEXT LEVEL ADMINISTRATOR LLC   | 1<br>Wage(s) Due                                  | •  | 0% ▼ Compliance   | 1 Fringe(s) Due                                       | 0 Timely Fringe(s)   | 0%<br>0%<br>Compliand                                      | •        |
|  | 1   | 0 Timely Wage(s)                                       | 0%  | 1   | 0  | 0%<br>0%   | •        |
| NEXT LEVEL ADMINISTRATOR LLC CA433 NEXT LEVEL ADMINISTRATOR LLC  | 1 Wage(s) Due                                     | 0 Timely Wage(s)                                       | 0%  Compliance 50%  | 1 Fringe(s) Due                                       | 0 Timely Fringe(s)   | 0%<br>0%<br>Compliand<br>50%                               | •        |
| NEXT LEVEL ADMINISTRATOR LLC CA433 NEXT LEVEL ADMINISTRATOR LLC Total NEXT LEVEL ADMINISTRATOR LLC Group Total NGM INSURANCE   | 1<br>Wage(s) Due<br>6<br>6                        | 0 Timely Wage(s) 3 3                                   | 0% ▼  Compliance 50% 50% ▼ 50% ▼ Compliance                           | 1 Fringe(s) Due 6 6                                   | 0 Timely Fringe(s) 3 3                                       | 0% 0% Compliand 50% 50% 50% Compliand                      | ce v     |
| NEXT LEVEL ADMINISTRATOR LLC CA433 NEXT LEVEL ADMINISTRATOR LLC Total NEXT LEVEL ADMINISTRATOR LLC Group Total   | 1<br>Wage(s) Due<br>6<br>6<br>6                   | 0<br>Timely Wage(s)<br>3<br>3                          | 0% ▼  Compliance 50%  50% ▼  50% ▼                                    | 1 Fringe(s) Due 6 6 6                                 | 0 Timely Fringe(s) 3 3 3                                     | 0%<br>0%<br>Compliand<br>50%<br>50%                        | ce v     |
| NEXT LEVEL ADMINISTRATOR LLC CA433 NEXT LEVEL ADMINISTRATOR LLC Total NEXT LEVEL ADMINISTRATOR LLC Group Total NGM INSURANCE CA265 NGM INSURANCE   | 1 Wage(s) Due 6 6 6 Wage(s) Due                   | 0 Timely Wage(s) 3 3 3 Timely Wage(s) 1                | 0% ▼  Compliance 50% 50% ▼  50% ▼  Compliance 100%                    | fringe(s) Due  6  6  6  Fringe(s) Due                 | 0 Timely Fringe(s) 3 3 3 Timely Fringe(s) 1                  | 0% 0% Complianc 50% 50% Complianc 100%                     | v ce     |
| NEXT LEVEL ADMINISTRATOR LLC CA433 NEXT LEVEL ADMINISTRATOR LLC Total NEXT LEVEL ADMINISTRATOR LLC Group Total NGM INSURANCE CA265 NGM INSURANCE Total NGM INSURANCE Group Total NORTH RIVER INSURANCE TPA Administered Claims | 1 Wage(s) Due 6 6 6 Wage(s) Due 1 1 1 Wage(s) Due | Timely Wage(s) 3 3 3 Timely Wage(s) 1 1 Timely Wage(s) | 0% ▼  Compliance 50% 50% ▼  50% ▼  Compliance 100% 100% ▲  Compliance | Fringe(s) Due 6 6 6 Fringe(s) Due 1 1 1 Fringe(s) Due | Timely Fringe(s) 3 3 3 Timely Fringe(s) 1 1 Timely Fringe(s) | 0% 0% Compliand 50% 50%  50% Compliand 100% 100% Compliand | v ce     |
| NEXT LEVEL ADMINISTRATOR LLC CA433 NEXT LEVEL ADMINISTRATOR LLC Total NEXT LEVEL ADMINISTRATOR LLC Group Total NGM INSURANCE CA265 NGM INSURANCE Total NGM INSURANCE Group Total   | 1 Wage(s) Due 6 6 6 Wage(s) Due 1 1               | Timely Wage(s) 3 3 3 Timely Wage(s) 1 1                | 0% ▼  Compliance 50%  50% ▼  50% ▼  Compliance 100%  100% ▲           | Fringe(s) Due 6 6 6 Fringe(s) Due 1 1                 | Timely Fringe(s) 3 3 3 Timely Fringe(s) 1 1                  | 0% 0% Compliand 50% 50% 50% Compliand 100% 100%            | v ce     |

Fringe Benefit Form Filing Benchmark: 75%

Maine Workers' Compensation Board
Wage Statement Filing Benchmark: 75%

<sup>\*</sup> Indicates no claims activity

<sup>▲</sup> Indicates benchmark met or exceeded

Wage Statements and Fringe Benefit Forms Fourth Quarter 10/1/2021 - 12/31/2021

| Insurance Company                              | Total Wage<br>Statement(s) Due | Wage<br>Statement(s)<br>Filed Timely | Compliance<br>Percentage | Total Fringe<br>Benefit Form(s)<br>Due | Fringe Benefit<br>Form(s) Filed<br>Timely | Complia<br>Percent |          |
|--|--------------------------------|--------------------------------------|--------------------------|--|---|--------------------|----------|
| OLD REPUBLIC INSURANCE                         | Wage(s) Due                    | Timely Wage(s)                       | Compliance               | Fringe(s) Due                          | Timely Fringe(s)                          | Complia            | nce      |
| OLD REPUBLIC GENERAL INSURANCE CORP.           | *                              | *                                    | *                        | *                                      | *   | *                  |          |
| OLD REPUBLIC INSURANCE                         | *                              | *                                    | *                        | *                                      | *   | *                  |          |
| Tota   | *                              | *                                    | *                        | *                                      | *   | *                  |          |
| OLD REPUBLIC INSURANCE TPA Administered Claims |                                |                                      |                          |  |   |                    |          |
| CA070 CANNON COCHRAN MANAGEMENT SERVICES       | 4                              | 2                                    | 50%                      | 4                                      | 2   | 50%                |          |
| CA116 CORVEL ENTERPRISE COMP                   | 1                              | 1                                    | 100%                     | 1                                      | 0   | 0%                 |          |
| CA160 ESIS                                     | 2                              | 1                                    | 50%                      | 2                                      | 0   | 0%                 |          |
| CA190 GALLAGHER BASSETT SERVICES               | 7                              | 4                                    | 57%                      | 7                                      | 5   | 71%                |          |
| CA204 HELMSMAN MANAGEMENT SERVICES             | 1                              | 1                                    | 100%                     | 1                                      | 0   | 0%                 |          |
| CA252 MATRIX ABSENCE MANAGEMENT, INC.          | 7                              | 0                                    | 0%                       | 7                                      | 0   | 0%                 |          |
| CA300 SEDGWICK CLAIMS MANAGEMENT SERVICES      | 4                              | 3                                    | 75%                      | 4                                      | 3   | 75%                |          |
| TPA Tota                                       | 26                             | 12                                   | 46% ▼                    | 26                                     | 10  | 38%                | _        |
| OLD REPUBLIC INSURANCE Group Tota              | 26                             | 12                                   | 46%                      | 26                                     | 10  | 38%                | _        |
| PENNSYLVANIA MFG ASSN                          |                                | Timely Maga(a)                       | Compliance               | Frings(s) Due                          | Timely Frings(s)                          | Camplia            |          |
| MANUFACTURERS ALLIANCE INSURANCE               | Wage(s) Due                    | Timely Wage(s)                       | Compliance<br>*          | Fringe(s) Due                          | Timely Fringe(s)                          | Complia<br>*       | nce      |
| PENNSYLVANIA MFG ASSN                          | *                              | *                                    | *                        | *                                      | *   | *                  |          |
| PENNSYLVANIA MFG INDEMNITY CO                  | *                              | *                                    | *                        | *                                      | *   | *                  |          |
| Tota   | *                              | *                                    | *                        | *                                      | *   | *                  |          |
| PENNSYLVANIA MFG ASSN TPA Administered Claims  |                                |                                      |                          |  |   |                    |          |
| CA190 GALLAGHER BASSETT SERVICES               | 4                              | 2                                    | 50%                      | 4                                      | 4   | 100%               |          |
| TPA Tota                                       |                                | 2                                    | 50% ▼                    | 4                                      | 4   | 100%               | <b>A</b> |
| PENNSYLVANIA MFG ASSN Group Tota               |                                | 2                                    | 50%                      | 4                                      | 4   | 100%               | _        |
|  |                                | _                                    |                          |  | ·   |                    |          |
| PROTECTIVE INSURANCE                           | Wage(s) Due                    | Timely Wage(s)                       | Compliance               | Fringe(s) Due                          | Timely Fringe(s)                          | Complia            | nce      |
| CA277 PROTECTIVE INSURANCE COMPANY             | ^<br>•                         | <u> </u>                             | *                        | ,<br>+                                 | · · · · · · · · · · · · · · · · · · ·     | · ·                |          |
| Tota   | *                              | *                                    | *                        | *                                      | *   | *                  |          |
| PROTECTIVE INSURANCE TPA Administered Claims   |                                |                                      |                          |  |   |                    |          |
| CA040 BROADSPIRE SERVICES                      | 1                              | 1                                    | 100%                     | 1                                      | 1   | 100%               |          |
| TPA Tota                                       | 1                              | 1                                    | 100%                     | 1                                      | 1   | 100%               | _        |
| PROTECTIVE INSURANCE Group Tota                | 1                              | 1                                    | 100%                     | 1                                      | 1   | 100%               | <b>A</b> |
| QBE INSURANCE GROUP                            | Wage(s) Due                    | Timely Wage(s)                       | Compliance               | Fringe(s) Due                          | Timely Fringe(s)                          | Complia            | nce      |
| CA268 NORTH AMERICAN RISK SERVICES             | *                              | *                                    | *                        | * *                                    | *   | *                  |          |
| Tota   | *                              | *                                    | *                        | *                                      | *   | *                  |          |
| QBE INSURANCE GROUP TPA Administered Claims    |                                |                                      |                          |  |   |                    |          |
| CA300 SEDGWICK CLAIMS MANAGEMENT SERVICES      | 5                              | 4                                    | 80%                      | 5                                      | 4   | 80%                |          |
| TPA Tota                                       |                                | 4                                    | 80%                      | 5                                      | 4   | 80%                | <b>A</b> |
| QBE INSURANCE GROUP Group Tota                 | 5                              | 4                                    | 80%                      | 5                                      | 4   | 80%                | _        |

Maine Workers' Compensation Board

<sup>\*</sup> Indicates no claims activity

<sup>▲</sup> Indicates benchmark met or exceeded

<sup>▼</sup> Indicates benchmark not met

Wage Statements and Fringe Benefit Forms Fourth Quarter 10/1/2021 - 12/31/2021

| Insurance Company  | Total Wage<br>Statement(s) Due | Wage<br>Statement(s)<br>Filed Timely | Compliance<br>Percentage | Total Fringe<br>Benefit Form(s)<br>Due | Fringe Benefit<br>Form(s) Filed<br>Timely | Complia<br>Percenta |          |
|--|--------------------------------|--------------------------------------|--------------------------|--|---|---------------------|----------|
| SAFETY NATIONAL CASUALTY CORP SAFETY NATIONAL CASUALTY CORP                  | Wage(s) Due                    | Timely Wage(s)                       | Compliance               | Fringe(s) Due                          | Timely Fringe(s)                          | Complia<br>*        | nce      |
| Total  | *                              | *                                    | *                        | *                                      | *   | *                   |          |
| SAFETY NATIONAL CASUALTY CORP TPA Administered Claims                        |                                |                                      |                          |  |   |                     |          |
| CA040 BROADSPIRE SERVICES  | 5                              | 4                                    | 80%                      | 5                                      | 4   | 80%                 |          |
| CA070 CANNON COCHRAN MANAGEMENT SERVICES                                     | 1                              | 1                                    | 100%                     | 1                                      | 1   | 100%                |          |
| CA116 CORVEL ENTERPRISE COMP   | 3                              | 3                                    | 100%                     | 3                                      | 2   | 67%                 |          |
| CA160 ESIS   | 1                              | 0                                    | 0%                       | 1                                      | 0   | 0%                  |          |
| CA190 GALLAGHER BASSETT SERVICES   | 6                              | 6                                    | 100%                     | 6                                      | 6   | 100%                |          |
| CA300 SEDGWICK CLAIMS MANAGEMENT SERVICES                                    | 6                              | 5                                    | 83%                      | 6                                      | 5   | 83%                 |          |
| TPA Total  | 22                             | 19                                   | 86%                      | 22                                     | 18  | 82%                 | <b>A</b> |
| SAFETY NATIONAL CASUALTY CORP Group Total                                    | 22                             | 19                                   | 86% 🔺                    | 22                                     | 18  | 82%                 | <b>A</b> |
| SEDGWICK CLAIMS MANAGEMENT SERVICES  | Wage(s) Due                    | Timely Wage(s)                       | Compliance               | Fringe(s) Due                          | Timely Fringe(s)                          | Complia             | ınce     |
| CA300 SEDGWICK CLAIMS MANAGEMENT SERVICES                                    | 182                            | 165                                  | 91%                      | 182                                    | 169                                       | 93%                 |          |
| Total  | 182                            | 165                                  | 91%                      | 182                                    | 169                                       | 93%                 | _        |
| SEDGWICK CLAIMS MANAGEMENT SERVICES Group Total                              | 182                            | 165                                  | 91% 🔺                    | 182                                    | 169                                       | 93%                 | •        |
| SENTRY INSURANCE   | Wage(s) Due                    | Timely Wage(s)                       | Compliance               | Fringe(s) Due                          | Timely Fringe(s)                          | Complia             | ince     |
| CA207 FLORISTS MUTUAL INSURANCE  | 1                              | 0                                    | 0%                       | 1                                      | 0   | 0%                  |          |
| CA426 MIDDLESEX INSURANCE COMPANY  | 1                              | 1                                    | 100%                     | 1                                      | 1   | 100%                |          |
| CA402 SENTRY CASUALTY  | 9                              | 6                                    | 67%                      | 9                                      | 6   | 67%                 |          |
| CA305 SENTRY INSURANCE   | 3                              | 1                                    | 33%                      | 3                                      | 1   | 33%                 |          |
| CA308 SENTRY SELECT INSURANCE  | *                              | *                                    | *                        | *                                      | *   | *                   |          |
| Total  | 14                             | 8                                    | 57% ▼                    | 14                                     | 8   | 57%                 | •        |
| SENTRY INSURANCE Group Total   | 14                             | 8                                    | 57%                      | 14                                     | 8   | 57%                 | •        |
| SERVICE AMERICAN INDEMNITY TPA Administered Claims CA040 BROADSPIRE SERVICES | Wage(s) Due                    | Timely Wage(s)                       | Compliance<br>80%        | Fringe(s) Due                          | Timely Fringe(s)                          | Complia<br>80%      | nce      |
| TPA Total  | 5                              | 4                                    | 80%                      | 5                                      | 4   | 80%                 | <b>A</b> |
| SERVICE AMERICAN INDEMNITY Group Total                                       | 5                              | 4                                    | 80%                      | 5                                      | 4   | 80%                 | •        |
| STARR INDEMNITY INSURANCE STARR INDEMNITY INSURANCE                          | Wage(s) Due                    | Timely Wage(s)                       | Compliance<br>*          | Fringe(s) Due                          | Timely Fringe(s)                          | Complia<br>*        | ince     |
| Total  | *                              | *                                    | *                        | *                                      | *   | *                   |          |
| STARR INDEMNITY INSURANCE TPA Administered Claims                            |                                |                                      |                          |  |   |                     |          |
| CA190 GALLAGHER BASSETT SERVICES   | 11                             | 9                                    | 82%                      | 11                                     | 10  | 91%                 |          |
| CA300 SEDGWICK CLAIMS MANAGEMENT SERVICES                                    | 4                              | 3                                    | 75%                      | 4                                      | 3   | 75%                 |          |
| TPA Total  | 15                             | 12                                   | 80%                      | 15                                     | 13  | 87%                 | <b>A</b> |
|  |                                |                                      |                          |  |   |                     |          |

Maine Workers' Compensation Board

<sup>\*</sup> Indicates no claims activity

<sup>▲</sup> Indicates benchmark met or exceeded

<sup>▼</sup> Indicates benchmark not met

Wage Statements and Fringe Benefit Forms Fourth Quarter 10/1/2021 - 12/31/2021

| Insurance Company   | Total Wage<br>Statement(s) Due | Wage<br>Statement(s)<br>Filed Timely | Compliance<br>Percentage | Total Fringe<br>Benefit Form(s)<br>Due | Fringe Benefit<br>Form(s) Filed<br>Timely | Compliar<br>Percenta |          |
|---|--------------------------------|--------------------------------------|--------------------------|--|---|----------------------|----------|
| STATE OF MAINE WORKERS' COMPENSATION TRUST CA307 STATE OF MAINE WORKERS' COMPENSATION TRUST | Wage(s) Due                    | Timely Wage(s)                       | Compliance<br>85%        | Fringe(s) Due                          | Timely Fringe(s)                          | Complia<br>85%       | псе      |
| Total   | 174                            | 148                                  | 85%                      | 174                                    | 148                                       | 85%                  | •        |
| STATE OF MAINE WORKERS' COMPENSATION TRUST Group Total                                      | 174                            | 148                                  | 85%                      | 174                                    | 148                                       | 85%                  | <b>A</b> |
|   | Mana(a) Dava                   | Time to M/2 and (2)                  | 0                        | Frience (a) Dece                       | Time also Faire as (a)                    | 0 !'                 |          |
| SYNERNET CA320 SYNERNET   | Wage(s) Due<br>162             | Timely Wage(s)<br>117                | Compliance<br>72%        | Fringe(s) Due<br>162                   | Timely Fringe(s) 111                      | Complia<br>69%       | ıce      |
| Total   | 162                            | 117                                  | 72% ▼                    | 162                                    | 111                                       | 69%                  | •        |
| SYNERNET Group Total  | 162                            | 117                                  | 72% <b>y</b>             | 162                                    | 111                                       | 69%                  | •        |
| THE AMERICAN EQUITY UNDERWRITERS  CA323 THE AMERICAN EQUITY UNDERWRITERS                    | Wage(s) Due                    | Timely Wage(s)                       | Compliance 0%            | Fringe(s) Due                          | Timely Fringe(s)                          | Complia:             | псе      |
| Total   | 1                              | 0                                    | 0% 🔻                     | 1                                      | 0   | 0%                   | _        |
| THE AMERICAN EQUITY UNDERWRITERS Group Total  | 1                              | 0                                    | 0% ▼                     | 1                                      | 0   | 0%                   | _        |
| TOKIO MARINE INSURANCE  | Wage(s) Due                    | Timely Wage(s)                       | Compliance               | Fringe(s) Due                          | Timely Fringe(s)                          | Complia              | nce      |
| CA414 TOKIO MARINE AMERICA INSURANCE  | 1                              | 1                                    | 100%                     | 1                                      | 1   | 100%                 | .00      |
| Total   | 1                              | 1                                    | 100%                     | 1                                      | 1   | 100%                 | <b>A</b> |
| TOKIO MARINE INSURANCE Group Total  | 1                              | 1                                    | 100%                     | 1                                      | 1   | 100%                 | •        |
| TRAVELERS INSURANCE   | Wage(s) Due                    | Timely Wage(s)                       | Compliance               | Fringe(s) Due                          | Timely Fringe(s)                          | Complia              | nce      |
| CA072 CHARTER OAK FIRE INSURANCE  | 21                             | 5                                    | 24%                      | 21                                     | 6   | 29%                  |          |
| CA164 FARMINGTON CASUALTY   | *                              | *                                    | *                        | *                                      | *   | *                    |          |
| CA284 PHOENIX INSURANCE   | 2                              | 0                                    | 0%                       | 2                                      | 1   | 50%                  |          |
| CA306 STANDARD FIRE INSURANCE   | 7                              | 3                                    | 43%                      | 7                                      | 2   | 29%                  |          |
| CA347 TRAVELERS CASUALTY & SURETY   | 1                              | 0                                    | 0%                       | 1                                      | 0   | 0%                   |          |
| CA348 TRAVELERS CASUALTY INSURANCE COMPANY OF AMERICA                                       | 2                              | 0                                    | 0%                       | 2                                      | 0   | 0%                   |          |
| CA349 TRAVELERS COMMERCIAL CASUALTY   | *                              | *                                    | *                        | *                                      | *   | *                    |          |
| CA346 TRAVELERS INDEMNITY COMPANY OF AMERICA  | 1                              | 1                                    | 100%                     | 1                                      | 1   | 100%                 |          |
| CA345 TRAVELERS PROPERTY CASUALTY INSURANCE   | 2                              | 0                                    | 0%                       | 2                                      | 1   | 50%                  |          |
| Total   | 36                             | 9                                    | 25% ▼                    | 36                                     | 11  | 31%                  | •        |
| TRAVELERS INSURANCE TPA Administered Claims   |                                |                                      |                          |  |   |                      |          |
| CA300 SEDGWICK CLAIMS MANAGEMENT SERVICES   | 2                              | 2                                    | 100%                     | 2                                      | 2   | 100%                 |          |
| TPA Total   | 2                              | 2                                    | 100%                     | 2                                      | 2   | 100%                 | <b>A</b> |
| TRAVELERS INSURANCE Group Total   | 38                             | 11                                   | 29%                      | 38                                     | 13  | 34%                  | •        |
| TYSON FOODS INC   | Wage(s) Due                    | Timely Wage(s)                       | Compliance               | Fringe(s) Due                          | Timely Fringe(s)                          | Complia              | nce      |
| CA435 TYSON FOODS INC   | 1                              | 0                                    | 0%                       | 1                                      | 0   | 0%                   |          |
| Total   | 1                              | 0                                    | 0% ▼                     | 1                                      | 0   | 0%                   | •        |
| TYSON FOODS INC Group Total   | 1                              | 0                                    | 0%                       | 1                                      | 0   | 0%                   | _        |

Maine Workers' Compensation Board

<sup>\*</sup> Indicates no claims activity

<sup>▲</sup> Indicates benchmark met or exceeded

<sup>▼</sup> Indicates benchmark not met

Wage Statements and Fringe Benefit Forms Fourth Quarter 10/1/2021 - 12/31/2021

| Insurance Company  | Total Wage<br>Statement(s) Due | Wage<br>Statement(s)<br>Filed Timely | Compliance<br>Percentage | Total Fringe<br>Benefit Form(s)<br>Due | Fringe Benefit<br>Form(s) Filed<br>Timely | Complian<br>Percenta |          |
|--|--------------------------------|--------------------------------------|--------------------------|--|---|----------------------|----------|
| UTICA MUTUAL INSURANCE   | Wage(s) Due                    | Timely Wage(s)                       | Compliance               | Fringe(s) Due                          | Timely Fringe(s)                          | Complian             | се       |
| CA324 UTICA MUTUAL INSURANCE                                   | 1                              | 1                                    | 100%                     | 1                                      | 0   | 0%                   |          |
| Total  | 1                              | 1                                    | 100%                     | 1                                      | 0   | 0%                   | ▼        |
| UTICA MUTUAL INSURANCE Group Total                             | 1                              | 1                                    | 100% 🔺                   | 1                                      | 0   | 0%                   | ▼        |
| VANLINER INSURANCE CA379 VANLINER INSURANCE                    | Wage(s) Due                    | Timely Wage(s)                       | Compliance<br>100%       | Fringe(s) Due                          | Timely Fringe(s)                          | Complian<br>100%     | се       |
| Total  | 1                              | 1                                    | 100%                     | 1                                      | 1   | 100%                 | <b>A</b> |
| VANLINER INSURANCE Group Total                                 | 1                              | 1                                    | 100%                     | 1                                      | 1   | 100%                 | <b>A</b> |
| WALMART CLAIMS SERVICES CA100 WALMART CLAIMS SERVICES          | Wage(s) Due<br>59              | Timely Wage(s) 42                    | Compliance<br>71%        | Fringe(s) Due<br>59                    | Timely Fringe(s)<br>45                    | Complian<br>76%      | се       |
| Total  | 59                             | 42                                   | 71%                      | 59                                     | 45  | 76%                  | ▼        |
| WALMART CLAIMS SERVICES Group Total                            | 59                             | 42                                   | 71%                      | 59                                     | 45  | 76%                  | •        |
| XL INSURANCE CA317 T.H.E. INSURANCE                            | Wage(s) Due                    | Timely Wage(s)                       | Compliance               | Fringe(s) Due                          | Timely Fringe(s)  *                       | Complian<br>*        | се       |
| CA384 XL INSURANCE   | *                              | *                                    | *                        | *                                      | *   | *                    |          |
| Total  | *                              | *                                    | *                        | *                                      | *   | *                    |          |
| XL INSURANCE TPA Administered Claims CA040 BROADSPIRE SERVICES | 1                              | 1                                    | 100%                     | 1                                      | 1   | 100%                 |          |
| CA116 CORVEL ENTERPRISE COMP                                   | 1                              | 1                                    | 100%                     | 1                                      | 1   | 100%                 |          |
| CA160 ESIS   | 1                              | 0                                    | 0%                       | 1                                      | 0   | 0%                   |          |
| CA190 GALLAGHER BASSETT SERVICES                               | 4                              | 2                                    | 50%                      | 4                                      | 3   | 75%                  |          |
| CA300 SEDGWICK CLAIMS MANAGEMENT SERVICES                      | 6                              | 5                                    | 83%                      | 6                                      | 6   | 100%                 |          |
| TPA Total  | 13                             | 9                                    | 69% ▼                    | 13                                     | 11  | 85%                  | <b>A</b> |
| XL INSURANCE Group Total                                       | 13                             | 9                                    | 69% ▼                    | 13                                     | 11  | 85%                  | <b>A</b> |
| YORK RISK SERVICES CA340 YORK RISK SERVICES                    | Wage(s) Due                    | Timely Wage(s)                       | Compliance<br>0%         | Fringe(s) Due                          | Timely Fringe(s)                          | Complian<br>0%       | се       |
| CA340 YORK RISK SERVICES Total                                 | 1                              | 0                                    | 0%                       | 1                                      | 0   | 0%                   | _        |
|  | 1                              |                                      |                          | 1                                      | -   |                      | _        |
| YORK RISK SERVICES Group Total                                 | 7                              | 0                                    | 0% 🔻                     | 1                                      | 0   | 0%                   | •        |

Maine Workers' Compensation Board

<sup>\*</sup> Indicates no claims activity

<sup>▲</sup> Indicates benchmark met or exceeded

| Insurance Company                                   | Total Wage<br>Statement(s) Due | Wage<br>Statement(s)<br>Filed Timely | Compliance<br>Percentage | Total Fringe<br>Benefit Form(s)<br>Due | Fringe Benefit<br>Form(s) Filed<br>Timely | Compliance<br>Percentage |
|---|--------------------------------|--------------------------------------|--------------------------|--|---|--------------------------|
| ZURICH INSURANCE                                    | Wage(s) Due                    | Timely Wage(s)                       | Compliance               | Fringe(s) Due                          | Timely Fringe(s)                          | Compliance               |
| CA022 AMERICAN ZURICH                               | 19                             | 11                                   | 58%                      | 19                                     | 10  | 53%                      |
| CA400 ZURICH AMERICAN INSURANCE                     | 6                              | 6                                    | 100%                     | 6                                      | 6   | 100%                     |
| CA404 ZURICH AMERICAN INSURANCE COMPANY OF ILLINOIS | 1                              | 0                                    | 0%                       | 1                                      | 0   | 0%                       |
| Total   | 26                             | 17                                   | 65% ▼                    | 26                                     | 16  | 62%                      |
| ZURICH INSURANCE TPA Administered Claims            |                                |                                      |                          |  |   |                          |
| CA040 BROADSPIRE SERVICES                           | 2                              | 1                                    | 50%                      | 2                                      | 1   | 50%                      |
| CA116 CORVEL ENTERPRISE COMP                        | 7                              | 6                                    | 86%                      | 7                                      | 6   | 86%                      |
| CA160 ESIS  | 2                              | 1                                    | 50%                      | 2                                      | 1   | 50%                      |
| CA190 GALLAGHER BASSETT SERVICES                    | 4                              | 2                                    | 50%                      | 4                                      | 3   | 75%                      |
| CA300 SEDGWICK CLAIMS MANAGEMENT SERVICES           | 3                              | 2                                    | 67%                      | 3                                      | 2   | 67%                      |
| TPA Total   | 18                             | 12                                   | 67%                      | 18                                     | 13  | <b>72%</b> ▼             |
| ZURICH INSURANCE Group Total                        | 44                             | 29                                   | 66% 🔻                    | 44                                     | 29  | 66% ▼                    |

Maine Workers' Compensation Board

<sup>\*</sup> Indicates no claims activity

<sup>▲</sup> Indicates benchmark met or exceeded