2020 Annual Compliance Report

State of Maine Workers' Compensation Board



January 1, 2020—December 31, 2020
Office of Monitoring, Audit & Enforcement

John Rohde, Esq. Executive Director/Chair

27 State House Station Augusta, Maine 04333-0027 (207) 287-3751

MAINE WORKERS' COMPENSATION BOARD 2020 ANNUAL COMPLIANCE REPORT

Table of Contents

Section	Page
Executive Summary	1-3
Annual Compliance Summary	4
High Compliance Performers	5
Lost Time First Report Filings	6
Initial Indemnity Payments	7
Initial Memorandum of Payment Filings	8
Initial Indemnity Notice of Controversy Filings	9
Wage Information	10
Utilization Analysis	11
In-State vs.Out-of-State Comparisons	12
Volume by Type of Insurer	13
Compliance by Type of Insurer	14
Entity Overview	15-16
Quarterly and Annual Insurance Group Compliance Charts	17-66

Tables

#	Title	Page
1	Quarterly Compliance Reports	4
2	Annual Compliance	4
3	Percentage Change Over Time	4
4	Lost Time First Report Filings: Timeliness Distribution	6
5	Lost Time First Report Filings: % of Insurers Above vs. Below 85% Benchmark	6
6	Initial Indemnity Payments: Timeliness Distribution	7
7	Initial Indemnity Payments: % of Insurers Above vs. Below 87% Benchmark	7
8	Initial Memorandum of Payment Filings: Timeliness Distribution	8
9	Initial Memorandum of Payment Filings: % of Insurers Above vs. Below 85% Benchmark	8
10	Initial Indemnity Notice of Controversy Filings: Timeliness Distribution	9
11	Initial Indemnity Notice of Controversy Filings: % of Insurers Above vs. Below 90% Benchmark	9
12	Wage Statement: Timeliness Distribution	10
13	Fringe Benefit Worksheet: Timeliness Distribution	10
14	Utilization Analysis: % of Lost Time First Reports Denied	11
15	Utilization Analysis: % of Claims for Compensation Denied	11

Charts

#	Title	Page
1	Lost Time First Report Filings: Timeliness Distribution	6
2	Lost Time First Report Filings: % of Insurers Above vs. Below 85% Benchmark	6
3	Lost Time First Report Filings: Compliance Trend	6
4	Initial Indemnity Payments: Timeliness Distribution	7
5	Initial Indemnity Payments: % of Insurers Above vs. Below 87% Benchmark	7
6	Initial Indemnity Payments: Compliance Trend	7
7	Initial Memorandum of Payment Filings: Timeliness Distribution	8
8	Initial Memorandum of Payment Filings: % of Insurers Above vs. Below 85% Benchmark	8
9	Initial Memorandum of Payment Filings: Compliance Trend	8
10	Initial Indemnity Notice of Controversy Filings: Timeliness Distribution	9
11	Initial Indemnity Notice of Controversy Filings: % of Insurers Above vs. Below 90% Benchmark	9
12	Initial Indemnity Notice of Controversy Filings: Compliance Trend	9
13	Wage Statement: Timeliness Distribution	10
14	Fringe Benefit Worksheet: Timeliness Distribution	10
15	Utilization Analysis: Distribution of Lost Time First Reports	11
16	Utilization Analysis: Lost Time First Reports	11
17	Utilization Analysis: Claims for Compensation	11

#	Appendices	Page
Α	Insurance Group Compliance – Lost Time FROI Filings and Initial Indemnity Payments	A1-16
В	Insurance Group Compliance – Initial MOP and Initial Indemnity NOC Filings	B1-16
С	In-State Group Compliance – Lost Time FROI Filings and Initial Indemnity Payments	C1-2
D	In-State Group Compliance – Initial MOP and Initial Indemnity NOC Filings	D1-2
Е	Out-of-State Group Compliance – Lost Time FROI Filings and Initial Indemnity Payments	E1-5
F	Out-of-State Group Compliance – Initial MOP and Initial Indemnity NOC Filings	F1-5
G	Type of Insurer Group Compliance – Lost Time FROI Filings and Initial Indemnity Payments	G1-4
Н	Type of Insurer Group Compliance – Initial MOP and Initial Indemnity NOC Filings	H1-4
I	Insurance Group Compliance -Wage Statements and Fringe Benefit Form Filings	l1-17

Executive Summary

On October 12, 2021 the Maine Workers' Compensation Board of Directors approved the 2020 Annual Compliance Report (January 1, 2020 through December 31, 2020). This report represents the efforts of the Office of Monitoring, Audit and Enforcement (MAE Program) and the workers' compensation community.

I. HISTORY

In 1997, the Maine Legislature, with the support of Governor Angus S. King, Jr., enacted Public Law 1997, Chapter 486 to establish the Office of Monitoring, Audit, and Enforcement with the goals of: (1) providing timely and reliable data to policymakers; (2) monitoring and auditing payments and filings; and (3) identifying those insurers, self-administered employers, and third-party administrators (collectively "insurers") not complying with minimum standards.

II. COMPLIANCE OVERVIEW

The 2020 quarterly compliance in Table 1 represents static results based upon data received by the deadline for each quarter. This 2020 Annual Compliance Report represents static results based upon data received by April 28, 2021.

A. Lost Time First Report Filings

The Board's benchmark for lost time first report (FROI) filings within 7 days is 85%.

• Benchmark Not Met. Eighty-two percent (82%) of lost time FROI filings were within 7 days.

B. Initial Indemnity Payments

The Board's benchmark for initial indemnity payments within 14 days is 87%.

• **Benchmark Met.** Eighty-seven percent (87%) of initial indemnity payments were within 14 days.

C. Initial Memorandum of Payment Filings

The Board's benchmark for initial Memorandum of Payment (MOP) filings within 17 days is 85%.

• Benchmark Not Met. Eighty-one percent (81%) of initial MOP filings were within 17 days.

D. Initial Indemnity Notice of Controversy Filings

The Board's benchmark for initial indemnity Notice of Controversy (NOC) filings within 14 days is 90%.

• **Benchmark Exceeded.** Ninety-four percent (94%) of initial indemnity NOC filings were within 14 days.

E. Wage Information

The Board's benchmark for (WCB-2 and WCB-2b) filings within 30 days of the employer receiving notice or knowledge of incapacity is 75%. This benchmark was implemented on July 1, 2019.

• **Benchmark Not Met.** Seventy percent (70%) of wage forms were received within 30 days and sixty-nine percent (69%) of fringe benefit forms were received within 30 days.

F. Utilization Analysis

Twenty-three percent (23%) of all lost time first reports were denied and forty-three percent (43%) of all claims for compensation were denied.

III. CAVEATS & EXPLANATIONS

A. General

 Question marks ("?") within this report indicate that the insurer did not provide all the data required to measure compliance.

B. Lost Time First Report Filings

- Compliance with the lost time first report filing obligation exists when the lost time first report is filed (accepted Electronic Data Interchange (EDI) transaction, with or without errors) within 7 days of the employer receiving notice or knowledge of an employee injury that has caused the employee to lose a day's work.
- When a medical only first report was received and later converted to a lost time first report, if the received date minus the date of the employer's notice or knowledge of incapacity was less than zero, the filing was considered compliant.

C. Initial Indemnity Payments

 Compliance with the Initial Indemnity Payment obligation exists when the check is mailed within the later of: (a) 14 days after the employer's notice or knowledge of incapacity or (b) the first day of compensability plus 6 days.

D. Initial Memorandum of Payment Filings

• Compliance with the Initial Memorandum of Payment filing obligation exists when the MOP is received within 17 days of the employer's notice or knowledge of incapacity.

E. Initial Indemnity Notice of Controversy Filings

 Measurement excludes filings submitted with full denial reason codes 3A-3H (No Coverage).

Compliance with the Initial Indemnity Notice of Controversy filing obligation exists when the NOC is filed (accepted EDI transaction, with or without errors) within 14 days of the employer receiving notice or knowledge of the incapacity or death.

F. Wage Information

 Compliance with this benchmark (WCB-2 and WCB-2b forms) exists when the wage information is filed within 30 days of the employer receiving notice or knowledge of incapacity.

IV. COMPLETED AUDITS

The Board conducts compliance audits of insurers to ensure that all obligations under the Workers' Compensation Act are met. The functions of the audit program include, but are not limited to: ensuring that all reporting requirements of the Board are met, auditing the timeliness of benefit payments, auditing the accuracy of indemnity payments, evaluating claims-handling techniques, and determining whether claims are unreasonably contested.

The following had audits completed in 2020:

Auditee (alpha order)	Total Penalties
National Interstate Insurance Group	\$6,900.00

This 2020 Annual Compliance Report was prepared by the following MAE staff members:

Name	Position	Annual Report Role			
Seanna Crasnick	Deputy General Counsel	Editor			
Carrie Pomeroy	Management Analyst II	Research & Compilation			
Dolores Toothaker	Office Associate II	Administrative Support			

Annual Compliance Summary

Table 1 Quarterly Compliance Reports

	Benchmark	First Quarter	Second Quarter	Third Quarter	Fourth Quarter
Lost Time First Report Filings Received within 7 Days	85%	83%	85%	83%	80%
Initial Indemnity Payments Made within 14 Days	87%	85%	90%	88%	88%
Initial Memorandum of Payment Filings Received within 17 Days	85%	84%	84%	85%	74%
Initial Indemnity Notice of Controversy Filings Received within 14 Days	90%	95%	95%	94%	93%
Wage Information (WBC-2) Received with 30 days of an employer's notice of knowledge of a claim for compensation	75%	73%	72%	73%	67%
Wage Information (WCB-2B) Received with 30 days of an employer's notice of knowledge of a claim for compensation	75%	72%	72%	71%	64%

Table 2 Annual Compliance

	1997[1]	2011	2012	2013	2014	2015	2016	2017	2018	2019	2020
Lost Time First Report Filings Received within 7 Days	37%	87%	85%	85%	84%	83%	83%	83%	83%	82%	82%
Initial Indemnity Payments Made within 14 Days	59%	89%	90%	91%	90%	87%	89%	90%	88%	86%	87%
Initial Memorandum of Payment Filings Received within 17 Days	57%	89%	89%	90%	89%	86%	88%	89%	87%	84%	81%
Initial Indemnity Notice of Controversy Filings Received within 14 Days		95%	95%	95%	94%	94%	93%	93%	94%	94%	94%

Table 3 Percentage Over Time

	1997[1]	2011	2012	2013	2014	2015	2016	2017	2018	2019	2020
Lost Time First Report Filings Received within 7 Days	0%	138%	132%	133%	128%	126%	126%	127%	125%	122%	123%
Initial Indemnity Payments Made within 14 Days	0%	50%	51%	52%	51%	47%	50%	51%	48%	45%	47%
Initial Memorandum of Payment Filings Received within 17 Days	0%	56%	56%	58%	56%	52%	56%	57%	52%	48%	42%
Initial Indemnity Notice of Controversy Filings Received within 14 Days		4%	4%	4%	2%	3%	1%	1%	3%	3%	2%

^[1] Based on sample data.

High Compliance Performers

Entities large and small have developed the policies, processes and systems necessary to achieve or exceed the benchmark compliance levels relative to form filing, as well as the initial indemnity payments that put money into injured Maine employees' households. The Board wishes to recognize them for their excellence in these areas.

These high-performing entities run the gamut of size, location and organization type, i.e. insurer, TPA, self-insured self-administered employer.

Benchmark Category	First Report	Initial	Initial MOP	Initial NOC
	Filings	Payments	Filings	Filings

Insurers/TPAs									
Cross Insurance	94%	97%	97%	98%					
Electric Insurance	92%	100%	100%	100%					
Sedgwick Claims Management Services	88%	88%	93%	99%					
Synernet	92%	95%	88%	97%					

Self-Insureds									
Bath Iron Works	98%	98%	100%	100%					
Maine Motor Transport Association	95%	95%	100%	97%					
Maine Municipal Association	96%	90%	91%	99%					
Maine School Management Association	89%	92%	92%	100%					
State of Maine Workers' Comp. Trust	92%	96%	90%	98%					

Board Benchmarks:

85% of Lost Time First Report filings received within 7 days

87% of Initial Indemnity Payments made within 14 days

85% of Initial Memorandum of Payment filings received within 17 days

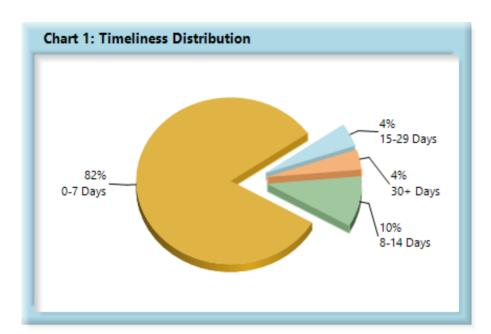
90% of Initial Indemnity Notice of Controversy filings received within 14 days

Qualifications:

Must have filed more than one MOP in the year.

Must have filed more than one NOC in the year.

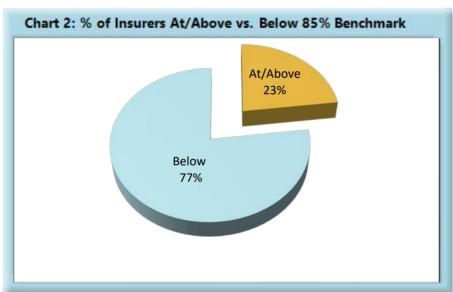
LOST TIME FIRST REPORT OF INJURY FILINGS

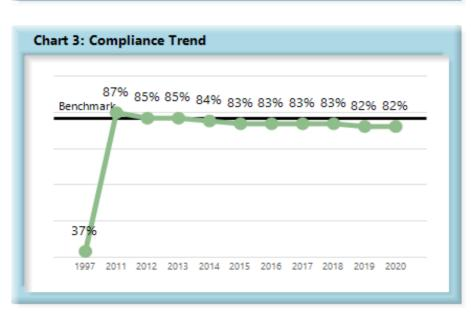




^{*}The percentages may not always add to 100% due to rounding

Table 5: Above vs Below Benchmark				
At/Above	18	23%		
Below	61	77%		
Total	79	100%		





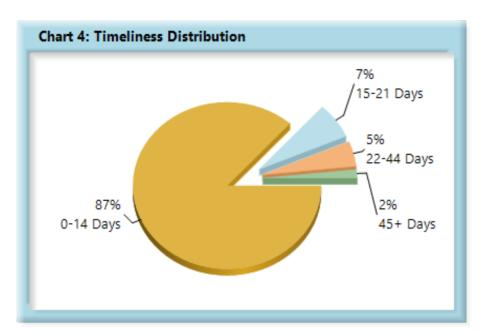
Summary

The Board received 13,065 lost time first reports. This represents 866 fewer reports than in 2019.

The 2020 compliance rate of 82% for lost time first report filings stayed the same as the 2019 compliance rate. As can be seen on Chart 2, 23% of insurers were at or above the benchmark in 2020, a decrease over 2019, which had 29% at or above the benchmark.

Incorrect or unknown employer UIAN numbers continue to be an issue. Accurate UIAN data ensures that claims received at the Board are linked to the appropriate insurance policy and claim administrator in a timely manner, thus reducing workloads for all parties. Attention will continue to be placed on improving this area.

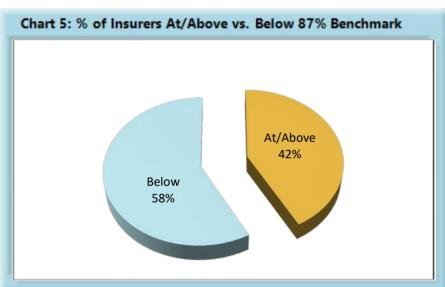
INITIAL INDEMNITY PAYMENTS

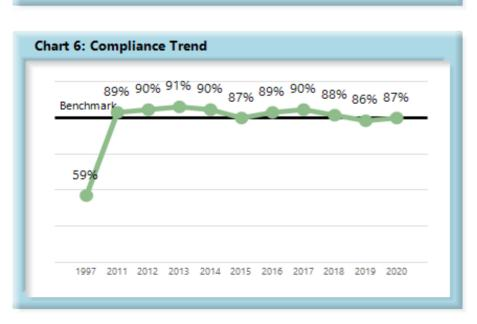




^{*}The percentages may not always add to 100% due to rounding

Table 7: Above vs Below Benchmark				
At/Above	30	42%		
Below	42	58%		
Total	72	100%		





Summary

Injured workers in the State of Maine continue to benefit from the high (87%) compliance rate of initial indemnity payments.

In fact, compliance has improved by 28 points since monitoring began, from 59% to 87%, resulting in Maine households receiving muchneeded money on time.

On a broader level, timely initial indemnity payments are a key factor in controlling workers' compensation claim costs.

However, as can be seen in Chart 5, work still remains in this area. Analysis will continue to focus on identifying best practices follwed by those with high compliance rates in order to identify solutions that might help those at the other end of the spectrum to improve their results.

INITIAL MEMORANDUM OF PAYMENT FILINGS

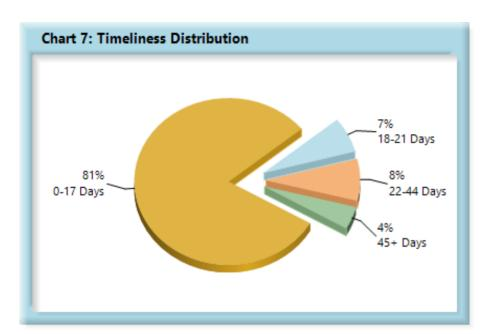
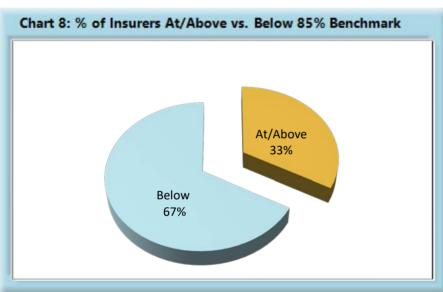
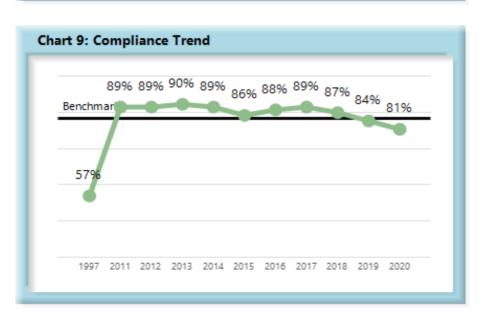


Table 8: Received Within			
0-17 Days	3,226	81%	
18-21 Days	271	7%	
22-44 Days	323	8%	
45+ Days	175	4%	
? Days	2	0%	
Total	3,997	100%	

^{*}The percentages may not always add to 100% due to rounding

Table 9: Above vs Below Benchmark			
At/Above	24	33%	
Below	48	67%	
Total	72	100%	





Summary

Studies by the Workers' Compensation Research Institute indicate that proper claims administration and timely payment of claims reduces both the overall cost of claims and also the time required to process a claim through the dispute resolution system.

As can be seen in Chart 7, the benchmark of 85% is not being met, as Chart 8 indicates, sixty-seven percent of all insurers are below benchmark, showing a significant opportunity for improvement going forward.

While a Memorandum of Payment filing does not have the same tangible benefit to the injured employee as the payment itself, it is a key indicator of how well insurers are complying with the administrative requirements of the Act.

INITIAL INDEMNITY NOTICE OF CONTROVERSY FILINGS

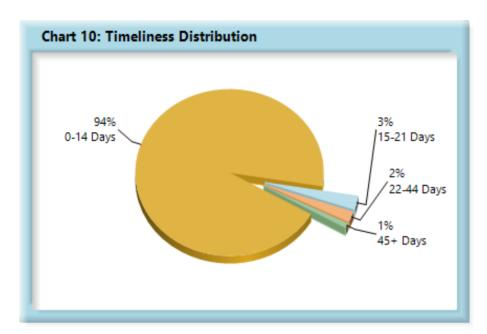
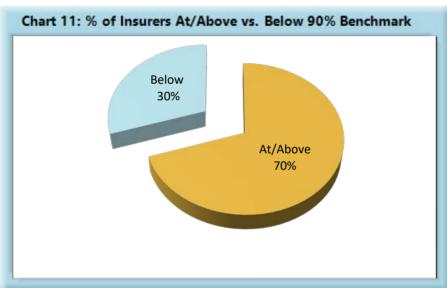


Table 10: Received	Within	
0-14 Days	2,877	94%
15-21 Days	82	3%
22-44 Days	63	2%
45+ Days	30	1%
? Days	2	0%
Total	3,054	100%

^{*}The percentages may not always add to 100% due to rounding

Table 11: Above vs Below Benchmark			
At/Above	41	70%	
Below	18	30%	
Total	59	100%	

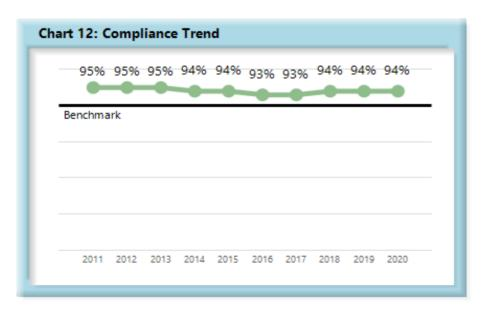


Summary

The benchmark for the timely filing of the Initial Indemnity Notice of Controversy was changed from 17 to 14 days effective 2007.

In 2020 there were 11% more filings in the dispute resolution system at the Board compared to 2019. The compliance stayed the same for this performance indicator.

58% of insurers were at or above benchmark last year, however that percentage has increased 12 points to 70% in 2020.



WAGE INFORMATION

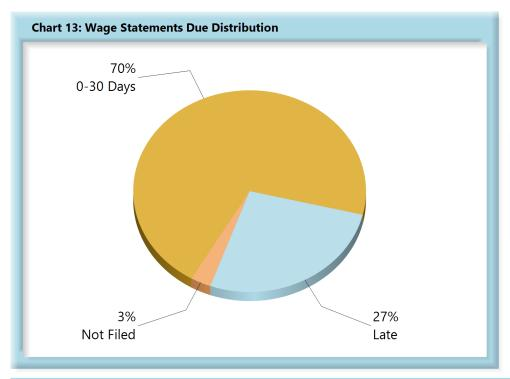


Table 5: Wage Statements Due				
0-30 Days	5,980	70%		
Late	2,268	27%		
Not Filed	242	3%		
Total	8,490	100%		

*The percentages may not always add to 100% due to rounding

Wage Statement(s) Received: 5,717 (75%) of the 7,641 Wage Statement(s) that were received this quarter were filed timely, 1,924 (25%) were filed late.

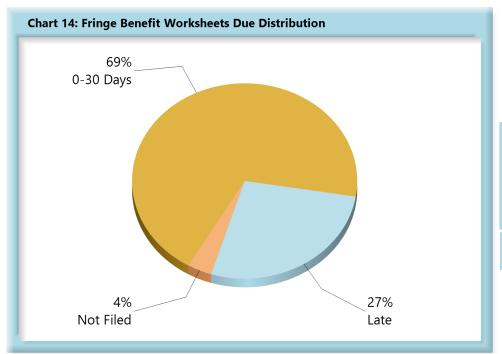


Table 6: Fringe	Worksheets Due
0-30 Days	5,877 69%
Late	2,314 27%
Not Filed	299 4%
Total	8,490 100%

*The percentages may not always add to 100% due to rounding

Fringe Benefit Worksheet(s) Received: 5,616 (75%) of the 7,530 Fringe Benefit Worksheet(s) received this quarter were filed timely, 1,914 (25%) were filed late.

UTILIZATION ANALYSIS

Summary

Of the 13,065 lost time First Report filings in 2020, 54% resulted in the employee returning to work within the waiting period. Also, 23% of all lost time First Reports and 43% of all claims for compensation were "denied" in 2020.

The number of initial indemnity NOCs filed by an insurer, contrasted with the number of Initial MOPs filed by the insurer, may be used as one of many claims administration indicators that result in an insurer being referred for audit for possible violations of the Act.

Chart 15 Distribution of Lost Time First Reports

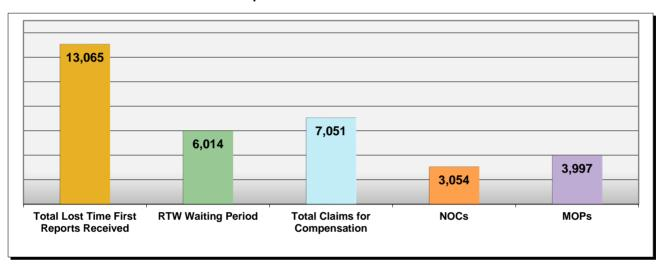


Table 14 % of Lost Time First Reports Denied T
(Initial Indemnity NOCs / Lost Time First Reports)

	•
2020	23%
2019	20%
2018	19%

Table 15

% of Claims for Compensation Denied
(Initial Indemnity NOCs / Claims for Compensation)

	•
2020	43%
2019	43%
2018	43%

Chart 16 Lost Time First Reports Analysis

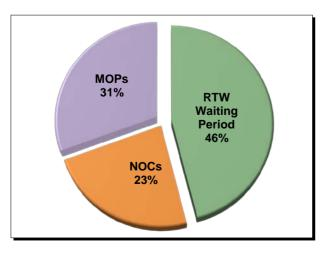
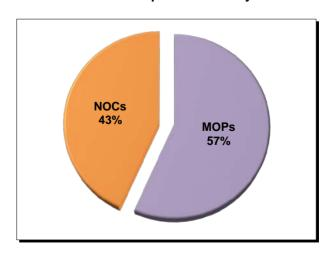
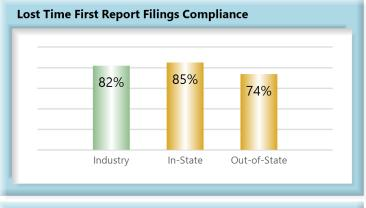


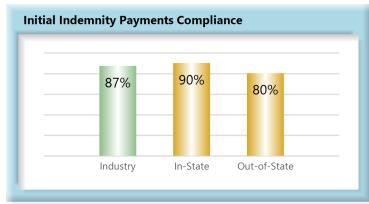
Chart 17 Claims for Compensation Analysis

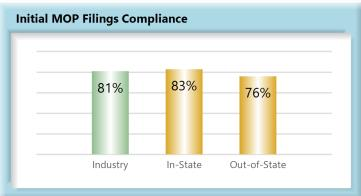


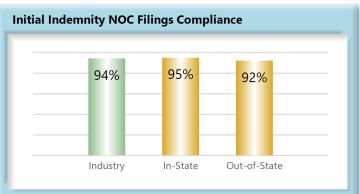
In-State vs. Out-of-State Comparisons

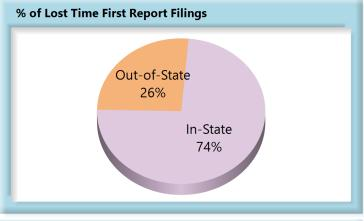
As can be seen in the charts below, In-State insurers out-perform their Out-of-State counterparts in all four benchmarks. In-State insurers also make up roughly two-thirds of all filings.

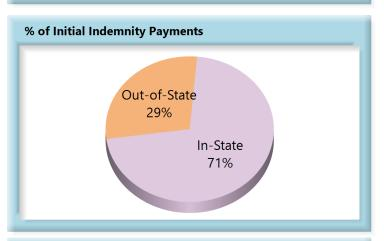


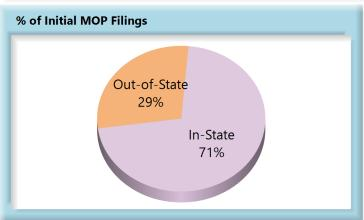


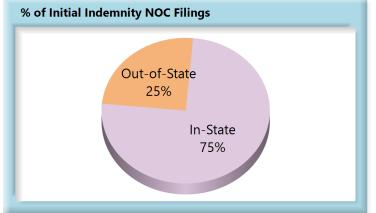




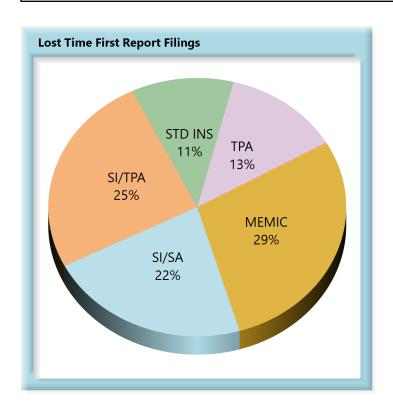


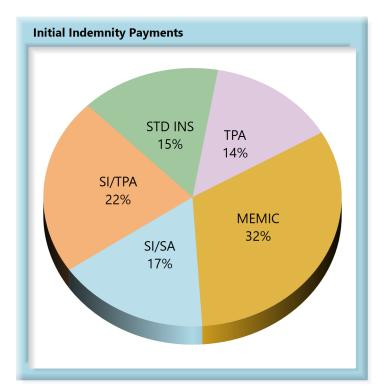


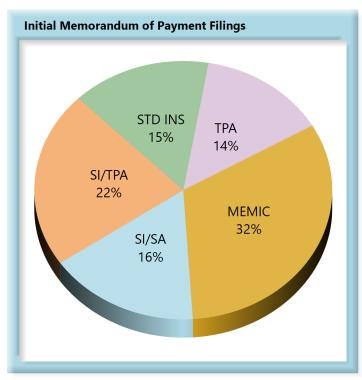


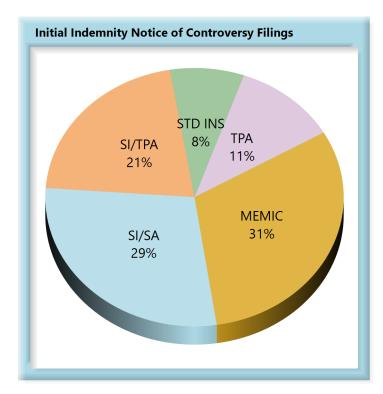


Volume by Type of Insurer









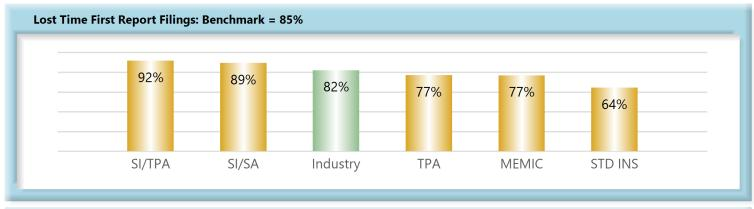
KEY: SI/SA Self-Insured, Self-Administered Employer

SI/TPA Self-Insured, TPA-Administered Employer

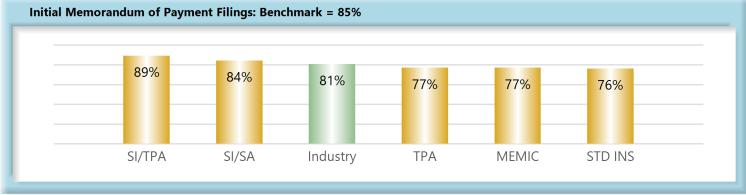
STD INS Standard Insurer (excluding MEMIC), Self-Administered

TPA Standard Insurer (excluding MEMIC), TPA-Administered

Compliance by Type of Insurer









KEY: SI/SA Self-Insured, Self-Administered Employer

SI/TPA Self-Insured, TPA-Administered Employer

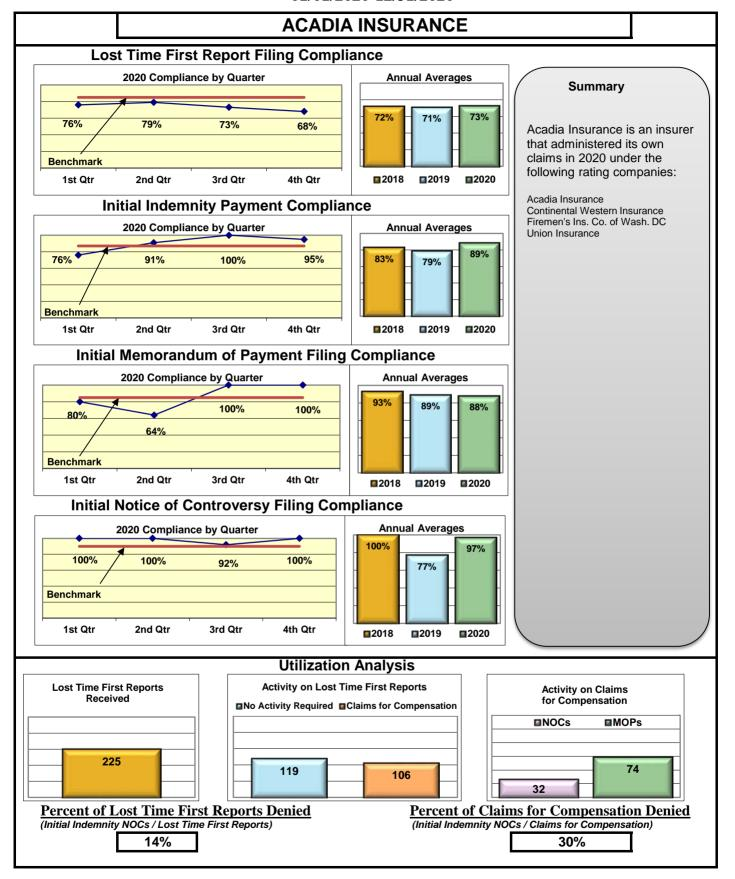
STD INS Standard Insurer (excluding MEMIC), Self-Administered **TPA** Standard Insurer (excluding MEMIC), TPA-Administered

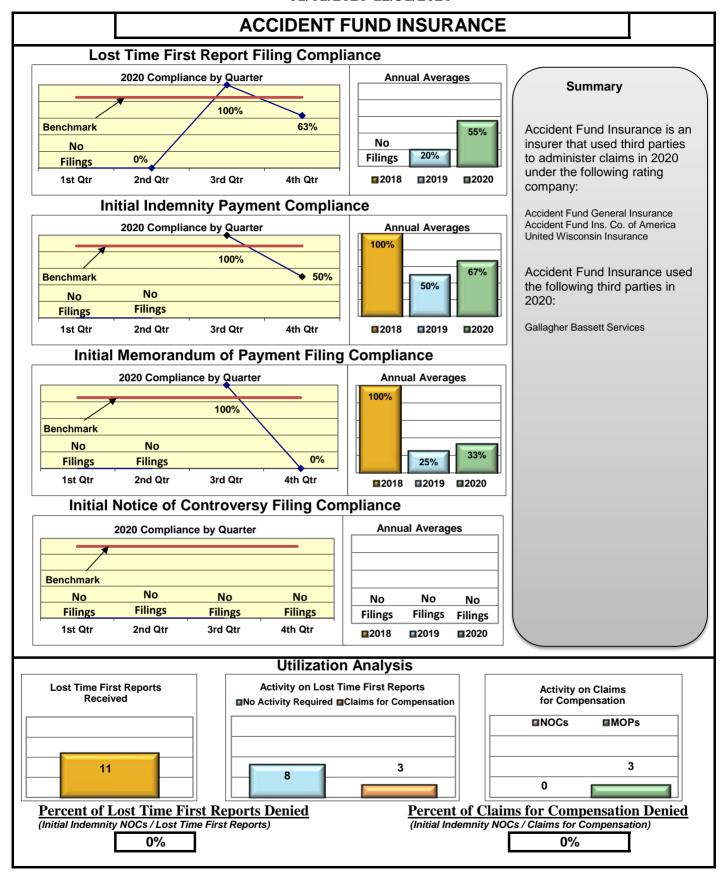
ENTITY OVERVIEW

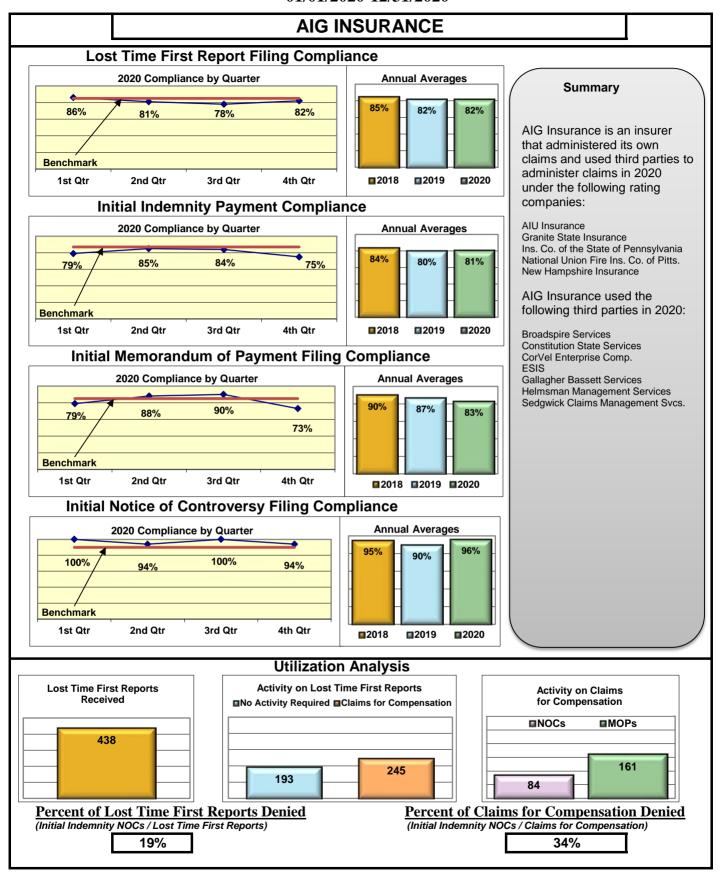
Insurance Group	FROI Compliance Benchmark: 85%	PAY Compliance Benchmark: 87%	MOP Compliance Benchmark: 85%	NOC Compliance Benchmark: 90%
ACADIA INSURANCE	73%	89%	88%	97%
ACCIDENT FUND INSURANCE	55%	67%	33%	No filings
ACUITY MUTUAL INSURANCE*	0%	No filings	No filings	100%
AIG INSURANCE	82%	81%	83%	96%
AIM MUTUAL GROUP*	88%	50%	50%	100%
AMTRUST INSURANCE	38%	74%	74%	36%
ARCH INSURANCE	76%	64%	55%	93%
BATH IRON WORKS	98%	98%	100%	100%
BERKSHIRE HATHAWAY INSURANCE*	0%	43%	0%	No filings
BROADSPIRE SERVICES	81%	88%	71%	97%
CANNON COCHRAN MANAGEMENT SERVICES	75%	79%	64%	92%
CHEROKEE INSURANCE*	100%	100%	67%	No filings
CHESTERFIELD SERVICES*	50%	80%	80%	No filings
CHUBB INSURANCE	79%	83%	81%	96%
CHURCH MUTUAL INSURANCE*	0%	50%	50%	No filings
CIANBRO CORPORATION*	50%	No filings	No filings	100%
CINCINNATI INSURANCE*	0%	75%	25%	No filings
CNA INSURANCE	59%	92%	75%	100%
CONSTITUTION STATE SERVICES	59%	77%	92%	100%
CONTINENTAL INDEMNITY*	0%	100%	100%	No filings
CORVEL ENTERPRISE COMP	47%	63%	47%	75%
COTTINGHAM & BUTLER CLAIMS SERVICES	83%	70%	70%	86%
CROSS INSURANCE	94%	97%	97%	98%
EASTERN ALLIANCE INSURANCE	79%	91%	91%	100%
ELECTRIC INSURANCE	92%	100%	100%	100%
EMPLOYERS HOLDING INSURANCE	100%	67%	67%	100%
ESIS	61%	70%	70%	93%
EVEREST REINS HOLDINGS GROUP*	63%	100%	100%	100%
FAIRFAX FINANCIAL GROUP*	0%	50%	0%	No filings
FEDERATED MUTUAL INSURANCE	29%	67%	33%	100%
FEDERATED RURAL ELECTRIC INSURANCE*	100%	No filings	No filings	No filings
FRANKENMUTH INSURANCE*	No filings	100%	100%	No filings
FUTURECOMP	91%	85%	88%	100%
GALLAGHER BASSETT SERVICES	72%	71%	66%	86%
GREAT AMERICAN INSURANCE*	67%	100%	50%	No filings
GREAT FALLS INSURANCE*	0%	0%	0%	No filings
GREAT WEST INSURANCE*	0%	100%	100%	No filings
GUARD INSURANCE	58%	100%	55%	60%
HANNAFORD BROTHERS	60%	75%	74%	80%
HANOVER INSURANCE	50%	77%	69%	75%
HARTFORD INSURANCE	74%	88%	88%	83%
HELMSMAN MANAGEMENT SERVICES	66%	70%	60%	100%

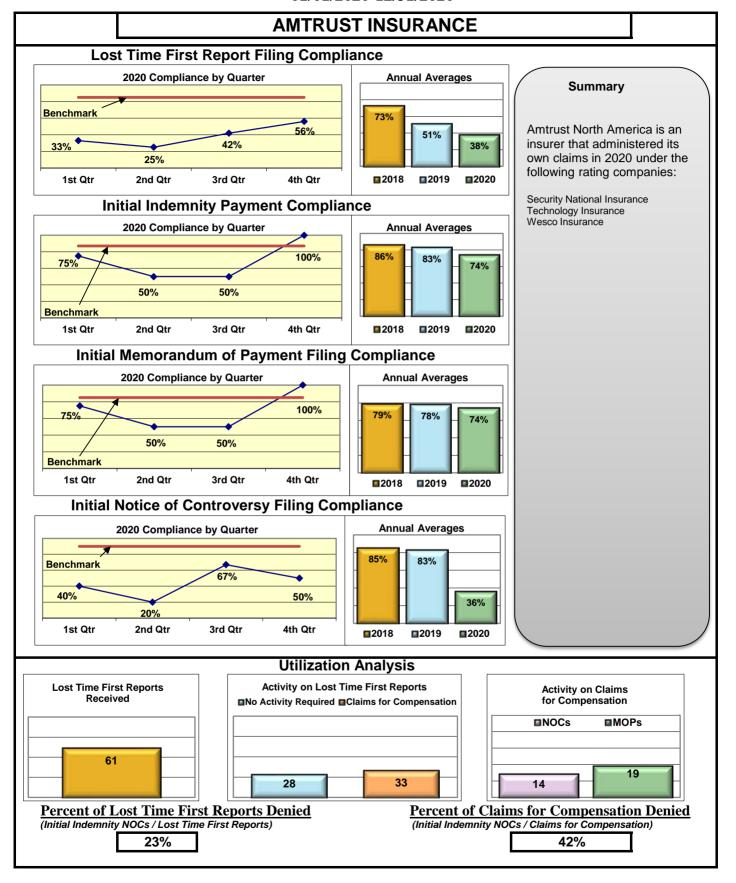
ENTITY OVERVIEW

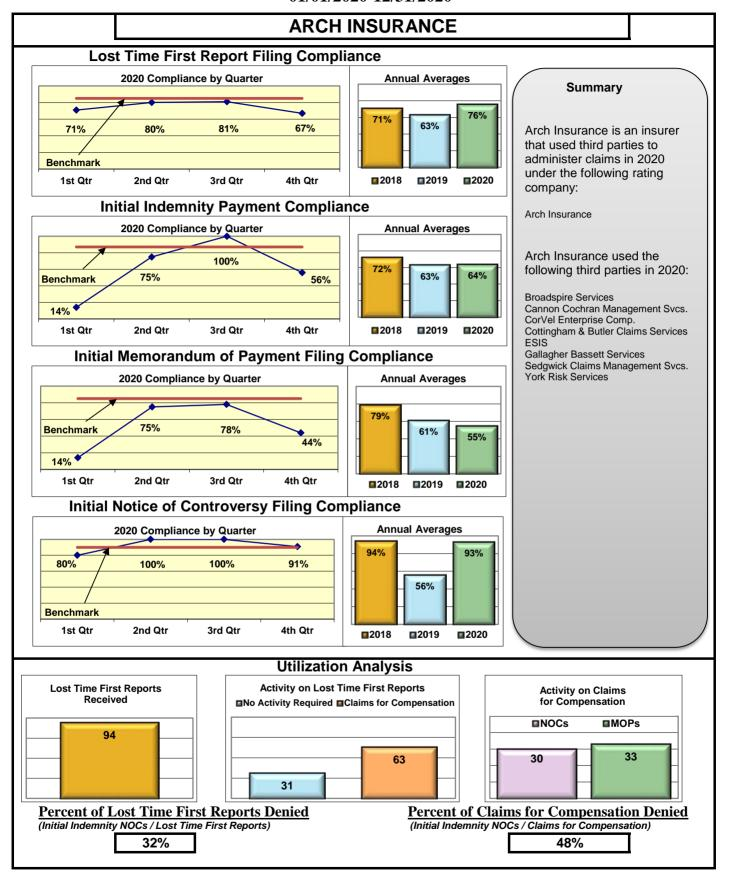
Insurance Group	FROI Compliance Benchmark: 85%	PAY Compliance Benchmark: 87%	MOP Compliance Benchmark: 85%	NOC Compliance Benchmark: 90%
LIBERTY MUTUAL INSURANCE	68%	79%	77%	91%
MAINE AUTOMOBILE DEALERS ASSOCIATION	72%	12%	12%	50%
MAINE EMPLOYERS' MUTUAL INSURANCE	77%	91%	77%	91%
MAINE HEALTHCARE ASSOCIATION	83%	91%	91%	89%
MAINE MOTOR TRANSPORT ASSOCIATION	95%	95%	100%	97%
MAINE MUNICIPAL ASSOCIATION	96%	90%	91%	99%
MAINE SCHOOL MANAGEMENT ASSOCIATION	89%	92%	92%	100%
MARKEL CORP GROUP*	100%	0%	0%	No filings
MEADOWBROOK INSURANCE*	67%	100%	100%	No filings
MITSUI SUMITOMO INS CO OF AMERICA*	0%	No filings	No filings	100%
NATIONAL LIABILITY & FIRE INSURANCE*	100%	No filings	No filings	No filings
NATIONWIDE INSURANCE*	0%	100%	100%	No filings
NEXT LEVEL ADMINISTRATOR LLC*	100%	No filings	No filings	100%
NGM INSURANCE*	50%	75%	75%	No filings
NORTH AMERICAN RISK SERVICES*	0%	50%	0%	No filings
OLD REPUBLIC INSURANCE	77%	69%	76%	87%
PENNSYLVANIA MFG ASSN	59%	65%	61%	50%
PROTECTIVE INSURANCE	36%	50%	67%	100%
QBE INSURANCE GROUP	81%	88%	75%	100%
SAFETY NATIONAL CASUALTY CORP	73%	84%	78%	91%
SEDGWICK CLAIMS MANAGEMENT SERVICES	88%	88%	93%	99%
SENTRY INSURANCE	61%	90%	88%	75%
SERVICE AMERICAN INDEMNITY	72%	100%	100%	75%
SOMPO JAPAN INSURANCE*	67%	No filings	No filings	100%
STARNET INSURANCE*	25%	50%	50%	100%
STARR INDEMNITY INSURANCE	84%	80%	80%	89%
STATE OF MAINE WORKERS' COMPENSATION TRUST	92%	96%	90%	98%
SYNERNET	92%	95%	88%	97%
THE AMERICAN EQUITY UNDERWRITERS*	67%	100%	100%	0%
TOKIO MARINE INSURANCE*	0%	No filings	No filings	100%
TRAVELERS INSURANCE	51%	74%	64%	87%
TYSON FOODS INC.*	40%	60%	40%	No filings
UTICA MUTUAL INSURANCE*	0%	50%	50%	No filings
VANLINER INSURANCE	82%	67%	67%	100%
WALMART CLAIMS SERVICES	92%	100%	81%	97%
XL INSURANCE	73%	68%	61%	100%
YORK RISK SERVICES	59%	71%	57%	100%
ZURICH INSURANCE	67%	85%	78%	88%

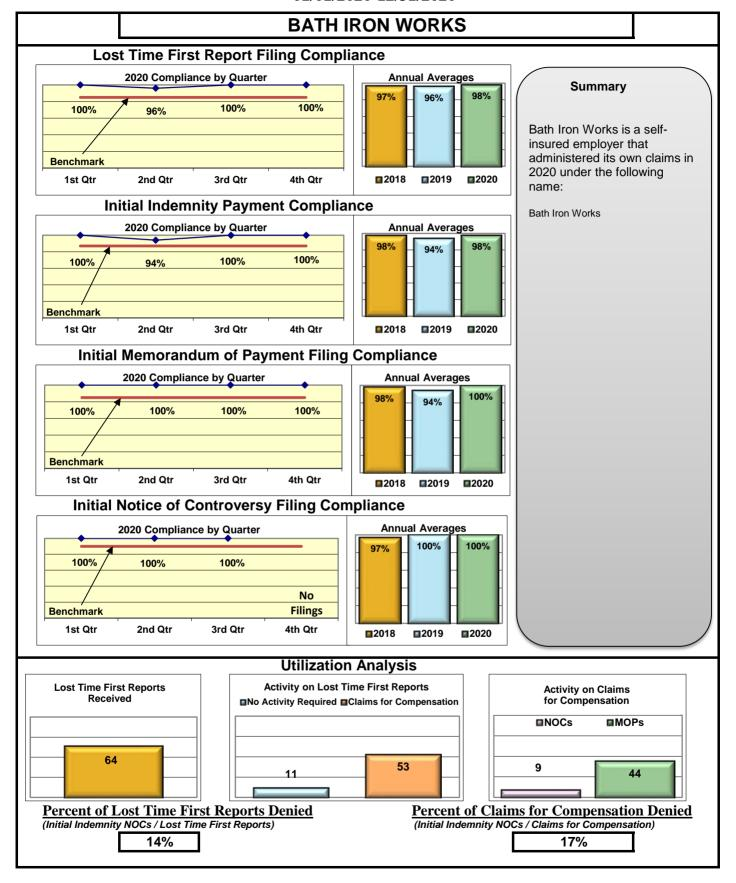


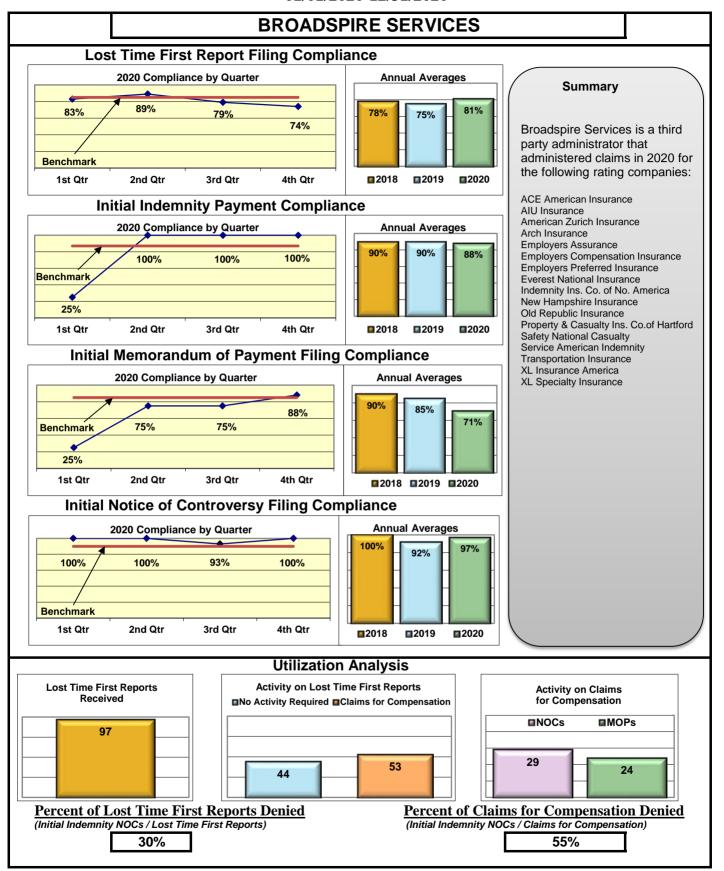


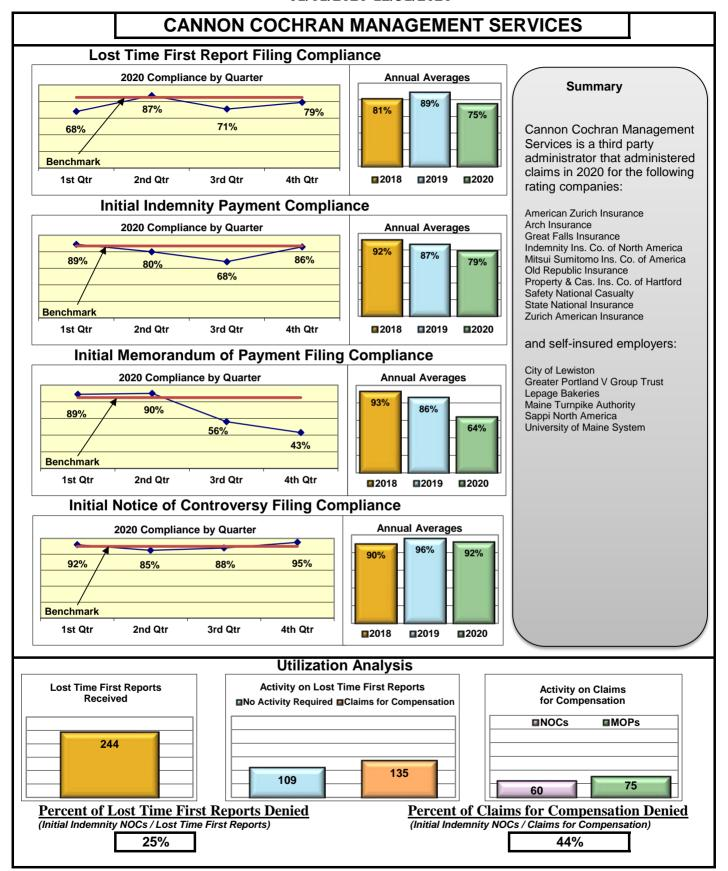


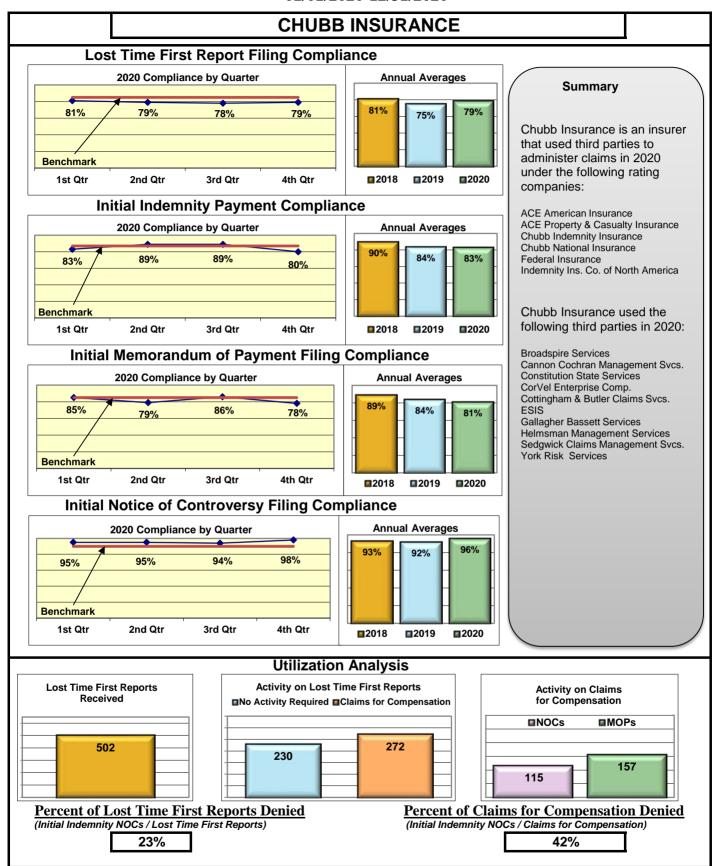


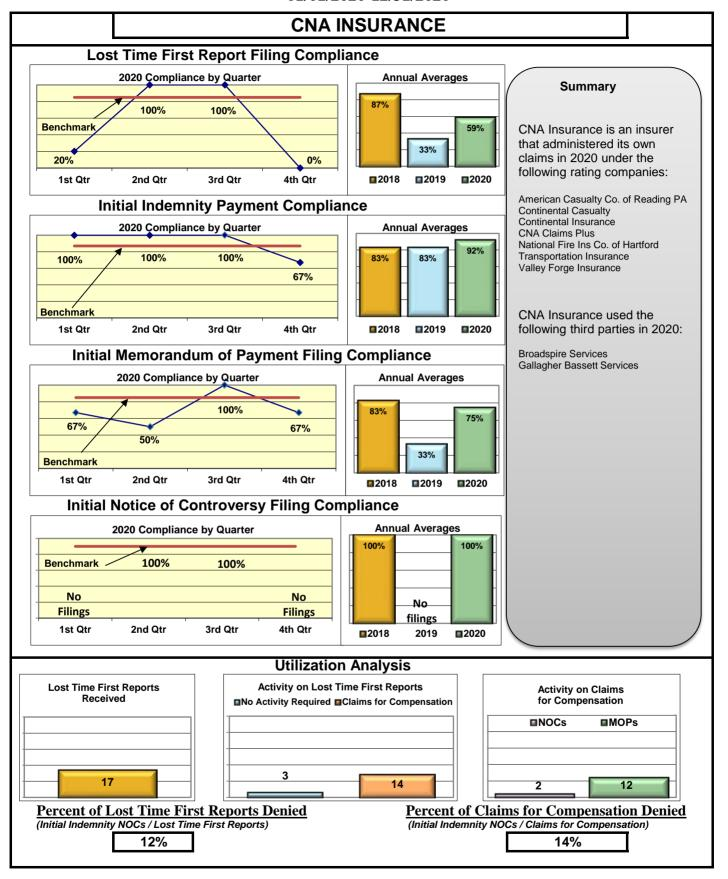


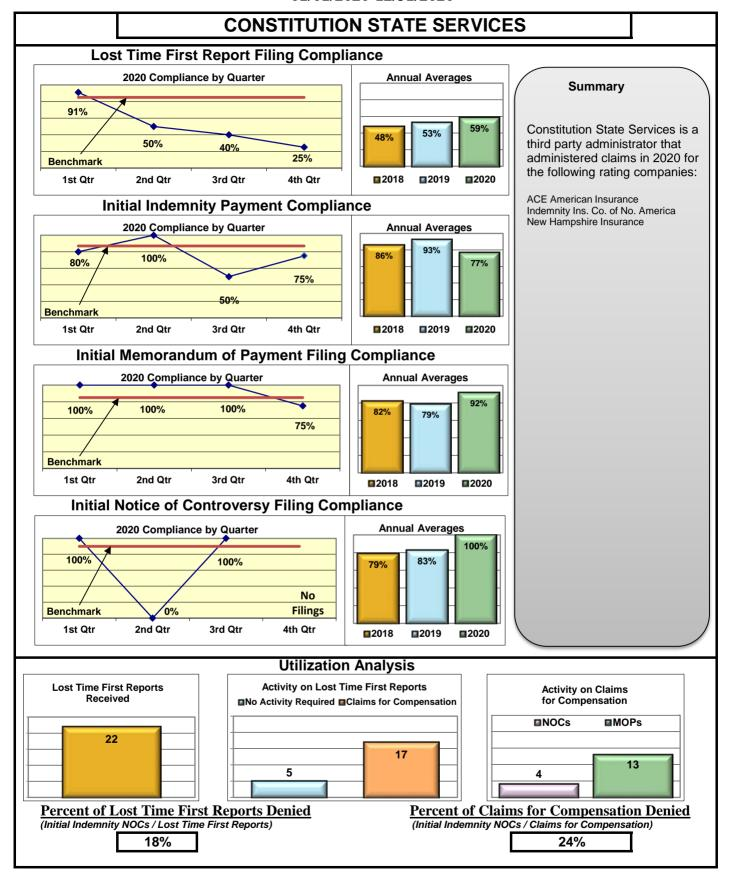


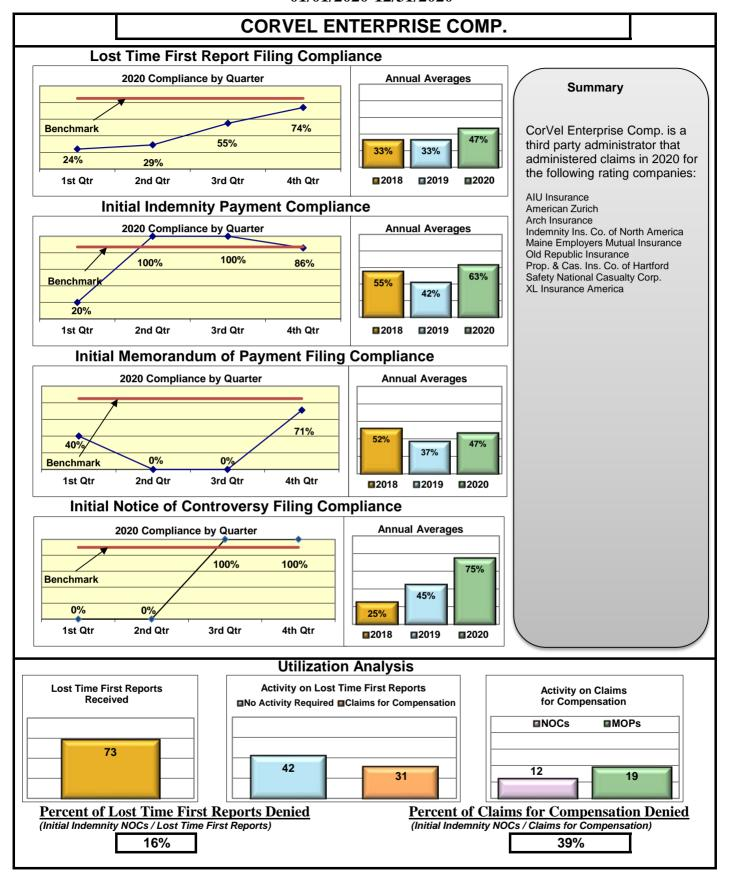


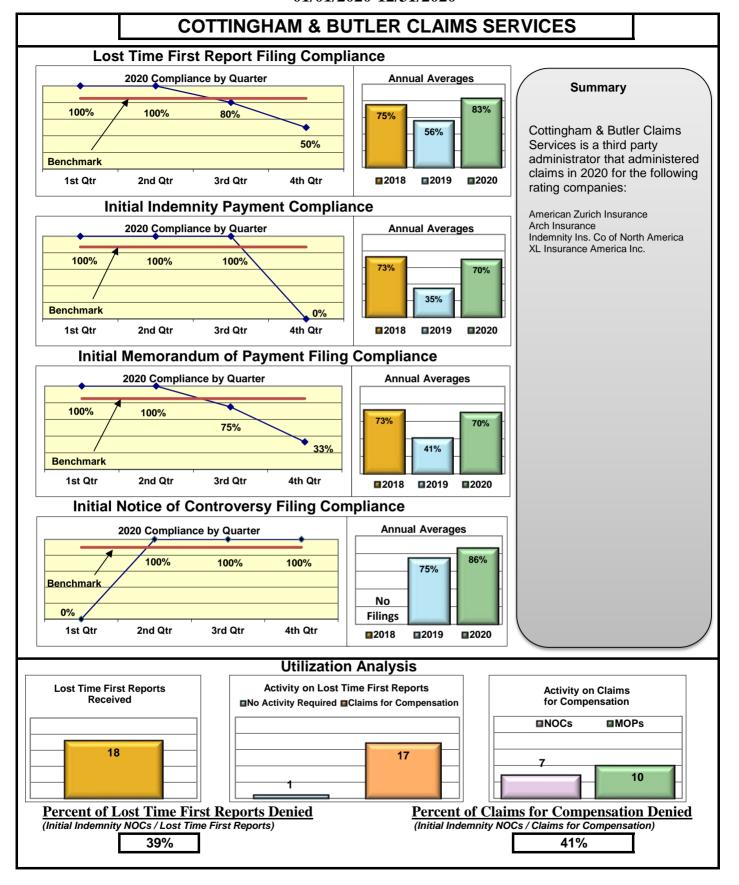


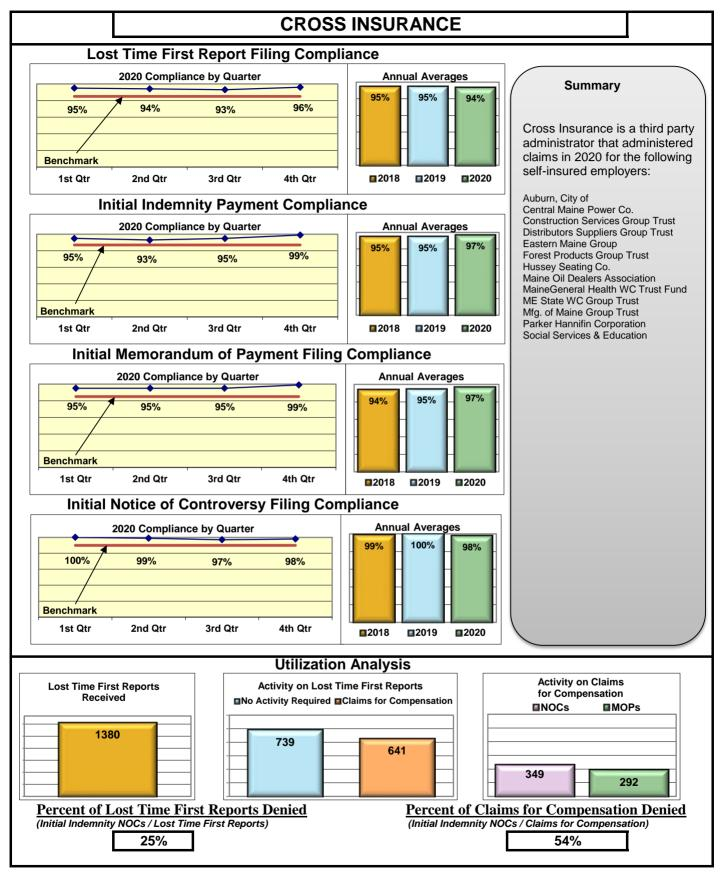


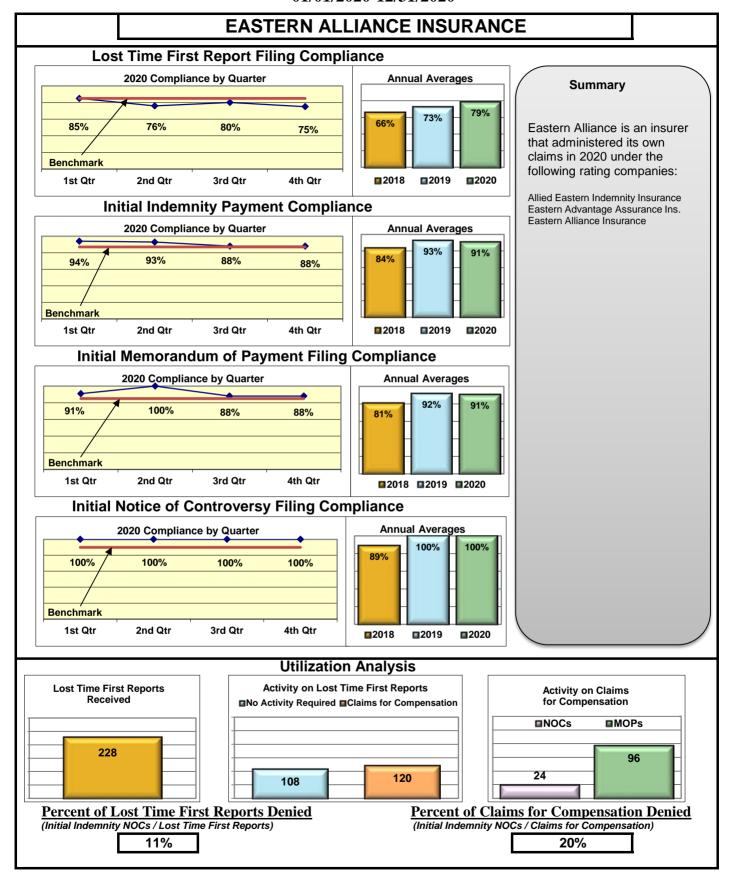


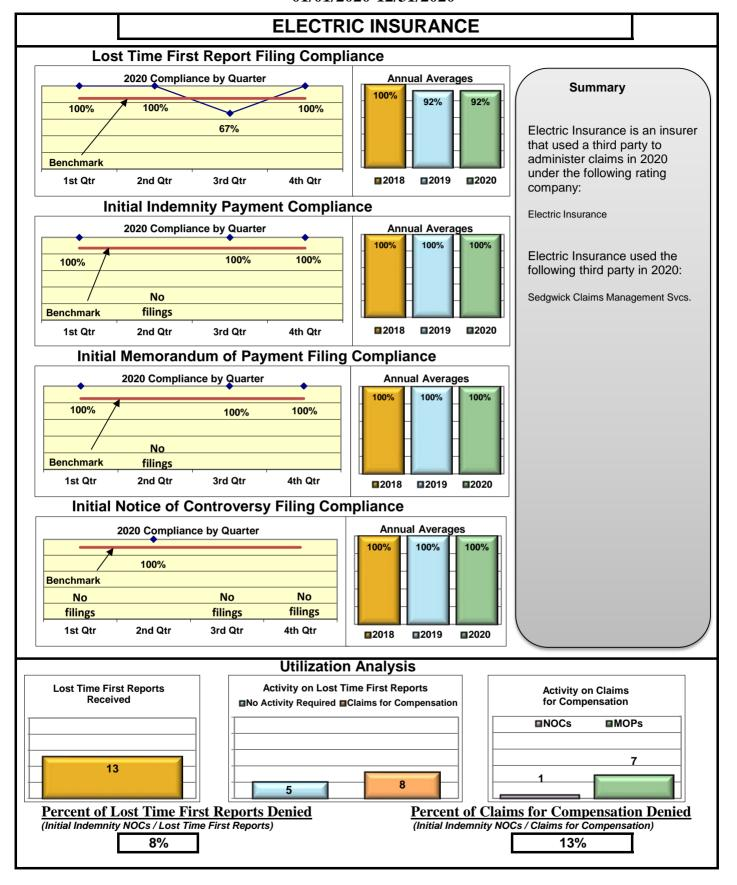


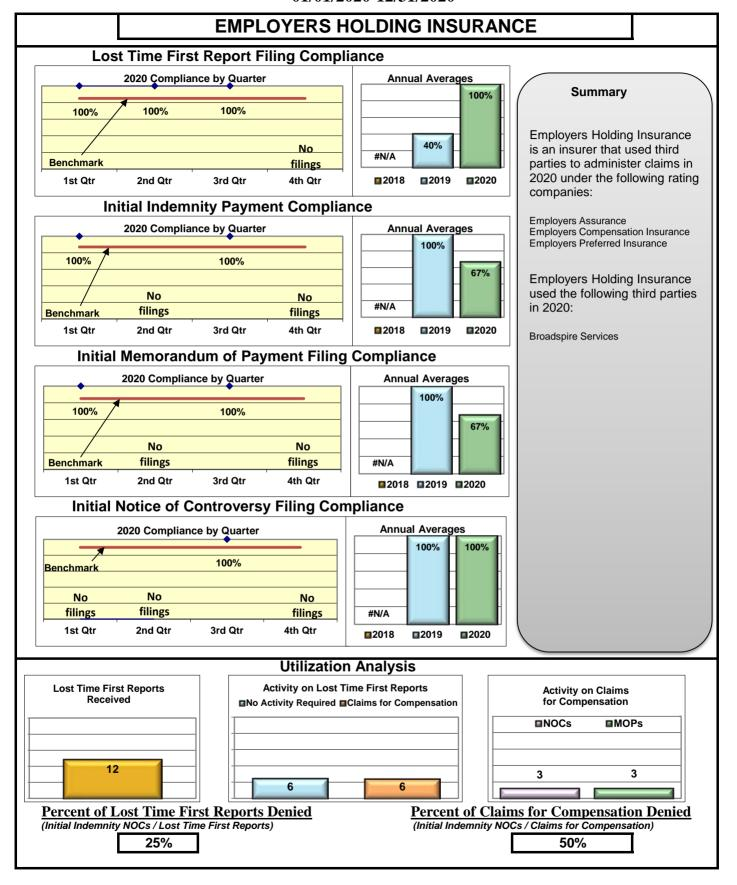


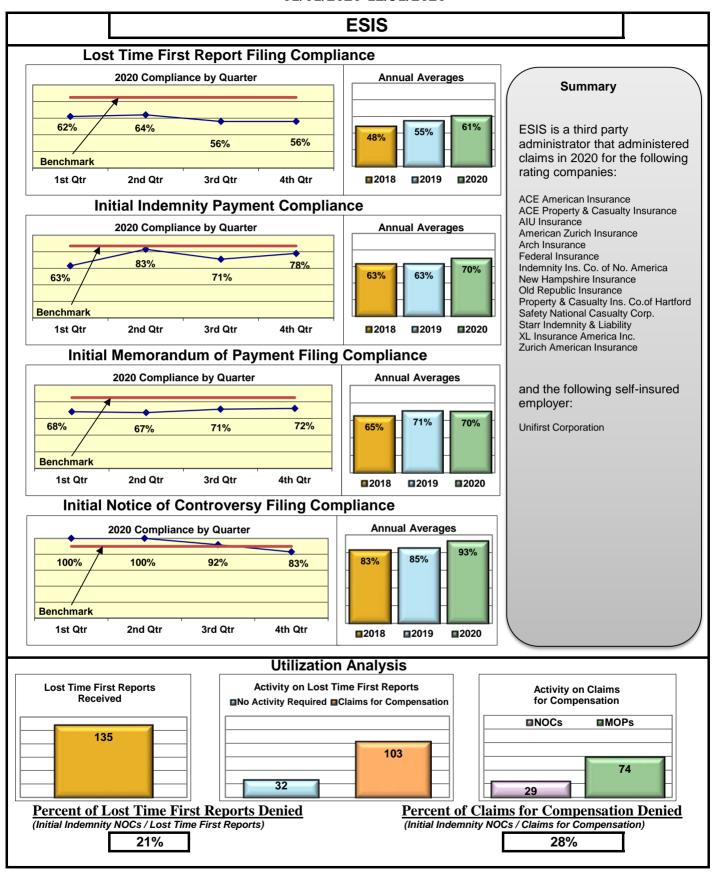


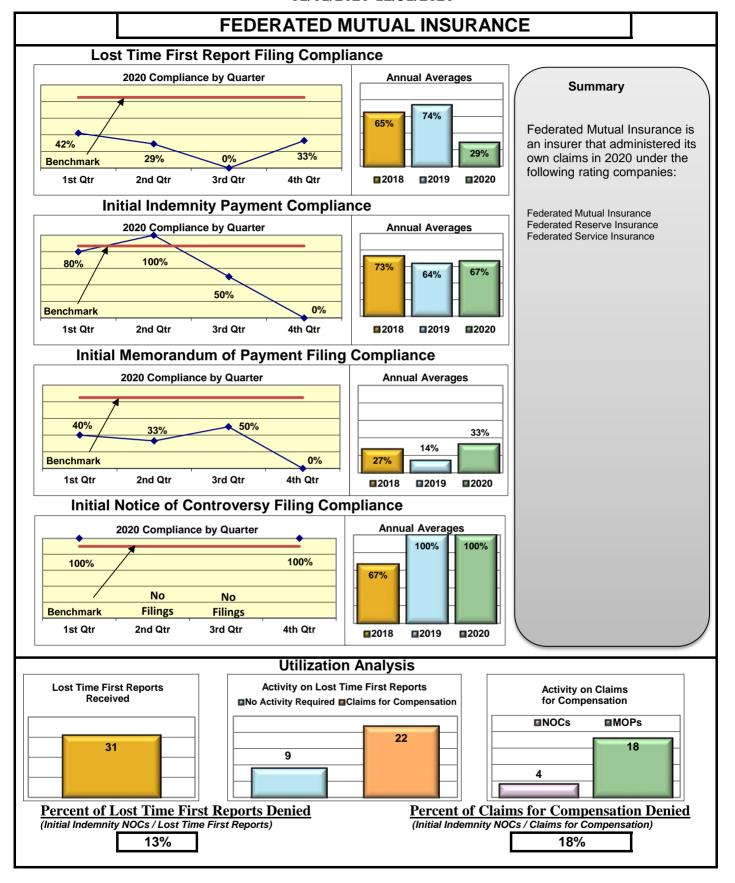


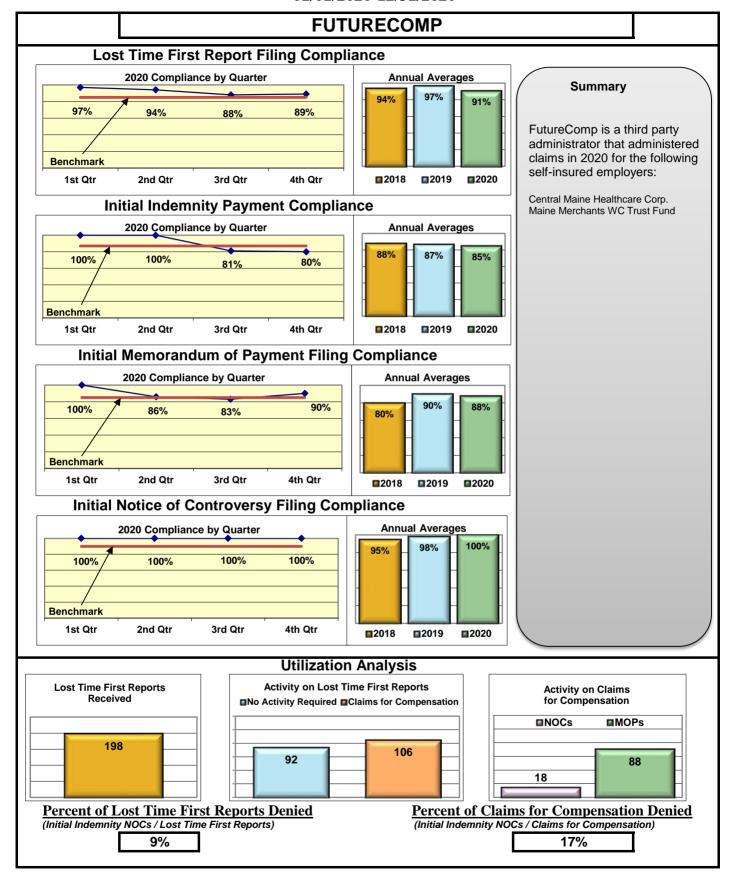


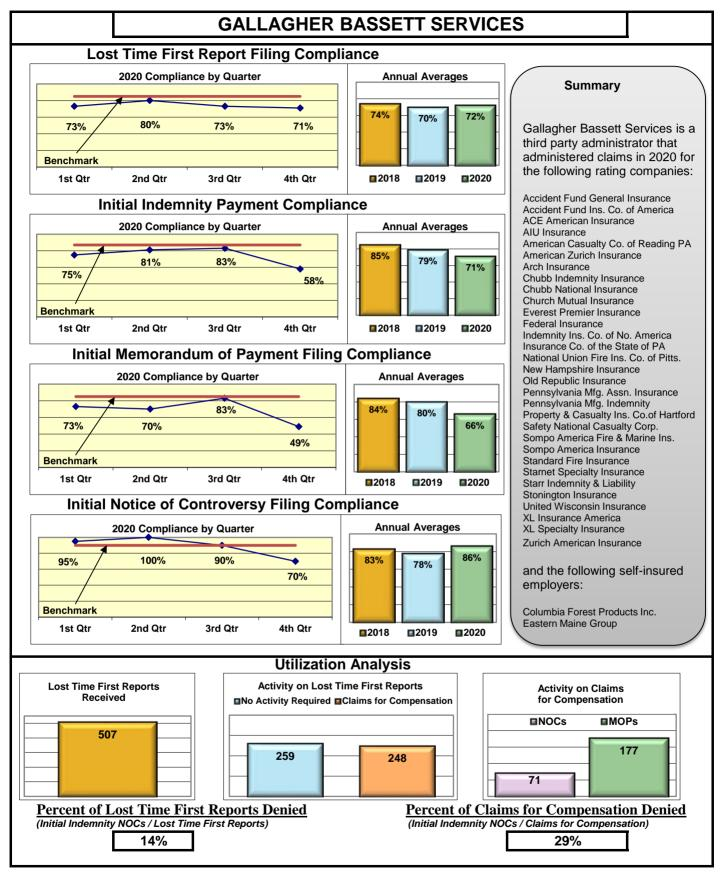


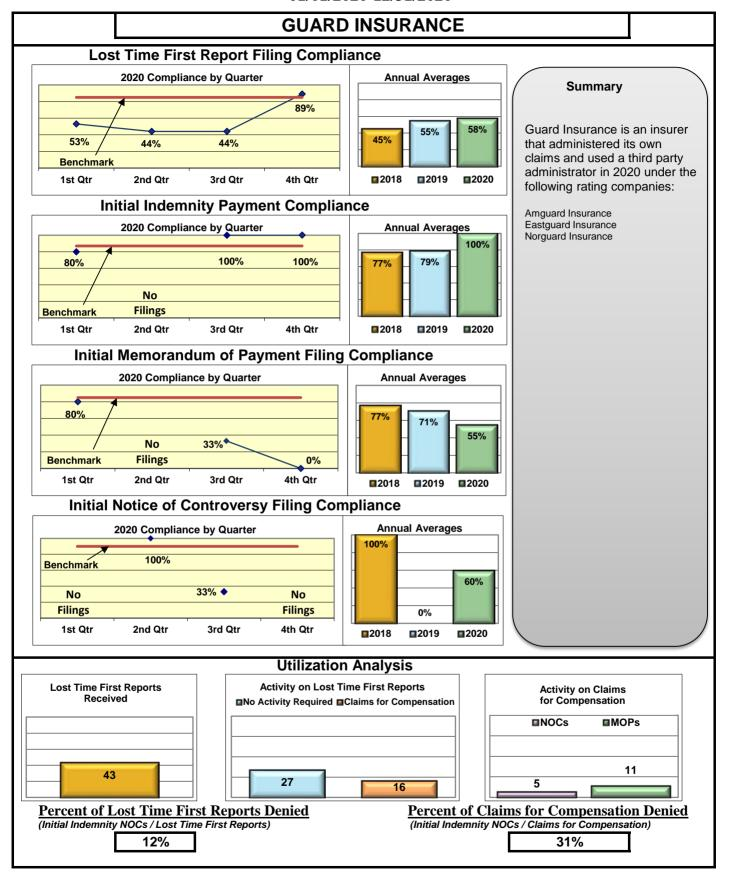


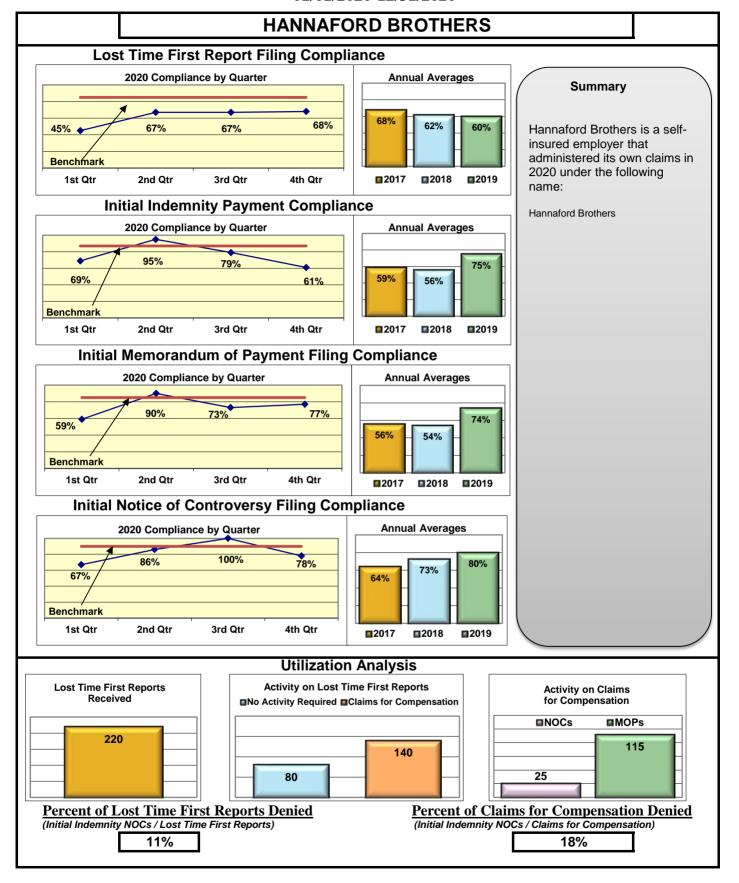


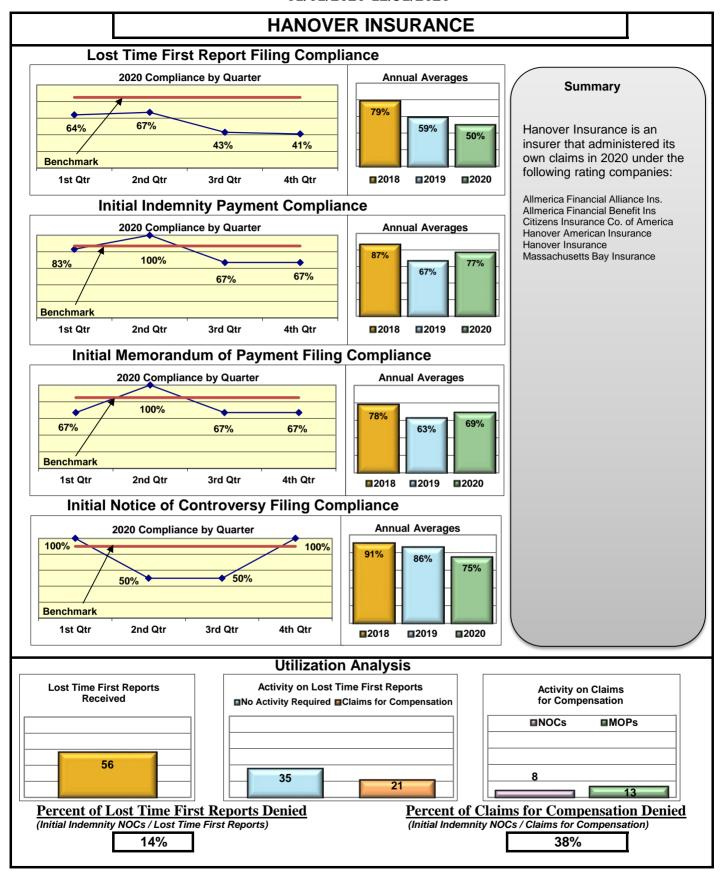


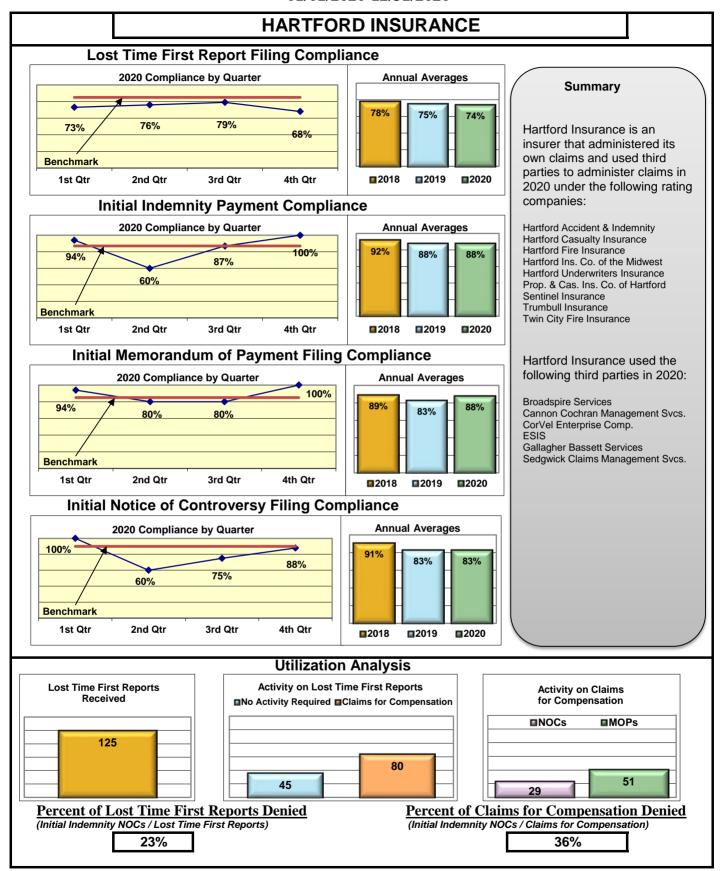


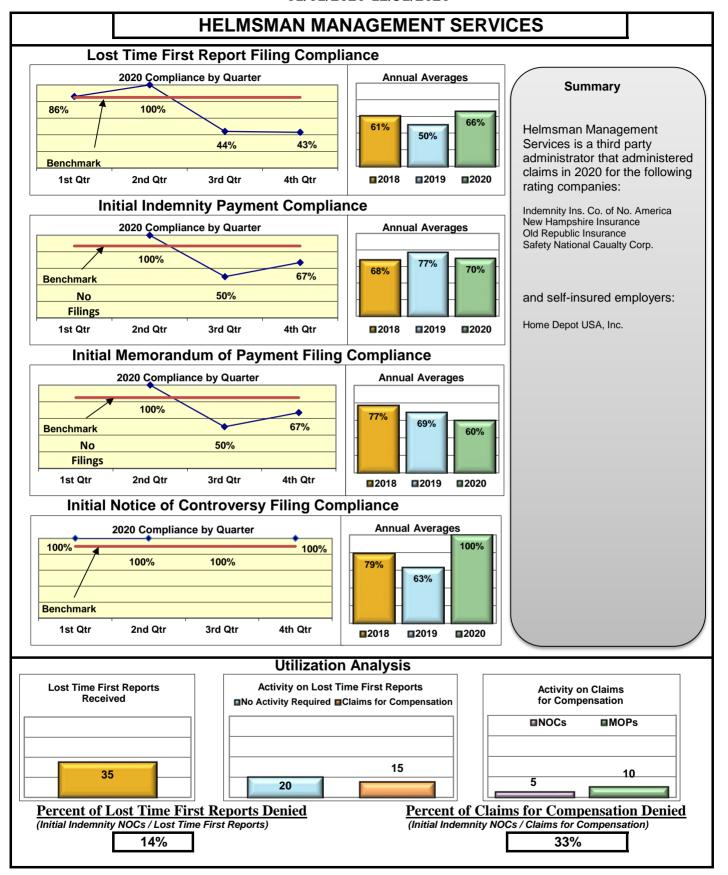


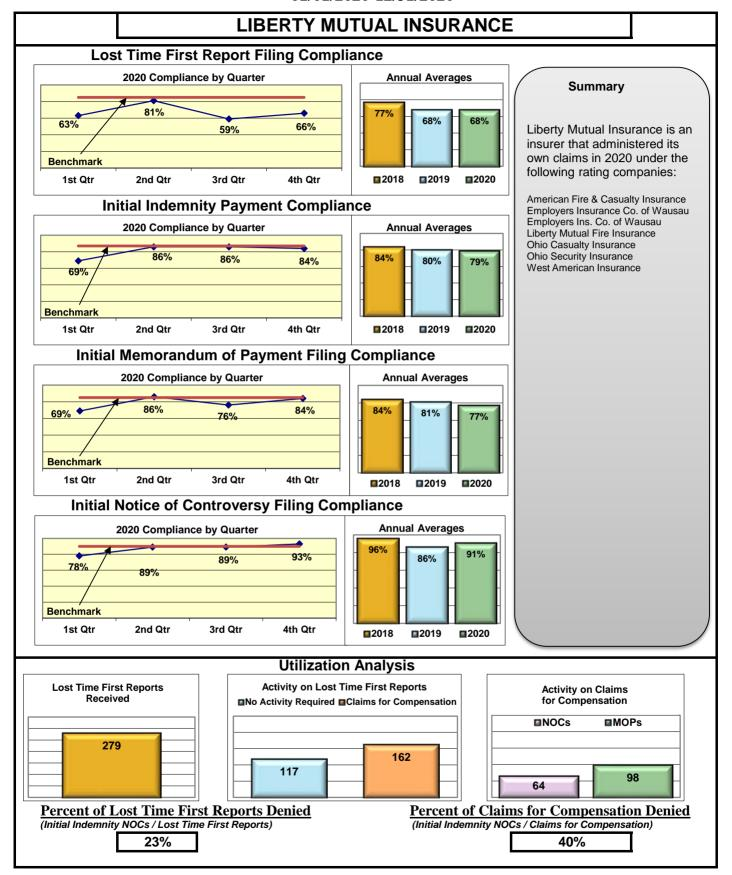


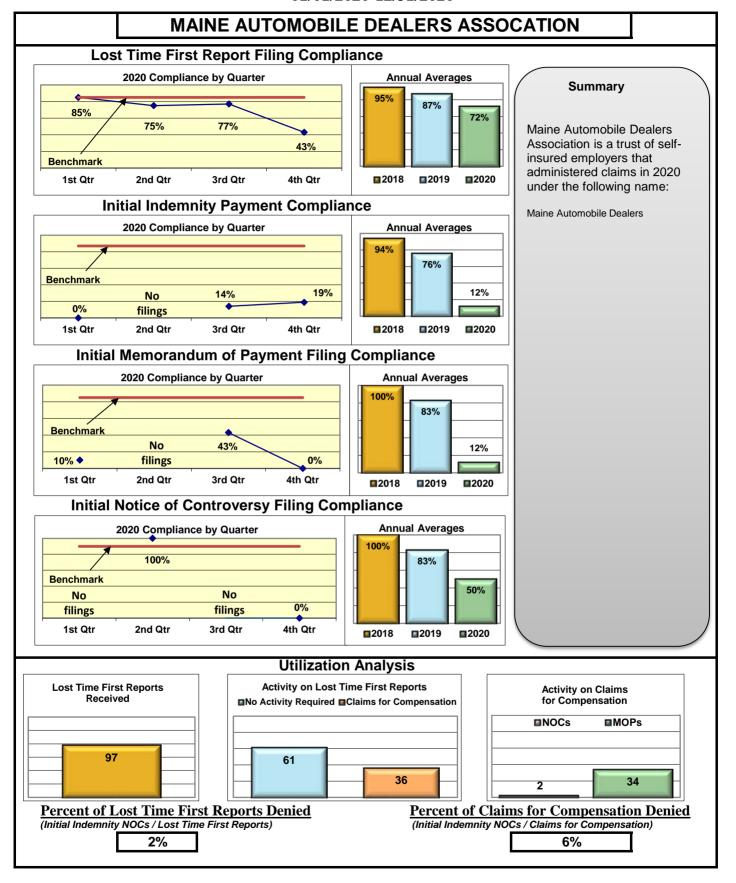


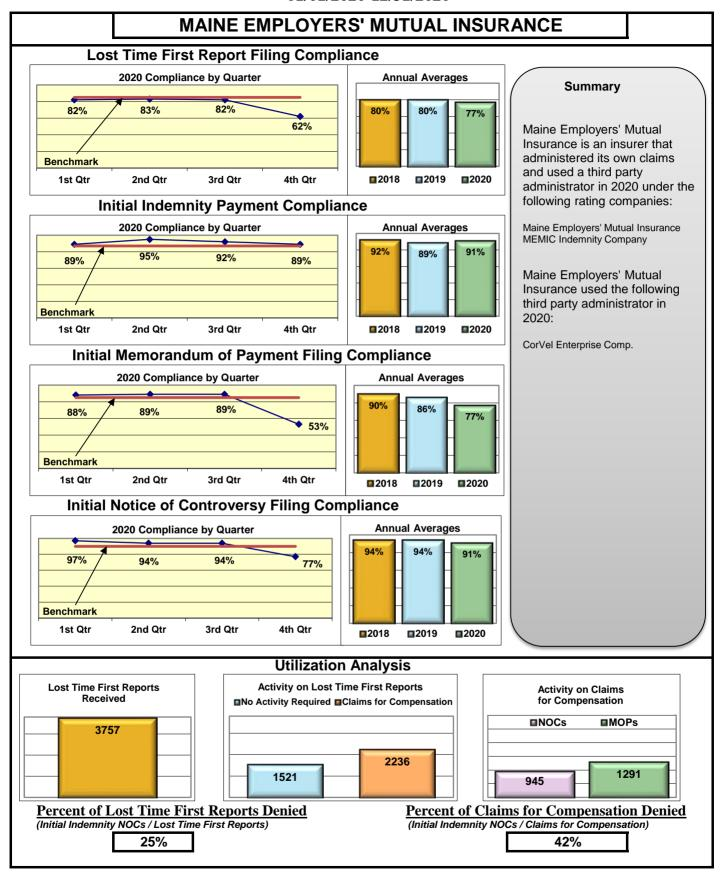


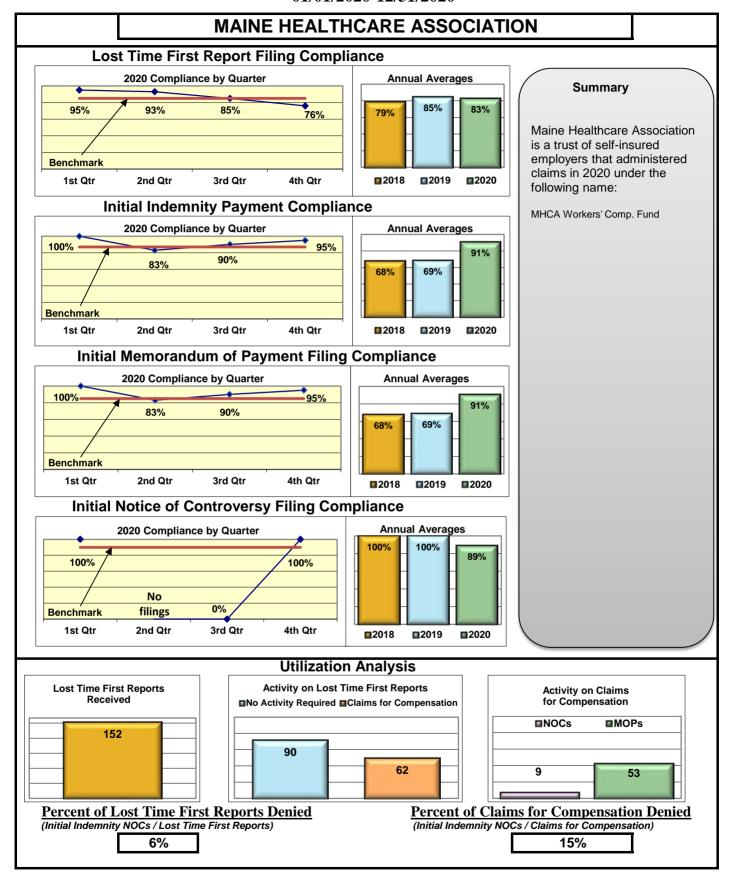


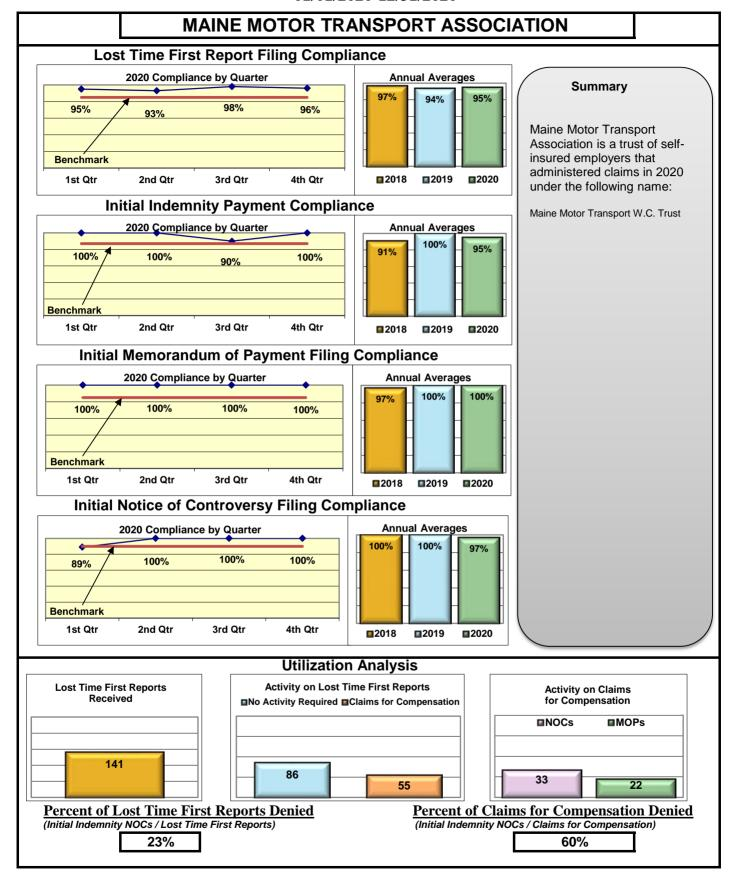


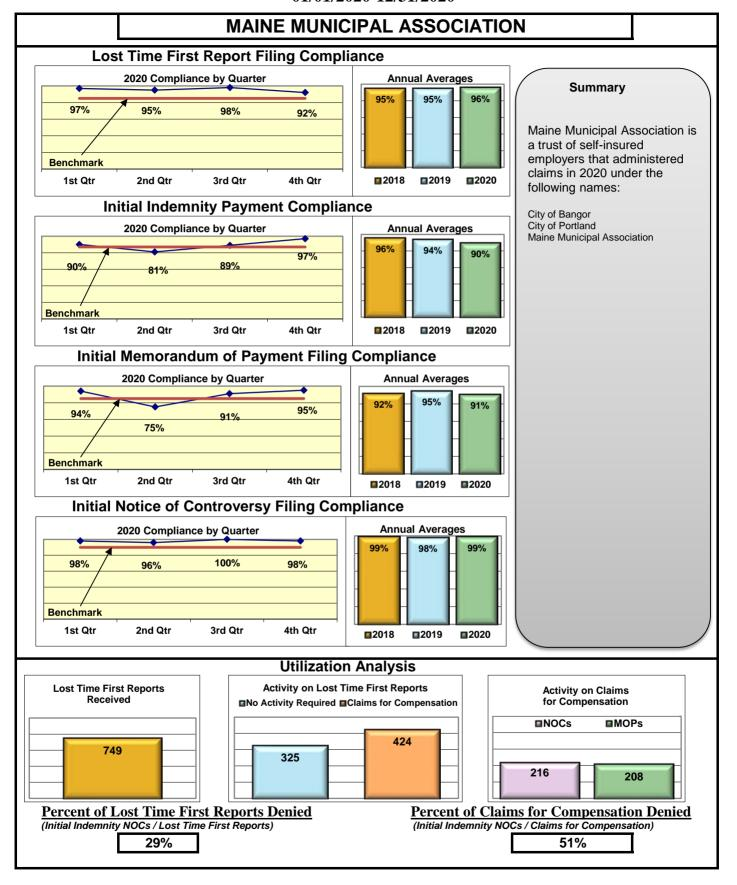


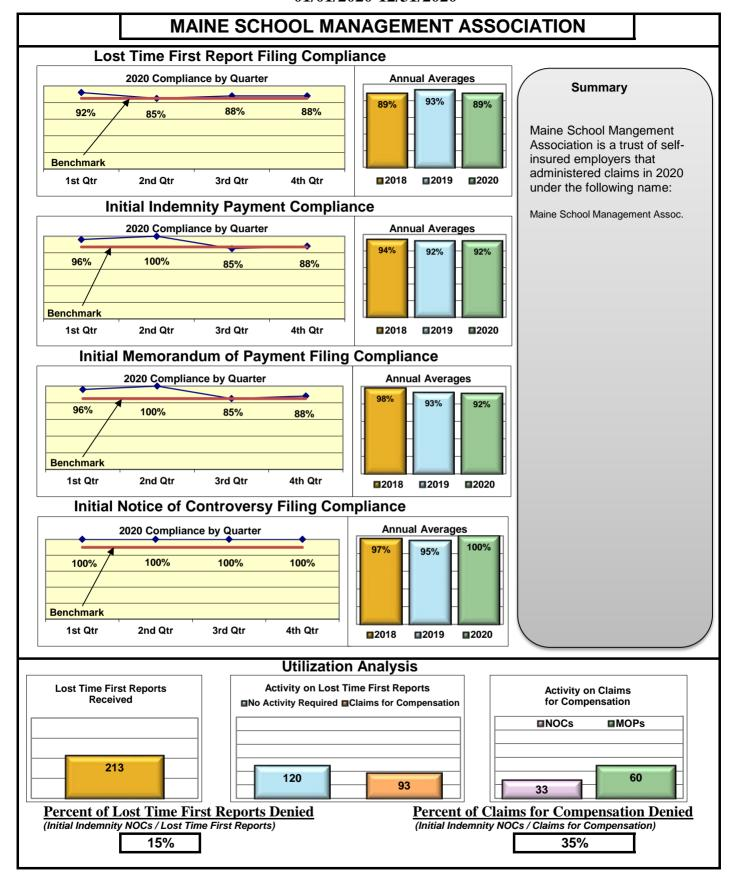


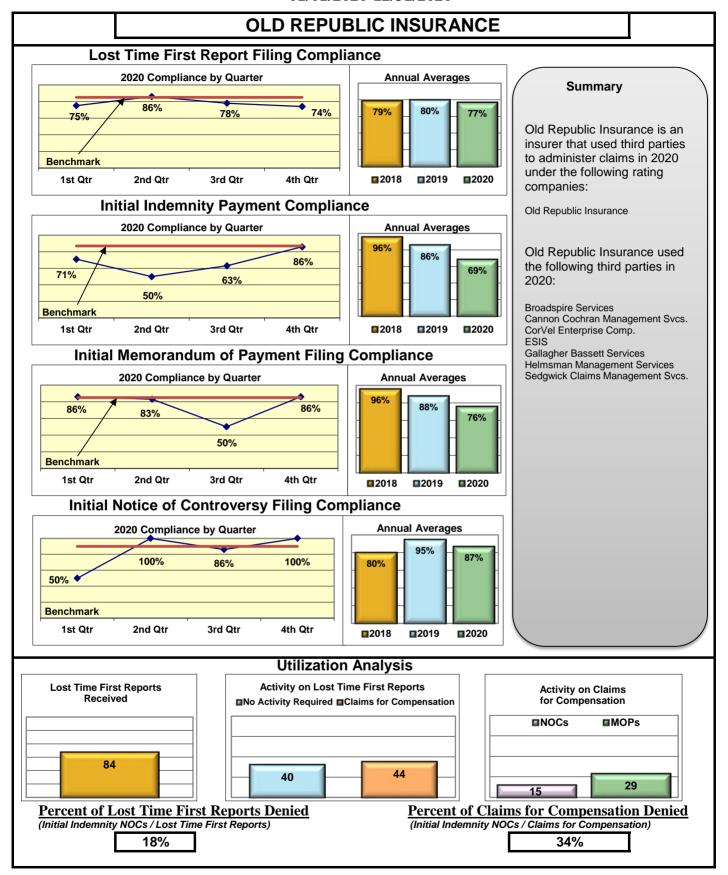


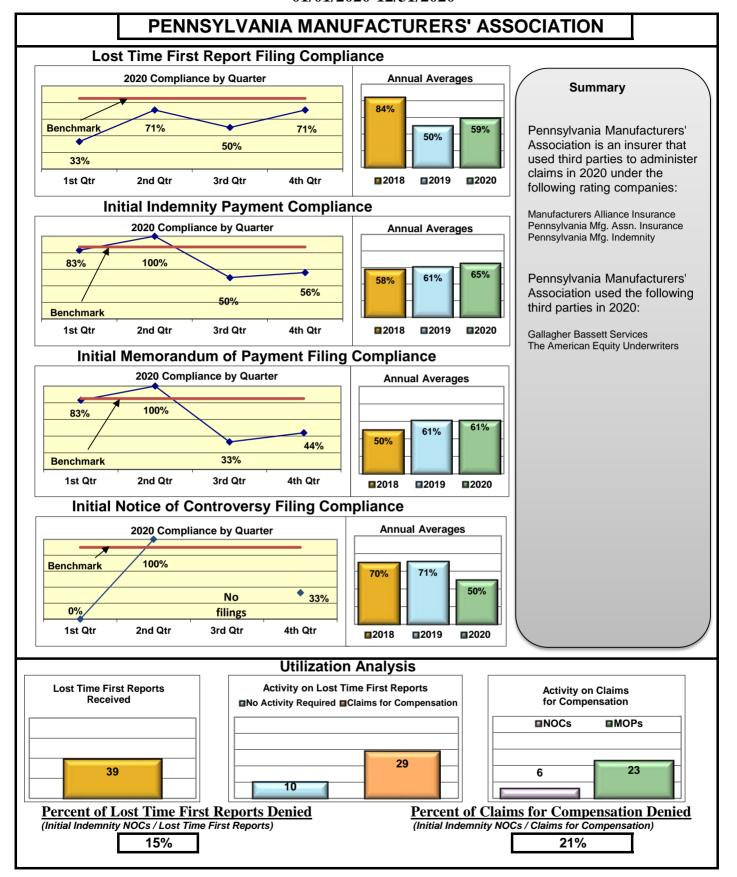


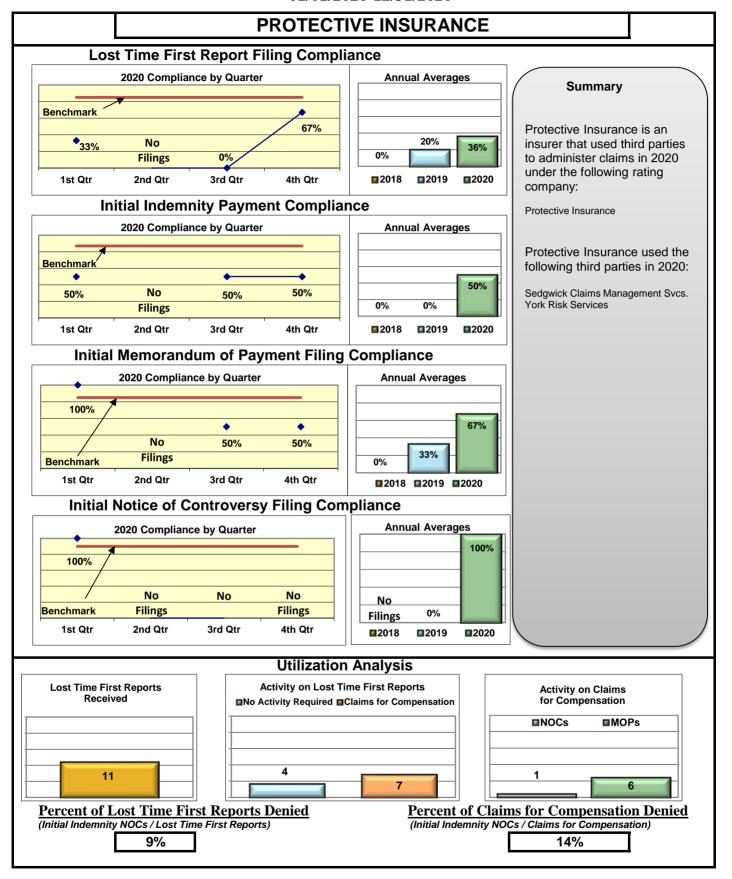


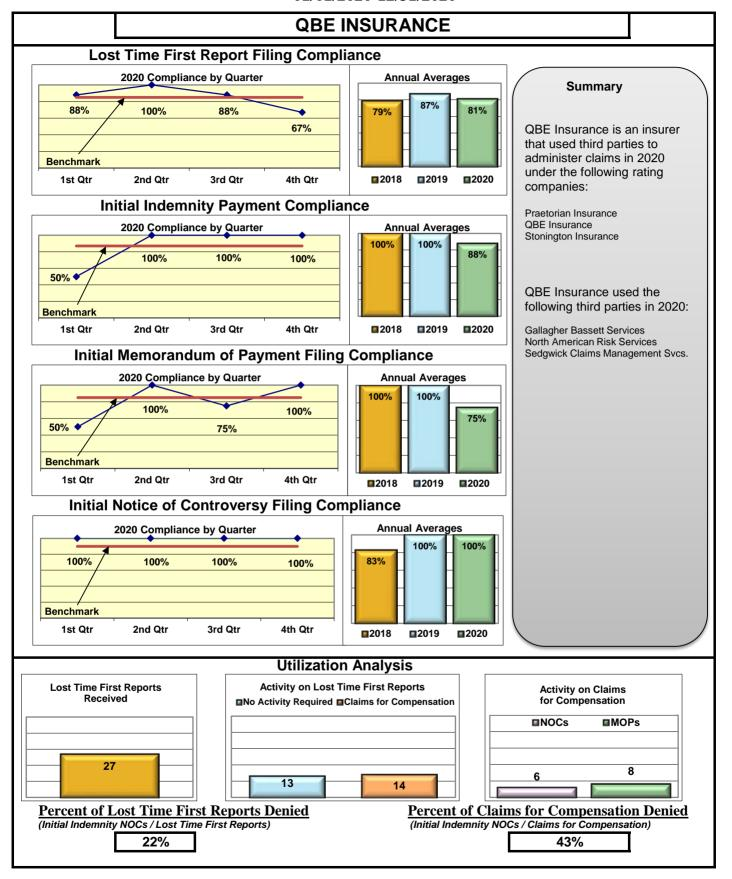


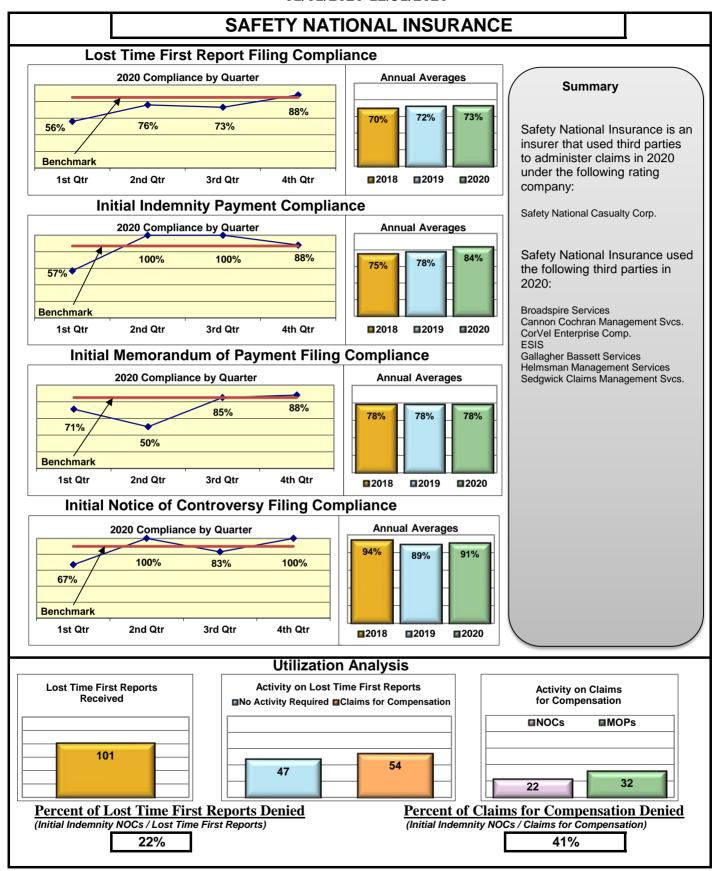


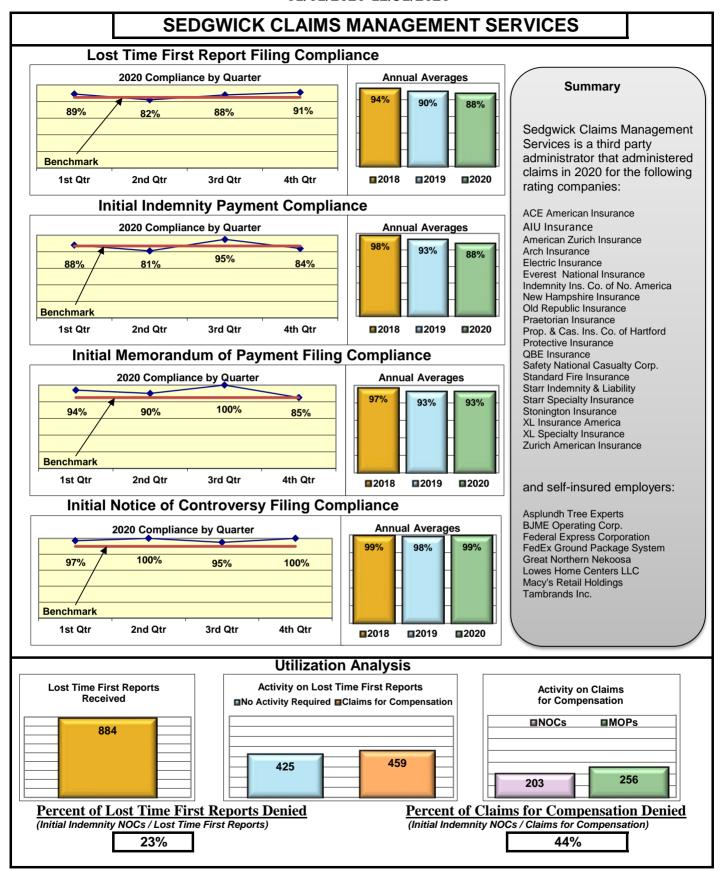


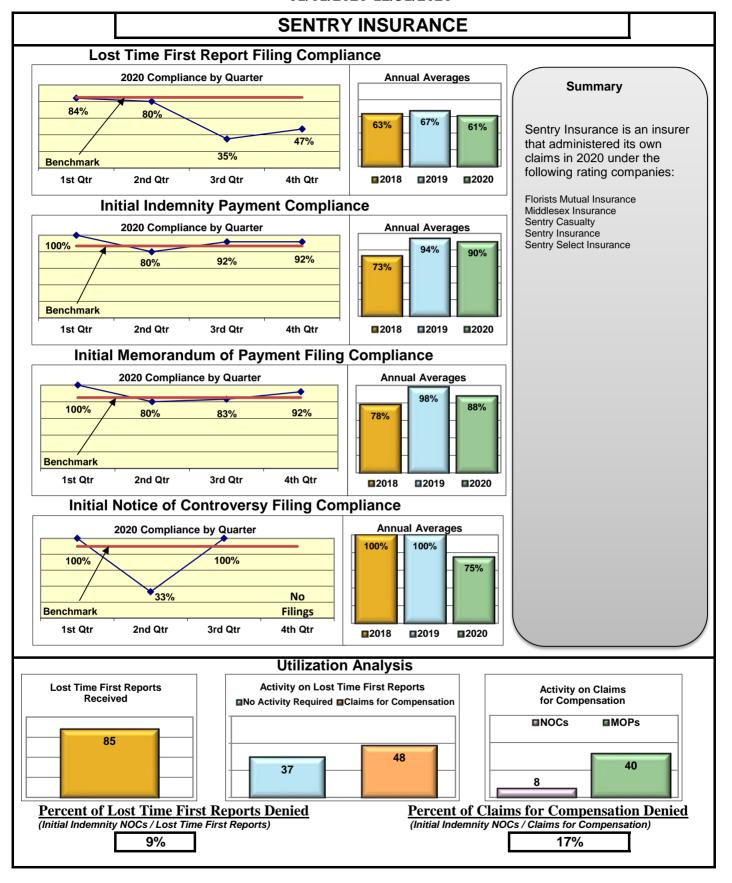


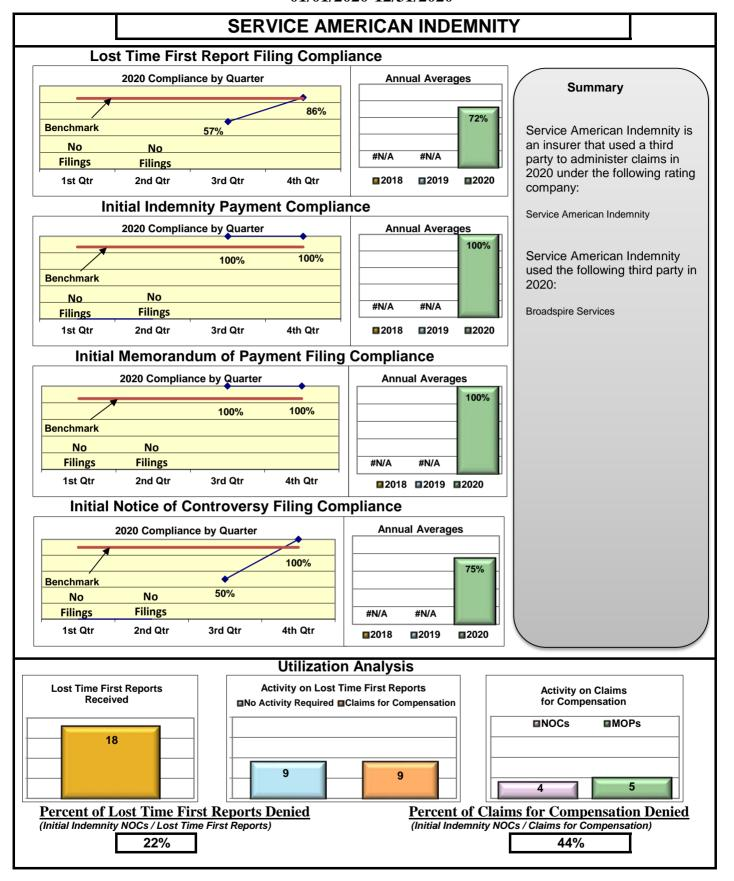


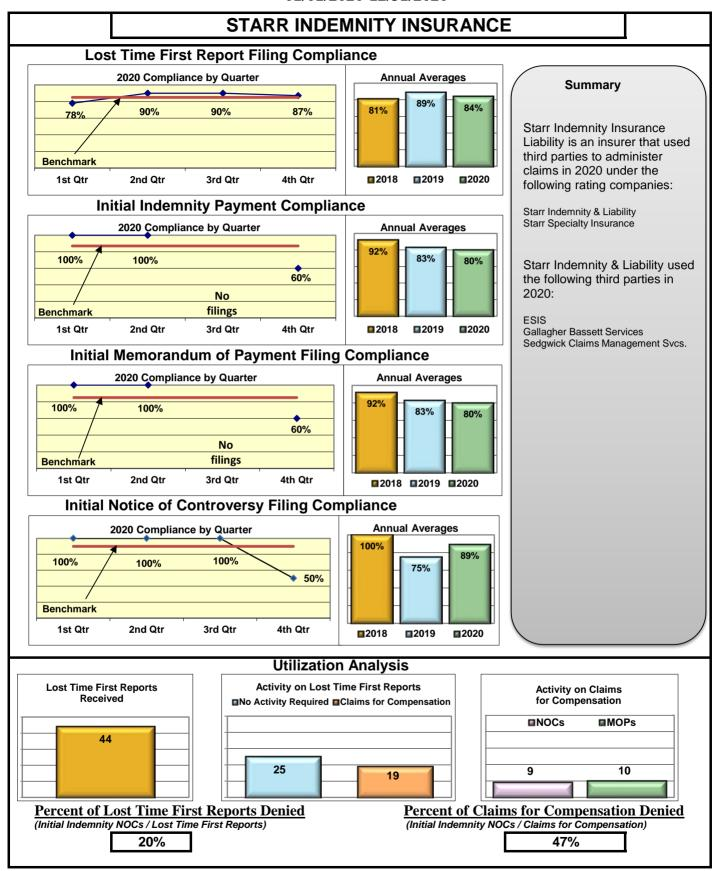


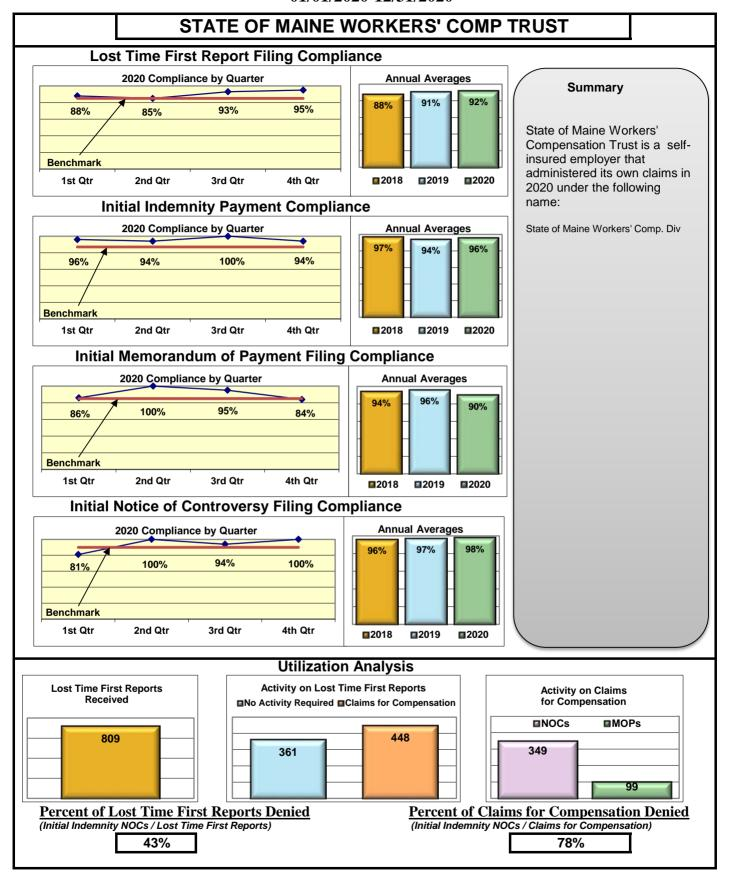


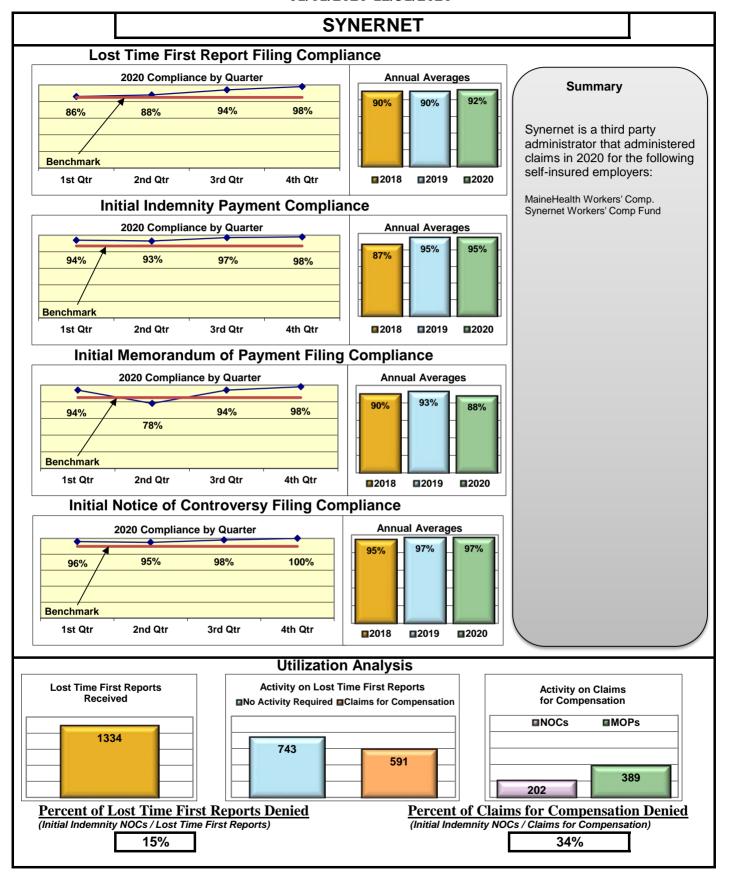


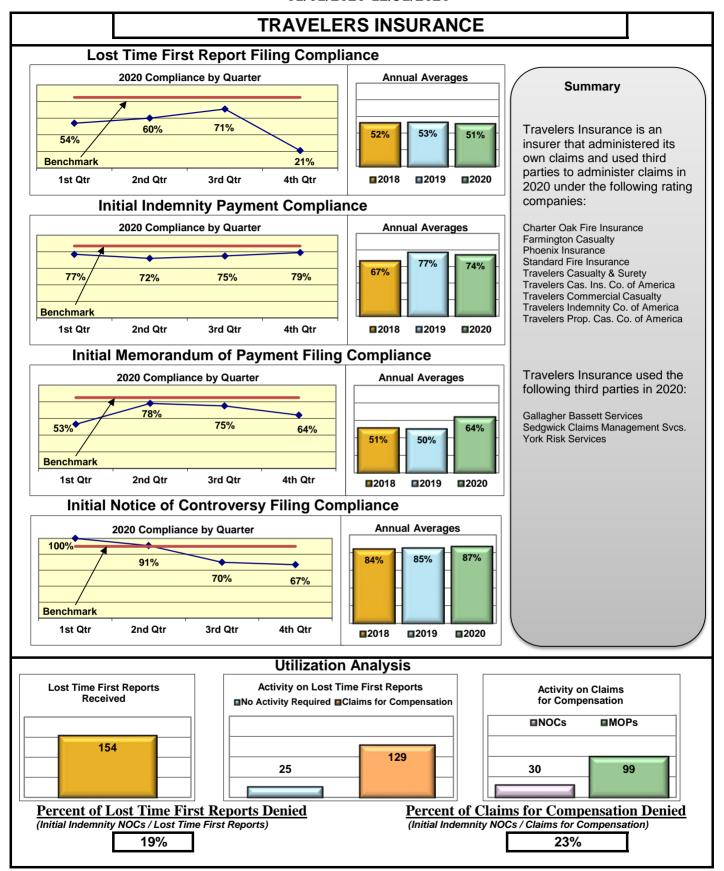


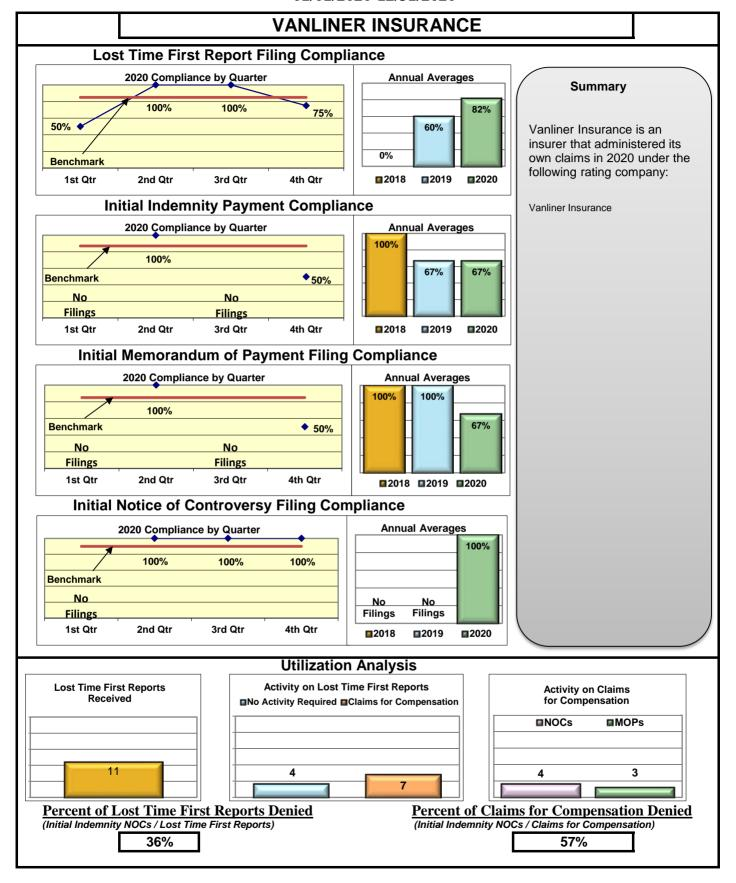


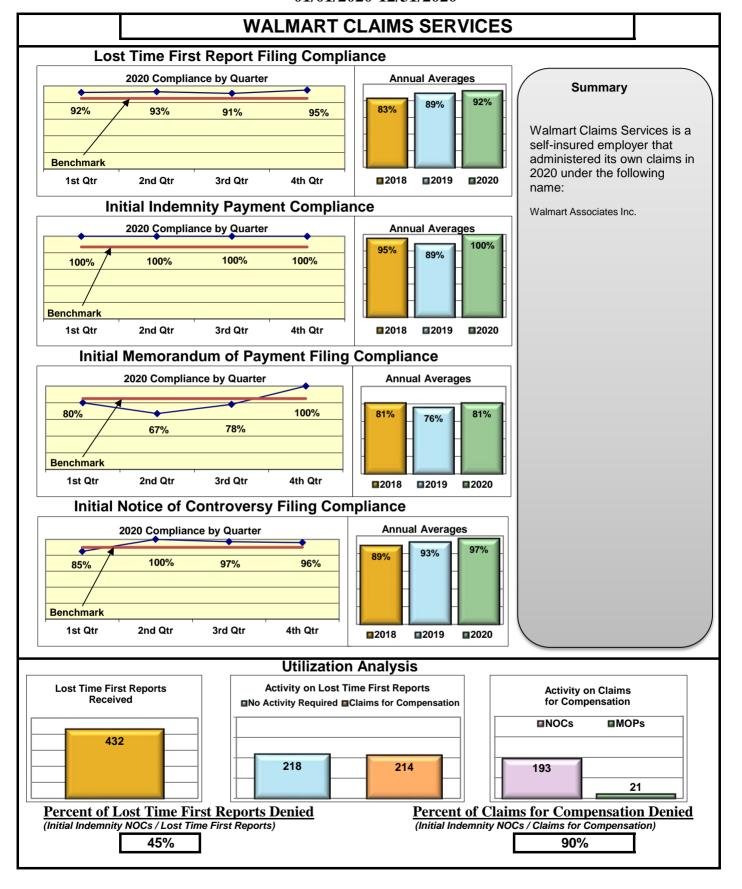


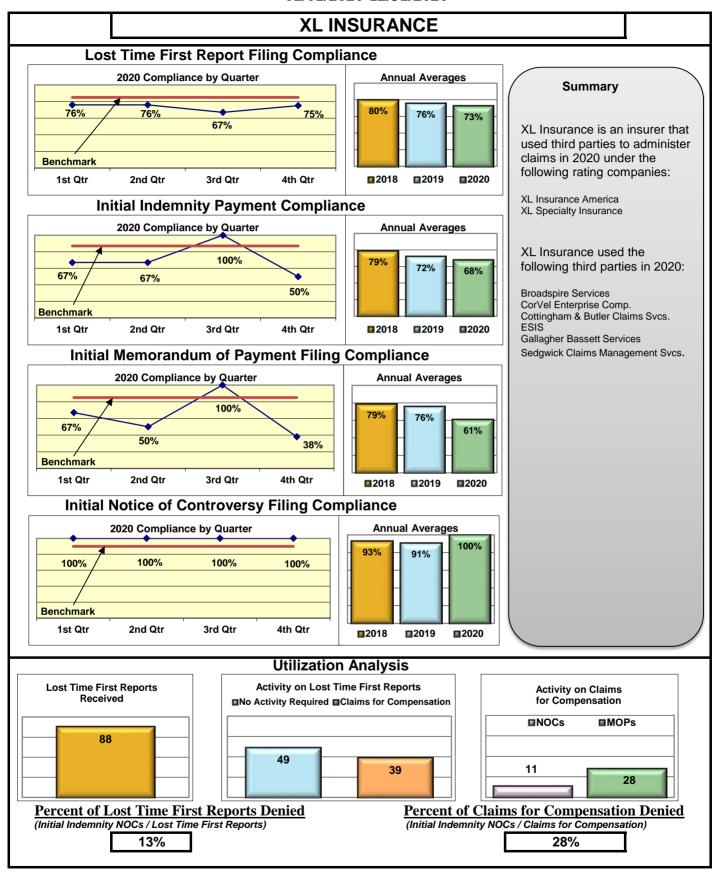


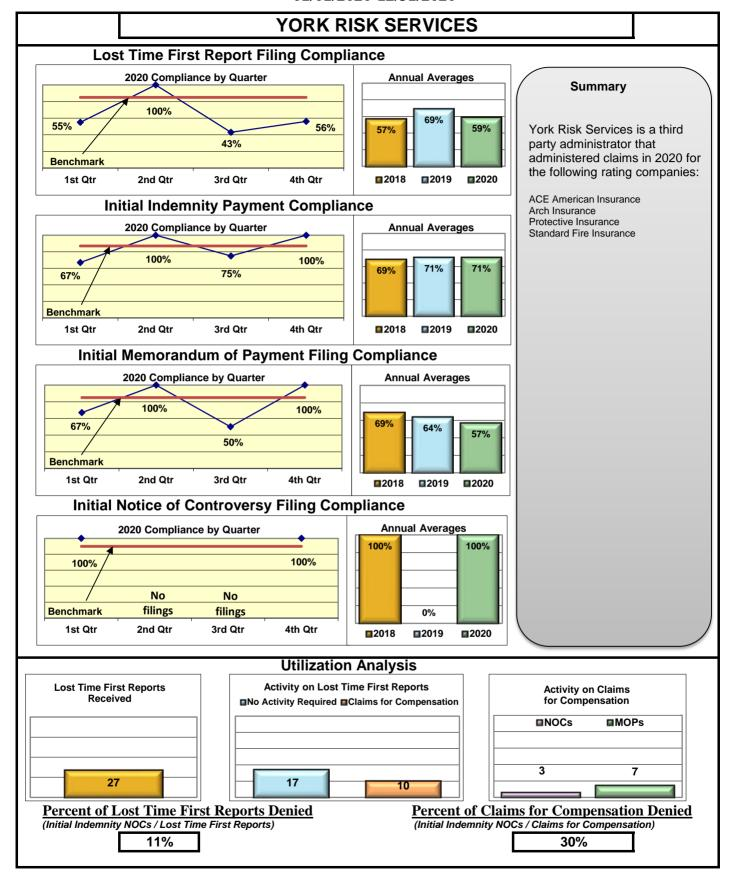


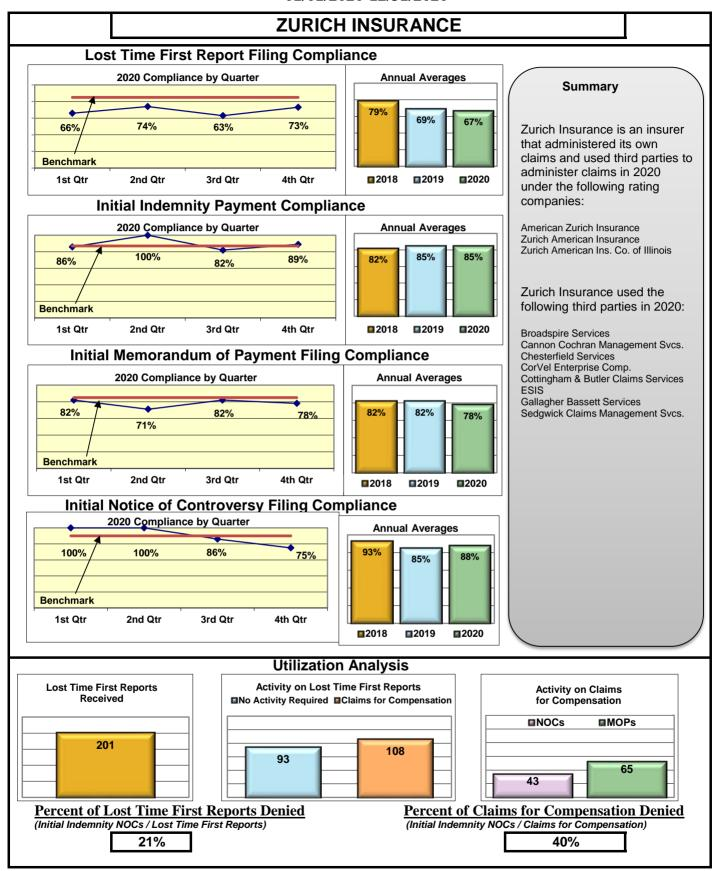












INSURANCE GROUP COMPLIANCE

Lost Time FROI and Initial Indemnity Payments Annual 2020

Insurance Company	Total Lost Time FROIs Filed	Lost Time FROIs Filed Timely	Compliance Percentage	Total Initial Indemnity Payments Made	Initial Indemnity Payments Made Timely	Compliance Percentage	
ACADIA INSURANCE	FROIs Filed	Timely FROIs	Compliance	Payments Made	Timely Payments	Compliar	nce
CA010 ACADIA INSURANCE	225	164	73%	74	66	89%	
Total	225	164	73% ▼	74	66	89%	A
ACADIA INSURANCE Group Total	225	164	73%	74	66	89%	•
ACCIDENT FUND INSURANCE ACCIDENT FUND INSURANCE	FROIs Filed	Timely FROIs	Compliance *	Payments Made	Timely Payments	Compliar *	nce
Total	*	*	*	*	*	*	
ACCIDENT FUND INSURANCE TPA Administered Claims CA190 GALLAGHER BASSETT SERVICES	11	6	55%	3	2	67%	
TPA Total	11	6	55% ▼	3	2	67%	•
ACCIDENT FUND INSURANCE Group Total	11	6	55% ▼	3	2	67%	•
ACUITY MUTUAL INSURANCE CA418 ACUITY MUTUAL INSURANCE	FROIs Filed	Timely FROIs	Compliance 0%	Payments Made No Filings	Timely Payments No Filings	Compliar No Filings	
Total	2	0	0% 🔻	No Filings	No Filings	No Filings	5
ACUITY MUTUAL INSURANCE Group Total	2	0	0% ▼	No Filings	No Filings	No Filings	3
AIG INSURANCE	FROIs Filed	Timely FROIs	Compliance	Payments Made	Timely Payments	Compliar	nce
CA015 AIG CLAIMS, INC	40	33	83%	10	10	100%	
Total	40	33	83% 🔻	10	10	100%	A
AIG INSURANCE TPA Administered Claims CA040 BROADSPIRE SERVICES	2	2	100%	1	1	100%	
CA110 CONSTITUTION STATE SERVICES	1	0	0%	No Filings	No Filings	No Filings	
CA116 CORVEL ENTERPRISE COMP	8	1	13%	No Filings	No Filings	No Filings	,
CA160 ESIS	44	35	80%	28	21	75%	
CA190 GALLAGHER BASSETT SERVICES	138	121	88%	42	32	76%	
CA204 HELMSMAN MANAGEMENT SERVICES	4	3	75%	1	0	0%	
CA300 SEDGWICK CLAIMS MANAGEMENT SERVICES	201	165	82%	79	66	84%	
TPA Total	398	327	82% ▼	151	120	79%	•
AIG INSURANCE Group Total	438	360	82%	161	130	81%	•
AIM MUTUAL GROUP CA472 AIM MUTUAL INSURANCE	FROIs Filed 16	Timely FROIs	Compliance 88%	Payments Made 2	Timely Payments	Compliar 50%	nce
Total	16	14	88%	2	1	50%	•
AIM MUTUAL GROUP Group Total	16	14	88%	2	1	50%	_

[▲] Indicates benchmark met or exceeded

INSURANCE GROUP COMPLIANCE

Lost Time FROI and Initial Indemnity Payments Annual 2020

Insurance Company	Total Lost Time FROIs Filed	Lost Time FROIs Filed Timely	Compliance Percentage	Total Initial Indemnity Payments Made	Initial Indemnity Payments Made Timely	Compliar Percenta		
AMTRUST INSURANCE	FROIs Filed	Timely FROIs	Compliance	Payments Made	nts Made Timely Payments		Compliance	
CA437 SECURITY NATIONAL INSURANCE	1	0	0%	No Filings	No Filings	No Filings	;	
CA342 TECHNOLOGY INSURANCE	33	13	39%	10	7	70%		
CA381 WESCO INSURANCE	27	10	37%	9	7	78%		
Total	61	23	38% ▼	19	14	74%	•	
AMTRUST INSURANCE Group Total	61	23	38% ▼	19	14	74%	•	
ARCH INSURANCE	FROIs Filed	Timely FROIs	Compliance	Payments Made	Timely Payments	Complia	nce	
ARCH INSURANCE	*	*	*	*	*	*		
CA072 CHARTER OAK FIRE INSURANCE	*	*	*	*	*	*		
Total	*	*	*	*	*	*		
ARCH INSURANCE TPA Administered Claims								
CA040 BROADSPIRE SERVICES	35	28	80%	9	8	89%		
CA070 CANNON COCHRAN MANAGEMENT SERVICES	3	2	67%	No Filings	No Filings	No Filings	,	
CA116 CORVEL ENTERPRISE COMP	2	0	0%	2	0	0%		
CA117 COTTINGHAM & BUTLER CLAIMS SERVICES	13	13	100%	6	4	67%		
CA160 ESIS	3	1	33%	2	1	50%		
CA190 GALLAGHER BASSETT SERVICES	23	17	74%	9	3	33%		
CA300 SEDGWICK CLAIMS MANAGEMENT SERVICES	6	4	67%	3	3	100%		
CA340 YORK RISK SERVICES	9	6	67%	2	2	100%		
TPA Total	94	71	76% ▼	33	21	64%	•	
ARCH INSURANCE Group Total	94	71	76% ▼	33	21	64%	•	
BATH IRON WORKS CA036 BATH IRON WORKS	FROIs Filed 64	Timely FROIs 63	Compliance 98%	Payments Made 44	Timely Payments 43	Complian 98%	псе	
Total	64	63	98% 🔺	44	43	98%	A	
BATH IRON WORKS Group Total	64	63	98%	44	43	98%	A	
BERKSHIRE HATHAWAY INSURANCE	FROIs Filed	Timely FROIs	Compliance	Payments Made	Timely Payments	Complia	nce	
CA114 BERKSHIRE HATHAWAY HOMESTATE INSURANCE	7	0	0%	7	3	43%		
Total	7	0	0% ▼	7	3	43%	•	
BERKSHIRE HATHAWAY INSURANCE Group Total	7	0	0% ▼	7	3	43%	•	
BROADSPIRE SERVICES	FROIs Filed	Timely FROIs	Compliance	Payments Made	Timely Payments	Complia	nce	
CA040 BROADSPIRE SERVICES	97	79	81%	24	21	88%		
Total	97	79	81% 🔻	24	21	88%	A	
BROADSPIRE SERVICES Group Total	97	79	81%	24	21	88%	A	

[▲] Indicates benchmark met or exceeded

INSURANCE GROUP COMPLIANCE

Lost Time FROI and Initial Indemnity Payments Annual 2020

Insurance Company	Total Lost Time FROIs Filed	Lost Time FROIs Filed Timely	Compliance Percentage	Total Initial Indemnity Payments Made	Initial Indemnity Payments Made Timely		
CANNON COCHRAN MANAGEMENT SERVICES	FROIs Filed	Timely FROIs	Compliance	Payments Made	Timely Payments	Compliand	се
CA070 CANNON COCHRAN MANAGEMENT SERVICES	244	184	75%	75	59	79%	
Total	244	184	75% ▼	75	59	79%	•
CANNON COCHRAN MANAGEMENT SERVICES Group Total	244	184	75% 🔻	75	59	79%	•
CHEROKEE INSURANCE	FROIs Filed	Timely FROIs	Compliance	Payments Made	Timely Payments	Compliance	
CA044 CHEROKEE INSURANCE	3	3	100%	3	3	100%	
Total	3	3	100%	3	3	100%	_
CHEROKEE INSURANCE Group Total	3	3	100% 🔺	3	3	100%	A
CHESTERFIELD SERVICES	FROIs Filed	Timely FROIs	Compliance	Payments Made	Timely Payments	Compliand	се
CA080 CHESTERFIELD SERVICES	6	3	50%	5	4	80%	
Total	6	3	50% ▼	5	4	80%	•
CHESTERFIELD SERVICES Group Total	6	3	50%	5	4	80%	•
CHUBB INSURANCE	FROIs Filed	Timely FROIs	Compliance	Payments Made	Timely Payments	Compliano	ce
ACE AMERICAN INSURANCE COMPANY	*	*	*	*	*	*	
ACE INSURANCE	*	*	*	*	*	*	
CA046 CHUBB INSURANCE	*	*	*	*	*	*	
CA090 FEDERAL INSURANCE	*	*	*	*	*	*	
INDEMNITY INS CO OF NORTH AMERICA	*	*	*	*	*	*	
PACIFIC INDEMNITY CO	*	*	*	*	*	*	
Total	*	*	*	*	*	*	
CHUBB INSURANCE TPA Administered Claims		_					
CA040 BROADSPIRE SERVICES	3	3	100%	1	1	100%	
CA070 CANNON COCHRAN MANAGEMENT SERVICES	6	3	50%	No Filings	No Filings	No Filings	
CA110 CONSTITUTION STATE SERVICES	21	13	62%	13	10	77%	
CA116 CORVEL ENTERPRISE COMP	22	12	55%	3	2	67%	
CA117 COTTINGHAM & BUTLER CLAIMS SERVICES	3	2	67%	2	1	50%	
CA160 ESIS	58	32	55%	33	22	67%	
CA190 GALLAGHER BASSETT SERVICES	86	57	66%	26	22	85%	
CA204 HELMSMAN MANAGEMENT SERVICES	5	1	20%	1	1	100%	
CA300 SEDGWICK CLAIMS MANAGEMENT SERVICES	288	265	92%	77	71	92%	
CA340 YORK RISK SERVICES	10	8	80%	1	1	100%	
TPA Total	502	396	79% ▼	157	131	83%	•
CHUBB INSURANCE Group Total	502	396	79%	157	131	83%	•

[▲] Indicates benchmark met or exceeded

Lost Time FROI and Initial Indemnity Payments Annual 2020

Insurance Company	Total Lost Time FROIs Filed	Lost Time FROIs Filed Timely	Compliance Percentage	Total Initial Indemnity Payments Made	Initial Indemnity Payments Made Timely	Compliance Percentage	
CHURCH MUTUAL INSURANCE	FROIs Filed	Timely FROIs	Compliance	Payments Made	Timely Payments	Complianc	e:e
CA084 CHURCH MUTUAL INSURANCE	1	0	0%	1	1	100%	
Total	1	0	0% ▼	1	1	100%	•
CHURCH MUTUAL INSURANCE TPA Administered Claims CA190 GALLAGHER BASSETT SERVICES	1	0	0%	1	0	0%	
TPA Total	1	0	0% ▼	1	0	0%	•
CHURCH MUTUAL INSURANCE Group Total	2	0	0% ▼	2	1	50%	•
CIANBRO CORPORATION	FROIs Filed	Timely FROIs	Compliance	Payments Made	Timely Payments	Complianc	e;e
CA085 CIANBRO CORPORATION	2	1	50%	No Filings	No Filings	No Filings	
Total	2	1	50% ▼	No Filings	No Filings	No Filings	
CIANBRO CORPORATION Group Total	2	1	50% ▼	No Filings	No Filings	No Filings	
CINCINNATI INSURANCE CA438 CINCINNATI INSURANCE	FROIs Filed	Timely FROIs	Compliance 0%	Payments Made	Timely Payments	Complianc 75%	e:e
Total	5	0	0% 🔻	4	3	75%	$\overline{}$
CINCINNATI INSURANCE Group Total	5	0	0% 🔻	4	3	75%	•
CNA INSURANCE	FROIs Filed	Timely FROIs	Compliance	Payments Made	Timely Payments	Complianc	:e
CA017 AMERICAN CASUALTY COMPANY OF READING PA	2	1	50%	2	2	100%	
CA083 CNA CLAIMS PLUS	3	1	33%	3	3	100%	
CA050 CONTINENTAL CASUALTY	2	1	50%	2	2	100%	
CA271 NATIONAL FIRE INSURANCE	3	1	33%	2	1	50%	
CA087 THE CONTINENTAL INSURANCE	2	2	100%	2	2	100%	
CA329 VALLEY FORGE INSURANCE COMPANY	1	0	0%	1	1	100%	
Total	13	6	46% ▼	12	11	92%	A
CNA INSURANCE TPA Administered Claims							
CA040 BROADSPIRE SERVICES	3	3	100%	No Filings	No Filings	No Filings	
CA190 GALLAGHER BASSETT SERVICES	1	1	100%	No Filings	No Filings	No Filings	
TPA Total	4	4	100%	No Filings	No Filings	No Filings	
CNA INSURANCE Group Total	17	10	59% ▼	12	11	92%	A
CONSTITUTION STATE SERVICES	FROIs Filed	Timely FROIs	Compliance	Payments Made	Timely Payments	Complianc	e:e
CA110 CONSTITUTION STATE SERVICES	22	13	59%	13	10	77%	
Total	22	13	59% ▼	13	10	77%	•
CONSTITUTION STATE SERVICES Group Total	22	13	59% ▼	13	10	77%	•
CONTINENTAL INDEMNITY	FROIs Filed	Timely FROIs	Compliance	Payments Made	Timely Payments	Complianc	:e
CA115 CONTINENTAL INDEMNITY	2	0	0%	1	1	100%	
Total	2	0	0% ▼	1	1	100%	•
CONTINENTAL INDEMNITY Group Total	2	0	0% ▼	1	1	100%	\blacktriangle

Maine Workers' Compensation Board Lost Time FROI Filing Benchmark: 85% Initial Indemnity Payment Benchmark: 87%

[▲] Indicates benchmark met or exceeded

[▼] Indicates benchmark not met

Insurance Company	Total Lost Time FROIs Filed	Lost Time FROIs Filed Timely	Compliance Percentage	Total Initial Indemnity Payments Made	Initial Indemnity Payments Made Timely	Compliar Percenta	
CORVEL ENTERPRISE COMP	FROIs Filed	Timely FROIs	Compliance	Payments Made	Timely Payments	Complia	nce
CA116 CORVEL ENTERPRISE COMP	73	34	47%	19	12	63%	
Total	73	34	47% ▼	19	12	63%	•
CORVEL ENTERPRISE COMP Group Total	73	34	47% 🔻	19	12	63%	•
COTTINGHAM & BUTLER CLAIMS SERVICES CA117 COTTINGHAM & BUTLER CLAIMS SERVICES	FROIs Filed 18	Timely FROIs	Compliance 83%	Payments Made	Timely Payments	Compliar 70%	псе
Total	18	15	83% 🔻	10	7	70%	▼
COTTINGHAM & BUTLER CLAIMS SERVICES Group Total	18	15	83% 🔻	10	7	70%	•
CROSS INSURANCE CA093 CROSS INSURANCE	FROIs Filed 1380	Timely FROIs 1303	Compliance 94%	Payments Made 292	Timely Payments 282	Complian 97%	псе
Total	1380	1303	94%	292	282	97%	A
CROSS INSURANCE Group Total	1380	1303	94%	292	282	97%	A
EASTERN ALLIANCE INSURANCE CA141 EASTERN ALLIANCE INSURANCE	FROIs Filed 228	Timely FROIs 181	Compliance 79%	Payments Made 96	Timely Payments 87	Complian 91%	псе
Total	228	181	79% ▼	96	87	91%	A
EASTERN ALLIANCE INSURANCE Group Total	228	181	79%	96	87	91%	A
ELECTRIC INSURANCE CA150 ELECTRIC INSURANCE	FROIs Filed	Timely FROIs	Compliance	Payments Made	Timely Payments	Complia:	тсе
Total ELECTRIC INSURANCE TPA Administered Claims	*	*	*	*	*	*	
CA300 SEDGWICK CLAIMS MANAGEMENT SERVICES	13	12	92%	7	7	100%	
TPA Total	13	12	92% 🔺	7	7	100%	A
ELECTRIC INSURANCE Group Total	13	12	92% 🔺	7	7	100%	A
EMPLOYERS HOLDING INSURANCE CA480 EMPLOYERS ASSURANCE COMPANY	FROIs Filed	Timely FROIs	Compliance	Payments Made	Timely Payments	Complia:	псе
CA481 EMPLOYERS COMPENSATION INSURANCE	*	*	*	*	*	*	
CA479 EMPLOYERS PREFERRED INSURANCE	*	*	*	*	*	*	
Total EMPLOYERS HOLDING INSURANCE TPA Administered Claims	·	•	•	Î	•	î	
CA040 BROADSPIRE SERVICES	12	12	100%	3	2	67%	
TPA Total	12	12	100%	3	2	67%	•
EMPLOYERS HOLDING INSURANCE Group Total	12	12	100%	3	2	67%	▼

[▲] Indicates benchmark met or exceeded

[▼] Indicates benchmark not met

Insurance Company	Total Lost Time FROIs Filed	Lost Time FROIs Filed Timely	Compliance Percentage	Total Initial Indemnity Payments Made	Initial Indemnity Payments Made Timely	Compliar Percenta	
ESIS CA160 ESIS	FROIs Filed 135	Timely FROIs 82	Compliance 61%	Payments Made 74	Timely Payments 52	Complia 70%	nce
Total	135	82	61% ▼	74	52	70%	•
ESIS Group Total	135	82	61%	74	52	70%	_
EVEREST REINS HOLDINGS GROUP EVEREST REINS HOLDINGS	FROIs Filed	Timely FROIs	Compliance	Payments Made	Timely Payments	Complia:	nce
Total	*	*	*	*	*	*	
EVEREST REINS HOLDINGS GROUP TPA Administered Claims CA040 BROADSPIRE SERVICES CA190 GALLAGHER BASSETT SERVICES CA300 SEDGWICK CLAIMS MANAGEMENT SERVICES	1 2 5	1 1 3	100% 50% 60%	No Filings No Filings 1	No Filings No Filings 1	No Filings No Filings 100%	3
TPA Total			63%			100%	_
EVEREST REINS HOLDINGS GROUP Group Total	8	5	63%	1	1	100%	_
FAIRFAX FINANCIAL GROUP CA375 UNITED STATES FIRE INSURANCE	FROIs Filed	Timely FROIs	Compliance 0%	Payments Made 2	Timely Payments	Complian 50%	nce
Total	1	0	0% 🔻	2	1	50%	•
FAIRFAX FINANCIAL GROUP Group Total	1	0	0% 🔻	2	1	50%	•
FEDERATED MUTUAL INSURANCE CA091 FEDERATED MUTUAL INSURANCE	FROIs Filed 28	Timely FROIs	Compliance 25%	Payments Made 16	Timely Payments 10	Complia 63%	nce
CA439 FEDERATED RESERVE	2	1	50%	1	1	100%	
CA092 FEDERATED SERVICE INSURANCE Total	31	<u> </u>	100% 29% ▼	18	1 12	100% 67%	_
. • • • • • • • • • • • • • • • • • • •		9	29%				
FEDERATED MUTUAL INSURANCE Group Total	31		2970	18	12	67%	_
FEDERATED RURAL ELECTRIC INSURANCE CA475 FEDERATED RURAL ELECTRIC INSURANCE	FROIs Filed	Timely FROIs 1	Compliance 100%	Payments Made No Filings	Timely Payments No Filings	Complia: No Filings	3
Total	1	1	100%	No Filings	No Filings	No Filings	S
FEDERATED RURAL ELECTRIC INSURANCE Group Total	1	1	100%	No Filings	No Filings	No Filings	s
FRANKENMUTH INSURANCE CA274 PATRIOT INSURANCE	FROIs Filed No Filings	Timely FROIs No Filings	Compliance No Filings	Payments Made	Timely Payments	Complia 100%	nce
Total	No Filings	No Filings	No Filings	1	1	100%	A
FRANKENMUTH INSURANCE Group Total	No Filings	No Filings	No Filings	1	1	100%	A
FUTURECOMP	FROIs Filed	Timely FROIs	Compliance	Payments Made	Timely Payments	Complia	nce
CA175 FUTURECOMP	198	180	91% 91%	88 88	75 75	85%	
Total	198	180			-	85%	•
FUTURECOMP Group Total	198	180	91% 🔺	88	75	85%	

[▲] Indicates benchmark met or exceeded

[▼] Indicates benchmark not met

Insurance Company	Total Lost Time FROIs Filed	Lost Time FROIs Filed Timely	Compliance Percentage	Total Initial Indemnity Payments Made	Initial Indemnity Payments Made Timely	Compliar Percenta	
GALLAGHER BASSETT SERVICES CA190 GALLAGHER BASSETT SERVICES	FROIs Filed 507	Timely FROIs 366	Compliance 72%	Payments Made 177	Timely Payments 126	Complia 71%	nce
Total	507	366	72% ▼	177	126	71%	•
GALLAGHER BASSETT SERVICES Group Total	507	366	72%	177	126	71%	•
GREAT AMERICAN INSURANCE CA193 GREAT AMERICAN INSURANCE	FROIs Filed	Timely FROIs 4	Compliance 67%	Payments Made	Timely Payments	Complia 100%	nce
Total	6	4	67% ▼	1	1	100%	A
GREAT AMERICAN INSURANCE TPA Administered Claims CA323 THE AMERICAN EQUITY UNDERWRITERS	9	6	67%	1	1	100%	
TPA Total	9	6	67%	1	1	100%	A
GREAT AMERICAN INSURANCE Group Total	15	10	67%	2	2	100%	A
GREAT FALLS INSURANCE GREAT FALLS INSURANCE	FROIs Filed	Timely FROIs	Compliance	Payments Made	Timely Payments	Complia	nce
Total	*	*	*	*	*	*	
GREAT FALLS INSURANCE TPA Administered Claims CA070 CANNON COCHRAN MANAGEMENT SERVICES	1	0	0%	1	0	0%	
TPA Total	1	0	0%	1	0	0%	_
GREAT FALLS INSURANCE Group Total	1	0	0% 🔻	1	0	0%	_
GREAT WEST CASUALTY	FROIs Filed	Timely FROIs	Compliance	Payments Made	Timely Payments	Complia	nce
CA196 GREAT WEST CASUALTY	6	0	0%	6	6	100%	100
Total	6	0	0% ▼	6	6	100%	A
GREAT WEST INSURANCE Group Total	6	0	0% ▼	6	6	100%	_
GUARD INSURANCE	FROIs Filed	Timely FROIs	Compliance	Payments Made	Timely Payments	Complia	nce
CA019 AMGUARD INSURANCE	19	7	37%	3	3	100%	
CA140 EASTGUARD INSURANCE	12	9	75%	4	4	100%	
CA272 NORGUARD INSURANCE	12	9	75%	4	4	100%	
Total	43	25	58% ▼	11	11	100%	A
GUARD INSURANCE Group Total	43	25	58% ▼	11	11	100%	A
HANNAFORD BROTHERS	FROIs Filed	Timely FROIs	Compliance	Payments Made	Timely Payments	Complia	nce
CA201 HANNAFORD BROTHERS	220	132	60%	115	86	75%	
Total	220	132	60% ▼	115	86	75%	•
HANNAFORD BROTHERS Group Total	220	132	60%	115	86	75%	_

Insurance Company	Total Lost Time FROIs Filed	Lost Time FROIs Filed Timely	Compliance Percentage	Total Initial Indemnity Payments Made	Initial Indemnity Payments Made Timely	Complian Percenta	
NOVER INSURANCE	FROIs Filed	Timely FROIs	Compliance	Payments Made	Timely Payments	Compliar	nce
CA430 ALLMERICA FINANCIAL ALLIANCE	1	1	100%	1	1	100%	
CA428 ALLMERICA FINANCIAL BENEFIT INSURANCE	17	9	53%	4	2	50%	
CA048 CITIZENS INSURANCE COMPANY OF AMERICA	13	8	62%	2	1	50%	
CA429 HANOVER AMERICAN INSURANCE	4	2	50%	No Filings	No Filings	No Filings	;
CA202 HANOVER INSURANCE	16	6	38%	5	5	100%	
CA228 MASSACHUSETTS BAY INSURANCE	5	2	40%	1	1	100%	
Tota	al 56	28	50% ▼	13	10	77%	•
HANOVER INSURANCE Group Total	al 56	28	50%	13	10	77%	•
RTFORD INSURANCE	FROIs Filed	Timely FROIs	Compliance	Payments Made	Timely Payments	Compliar	nce
CA188 HARTFORD ACCIDENT & INDEMNITY	3	3	100%	2	2	100%	
CA185 HARTFORD CASUALTY INSURANCE	10	10	100%	5	4	80%	
CA203 HARTFORD FIRE INSURANCE	11	9	82%	5	5	100%	
CA186 HARTFORD INSURANCE COMPANY OF THE MIDWEST	15	11	73%	6	5	83%	
CA187 HARTFORD UNDERWRITERS INSURANCE	20	14	70%	7	4	57%	
CA288 PROPERTY & CASUALTY INSURANCE COMPANY OF HARTFORD	16	9	56%	7	7	100%	
CA296 SENTINEL INSURANCE	4	4	100%	3	3	100%	
CA319 TRUMBULL INSURANCE	11	7	64%	6	6	100%	
CA321 TWIN CITY FIRE INSURANCE	5	3	60%	4	3	75%	
Tota	al 95	70	74%	45	39	87%	4
RTFORD INSURANCE TPA Administered Claims							
CA040 BROADSPIRE SERVICES	1	1	100%	No Filings	No Filings	No Filings	
CA070 CANNON COCHRAN MANAGEMENT SERVICES	8	4	50%	No Filings	No Filings	No Filings	į
CA116 CORVEL ENTERPRISE COMP	4	2	50%	1	1	100%	
CA160 ESIS	1	0	0%	1	1	100%	
CA190 GALLAGHER BASSETT SERVICES	1	0	0%	No Filings	No Filings	No Filings	i
CA300 SEDGWICK CLAIMS MANAGEMENT SERVICES	15	15	100%	4	4	100%	
TPA Tota	al 30	22	73%	6	6	100%	
HARTFORD INSURANCE Group Total	al 125	92	74%	51	45	88%	_
LMSMAN MANAGEMENT SERVICES	FROIs Filed	Timely FROIs	Compliance	Payments Made	Timely Payments	Compliar	псе
CA204 HELMSMAN MANAGEMENT SERVICES	35	23	66%	10	7	70%	
Tota	al 35	23	66%	10	7	70%	•
HELMSMAN MANAGEMENT SERVICES Group Total	al 35	23	66% 🔻	10	7	70%	•

[▲] Indicates benchmark met or exceeded

Insurance Company	Total Lost Time FROIs Filed	Lost Time FROIs Filed Timely	Compliance Percentage	Total Initial Indemnity Payments Made	Initial Indemnity Payments Made Timely	Complia Percent	
LIBERTY MUTUAL INSURANCE	FROIs Filed	Timely FROIs	Compliance	Payments Made	Timely Payments	Complia	ınce
CA003 AMERICAN FIRE & CASUALTY INSURANCE	6	2	33%	1	1	100%	
CA380 EMPLOYERS INSURANCE OF WAUSAU	11	7	64%	4	3	75%	
CA210 LIBERTY MUTUAL INSURANCE	228	161	71%	77	61	79%	
CA406 OHIO CASUALTY INSURANCE	7	5	71%	3	3	100%	
CA407 OHIO SECURITY INSURANCE	24	13	54%	10	7	70%	
CA408 WEST AMERICAN INSURANCE	3	3	100%	3	2	67%	
Total	279	191	68% ▼	98	77	79%	•
LIBERTY MUTUAL INSURANCE Group Total	279	191	68% 🔻	98	77	79%	•
MAINE AUTOMOBILE DEALERS ASSOCIATION	FROIs Filed	Timely FROIs	Compliance	Payments Made	Timely Payments	Complia	ınce
CA220 MAINE AUTOMOBILE DEALERS ASSOCIATION	97	70	72%	34	4	12%	
Total	97	70	72% ▼	34	4	12%	▼
MAINE AUTOMOBILE DEALERS ASSOCIATION Group Total	97	70	72% y	34	4	12%	•
MAINE EMPLOYERS' MUTUAL INSURANCE CA260 MAINE EMPLOYERS' MUTUAL INSURANCE	FROIs Filed 3755	Timely FROIs	Compliance	Payments Made	Timely Payments	Complia 91%	ince
Total MAINE EMPLOYERS' MUTUAL INSURANCE TPA Administered	3755	2885	77% 🔻	1291	1173	91%	A
Claims CA116 CORVEL ENTERPRISE COMP	2	0	0%	No Filings	No Filings	No Filing	s
TPA Total	2	0	0%	No Filings	No Filings	No Filing	
MAINE EMPLOYERS' MUTUAL INSURANCE Group Total	3757	2885	77%	1291	1173	91%	A
MAINE HEALTHCARE ASSOCIATION CA234 MAINE HEALTHCARE ASSOCIATION	FROIs Filed 152	Timely FROIs 126	Compliance 83%	Payments Made 53	Timely Payments 48	Complia 91%	ince
Total	152	126	83% ▼	53	48	91%	A
MAINE HEALTHCARE ASSOCIATION Group Total	152	126	83% 🔻	53	48	91%	A
MAINE MOTOR TRANSPORT ASSOCIATION	FROIs Filed	Timely FROIs	Compliance	Payments Made	Timely Payments	Complia	ınce
CA230 MAINE MOTOR TRANSPORT ASSOCIATION	141	134	95%	22	21	95%	
Total	141	134	95%	22	21	95%	A
MAINE MOTOR TRANSPORT ASSOCIATION Group Total	141	134	95%	22	21	95%	A
MAINE MUNICIPAL ASSOCIATION	FROIs Filed	Timely FROIs	Compliance	Payments Made	Timely Payments	Complia	ince
CA225 MAINE MUNICIPAL ASSOCIATION	749	717	96%	208	187	90%	
Total	749	717	96%	208	187	90%	A
MAINE MUNICIPAL ASSOCIATION Group Total	749	717	96%	208	187	90%	A

Insurance Company	Total Lost Time FROIs Filed	Lost Time FROIs Filed Timely	Compliance Percentage	Total Initial Indemnity Payments Made	Initial Indemnity Payments Made Timely	Complian Percenta	
MAINE SCHOOL MANAGEMENT ASSOCIATION CA250 MAINE SCHOOL MANAGEMENT ASSOCIATION	FROIs Filed 213	Timely FROIs 190	Compliance 89%	Payments Made 60	Timely Payments 55	Complian 92%	се
Total	213	190	89% 🔺	60	55	92%	A
MAINE SCHOOL MANAGEMENT ASSOCIATION Group Total	213	190	89% 🔺	60	55	92%	•
MARKEL CORP GROUP STATE NATIONAL INSURANCE	FROIs Filed	Timely FROIs	Compliance	Payments Made	Timely Payments	Complian	ice
Total MARKEL CORP GROUP TPA Administered Claims	*	*	*	*	*	*	
CA070 CANNON COCHRAN MANAGEMENT SERVICES	1	1	100%	1	0	0%	
TPA Total	1	1	100%	1	0	0%	•
MARKEL CORP GROUP Group Total	1	1	100%	1	0	0%	•
MEADOWBROOK INSURANCE CA255 MEADOWBROOK INSURANCE	FROIs Filed 3	Timely FROIs	Compliance 67%	Payments Made	Timely Payments	Complian 100%	ce
Total	3	2	67%	3	3	100%	A
MEADOWBROOK INSURANCE Group Total	3	2	67%	3	3	100%	A
MITSUI SUMITOMO INS CO OF AMERICA MITSUI SUMITOMO INS CO OF AMERICA	FROIs Filed	Timely FROIs	Compliance	Payments Made	Timely Payments	Complian	ice
Total	*	*	*	*	*	*	
MITSUI SUMITOMO INS CO OF AMERICA TPA Administered Claims CA070 CANNON COCHRAN MANAGEMENT SERVICES	1	0	0%	No Filings	No Filings	No Filings	
TPA Total	1	0	0% ▼	No Filings	No Filings	No Filings	
MITSUI SUMITOMO INS CO OF AMERICA Group Total	1	0	0% 🔻	No Filings	No Filings	No Filings	
NATIONAL LIABILITY & FIRE INSURANCE CA474 NATIONAL LIABILITY AND FIRE INSURANCE	FROIs Filed 2	Timely FROIs 2	Compliance 100%	Payments Made No Filings	Timely Payments No Filings	Complian No Filings	
Total	2	2	100%	No Filings	No Filings	No Filings	,
NATIONAL LIABILITY & FIRE INSURANCE Group Total	2	2	100% 🔺	No Filings	No Filings	No Filings	
NATIONWIDE INSURANCE CA291 NATIONWIDE AGRIBUSINESS INSURANCE	FROIs Filed	Timely FROIs	Compliance 0%	Payments Made	Timely Payments	Complian	ice
Total	1	0	0% ▼	1	1	100%	A
NATIONWIDE INSURANCE Group Total	1	0	0% 🔻	1	1	100%	•
NEXT LEVEL ADMINISTRATOR LLC CA433 NEXT LEVEL ADMINISTRATOR LLC	FROIs Filed	Timely FROIs	Compliance 100%	Payments Made No Filings	Timely Payments No Filings	Complian No Filings	
Total	3	3	100%	No Filings	No Filings	No Filings	,
NEXT LEVEL ADMINISTRATOR LLC Group Total	3	3	100%	No Filings	No Filings	No Filings	

Insurance Company	Total Lost Time FROIs Filed	Lost Time FROIs Filed Timely	Compliance Percentage	Total Initial Indemnity Payments Made	Initial Indemnity Payments Made Timely	Compliar Percenta	
NGM INSURANCE	FROIs Filed	Timely FROIs	Compliance	Payments Made	Timely Payments	Complia	nce
CA265 NGM INSURANCE	4	2	50%	4	3	75%	
Total	4	2	50% ▼	4	3	75%	▼
NGM INSURANCE Group Total	4	2	50% ▼	4	3	75%	•
NORTH AMERICAN RISK SERVICES	FROIs Filed	Timely FROIs	Compliance	Payments Made	Timely Payments	Complia	nce
CA268 NORTH AMERICAN RISK SERVICES	1	0	0%	2	1	50%	
Total	1	0	0% ▼	2	1	50%	•
NORTH AMERICAN RISK SERVICES Group Total	1	0	0% ▼	2	1	50%	•
OLD REPUBLIC INSURANCE	FROIs Filed	Timely FROIs	Compliance	Payments Made	Timely Payments	Complia	nce
OLD REPUBLIC GENERAL INSURANCE CORP.	*	*	*	*	*	*	
OLD REPUBLIC INSURANCE	*	*	*	*	*	*	
Total	*	*	*	*	*	*	
OLD REPUBLIC INSURANCE TPA Administered Claims							
CA040 BROADSPIRE SERVICES	2	1	50%	1	1	100%	
CA070 CANNON COCHRAN MANAGEMENT SERVICES	31	24	77%	10	6	60%	
CA116 CORVEL ENTERPRISE COMP	4	3	75%	2	2	100%	
CA160 ESIS	1	0	0%	1	1	100%	
CA190 GALLAGHER BASSETT SERVICES	21	15	71%	7	4	57%	
CA204 HELMSMAN MANAGEMENT SERVICES	2	1	50%	1	1	100%	
CA300 SEDGWICK CLAIMS MANAGEMENT SERVICES	23	21	91%	7	5	71%	
TPA Total	84	65	77% 🔻	29	20	69%	•
OLD REPUBLIC INSURANCE Group Total	84	65	77%	29	20	69%	•
PENNSYLVANIA MFG ASSN	FROIs Filed	Timely FROIs	Compliance	Payments Made	Timely Payments	Complia	nce
MANUFACTURERS ALLIANCE INSURANCE	*	*	*	*	*	*	
PENNSYLVANIA MFG ASSN	*	*	*	*	*	*	
PENNSYLVANIA MFG INDEMNITY CO	*	*	*	*	*	*	
Total	*	*	*	*	*	*	
PENNSYLVANIA MFG ASSN TPA Administered Claims							
CA190 GALLAGHER BASSETT SERVICES	36	21	58%	23	15	65%	
CA323 THE AMERICAN EQUITY UNDERWRITERS	3	2	67%	No Filings	No Filings	No Filings	š
TPA Total	39	23	59% ▼	23	15	65%	▼
PENNSYLVANIA MFG ASSN Group Total	39	23	59%	23	15	65%	_

Insurance Company	Total Lost Time FROIs Filed	Lost Time FROIs Filed Timely	Compliance Percentage	Total Initial Indemnity Payments Made	Initial Indemnity Payments Made Timely	Compliar Percenta	
PROTECTIVE INSURANCE	FROIs Filed	Timely FROIs	Compliance	Payments Made	Timely Payments	Complia	nce
CA277 PROTECTIVE INSURANCE COMPANY	*	*	*	*	*	*	
Total	•	*	,	Î	•	•	
PROTECTIVE INSURANCE TPA Administered Claims		0	F00/	0	0	070/	
CA300 SEDGWICK CLAIMS MANAGEMENT SERVICES	4	2	50%	3	2	67%	
CA340 YORK RISK SERVICES TPA Total	7	2 	29%	3	<u>1</u>	33%	
			36% ▼	6	-	50%	•
PROTECTIVE INSURANCE Group Total	11	4	36% ▼	6	3	50%	•
QBE INSURANCE GROUP PRAETORIAN INSURANCE	FROIs Filed	Timely FROIs	Compliance	Payments Made	Timely Payments	Complia	nce
Total	*	*	*	*	*	*	
QBE INSURANCE GROUP TPA Administered Claims CA190 GALLAGHER BASSETT SERVICES	3	2	67%	No Filings	No Filings	No Filings	2
CA268 NORTH AMERICAN RISK SERVICES	1	0	0%	2	1	50%	
CA300 SEDGWICK CLAIMS MANAGEMENT SERVICES	23	20	87%	6	6	100%	
TPA Total	27	22	81% ▼	8	7	88%	•
QBE INSURANCE GROUP Group Total	27	22	81%	8	7	88%	A
	EDOI: Filed	Timely FDOIs	Campliana	Daymanta Mada	Timely Designante	Camadia	
SAFETY NATIONAL CASUALTY CORP SAFETY NATIONAL CASUALTY CORP	FROIs Filed	Timely FROIs	Compliance *	Payments Made	Timely Payments	Complia	nce
Total	*	*	*	*	*	*	
SAFETY NATIONAL CASUALTY CORP TPA Administered Claims							
CA040 BROADSPIRE SERVICES	9	7	78%	3	2	67%	
CA070 CANNON COCHRAN MANAGEMENT SERVICES	1	0	0%	1	0	0%	
CA116 CORVEL ENTERPRISE COMP	17	7	41%	4	2	50%	
CA160 ESIS	2	2	100%	1	1	100%	
CA190 GALLAGHER BASSETT SERVICES	26	21	81%	12	12	100%	
CA204 HELMSMAN MANAGEMENT SERVICES	2	0	0%	2	1	50%	
CA300 SEDGWICK CLAIMS MANAGEMENT SERVICES	44	37	84%	9	9	100%	
TPA Total	101	74	73% ▼	32	27	84%	_
SAFETY NATIONAL CASUALTY CORP Group Total	101	74	73%	32	27	84%	_
SEDGWICK CLAIMS MANAGEMENT SERVICES CA300 SEDGWICK CLAIMS MANAGEMENT SERVICES	FROIs Filed 884	Timely FROIs	Compliance 88%	Payments Made 256	Timely Payments	Complia 88%	nce
Total	884	777	88%	256	224	88%	4

[▲] Indicates benchmark met or exceeded

Insurance Company	Total Lost Time FROIs Filed	Lost Time FROIs Filed Timely	Compliance Percentage	Total Initial Indemnity Payments Made	Initial Indemnity Payments Made Timely	Compliance Percentage
SENTRY INSURANCE	FROIs Filed	Timely FROIs	Compliance	Payments Made	Timely Payments	Compliance
CA207 FLORISTS MUTUAL INSURANCE	16	11	69%	3	3	100%
CA426 MIDDLESEX INSURANCE COMPANY	8	4	50%	3	3	100%
CA402 SENTRY CASUALTY	52	32	62%	30	26	87%
CA305 SENTRY INSURANCE	8	5	63%	4	4	100%
CA308 SENTRY SELECT INSURANCE	1	0	0%	No Filings	No Filings	No Filings
Total	85	52	61%	40	36	90% 🔺
SENTRY INSURANCE Group Total	85	52	61%	40	36	90% 🔺
SERVICE AMERICAN INDEMNITY SERVICE AMERICAN INDEMNITY	FROIs Filed	Timely FROIs	Compliance *	Payments Made	Timely Payments	Compliance
Total SERVICE AMERICAN INDEMNITY TPA Administered Claims	*	*	*	*	*	*
CA040 BROADSPIRE SERVICES	18	13	72%	5	5	100%
TPA Total	18	13	72% ▼	5	5	100% 🔺
SERVICE AMERICAN INDEMNITY Group Total	18	13	72%	5	5	100%
SOMPO JAPAN INSURANCE	FROIs Filed	Timely FROIs	Compliance	Payments Made	Timely Payments	Compliance
SOMPO JAPAN INSURANCE COMPANY OF AMERICA	*	*	*	*	*	*
Total	*	*	*	*	*	*
SOMPO JAPAN INSURANCE TPA Administered Claims CA190 GALLAGHER BASSETT SERVICES	3	2	67%	No Filings	No Filings	No Filings
TPA Total	3	2	67% ▼	No Filings	No Filings	No Filings
SOMPO JAPAN INSURANCE Group Total	3	2	67%	No Filings	No Filings	No Filings
STARNET INSURANCE STARNET INSURANCE	FROIs Filed	Timely FROIs	Compliance	Payments Made	Timely Payments	Compliance *
Total STARNET INSURANCE TPA Administered Claims	*	*	*	*	*	*
CA190 GALLAGHER BASSETT SERVICES	4	1	25%	2	1	50%
TPA Total	4	1	25% ▼	2	1	50% ▼
STARNET INSURANCE Group Total	4	1	25%	2	1	50% ▼

Insurance Company	Total Lost Time FROIs Filed	Lost Time FROIs Filed Timely	Compliance Percentage	Total Initial Indemnity Payments Made	Initial Indemnity Payments Made Timely	Compliance Percentage
STARR INDEMNITY INSURANCE STARR INDEMNITY INSURANCE	FROIs Filed	Timely FROIs	Compliance	Payments Made	Timely Payments	Compliance
Total	*	*	*	*	*	*
STARR INDEMNITY INSURANCE TPA Administered Claims CA160 ESIS	2	1	50%	1	1	100%
CA190 GALLAGHER BASSETT SERVICES	27	21	78%	5	3	60%
CA300 SEDGWICK CLAIMS MANAGEMENT SERVICES	15	15	100%	4	4	100%
TPA Total	44	37	84%	10	8	80% ▼
STARR INDEMNITY INSURANCE Group Total	44	37	84%	10	8	80% ▼
STATE OF MAINE WORKERS' COMPENSATION TRUST CA307 STATE OF MAINE WORKERS' COMPENSATION TRUST Total	FROIs Filed 809 809	Timely FROIs 741 741	Compliance 92%	Payments Made 99 99	Timely Payments 95 95	Compliance 96%
STATE OF MAINE WORKERS' COMPENSATION TRUST Group Total	809	741	92%	99	95	96%
SYNERNET CA320 SYNERNET	FROIs Filed 1334	Timely FROIs 1226	Compliance 92%	Payments Made 389	Timely Payments 370	Compliance 95%
Total	1334	1226	92%	389	370	95%
SYNERNET Group Total	1334	1226	92% 🔺	389	370	95% 🔺
THE AMERICAN EQUITY UNDERWRITERS CA323 THE AMERICAN EQUITY UNDERWRITERS	FROIs Filed 12	Timely FROIs	Compliance 67%	Payments Made	Timely Payments	Compliance 100%
Total	12	8	67%	1	1	100%
THE AMERICAN EQUITY UNDERWRITERS Group Total	12	8	67%	1	1	100%
TOKIO MARINE INSURANCE CA414 TOKIO MARINE AMERICA INSURANCE	FROIs Filed	Timely FROIs	Compliance 0%	Payments Made No Filings	Timely Payments No Filings	Compliance No Filings
Total	1	0	0% ▼	No Filings	No Filings	No Filings
TOKIO MARINE INSURANCE Group Total	1	0	0% 🔻	No Filings	No Filings	No Filings

Insurance Company	Total Lost Time FROIs Filed	Lost Time FROIs Filed Timely	Compliance Percentage	Total Initial Indemnity Payments Made	Initial Indemnity Payments Made Timely	Complia Percenta	
TRAVELERS INSURANCE	FROIs Filed	Timely FROIs	Compliance	Payments Made	Timely Payments	Complia	nce
CA072 CHARTER OAK FIRE INSURANCE	60	30	50%	38	27	71%	
CA164 FARMINGTON CASUALTY	9	6	67%	6	5	83%	
CA284 PHOENIX INSURANCE	3	1	33%	1	0	0%	
CA306 STANDARD FIRE INSURANCE	23	9	39%	14	11	79%	
CA347 TRAVELERS CASUALTY & SURETY	12	5	42%	11	8	73%	
CA348 TRAVELERS CASUALTY INSURANCE COMPANY OF AMERICA	10	4	40%	6	2	33%	
CA349 TRAVELERS COMMERCIAL CASUALTY	10	6	60%	7	7	100%	
CA343 TRAVELERS INDEMNITY COMPANY	2	2	100%	1	0	0%	
CA346 TRAVELERS INDEMNITY COMPANY OF AMERICA	5	3	60%	4	3	75%	
CA345 TRAVELERS PROPERTY CASUALTY INSURANCE	8	2	25%	7	6	86%	
Total	142	68	48% ▼	95	69	73%	_
TRAVELERS INSURANCE TPA Administered Claims							
CA190 GALLAGHER BASSETT SERVICES	1	1	100%	No Filings	No Filings	No Filings	3
CA300 SEDGWICK CLAIMS MANAGEMENT SERVICES	10	10	100%	3	3	100%	
CA340 YORK RISK SERVICES	1	0	0%	1	1	100%	
TPA Total	12	11	92%	4	4	100%	A
TRAVELERS INSURANCE Group Total	154	79	51%	99	73	74%	•
TYSON FOODS INC	FROIs Filed	Timely FROIs	Compliance	Payments Made	Timely Payments	Complia	nce
CA435 TYSON FOODS INC	5	2	40%	5	3	60%	
Total	5	2	40%	5	3	60%	•
TYSON FOODS INC Group Total	5	2	40%	5	3	60%	•
UTICA MUTUAL INSURANCE	FROIs Filed	Timely FROIs	Compliance	Payments Made	Timely Payments	Complia	nce
CA324 UTICA MUTUAL INSURANCE	1	0	0%	4	2	50%	
Total	1	0	0% ▼	4	2	50%	•
UTICA MUTUAL INSURANCE Group Total	1	0	0% ▼	4	2	50%	V
VANLINER INSURANCE	FROIs Filed	Timely FROIs	Compliance	Payments Made	Timely Payments	Complia	nce
CA379 VANLINER INSURANCE	11	9	82%	3	2	67%	
Total	11	9	82% ▼	3	2	67%	•
VANLINER INSURANCE Group Total	11	9	82% 🔻	3	2	67%	•
WALMART CLAIMS SERVICES	FROIs Filed	Timely FROIs	Compliance	Payments Made	Timely Payments	Complia	nce
CA100 WALMART CLAIMS SERVICES	432	399	92%	21	21	100%	
Total	432	399	92%	21	21	100%	A
WALMART CLAIMS SERVICES Group Total	432	399	92%	21	21	100%	A

[▲] Indicates benchmark met or exceeded

Insurance Company	Total Lost Time FROIs Filed	Lost Time FROIs Filed Timely	Compliance Percentage	Total Initial Indemnity Payments Made	Initial Indemnity Payments Made Timely	Complian Percenta	
XL INSURANCE	FROIs Filed	Timely FROIs	Compliance	Payments Made	Timely Payments	Compliar	тсе
CA384 XL INSURANCE	*	*	*	*	*	*	
Tota	ıl *	*	*	*	*	*	
XL INSURANCE TPA Administered Claims							
CA040 BROADSPIRE SERVICES	4	3	75%	No Filings	No Filings	No Filings	
CA116 CORVEL ENTERPRISE COMP	1	0	0%	No Filings	No Filings	No Filings	i
CA117 COTTINGHAM & BUTLER CLAIMS SERVICES	1	0	0%	1	1	100%	
CA160 ESIS	2	1	50%	2	1	50%	
CA190 GALLAGHER BASSETT SERVICES	55	37	67%	20	12	60%	
CA300 SEDGWICK CLAIMS MANAGEMENT SERVICES	25	23	92%	5	5	100%	
TPA Tota	ıl 88	64	73% ▼	28	19	68%	•
XL INSURANCE Group Total	l 88	64	73%	28	19	68%	•
YORK RISK SERVICES	FROIs Filed	Timely FROIs	Compliance	Payments Made	Timely Payments	Compliar	nce
CA340 YORK RISK SERVICES	27	16	59%	7	5	71%	
Tota	ıl 27	16	59% ▼	7	5	71%	•
YORK RISK SERVICES Group Total	ıl 27	16	59% ▼	7	5	71%	•
ZURICH INSURANCE	FROIs Filed	Timely FROIs	Compliance	Payments Made	Timely Payments	Compliar	nce
CA022 AMERICAN ZURICH	61	35	57%	21	18	86%	
CA400 ZURICH AMERICAN INSURANCE	14	7	50%	7	7	100%	
CA404 ZURICH AMERICAN INSURANCE COMPANY OF ILLINOIS	4	3	75%	1	1	100%	
Tota	ıl 79	45	57% ▼	29	26	90%	A
ZURICH INSURANCE TPA Administered Claims							
CA040 BROADSPIRE SERVICES	3	2	67%	1	1	100%	
CA070 CANNON COCHRAN MANAGEMENT SERVICES	5	4	80%	No Filings	No Filings	No Filings	į
CA080 CHESTERFIELD SERVICES	6	3	50%	5	4	80%	
CA116 CORVEL ENTERPRISE COMP	11	8	73%	6	5	83%	
CA117 COTTINGHAM & BUTLER CLAIMS SERVICES	1	0	0%	1	1	100%	
CA160 ESIS	15	7	47%	1	0	0%	
CA190 GALLAGHER BASSETT SERVICES	42	27	64%	16	12	75%	
CA300 SEDGWICK CLAIMS MANAGEMENT SERVICES	39	38	97%	6	6	100%	
TPA Tota	ıl 122	89	73% ▼	36	29	81%	•
ZURICH INSURANCE Group Tota	ıl 201	134	67%	65	55	85%	_

Insurance Company	Total Initial MOPs Filed	Initial MOPs Filed Timely	Compliance Percentage	Total Initial Indemnity NOCs Filed	Initial Indemnity NOCs Filed Timely	Complian Percenta	
ACADIA INSURANCE	MOPs Filed	Timely MOPs	Compliance	NOCs Filed	Timely NOCs	Complian	псе
CA010 ACADIA INSURANCE	74	65	88%	32	31	97%	
Total	74	65	88%	32	31	97%	A
ACADIA INSURANCE Group Total	74	65	88%	32	31	97%	A
ACCIDENT FUND INSURANCE ACCIDENT FUND INSURANCE	MOPs Filed	Timely MOPs	Compliance *	NOCs Filed	Timely NOCs	Compliar *	тсе
Total	*	*	*	*	*	*	
ACCIDENT FUND INSURANCE TPA Administered Claims CA190 GALLAGHER BASSETT SERVICES	3	1	33%	No Filings	No Filings	No Filings	
TPA Total	3	1	33% ▼	No Filings	No Filings	No Filings	5
ACCIDENT FUND INSURANCE Group Total	3	1	33% ▼	No Filings	No Filings	No Filings	3
ACUITY MUTUAL INSURANCE CA418 ACUITY MUTUAL INSURANCE Total	MOPs Filed No Filings No Filings	Timely MOPs No Filings No Filings	Compliance No Filings No Filings	NOCs Filed	Timely NOCs	Compliar 100%	nce
ACUITY MUTUAL INSURANCE Group Total	No Filings	No Filings	No Filings	1	1	100%	A
AIG INSURANCE	MOPs Filed	Timely MOPs	Compliance	NOCs Filed	Timely NOCs	Compliar	
CA015 AIG CLAIMS, INC	10	9	90%	11	10	91%	ice
Total	10	9	90%	11	10	91%	A
AIG INSURANCE TPA Administered Claims CA040 BROADSPIRE SERVICES	1	1	100%	1	1	100%	
CA110 CONSTITUTION STATE SERVICES	No Filings	No Filings	No Filings	No Filings	No Filings	No Filings	
CA116 CORVEL ENTERPRISE COMP	No Filings	No Filings	No Filings	No Filings	No Filings	No Filings	
CA160 ESIS	28	22	79%	11	10	91%	
CA190 GALLAGHER BASSETT SERVICES	42	29	69%	27	26	96%	
CA204 HELMSMAN MANAGEMENT SERVICES	1	0	0%	2	2	100%	
CA300 SEDGWICK CLAIMS MANAGEMENT SERVICES	79	73	92%	32	32	100%	
TPA Total	151	125	83% 🔻	73	71	97%	_
AIG INSURANCE Group Total	161	134	83% 🔻	84	81	96%	A
AIM MUTUAL GROUP CA472 AIM MUTUAL INSURANCE	MOPs Filed 2	Timely MOPs	Compliance 50%	NOCs Filed	Timely NOCs	Compliar 100%	nce
Total	2	1	50% ▼	1	1	100%	A
AIM MUTUAL GROUP Group Total	2	1	50%	1	1	100%	A

[▲] Indicates benchmark met or exceeded

[▼] Indicates benchmark not met

Insurance Company	Total Initial MOPs Filed	Initial MOPs Filed Timely	Compliance Percentage	Total Initial Indemnity NOCs Filed	Initial Indemnity NOCs Filed Timely	Compliance Percentage
AMTRUST INSURANCE	MOPs Filed	Timely MOPs	Compliance	NOCs Filed	Timely NOCs	Compliance
CA437 SECURITY NATIONAL INSURANCE	No Filings	No Filings	No Filings	No Filings	No Filings	No Filings
CA342 TECHNOLOGY INSURANCE	10	7	70%	5	2	40%
CA381 WESCO INSURANCE	9	7	78%	9	3	33%
Total	19	14	74%	14	5	36% ▼
AMTRUST INSURANCE Group Total	19	14	74%	14	5	36% ▼
ARCH INSURANCE	MOPs Filed	Timely MOPs	Compliance	NOCs Filed	Timely NOCs	Compliance
ARCH INSURANCE	*	*	*	*	*	*
CA072 CHARTER OAK FIRE INSURANCE	*	*	*	*	*	*
Total	*	*	*	*	*	*
ARCH INSURANCE TPA Administered Claims						
CA040 BROADSPIRE SERVICES	9	7	78%	12	12	100%
CA070 CANNON COCHRAN MANAGEMENT SERVICES	No Filings	No Filings	No Filings	2	2	100%
CA116 CORVEL ENTERPRISE COMP	2	0	0%	No Filings	No Filings	No Filings
CA117 COTTINGHAM & BUTLER CLAIMS SERVICES	6	4	67%	7	6	86%
CA160 ESIS	2	1	50%	No Filings	No Filings	No Filings
CA190 GALLAGHER BASSETT SERVICES	9	2	22%	6	5	83%
CA300 SEDGWICK CLAIMS MANAGEMENT SERVICES	3	3	100%	1	1	100%
CA340 YORK RISK SERVICES	2	1	50%	2	2	100%
TPA Tota	33	18	55% ▼	30	28	93% 🔺
ARCH INSURANCE Group Total	33	18	55% ▼	30	28	93% 🔺
BATH IRON WORKS	MOPs Filed	Timely MOPs	Compliance	NOCs Filed	Timely NOCs	Compliance
CA036 BATH IRON WORKS	44	44	100%	9	9	100%
Total	1 44	44	100%	9	9	100%
BATH IRON WORKS Group Tota	44	44	100%	9	9	100%
BERKSHIRE HATHAWAY INSURANCE	MOPs Filed	Timely MOPs	Compliance	NOCs Filed	Timely NOCs	Compliance
CA114 BERKSHIRE HATHAWAY HOMESTATE INSURANCE	7	0	0%	No Filings	No Filings	No Filings
Total	7	0	0% ▼	No Filings	No Filings	No Filings
BERKSHIRE HATHAWAY INSURANCE Group Total	7	0	0% ▼	No Filings	No Filings	No Filings
BROADSPIRE SERVICES	MOPs Filed	Timely MOPs	Compliance	NOCs Filed	Timely NOCs	Compliance
CA040 BROADSPIRE SERVICES	24	17	71%	29	28	97%
Total	24	17	71%	29	28	97% 🔺
BROADSPIRE SERVICES Group Total	24	17	71%	29	28	97% 🔺

[▼] Indicates benchmark not met

Initial MOP and Initial Indemnity NOC Filings Annual 2020

Insurance Company	Total Initial MOPs Filed	Initial MOPs Filed Timely	Compliance Percentage	Total Initial Indemnity NOCs Filed	Initial Indemnity NOCs Filed Timely	Compliand Percentag	
CANNON COCHRAN MANAGEMENT SERVICES	MOPs Filed	Timely MOPs	Compliance	NOCs Filed	Timely NOCs	Complian	се
CA070 CANNON COCHRAN MANAGEMENT SERVICES	75	48	64%	60	55	92%	
Total	75	48	64% ▼	60	55	92%	•
CANNON COCHRAN MANAGEMENT SERVICES Group Total	75	48	64%	60	55	92%	A
CHEROKEE INSURANCE	MOPs Filed	Timely MOPs	Compliance	NOCs Filed	Timely NOCs	Compliano	се
CA044 CHEROKEE INSURANCE	3	2	67%	No Filings	No Filings	No Filings	
Total	3	2	67% ▼	No Filings	No Filings	No Filings	
CHEROKEE INSURANCE Group Total	3	2	67%	No Filings	No Filings	No Filings	
CHESTERFIELD SERVICES	MOPs Filed	Timely MOPs	Compliance	NOCs Filed	Timely NOCs	Compliano	ce
CA080 CHESTERFIELD SERVICES	5	4	80%	No Filings	No Filings	No Filings	
Total	5	4	80% 🔻	No Filings	No Filings	No Filings	
CHESTERFIELD SERVICES Group Total	5	4	80% 🔻	No Filings	No Filings	No Filings	
CHUBB INSURANCE	MOPs Filed	Timely MOPs	Compliance	NOCs Filed	Timely NOCs	Compliano	ce
ACE AMERICAN INSURANCE COMPANY	*	*	*	*	*	*	
ACE INSURANCE	*	*	*	*	*	*	
CA046 CHUBB INSURANCE	*	*	*	*	*	*	
CA090 FEDERAL INSURANCE	*	*	*	*	*	*	
INDEMNITY INS CO OF NORTH AMERICA	*	*	*	*	*	*	
PACIFIC INDEMNITY CO	*	*	*	*	*	*	
Total	*	*	*	*	*	*	
CHUBB INSURANCE TPA Administered Claims			201			4000/	
CA040 BROADSPIRE SERVICES	1	0	0%	1	1	100%	
CA070 CANNON COCHRAN MANAGEMENT SERVICES	No Filings	No Filings	No Filings	3	2	67%	
CA110 CONSTITUTION STATE SERVICES	13	12	92%	4	4	100%	
CA116 CORVEL ENTERPRISE COMP	3	1	33%	2	1	50%	
CA117 COTTINGHAM & BUTLER CLAIMS SERVICES	2	1	50%	No Filings	No Filings	No Filings	
CA160 ESIS	33 26	21	64% 77%	11	11	100% 80%	
CA190 GALLAGHER BASSETT SERVICES CA204 HELMSMAN MANAGEMENT SERVICES	26	20 1	100%	10	8	80% 100%	
CA204 HELMSMAN MANAGEMENT SERVICES CA300 SEDGWICK CLAIMS MANAGEMENT SERVICES	77	70	91%	82	81	99%	
CA300 SEDGWICK CLAIMS MANAGEMENT SERVICES CA340 YORK RISK SERVICES	1	70 1	100%	82	81	99% 100%	
TPA Total	157	127	81%	115	110	96%	•

CHUBB INSURANCE Group Total	157	127	81% 🔻	115	110	96%	_

▲ Indicates benchmark met or exceeded

Initial MOP and Initial Indemnity NOC Filings Annual 2020

Insurance Company	Total Initial MOPs Filed	Initial MOPs Filed Timely	Compliance Percentage	Total Initial Indemnity NOCs Filed	Initial Indemnity NOCs Filed Timely	Compliance Percentage
CHURCH MUTUAL INSURANCE	MOPs Filed	Timely MOPs	Compliance	NOCs Filed	Timely NOCs	Compliance
CA084 CHURCH MUTUAL INSURANCE	1	0	0%	No Filings	No Filings	No Filings
Total	1	0	0% ▼	No Filings	No Filings	No Filings
CHURCH MUTUAL INSURANCE TPA Administered Claims CA190 GALLAGHER BASSETT SERVICES	1	1	100%	No Filings	No Filings	No Filings
TPA Total	1	1	100%	No Filings	No Filings	No Filings
CHURCH MUTUAL INSURANCE Group Total	2	1	50%	No Filings	No Filings	No Filings
CIANBRO CORPORATION	MOPs Filed	Timely MOPs	Compliance	NOCs Filed	Timely NOCs	Compliance
CA085 CIANBRO CORPORATION	No Filings	No Filings	No Filings	2	2	100%
Total	No Filings	No Filings	No Filings	2	2	100% 🔺
CIANBRO CORPORATION Group Total	No Filings	No Filings	No Filings	2	2	100%
CINCINNATI INSURANCE CA438 CINCINNATI INSURANCE	MOPs Filed	Timely MOPs	Compliance 25%	NOCs Filed No Filings	Timely NOCs No Filings	Compliance No Filings
Total	4	1	25%	No Filings	No Filings	No Filings
CINCINNATI INSURANCE Group Total	4	1	25%	No Filings	No Filings	No Filings
CNA INSURANCE	MOPs Filed	Timely MOPs	Compliance	NOCs Filed	Timely NOCs	Compliance
CA017 AMERICAN CASUALTY COMPANY OF READING PA	2	2	100%	No Filings	No Filings	No Filings
CA083 CNA CLAIMS PLUS	3	3	100%	No Filings	No Filings	No Filings
CA050 CONTINENTAL CASUALTY	2	1	50%	No Filings	No Filings	No Filings
CA271 NATIONAL FIRE INSURANCE	2	2	100%	1	1	100%
CA087 THE CONTINENTAL INSURANCE	2	1	50%	No Filings	No Filings	No Filings
CA329 VALLEY FORGE INSURANCE COMPANY	1	0	0%	No Filings	No Filings	No Filings
Total	12	9	75% ▼	1	1	100%
CNA INSURANCE TPA Administered Claims						
CA040 BROADSPIRE SERVICES	No Filings	No Filings	No Filings	1	1	100%
CA190 GALLAGHER BASSETT SERVICES	No Filings	No Filings	No Filings	No Filings	No Filings	No Filings
TPA Total	No Filings	No Filings	No Filings	1	1	100%
CNA INSURANCE Group Total	12	9	75%	2	2	100%
CONSTITUTION STATE SERVICES	MOPs Filed	Timely MOPs	Compliance	NOCs Filed	Timely NOCs	Compliance
CA110 CONSTITUTION STATE SERVICES	13	12	92%	4	4	100%
Total	13	12	92%	4	4	100%
CONSTITUTION STATE SERVICES Group Total	13	12	92%	4	4	100%
CONTINENTAL INDEMNITY	MOPs Filed	Timely MOPs	Compliance	NOCs Filed	Timely NOCs	Compliance
CA115 CONTINENTAL INDEMNITY	1	1	100%	No Filings	No Filings	No Filings
Total	1	1	100%	No Filings	No Filings	No Filings
CONTINENTAL INDEMNITY Group Total	1	1	100%	No Filings	No Filings	No Filings

Maine Workers' Compensation Board

▲ Indicates benchmark met or exceeded

▼ Indicates benchmark not met

Insurance Company	Total Initial MOPs Filed	Initial MOPs Filed Timely	Compliance Percentage	Total Initial Indemnity NOCs Filed	Initial Indemnity NOCs Filed Timely	Compliar Percenta	
CORVEL ENTERPRISE COMP	MOPs Filed	Timely MOPs	Compliance	NOCs Filed	Timely NOCs	Complia	nce
CA116 CORVEL ENTERPRISE COMP	19	9	47%	12	9	75%	
Total	19	9	47% ▼	12	9	75%	•
CORVEL ENTERPRISE COMP Group Total	19	9	47%	12	9	75%	•
COTTINGHAM & BUTLER CLAIMS SERVICES CA117 COTTINGHAM & BUTLER CLAIMS SERVICES	MOPs Filed 10	Timely MOPs 7	Compliance 70%	NOCs Filed	Timely NOCs	Complia 86%	nce
Total	10	7	70%	7	6	86%	▼
COTTINGHAM & BUTLER CLAIMS SERVICES Group Total	10	7	70%	7	6	86%	•
CROSS INSURANCE CA093 CROSS INSURANCE Total	MOPs Filed 292 292	Timely MOPs 284 284	97% Solution	NOCs Filed 349 349	Timely NOCs 343 343	98% 98%	nce
CROSS INSURANCE Group Total	292	284	97%	349	343	98%	A
EASTERN ALLIANCE INSURANCE CA141 EASTERN ALLIANCE INSURANCE	MOPs Filed 96	Timely MOPs 87	Compliance 91%	NOCs Filed 24	Timely NOCs 24	Complia 100%	nce
Total	96	87	91% 🔺	24	24	100%	A
EASTERN ALLIANCE INSURANCE Group Total	96	87	91% 🔺	24	24	100%	A
ELECTRIC INSURANCE CA150 ELECTRIC INSURANCE	MOPs Filed	Timely MOPs	Compliance	NOCs Filed	Timely NOCs	Complia *	nce
Total ELECTRIC INSURANCE TPA Administered Claims	*	*	*	*	*	*	
CA300 SEDGWICK CLAIMS MANAGEMENT SERVICES	7	7	100%	1	1	100%	
TPA Total	7	7	100%	1	1	100%	A
ELECTRIC INSURANCE Group Total	7	7	100%	1	1	100%	A
EMPLOYERS HOLDING INSURANCE CA480 EMPLOYERS ASSURANCE COMPANY	MOPs Filed	Timely MOPs	Compliance	NOCs Filed	Timely NOCs	Complia	nce
CA481 EMPLOYERS COMPENSATION INSURANCE	*	*	*	*	*	*	
CA479 EMPLOYERS PREFERRED INSURANCE Total	*	*	*	*	*	*	
EMPLOYERS HOLDING INSURANCE TPA Administered Claims		•	070/			40007	
CA040 BROADSPIRE SERVICES	3	2	67%	3	3	100%	
TPA Total	3	2	67%	3	3	100%	A
EMPLOYERS HOLDING INSURANCE Group Total	3	2	67%	3	3	100%	A

[▲] Indicates benchmark met or exceeded

[▼] Indicates benchmark not met

Initial MOP and Initial Indemnity NOC Filings Annual 2020

Insurance Company	Total Initial MOPs Filed	Initial MOPs Filed Timely	Compliance Percentage	Total Initial Indemnity NOCs Filed	Initial Indemnity NOCs Filed Timely	Compliand Percentag	
ESIS	MOPs Filed	Timely MOPs	Compliance	NOCs Filed	Timely NOCs	Complian	се
CA160 ESIS	74	52	70%	29	27	93%	
Total	74	52	70% ▼	29	27	93%	A
ESIS Group Total	74	52	70%	29	27	93%	•
EVEREST REINS HOLDINGS GROUP EVEREST REINS HOLDINGS	MOPs Filed	Timely MOPs	Compliance *	NOCs Filed	Timely NOCs	Complian *	се
Total	*	*	*	*	*	*	
EVEREST REINS HOLDINGS GROUP TPA Administered Claims							
CA040 BROADSPIRE SERVICES	No Filings	No Filings	No Filings	1	1	100%	
CA190 GALLAGHER BASSETT SERVICES	No Filings	No Filings	No Filings	1	1	100%	
CA300 SEDGWICK CLAIMS MANAGEMENT SERVICES	1	1	100%	1	1	100%	
TPA Total	1	1	100%	3	3	100%	A
EVEREST REINS HOLDINGS GROUP Group Total	1	1	100%	3	3	100%	A .
FAIRFAX FINANCIAL GROUP	MOPs Filed	Timely MOPs	Compliance	NOCs Filed	Timely NOCs	Complian	CA
CA375 UNITED STATES FIRE INSURANCE	2	0	0%	No Filings	No Filings	No Filings	CC
Total	2	0	0% 🔻	No Filings	No Filings	No Filings	
FAIRFAX FINANCIAL GROUP Group Total	2	0	0%	No Filings	No Filings	No Filings	
			5 70		Normings	Normings	
FEDERATED MUTUAL INSURANCE	MOPs Filed	Timely MOPs	Compliance	NOCs Filed	Timely NOCs	Complian	се
CA091 FEDERATED MUTUAL INSURANCE	16	4	25%	3	3	100%	
CA439 FEDERATED RESERVE	1	1	100%	1	1	100%	
CA092 FEDERATED SERVICE INSURANCE	1	1	100%	No Filings	No Filings	No Filings	
Total	18	6	33% ▼	4	4	100%	_
FEDERATED MUTUAL INSURANCE Group Total	18	6	33% ▼	4	4	100%	A
FEDERATED RURAL ELECTRIC INSURANCE	MOPs Filed	Timely MOPs	Compliance	NOCs Filed	Timely NOCs	Complian	се
CA475 FEDERATED RURAL ELECTRIC INSURANCE	No Filings	No Filings	No Filings	No Filings	No Filings	No Filings	
Total	No Filings	No Filings	No Filings	No Filings	No Filings	No Filings	
FEDERATED RURAL ELECTRIC INSURANCE Group Total	No Filings	No Filings	No Filings	No Filings	No Filings	No Filings	
FRANKENMUTH INSURANCE	MOPs Filed	Timely MOPs	Compliance	NOCs Filed	Timely NOCs	Complian	ce
CA274 PATRIOT INSURANCE	1	1	100%	No Filings	No Filings	No Filings	
Total	1	1	100%	No Filings	No Filings	No Filings	
FRANKENMUTH INSURANCE Group Total	1	1	100%	No Filings	No Filings	No Filings	
FUTURECOMP	MOPs Filed	Timely MOPs	Compliance	NOCs Filed	Timely NOCs	Complian	се
CA175 FUTURECOMP	88	77	88%	18	18	100%	-
Total	88	77	88%	18	18	100%	A
FUTURECOMP Group Total	88	77	88%	18	18	100%	_

Maine Workers' Compensation Board Initial MOP Filing Benchmark: 85% Initial Indemnity NOC Benchmark: 90%

▲ Indicates benchmark met or exceeded

▼ Indicates benchmark not met

Insurance Company	Total Initial MOPs Filed	Initial MOPs Filed Timely	Compliance Percentage	Total Initial Indemnity NOCs Filed	Initial Indemnity NOCs Filed Timely	Compliance Percentage
GALLAGHER BASSETT SERVICES CA190 GALLAGHER BASSETT SERVICES	MOPs Filed	Timely MOPs	Compliance 66%	NOCs Filed	Timely NOCs	Compliance 86%
Total	111	117	66%	71	61	86% ▼
GALLAGHER BASSETT SERVICES Group Total	177	117	66%	71	61	86% 🔻
GREAT AMERICAN INSURANCE CA193 GREAT AMERICAN INSURANCE	MOPs Filed	Timely MOPs	Compliance	NOCs Filed No Filings	Timely NOCs No Filings	Compliance No Filings
Total	· ·	0	0%	No Filings	No Filings	No Filings
GREAT AMERICAN INSURANCE TPA Administered Claims CA323 THE AMERICAN EQUITY UNDERWRITERS	1	1	100%	No Filings	No Filings	No Filings
CA323 THE AMERICAN EQUITY UNDERWRITERS TPA Tota		1	100%	No Filings	No Filings No Filings	No Filings
GREAT AMERICAN INSURANCE Group Tota		1	50%	No Filings	No Filings	No Filings
GREAT FALLS INSURANCE GREAT FALLS INSURANCE	MOPs Filed	Timely MOPs	Compliance	NOCs Filed	Timely NOCs	Compliance
Total	*	*	*	*	*	*
GREAT FALLS INSURANCE TPA Administered Claims CA070 CANNON COCHRAN MANAGEMENT SERVICES	1	0	0%	No Filings	No Filings	No Filings
TPA Tota	1	0	0% ▼	No Filings	No Filings	No Filings
GREAT FALLS INSURANCE Group Total	1	0	0% 🔻	No Filings	No Filings	No Filings
GREAT WEST CASUALTY	MOPs Filed	Timely MOPs	Compliance	NOCs Filed	Timely NOCs	Compliance
CA196 GREAT WEST CASUALTY Total	6 6	6 6	100%	No Filings No Filings	No Filings No Filings	No Filings No Filings
GREAT WEST INSURANCE Group Total	_	6	100%	No Filings	No Filings No Filings	No Filings
GUARD INSURANCE CA019 AMGUARD INSURANCE	MOPs Filed 3	Timely MOPs 2	Compliance 67%	NOCs Filed 4	Timely NOCs 2	Compliance 50%
CA140 EASTGUARD INSURANCE	4	2	50%	1	1	100%
CA272 NORGUARD INSURANCE Total	4	2 6	50% 55% ▼	No Filings 5	No Filings	No Filings ▼
GUARD INSURANCE Group Total		6	55%	5	3	60% ▼
		The state of the s				
HANNAFORD BROTHERS CA201 HANNAFORD BROTHERS	MOPs Filed 115	Timely MOPs 85	Compliance 74%	NOCs Filed 25	Timely NOCs 20	Compliance 80%
Total	115	85	74%	25	20	80% 🔻
HANNAFORD BROTHERS Group Total	115	85	74%	25	20	80% 🔻

[▲] Indicates benchmark met or exceeded

Initial MOP and Initial Indemnity NOC Filings Annual 2020

Insurance Company	Total Initial MOPs Filed	Initial MOPs Filed Timely	Compliance Percentage	Total Initial Indemnity NOCs Filed	Initial Indemnity NOCs Filed Timely	Complian Percenta	
HANOVER INSURANCE	MOPs Filed	Timely MOPs	Compliance	NOCs Filed	Timely NOCs	Compliar	псе
CA430 ALLMERICA FINANCIAL ALLIANCE	1	1	100%	No Filings	No Filings	No Filings	į
CA428 ALLMERICA FINANCIAL BENEFIT INSURANCE	4	2	50%	2	2	100%	
CA048 CITIZENS INSURANCE COMPANY OF AMERICA	2	1	50%	3	2	67%	
CA429 HANOVER AMERICAN INSURANCE	No Filings	No Filings	No Filings	No Filings	No Filings	No Filings	į
CA202 HANOVER INSURANCE	5	4	80%	2	1	50%	
CA228 MASSACHUSETTS BAY INSURANCE	1	1	100%	1	1	100%	
Total	13	9	69% ▼	8	6	75%	•
HANOVER INSURANCE Group Total	13	9	69% ▼	8	6	75%	•
HARTFORD INSURANCE	MOPs Filed	Timely MOPs	Compliance	NOCs Filed	Timely NOCs	Compliar	nce
CA188 HARTFORD ACCIDENT & INDEMNITY	2	2	100%	No Filings	No Filings	No Filings	į
CA185 HARTFORD CASUALTY INSURANCE	5	4	80%	2	2	100%	
CA203 HARTFORD FIRE INSURANCE	5	5	100%	2	2	100%	
CA186 HARTFORD INSURANCE COMPANY OF THE MIDWEST	6	4	67%	2	2	100%	
CA187 HARTFORD UNDERWRITERS INSURANCE	7	6	86%	4	3	75%	
CA288 PROPERTY & CASUALTY INSURANCE COMPANY OF HARTFORD	7	6	86%	5	4	80%	
CA296 SENTINEL INSURANCE	3	3	100%	1	1	100%	
CA319 TRUMBULL INSURANCE	6	5	83%	1	1	100%	
CA321 TWIN CITY FIRE INSURANCE	4	4	100%	1	0	0%	
Total	45	39	87% 🔺	18	15	83%	
HARTFORD INSURANCE TPA Administered Claims							
CA040 BROADSPIRE SERVICES	No Filings	No Filings	No Filings	No Filings	No Filings	No Filings	,
CA070 CANNON COCHRAN MANAGEMENT SERVICES	No Filings	No Filings	No Filings	5	4	80%	
CA116 CORVEL ENTERPRISE COMP	1	1	100%	1	0	0%	
CA160 ESIS	1	1	100%	No Filings	No Filings	No Filings	į
CA190 GALLAGHER BASSETT SERVICES	No Filings	No Filings	No Filings	No Filings	No Filings	No Filings	į
CA300 SEDGWICK CLAIMS MANAGEMENT SERVICES	4	4	100%	5	5	100%	
TPA Total	6	6	100%	11	9	82%	
HARTFORD INSURANCE Group Total	51	45	88%	29	24	83%	
HELMSMAN MANAGEMENT SERVICES	MOPs Filed	Timely MOPs	Compliance	NOCs Filed	Timely NOCs	Compliar	псе
CA204 HELMSMAN MANAGEMENT SERVICES	10	6	60%	5	5	100%	
Total	10	6	60% ▼	5	5	100%	
HELMSMAN MANAGEMENT SERVICES Group Total	10	6	60%	5	5	100%	

▲ Indicates benchmark met or exceeded

Insurance Company	Total Initial MOPs Filed	Initial MOPs Filed Timely	Compliance Percentage	Total Initial Indemnity NOCs Filed	Initial Indemnity NOCs Filed Timely	Complia Percenta	
LIBERTY MUTUAL INSURANCE	MOPs Filed	Timely MOPs	Compliance	NOCs Filed	Timely NOCs	Complia	nce
CA003 AMERICAN FIRE & CASUALTY INSURANCE	1	1	100%	1	1	100%	
CA380 EMPLOYERS INSURANCE OF WAUSAU	4	3	75%	4	4	100%	
CA210 LIBERTY MUTUAL INSURANCE	77	60	78%	53	47	89%	
CA406 OHIO CASUALTY INSURANCE	3	2	67%	1	1	100%	
CA407 OHIO SECURITY INSURANCE	10	7	70%	5	5	100%	
CA408 WEST AMERICAN INSURANCE	3	2	67%	No Filings	No Filings	No Filings	3
Total	98	75	77%	64	58	91%	A
LIBERTY MUTUAL INSURANCE Group Total	98	75	77% 🔻	64	58	91%	A
MAINE AUTOMOBILE DEALERS ASSOCIATION	MOPs Filed	Timely MOPs	Compliance	NOCs Filed	Timely NOCs	Complia	nce
CA220 MAINE AUTOMOBILE DEALERS ASSOCIATION	33	4	12%	2	1	50%	
Total	33	4	12%	2	1	50%	▼
MAINE AUTOMOBILE DEALERS ASSOCIATION Group Total	33	4	12%	2	1	50%	▼
MAINE EMPLOYERS' MUTUAL INSURANCE CA260 MAINE EMPLOYERS' MUTUAL INSURANCE	MOPs Filed 1291	Timely MOPs 994	Compliance 77%	NOCs Filed 945	Timely NOCs 861	Complia 91%	nce
MAINE EMPLOYERS' MUTUAL INSURANCE TPA Administered Claims CA116 CORVEL ENTERPRISE COMP	No Filings	No Filings	No Filings	945 No Filings	No Filings	91% No Filings	
TPA Tota	No Filings	No Filings	No Filings	No Filings	No Filings	No Filing	
MAINE EMPLOYERS' MUTUAL INSURANCE Group Total	1291	994	77%	945	861	91%	A
MAINE HEALTHCARE ASSOCIATION CA234 MAINE HEALTHCARE ASSOCIATION	MOPs Filed 53	Timely MOPs 48	Compliance 91%	NOCs Filed	Timely NOCs 8	Complia 89%	nce
Total	53	48	91% 🔺	9	8	89%	▼
MAINE HEALTHCARE ASSOCIATION Group Total	53	48	91% 🔺	9	8	89%	•
MAINE MOTOR TRANSPORT ASSOCIATION CA230 MAINE MOTOR TRANSPORT ASSOCIATION	MOPs Filed 22	Timely MOPs 22	Compliance 100%	NOCs Filed	Timely NOCs	Complia 97%	nce
Total	22	22	100%	33	32	97%	A
MAINE MOTOR TRANSPORT ASSOCIATION Group Total	22	22	100%	33	32	97%	A
MAINE MUNICIPAL ASSOCIATION CA225 MAINE MUNICIPAL ASSOCIATION	MOPs Filed 208	Timely MOPs 189	Compliance 91%	NOCs Filed 216	Timely NOCs 214	Complia 99%	nce
Total	208	189	91% 🔺	216	214	99%	A
MAINE MUNICIPAL ASSOCIATION Group Total	208	189	91%	216	214	99%	A

[▲] Indicates benchmark met or exceeded

[▼] Indicates benchmark not met

Insurance Company	Total Initial MOPs Filed	Initial MOPs Filed Timely	Compliance Percentage	Total Initial Indemnity NOCs Filed	Initial Indemnity NOCs Filed Timely	Compliance Percentage
MAINE SCHOOL MANAGEMENT ASSOCIATION CA250 MAINE SCHOOL MANAGEMENT ASSOCIATION	MOPs Filed 60	Timely MOPs 55	Compliance 92%	NOCs Filed 33	Timely NOCs 33	Compliance 100%
Tota	l 60	55	92%	33	33	100%
MAINE SCHOOL MANAGEMENT ASSOCIATION Group Total	60	55	92% 🔺	33	33	100%
MARKEL CORP GROUP STATE NATIONAL INSURANCE	MOPs Filed	Timely MOPs	Compliance *	NOCs Filed	Timely NOCs	Compliance *
Tota MARKEL CORP GROUP TPA Administered Claims	*	*	*	*	*	*
CA070 CANNON COCHRAN MANAGEMENT SERVICES	1	0	0%	No Filings	No Filings	No Filings
TPA Tota	1	0	0% ▼	No Filings	No Filings	No Filings
MARKEL CORP GROUP Group Tota	1	0	0% 🔻	No Filings	No Filings	No Filings
MEADOWBROOK INSURANCE CA255 MEADOWBROOK INSURANCE	MOPs Filed	Timely MOPs	Compliance 100%	NOCs Filed No Filings	Timely NOCs No Filings	Compliance No Filings
Tota	3	3	100%	No Filings	No Filings	No Filings
MEADOWBROOK INSURANCE Group Total	3	3	100% 🔺	No Filings	No Filings	No Filings
MITSUI SUMITOMO INS CO OF AMERICA MITSUI SUMITOMO INS CO OF AMERICA	MOPs Filed	Timely MOPs	Compliance	NOCs Filed	Timely NOCs	Compliance
Tota	*	*	*	*	*	*
MITSUI SUMITOMO INS CO OF AMERICA TPA Administered Claims CA070 CANNON COCHRAN MANAGEMENT SERVICES	No Filings	No Filings	No Filings	1	1	100%
TPA Tota	No Filings	No Filings	No Filings	1	1	100%
MITSUI SUMITOMO INS CO OF AMERICA Group Tota	No Filings	No Filings	No Filings	1	1	100% 🔺
NATIONAL LIABILITY & FIRE INSURANCE CA474 NATIONAL LIABILITY AND FIRE INSURANCE	MOPs Filed No Filings	Timely MOPs No Filings	Compliance No Filings	NOCs Filed No Filings	Timely NOCs No Filings	Compliance No Filings
Tota	No Filings	No Filings	No Filings	No Filings	No Filings	No Filings
NATIONAL LIABILITY & FIRE INSURANCE Group Total	No Filings	No Filings	No Filings	No Filings	No Filings	No Filings
NATIONWIDE INSURANCE CA291 NATIONWIDE AGRIBUSINESS INSURANCE	MOPs Filed	Timely MOPs	Compliance 100%	NOCs Filed No Filings	Timely NOCs No Filings	Compliance No Filings
Tota	1	1	100%	No Filings	No Filings	No Filings
NATIONWIDE INSURANCE Group Tota	1	1	100% 🔺	No Filings	No Filings	No Filings
NEXT LEVEL ADMINISTRATOR LLC CA433 NEXT LEVEL ADMINISTRATOR LLC	MOPs Filed No Filings	Timely MOPs No Filings	Compliance No Filings	NOCs Filed	Timely NOCs	Compliance 100%
Tota	No Filings	No Filings	No Filings	1	1	100%
NEXT LEVEL ADMINISTRATOR LLC Group Tota	No Filings	No Filings	No Filings	1	1	100%

Maine Workers' Compensation Board Initial MOP Filing Benchmark: 85% Initial Indemnity NOC Benchmark: 90%

[▲] Indicates benchmark met or exceeded

[▼] Indicates benchmark not met

Insurance Company	Total Initial MOPs Filed	Initial MOPs Filed Timely	Compliance Percentage	Total Initial Indemnity NOCs Filed	Initial Indemnity NOCs Filed Timely	Complianc Percentag	
NGM INSURANCE	MOPs Filed	Timely MOPs	Compliance	NOCs Filed	Timely NOCs	Compliand	e:e
CA265 NGM INSURANCE	4	3	75%	No Filings	No Filings	No Filings	
Total	4	3	75% ▼	No Filings	No Filings	No Filings	
NGM INSURANCE Group Total	4	3	75%	No Filings	No Filings	No Filings	
NORTH AMERICAN RISK SERVICES	MOPs Filed	Timely MOPs	Compliance	NOCs Filed	Timely NOCs	Compliand	:e
CA268 NORTH AMERICAN RISK SERVICES	2	0	0%	No Filings	No Filings	No Filings	
Total	2	0	0% ▼	No Filings	No Filings	No Filings	
NORTH AMERICAN RISK SERVICES Group Total	2	0	0% 🔻	No Filings	No Filings	No Filings	
OLD REPUBLIC INSURANCE	MOPs Filed	Timely MOPs	Compliance	NOCs Filed	Timely NOCs	Compliano	e:
OLD REPUBLIC GENERAL INSURANCE CORP.	*	*	*	*	*	*	
OLD REPUBLIC INSURANCE	*	*	*	*	*	*	
Total	*	*	*	*	*	*	
OLD REPUBLIC INSURANCE TPA Administered Claims			4000/		,	4000/	
CA040 BROADSPIRE SERVICES	1	1	100%	1 -	1	100%	
CA070 CANNON COCHRAN MANAGEMENT SERVICES	10	6	60%	5	4	80%	
CA116 CORVEL ENTERPRISE COMP	2	2	100%	2	2	100%	
CA160 ESIS	1	1	100%	No Filings	No Filings	No Filings	
CA190 GALLAGHER BASSETT SERVICES	7	4	57%	2	1	50%	
CA204 HELMSMAN MANAGEMENT SERVICES	1	1	100%	No Filings	No Filings	No Filings	
CA300 SEDGWICK CLAIMS MANAGEMENT SERVICES	7	7	100%	5	5	100%	
TPA Tota	29	22	76% ▼	15	13	87%	•
OLD REPUBLIC INSURANCE Group Total	29	22	76%	15	13	87%	•
PENNSYLVANIA MFG ASSN	MOPs Filed	Timely MOPs	Compliance	NOCs Filed	Timely NOCs	Compliand	е
MANUFACTURERS ALLIANCE INSURANCE	*	*	*	*	*	*	
PENNSYLVANIA MFG ASSN	*	*	*	*	*	*	
PENNSYLVANIA MFG INDEMNITY CO	*	*	*	*	*	*	
Total	*	*	*	*	*	*	
PENNSYLVANIA MFG ASSN TPA Administered Claims CA190 GALLAGHER BASSETT SERVICES	23	14	61%	5	3	60%	
CA323 THE AMERICAN EQUITY UNDERWRITERS	No Filings	No Filings	No Filings	1	0	0%	
TPA Tota		14	61% ▼	6	3	50%	_
DENINGVI VANIA MEC ACCN Communication		14	****	6	2		
PENNSYLVANIA MFG ASSN Group Total	23	14	61%	6	3	50%	•

[▼] Indicates benchmark not met

Insurance Company	Total Initial MOPs Filed	Initial MOPs Filed Timely	Compliance Percentage	Total Initial Indemnity NOCs Filed	Initial Indemnity NOCs Filed Timely	Compliance Percentage
PROTECTIVE INSURANCE CA277 PROTECTIVE INSURANCE COMPANY	MOPs Filed	Timely MOPs	Compliance	NOCs Filed	Timely NOCs	Compliance *
Total	*	*	*	*	*	*
PROTECTIVE INSURANCE TPA Administered Claims						
CA300 SEDGWICK CLAIMS MANAGEMENT SERVICES	3	2	67%	1	1	100%
CA340 YORK RISK SERVICES	3	2	67%	No Filings	No Filings	No Filings
TPA Total	6	4	67% ▼	1	1	100%
PROTECTIVE INSURANCE Group Total	6	4	67%	1	1	100% 🔺
QBE INSURANCE GROUP PRAETORIAN INSURANCE	MOPs Filed	Timely MOPs	Compliance	NOCs Filed	Timely NOCs	Compliance
Total	*	*	*	*	*	*
QBE INSURANCE GROUP TPA Administered Claims CA190 GALLAGHER BASSETT SERVICES	No Filings	No Filings	No Filings	1	1	100%
CA268 NORTH AMERICAN RISK SERVICES	2	0	0%	No Filings	No Filings	No Filings
CA300 SEDGWICK CLAIMS MANAGEMENT SERVICES	6	6	100%	5	5	100%
TPA Total	8	6	75% ▼	6	6	100%
QBE INSURANCE GROUP Group Total	8	6	75%	6	6	100% 🔺
SAFETY NATIONAL CASUALTY CORP SAFETY NATIONAL CASUALTY CORP	MOPs Filed	Timely MOPs	Compliance	NOCs Filed	Timely NOCs	Compliance
Total	*	*	*	*	*	*
SAFETY NATIONAL CASUALTY CORP TPA Administered Claims CA040 BROADSPIRE SERVICES	3	0	0%	1	1	100%
CA070 CANNON COCHRAN MANAGEMENT SERVICES	1	0	0%	No Filings	No Filings	No Filings
CA116 CORVEL ENTERPRISE COMP	4	3	75%	5	4	80%
CA160 ESIS	1	0	0%	No Filings	No Filings	No Filings
CA190 GALLAGHER BASSETT SERVICES	12	12	100%	2	2	100%
CA204 HELMSMAN MANAGEMENT SERVICES	2	1	50%	No Filings	No Filings	No Filings
CA300 SEDGWICK CLAIMS MANAGEMENT SERVICES	9	9	100%	14	13	93%
TPA Total	32	25	78% ▼	22	20	91% 🔺
SAFETY NATIONAL CASUALTY CORP Group Total	32	25	78%	22	20	91% 🔺
SEDGWICK CLAIMS MANAGEMENT SERVICES CA300 SEDGWICK CLAIMS MANAGEMENT SERVICES	MOPs Filed 256	Timely MOPs 237	Compliance 93%	NOCs Filed 203	Timely NOCs 200	Compliance 99%
Total	256	237	93%	203	200	99% 🔺

Insurance Company	Total Initial MOPs Filed	Initial MOPs Filed Timely	Compliance Percentage	Total Initial Indemnity NOCs Filed	Initial Indemnity NOCs Filed Timely	Compliance Percentage
SENTRY INSURANCE	MOPs Filed	Timely MOPs	Compliance	NOCs Filed	Timely NOCs	Compliance
CA207 FLORISTS MUTUAL INSURANCE	3	3	100%	1	1	100%
CA426 MIDDLESEX INSURANCE COMPANY	3	3	100%	No Filings	No Filings	No Filings
CA402 SENTRY CASUALTY	30	25	83%	6	4	67%
CA305 SENTRY INSURANCE	4	4	100%	1	1	100%
CA308 SENTRY SELECT INSURANCE	No Filings	No Filings	No Filings	No Filings	No Filings	No Filings
Total	40	35	88%	8	6	75% ▼
SENTRY INSURANCE Group Total	40	35	88% 🔺	8	6	75% ▼
SERVICE AMERICAN INDEMNITY	MOPs Filed	Timely MOPs	Compliance	NOCs Filed	Timely NOCs	Compliance
SERVICE AMERICAN INDEMNITY	*	*	*	*	*	*
Total	*	*	*	*	*	*
SERVICE AMERICAN INDEMNITY TPA Administered Claims						
CA040 BROADSPIRE SERVICES	5	5	100%	4	3	75%
TPA Total	5	5	100%	4	3	75% 🔻
SERVICE AMERICAN INDEMNITY Group Total	5	5	100%	4	3	75% ▼
SOMPO JAPAN INSURANCE	MOPs Filed	Timely MOPs	Compliance	NOCs Filed	Timely NOCs	Compliance
SOMPO JAPAN INSURANCE COMPANY OF AMERICA	*	*	*	*	*	*
Total	*	*	*	*	*	*
SOMPO JAPAN INSURANCE TPA Administered Claims						
CA190 GALLAGHER BASSETT SERVICES	No Filings	No Filings	No Filings	1	1	100%
TPA Total	No Filings	No Filings	No Filings	1	1	100%
SOMPO JAPAN INSURANCE Group Total	No Filings	No Filings	No Filings	1	1	100%
STARNET INSURANCE	MOPs Filed	Timely MOPs	Compliance	NOCs Filed	Timely NOCs	Compliance
STARNET INSURANCE	*	*	*	*	*	*
Total	*	*	*	*	*	*
STARNET INSURANCE TPA Administered Claims						
CA190 GALLAGHER BASSETT SERVICES	2	1	50%	1	1	100%
TPA Total	2	1	50% ▼	1	1	100%
STARNET INSURANCE Group Total	2	1	50% ▼	1	1	100%

lacktriangle Indicates benchmark met or exceeded

Insurance Company	Total Initial MOPs Filed	Initial MOPs Filed Timely	Compliance Percentage	Total Initial Indemnity NOCs Filed	Initial Indemnity NOCs Filed Timely	Complia Percenta	
STARR INDEMNITY INSURANCE STARR INDEMNITY INSURANCE	MOPs Filed	Timely MOPs	Compliance	NOCs Filed	Timely NOCs	Complia *	nce
Total	*	*	*	*	*	*	
STARR INDEMNITY INSURANCE TPA Administered Claims CA160 ESIS	1	1	100%	1	1	100%	
CA190 GALLAGHER BASSETT SERVICES	5	3	60%	5	4	80%	
CA300 SEDGWICK CLAIMS MANAGEMENT SERVICES	4	4	100%	3	3	100%	
TPA Total	10	8	80% ▼	9	8	89%	•
STARR INDEMNITY INSURANCE Group Total	10	8	80%	9	8	89%	▼
STATE OF MAINE WORKERS' COMPENSATION TRUST CA307 STATE OF MAINE WORKERS' COMPENSATION TRUST Total	MOPs Filed 99 99	Timely MOPs 89 89	Compliance 90% •	NOCs Filed 349 349	Timely NOCs 342 342	98% 98%	nce
STATE OF MAINE WORKERS' COMPENSATION TRUST Group Total	99	89	90%	349	342	98%	
						90 70	ائد
SYNERNET CA320 SYNERNET	MOPs Filed 389	Timely MOPs 341	Compliance 88%	NOCs Filed 202	Timely NOCs 195	Complia 97%	nce
Total	389	341	88%	202	195	97%	•
SYNERNET Group Total	389	341	88%	202	195	97%	•
THE AMERICAN EQUITY UNDERWRITERS CA323 THE AMERICAN EQUITY UNDERWRITERS	MOPs Filed	Timely MOPs	Compliance 100%	NOCs Filed	Timely NOCs	Complia 0%	nce
Total	1	1	100%	1	0	0%	•
THE AMERICAN EQUITY UNDERWRITERS Group Total	1	1	100%	1	0	0%	▼
TOKIO MARINE INSURANCE CA414 TOKIO MARINE AMERICA INSURANCE	MOPs Filed No Filings	Timely MOPs No Filings	Compliance No Filings	NOCs Filed	Timely NOCs	Complia 100%	nce
Total	No Filings	No Filings	No Filings	1	1	100%	A
TOKIO MARINE INSURANCE Group Total	No Filings	No Filings	No Filings	1	1	100%	A

Insurance Company	Total Initial MOPs Filed	Initial MOPs Filed Timely	Compliance Percentage	Total Initial Indemnity NOCs Filed	Initial Indemnity NOCs Filed Timely	Compliance Percentage	
TRAVELERS INSURANCE	MOPs Filed	Timely MOPs	Compliance	NOCs Filed	Timely NOCs	Complianc	:e
CA072 CHARTER OAK FIRE INSURANCE	38	25	66%	15	13	87%	
CA164 FARMINGTON CASUALTY	6	3	50%	3	3	100%	
CA284 PHOENIX INSURANCE	1	1	100%	2	2	100%	
CA306 STANDARD FIRE INSURANCE	14	9	64%	3	3	100%	
CA347 TRAVELERS CASUALTY & SURETY	11	8	73%	1	1	100%	
CA348 TRAVELERS CASUALTY INSURANCE COMPANY OF AMERICA	6	2	33%	2	1	50%	
CA349 TRAVELERS COMMERCIAL CASUALTY	7	5	71%	1	1	100%	
CA343 TRAVELERS INDEMNITY COMPANY	1	0	0%	No Filings	No Filings	No Filings	
CA346 TRAVELERS INDEMNITY COMPANY OF AMERICA	4	2	50%	No Filings	No Filings	No Filings	
CA345 TRAVELERS PROPERTY CASUALTY INSURANCE	7	5	71%	1	0	0%	
Total	95	60	63% ▼	28	24	86%	•
TRAVELERS INSURANCE TPA Administered Claims							
CA190 GALLAGHER BASSETT SERVICES	No Filings	No Filings	No Filings	No Filings	No Filings	No Filings	
CA300 SEDGWICK CLAIMS MANAGEMENT SERVICES	3	3	100%	2	2	100%	
CA340 YORK RISK SERVICES	1	0	0%	No Filings	No Filings	No Filings	
TPA Total	4	3	75%	2	2	100%	A
TRAVELERS INSURANCE Group Total	99	63	64%	30	26	87%	•
TYSON FOODS INC	MOPs Filed	Timely MOPs	Compliance	NOCs Filed	Timely NOCs	Complianc	e:e
CA435 TYSON FOODS INC	5	2	40%	No Filings	No Filings	No Filings	
Total	5	2	40% ▼	No Filings	No Filings	No Filings	
TYSON FOODS INC Group Total	5	2	40%	No Filings	No Filings	No Filings	
UTICA MUTUAL INSURANCE	MOPs Filed	Timely MOPs	Compliance	NOCs Filed	Timely NOCs	Complianc	:e
CA324 UTICA MUTUAL INSURANCE	4	2	50%	No Filings	No Filings	No Filings	
Total	4	2	50% ▼	No Filings	No Filings	No Filings	
UTICA MUTUAL INSURANCE Group Total	4	2	50%	No Filings	No Filings	No Filings	
VANLINER INSURANCE	MOPs Filed	Timely MOPs	Compliance	NOCs Filed	Timely NOCs	Complianc	e:e
CA379 VANLINER INSURANCE	3	2	67%	4	4	100%	
Total	3	2	67% ▼	4	4	100%	_
VANLINER INSURANCE Group Total	3	2	67%	4	4	100%	A
WALMART CLAIMS SERVICES	MOPs Filed	Timely MOPs	Compliance	NOCs Filed	Timely NOCs	Complianc	:e
CA100 WALMART CLAIMS SERVICES	21	17	81%	193	188	97%	
Total	21	17	81%	193	188	97%	A
WALMART CLAIMS SERVICES Group Total	21	17	81%	193	188	97%	A

[▲] Indicates benchmark met or exceeded

[▼] Indicates benchmark not met

Initial MOP and Initial Indemnity NOC Filings Annual 2020

Insurance Company	Total Initial MOPs	Initial MOPs Filed Timely	Compliance Percentage	Total Initial Indemnity NOCs Filed	Initial Indemnity NOCs Filed Timely	Compliand Percentag	
	1 4				,		
XL INSURANCE CA384 XL INSURANCE	MOPs Filed	Timely MOPs *	Compliance *	NOCs Filed	Timely NOCs	Complian	ce
Total	*	*	*	*	*	*	-
XL INSURANCE TPA Administered Claims							
CA040 BROADSPIRE SERVICES	No Filings	No Filings	No Filings	2	2	100%	
CA116 CORVEL ENTERPRISE COMP	No Filings	No Filings	No Filings	No Filings	No Filings	No Filings	
CA117 COTTINGHAM & BUTLER CLAIMS SERVICES	1	1	100%	No Filings	No Filings	No Filings	
CA160 ESIS	2	0	0%	No Filings	No Filings	No Filings	
CA190 GALLAGHER BASSETT SERVICES	20	11	55%	3	3	100%	
CA300 SEDGWICK CLAIMS MANAGEMENT SERVICES	5	5	100%	6	6	100%	
TPA Total	28	17	61% 🔻	11	11	100%	A
XL INSURANCE Group Total	28	17	61%	11	11	100%	A
YORK RISK SERVICES	MOPs Filed	Timely MOPs	Compliance	NOCs Filed	Timely NOCs	Complian	00
CA340 YORK RISK SERVICES	7	4	57%	3	3	100%	26
Total	7	4	57% ▼	3	3	100%	A
YORK RISK SERVICES Group Total	7	4	57% v	3	3	100%	
	•	·	•				
ZURICH INSURANCE	MOPs Filed	Timely MOPs	Compliance	NOCs Filed	Timely NOCs	Complian	се
CA022 AMERICAN ZURICH	21	16	76%	16	14	88%	
CA400 ZURICH AMERICAN INSURANCE	7	7	100%	2	2	100%	
CA404 ZURICH AMERICAN INSURANCE COMPANY OF ILLINOIS	1	1	100%	2	2	100%	
Total	29	24	83% 🔻	20	18	90%	A
ZURICH INSURANCE TPA Administered Claims							
CA040 BROADSPIRE SERVICES	1	1	100%	No Filings	No Filings	No Filings	
CA070 CANNON COCHRAN MANAGEMENT SERVICES	No Filings	No Filings	No Filings	2	2	100%	
CA080 CHESTERFIELD SERVICES	5	4	80%	No Filings	No Filings	No Filings	
CA116 CORVEL ENTERPRISE COMP	6	2	33%	2	2	100%	
CA117 COTTINGHAM & BUTLER CLAIMS SERVICES	1	1	100%	No Filings	No Filings	No Filings	
CA160 ESIS	1	1	100%	4	3	75%	
CA190 GALLAGHER BASSETT SERVICES	16	12	75%	6	4	67%	
CA300 SEDGWICK CLAIMS MANAGEMENT SERVICES	6	6	100%	9	9	100%	
TPA Total	36	27	75% ▼	23	20	87%	•
ZURICH INSURANCE Group Total	65	51	78%	43	38	88%	•

B16

Lost Time FROI and Initial Indemnity Payments Annual 1/1/2020 - 12/31/2020

		Total Lost Time FROIs Filed	Lost Time FROIs Filed Timely	Compliance Percentage	Total Initial Indemnity Payments Made	Initial Indemnity Payments Made Timely	Complian Percenta	
	ACADIA INSURANCE	FROIs Filed	Timely FROIs	Compliance	Payments Made	Timely Payments	Compliar	тсе
CA010	Group Total	225	164	73% 🔻	74	66	89%	A
	BATH IRON WORKS	FROIs Filed	Timely FROIs	Compliance	Payments Made	Timely Payments	Compliar	тсе
CA036	Group Total	64	63	98% 🔺	44	43	98%	A
	CANNON COCHRAN MANAGEMENT SERVICES	FROIs Filed	Timely FROIs	Compliance	Payments Made	Timely Payments	Compliar	псе
CA070	Group Total	244	184	75% 🔻	75	59	79%	•
	CIANBRO CORPORATION	FROIs Filed	Timely FROIs	Compliance	Payments Made	Timely Payments	Compliar	псе
CA085	Group Total	2	1	50% ▼	No Filings	No Filings	No Filings	5
	CROSS INSURANCE	FROIs Filed	Timely FROIs	Compliance	Payments Made	Timely Payments	Compliar	псе
CA093	Group Total	1380	1303	94%	292	282	97%	A
	FRANKENMUTH INSURANCE	FROIs Filed	Timely FROIs	Compliance	Payments Made	Timely Payments	Compliar	псе
CA274	Group Total	No Filings	No Filings	No Filings	1	1	100%	•
	FUTURECOMP	FROIs Filed	Timely FROIs	Compliance	Payments Made	Timely Payments	Compliar	nce
CA175	Group Total	198	180	91% 🔺	88	75	85%	•
	GREAT FALLS INSURANCE	FROIs Filed	Timely FROIs	Compliance	Payments Made	Timely Payments	Compliar	nce
	Group Total	1	0	0% 🔻	1	0	0%	•
	HANNAFORD BROTHERS	FROIs Filed	Timely FROIs	Compliance	Payments Made	Timely Payments	Compliar	псе
CA201	Group Total	220	132	60% ▼	115	86	75%	•
	MAINE AUTOMOBILE DEALERS ASSOCIATION	FROIs Filed	Timely FROIs	Compliance	Payments Made	Timely Payments	Compliar	nce
CA220	Group Total	97	70	72% y	34	4	12%	•
	MAINE EMPLOYERS' MUTUAL INSURANCE	FROIs Filed	Timely FROIs	Compliance	Payments Made	Timely Payments	Compliar	nce
CA260	Group Total	3757	2885	77%	1291	1173	91%	A
	MAINE HEALTHCARE ASSOCIATION	FROIs Filed	Timely FROIs	Compliance	Payments Made	Timely Payments	Compliar	nce
CA234	Group Total	152	126	83% 🔻	53	48	91%	A
	MAINE MOTOR TRANSPORT ASSOCIATION	FROIs Filed	Timely FROIs	Compliance	Payments Made	Timely Payments	Compliar	nce
CA230	Group Total	141	134	95% 🔺	22	21	95%	A
	MAINE MUNICIPAL ASSOCIATION	FROIs Filed	Timely FROIs	Compliance	Payments Made	Timely Payments	Compliar	nce
CA225	Group Total	749	717	96%	208	187	90%	A

Lost Time FROI Filing Benchmark: 85% Initial Indemnity Payment Benchmark: 87%

Maine Workers' Compensation Board

^{*} Indicates no claims activity

[▲] Indicates benchmark met or exceeded

Lost Time FROI and Initial Indemnity Payments Annual

1/1/2020 - 12/31/2020

		Total Lost Time FROIs Filed	Lost Time FROIs Filed Timely	Compliance Percentage	Total Initial Indemnity Payments Made	Initial Indemnity Payments Made Timely	Compliance Percentage
	MAINE SCHOOL MANAGEMENT ASSOCIATION	FROIs Filed	Timely FROIs	Compliance	Payments Made	Timely Payments	Compliance
CA250	Group Total	213	190	89% 🔺	60	55	92% 🔺
	SEDGWICK CLAIMS MANAGEMENT SERVICES	FROIs Filed	Timely FROIs	Compliance	Payments Made	Timely Payments	Compliance
CA300	Group Total	884	777	858	256	224	88% 🔺
S ⁻	TATE OF MAINE WORKERS' COMPENSATION TRUST	FROIs Filed	Timely FROIs	Compliance	Payments Made	Timely Payments	Compliance
CA307	Group Total	809	741	92% 🔺	99	95	96% 🔺
	SYNERNET	FROIs Filed	Timely FROIs	Compliance	Payments Made	Timely Payments	Compliance
CA320	Group Total	1334	1226	92% 🔺	389	370	95% 🔺
		FROIs Filed	Timely FROIs	Compliance	Payments Made	Timely Payments	Compliance
	TOTAL IN-STATE	10,470	8,893	85%	3,102	2,789	90% 🔺

Maine Workers' Compensation Board

^{*} Indicates no claims activity

[▲] Indicates benchmark met or exceeded

Initial MOP and Initial Indemnity NOC Filings Annual 1/1/2020 - 12/31/2020

		Total Initial MOPs Filed	Initial MOPs Filed Timely	Compliance Percentage	Total Initial Indemnity NOCs Filed	Initial Indemnity NOCs Filed Timely	Compliance Percentage
	ACADIA INSURANCE	MOPs Filed	Timely MOPSs	Compliance	NOCs Filed	Timely NOCs	Compliance
CA010	Group Total	74	65	88%	32	31	97% 🔺
	BATH IRON WORKS	MOPs Filed	Timely MOPSs	Compliance	NOCs Filed	Timely NOCs	Compliance
CA036	Group Total	44	44	100%	9	9	100%
	CANNON COCHRAN MANAGEMENT SERVICES	MOPs Filed	Timely MOPSs	Compliance	NOCs Filed	Timely NOCs	Compliance
CA070	Group Total	75	48	64%	60	55	92% 🔺
	CIANBRO CORPORATION	MOPs Filed	Timely MOPSs	Compliance	NOCs Filed	Timely NOCs	Compliance
CA085	Group Total	No Filings	No Filings	No Filings	2	2	100% 🔺
	CROSS INSURANCE	MOPs Filed	Timely MOPSs	Compliance	NOCs Filed	Timely NOCs	Compliance
CA093	Group Total	292	284	97% 🔺	349	343	98% 🔺
	FRANKENMUTH INSURANCE	MOPs Filed	Timely MOPSs	Compliance	NOCs Filed	Timely NOCs	Compliance
CA274	Group Total	1	1	100%	No Filings	No Filings	No Filings
	FUTURECOMP	MOPs Filed	Timely MOPSs	Compliance	NOCs Filed	Timely NOCs	Compliance
CA175	Group Total	88	77	88%	18	18	100% 🔺
	GREAT FALLS INSURANCE	MOPs Filed	Timely MOPSs	Compliance	NOCs Filed	Timely NOCs	Compliance
	Group Total	1	0	0% ▼	No Filings	No Filings	No Filings
	HANNAFORD BROTHERS	MOPs Filed	Timely MOPSs	Compliance	NOCs Filed	Timely NOCs	Compliance
CA201	Group Total	115	85	74%	25	20	80% 🔻
	MAINE AUTOMOBILE DEALERS ASSOCIATION	MOPs Filed	Timely MOPSs	Compliance	NOCs Filed	Timely NOCs	Compliance
CA220	Group Total	34	4	12%	2	1	50% ▼
	MAINE EMPLOYERS' MUTUAL INSURANCE	MOPs Filed	Timely MOPSs	Compliance	NOCs Filed	Timely NOCs	Compliance
CA260	Group Total	1291	994	77% ▼	945	861	91% 🔺
	MAINE HEALTHCARE ASSOCIATION	MOPs Filed	Timely MOPSs	Compliance	NOCs Filed	Timely NOCs	Compliance
CA234	Group Total	53	48	91% 🔺	9	8	89% ▼
	MAINE MOTOR TRANSPORT ASSOCIATION	MOPs Filed	Timely MOPSs	Compliance	NOCs Filed	Timely NOCs	Compliance
CA230	Group Total	22	22	100%	33	32	97% 🔺

Maine Workers' Compensation Board Initial MOP Filing Benchmark: 85% Initial Indemnity NOC Benchmark: 90%

^{*} Indicates no claims activity

[▲] Indicates benchmark met or exceeded

Initial MOP and Initial Indemnity NOC Filings Annual 1/1/2020 - 12/31/2020

		Total Initial MOPs Filed	Initial MOPs Filed Timely	Compliance Percentage	Total Initial Indemnity NOCs Filed	Initial Indemnity NOCs Filed Timely	Compliance Percentage	
	MAINE MUNICIPAL ASSOCIATION	MOPs Filed	Timely MOPSs	Compliance	NOCs Filed	Timely NOCs	Compliance	÷
CA225	Group Total	208	189	91% 🔺	216	214	99%	A
	MAINE SCHOOL MANAGEMENT ASSOCIATION	MOPs Filed	Timely MOPSs	Compliance	NOCs Filed	Timely NOCs	Compliance	÷
CA250	Group Total	60	55	92% 🔺	33	33	100%	A
	SEDGWICK CLAIMS MANAGEMENT SERVICES	MOPs Filed	Timely MOPSs	Compliance	NOCs Filed	Timely NOCs	Compliance	į
CA300	Group Total	256	237	93% 🔺	203	200	99%	A
S	TATE OF MAINE WORKERS' COMPENSATION TRUST	MOPs Filed	Timely MOPSs	Compliance	NOCs Filed	Timely NOCs	Compliance	÷
CA307	Group Total	99	89	90% 🔺	349	342	98%	A
	SYNERNET	MOPs Filed	Timely MOPSs	Compliance	NOCs Filed	Timely NOCs	Compliance	÷
CA320	Group Total	389	341	88% 🔺	202	195	97%	A
		MOPs Filed	Timely MOPs	Compliance	NOCs Filed	Timely NOCs	Compliance)
	TOTAL IN-STATE	3,101	2,583	83% 🔻	2,487	2,364	95%	lack

Maine Workers' Compensation Board Initial MOP Filing Benchmark: 85% Initial Indemnity NOC Benchmark: 90%

^{*} Indicates no claims activity

[▲] Indicates benchmark met or exceeded

OUT-OF-STATE GROUP COMPLIANCE

Lost Time FROI and Initial Indemnity Payments
Annual
1/1/2020 - 12/31/2020

			Total Lost Time FROIs Filed	Lost Time FROIs Filed Timely	Compliance Percentage	Total Initial Indemnity Payments Made	Initial Indemnity Payments Made Timely	Compliance Percentage	
	ACCIDENT FUND INSURANCE		FROIs Filed	Timely FROIs	Compliance	Payments Made	Timely Payments	Complianc	e:e
		Group Total	11	6	55% ▼	3	2	67%	▼
	ACUITY MUTUAL INSURANCE		FROIs Filed	Timely FROIs	Compliance	Payments Made	Timely Payments	Complianc	e:e
CA418		Group Total	2	0	0% ▼	No Filings	No Filings	No Filings	
	AIG INSURANCE		FROIs Filed	Timely FROIs	Compliance	Payments Made	Timely Payments	Complianc	e:e
		Group Total	438	360	82%	161	130	81%	▼
	AIM MUTUAL GROUP		FROIs Filed	Timely FROIs	Compliance	Payments Made	Timely Payments	Complianc	e:e
CA472		Group Total	16	14	88% 🔺	2	1	50%	▼
	AMTRUST INSURANCE		FROIs Filed	Timely FROIs	Compliance	Payments Made	Timely Payments	Complianc	e:e
		Group Total	61	23	38% ▼	19	14	74%	•
	ARCH INSURANCE		FROIs Filed	Timely FROIs	Compliance	Payments Made	Timely Payments	Complianc	:e
		Group Total	94	71	76%	33	21	64%	▼
	BERKSHIRE HATHAWAY INSURANCE		FROIs Filed	Timely FROIs	Compliance	Payments Made	Timely Payments	Complianc	e:e
CA114		Group Total	7	0	0% 🔻	7	3	43%	•
	BROADSPIRE SERVICES		FROIs Filed	Timely FROIs	Compliance	Payments Made	Timely Payments	Complianc	e:e
CA040		Group Total	97	79	81% 🔻	24	21	88%	lack
	CHEROKEE INSURANCE		FROIs Filed	Timely FROIs	Compliance	Payments Made	Timely Payments	Complianc	e:e
CA044		Group Total	3	3	100%	3	3	100%	lack
	CHESTERFIELD SERVICES		FROIs Filed	Timely FROIs	Compliance	Payments Made	Timely Payments	Complianc	e:e
CA080		Group Total	6	3	50% ▼	5	4	80%	▼
	CHUBB INSURANCE		FROIs Filed	Timely FROIs	Compliance	Payments Made	Timely Payments	Complianc	e:e
		Group Total	502	396	79%	157	131	83%	V
	CHURCH MUTUAL INSURANCE		FROIs Filed	Timely FROIs	Compliance	Payments Made	Timely Payments	Complianc	e:e
CA084		Group Total	2	0	0% 🔻	2	1	50%	▼
	CINCINNATI INSURANCE		FROIs Filed	Timely FROIs	Compliance	Payments Made	Timely Payments	Complianc	e:e
CA438		Group Total	5	0	0% 🔻	4	3	75%	V
	CNA INSURANCE		FROIs Filed	Timely FROIs	Compliance	Payments Made	Timely Payments	Complianc	e:e
		Group Total	17	10	59% ▼	12	11	92%	lack

Maine Workers' Compensation Board Lost Time FROI Filing Benchmark: 85% Initial Indemnity Payment Benchmark: 87%

^{*} Indicates no claims activity

[▲] Indicates benchmark met or exceeded

[▼] Indicates benchmark not met

OUT-OF-STATE GROUP COMPLIANCE

Lost Time FROI and Initial Indemnity Payments
Annual
1/1/2020 - 12/31/2020

		Total Lost Time FROIs Filed	Lost Time FROIs Filed Timely	Compliance Percentage	Total Initial Indemnity Payments Made	Initial Indemnity Payments Made Timely	Compliance Percentage
	CONSTITUTION STATE SERVICES	FROIs Filed	Timely FROIs	Compliance	Payments Made	Timely Payments	Compliance
CA110	Group Total	22	13	59% ▼	13	10	77% 🔻
	CONTINENTAL INDEMNITY	FROIs Filed	Timely FROIs	Compliance	Payments Made	Timely Payments	Compliance
CA115	Group Total	2	0	0% 🔻	1	1	100% 🔺
	CORVEL ENTERPRISE COMP	FROIs Filed	Timely FROIs	Compliance	Payments Made	Timely Payments	Compliance
CA116	Group Total	73	34	47%	19	12	63% ▼
	COTTINGHAM & BUTLER CLAIMS SERVICES	FROIs Filed	Timely FROIs	Compliance	Payments Made	Timely Payments	Compliance
CA117	Group Total	18	15	83%	10	7	70%
	EASTERN ALLIANCE INSURANCE	FROIs Filed	Timely FROIs	Compliance	Payments Made	Timely Payments	Compliance
CA141	Group Total	228	181	79% 🔻	96	87	91% 🔺
	ELECTRIC INSURANCE	FROIs Filed	Timely FROIs	Compliance	Payments Made	Timely Payments	Compliance
CA150	Group Total	13	12	92% 🔺	7	7	100%
	EMPLOYERS HOLDING INSURANCE	FROIs Filed	Timely FROIs	Compliance	Payments Made	Timely Payments	Compliance
	Group Total	12	12	100% 🔺	3	2	67% ▼
	ESIS	FROIs Filed	Timely FROIs	Compliance	Payments Made	Timely Payments	Compliance
CA160	Group Total	135	82	61% 🔻	74	52	70% ▼
	EVEREST REINS HOLDINGS GROUP	FROIs Filed	Timely FROIs	Compliance	Payments Made	Timely Payments	Compliance
	Group Total	8	5	63% 🔻	1	1	100% 🔺
	FAIRFAX FINANCIAL GROUP	FROIs Filed	Timely FROIs	Compliance	Payments Made	Timely Payments	Compliance
CA375	Group Total	1	0	0% ▼	2	1	50% ▼
	FEDERATED MUTUAL INSURANCE	FROIs Filed	Timely FROIs	Compliance	Payments Made	Timely Payments	Compliance
CA091	Group Total	31	9	29% 🔻	18	12	67% ▼
	FEDERATED RURAL ELECTRIC INSURANCE	FROIs Filed	Timely FROIs	Compliance	Payments Made	Timely Payments	Compliance
CA475	Group Total	1	1	100%	No Filings	No Filings	No Filings
	GALLAGHER BASSETT SERVICES	FROIs Filed	Timely FROIs	Compliance	Payments Made	Timely Payments	Compliance
CA190	Group Total	507	366	72%	177	126	71% ▼
	GREAT AMERICAN INSURANCE	FROIs Filed	Timely FROIs	Compliance	Payments Made	Timely Payments	Compliance
CA193	Group Total	15	10	67%	2	2	100%
	GREAT WEST CASUALTY	FROIs Filed	Timely FROIs	Compliance	Payments Made	Timely Payments	Compliance
CA196	Group Total	6	0	0% 🔻	6	6	100%

Maine Workers' Compensation Board

Lost Time FROI Filing Benchmark: 85% Initial Indemnity Payment Benchmark: 87%

^{*} Indicates no claims activity

[▲] Indicates benchmark met or exceeded

[▼] Indicates benchmark not met

OUT-OF-STATE GROUP COMPLIANCE

Lost Time FROI and Initial Indemnity Payments
Annual
1/1/2020 - 12/31/2020

			Total Lost Time FROIs Filed	Lost Time FROIs Filed Timely	Compliance Percentage	Total Initial Indemnity Payments Made	Initial Indemnity Payments Made Timely	Compliance Percentage
	GUARD INSURANCE		FROIs Filed	Timely FROIs	Compliance	Payments Made	Timely Payments	Compliance
	Grou	p Total	43	25	58% ▼	11	11	100%
	HANOVER INSURANCE		FROIs Filed	Timely FROIs	Compliance	Payments Made	Timely Payments	Compliance
	Grou	ıp Total	56	28	50% ▼	13	10	77% ▼
	HARTFORD INSURANCE		FROIs Filed	Timely FROIs	Compliance	Payments Made	Timely Payments	Compliance
	Grou	up Total	125	92	74%	51	45	88%
	HELMSMAN MANAGEMENT SERVICES		FROIs Filed	Timely FROIs	Compliance	Payments Made	Timely Payments	Compliance
CA204	Grou	ıp Total	35	23	66% 🔻	10	7	70% ▼
	LIBERTY MUTUAL INSURANCE		FROIs Filed	Timely FROIs	Compliance	Payments Made	Timely Payments	Compliance
	Grou	up Total	279	191	68% ▼	98	77	79% ▼
	MARKEL CORP GROUP		FROIs Filed	Timely FROIs	Compliance	Payments Made	Timely Payments	Compliance
	Grou	ıp Total	1	1	100%	1	0	0% ▼
	MEADOWBROOK INSURANCE		FROIs Filed	Timely FROIs	Compliance	Payments Made	Timely Payments	Compliance
CA255	Grou	ıp Total	3	2	67%	3	3	100%
	MITSUI SUMITOMO INS CO OF AMERICA		FROIs Filed	Timely FROIs	Compliance	Payments Made	Timely Payments	Compliance
	Grou	up Total	1	0	0% ▼	No Filings	No Filings	No Filings
	NATIONAL LIABILITY & FIRE INSURANCE		FROIs Filed	Timely FROIs	Compliance	Payments Made	Timely Payments	Compliance
CA474	Grou	ıp Total	2	2	100%	No Filings	No Filings	No Filings
	NATIONWIDE INSURANCE		FROIs Filed	Timely FROIs	Compliance	Payments Made	Timely Payments	Compliance
CA291	Grou	ıp Total	1	0	0% 🔻	1	1	100%
	NEXT LEVEL ADMINISTRATOR LLC		FROIs Filed	Timely FROIs	Compliance	Payments Made	Timely Payments	Compliance
CA433	Grou	up Total	3	3	100%	No Filings	No Filings	No Filings
	NGM INSURANCE		FROIs Filed	Timely FROIs	Compliance	Payments Made	Timely Payments	Compliance
CA265	Grou	ıp Total	4	2	50% ▼	4	3	75% ▼
	NORTH AMERICAN RISK SERVICES		FROIs Filed	Timely FROIs	Compliance	Payments Made	Timely Payments	Compliance
CA268	Grou	up Total	1	0	0% 🔻	2	1	50% ▼
	OLD REPUBLIC INSURANCE		FROIs Filed	Timely FROIs	Compliance	Payments Made	Timely Payments	Compliance
		ıp Total	84	65	77% 🔻	29	20	69% ▼
	PENNSYLVANIA MFG ASSN		FROIs Filed	Timely FROIs	Compliance	Payments Made	Timely Payments	Compliance
	Grou	ıp Total	39	23	59% ▼	23	15	65% ▼

Maine Workers' Compensation Board Lost Time FROI Filing Benchmark: 85%

Initial Indemnity Payment Benchmark: 85%

^{*} Indicates no claims activity

[▲] Indicates benchmark met or exceeded

Lost Time FROI and Initial Indemnity Payments
Annual
1/1/2020 - 12/31/2020

			Total Lost Time FROIs Filed	Lost Time FROIs Filed Timely	Compliance Percentage	Total Initial Indemnity Payments Made	Initial Indemnity Payments Made Timely	Compliance Percentage
	PROTECTIVE INSURANCE		FROIs Filed	Timely FROIs	Compliance	Payments Made	Timely Payments	Compliance
CA277	Group	Total	11	4	36% ▼	6	3	50% ▼
	QBE INSURANCE GROUP		FROIs Filed	Timely FROIs	Compliance	Payments Made	Timely Payments	Compliance
	Group	Total	27	22	81%	8	7	88% 🔺
	SAFETY NATIONAL CASUALTY CORP		FROIs Filed	Timely FROIs	Compliance	Payments Made	Timely Payments	Compliance
	Group	Total	101	74	73%	32	27	84% 🔻
	SENTRY INSURANCE		FROIs Filed	Timely FROIs	Compliance	Payments Made	Timely Payments	Compliance
	Group	Total	85	52	61%	40	36	90% 🔺
	SERVICE AMERICAN INDEMNITY		FROIs Filed	Timely FROIs	Compliance	Payments Made	Timely Payments	Compliance
	Group	Total	18	13	72%	5	5	100%
	SOMPO JAPAN INSURANCE		FROIs Filed	Timely FROIs	Compliance	Payments Made	Timely Payments	Compliance
	Group	Total	3	2	67%	No Filings	No Filings	No Filings
	STARNET INSURANCE		FROIs Filed	Timely FROIs	Compliance	Payments Made	Timely Payments	Compliance
	Group	Total	4	1	25%	2	1	50% ▼
	STARR INDEMNITY INSURANCE		FROIs Filed	Timely FROIs	Compliance	Payments Made	Timely Payments	Compliance
	Group	Total	44	37	84% 🔻	10	8	80% ▼
	THE AMERICAN EQUITY UNDERWRITERS		FROIs Filed	Timely FROIs	Compliance	Payments Made	Timely Payments	Compliance
CA323	Group	Total	12	8	67%	1	1	100% 🔺
	TOKIO MARINE INSURANCE		FROIs Filed	Timely FROIs	Compliance	Payments Made	Timely Payments	Compliance
CA414	Group	Total	1	0	0% ▼	No Filings	No Filings	No Filings
	TRAVELERS INSURANCE		FROIs Filed	Timely FROIs	Compliance	Payments Made	Timely Payments	Compliance
	Group	Total	154	79	51%	99	73	74%
	TYSON FOODS INC		FROIs Filed	Timely FROIs	Compliance	Payments Made	Timely Payments	Compliance
CA435		Total	5	2	40%	5	3	60% ▼
	UTICA MUTUAL INSURANCE		FROIs Filed	Timely FROIs	Compliance	Payments Made	Timely Payments	Compliance
CA324		Total	1	0	0%	4	2	50% ▼
	VANLINER INSURANCE		FROIs Filed	Timely FROIs	Compliance	Payments Made	Timely Payments	Compliance
CA379	Group	Total	11	9	82%	3	2	67% ▼
	WALMART CLAIMS SERVICES		FROIs Filed	Timely FROIs	Compliance	Payments Made	Timely Payments	Compliance
CA100	Group	Total	432	399	92%	21	21	100%
3 50	Group							

Maine Workers' Compensation Board Lost Time FROI Filing Benchmark: 85%

Initial Indemnity Payment Benchmark: 85%

^{*} Indicates no claims activity

[▲] Indicates benchmark met or exceeded

[▼] Indicates benchmark not met

Lost Time FROI and Initial Indemnity Payments
Annual
1/1/2020 - 12/31/2020

		Total Lost Time FROIs Filed	Lost Time FROIs Filed Timely	Compliance Percentage	Total Initial Indemnity Payments Made	Initial Indemnity Payments Made Timely	Compliance Percentage
	XL INSURANCE	FROIs Filed	Timely FROIs	Compliance	Payments Made	Timely Payments	Compliance
	Group Total	88	64	73% 🔻	28	19	68% ▼
	YORK RISK SERVICES	FROIs Filed	Timely FROIs	Compliance	Payments Made	Timely Payments	Compliance
CA340	Group Total	27	16	59%	7	5	71%
	ZURICH INSURANCE	FROIs Filed	Timely FROIs	Compliance	Payments Made	Timely Payments	Compliance
	Group Total	201	134	67%	65	55	85% ▼
		FROIs Filed	Timely FROIs	Compliance	Payments Made	Timely Payments	Compliance
	TOTAL OUT-OF-STATE	4,235	3,078	74%	1,443	1,132	80%

^{*} Indicates no claims activity

[▲] Indicates benchmark met or exceeded

[▼] Indicates benchmark not met

Initial MOP and Initial Indemnity NOC Filings Annual 1/1/2020 - 12/31/2020

			Total Initial MOPs Filed	Initial MOPs Filed Timely	Compliance Percentage	Total Initial Indemnity NOCs Filed	Initial Indemnity NOCs Filed Timely	Compliance Percentage
	ACCIDENT FUND INSURANCE		MOPs Filed	Timely MOPSs	Compliance	NOCs Filed	Timely NOCs	Compliance
		Group Total	3	1	33% ▼	No Filings	No Filings	No Filings
	ACUITY MUTUAL INSURANCE		MOPs Filed	Timely MOPSs	Compliance	NOCs Filed	Timely NOCs	Compliance
CA418		Group Total	No Filings	No Filings	No Filings	1	1	100%
	AIG INSURANCE		MOPs Filed	Timely MOPSs	Compliance	NOCs Filed	Timely NOCs	Compliance
		Group Total	161	134	83% 🔻	84	81	96%
	AIM MUTUAL GROUP		MOPs Filed	Timely MOPSs	Compliance	NOCs Filed	Timely NOCs	Compliance
CA472		Group Total	2	1	50% ▼	1	1	100%
	AMTRUST INSURANCE		MOPs Filed	Timely MOPSs	Compliance	NOCs Filed	Timely NOCs	Compliance
		Group Total	19	14	74%	14	5	36% ▼
	ARCH INSURANCE		MOPs Filed	Timely MOPSs	Compliance	NOCs Filed	Timely NOCs	Compliance
		Group Total	33	18	55% ▼	30	28	93% 🔺
	BERKSHIRE HATHAWAY INSURANCE		MOPs Filed	Timely MOPSs	Compliance	NOCs Filed	Timely NOCs	Compliance
CA114		Group Total	7	0	0% ▼	No Filings	No Filings	No Filings
	BROADSPIRE SERVICES		MOPs Filed	Timely MOPSs	Compliance	NOCs Filed	Timely NOCs	Compliance
CA040		Group Total	24	17	71%	29	28	97% 🔺
	CHEROKEE INSURANCE		MOPs Filed	Timely MOPSs	Compliance	NOCs Filed	Timely NOCs	Compliance
CA044		Group Total	3	2	67% ▼	No Filings	No Filings	No Filings
	CHESTERFIELD SERVICES		MOPs Filed	Timely MOPSs	Compliance	NOCs Filed	Timely NOCs	Compliance
CA080		Group Total	5	4	80% 🔻	No Filings	No Filings	No Filings
	CHUBB INSURANCE		MOPs Filed	Timely MOPSs	Compliance	NOCs Filed	Timely NOCs	Compliance
		Group Total	157	127	81% ▼	115	110	96%
	CHURCH MUTUAL INSURANCE		MOPs Filed	Timely MOPSs	Compliance	NOCs Filed	Timely NOCs	Compliance
CA084		Group Total	2	1	50% ▼	No Filings	No Filings	No Filings
	CINCINNATI INSURANCE		MOPs Filed	Timely MOPSs	Compliance	NOCs Filed	Timely NOCs	Compliance
CA438		Group Total	4	1	25% ▼	No Filings	No Filings	No Filings

Maine Workers' Compensation Board Initial MOP Filing Benchmark: 85%

^{*} Indicates no claims activity

[▲] Indicates benchmark met or exceeded

Initial MOP and Initial Indemnity NOC Filings Annual 1/1/2020 - 12/31/2020

		Total Initial MOPs Filed	Initial MOPs Filed Timely	Compliance Percentage	Total Initial Indemnity NOCs Filed	Initial Indemnity NOCs Filed Timely	Compliance Percentage
	CNA INSURANCE	MOPs Filed	Timely MOPSs	Compliance	NOCs Filed	Timely NOCs	Compliance
	Group Total	12	9	75%	2	2	100%
	CONSTITUTION STATE SERVICES	MOPs Filed	Timely MOPSs	Compliance	NOCs Filed	Timely NOCs	Compliance
CA110	Group Total	13	12	92% 🔺	4	4	100% 🔺
	CONTINENTAL INDEMNITY	MOPs Filed	Timely MOPSs	Compliance	NOCs Filed	Timely NOCs	Compliance
CA115	Group Total	1	1	100%	No Filings	No Filings	No Filings
	CORVEL ENTERPRISE COMP	MOPs Filed	Timely MOPSs	Compliance	NOCs Filed	Timely NOCs	Compliance
CA116	Group Total	19	9	47%	12	9	75%
	COTTINGHAM & BUTLER CLAIMS SERVICES	MOPs Filed	Timely MOPSs	Compliance	NOCs Filed	Timely NOCs	Compliance
CA117	Group Total	10	7	70%	7	6	86%
	EASTERN ALLIANCE INSURANCE	MOPs Filed	Timely MOPSs	Compliance	NOCs Filed	Timely NOCs	Compliance
CA141	Group Total	96	87	91% 🔺	24	24	100%
	ELECTRIC INSURANCE	MOPs Filed	Timely MOPSs	Compliance	NOCs Filed	Timely NOCs	Compliance
CA150	Group Total	7	7	100%	1	1	100% 🔺
	EMPLOYERS HOLDING INSURANCE	MOPs Filed	Timely MOPSs	Compliance	NOCs Filed	Timely NOCs	Compliance
	Group Total	3	2	67%	3	3	100% 🔺
	ESIS	MOPs Filed	Timely MOPSs	Compliance	NOCs Filed	Timely NOCs	Compliance
CA160	Group Total	74	52	70%	29	27	93% 🔺
	EVEREST REINS HOLDINGS GROUP	MOPs Filed	Timely MOPSs	Compliance	NOCs Filed	Timely NOCs	Compliance
	Group Total	1	1	100%	3	3	100% 🔺
	FAIRFAX FINANCIAL GROUP	MOPs Filed	Timely MOPSs	Compliance	NOCs Filed	Timely NOCs	Compliance
CA375	Group Total	2	0	0% ▼	No Filings	No Filings	No Filings
	FEDERATED MUTUAL INSURANCE	MOPs Filed	Timely MOPSs	Compliance	NOCs Filed	Timely NOCs	Compliance
CA091	Group Total	18	6	33% ▼	4	4	100%
	FEDERATED RURAL ELECTRIC INSURANCE	MOPs Filed	Timely MOPSs	Compliance	NOCs Filed	Timely NOCs	Compliance
CA475	Group Total	No Filings	No Filings	No Filings	No Filings	No Filings	No Filings

Maine Workers' Compensation Board Initial MOP Filing Benchmark: 85% Initial Indemnity NOC Benchmark: 90%

^{*} Indicates no claims activity

[▲] Indicates benchmark met or exceeded

Initial MOP and Initial Indemnity NOC Filings Annual 1/1/2020 - 12/31/2020

		Total Initial MOPs Filed	Initial MOPs Filed Timely	Compliance Percentage	Total Initial Indemnity NOCs Filed	Initial Indemnity NOCs Filed Timely	Compliance Percentage
	GALLAGHER BASSETT SERVICES	MOPs Filed	Timely MOPSs	Compliance	NOCs Filed	Timely NOCs	Compliance
CA190	Group Tota	177	117	66% ▼	71	61	86% 🔺
	GREAT AMERICAN INSURANCE	MOPs Filed	Timely MOPSs	Compliance	NOCs Filed	Timely NOCs	Compliance
CA193	Group Tota	1 2	1	50% ▼	No Filings	No Filings	No Filings
	GREAT WEST INSURANCE	MOPs Filed	Timely MOPSs	Compliance	NOCs Filed	Timely NOCs	Compliance
CA196	Group Tota	1 6	6	100%	No Filings	No Filings	No Filings
	GUARD INSURANCE	MOPs Filed	Timely MOPSs	Compliance	NOCs Filed	Timely NOCs	Compliance
	Group Tota	1 11	6	55% ▼	5	3	60% ▼
	HANOVER INSURANCE	MOPs Filed	Timely MOPSs	Compliance	NOCs Filed	Timely NOCs	Compliance
	Group Tota	13	9	69% ▼	8	6	75% ▼
	HARTFORD INSURANCE	MOPs Filed	Timely MOPSs	Compliance	NOCs Filed	Timely NOCs	Compliance
	Group Tota	il 51	45	88% 🔺	29	24	83% 🔻
	HELMSMAN MANAGEMENT SERVICES	MOPs Filed	Timely MOPSs	Compliance	NOCs Filed	Timely NOCs	Compliance
CA204	Group Tota	il 10	6	60% ▼	5	5	100%
	LIBERTY MUTUAL INSURANCE	MOPs Filed	Timely MOPSs	Compliance	NOCs Filed	Timely NOCs	Compliance
	Group Tota	ıl 98	75	77% 🔻	64	58	91% 🔺
	MARKEL CORP GROUP	MOPs Filed	Timely MOPSs	Compliance	NOCs Filed	Timely NOCs	Compliance
	Group Tota	1	0	0% ▼	No Filings	No Filings	No Filings
	MEADOWBROOK INSURANCE	MOPs Filed	Timely MOPSs	Compliance	NOCs Filed	Timely NOCs	Compliance
CA255	Group Tota	1 3	3	100%	No Filings	No Filings	No Filings
	MITSUI SUMITOMO INS CO OF AMERICA	MOPs Filed	Timely MOPSs	Compliance	NOCs Filed	Timely NOCs	Compliance
	Group Tota	l No Filings	No Filings	No Filings	1	1	100%
	NATIONAL LIABILITY & FIRE INSURANCE	MOPs Filed	Timely MOPSs	Compliance	NOCs Filed	Timely NOCs	Compliance
CA474	Group Tota	l No Filings	No Filings	No Filings	No Filings	No Filings	No Filings
	NATIONWIDE INSURANCE	MOPs Filed	Timely MOPSs	Compliance	NOCs Filed	Timely NOCs	Compliance
CA291	Group Tota	1 1	1	100%	No Filings	No Filings	No Filings

Maine Workers' Compensation Board Initial MOP Filing Benchmark: 85% Initial Indemnity NOC Benchmark: 90%

^{*} Indicates no claims activity

[▲] Indicates benchmark met or exceeded

Initial MOP and Initial Indemnity NOC Filings Annual 1/1/2020 - 12/31/2020

			Total Initial MOPs Filed	Initial MOPs Filed Timely	Compliance Percentage	Total Initial Indemnity NOCs Filed	Initial Indemnity NOCs Filed Timely	Compliance Percentage
	NEXT LEVEL ADMINISTRATOR LLC		MOPs Filed	Timely MOPSs	Compliance	NOCs Filed	Timely NOCs	Compliance
CA433		Group Total	No Filings	No Filings	No Filings	1	1	100%
	NGM INSURANCE		MOPs Filed	Timely MOPSs	Compliance	NOCs Filed	Timely NOCs	Compliance
CA265		Group Total	4	3	75% ▼	No Filings	No Filings	No Filings
	NORTH AMERICAN RISK SERVICES		MOPs Filed	Timely MOPSs	Compliance	NOCs Filed	Timely NOCs	Compliance
CA268		Group Total	2	0	0% ▼	No Filings	No Filings	No Filings
	OLD REPUBLIC INSURANCE		MOPs Filed	Timely MOPSs	Compliance	NOCs Filed	Timely NOCs	Compliance
		Group Total	29	22	76% ▼	15	13	87% ▼
	PENNSYLVANIA MFG ASSN		MOPs Filed	Timely MOPSs	Compliance	NOCs Filed	Timely NOCs	Compliance
		Group Total	23	14	61% ▼	6	3	50% ▼
	PROTECTIVE INSURANCE		MOPs Filed	Timely MOPSs	Compliance	NOCs Filed	Timely NOCs	Compliance
CA277		Group Total	6	4	67% ▼	1	1	100% 🔺
	QBE INSURANCE GROUP		MOPs Filed	Timely MOPSs	Compliance	NOCs Filed	Timely NOCs	Compliance
		Group Total	8	6	75% ▼	6	6	100% 🔺
	SAFETY NATIONAL CASUALTY CORP		MOPs Filed	Timely MOPSs	Compliance	NOCs Filed	Timely NOCs	Compliance
		Group Total	32	25	78% ▼	22	20	91% 🔺
	SENTRY INSURANCE		MOPs Filed	Timely MOPSs	Compliance	NOCs Filed	Timely NOCs	Compliance
		Group Total	40	35	88% 🔺	8	6	75% ▼
	SERVICE AMERICAN INDEMNITY		MOPs Filed	Timely MOPSs	Compliance	NOCs Filed	Timely NOCs	Compliance
		Group Total	5	5	100%	4	3	75% ▼
	SOMPO JAPAN INSURANCE		MOPs Filed	Timely MOPSs	Compliance	NOCs Filed	Timely NOCs	Compliance
		Group Total	No Filings	No Filings	No Filings	1	1	100% 🔺
	STARNET INSURANCE		MOPs Filed	Timely MOPSs	Compliance	NOCs Filed	Timely NOCs	Compliance
		Group Total	2	1	50% ▼	1	1	100%
	STARR INDEMNITY INSURANCE		MOPs Filed	Timely MOPSs	Compliance	NOCs Filed	Timely NOCs	Compliance
		Group Total	10	8	80% 🔻	9	8	89% ▼

Maine Workers' Compensation Board Initial MOP Filing Benchmark: 85% Initial Indemnity NOC Benchmark: 90%

^{*} Indicates no claims activity

[▲] Indicates benchmark met or exceeded

Initial MOP and Initial Indemnity NOC Filings Annual 1/1/2020 - 12/31/2020

			Total Initial MOPs Filed	Initial MOPs Filed Timely	Compliance Percentage	Total Initial Indemnity NOCs Filed	Initial Indemnity NOCs Filed Timely	Complian Percenta	
	THE AMERICAN EQUITY UNDERWRITERS		MOPs Filed	Timely MOPSs	Compliance	NOCs Filed	Timely NOCs	Compliar	псе
CA323	Group	p Total	1	1	100%	1	0	0%	•
	TOKIO MARINE INSURANCE		MOPs Filed	Timely MOPSs	Compliance	NOCs Filed	Timely NOCs	Compliar	nce
CA414	Group	p Total	No Filings	No Filings	No Filings	1	1	100%	A
	TRAVELERS INSURANCE		MOPs Filed	Timely MOPSs	Compliance	NOCs Filed	Timely NOCs	Compliar	псе
	Group	p Total	99	63	64% ▼	30	26	87%	•
	TYSON FOODS INC		MOPs Filed	Timely MOPSs	Compliance	NOCs Filed	Timely NOCs	Compliar	псе
CA435	Group	p Total	5	2	40%	No Filings	No Filings	No Filings	ŝ
	UTICA MUTUAL INSURANCE		MOPs Filed	Timely MOPSs	Compliance	NOCs Filed	Timely NOCs	Compliar	nce
CA324	Group	p Total	4	2	50% ▼	No Filings	No Filings	No Filings	3
	VANLINER INSURANCE		MOPs Filed	Timely MOPSs	Compliance	NOCs Filed	Timely NOCs	Compliar	nce
CA379	Group	p Total	3	2	67% ▼	4	4	100%	A
	WALMART CLAIMS SERVICES		MOPs Filed	Timely MOPSs	Compliance	NOCs Filed	Timely NOCs	Compliar	nce
CA100	Group	p Total	21	17	81% ▼	193	188	97%	A
	XL INSURANCE		MOPs Filed	Timely MOPSs	Compliance	NOCs Filed	Timely NOCs	Compliar	nce
	Group	p Total	28	17	61%	11	11	100%	A
	YORK RISK SERVICES		MOPs Filed	Timely MOPSs	Compliance	NOCs Filed	Timely NOCs	Compliar	nce
CA340	Group	p Total	7	4	57%	3	3	100%	
	ZURICH INSURANCE		MOPs Filed	Timely MOPSs	Compliance	NOCs Filed	Timely NOCs	Compliar	nce
	Group	p Total	65	51	78% ▼	43	38	88%	•
			MOPs Filed	Timely MOPs	Compliance	NOCs Filed	Timely NOCs	Compliar	nce
	TOTAL OUT-OF-	-STATE	1,443	1064	76%	906	829	92%	A

Maine Workers' Compensation Board Initial MOP Filing Benchmark: 85% Initial Indemnity NOC Benchmark: 90%

^{*} Indicates no claims activity

[▲] Indicates benchmark met or exceeded

Lost Time FROI Filings and Initial Indemnity Payments Annual 1/1/2020 - 12/31/2020

		Total Lost Time FROIs Filed	Lost Time FROIs Filed Timely	Compliance Percentage	Total Initial Indemnity Payments Made	Initial Indemnity Payments Made Timely	Compliance Percentage
INSURAN	CE COMPANY						
CA010	ACADIA INSURANCE	225	164	73%	74	66	89%
CA418	ACUITY MUTUAL INSURANCE	2	0	0%	No filings	No filings	No filings
CA015	AIG CLAIMS, INC	40	33	83%	10	10	100%
CA472	AIM MUTUAL INSURANCE	16	14	88%	2	1	50%
CA430	ALLMERICA FINANCIAL ALLIANCE	1	1	100%	1	1	100%
CA428	ALLMERICA FINANCIAL BENEFIT INSURANCE	17	9	53%	4	2	50%
CA017	AMERICAN CASUALTY COMPANY OF READING PA	2	1	50%	2	2	100%
CA003	AMERICAN FIRE & CASUALTY INSURANCE	6	2	33%	1	1	100%
CA022	AMERICAN ZURICH	61	35	57%	21	18	86%
CA019	AMGUARD INSURANCE	19	7	37%	3	3	100%
CA114	BERKSHIRE HATHAWAY HOMESTATE INSURANCE	7	0	0%	7	3	43%
CA072	CHARTER OAK FIRE INSURANCE	60	30	50%	38	27	71%
CA044	CHEROKEE INSURANCE	3	3	100%	3	3	100%
CA084	CHURCH MUTUAL INSURANCE	1	0	0%	1	1	100%
CA438	CINCINNATI INSURANCE	5	0	0%	4	3	75%
CA048	CITIZENS INSURANCE COMPANY OF AMERICA	13	8	62%	2	1	50%
CA083	CNA CLAIMS PLUS	3	1	33%	3	3	100%
CA050	CONTINENTAL CASUALTY	2	1	50%	2	2	100%
CA115	CONTINENTAL INDEMNITY	2	0	0%	1	1	100%
CA141	EASTERN ALLIANCE INSURANCE	228	181	79%	96	87	91%
CA140	EASTGUARD INSURANCE	12	9	75%	4	4	100%
CA380	EMPLOYERS INSURANCE OF WAUSAU	11	7	64%	4	3	75%
CA164	FARMINGTON CASUALTY	9	6	67%	6	5	83%
CA091	FEDERATED MUTUAL INSURANCE	28	7	25%	16	10	63%
CA439	FEDERATED RESERVE	2	1	50%	1	1	100%
CA475	FEDERATED RURAL ELECTRIC INSURANCE	1	1	100%	No filings	No filings	No filings
CA092	FEDERATED SERVICE INSURANCE	1	1	100%	1	1	100%

Maine Workers' Compensation Board

Lost Time FROI Filing Benchmark: 85% Initial Indemnity Payment Benchmark: 87%

Lost Time FROI Filings and Initial Indemnity Payments Annual

1/1/2020 - 12/31/2020

CA207	FLORISTS MUTUAL INSURANCE	16	11	69%	3	3	100%
CA193	GREAT AMERICAN INSURANCE	6	4	67%	1	1	100%
CA196	GREAT WEST INSURANCE	6	0	0%	6	6	100%
CA429	HANOVER AMERICAN INSURANCE	4	2	50%	No filings	No filings	No filings
CA202	HANOVER INSURANCE	16	6	38%	5	5	100%
CA188	HARTFORD ACCIDENT & INDEMNITY	3	3	100%	2	2	100%
CA185	HARTFORD CASUALTY INSURANCE	10	10	100%	5	4	80%
CA203	HARTFORD FIRE INSURANCE	11	9	82%	5	5	100%
CA186	HARTFORD INSURANCE COMPANY OF THE MIDWEST	15	11	73%	6	5	83%
CA187	HARTFORD UNDERWRITERS INSURANCE	20	14	70%	7	4	57%
CA210	LIBERTY MUTUAL INSURANCE	228	161	71%	77	61	79%
CA260	MAINE EMPLOYERS' MUTUAL INSURANCE	3,755	2,885	77%	1,291	1,173	91%
CA228	MASSACHUSETTS BAY INSURANCE	5	2	40%	1	1	100%
CA255	MEADOWBROOK INSURANCE	3	2	67%	3	3	100%
CA426	MIDDLESEX INSURANCE COMPANY	8	4	50%	3	3	100%
CA271	NATIONAL FIRE INSURANCE	3	1	33%	2	1	50%
CA474	NATIONAL LIABILITY AND FIRE INSURANCE	2	2	100%	No filings	No filings	No filings
CA291	NATIONWIDE AGRIBUSINESS INSURANCE	1	0	0%	1	1	100%
CA265	NGM INSURANCE	4	2	50%	4	3	75%
CA272	NORGUARD INSURANCE	12	9	75%	4	4	100%
CA268	NORTH AMERICAN RISK SERVICES	1	0	0%	2	1	50%
CA406	OHIO CASUALTY INSURANCE	7	5	71%	3	3	100%
CA407	OHIO SECURITY INSURANCE	24	13	54%	10	7	70%
CA274	PATRIOT INSURANCE	No filings	No filings	No filings	1	1	100%
CA284	PHOENIX INSURANCE	3	1	33%	1	0	0%
CA288	PROPERTY & CASUALTY INSURANCE COMPANY OF HARTFORD	16	9	56%	7	7	100%
CA437	SECURITY NATIONAL INSURANCE	1	0	0%	No filings	No filings	No filings
CA296	SENTINEL INSURANCE	4	4	100%	3	3	100%
CA402	SENTRY CASUALTY	52	32	62%	30	26	87%
CA305	SENTRY INSURANCE	8	5	63%	4	4	100%
CA308	SENTRY SELECT INSURANCE	1	0	0%	No filings	No filings	No filings

Maine Workers' Compensation Board

Lost Time FROI Filing Benchmark: 85% Initial Indemnity Payment Benchmark: 87%

Lost Time FROI Filings and Initial Indemnity Payments Annual

1/1/2020 - 12/31/2020

CA306	STANDARD FIRE INSURANCE	23	9	39%	14	11	79%
CA342	TECHNOLOGY INSURANCE	33	13	39%	10	7	70%
CA087	THE CONTINENTAL INSURANCE	2	2	100%	2	2	100%
CA414	TOKIO MARINE AMERICA INSURANCE	1	0	0%	No filings	No filings	No filings
CA347	TRAVELERS CASUALTY & SURETY	12	5	42%	11	8	73%
CA348	TRAVELERS CASUALTY INSURANCE COMPANY OF AMERICA	10	4	40%	6	2	33%
CA349	TRAVELERS COMMERCIAL CASUALTY	10	6	60%	7	7	100%
CA343	TRAVELERS INDEMNITY COMPANY	2	2	100%	1	0	0%
CA346	TRAVELERS INDEMNITY COMPANY OF AMERICA	5	3	60%	4	3	75%
CA345	TRAVELERS PROPERTY CASUALTY INSURANCE	8	2	25%	7	6	86%
CA319	TRUMBULL INSURANCE	11	7	64%	6	6	100%
CA321	TWIN CITY FIRE INSURANCE	5	3	60%	4	3	75%
CA375	UNITED STATES FIRE INSURANCE	1	0	0%	2	1	50%
CA433	UNITED WISCONSIN INSURANCE	3	3	100%	No filings	No filings	No filings
CA324	UTICA MUTUAL INSURANCE	1	0	0%	4	2	50%
CA329	VALLEY FORGE INSURANCE COMPANY	1	0	0%	1	1	100%
CA379	VANLINER INSURANCE	11	9	82%	3	2	67%
CA381	WESCO INSURANCE	27	10	37%	9	7	78%
CA408	WEST AMERICAN INSURANCE	3	3	100%	3	2	67%
CA400	ZURICH AMERICAN INSURANCE	14	7	50%	7	7	100%
CA404	ZURICH AMERICAN INSURANCE COMPANY OF ILLINOIS	4	3	75%	1	1	100%
	Total:	5,209	3,820	73%	1,896	1,674	88%
SELF INS	JRED SELF ADMINISTERED						
CA036	BATH IRON WORKS	64	63	98%	44	43	98%
CA085	CIANBRO CORPORATION	2	1	50%	No filings	No filings	No filings
CA201	HANNAFORD BROTHERS	220	132	60%	115	86	75%
CA220	MAINE AUTOMOBILE DEALERS ASSOCIATION	97	70	72%	34	4	12%
CA234	MAINE HEALTHCARE ASSOCIATION	152	126	83%	53	48	91%
CA230	MAINE MOTOR TRANSPORT ASSOCIATION	141	134	95%	22	21	95%
CA225	MAINE MUNICIPAL ASSOCIATION	749	717	96%	208	187	90%
CA250	MAINE SCHOOL MANAGEMENT ASSOCIATION	213	190	89%	60	55	92%

Maine Workers' Compensation Board

Lost Time FROI Filing Benchmark: 85%

Initial Indemnity Payment Benchmark: 87%

Lost Time FROI Filings and Initial Indemnity Payments Annual

1/1/2020 - 12/31/2020

CA307	STATE OF MAINE WORKERS' COMPENSATION TRUST	809	741	92%	99	95	96%
CA435	TYSON FOODS INC	5	2	40%	5	3	60%
CA100	WALMART CLAIMS SERVICES	432	399	92%	21	21	100%
	Total:	2,884	2,575	89%	661	563	85%
TPAS ADM	MINISTERING FOR INSURERS						
CA040	BROADSPIRE SERVICES	97	79	81%	24	21	88%
CA070	CANNON COCHRAN MANAGEMENT SERVICES	58	38	66%	13	6	46%
CA080	CHESTERFIELD SERVICES	6	3	50%	5	4	80%
CA110	CONSTITUTION STATE SERVICES	22	13	59%	13	10	77%
CA116	CORVEL ENTERPRISE COMP	73	34	47%	19	12	63%
CA117	COTTINGHAM & BUTLER CLAIMS SERVICES	18	15	83%	10	7	70%
CA160	ESIS	131	80	61%	72	50	69%
CA190	GALLAGHER BASSETT SERVICES	494	358	72%	172	122	71%
CA204	HELMSMAN MANAGEMENT SERVICES	13	5	38%	5	3	60%
CA300	SEDGWICK CLAIMS MANAGEMENT SERVICES	715	633	89%	216	194	90%
CA323	THE AMERICAN EQUITY UNDERWRITERS	12	8	67%	1	1	100%
CA340	YORK RISK SERVICES	27	16	59%	7	5	71%
	Total:	1,666	1,282	77%	557	435	78%
TPAS ADI	MINISTERING FOR SELF INSURED						
CA070	CANNON COCHRAN MANAGEMENT SERVICES	186	146	78%	62	53	85%
CA382	CROSS INSURANCE	1,380	1,303	94%	292	282	97%
CA160	ESIS	4	2	50%	2	2	100%
CA175	FUTURECOMP	198	180	91%	88	75	85%
CA190	GALLAGHER BASSETT SERVICES	13	8	62%	5	4	80%
CA204	HELMSMAN MANAGEMENT SERVICES	22	18	82%	5	4	80%
CA300	SEDGWICK CLAIMS MANAGEMENT SERVICES	169	144	85%	40	30	75%
CA320	SYNERNET	1,334	1,226	92%	389	370	95%
	Total:	4,686	4,330	92%	1,175	1,102	94%
	Grand Total:	13,065	10,704	82%	3,997	3,492	87%
	Grand Total:	13,000	10,704	0470	3,331	3,492	0170

Initial MOP and Initial Indemnity NOC Filings Annual 1/1/2020 - 12/31/2020

		Total Initial MOPs Filed	Initial MOPs Filed Timely	Compliance Percentage	Total Initial Indemnity NOCs Filed	Initial Indemnity NOCs Filed Timely	Compliance Percentage
INSURAN	CE COMPANY						
CA010	ACADIA INSURANCE	74	65	88%	32	31	97%
CA418	ACUITY MUTUAL INSURANCE	No filings	No filings	No filings	1	1	100%
CA015	AIG CLAIMS, INC	10	9	90%	11	10	91%
CA472	AIM MUTUAL INSURANCE	2	1	50%	1	1	100%
CA430	ALLMERICA FINANCIAL ALLIANCE	1	1	100%	No filings	No filings	No filings
CA428	ALLMERICA FINANCIAL BENEFIT INSURANCE	4	2	50%	2	2	100%
CA017	AMERICAN CASUALTY COMPANY OF READING PA	2	2	100%	No filings	No filings	No filings
CA003	AMERICAN FIRE & CASUALTY INSURANCE	1	1	100%	1	1	100%
CA022	AMERICAN ZURICH	21	16	76%	16	14	88%
CA019	AMGUARD INSURANCE	3	2	67%	4	2	50%
CA114	BERKSHIRE HATHAWAY HOMESTATE INSURANCE	7	0	0%	No filings	No filings	No filings
CA072	CHARTER OAK FIRE INSURANCE	38	25	66%	15	13	87%
CA044	CHEROKEE INSURANCE	3	2	67%	No filings	No filings	No filings
CA084	CHURCH MUTUAL INSURANCE	1	0	0%	No filings	No filings	No filings
CA438	CINCINNATI INSURANCE	4	1	25%	No filings	No filings	No filings
CA048	CITIZENS INSURANCE COMPANY OF AMERICA	2	1	50%	3	2	67%
CA083	CNA CLAIMS PLUS	3	3	100%	No filings	No filings	No filings
CA050	CONTINENTAL CASUALTY	2	1	50%	No filings	No filings	No filings
CA115	CONTINENTAL INDEMNITY	1	1	100%	No filings	No filings	No filings
CA141	EASTERN ALLIANCE INSURANCE	96	87	91%	24	24	100%
CA140	EASTGUARD INSURANCE	4	2	50%	1	1	100%
CA380	EMPLOYERS INSURANCE OF WAUSAU	4	3	75%	4	4	100%
CA164	FARMINGTON CASUALTY	6	3	50%	3	3	100%
CA091	FEDERATED MUTUAL INSURANCE	16	4	25%	3	3	100%
CA439	FEDERATED RESERVE	1	1	100%	1	1	100%
CA075	FEDERATED RURAL ELECTRIC INSURANCE	No filings	No filings	No filings	No filings	No filings	No filings
CA092	FEDERATED SERVICE INSURANCE	1	1	100%	No filings	No filings	No filings

Maine Workers' Compensation Board

MOP Filing Benchmark: 85%

Initial MOP and Initial Indemnity NOC Filings Annual

1/1/2020 - 12/31/2020

CA207	FLORISTS MUTUAL INSURANCE	3	3	100%	1	1	100%
CA193	GREAT AMERICAN INSURANCE	1	0	0%	No filings	No filings	No filings
CA196	GREAT WEST INSURANCE	6	6	100%	No filings	No filings	No filings
CA202	HANOVER INSURANCE	5	4	80%	2	1	50%
CA188	HARTFORD ACCIDENT & INDEMNITY	2	2	100%	No filings	No filings	No filings
CA185	HARTFORD CASUALTY INSURANCE	5	4	80%	2	2	100%
CA203	HARTFORD FIRE INSURANCE	5	5	100%	2	2	100%
CA186	HARTFORD INSURANCE COMPANY OF THE MIDWEST	6	4	67%	2	2	100%
CA187	HARTFORD UNDERWRITERS INSURANCE	7	6	86%	4	3	75%
CA210	LIBERTY MUTUAL INSURANCE	77	60	78%	53	47	89%
CA260	MAINE EMPLOYERS' MUTUAL INSURANCE	1,291	994	77%	945	861	91%
CA228	MASSACHUSETTS BAY INSURANCE	1	1	100%	1	1	100%
CA255	MEADOWBROOK INSURANCE	3	3	100%	No filings	No filings	No filings
CA426	MIDDLESEX INSURANCE COMPANY	3	3	100%	No filings	No filings	No filings
CA271	NATIONAL FIRE INSURANCE	2	2	100%	1	1	100%
CA291	NATIONWIDE AGRIBUSINESS INSURANCE	1	1	100%	No filings	No filings	No filings
CA265	NGM INSURANCE	4	3	75%	No filings	No filings	No filings
CA272	NORGUARD INSURANCE	4	2	50%	No filings	No filings	No filings
CA268	NORTH AMERICAN RISK SERVICES	2	0	0%	No filings	No filings	No filings
CA406	OHIO CASUALTY INSURANCE	3	2	67%	1	1	100%
CA407	OHIO SECURITY INSURANCE	10	7	70%	5	5	100%
CA274	PATRIOT INSURANCE	1	1	100%	No filings	No filings	No filings
CA284	PHOENIX INSURANCE	1	1	100%	2	2	100%
CA288	PROPERTY & CASUALTY INSURANCE COMPANY OF HARTFORD	7	6	86%	5	4	80%
CA296	SENTINEL INSURANCE	3	3	100%	1	1	100%
CA402	SENTRY CASUALTY	30	25	83%	6	4	67%
CA305	SENTRY INSURANCE	4	4	100%	1	1	100%
CA306	STANDARD FIRE INSURANCE	14	9	64%	3	3	100%
CA342	TECHNOLOGY INSURANCE	10	7	70%	5	2	40%
CA087	THE CONTINENTAL INSURANCE	2	1	50%	No filings	No filings	No filings
CA414	TOKIO MARINE AMERICA INSURANCE	No filings	No filings	No filings	1	1	100%

Maine Workers' Compensation Board

MOP Filing Benchmark: 85%

Initial MOP and Initial Indemnity NOC Filings Annual

1/1/2020 - 12/31/2020

CA347	TRAVELERS CASUALTY & SURETY	11	8	73%	1	1	100%
CA348	TRAVELERS CASUALTY INSURANCE COMPANY OF AMERICA	6	2	33%	2	1	50%
CA349	TRAVELERS COMMERCIAL CASUALTY	7	5	71%	1	1	100%
CA343	TRAVELERS INDEMNITY COMPANY	1	0	0%	No filings	No filings	No filings
CA346	TRAVELERS INDEMNITY COMPANY OF AMERICA	4	2	50%	No filings	No filings	No filings
CA345	TRAVELERS PROPERTY CASUALTY INSURANCE	7	5	71%	1	0	0%
CA319	TRUMBULL INSURANCE	6	5	83%	1	1	100%
CA321	TWIN CITY FIRE INSURANCE	4	4	100%	1	0	0%
CA375	UNITED STATES FIRE INSURANCE	2	0	0%	No filings	No filings	No filings
CA433	UNITED WISCONSIN INSURANCE	No filings	No filings	No filings	1	1	100%
CA324	UTICA MUTUAL INSURANCE	4	2	50%	No filings	No filings	No filings
CA329	VALLEY FORGE INSURANCE COMPANY	1	0	0%	No filings	No filings	No filings
CA379	VANLINER INSURANCE	3	2	67%	4	4	100%
CA381	WESCO INSURANCE	9	7	78%	9	3	33%
CA408	WEST AMERICAN INSURANCE	3	2	67%	No filings	No filings	No filings
CA400	ZURICH AMERICAN INSURANCE	7	7	100%	2	2	100%
CA404	ZURICH AMERICAN INSURANCE COMPANY OF ILLINOIS	1	1	100%	2	2	100%
	Total:	1,896	1,455	77%	1,190	1,074	90%
SELF INS	JRED SELF ADMINISTERED						
CA036	BATH IRON WORKS	44	44	100%	9	9	100%
CA085	CIANBRO CORPORATION	No filings	No filings	No filings	2	2	100%
CA201	HANNAFORD BROTHERS	115	85	74%	25	20	80%
CA220	MAINE AUTOMOBILE DEALERS ASSOCIATION	33	4	12%	2	1	50%
CA234	MAINE HEALTHCARE ASSOCIATION	52	48	92%	9	8	89%
CA230	MAINE MOTOR TRANSPORT ASSOCIATION	22	22	100%	33	32	97%
CA225	MAINE MUNICIPAL ASSOCIATION	208	189	91%	216	214	99%
CA250	MAINE SCHOOL MANAGEMENT ASSOCIATION	60	55	92%	33	33	100%
CA307	STATE OF MAINE WORKERS' COMPENSATION TRUST	99	89	90%	349	342	98%
CA435	TYSON FOODS INC	5	2	40%	No filings	No filings	No filings
CA100	WALMART CLAIMS SERVICES	21	17	81%	193	188	97%
	Total:	659	555	84%	871	849	97%

Maine Workers' Compensation Board

MOP Filing Benchmark: 85%

Initial MOP and Initial Indemnity NOC Filings Annual 1/1/2020 - 12/31/2020

TPAS ADI	MINISTERING FOR INSURERS						
CA040	BROADSPIRE SERVICES	24	17	71%	29	28	97%
CA070	CANNON COCHRAN MANAGEMENT SERVICES	13	6	46%	19	16	84%
CA080	CHESTERFIELD SERVICES	5	4	80%	No filings	No filings	No filings
CA110	CONSTITUTION STATE SERVICES	13	12	92%	4	4	100%
CA116	CORVEL ENTERPRISE COMP	19	9	47%	12	9	75%
CA117	COTTINGHAM & BUTLER CLAIMS SERVICES	10	7	70%	7	6	86%
CA160	ESIS	72	50	69%	28	26	93%
CA190	GALLAGHER BASSETT SERVICES	172	114	66%	71	61	86%
CA204	HELMSMAN MANAGEMENT SERVICES	5	3	60%	3	3	100%
CA300	SEDGWICK CLAIMS MANAGEMENT SERVICES	216	202	94%	168	166	99%
CA323	THE AMERICAN EQUITY UNDERWRITERS	1	1	100%	1	0	0%
CA340	YORK RISK SERVICES	7	4	57%	3	3	100%
	Total:	557	429	77%	345	322	93%
TPAS ADI	MINISTERING FOR SELF INSURED						
CA070	CANNON COCHRAN MANAGEMENT SERVICES	62	42	68%	41	39	95%
CA093	CROSS INSURANCE	292	284	97%	349	343	98%
CA160	ESIS	2	2	100%	1	1	100%
CA175	FUTURECOMP	88	77	88%	18	18	100%
CA190	GALLAGHER BASSETT SERVICES	5	3	60%	No filings	No filings	No filings
CA204	HELMSMAN MANAGEMENT SERVICES	5	3	60%	2	2	100%
CA300	SEDGWICK CLAIMS MANAGEMENT SERVICES	40	35	88%	35	34	97%
CA320	SYNERNET	389	341	88%	202	195	97%
	Total:	1,175	1,071	91%	997	975	98%
	Grand Total:	3,997	3,226	81%	3,054	2,877	94%
	Grand Total.	0,001	0,220	0170	0,004	2,011	3 770

Maine Workers' Compensation Board

MOP Filing Benchmark: 85%

Wage Statements and Fringe Benefit Forms Annual 2020

Insurance Company	Total Wage Statement(s) Due	Wage Statement(s) Filed Timely	Compliance Percentage	Total Fringe Benefit Form(s) Due	Fringe Benefit Form(s) Filed Timely	Compliar Percenta	
ACADIA INSURANCE	Wage(s) Due	Timely Wage(s)	Compliance	Fringe(s) Due	Timely Fringe(s)	Complia	nce
CA010 ACADIA INSURANCE	129	108	84%	129	107	83%	
Total	129	108	84%	129	107	83%	_
ACADIA INSURANCE Group Total	129	108	84%	129	107	83%	_
ACCIDENT FUND INSURANCE ACCIDENT FUND INSURANCE	Wage(s) Due	Timely Wage(s)	Compliance *	Fringe(s) Due	Timely Fringe(s)	Complia:	nce
Total	*	*	*	*	*	*	
ACCIDENT FUND INSURANCE TPA Administered Claims CA070 CANNON COCHRAN MANAGEMENT SERVICES	*	*	*	*	*	*	
CA190 GALLAGHER BASSETT SERVICES	3	1	33%	3	3	100%	
TPA Total	3	1	33% ▼	3	3	100%	A
ACCIDENT FUND INSURANCE Group Total	3	1	33% 🔻	3	3	100%	A
ACUITY MUTUAL INSURANCE	Wage(s) Due	Timely Wage(s)	Compliance	Fringe(s) Due	Timely Fringe(s)	Complia	nce
CA418 ACUITY MUTUAL INSURANCE	2	0	0%	2	0	0%	
Total	2	0	0% ▼	2	0	0%	_
ACUITY MUTUAL INSURANCE Group Total	2	0	0% 🔻	2	0	0%	•
AIG INSURANCE	Wage(s) Due	Timely Wage(s)	Compliance	Fringe(s) Due	Timely Fringe(s)	Complia	nce
CA015 AIG CLAIMS, INC	31	23	74%	31	21	68%	
Total	31	23	74% ▼	31	21	68%	•
AIG INSURANCE TPA Administered Claims							
CA040 BROADSPIRE SERVICES	3	2	67%	3	3	100%	
CA110 CONSTITUTION STATE SERVICES	1	0	0%	1	0	0%	
CA116 CORVEL ENTERPRISE COMP	2	1	50%	2	1	50%	
CA160 ESIS	36	19	53%	36	26	72%	
CA190 GALLAGHER BASSETT SERVICES	86	52	60%	86	59	69%	
CA204 HELMSMAN MANAGEMENT SERVICES	3	1	33%	3	0	0%	
CA300 SEDGWICK CLAIMS MANAGEMENT SERVICES	126	99	79%	126	107	85%	
TPA Total	257	174	68% ▼	257	196	76%	•
AIG INSURANCE Group Total	288	197	68% 🔻	288	217	75%	V
AIM MUTUAL GROUP CA472 AIM MUTUAL INSURANCE	Wage(s) Due	Timely Wage(s)	Compliance 50%	Fringe(s) Due	Timely Fringe(s)	Compliar 50%	nce
Total	2	1	50% ▼	2	1	50%	_

Maine Workers' Compensation Board

^{*} Indicates no claims activity

[▲] Indicates benchmark met or exceeded

Wage Statements and Fringe Benefit Forms Annual 2020

Insurance Company	Total Wage Statement(s) Due	Wage Statement(s) Filed Timely	Compliance Percentage	Total Fringe Benefit Form(s) Due	Fringe Benefit Form(s) Filed Timely	Complia Percent	
AMTRUST INSURANCE	Wage(s) Due	Timely Wage(s)	Compliance	Fringe(s) Due	Timely Fringe(s)	Complia	ince
CA437 SECURITY NATIONAL INSURANCE	*	*	*	*	*	*	
CA342 TECHNOLOGY INSURANCE	12	8	67%	12	7	58%	
CA381 WESCO INSURANCE	19	14	74%	19	14	74%	
Total	31	22	71% ▼	31	21	68%	•
AMTRUST INSURANCE Group Total	31	22	71% 🔻	31	21	68%	_
ARCH INSURANCE ARCH INSURANCE	Wage(s) Due	Timely Wage(s)	Compliance *	Fringe(s) Due	Timely Fringe(s)	Complia *	nce
Total	*	*	*	*	*	*	
ARCH INSURANCE TPA Administered Claims							
CA040 BROADSPIRE SERVICES	22	19	86%	22	19	86%	
CA070 CANNON COCHRAN MANAGEMENT SERVICES	2	0	0%	2	0	0%	
CA116 CORVEL ENTERPRISE COMP	2	0	0%	2	0	0%	
CA117 COTTINGHAM & BUTLER CLAIMS SERVICES	14	11	79%	14	10	71%	
CA160 ESIS	3	0	0%	3	1	33%	
CA190 GALLAGHER BASSETT SERVICES	12	4	33%	12	4	33%	
CA300 SEDGWICK CLAIMS MANAGEMENT SERVICES	6	5	83%	6	5	83%	
CA340 YORK RISK SERVICES	4	4	100%	4	3	75%	
TPA Total	65	43	66% ▼	65	42	65%	•
ARCH INSURANCE Group Total	65	43	66% ▼	65	42	65%	•
BATH IRON WORKS	Wage(s) Due	Timely Wage(s)	Compliance	Fringe(s) Due	Timely Fringe(s)	Complia	ince
CA036 BATH IRON WORKS	52	49	94%	52	49	94%	
Total	52	49	94%	52	49	94%	A
BATH IRON WORKS Group Total	52	49	94%	52	49	94%	_
BERKSHIRE HATHAWAY INSURANCE	Wage(s) Due	Timely Wage(s)	Compliance	Fringe(s) Due	Timely Fringe(s)	Complia	ince
CA114 BERKSHIRE HATHAWAY HOMESTATE INSURANCE	6	0	0%	6	0	0%	
Total	6	0	0% ▼	6	0	0%	_
BERKSHIRE HATHAWAY INSURANCE Group Total	6	0	0% 🔻	6	0	0%	•
BROADSPIRE SERVICES	Wage(s) Due	Timely Wage(s)	Compliance	Fringe(s) Due	Timely Fringe(s)	Complia	ınce
CA040 BROADSPIRE SERVICES	60	47	78%	60	48	80%	
Total	60	47	78% ▲	60	48	80%	A
BROADSPIRE SERVICES Group Total	60	47	78% ▲	60	48	80%	A
CANNON COCHRAN MANAGEMENT SERVICES	Wage(s) Due	Timely Wage(s)	Compliance	Fringe(s) Due	Timely Fringe(s)	Complia	ınce
CA070 CANNON COCHRAN MANAGEMENT SERVICES	141	101	72%	141	101	72%	
Total	141	101	72 % ▼	141	101	72%	_
CANNON COCHRAN MANAGEMENT SERVICES Group Total	141	101	72%	141	101	72%	_

Maine Workers' Compensation Board

^{*} Indicates no claims activity

[▲] Indicates benchmark met or exceeded

[▼] Indicates benchmark not met

Wage Statements and Fringe Benefit Forms Annual 2020

Insurance Company	Total Wage Statement(s) Due	Wage Statement(s) Filed Timely	Compliance Percentage	Total Fringe Benefit Form(s) Due	Fringe Benefit Form(s) Filed Timely	Compliance Percentage
CAROLINA CASUALTY INSURANCE CAROLINA CASUALTY INSURANCE	Wage(s) Due	Timely Wage(s) *	Compliance *	Fringe(s) Due	Timely Fringe(s)	Compliance *
Total	*	*	*	*	*	*
CAROLINA CASULTY INSURANCE TPA Administered Claims CA190 GALLAGHER BASSETT SERVICES	Wage(s) Due	Timely Wage(s)	Compliance 0%	Fringe(s) Due	Timely Fringe(s)	Compliance 0%
TPA Total	2	0	0% ▼	2	0	0% ▼
CAROLINA CASULTY INSURANCE Group Total	2	0	0% 🔻	2	0	0% ▼
CHEROKEE INSURANCE CA044 CHEROKEE INSURANCE	Wage(s) Due	Timely Wage(s)	Compliance 100%	Fringe(s) Due	Timely Fringe(s)	Compliance 100%
Total	3	3	100%	3	3	100%
CHEROKEE INSURANCE Group Total	3	3	100%	3	3	100%
CHESTERFIELD SERVICES CA080 CHESTERFIELD SERVICES Total	Wage(s) Due 5 5	Timely Wage(s) 4 4	Compliance 80%	Fringe(s) Due 5 5	Timely Fringe(s) 3 3	Compliance 60% 60% ▼
CHESTERFIELD SERVICES Group Total	5	4	80%	5	3	60% ▼

Maine Workers' Compensation Board

^{*} Indicates no claims activity

[▲] Indicates benchmark met or exceeded

Wage Statements and Fringe Benefit Forms Annual 2020

Insurance Company	Total Wage Statement(s) Due	Wage Statement(s) Filed Timely	Compliance Percentage	Total Fringe Benefit Form(s) Due	Fringe Benefit Form(s) Filed Timely	Compliance Percentage
CHUBB INSURANCE	Wage(s) Due	Timely Wage(s)	Compliance	Fringe(s) Due	Timely Fringe(s)	Compliance
ACE AMERICAN INSURANCE COMPANY	*	*	*	*	*	*
ACE INSURANCE	*	*	*	*	*	*
CA046 CHUBB INSURANCE	*	*	*	*	*	*
CA090 FEDERAL INSURANCE	*	*	*	*	*	*
INDEMNITY INS CO OF NORTH AMERICA	*	*	*	*	*	*
PACIFIC INDEMNITY CO	*	*	*	*	*	*
Tota	ıl *	*	*	*	*	*
CHUBB INSURANCE TPA Administered Claims						
CA040 BROADSPIRE SERVICES	2	1	50%	2	1	50%
CA070 CANNON COCHRAN MANAGEMENT SERVICES	4	1	25%	4	1	25%
CA110 CONSTITUTION STATE SERVICES	17	12	71%	17	12	71%
CA116 CORVEL ENTERPRISE COMP	9	7	78%	9	7	78%
CA117 COTTINGHAM & BUTLER CLAIMS SERVICES	2	1	50%	2	0	0%
CA160 ESIS	50	26	52%	50	19	38%
CA190 GALLAGHER BASSETT SERVICES	47	33	70%	47	33	70%
CA204 HELMSMAN MANAGEMENT SERVICES	1	0	0%	1	0	0%
CA268 NORTH AMERICAN RISK SERVICES	1	0	0%	1	0	0%
CA300 SEDGWICK CLAIMS MANAGEMENT SERVICES	183	173	95%	183	174	95%
CA340 YORK RISK SERVICES	4	2	50%	4	2	50%
TPA Tota	I 320	256	80%	320	249	78% ▲
CHUBB INSURANCE Group Tota	320	256	80%	320	249	78% 🔺
CHURCH MUTUAL INSURANCE		Timely Wage(s)	Compliance	Frings(s) Due	Timely Fringe(s)	Compliance
CA084 CHURCH MUTUAL INSURANCE	Wage(s) Due	nimery wage(s)	0%	Fringe(s) Due	nimely Fringe(s)	0%
Tota	1 1	0	0%	1	0	0% ▼
	" '	U	U% V	'	U	U% V
CHURCH MUTUAL INSURANCE TPA Administered Claims			00/		4	1000/
CA190 GALLAGHER BASSETT SERVICES	1	0	0%	1	1	100%
TPA Tota		0	0% ▼	1	1	100% ▼
CHURCH MUTUAL INSURANCE Group Tota	1 2	0	0% 🔻	2	1	50% ▼
CIANBRO CORPORATION	Wage(s) Due	Timely Wage(s)	Compliance	Fringe(s) Due	Timely Fringe(s)	Compliance
CA085 CIANBRO CORPORATION	3	1	33%	3	1	33%
Tota	ıl 3	1	33% ▼	3	1	33% ▼
CIANBRO CORPORATION Group Tota	1 3	1	33%	3	1	33% ▼
CINCINNATI INSURANCE	Wage(s) Due	Timely Wage(s)	Compliance	Fringe(s) Due	Timely Fringe(s)	Compliance
CA438 CINCINNATI INSURANCE	wage(s) Due	1 imely wage(s)	67%	3	2	67%
Tota		2	67%	3	2	67% v
		_				
CINCINNATI INSURANCE Group Tota	I 3	2	67%	3	2	67% ▼

Maine Workers' Compensation Board

Wage Statement Filing Benchmark: 75% Fringe Benefit Form Filing Benchmark: 75% * Indicates no claims activity

▲ Indicates benchmark met or exceeded

▼ Indicates benchmark not met

Wage Statements and Fringe Benefit Forms Annual 2020

Insurance Company	Total Wage Statement(s) Due	Wage Statement(s) Filed Timely	Compliance Percentage	Total Fringe Benefit Form(s) Due	Fringe Benefit Form(s) Filed Timely	Compliar Percenta	
CNA INSURANCE	Wage(s) Due	Timely Wage(s)	Compliance	Fringe(s) Due	Timely Fringe(s)	Complia	nce
CA017 AMERICAN CASUALTY COMPANY OF READING PA	2	1	50%	2	1	50%	
CA083 CNA CLAIMS PLUS	4	4	100%	4	3	75%	
CA050 CONTINENTAL CASUALTY	2	1	50%	2	1	50%	
CA271 NATIONAL FIRE INSURANCE	3	2	67%	3	2	67%	
CA087 THE CONTINENTAL INSURANCE	2	1	50%	2	1	50%	
CA314 TRANSPORTATION INSURANCE	*	*	*	*	*	*	
CA329 VALLEY FORGE INSURANCE COMPANY	1	0	0%	1	0	0%	
Total	14	9	64%	14	8	57%	_
CNA INSURANCE TPA Administered Claims							
CA040 BROADSPIRE SERVICES	1	1	100%	1	1	100%	
CA190 GALLAGHER BASSETT SERVICES	*	*	*	*	*	*	
TPA Total	1	1	100%	1	1	100%	A
CNA INSURANCE Group Total	15	10	67%	15	9	60%	•
CONSTITUTION STATE SERVICES CA110 CONSTITUTION STATE SERVICES	Wage(s) Due	Timely Wage(s)	Compliance 67%	Fringe(s) Due	Timely Fringe(s)	Complia:	nce
Total	18	12	67%	18	12	67%	_
CONSTITUTION STATE SERVICES Group Total	18	12	67%	18	12	67%	Ť
CONTINENTAL INDEMNITY	Mana(a) Dua	Time also Mana (a)	Commission	Frimme (a) Duce	Time also Enimera (a)	Camanlia	
CONTINENTAL INDEMNITY CA115 CONTINENTAL INDEMNITY	Wage(s) Due	Timely Wage(s)	Compliance 100%	Fringe(s) Due	Timely Fringe(s)	Compliar 50%	ice
Total	2	2	100%	2	1	50%	_
			10070				
CONTINENTAL INDEMNITY Group Total	2	2	100%	2	1	50%	_
CORVEL ENTERPRISE COMP	Wage(s) Due	Timely Wage(s)	Compliance	Fringe(s) Due	Timely Fringe(s)	Complia	nce
CA116 CORVEL ENTERPRISE COMP	36	18	50%	36	15	42%	
Total	36	18	50% ▼	36	15	42%	_
CORVEL ENTERPRISE COMP Group Total	36	18	50% ▼	36	15	42%	•
COTTINGHAM & BUTLER CLAIMS SERVICES	Wage(s) Due	Timely Wage(s)	Compliance	Fringe(s) Due	Timely Fringe(s)	Complia	nce
CA117 COTTINGHAM & BUTLER CLAIMS SERVICES	18	14	78%	18	11	61%	
Total	18	14	78% ▲	18	11	61%	•
COTTINGHAM & BUTLER CLAIMS SERVICES Group Total	18	14	78% ▲	18	11	61%	•
CROSS INSURANCE CA093 CROSS INSURANCE	Wage(s) Due 989	Timely Wage(s) 850	Compliance 86%	Fringe(s) Due 989	Timely Fringe(s) 850	Complian 86%	псе
Total	989	850	86%	989	850	86%	A
CROSS INSURANCE Group Total	989	850	86%	989	850	86%	_

Maine Workers' Compensation Board

^{*} Indicates no claims activity

[▲] Indicates benchmark met or exceeded

[▼] Indicates benchmark not met

Wage Statements and Fringe Benefit Forms Annual 2020

Insurance Company	Total Wage Statement(s) Due	Wage Statement(s) Filed Timely	Compliance Percentage	Total Fringe Benefit Form(s) Due	Fringe Benefit Form(s) Filed Timely	Complian Percenta	
EASTERN ALLIANCE INSURANCE CA141 EASTERN ALLIANCE INSURANCE	Wage(s) Due 127	Timely Wage(s) 109	Compliance 86%	Fringe(s) Due 127	Timely Fringe(s) 112	Compliar 88%	nce
Total	127	109	86%	127	112	88%	A
EASTERN ALLIANCE INSURANCE Group Total	127	109	86%	127	112	88%	•
ELECTRIC INSURANCE CA150 ELECTRIC INSURANCE	Wage(s) Due	Timely Wage(s)	Compliance 0%	Fringe(s) Due	Timely Fringe(s)	Compliar 0%	nce
Total	1	0	0% ▼	1	0	0%	•
ELECTRIC INSURANCE TPA Administered Claims CA300 SEDGWICK CLAIMS MANAGEMENT SERVICES	10	8	80%	10	8	80%	
TPA Total	10	8	80%	10	8	80%	A
ELECTRIC INSURANCE Group Total	11	8	73% 🔻	11	8	73%	•
EMPLOYERS HOLDING INSURANCE CA480 EMPLOYERS ASSURANCE COMPANY	Wage(s) Due	Timely Wage(s)	Compliance	Fringe(s) Due	Timely Fringe(s)	Compliar *	nce
CA481 EMPLOYERS COMPENSATION INSURANCE	*	*	*	*	*	*	
CA479 EMPLOYERS PREFERRED INSURANCE	*	*	*	*	*	*	
Total EMPLOYERS HOLDING INSURANCE TPA Administered Claims CA040 BROADSPIRE SERVICES	* 7	*	* 86%	* 7	*	* 86%	
TPA Total	7	6	86%	7	6	86%	A
EMPLOYERS HOLDING INSURANCE Group Total	7	6	86% ▲	7	6	86%	•
ESIS CA160 ESIS	Wage(s) Due 110	Timely Wage(s) 55	Compliance 50%	Fringe(s) Due 110	Timely Fringe(s) 53	Compliar 48%	nce
Total	110	55	50% ▼	110	53	48%	▼
ESIS Group Total	110	55	50% ▼	110	53	48%	•
EVEREST REINS HOLDINGS GROUP EVEREST REINS HOLDINGS	Wage(s) Due	Timely Wage(s)	Compliance	Fringe(s) Due	Timely Fringe(s)	Compliar *	nce
Total	*	*	*	*	*	*	
EVEREST REINS HOLDINGS GROUP TPA Administered Claims CA040 BROADSPIRE SERVICES	1	0	0%	1	0	0%	
CA190 GALLAGHER BASSETT SERVICES	1	0	0%	1	0	0%	
CA300 SEDGWICK CLAIMS MANAGEMENT SERVICES	2	2	100%	2	2	100%	
TPA Total	4	2	50% ▼	4	2	50%	•
EVEREST REINS HOLDINGS GROUP Group Total	4	2	50%	4	2	50%	_

Maine Workers' Compensation Board

^{*} Indicates no claims activity

[▲] Indicates benchmark met or exceeded

Wage Statements and Fringe Benefit Forms Annual 2020

Insurance Company	Total Wage Statement(s) Due	Wage Statement(s) Filed Timely	Compliance Percentage	Total Fringe Benefit Form(s) Due	Fringe Benefit Form(s) Filed Timely	Compliar Percenta	
FAIRFAX FINANCIAL GROUP	Wage(s) Due	Timely Wage(s)	Compliance	Fringe(s) Due	Timely Fringe(s)	Complia	nce
CA375 UNITED STATES FIRE INSURANCE	1	0	0%	1	0	0%	
Total	1	0	0% ▼	1	0	0%	▼
FAIRFAX FINANCIAL GROUP Group Total	1	0	0% 🔻	1	0	0%	•
FEDERATED MUTUAL INSURANCE CA091 FEDERATED MUTUAL INSURANCE	Wage(s) Due 22	Timely Wage(s)	Compliance 59%	Fringe(s) Due 22	Timely Fringe(s) 12	Complia 55%	nce
CA439 FEDERATED RESERVE	2	1	50%	2	1	50%	
CA092 FEDERATED SERVICE INSURANCE	1	1	100%	1	1	100%	
Total	25	15	60% ▼	25	14	56%	▼
FEDERATED MUTUAL INSURANCE Group Total	25	15	60% ▼	25	14	56%	•
FEDERATED RURAL ELECTRIC INSURANCE CA475 FEDERATED RURAL ELECTRIC INSURANCE	Wage(s) Due	Timely Wage(s)	Compliance *	Fringe(s) Due	Timely Fringe(s)	Complia:	nce
Total	*	*	*	*	*	*	
FEDERATED RURAL ELECTRIC INSURANCE Group Total	*	*	*	*	*	*	
FRANKENMUTH INSURANCE CA274 PATRIOT INSURANCE	Wage(s) Due	Timely Wage(s)	Compliance 100%	Fringe(s) Due	Timely Fringe(s)	Complia 100%	nce
Total	1	1	100%	1	1	100%	A
FRANKENMUTH INSURANCE Group Total	1	1	100%	1	1	100%	A
FUTURECOMP CA175 FUTURECOMP	Wage(s) Due 130	Timely Wage(s)	Compliance 88%	Fringe(s) Due 130	Timely Fringe(s)	Complia 88%	nce
Total	130	115	88%	130	114	88%	A
FUTURECOMP Group Total	130	115	88% 🔺	130	114	88%	•
GALLAGHER BASSETT SERVICES CA190 GALLAGHER BASSETT SERVICES	Wage(s) Due 308	Timely Wage(s) 177	Compliance 57%	Fringe(s) Due 308	Timely Fringe(s)	Complia 64%	nce
Total	308	177	57% ▼	308	196	64%	▼
GALLAGHER BASSETT SERVICES Group Total	308	177	57% ▼	308	196	64%	_
GREAT AMERICAN INSURANCE CA193 GREAT AMERICAN INSURANCE	Wage(s) Due	Timely Wage(s)	Compliance 0%	Fringe(s) Due	Timely Fringe(s)	Complia:	nce
Total	2	0	0% ▼	2	0	0%	▼
GREAT AMERICAN INSURANCE TPA Administered Claims CA323 THE AMERICAN EQUITY UNDERWRITERS	1	1	100%	1	1	100%	
TPA Total	1	1	100%	1	1	100%	A
GREAT AMERICAN INSURANCE Group Total	3	1	33% 🔻	3	1	33%	_

Maine Workers' Compensation Board

^{*} Indicates no claims activity

[▲] Indicates benchmark met or exceeded

[▼] Indicates benchmark not met

Wage Statements and Fringe Benefit Forms Annual 2020

Insurance Company	Total Wage Statement(s) Due	Wage Statement(s) Filed Timely	Compliance Percentage	Total Fringe Benefit Form(s) Due	Fringe Benefit Form(s) Filed Timely	Compliar Percenta	
GREAT FALLS INSURANCE	Wage(s) Due	Timely Wage(s)	Compliance	Fringe(s) Due	Timely Fringe(s)	Complia	nce
GREAT FALLS INSURANCE	*	*	*	*	*	*	
Total	*	*	*	*	*	*	
GREAT FALLS INSURANCE TPA Administered Claims							
CA070 CANNON COCHRAN MANAGEMENT SERVICES	1	0	0%	1	0	0%	
TPA Total	1	0	0% ▼	1	0	0%	•
GREAT FALLS INSURANCE Group Total	1	0	0% 🔻	1	0	0%	•
GREAT WEST INSURANCE	Wage(s) Due	Timely Wage(s)	Compliance	Fringe(s) Due	Timely Fringe(s)	Complia	nce
CA196 GREAT WEST INSURANCE	5	5	100%	5	5	100%	
Total	5	5	100%	5	5	100%	A
GREAT WEST INSURANCE Group Total	5	5	100%	5	5	100%	A
GUARD INSURANCE	Wage(s) Due	Timely Wage(s)	Compliance	Fringe(s) Due	Timely Fringe(s)	Complia	nce
CA019 AMGUARD INSURANCE	6	0	0%	6	0	0%	
CA140 EASTGUARD INSURANCE	7	0	0%	7	1	14%	
CA272 NORGUARD INSURANCE	6	0	0%	6	0	0%	
Total	19	0	0% ▼	19	1	5%	•
GUARD INSURANCE Group Total	19	0	0% ▼	19	1	5%	•
HANNAFORD BROTHERS	Wage(s) Due	Timely Wage(s)	Compliance	Fringe(s) Due	Timely Fringe(s)	Complia	nce
CA201 HANNAFORD BROTHERS	149	105	70%	149	82	55%	
Total	149	105	70%	149	82	55%	•
HANNAFORD BROTHERS Group Total	149	105	70%	149	82	55%	•
HANOVER INSURANCE	Wage(s) Due	Timely Wage(s)	Compliance	Fringe(s) Due	Timely Fringe(s)	Complia	nce
CA430 ALLMERICA FINANCIAL ALLIANCE	1	1	100%	1	1	100%	
CA428 ALLMERICA FINANCIAL BENEFIT INSURANCE	7	4	57%	7	4	57%	
CA048 CITIZENS INSURANCE COMPANY OF AMERICA	5	3	60%	5	3	60%	
CA429 HANOVER AMERICAN INSURANCE	2	1	50%	2	1	50%	
CA202 HANOVER INSURANCE	7	4	57%	7	3	43%	
CA228 MASSACHUSETTS BAY INSURANCE	2	1	50%	2	1	50%	
Total	24	14	58% ▼	24	13	54%	•
HANOVER INSURANCE Group Total	24	14	58% ▼	24	13	54%	•

Maine Workers' Compensation Board

^{*} Indicates no claims activity

[▲] Indicates benchmark met or exceeded

Wage Statements and Fringe Benefit Forms Annual 2020

Insurance Company	Total Wage Statement(s) Due	Wage Statement(s) Filed Timely	Compliance Percentage	Total Fringe Benefit Form(s) Due	Fringe Benefit Form(s) Filed Timely	Complia Percenta	
HARTFORD INSURANCE	Wage(s) Due	Timely Wage(s)	Compliance	Fringe(s) Due	Timely Fringe(s)	Complia	nce
CA188 HARTFORD ACCIDENT & INDEMNITY	2	2	100%	2	2	100%	
CA185 HARTFORD CASUALTY INSURANCE	7	6	86%	7	4	57%	
CA203 HARTFORD FIRE INSURANCE	7	7	100%	7	7	100%	
CA186 HARTFORD INSURANCE COMPANY OF THE MIDWEST	8	7	88%	8	8	100%	
CA187 HARTFORD UNDERWRITERS INSURANCE	13	9	69%	13	10	77%	
CA288 PROPERTY & CASUALTY INSURANCE COMPANY OF HARTFORD	14	12	86%	14	11	79%	
CA296 SENTINEL INSURANCE	3	3	100%	3	3	100%	
CA319 TRUMBULL INSURANCE	7	7	100%	7	7	100%	
CA321 TWIN CITY FIRE INSURANCE	5	4	80%	5	5	100%	
Total	66	57	86%	66	57	86%	A
HARTFORD INSURANCE TPA Administered Claims							
CA040 BROADSPIRE SERVICES	1	1	100%	1	1	100%	
CA070 CANNON COCHRAN MANAGEMENT SERVICES	5	0	0%	5	1	20%	
CA116 CORVEL ENTERPRISE COMP	2	2	100%	2	1	50%	
CA160 ESIS	1	1	100%	1	1	100%	
CA190 GALLAGHER BASSETT SERVICES	*	*	*	*	*	*	
CA300 SEDGWICK CLAIMS MANAGEMENT SERVICES	10	10	100%	10	10	100%	
TPA Total	19	14	74%	19	14	74%	•
HARTFORD INSURANCE Group Total	85	71	84%	85	71	84%	A
HELMSMAN MANAGEMENT SERVICES	Wage(s) Due	Timely Wage(s)	Compliance	Fringe(s) Due	Timely Fringe(s)	Complia	nce
CA204 HELMSMAN MANAGEMENT SERVICES	19	12	63%	19	11	58%	
Total	19	12	63%	19	11	58%	•
HELMSMAN MANAGEMENT SERVICES Group Total	19	12	63%	19	11	58%	•
LIBERTY MUTUAL INSURANCE	Wage(s) Due	Timely Wage(s)	Compliance	Fringe(s) Due	Timely Fringe(s)	Complia	nce
CA003 AMERICAN FIRE & CASUALTY INSURANCE	4	3	75%	4	3	75%	
CA380 EMPLOYERS INSURANCE OF WAUSAU	10	4	40%	10	4	40%	
CA210 LIBERTY MUTUAL INSURANCE	152	85	56%	152	87	57%	
CA406 OHIO CASUALTY INSURANCE	5	3	60%	5	3	60%	
CA407 OHIO SECURITY INSURANCE	21	12	57%	21	12	57%	
CA408 WEST AMERICAN INSURANCE	4	3	75%	4	3	75%	
Total	196	110	56% ▼	196	112	57%	▼
LIBERTY MUTUAL INSURANCE Group Total	196	110	56%	196	112	57%	_

Maine Workers' Compensation Board

^{*} Indicates no claims activity

[▲] Indicates benchmark met or exceeded

Wage Statements and Fringe Benefit Forms Annual 2020

Insurance Company	Total Wage Statement(s) Due	Wage Statement(s) Filed Timely	Compliance Percentage	Total Fringe Benefit Form(s) Due	Fringe Benefit Form(s) Filed Timely	Complia Percenta	
MAINE AUTOMOBILE DEALERS ASSOCIATION CA220 MAINE AUTOMOBILE DEALERS ASSOCIATION	Wage(s) Due	Timely Wage(s)	Compliance 29%	Fringe(s) Due 34	Timely Fringe(s) 10	Complia 29%	nce
Tota	34	10	29% ▼	34	10	29%	_
MAINE AUTOMOBILE DEALERS ASSOCIATION Group Total	34	10	29% 🔻	34	10	29%	•
MAINE EMPLOYERS' MUTUAL INSURANCE CA260 MAINE EMPLOYERS' MUTUAL INSURANCE	Wage(s) Due 2679	Timely Wage(s) 1446	Compliance 54%	Fringe(s) Due 2679	Timely Fringe(s) 1384	Complia 52%	nce
Tota MAINE EMPLOYERS' MUTUAL INSURANCE TPA Administered Claims	2679	1446	54% ▼	2679	1384	52%	•
CA116 CORVEL ENTERPRISE COMP	2	2	100%	2	2	100%	
TPA Total	2	2	100%	2	2	100%	A
MAINE EMPLOYERS' MUTUAL INSURANCE Group Total	2681	1448	54% ▼	2681	1386	52%	•
MAINE HEALTHCARE ASSOCIATION CA234 MAINE HEALTHCARE ASSOCIATION	Wage(s) Due 48	Timely Wage(s)	Compliance 75%	Fringe(s) Due 48	Timely Fringe(s) 37	Complia 77%	nce
Tota	1 48	36	75% 🔺	48	37	77%	A
MAINE HEALTHCARE ASSOCIATION Group Total	48	36	75% ▲	48	37	77%	A
MAINE MOTOR TRANSPORT ASSOCIATION CA230 MAINE MOTOR TRANSPORT ASSOCIATION	Wage(s) Due 87	Timely Wage(s) 81	Compliance 93%	Fringe(s) Due 87	Timely Fringe(s) 80	Complia 92%	nce
Tota	87	81	93% 🔺	87	80	92%	A
MAINE MOTOR TRANSPORT ASSOCIATION Group Total	87	81	93% 🔺	87	80	92%	A
MAINE MUNICIPAL ASSOCIATION CA225 MAINE MUNICIPAL ASSOCIATION	Wage(s) Due 536	Timely Wage(s) 461	Compliance 86%	Fringe(s) Due 536	Timely Fringe(s) 459	Complia 86%	nce
Tota	536	461	86%	536	459	86%	A
MAINE MUNICIPAL ASSOCIATION Group Total	536	461	86%	536	459	86%	A
MAINE SCHOOL MANAGEMENT ASSOCIATION CA250 MAINE SCHOOL MANAGEMENT ASSOCIATION	Wage(s) Due 108	Timely Wage(s)	Compliance 87%	Fringe(s) Due 108	Timely Fringe(s) 94	Complia 87%	nce
Tota	108	94	87% 🔺	108	94	87%	A
MAINE SCHOOL MANAGEMENT ASSOCIATION Group Total	108	94	87% 🔺	108	94	87%	A
MARKEL CORP GROUP STATE NATIONAL INSURANCE	Wage(s) Due	Timely Wage(s)	Compliance	Fringe(s) Due	Timely Fringe(s)	Complia *	nce
Tota MARKEL CORP GROUP TPA Administered Claims	*	*	*	*	*	*	
CA070 CANNON COCHRAN MANAGEMENT SERVICES	1	0	0%	1	0	0%	
TPA Total	1	0	0% 🔻	1	0	0%	•
MARKEL CORP GROUP Group Total	1	0	0% ▼	1	0	0%	▼

Maine Workers' Compensation Board

^{*} Indicates no claims activity

[▲] Indicates benchmark met or exceeded

Wage Statements and Fringe Benefit Forms Annual 2020

Insurance Company	Total Wage Statement(s) Due	Wage Statement(s) Filed Timely	Compliance Percentage	Total Fringe Benefit Form(s) Due	Fringe Benefit Form(s) Filed Timely	Compliar Percenta	
MEADOWBROOK INSURANCE	Wage(s) Due	Timely Wage(s)	Compliance	Fringe(s) Due	Timely Fringe(s)	Complia	nce
CA255 MEADOWBROOK INSURANCE	3	3	100%	3	3	100%	
Total	3	3	100%	3	3	100%	_
MEADOWBROOK INSURANCE Group Total	3	3	100%	3	3	100%	A
MITSUI SUMITOMO INS CO OF AMERICA MITSUI SUMITOMO INS CO OF AMERICA	Wage(s) Due	Timely Wage(s)	Compliance *	Fringe(s) Due	Timely Fringe(s)	Complia:	nce
Total	*	*	*	*	*	*	
MITSUI SUMITOMO INS CO OF AMERICA TPA Administered Claims CA070 CANNON COCHRAN MANAGEMENT SERVICES	1	0	0%	1	0	0%	
TPA Total	1	0	0% ▼	1	0	0%	▼
MITSUI SUMITOMO INS CO OF AMERICA Group Total	1	0	0% 🔻	1	0	0%	•
NATIONAL LIABILITY & FIRE INSURANCE CA474 NATIONAL LIABILITY AND FIRE INSURANCE	Wage(s) Due	Timely Wage(s)	Compliance	Fringe(s) Due	Timely Fringe(s)	Complia:	nce
Total	*	*	*	*	*	*	
NATIONAL LIABILITY & FIRE INSURANCE Group Total	*	*	*	*	*	*	
NATIONWIDE INSURANCE CA291 NATIONWIDE AGRIBUSINESS INSURANCE	Wage(s) Due	Timely Wage(s)	Compliance 100%	Fringe(s) Due	Timely Fringe(s)	Complia 100%	nce
Total	1	1	100%	1	1	100%	A
NATIONWIDE INSURANCE Group Total	1	1	100%	1	1	100%	A
NEXT LEVEL ADMINISTRATOR LLC CA433 NEXT LEVEL ADMINISTRATOR LLC	Wage(s) Due	Timely Wage(s)	Compliance	Fringe(s) Due	Timely Fringe(s)	Complia 100%	nce
Total	1	1	100%	1	1	100%	A
NEXT LEVEL ADMINISTRATOR LLC Group Total	1	1	100%	1	1	100%	A
NGM INSURANCE CA265 NGM INSURANCE	Wage(s) Due	Timely Wage(s)	Compliance 100%	Fringe(s) Due	Timely Fringe(s)	Compliar 100%	nce
Total	2	2	100%	2	2	100%	A
NGM INSURANCE Group Total	2	2	100%	2	2	100%	A
NORTH AMERICAN RISK SERVICES CA268 NORTH AMERICAN RISK SERVICES	Wage(s) Due	Timely Wage(s)	Compliance 0%	Fringe(s) Due	Timely Fringe(s)	Complia:	nce
Total	2	0	0% ▼	2	0	0%	_
NORTH AMERICAN RISK SERVICES Group Total	2	0	0% 🔻	2	0	0%	_

Maine Workers' Compensation Board

^{*} Indicates no claims activity

[▲] Indicates benchmark met or exceeded

Wage Statements and Fringe Benefit Forms Annual 2020

Insurance Company	Total Wage Statement(s) Due	Wage Statement(s) Filed Timely	Compliance Percentage	Total Fringe Benefit Form(s) Due	Fringe Benefit Form(s) Filed Timely	Complian Percenta	
OLD REPUBLIC INSURANCE	Wage(s) Due	Timely Wage(s)	Compliance	Fringe(s) Due	Timely Fringe(s)	Compliar	ıce
OLD REPUBLIC GENERAL INSURANCE CORP.	*	*	*	*	*	*	
OLD REPUBLIC INSURANCE	*	*	*	*	*	*	
Total	*	*	*	*	*	*	
OLD REPUBLIC INSURANCE TPA Administered Claims							
CA040 BROADSPIRE SERVICES	1	0	0%	1	0	0%	
CA070 CANNON COCHRAN MANAGEMENT SERVICES	19	15	79%	19	15	79%	
CA116 CORVEL ENTERPRISE COMP	4	1	25%	4	0	0%	
CA160 ESIS	1	1	100%	1	0	0%	
CA190 GALLAGHER BASSETT SERVICES	13	3	23%	13	4	31%	
CA204 HELMSMAN MANAGEMENT SERVICES	1	1	100%	1	1	100%	
CA300 SEDGWICK CLAIMS MANAGEMENT SERVICES	16	13	81%	16	14	88%	
TPA Total	55	34	62% ▼	55	34	62%	_
OLD REPUBLIC INSURANCE Group Total	55	34	62%	55	34	62%	•
PENNSYLVANIA MFG ASSN	Wage(s) Due	Timely Wage(s)	Compliance	Fringe(s) Due	Timely Fringe(s)	Compliar	тсе
MANUFACTURERS ALLIANCE INSURANCE	,			*	·	*	
PENNSYLVANIA MEG ASSN				*	, *	*	
PENNSYLVANIA MFG INDEMNITY CO	*		*	*		*	
Total	Î	•	•	•	^	•	
PENNSYLVANIA MFG ASSN TPA Administered Claims							
CA190 GALLAGHER BASSETT SERVICES	29	17	59%	29	19	66%	
CA323 THE AMERICAN EQUITY UNDERWRITERS		<u>"</u>					
TPA Total	29	17	59% ▼	29	19	66%	•
PENNSYLVANIA MFG ASSN Group Total	29	17	59%	29	19	66%	•
PROTECTIVE INSURANCE	Wage(s) Due	Timely Wage(s)	Compliance	Fringe(s) Due	Timely Fringe(s)	Compliar	псе
CA277 PROTECTIVE INSURANCE COMPANY	*	*	*	*	*	*	
Total	*	*	*	*	*	*	
PROTECTIVE INSURANCE TPA Administered Claims							
CA300 SEDGWICK CLAIMS MANAGEMENT SERVICES	4	4	100%	4	4	100%	
CA340 YORK RISK SERVICES	4	3	75%	4	2	50%	
TPA Total	8	7	88%	8	6	75%	•
PROTECTIVE INSURANCE Group Total	8	7	88%	8	6	75%	_

Maine Workers' Compensation Board

^{*} Indicates no claims activity

[▲] Indicates benchmark met or exceeded

Wage Statements and Fringe Benefit Forms Annual 2020

Insurance Company	Total Wage Statement(s) Due	Wage Statement(s) Filed Timely	Compliance Percentage	Total Fringe Benefit Form(s) Due	Fringe Benefit Form(s) Filed Timely	Complian Percenta	
QBE INSURANCE GROUP QBE INSURANCE GROUP	Wage(s) Due	Timely Wage(s)	Compliance *	Fringe(s) Due	Timely Fringe(s) *	Compliar *	nce
Total	*	*	*	*	*	*	
QBE INSURANCE GROUP TPA Administered Claims CA268 NORTH AMERICAN RISK SERVICES	1	0	0%	1	0	0%	
CA300 SEDGWICK CLAIMS MANAGEMENT SERVICES	11	11	100%	11	10	91%	
TPA Total	12	11	92%	12	10	83%	_
QBE INSURANCE GROUP Group Total	12	11	92%	12	10	83%	A
	Mana(a) Dua	Time also Managa(a)	Campulianaa	Frings (a) Due	Time also Enimera (a)	Camadian	
SAFETY NATIONAL CASUALTY CORP SAFETY NATIONAL CASUALTY CORP	Wage(s) Due	Timely Wage(s) *	Compliance *	Fringe(s) Due	Timely Fringe(s) *	Compliar *	ice
Total	*	*	*	*	*	*	
SAFETY NATIONAL CASUALTY CORP TPA Administered Claims CA040 BROADSPIRE SERVICES	5	4	80%	5	4	80%	
CA070 CANNON COCHRAN MANAGEMENT SERVICES	1	1	100%	1	1	100%	
CA116 CORVEL ENTERPRISE COMP	10	4	40%	10	4	40%	
CA160 ESIS	2	1	50%	2	1	50%	
CA190 GALLAGHER BASSETT SERVICES	18	15	83%	18	16	89%	
CA204 HELMSMAN MANAGEMENT SERVICES	2	1	50%	2	1	50%	
CA300 SEDGWICK CLAIMS MANAGEMENT SERVICES	25	20	80%	25	20	80%	
TPA Total	63	46	73% ▼	63	47	75%	▼
SAFETY NATIONAL CASUALTY CORP Group Total	63	46	73% 🔻	63	47	75%	•
SEDGWICK CLAIMS MANAGEMENT SERVICES	Wage(s) Due	Timely Wage(s)	Compliance	Fringe(s) Due	Timely Fringe(s)	Compliar	nce
CA300 SEDGWICK CLAIMS MANAGEMENT SERVICES	535	467	87%	535	483	90%	
Total	535	467	87%	535	483	90%	•
SEDGWICK CLAIMS MANAGEMENT SERVICES Group Total	535	467	87%	535	483	90%	A
SENTRY INSURANCE	Wage(s) Due	Timely Wage(s)	Compliance	Fringe(s) Due	Timely Fringe(s)	Compliar	nce
CA207 FLORISTS MUTUAL INSURANCE	5	5	100%	5	5	100%	
CA426 MIDDLESEX INSURANCE COMPANY	2	2	100%	2	2	100%	
CA402 SENTRY CASUALTY	38	30	79%	38	30	79%	
CA305 SENTRY INSURANCE	5	5	100%	5	5	100%	
CA308 SENTRY SELECT INSURANCE	*	*	*	*	"	*	
Total	50	42	84%	50	42	84%	_
SENTRY INSURANCE Group Total	50	42	84%	50	42	84%	A

Maine Workers' Compensation Board

^{*} Indicates no claims activity

[▲] Indicates benchmark met or exceeded

Wage Statements and Fringe Benefit Forms Annual 2020

Insurance Company	Total Wage Statement(s) Due	Wage Statement(s) Filed Timely	Compliance Percentage	Total Fringe Benefit Form(s) Due	Fringe Benefit Form(s) Filed Timely	Compliance Percentage	
SERVICE AMERICAN INDEMNITY SERVICE AMERICAN INDEMNITY	Wage(s) Due	Timely Wage(s)	Compliance	Fringe(s) Due	Timely Fringe(s)	Compliance	
Total	*	*	*	*	*	*	
SERVICE AMERICAN INDEMNITY TPA Administered Claims							
CA040 BROADSPIRE SERVICES	10	9	90%	10	9	90%	
TPA Total	10	9	90%	10	9	90%	A
SERVICE AMERICAN INDEMNITY Group Total	10	9	90% 🔺	10	9	90%	A
SOMPO JAPAN INSURANCE SOMPO JAPAN INSURANCE COMPANY OF AMERICA	Wage(s) Due	Timely Wage(s)	Compliance	Fringe(s) Due	Timely Fringe(s)	Compliance	е
Total	*	*	*	*	*	*	
SOMPO JAPAN INSURANCE TPA Administered Claims CA040 BROADSPIRE SERVICES	1	0	0%	1	0	0%	
TPA Total	1	0	0% ▼	1	0	0%	•
SOMPO JAPAN INSURANCE Group Total	1	0	0% 🔻	1	0	0%	•
STARNET INSURANCE	Wage(s) Due	Timely Wage(s)	Compliance	Fringe(s) Due	Timely Fringe(s)	Compliance	е
STARNET INSURANCE Total	*	*	*	*	*	*	_
STARNET INSURANCE TPA Administered Claims CA190 GALLAGHER BASSETT SERVICES	*	*	*	*	*	*	
TPA Total	*	*	*	*	*	*	
STARNET INSURANCE Group Total	*	*	*	*	*	*	
STARR INSURANCE GROUP STARR INDEMNITY INSURANCE	Wage(s) Due	Timely Wage(s)	Compliance	Fringe(s) Due	Timely Fringe(s)	Compliance	е
STARR SPECIALTY INSURANCE	*	*	*	*	*	*	
Total	*	*	*	*	*	*	
STARR INSURANCE GROUP TPA Administered Claims CA160 ESIS	2	1	50%	2	1	50%	
CA190 GALLAGHER BASSETT SERVICES	15	10	67%	15	8	53%	
CA300 SEDGWICK CLAIMS MANAGEMENT SERVICES	8	7	88%	8	8	100%	
TPA Total	25	18	72% ▼	25	17	68%	•
STARR INSURANCE GROUP Group Total	25	18	72%	25	17	68%	•
STATE OF MAINE WORKERS' COMPENSATION TRUST CA307 STATE OF MAINE WORKERS' COMPENSATION TRUST	Wage(s) Due 553	Timely Wage(s) 476	Compliance 86%	Fringe(s) Due 553	Timely Fringe(s) 473	Compliance 86%	е
Total	553	476	86%	553	473	86%	•
STATE OF MAINE WORKERS' COMPENSATION TRUST Group Total	553	476	86%	553	473	86%	•

Maine Workers' Compensation Board

^{*} Indicates no claims activity

[▲] Indicates benchmark met or exceeded

[▼] Indicates benchmark not met

Wage Statements and Fringe Benefit Forms Annual 2020

Insurance Company	Total Wage Statement(s) Due	Wage Statement(s) Filed Timely	Compliance Percentage	Total Fringe Benefit Form(s) Due	Fringe Benefit Form(s) Filed Timely	Compliar Percenta	
SYNERNET CA320 SYNERNET	Wage(s) Due 619	Timely Wage(s)	Compliance 78%	Fringe(s) Due	Timely Fringe(s) 456	Complia 74%	nce
Total	619	480	78% ^	619	456	74%	_
			1070				
SYNERNET Group Total	619	480	78%	619	456	74%	•
THE AMERICAN EQUITY UNDERWRITERS CA323 THE AMERICAN EQUITY UNDERWRITERS	Wage(s) Due	Timely Wage(s)	Compliance 100%	Fringe(s) Due	Timely Fringe(s) 1	Complia 100%	nce
Total	1	1	100%	1	1	100%	A
THE AMERICAN EQUITY UNDERWRITERS Group Total	1	1	100%	1	1	100%	A
TOKIO MARINE INSURANCE CA414 TOKIO MARINE AMERICA INSURANCE	Wage(s) Due	Timely Wage(s)	Compliance	Fringe(s) Due	Timely Fringe(s)	Complia 0%	nce
Total	1	0	0%	1	0	0%	_
TOKIO MARINE INSURANCE Group Total	1	0		1	0	0%	
TOKIO MARINE INSURANCE Group Total	1	U	0% ▼	1		0%	•
TRAVELERS INSURANCE	Wage(s) Due	Timely Wage(s)	Compliance	Fringe(s) Due	Timely Fringe(s)	Complia	nce
CA072 CHARTER OAK FIRE INSURANCE	58	29	50%	58	31	53%	
CA164 FARMINGTON CASUALTY	10	5	50%	10	5	50%	
CA284 PHOENIX INSURANCE	3	3	100%	3	3	100%	
CA306 STANDARD FIRE INSURANCE	19	7	37%	19	6	32%	
CA347 TRAVELERS CASUALTY & SURETY	13	9	69%	13	5	38%	
CA348 TRAVELERS CASUALTY INSURANCE COMPANY OF AMERICA	12	6	50%	12	7	58%	
CA349 TRAVELERS COMMERCIAL CASUALTY	8	5	63%	8	6	75%	
CA343 TRAVELERS INDEMNITY COMPANY	2	0	0%	2	0	0%	
CA346 TRAVELERS INDEMNITY COMPANY OF AMERICA	6	3	50%	6	4	67%	
CA345 TRAVELERS PROPERTY CASUALTY INSURANCE	9	8	89%	9	6	67%	
Total	140	75	54% ▼	140	73	52%	•
TRAVELERS INSURANCE TPA Administered Claims CA190 GALLAGHER BASSETT SERVICES	1	1	100%	1	1	100%	
CA300 SEDGWICK CLAIMS MANAGEMENT SERVICES	6	5	83%	6	5	83%	
CA340 YORK RISK SERVICES	2	1	50%	2	0	0%	
TPA Total	9	7	78%	9	6	67%	_
TRAVELERS INSURANCE Group Total	149	82	55% ▼	149	79	53%	•
TYSON FOODS INC	Wage(s) Due	Timely Wage(s)	Compliance	Fringe(s) Due	Timely Fringe(s)	Complia	nce
CA435 TYSON FOODS INC	4	3	75%	4	2	50%	
Total	4	3	75%	4	2	50%	_
TYSON FOODS INC Group Total	4	3	75% ▲	4	2	50%	_

Maine Workers' Compensation Board

^{*} Indicates no claims activity

[▲] Indicates benchmark met or exceeded

[▼] Indicates benchmark not met

Wage Statements and Fringe Benefit Forms Annual 2020

Insurance Company	Total Wage Statement(s) Due	Wage Statement(s) Filed Timely	Compliance Percentage	Total Fringe Benefit Form(s) Due	Fringe Benefit Form(s) Filed Timely	Complian Percenta	
UTICA MUTUAL INSURANCE	Wage(s) Due	Timely Wage(s)	Compliance	Fringe(s) Due	Timely Fringe(s)	Compliar	псе
CA324 UTICA MUTUAL INSURANCE	1	1	100%	1	1	100%	
Total	1	1	100%	1	1	100%	A
UTICA MUTUAL INSURANCE Group Total	1	1	100%	1	1	100%	A
VANLINER INSURANCE CA379 VANLINER INSURANCE	Wage(s) Due	Timely Wage(s)	Compliance 100%	Fringe(s) Due	Timely Fringe(s)	Compliar	псе
Total	5	5	100%	5	5	100%	
					-		
VANLINER INSURANCE Group Total	5	5	100%	5	5	100%	
WALMART CLAIMS SERVICES CA100 WALMART CLAIMS SERVICES	Wage(s) Due 280	Timely Wage(s) 208	Compliance 74%	Fringe(s) Due 280	Timely Fringe(s) 202	Compliar 72%	псе
Total	280	208	74%	280	202	72%	▼
WALMART CLAIMS SERVICES Group Total	280	208	74%	280	202	72%	•
XL INSURANCE CA384 XL INSURANCE	Wage(s) Due	Timely Wage(s)	Compliance	Fringe(s) Due	Timely Fringe(s)	Compliar *	nce
Total	*	*	*	*	*	*	
XL INSURANCE TPA Administered Claims							
CA040 BROADSPIRE SERVICES	2	0	0%	2	0	0%	
CA116 CORVEL ENTERPRISE COMP	*	*	*	*	*	*	
CA117 COTTINGHAM & BUTLER CLAIMS SERVICES	1	1	100%	1	0	0%	
CA160 ESIS	2	1	50%	2	0	0%	
CA190 GALLAGHER BASSETT SERVICES	34	21	62%	34	25	74%	
CA300 SEDGWICK CLAIMS MANAGEMENT SERVICES	17	16	94%	17	17	100%	
TPA Total	56	39	70%	56	42	75%	•
XL INSURANCE Group Total	56	39	70% ▼	56	42	75%	•
YORK RISK SERVICES	Wage(s) Due	Timely Wage(s)	Compliance	Fringe(s) Due	Timely Fringe(s)	Compliar	nce
CA340 YORK RISK SERVICES	14	10	71%	14	7	50%	
Total	14	10	71%	14	7	50%	•
YORK RISK SERVICES Group Total	14	10	71%	14	7	50%	_

Maine Workers' Compensation Board

^{*} Indicates no claims activity

[▲] Indicates benchmark met or exceeded

Wage Statements and Fringe Benefit Forms Annual 2020

Insurance Company	Total Wage Statement(s) Due	Wage Statement(s) Filed Timely	Compliance Percentage	Total Fringe Benefit Form(s) Due	Fringe Benefit Form(s) Filed Timely	Complian Percenta	
ZURICH INSURANCE	Wage(s) Due	Timely Wage(s)	Compliance	Fringe(s) Due	Timely Fringe(s)	Compliar	тсе
CA022 AMERICAN ZURICH	42	23	55%	42	23	55%	
CA400 ZURICH AMERICAN INSURANCE	10	9	90%	10	9	90%	
CA404 ZURICH AMERICAN INSURANCE COMPANY OF ILLINOIS	5	4	80%	5	4	80%	
Total	57	36	63% ▼	57	36	63%	▼
ZURICH INSURANCE TPA Administered Claims							
CA040 BROADSPIRE SERVICES	2	2	100%	2	2	100%	
CA070 CANNON COCHRAN MANAGEMENT SERVICES	3	0	0%	3	0	0%	
CA080 CHESTERFIELD SERVICES	5	4	80%	5	3	60%	
CA116 CORVEL ENTERPRISE COMP	5	1	20%	5	0	0%	
CA117 COTTINGHAM & BUTLER CLAIMS SERVICES	1	1	100%	1	1	100%	
CA160 ESIS	7	2	29%	7	2	29%	
CA190 GALLAGHER BASSETT SERVICES	30	13	43%	30	13	43%	
CA300 SEDGWICK CLAIMS MANAGEMENT SERVICES	18	15	83%	18	17	94%	
TPA Total	71	38	54% ▼	71	38	54%	▼
ZURICH INSURANCE Group Total	128	74	58% ▼	128	74	58%	_

Maine Workers' Compensation Board

^{*} Indicates no claims activity

[▲] Indicates benchmark met or exceeded