2019 Annual Compliance Report

State of Maine Workers' Compensation Board



January 1, 2019—December 31, 2019

Office of Monitoring, Audit & Enforcement

John Rohde, Esq. Executive Director/Chair

27 State House Station Augusta, Maine 04333-0027 (207) 287-3751

MAINE WORKERS' COMPENSATION BOARD 2019 ANNUAL COMPLIANCE REPORT

Table of Contents

Section	Page
Executive Summary	1-3
Annual Compliance Summary	4
High Compliance Performers	5
Lost Time First Report Filings	6
Initial Indemnity Payments	7
Initial Memorandum of Payment Filings	8
Initial Indemnity Notice of Controversy Filings	9
Wage Information	10
Utilization Analysis	11
In-State vs.Out-of-State Comparisons	12
Volume by Type of Insurer	13
Compliance by Type of Insurer	14
Entity Overview	15-16
Quarterly and Annual Insurance Group Compliance Charts	17-62

Tables

#	Title	Page
1	Quarterly Compliance Reports	4
2	Annual Compliance	4
3	Percentage Change Over Time	4
4	Lost Time First Report Filings: Timeliness Distribution	6
5	Lost Time First Report Filings: % of Insurers Above vs. Below 85% Benchmark	6
6	Initial Indemnity Payments: Timeliness Distribution	7
7	Initial Indemnity Payments: % of Insurers Above vs. Below 87% Benchmark	7
8	Initial Memorandum of Payment Filings: Timeliness Distribution	8
9	Initial Memorandum of Payment Filings: % of Insurers Above vs. Below 85% Benchmark	8
10	Initial Indemnity Notice of Controversy Filings: Timeliness Distribution	9
11	Initial Indemnity Notice of Controversy Filings: % of Insurers Above vs. Below 90% Benchmark	9
12	Wage Statement: Timeliness Distribution	10
13	Fringe Benefit Worksheet: Timeliness Distribution	10
14	Utilization Analysis: % of Lost Time First Reports Denied	11
15	Utilization Analysis: % of Claims for Compensation Denied	11

Charts

#	Title	Page
1	Lost Time First Report Filings: Timeliness Distribution	6
2	Lost Time First Report Filings: % of Insurers Above vs. Below 85% Benchmark	6
3	Lost Time First Report Filings: Compliance Trend	6
4	Initial Indemnity Payments: Timeliness Distribution	7
5	Initial Indemnity Payments: % of Insurers Above vs. Below 87% Benchmark	7
6	Initial Indemnity Payments: Compliance Trend	7
7	Initial Memorandum of Payment Filings: Timeliness Distribution	8
8	Initial Memorandum of Payment Filings: % of Insurers Above vs. Below 85% Benchmark	8
9	Initial Memorandum of Payment Filings: Compliance Trend	8
10	Initial Indemnity Notice of Controversy Filings: Timeliness Distribution	9
11	Initial Indemnity Notice of Controversy Filings: % of Insurers Above vs. Below 90% Benchmark	9
12	Initial Indemnity Notice of Controversy Filings: Compliance Trend	9
13	Wage Statement: Timeliness Distribution	10
14	Fringe Benefit Worksheet: Timeliness Distribution	10
15	Utilization Analysis: Distribution of Lost Time First Reports	11
16	Utilization Analysis: Lost Time First Reports	11
17	Utilization Analysis: Claims for Compensation	11

#	Appendices	Page
А	Insurance Group Compliance – Lost Time FROI Filings and Initial Indemnity Payments	A1-16
В	Insurance Group Compliance – Initial MOP and Initial Indemnity NOC Filings	B1-16
С	In-State Group Compliance – Lost Time FROI Filings and Initial Indemnity Payments	C1-2
D	In-State Group Compliance – Initial MOP and Initial Indemnity NOC Filings	D1-2
Е	Out-of-State Group Compliance – Lost Time FROI Filings and Initial Indemnity Payments	E1-4
F	Out-of-State Group Compliance – Initial MOP and Initial Indemnity NOC Filings	F1-5
G	Type of Insurer Group Compliance – Lost Time FROI Filings and Initial Indemnity Payments	G1-5
Н	Type of Insurer Group Compliance – Initial MOP and Initial Indemnity NOC Filings	H1-5

On October 13, 2020 the Maine Workers' Compensation Board of Directors approved the 2019 Annual Compliance Report (January 1, 2019 through December 31, 2019). This report represents the efforts of the Office of Monitoring, Audit and Enforcement (MAE Program) and the workers' compensation community.

I. HISTORY

In 1997, the Maine Legislature, with the support of Governor Angus S. King, Jr., enacted Public Law 1997, Chapter 486 to establish the Office of Monitoring, Audit, and Enforcement with the goals of: (1) providing timely and reliable data to policymakers; (2) monitoring and auditing payments and filings; and (3) identifying those insurers, self-administered employers, and third-party administrators (collectively "insurers") not complying with minimum standards.

II. COMPLIANCE OVERVIEW

The 2019 quarterly compliance in Table 1 represents static results based upon data received by the deadline for each quarter. This 2019 Annual Compliance Report represents static results based upon data received by May 1, 2020.

A. Lost Time First Report Filings

The Board's benchmark for lost time first report (FROI) filings within 7 days is 85%.

Benchmark Not Met. Eighty-two percent (82%) of lost time FROI filings were within 7 days.

B. Initial Indemnity Payments

The Board's benchmark for initial indemnity payments within 14 days is 87%.

• Benchmark Not Met. Eighty-six percent (86%) of initial indemnity payments were within 14 days.

C. Initial Memorandum of Payment Filings

The Board's benchmark for initial Memorandum of Payment (MOP) filings within 17 days is 85%.

Benchmark Not Met. Eighty-four percent (84%) of initial MOP filings were within 17 days.

D. Initial Indemnity Notice of Controversy Filings

The Board's benchmark for initial indemnity Notice of Controversy (NOC) filings within 14 days is 90%.

• **Benchmark Exceeded.** Ninety-four percent (94%) of initial indemnity NOC filings were within 14 days.

E. Wage Information

The Board's benchmark for (WCB-2 and WCB-2b) filings within 30 days of the employer receiving notice or knowledge of incapacity is 75%. This benchmark was implemented on July 1, 2019.

• **Benchmark Not Met.** Seventy-one percent of wage forms were received within 30 days and 71% of fringe benefit forms were received within 30 days.

F. Utilization Analysis

Twenty percent (20%) of all lost time first reports were "denied" and forty-three percent (43%) of all claims for compensation were denied.

III. CAVEATS & EXPLANATIONS

A. General

• Question marks ("?") within this report indicate that the insurer did not provide all the data required to measure compliance.

B. Lost Time First Report Filings

- Compliance with the lost time first report filing obligation exists when the lost time first report is filed (accepted Electronic Data Interchange (EDI) transaction, with or without errors) within 7 days of the employer receiving notice or knowledge of an employee injury that has caused the employee to lose a day's work.
- When a medical only first report was received and later converted to a lost time first report, if the received date minus the date of the employer's notice or knowledge of incapacity was less than zero, the filing was considered compliant.

C. Initial Indemnity Payments

 Compliance with the Initial Indemnity Payment obligation exists when the check is mailed within the later of: (a) 14 days after the employer's notice or knowledge of incapacity or (b) the first day of compensability plus 6 days.

D. Initial Memorandum of Payment Filings

• Compliance with the Initial Memorandum of Payment filing obligation exists when the MOP is received within 17 days of the employer's notice or knowledge of incapacity.

E. Initial Indemnity Notice of Controversy Filings

- Measurement excludes filings submitted with full denial reason codes 3A-3H (No Coverage).
- Compliance with the Initial Indemnity Notice of Controversy filing obligation exists when the NOC is filed (accepted EDI transaction, with or without errors) within 14 days of the employer receiving notice or knowledge of the incapacity or death.

F. Wage Information

 Compliance with this benchmark (WCB-2 and WCB-2b forms) exists when the wage information is filed within 30 days of the employer receiving notice or knowledge of incapacity. Note: This benchmark began in July of 2019.

IV. COMPLETED AUDITS

The Board conducts compliance audits of insurers to ensure that all obligations under the Workers' Compensation Act are met. The functions of the audit program include, but are not limited to: ensuring that all reporting requirements of the Board are met, auditing the timeliness of benefit payments, auditing the accuracy of indemnity payments, evaluating claims-handling techniques, and determining whether claims are unreasonably contested.

The following had audits completed in 2019:

Auditee (alpha order)	Total Penalties
Bath Iron Works	\$3,000.00
Cherokee Insurance Company	\$2,700.00
Electric Insurance	\$3,500.00
Great American Insurance Group	\$1,150.00
Nationwide Mutual Insurance	\$8,450.00
Old Republic Insurance	\$14,225.00
T.H.E. Insurance	\$625.00

This 2019 Annual Compliance Report was prepared by the following MAE staff members:

Name	Position	Annual Report Role
Seanna Crasnick	Deputy General Counsel	Editor
Carrie Ellis	Management Analyst II	Research & Compilation
Dolores Toothaker	Office Associate II	Administrative Support

Annual Compliance Summary

Table 1 Quarterly Compliance Reports

	Benchmark	First Quarter	Second Quarter	Third Quarter	Fourth Quarter
Lost Time First Report Filings Received within 7 Days	85%	83%	83%	82%	81%
Initial Indemnity Payments Made within 14 Days	87%	87%	86%	86%	86%
Initial Memorandum of Payment Filings Received within 17 Days	85%	85%	85%	82%	84%
Initial Indemnity Notice of Controversy Filings Received within 14 Days	90%	93%	93%	94%	95%
Wage Information (WBC-2) Received with 30 days of an employer's notice of knowledge of a claim for compensation	75%	N/A	N/A	71%	70%
Wage Information (WCB-2B) Received with 30 days of an employer's notice of knowledge of a claim for compensation	75%	N/A	N/A	71%	71%

Table 2 Annual Compliance

	1997[1]	2010	2011	2012	2013	2014	2015	2016	2017	2018	2019
Lost Time First Report Filings Received within 7 Days	37%	86%	87%	85%	85%	84%	83%	83%	83%	83%	82%
Initial Indemnity Payments Made within 14 Days	59%	89%	89%	90%	91%	90%	87%	89%	90%	88%	86%
Initial Memorandum of Payment Filings Received within 17 Days	57%	86%	89%	89%	90%	89%	86%	88%	89%	87%	84%
Initial Indemnity Notice of Controversy Filings Received within 14 Days		94%	95%	95%	95%	94%	94%	93%	93%	94%	94%

Table 3 Percentage Over Time

	1997[1]	2010	2011	2012	2013	2014	2015	2016	2017	2018	2019
Lost Time First Report Filings	1997[1]	2010	2011	2012	2013	2014	2013	2010	2017	2010	2019
Received within 7 Days	0%	135%	138%	132%	133%	128%	126%	126%	127%	125%	122%
Initial Indemnity Payments Made within 14 Days	0%	50%	50%	51%	52%	51%	47%	50%	51%	48%	45%
Initial Memorandum of Payment Filings Received within 17 Days	0%	52%	56%	56%	58%	56%	52%	56%	57%	52%	48%
Initial Indemnity Notice of Controversy Filings Received within 14 Days		3%	4%	4%	4%	2%	3%	1%	1%	3%	3%

^[1] Based on sample data.

High Compliance Performers

Entities large and small have developed the policies, processes and systems necessary to achieve or exceed the benchmark compliance levels relative to form filing, as well as the initial indemnity payments that put money into injured Maine employees' households. The Board wishes to recognize them for their excellence in these areas.

These high-performing entities run the gamut of size, location and organization type, i.e. insurer, TPA, self-insured self-administered employer.

Benchmark Category	First Report	Initial	Initial MOP	Initial NOC
	Filings	Payments	Filings	Filings

Insurers/TPAs									
Cannon Cochran Management Services	89%	87%	86%	96%					
Cianbro Corporation	100%	100%	100%	100%					
Cross Insurance	95%	95%	95%	100%					
Electric Insurance	92%	100%	100%	100%					
FutureComp	97%	87%	90%	98%					
QBE Insurance	87%	100%	100%	100%					
Sedgwick Claims Management Services	90%	93%	93%	98%					
Synernet	90%	95%	93%	97%					

Self-Insureds									
Bath Iron Works	96%	94%	94%	100%					
Maine Motor Transport Association	94%	100%	100%	100%					
Maine Municipal Association	95%	94%	95%	98%					
Maine School Management Association	93%	92%	93%	95%					
State of Maine Workers' Comp. Trust	91%	94%	96%	97%					

Board Benchmarks:

85% of Lost Time First Report filings received within 7 days

87% of Initial Indemnity Payments made within 14 days

85% of Initial Memorandum of Payment filings received within 17 days

90% of Initial Indemnity Notice of Controversy filings received within 14 days

Qualifications:

Must have filed more than one MOP in the year.

Must have filed more than one NOC in the year.

LOST TIME FIRST REPORT OF INJURY FILINGS

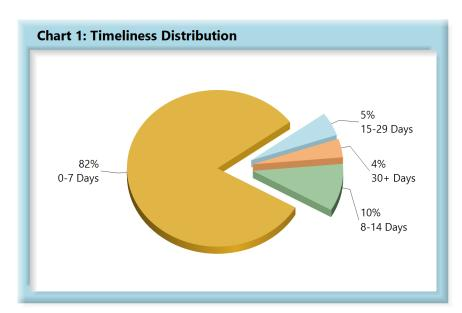
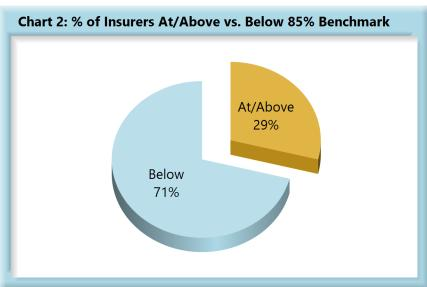
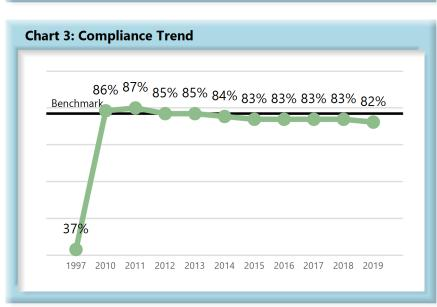


Table 4: Received Within					
0-7 Days	11,364	82%			
8-14 Days	1,359	10%			
15-29 Days	675	5%			
30+ Days	533	4%			
? Days	0	0%			
Total	13,931	100%			

*The percentages may not always add to 100% due to rounding

Table 5: Above vs Below Benchmark				
At/Above	21	29%		
Below	53	71%		
Total	74	100%		





Summary

The Board received 13,931 lost time first reports. This represents 361 fewer reports than in 2018.

The 2019 compliance rate of 82% for lost time first report filings is slightly less as the 2018 compliance rate. As can be seen on Chart 2, 29% of insurers were at or above the benchmark in 2019, a slight increase over 2018, which had 21% at or above the benchmark.

Incorrect or unknown employer UIAN numbers continue to be an issue. Accurate UIAN data ensures that claims received at the Board are linked to the appropriate insurance policy and claim administrator in a timely manner, thus reducing workloads for all parties. Attention will continue to be placed on improving this area.

INITIAL INDEMNITY PAYMENTS

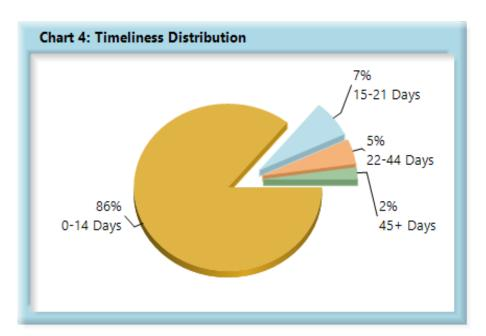
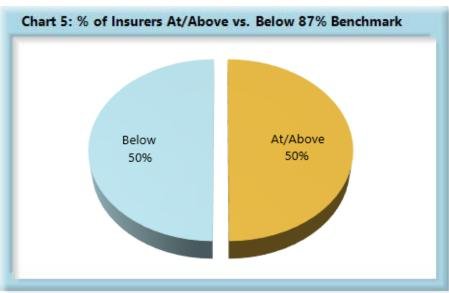
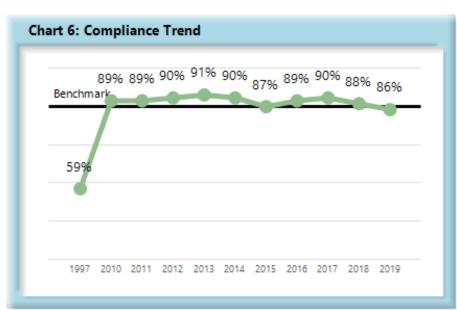


Table 6: Received Within			
0-14 Days	3,117	86%	
15-21 Days	247	7%	
22-44 Days	172	5%	
45+ Days	82	2%	
? Days	4	0%	
Total	3,622	100%	

^{*}The percentages may not always add to 100% due to rounding

Table 7: Above vs Below Benchmark			
At/Above	36	50%	
Below	36	50%	
Total	72	100%	





Summary

Injured workers in the State of Maine continue to benefit from the high (86%) compliance rate of initial indemnity payments.

In fact, compliance has improved by 27 percentage points since monitoring began, from 59% to 86%, resulting in Maine households receiving much-needed money on time.

On a broader level, timely initial indemnity payments are a key factor in controlling workers' compensation claim costs.

However, as can be seen in Chart 5, work still remains in this area. Analysis will continue to focus on identifying best practices followed by those with high compliance rates in order to identify solutions that might help those at the other end of the spectrum to improve their results.

INITIAL MEMORANDUM OF PAYMENT FILINGS

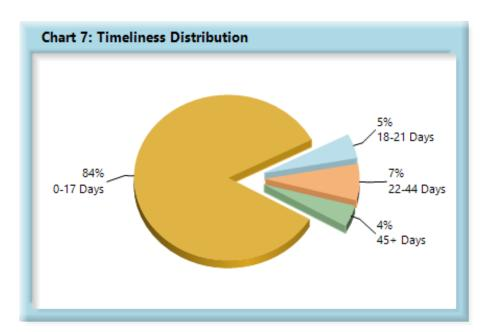
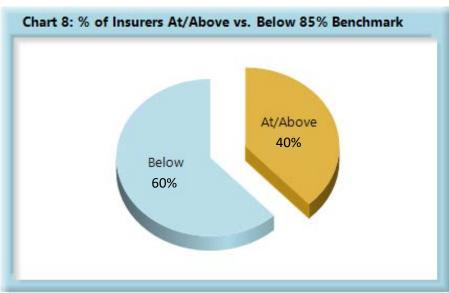
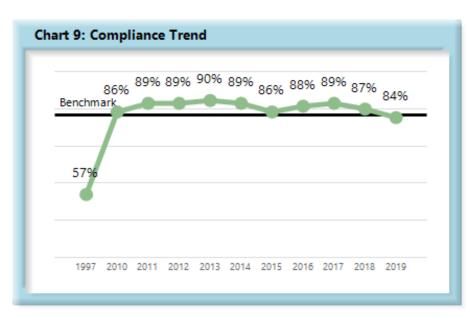


Table 8: Received Within				
0-17 Days	3,040	84%		
18-21 Days	171	5%		
22-44 Days	255	7%		
45+ Days	152	4%		
? Days	4	0%		
Total	3,622	100%		

^{*}The percentages may not always add to 100% due to rounding

Table 9: Above vs Below Benchmark				
At/Above	29	40%		
Below	43	60%		
Total	72	100%		





Summary

Studies by the Workers' Compensation Research Institute indicate that proper claims administration and timely payment of claims reduces both the overall cost of claims and also the time required to process a claim through the dispute resolution system.

As can be seen in Chart 7, the benchmark was not met, but as Chart 8 indicates, sixty percent of all insurers are below benchmark, showing a significant opportunity for improvement going forward.

While a Memorandum of Payment filing does not have the same tangible benefit to the injured employee as the payment itself, it is a key indicator of how well insurers are complying with the administrative requirements of the Act.

INITIAL INDEMNITY NOTICE OF CONTROVERSY FILINGS

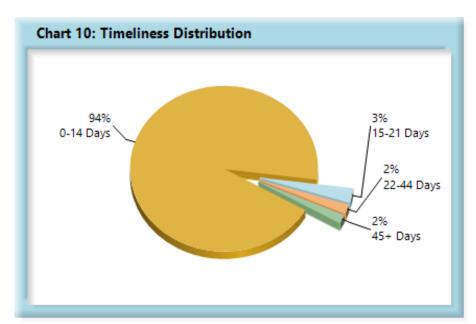
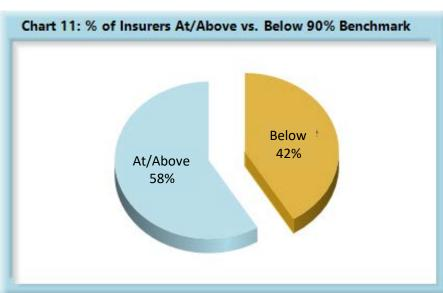
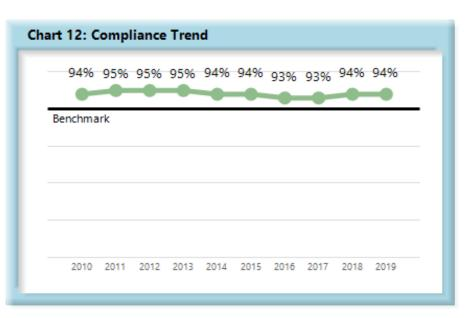


Table 10: Received V	Vithin	
0-14 Days	2,587	94%
15-21 Days	77	3%
22-44 Days	50	2%
45+ Days	46	2%
? Days	0	0%
Total	2,760	100%

^{*}The percentages may not always add to 100% due to rounding

Table 11: Above vs Below Benchmark			
At/Above	31	58%	
Below	22	42%	
Total	53	100%	





Summary

The benchmark for the timely filing of the Initial Indemnity Notice of Controversy was changed from 17 to 14 days effective 2007.

In 2018 there were 1% fewer filings in the dispute resolution system at the Board compared to 2019. The compliance stayed the same for this performance indicator.

67% of insurers were at or above benchmark last year, however that percentage has decreased 9 percentage points to 58% in 2019.

WAGE INFORMATION

Wage information (WCB-2 and WCB-2B forms) must be filed within 30 days of an employer's notice or knowledge of a claim for compensation (Title 39-A M.R.S.A. Section 303). This includes both compensated and controverted claims where a claim for compensation has been made.

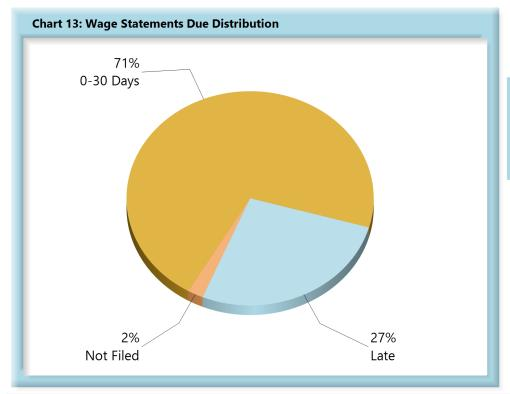


Table 5: Wage Stat	ements D	ue
0-30 Days	5,861	71%
Late	2,217	27%
Not Filed	170	2%
Total	8,248	100%

Wage Statement(s) Received: 5,585 (74%) of the 7,497 Wage Statement(s) that were received this year were filed timely, 1,912 (26%) were filed late.

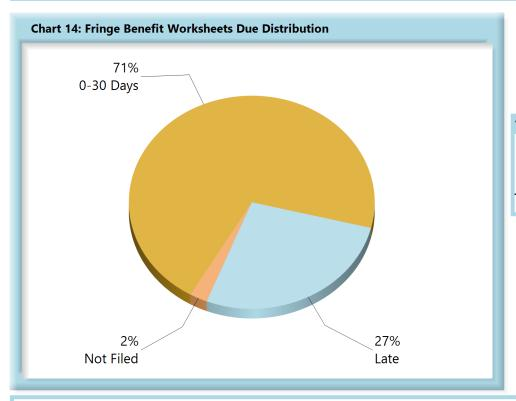


Table 6: Fringe Wo	rksheets	Due
0-30 Days	5,818	71%
Late	2,236	27%
Not Filed	194	2%
Total	8,248	100%

Fringe Benefit Worksheet(s) Received: 5,555 (74%) of the 7,477 Fringe Benefit Worksheet(s) received this year were filed timely, 1,922 (26%) were filed late.

UTILIZATION ANALYSIS

Summary

Of the 13,931 lost time First Report filings in 2019, 54% resulted in the employee returning to work within the waiting period. Also, 20% of all lost time First Reports and 43% of all claims for compensation were "denied" in 2019.

The number of initial indemnity NOCs filed by an insurer, contrasted with the number of Initial MOPs filed by the insurer, may be used as one of many claims administration indicators that result in an insurer being referred for audit for possible violations of the Act.

Chart 15 Distribution of Lost Time First Reports

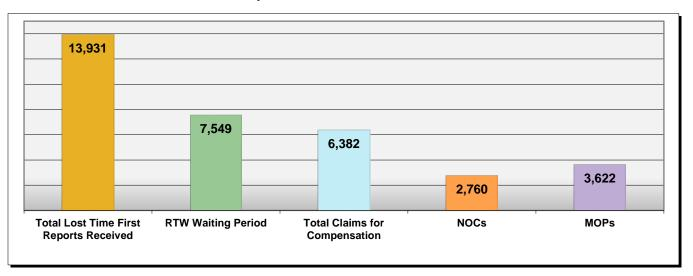


Table 14 % of Lost Time First Reports Denied

(Initial Indemnity NOCs / Lost Time First Reports)

2019 20% 2018 19% 2017 20%

Table 15

% of Claims for Compensation Denied

(Initial Indemnity NOCs / Claims for Compensation)

2019 43% 2018 43% 2017 44%

Chart 16 Lost Time First Reports Analysis

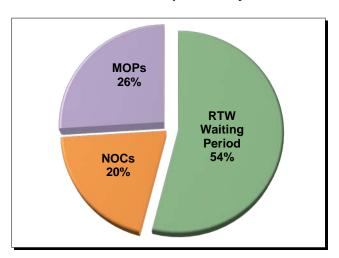
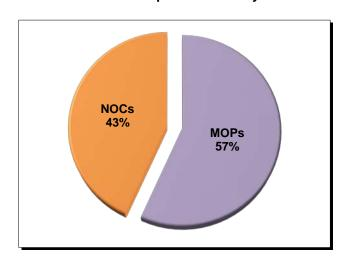
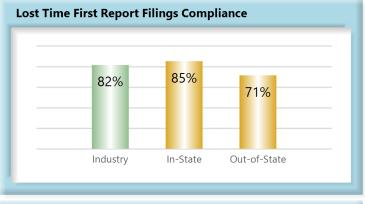


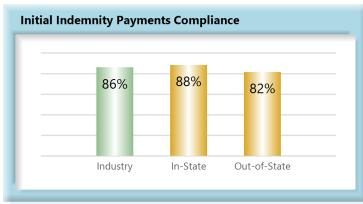
Chart 17 Claims for Compensation Analysis

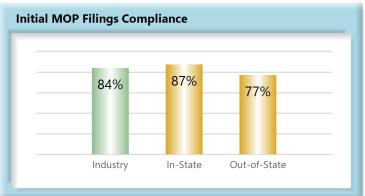


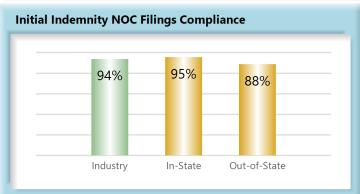
In-State vs. Out-of-State Comparisons

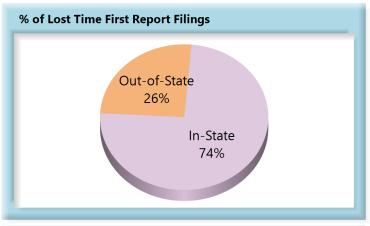
As can be seen in the charts below, In-State insurers out-perform their Out-of-State counterparts in all four benchmarks. In-State insurers also make up roughly two-thirds of all filings.

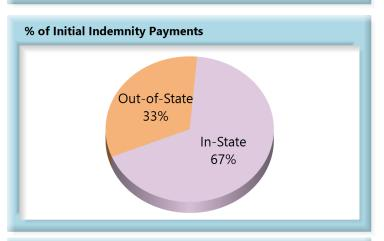


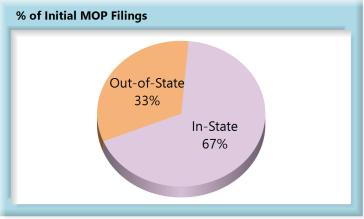


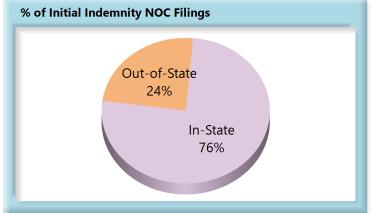




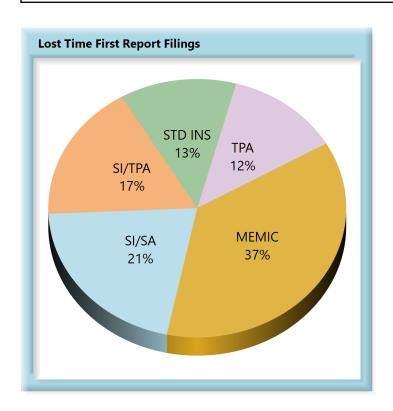


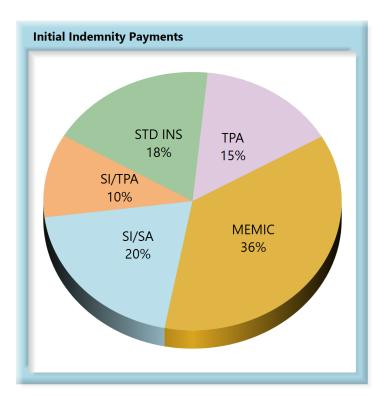


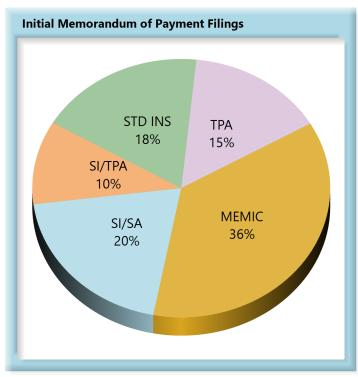


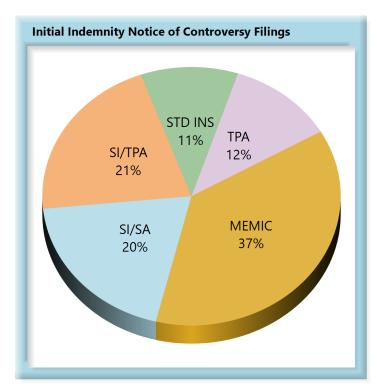


Volume by Type of Insurer









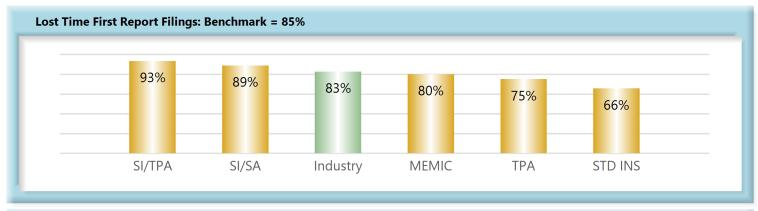
KEY: SI/SA Self-Insured, Self-Administered Employer

SI/TPA Self-Insured, TPA-Administered Employer

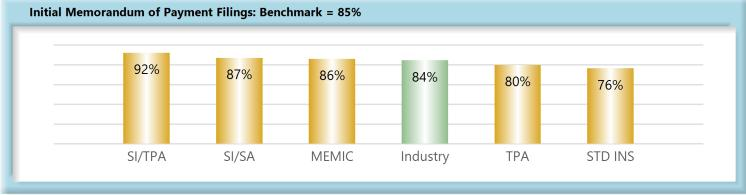
STD INS Standard Insurer (excluding MEMIC), Self-Administered

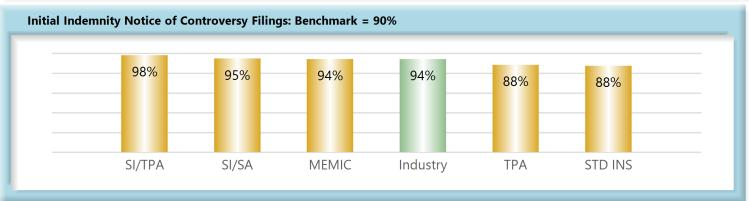
TPA Standard Insurer (excluding MEMIC), TPA-Administered

Compliance by Type of Insurer









KEY: SI/SA Self-Insured, Self-Administered Employer

SI/TPA Self-Insured, TPA-Administered Employer

STD INS Standard Insurer (excluding MEMIC), Self-Administered

TPA Standard Insurer (excluding MEMIC), TPA-Administered

ENTITY OVERVIEW

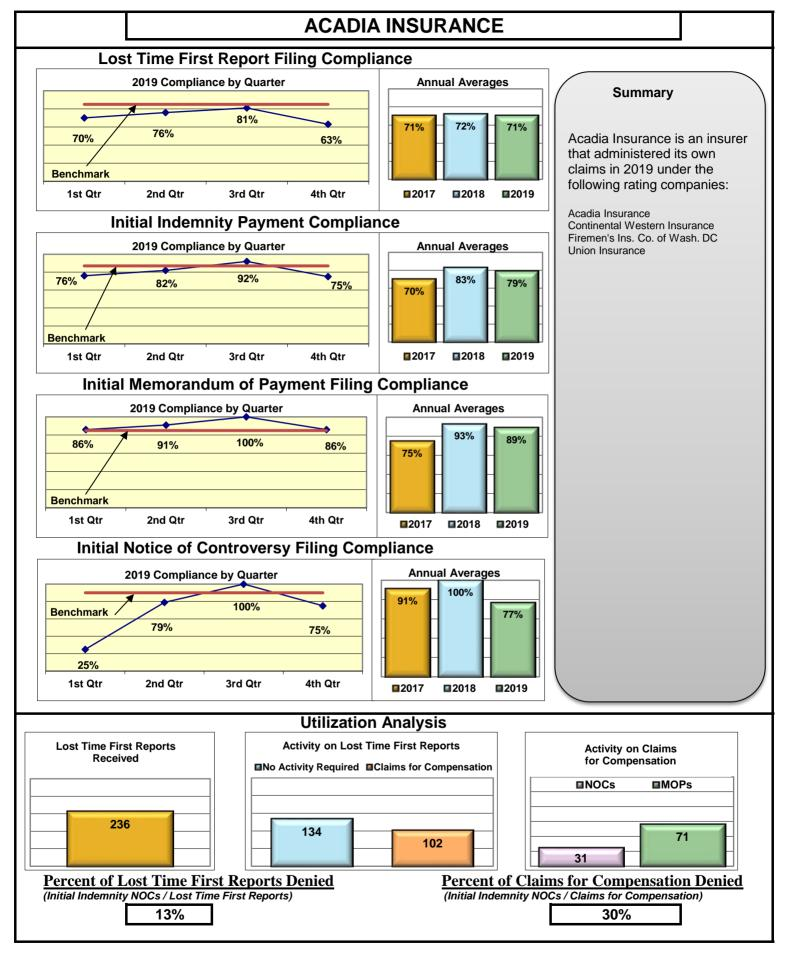
	FROI	PAY	MOP	NOC
Insurance Group	Compliance Benchmark: 85%	Compliance Benchmark: 87%	Compliance Benchmark: 85%	Compliance Benchmark: 90%
	0070	01 70	0370	30 /0
ACADIA INSURANCE	71%	79%	89%	77%
ACCIDENT FUND INSURANCE*	20%	50%	25%	No filings
AIG INSURANCE	82%	80%	87%	90%
AIM MUTUAL*	40%	100%	100%	100%
ALTERNATIVE SERVICE CONCEPTS LLC*	67%	100%	0%	No filings
AMTRUST INSURANCE	51%	83%	78%	83%
ARCH INSURANCE	63%	63%	61%	56%
ARROW MUTUAL INSURANCE*	0%	No filings	No filings	No filings
BATH IRON WORKS	96%	94%	94%	100%
BERKSHIRE HATHAWAY INSURANCE*	0%	80%	0%	No filings
BROADSPIRE SERVICES	75%	90%	85%	92%
BROTHERHOOD MUTUAL INSURANCE COMPANY*	0%	100%	100%	No filings
CANNON COCHRAN MANAGEMENT SERVICES	89%	87%	86%	96%
CHEROKEE INSURANCE*	50%	100%	0%	No filings
CHESTERFIELD SERVICES*	0%	100%	50%	No filings
CHUBB INSURANCE	75%	84%	84%	92%
CIANBRO CORPORATION*	100%	100%	100%	100%
CINCINNATI INSURANCE*	No filings	100%	0%	No filings
CNA INSURANCE	33%	83%	33%	100%
CONSTITUTION STATE SERVICES	53%	93%	79%	83%
CONTINENTAL INDEMNITY*	100%	100%	100%	No filings
CORVEL ENTERPRISE COMP	33%	42%	37%	45%
COTTINGHAM & BUTLER CLAIMS SERVICES	56%	35%	41%	75%
CROSS INSURANCE	95%	95%	95%	100%
EASTERN ALLIANCE INSURANCE	73%	93%	92%	100%
ELECTRIC INSURANCE	92%	100%	100%	100%
EMPLOYERS HOLDING INSURANCE*	40%	100%	100%	100%
ESIS	55%	63%	71%	85%
EVEREST REINS HOLDINGS GROUP*	50%	100%	0%	No filings
FAIRFAX FINANCIAL GROUP*	60%	0%	0%	100%
FEDERATED MUTUAL INSURANCE	74%	64%	14%	100%
FRANKENMUTH INSURANCE*	100%	No filings	No filings	100%
FUTURECOMP	97%	87%	90%	98%
GALLAGHER BASSETT SERVICES	70%	79%	80%	78%
GREAT AMERICAN INSURANCE*	20%	50%	0%	No filings
GREAT FALLS INSURANCE*	80%	100%	100%	100%
GREAT WEST INSURANCE*	0%	100%	67%	No filings
GUARD INSURANCE	55%	79%	71%	0%
HANNAFORD BROTHERS	62%	56%	54%	73%
HANOVER INSURANCE	59%	67%	63%	86%
HARTFORD INSURANCE	75%	88%	83%	83%

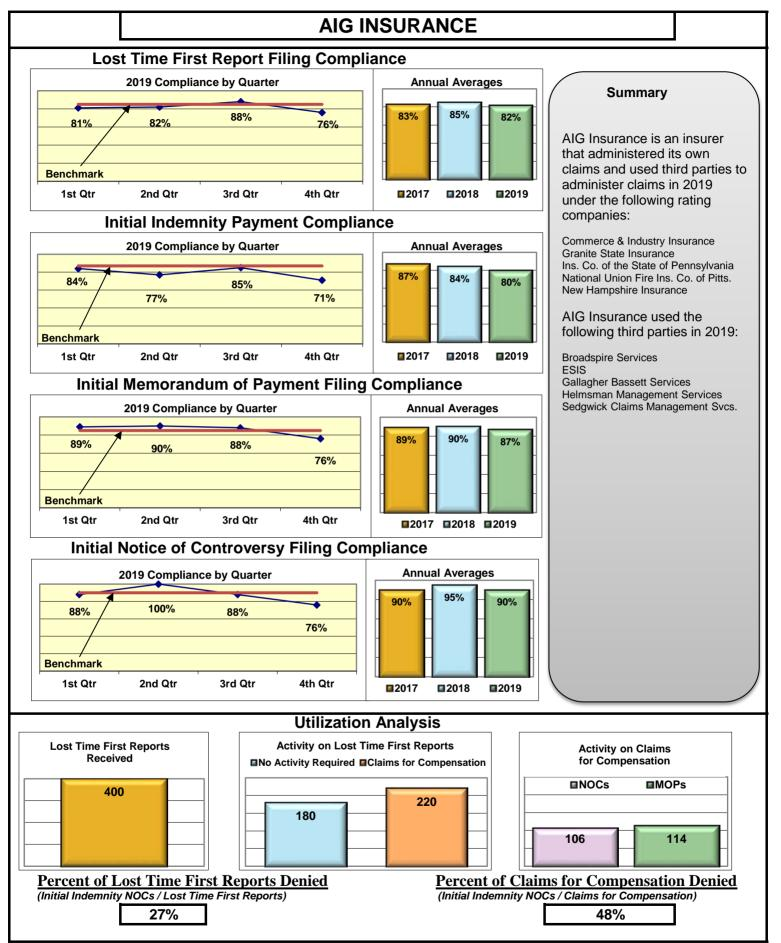
^{*}No compliance chart in report

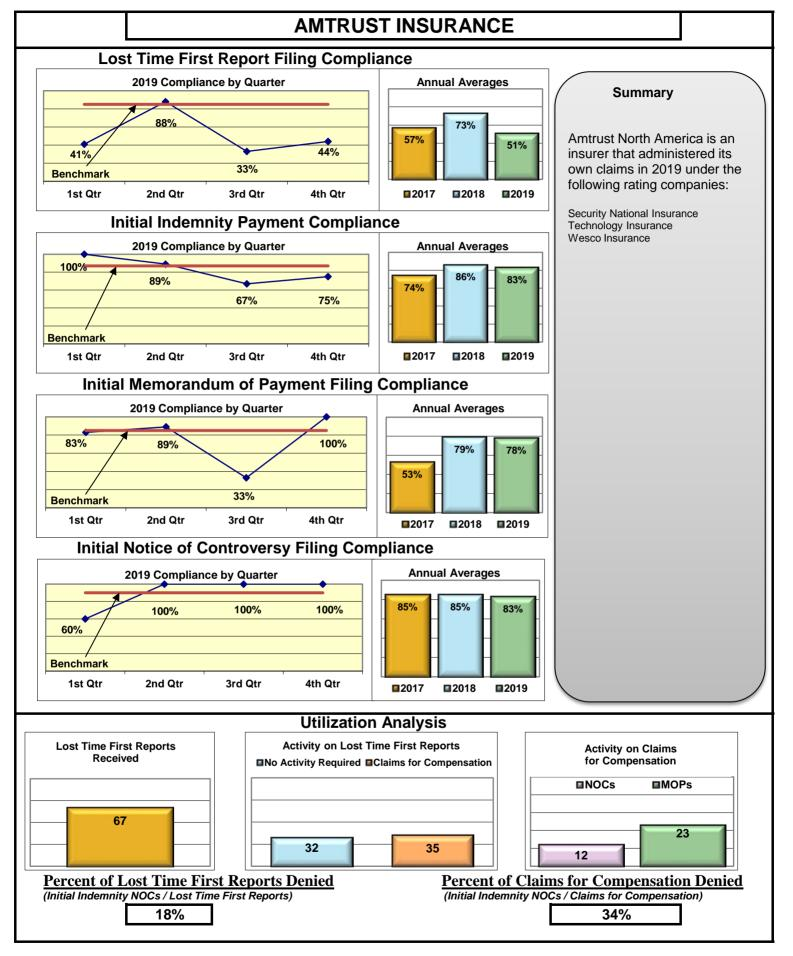
ENTITY OVERVIEW

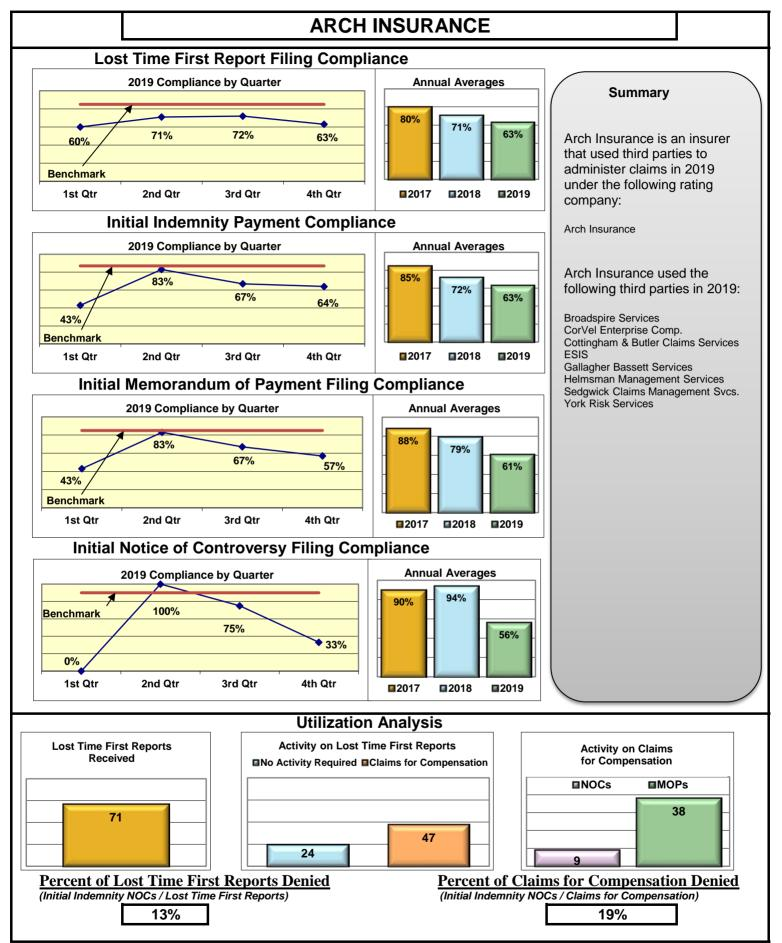
HELMSMAN MANAGEMENT SERVICES	50%	77%	69%	63%
LIBERTY MUTUAL INSURANCE	68%	80%	81%	86%
MAINE AUTOMOBILE DEALERS ASSOCIATION	87%	76%	83%	83%
MAINE EMPLOYERS' MUTUAL INSURANCE	80%	89%	86%	94%
MAINE HEALTHCARE ASSOCIATION	85%	69%	69%	100%
MAINE MOTOR TRANSPORT ASSOCIATION	94%	100%	100%	100%
MAINE MUNICIPAL ASSOCIATION	95%	94%	95%	98%
MAINE SCHOOL MANAGEMENT ASSOCIATION	93%	92%	93%	95%
MITSUI SUMITOMO INS CO OF AMERICA*	100%	50%	50%	No filings
NATIONAL INTERSTATE INSURANCE*	100%	100%	100%	No filings
NATIONAL LIABILITY & FIRE INSURANCE*	0%	100%	100%	No filings
NATIONWIDE INSURANCE*	0%	0%	0%	No filings
NEXT LEVEL ADMINISTRATORS LLC*	50%	100%	0%	No filings
NGM INSURANCE*	0%	0%	100%	100%
OLD REPUBLIC INSURANCE	80%	86%	88%	95%
PENNSYLVANIA MFG ASSN	50%	61%	61%	71%
PROTECTIVE INSURANCE*	20%	0%	33%	0%
QBE INSURANCE GROUP	87%	100%	100%	100%
SAFETY NATIONAL CASUALTY CORP	72%	78%	78%	89%
SEDGWICK CLAIMS MANAGEMENT SERVICES	90%	93%	93%	98%
SENTRY INSURANCE	67%	94%	98%	100%
SOMPO JAPAN INSURANCE*	73%	100%	100%	No filings
STARR INDEMNITY INSURANCE	89%	83%	83%	75%
STATE OF MAINE WORKERS' COMPENSATION TRUST	91%	94%	96%	97%
SYNERNET	90%	95%	93%	97%
THE AMERICAN EQUITY UNDERWRITERS*	44%	No filings	No filings	No filings
TRAVELERS INSURANCE	53%	77%	50%	85%
TYSON FOODS INC*	67%	100%	67%	No filings
UTICA MUTUAL INSURANCE*	0%	33%	67%	No filings
VANLINER INSURANCE*	60%	67%	100%	No filings
WALMART CLAIMS SERVICES	89%	89%	76%	93%
XL INSURANCE	76%	72%	76%	91%
YORK RISK SERVICES	69%	71%	64%	0%
ZURICH INSURANCE	69%	85%	82%	85%

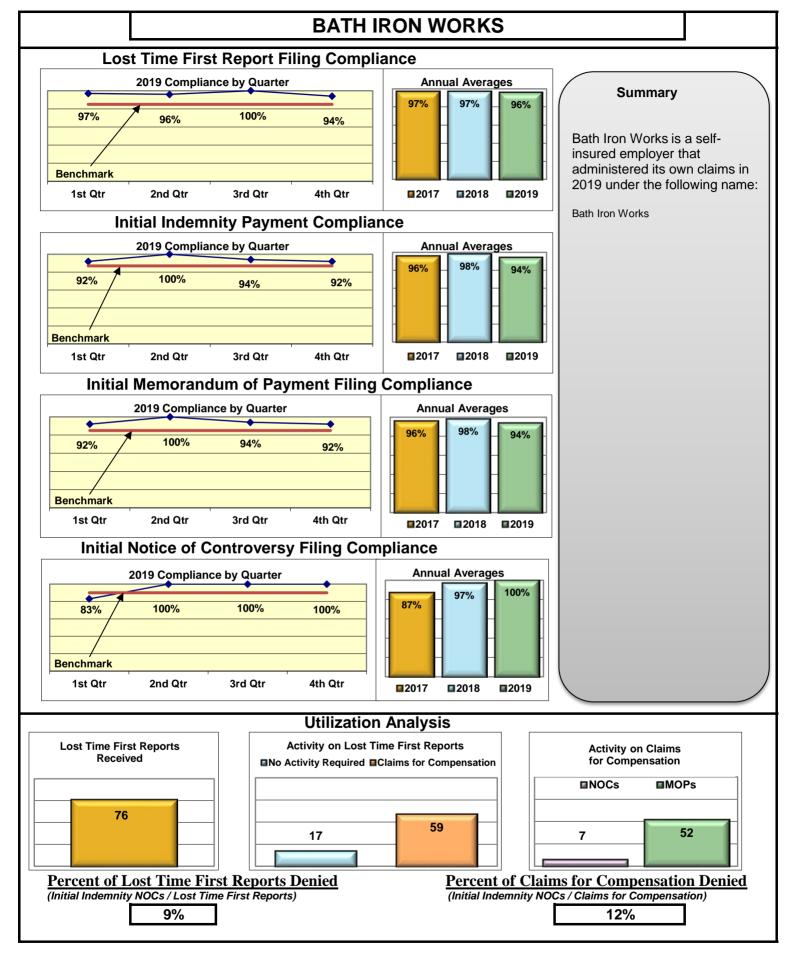
^{*} No compliance chart in report

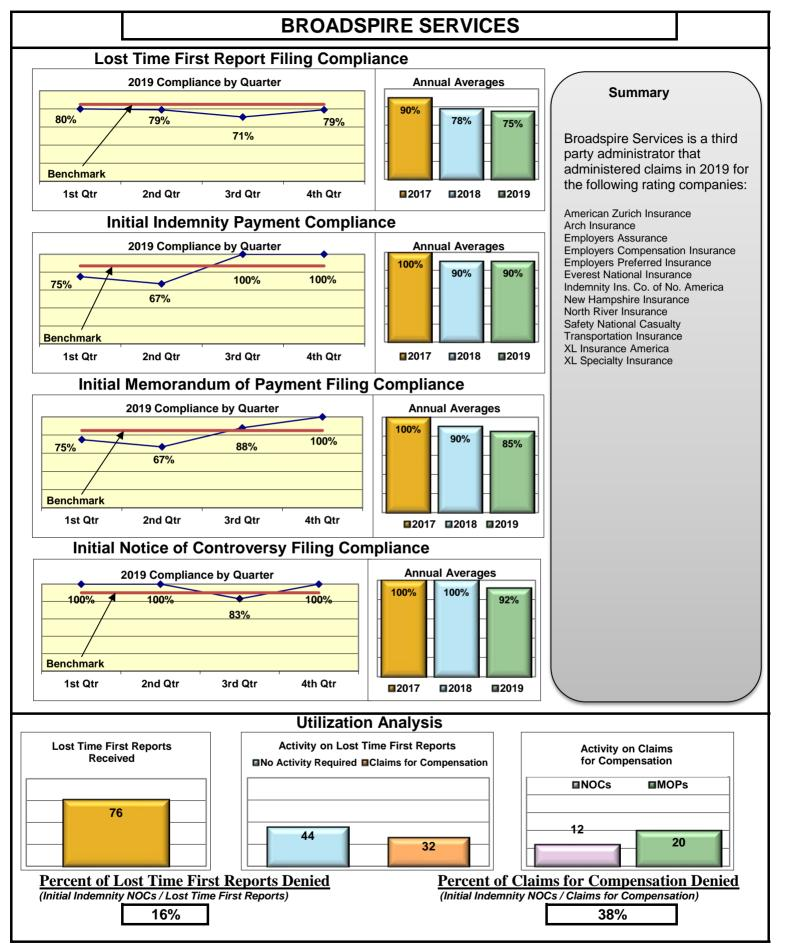


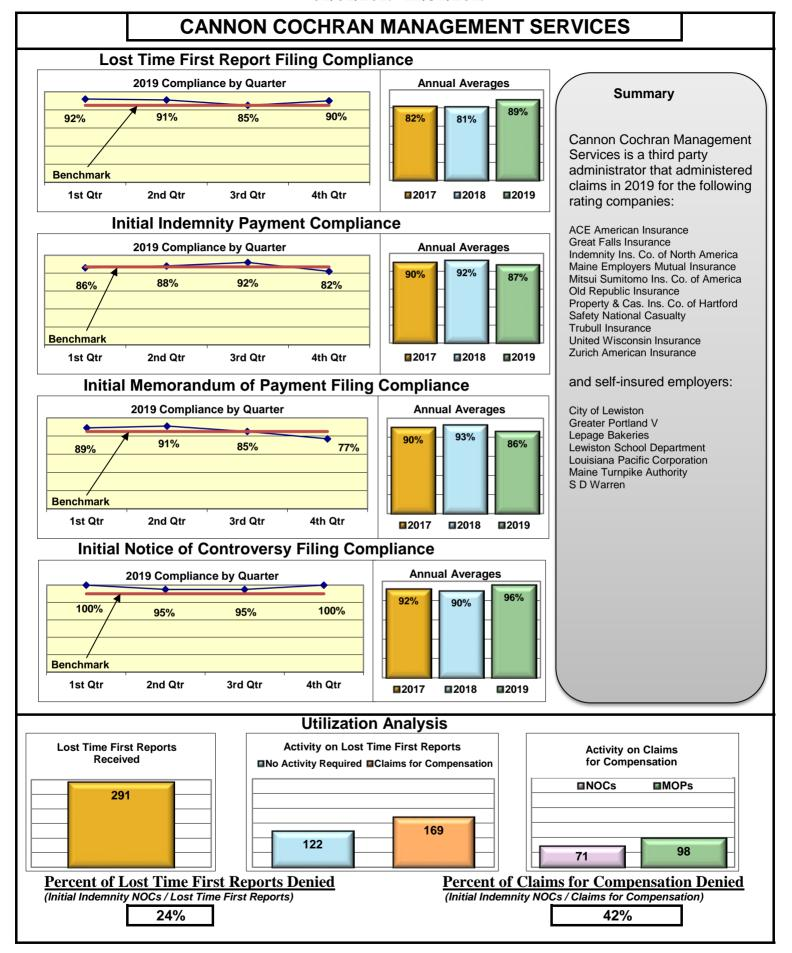


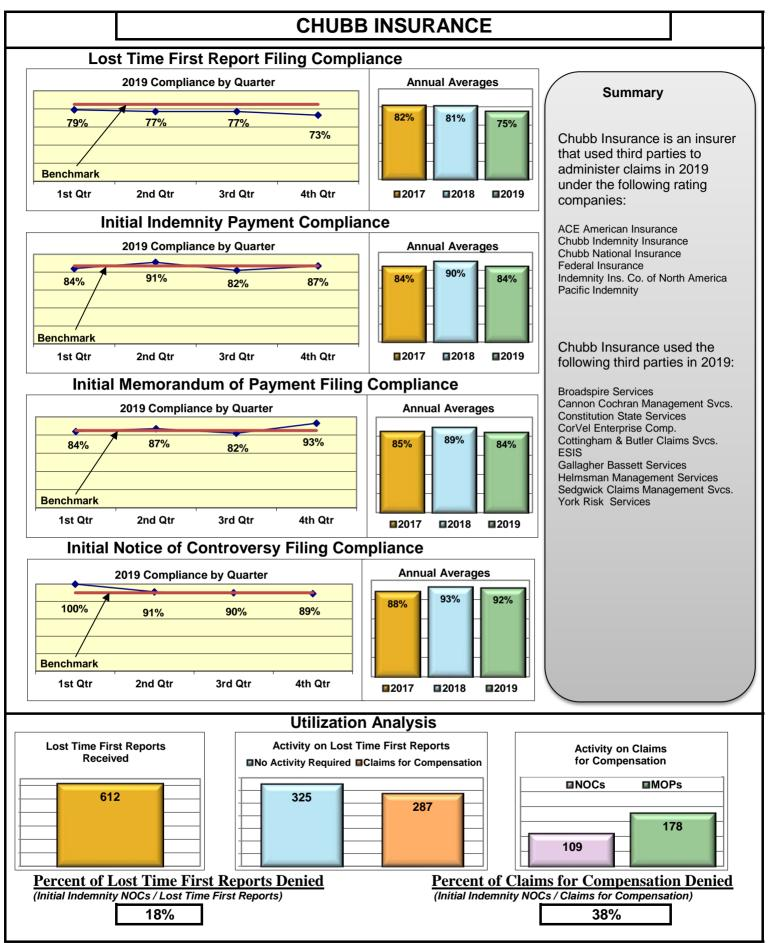


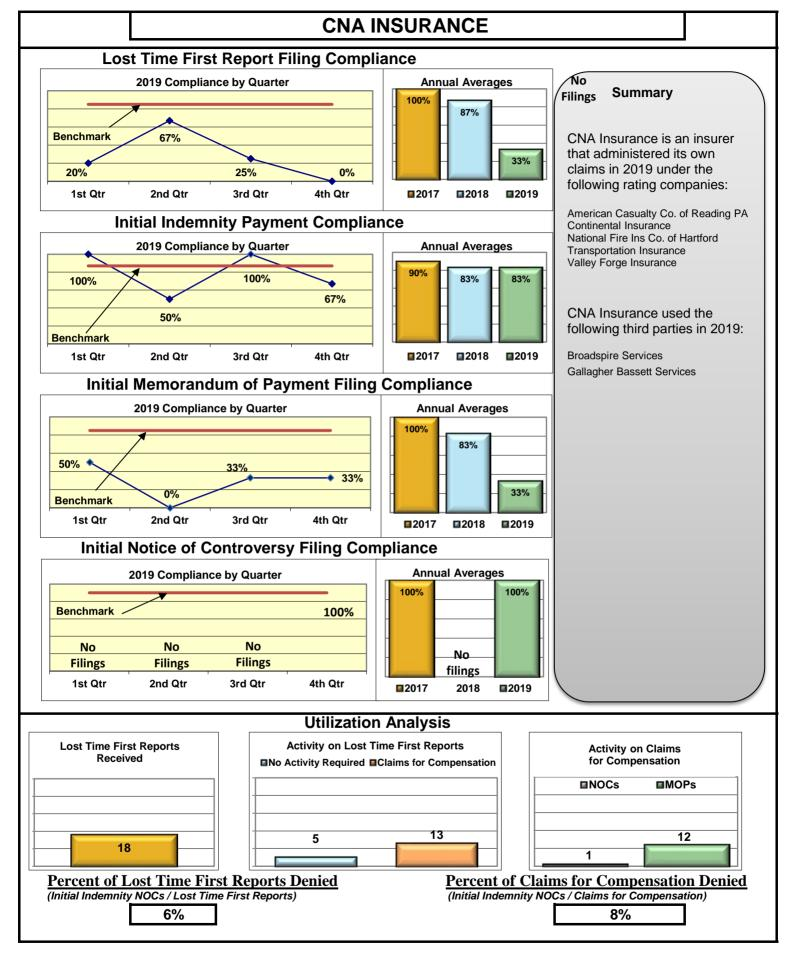


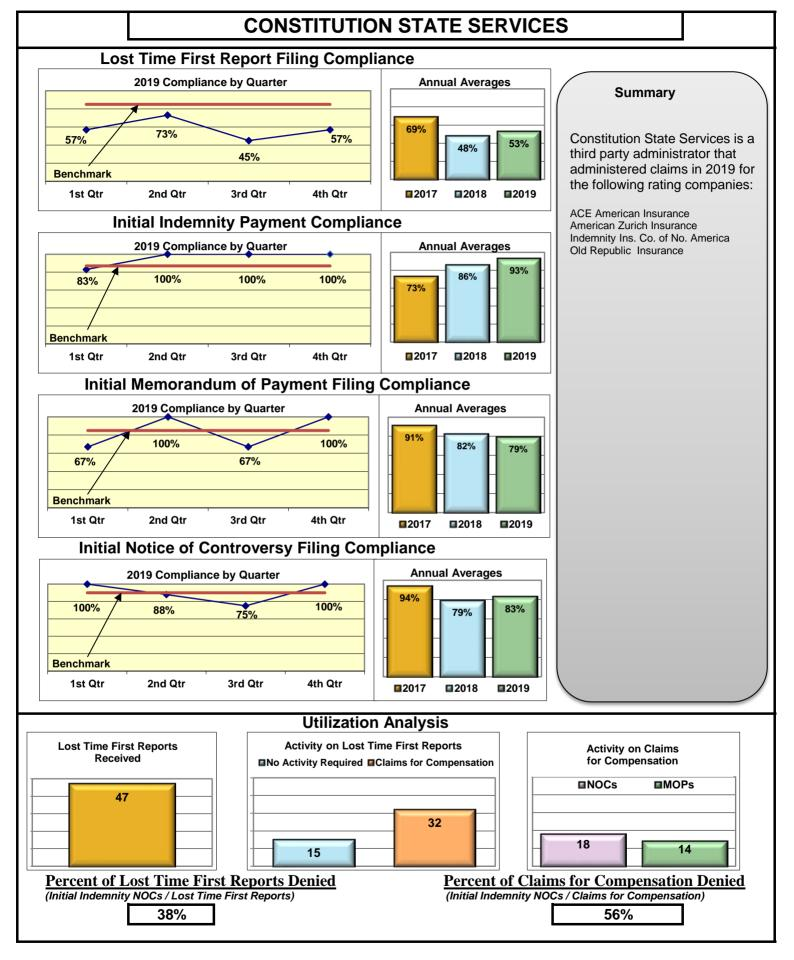


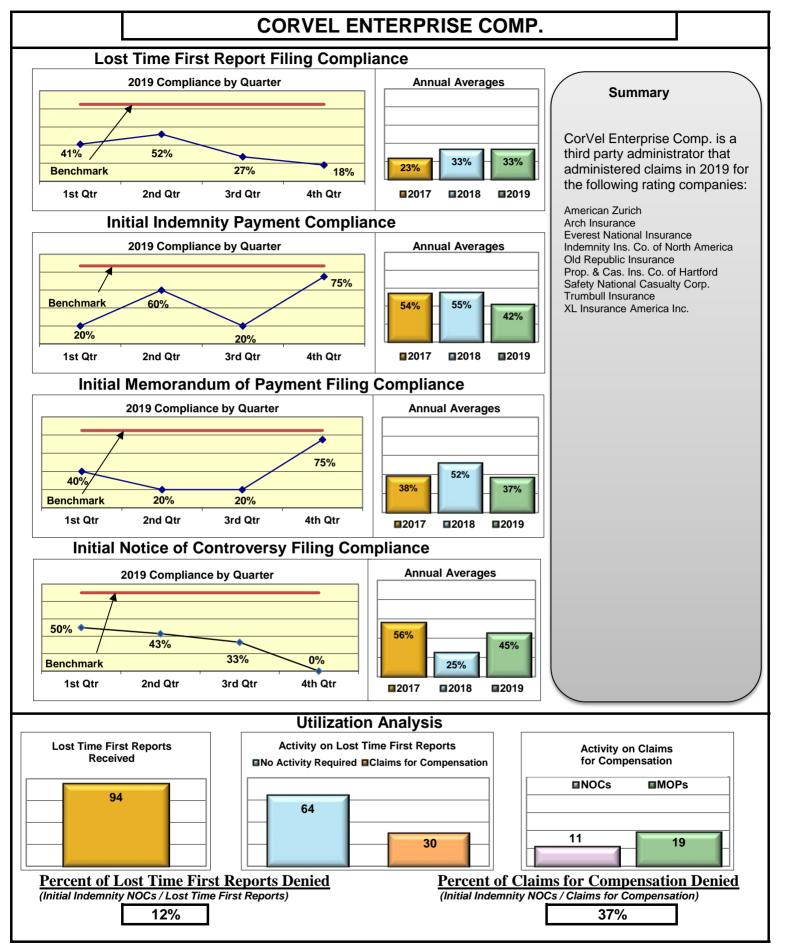


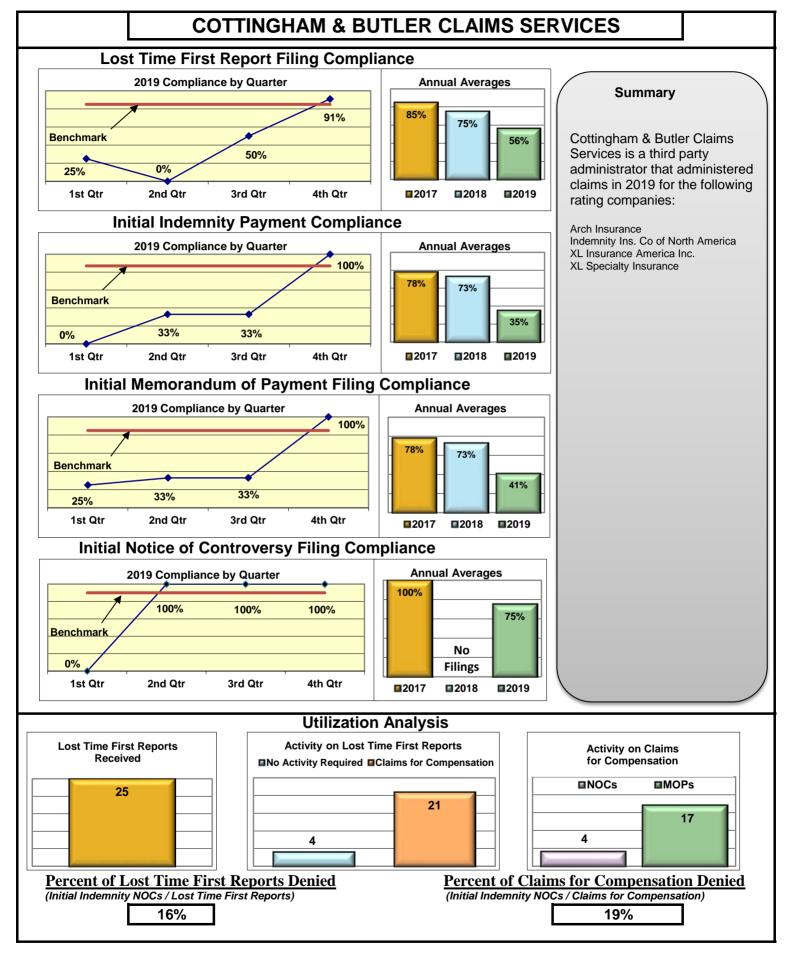


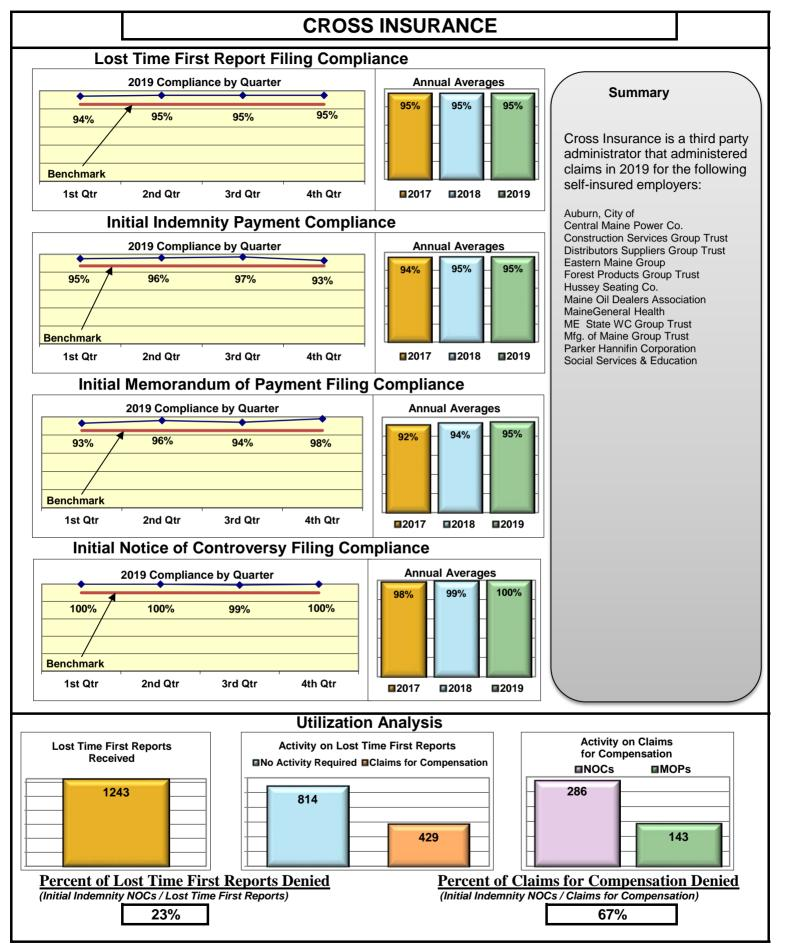


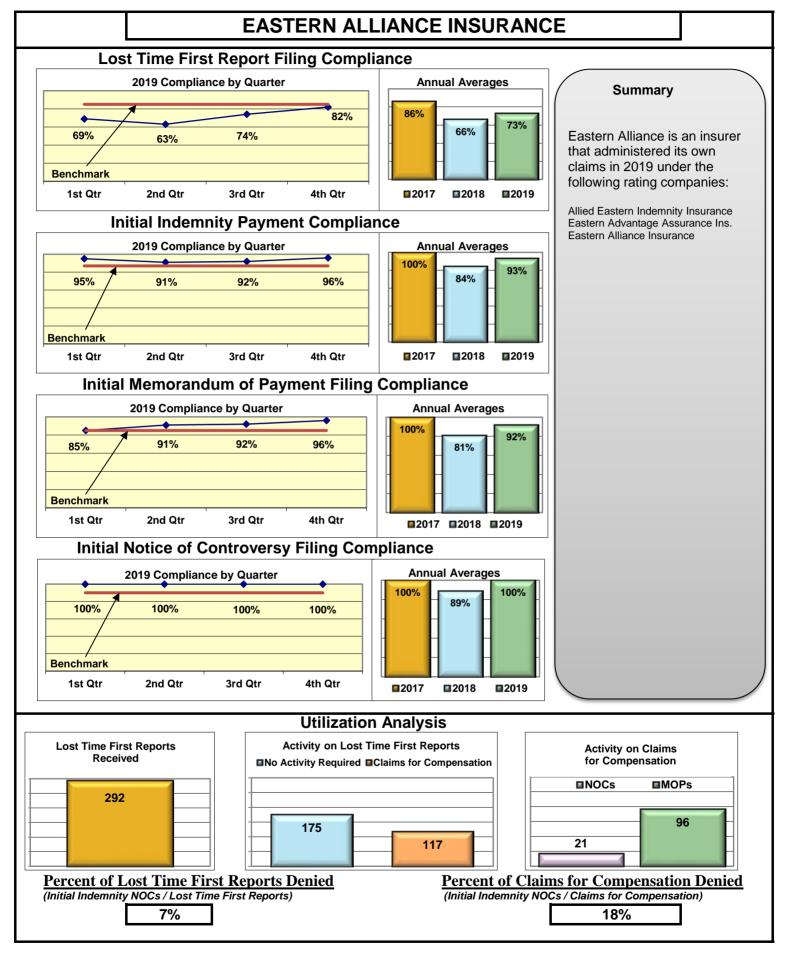


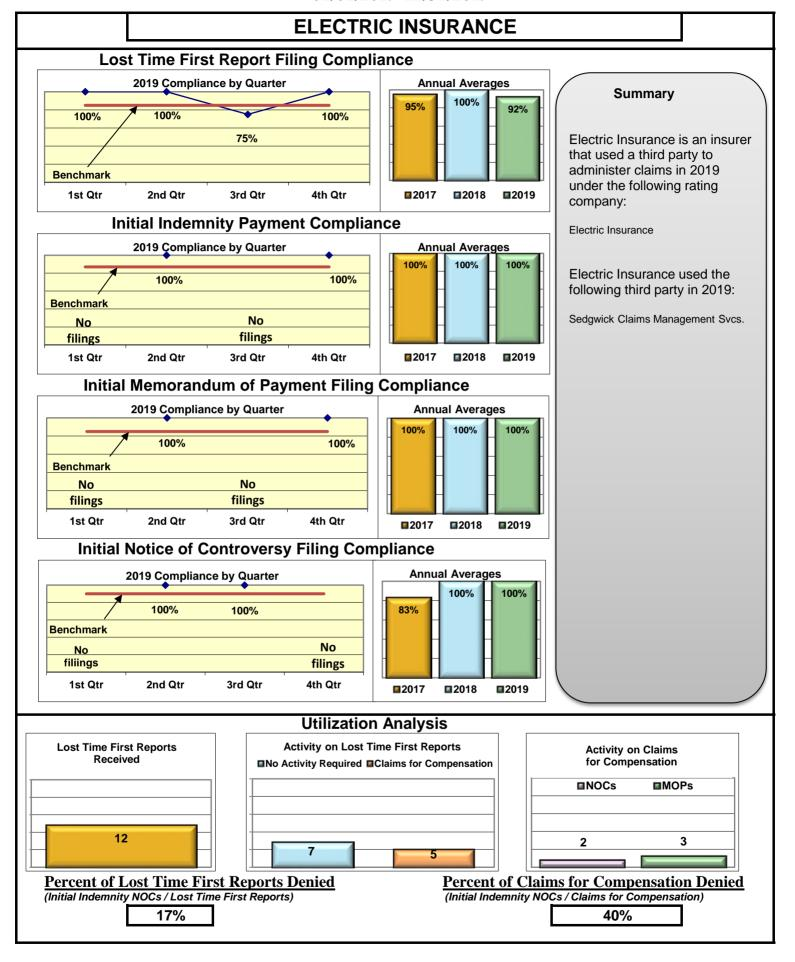


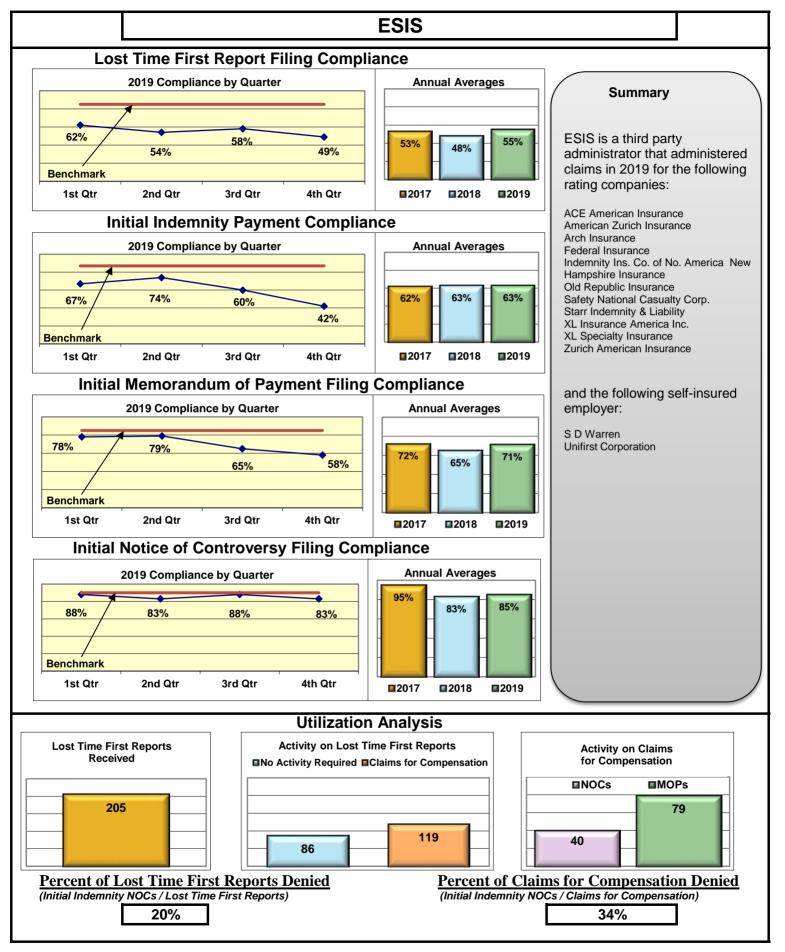


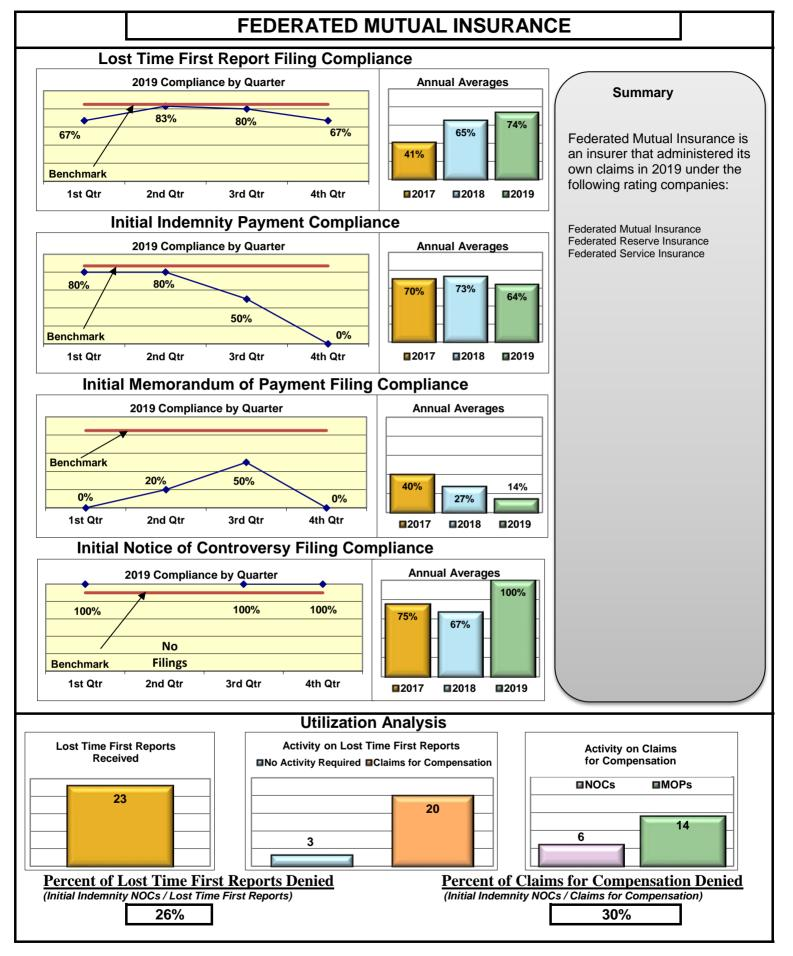


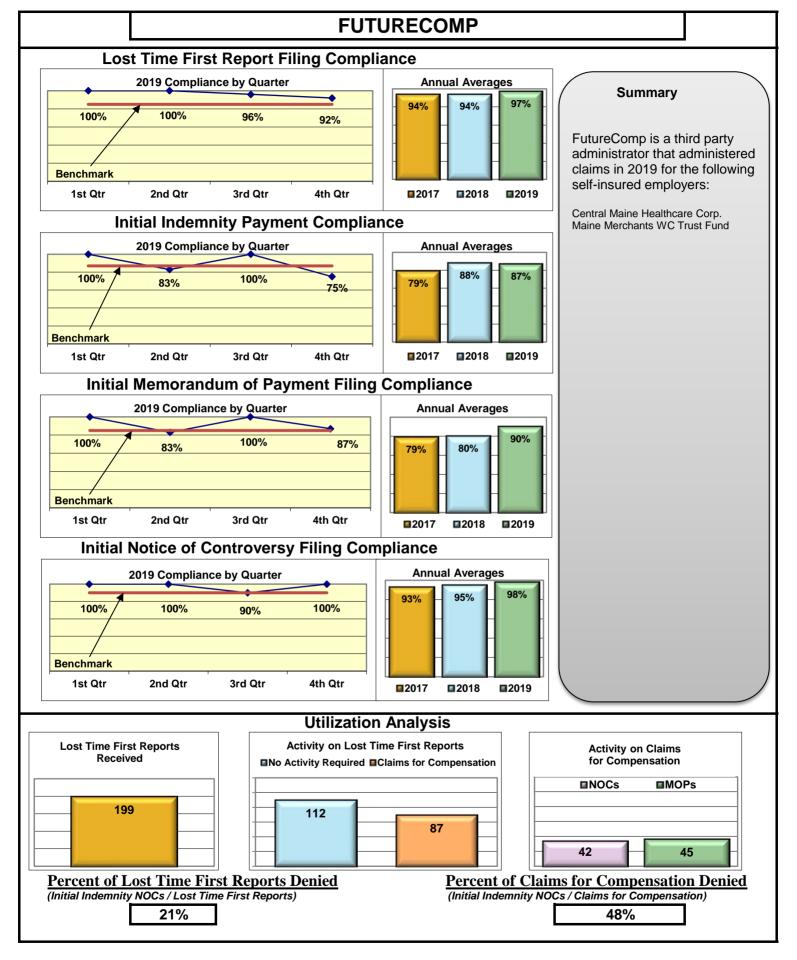


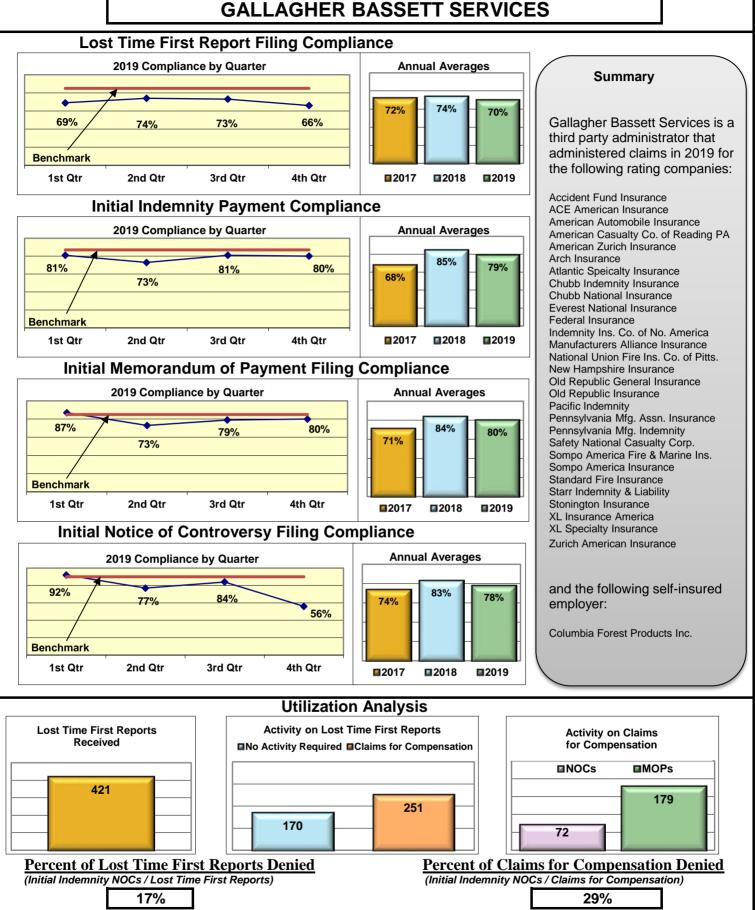


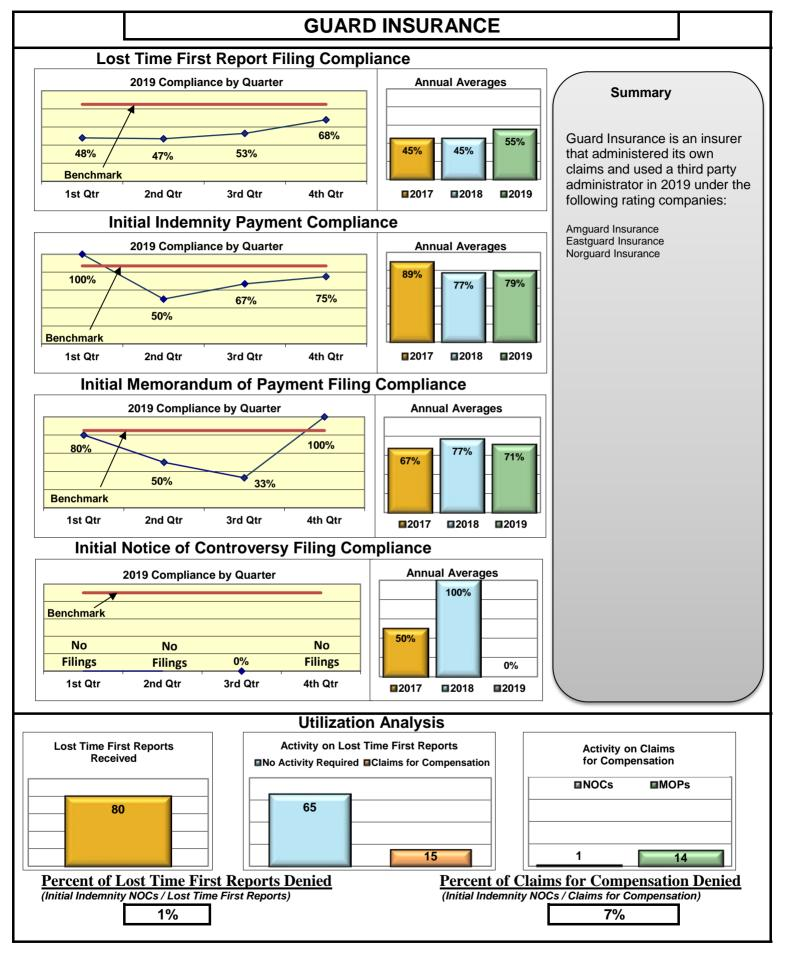


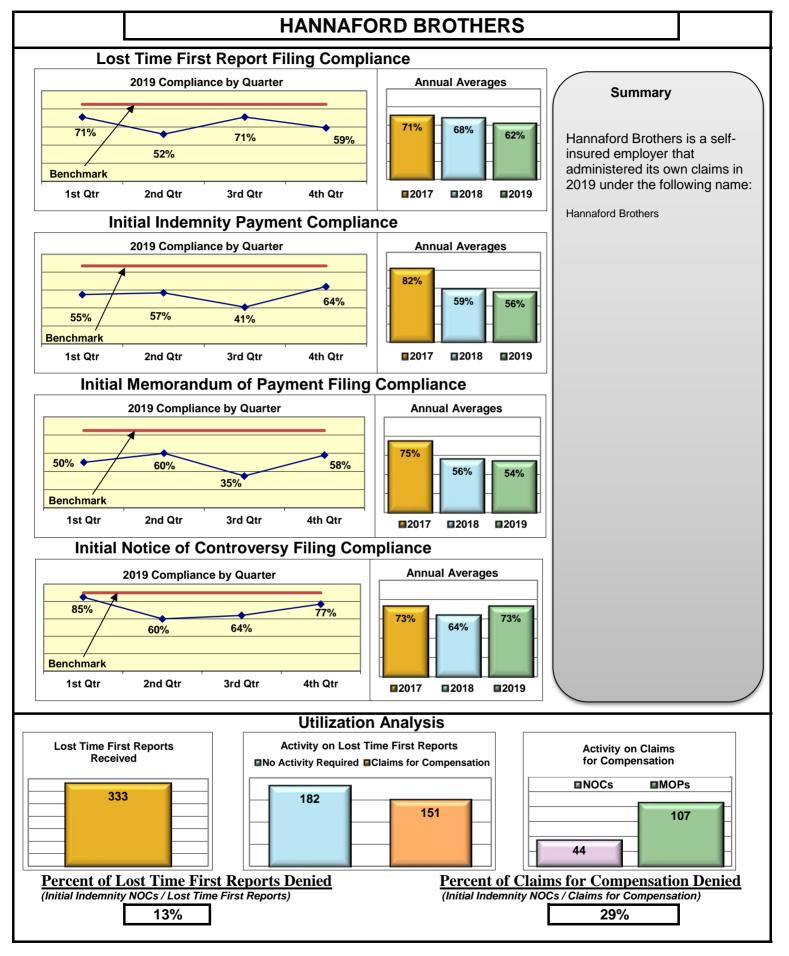


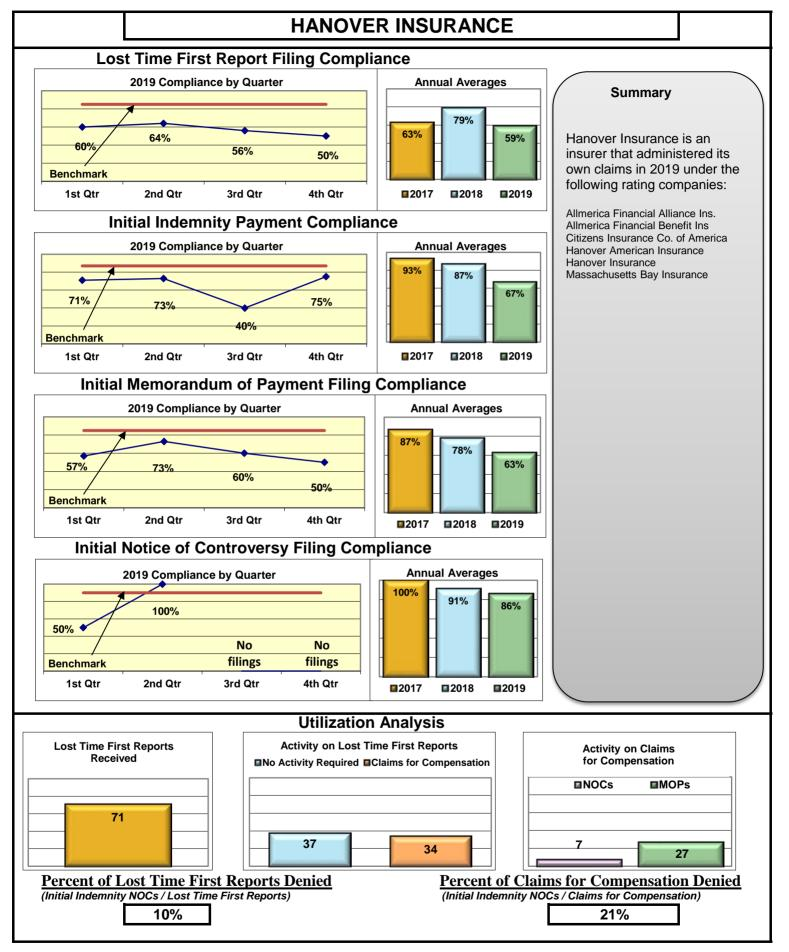


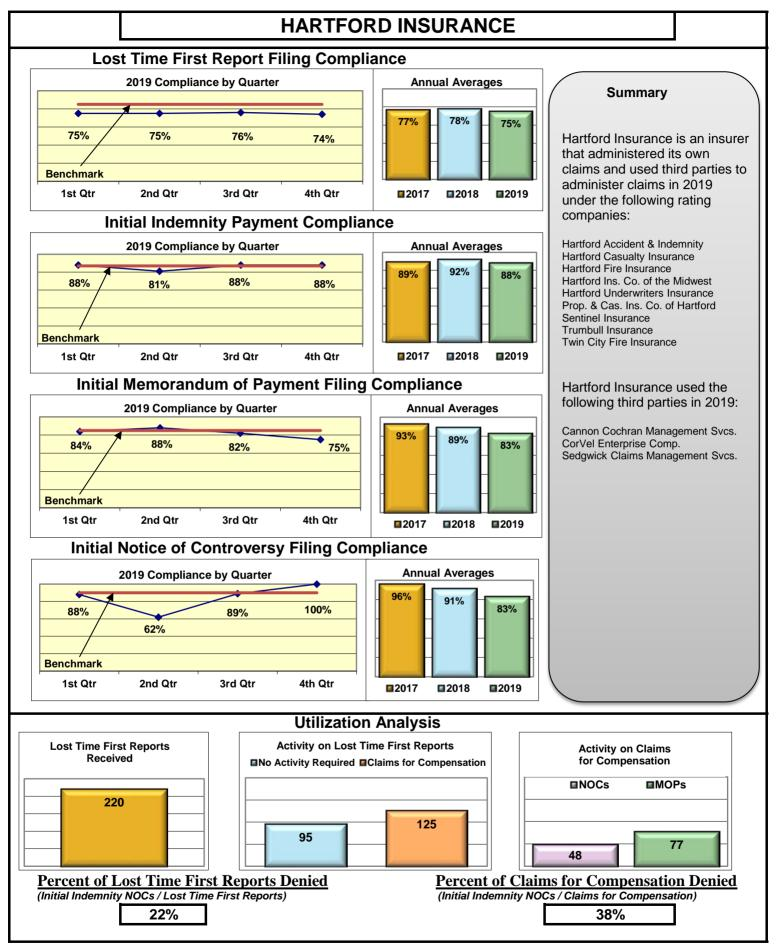


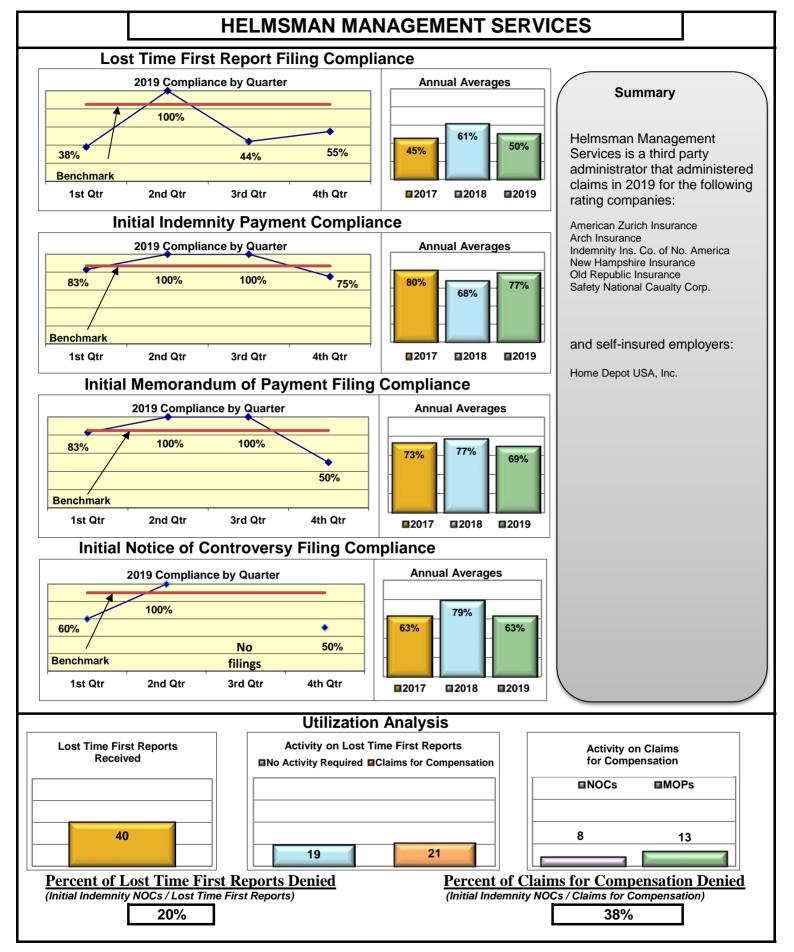


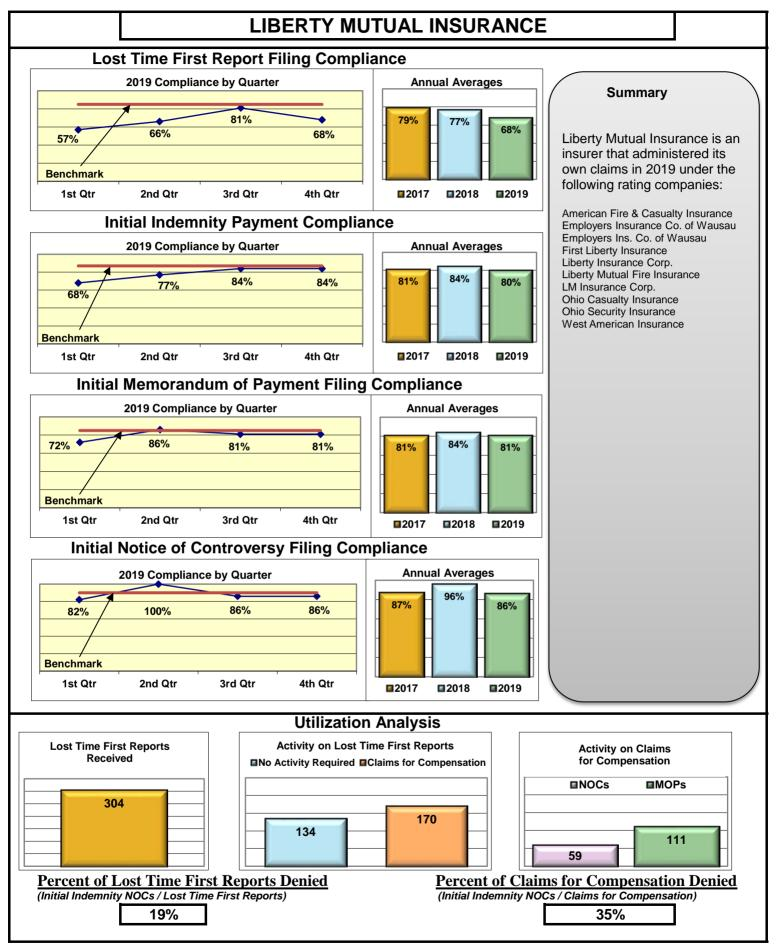


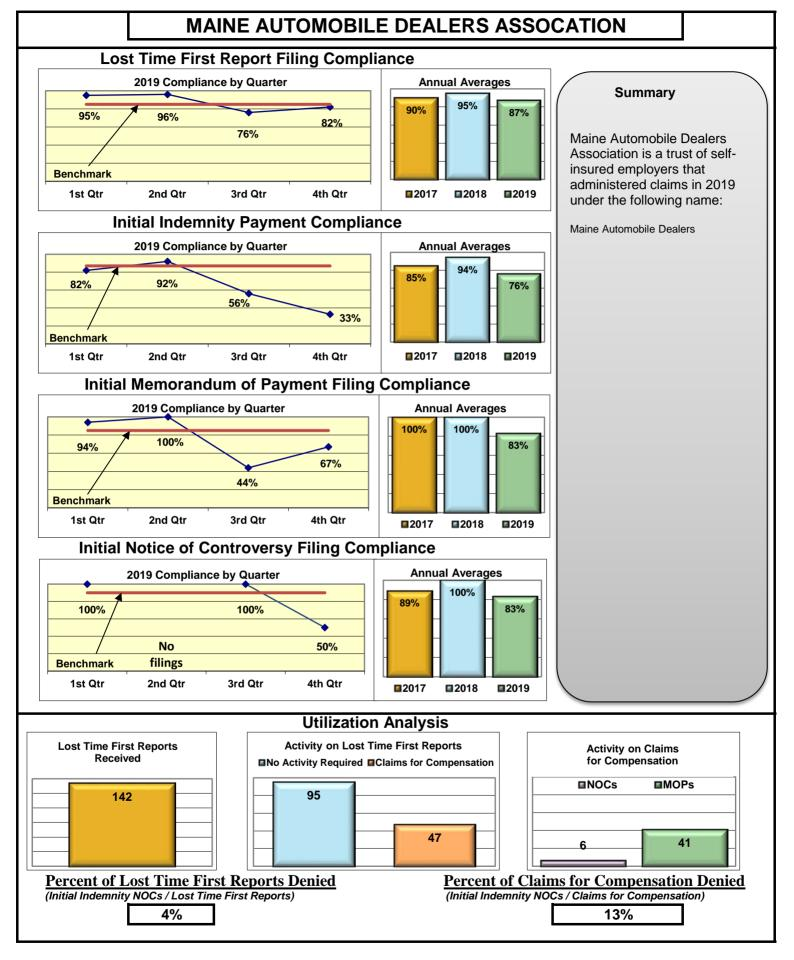


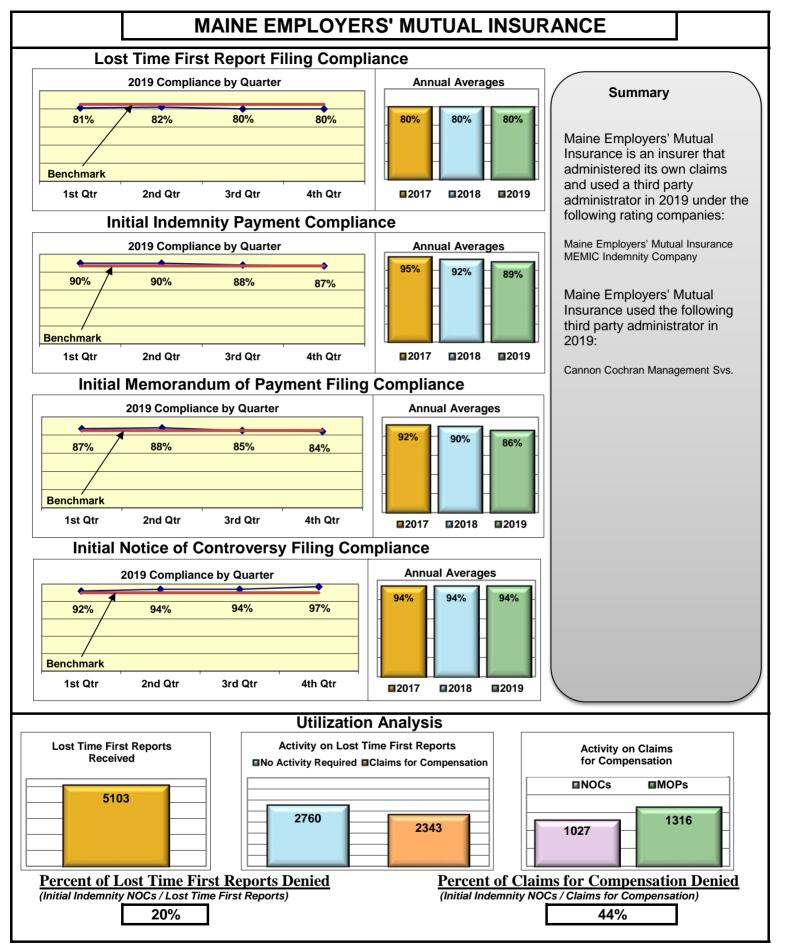


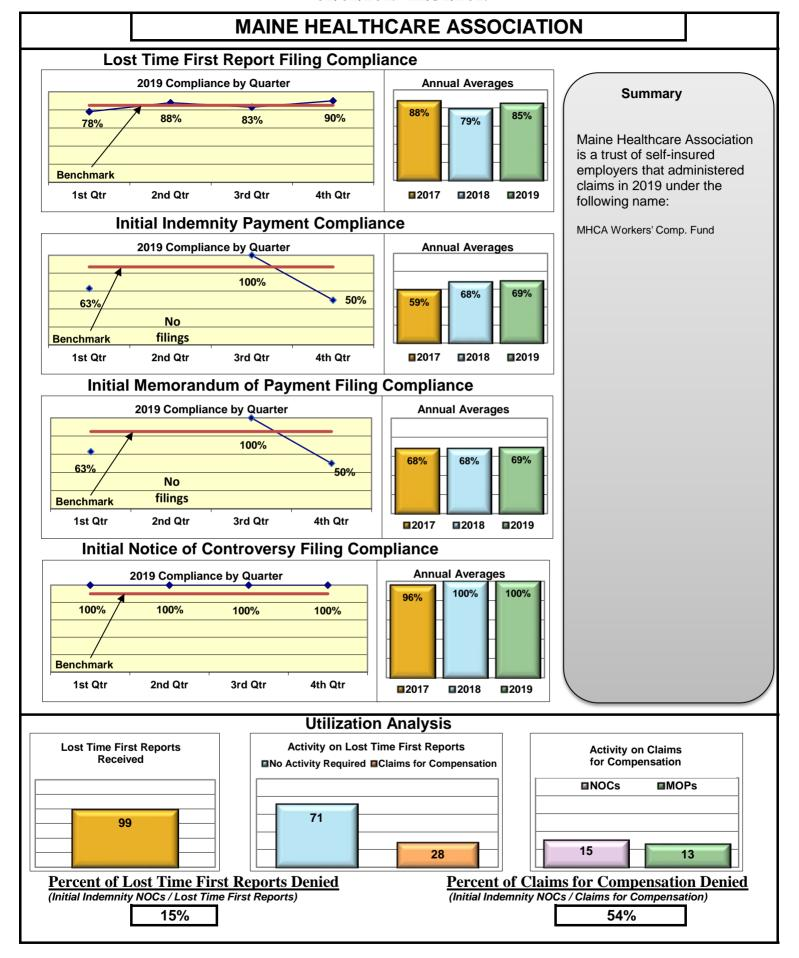


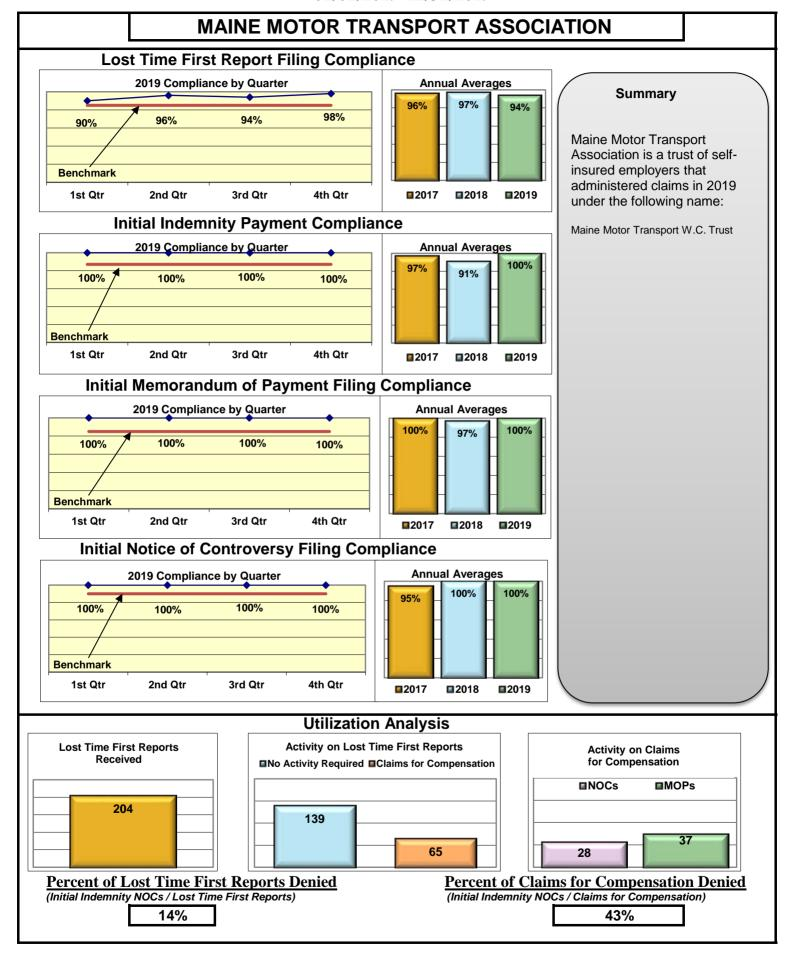


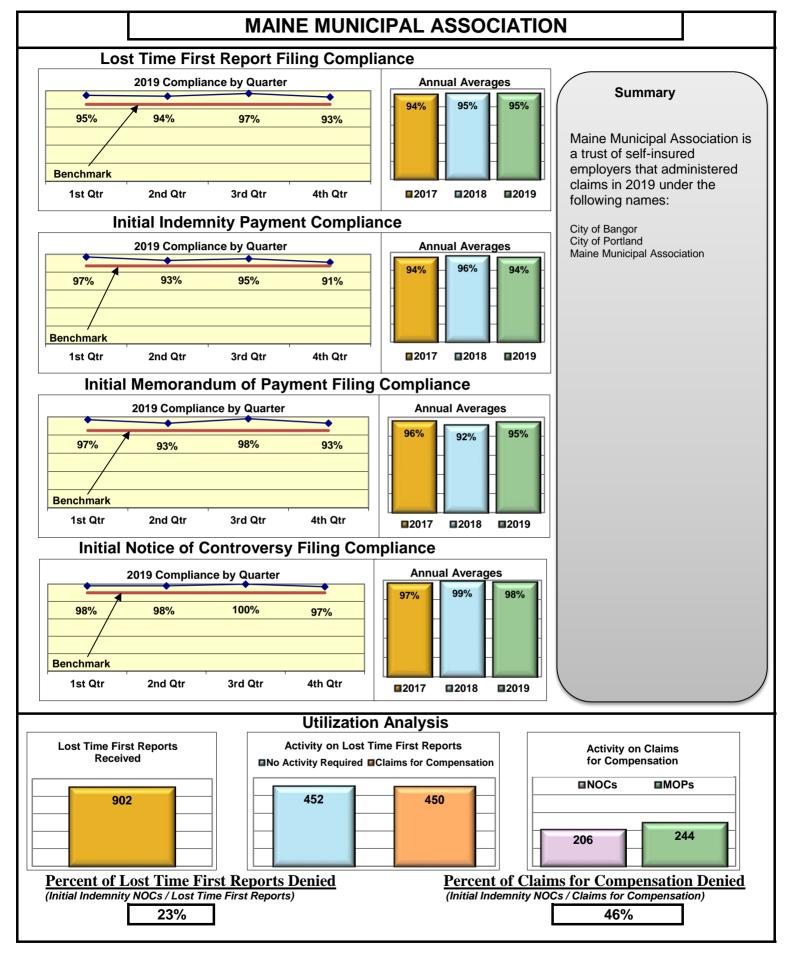


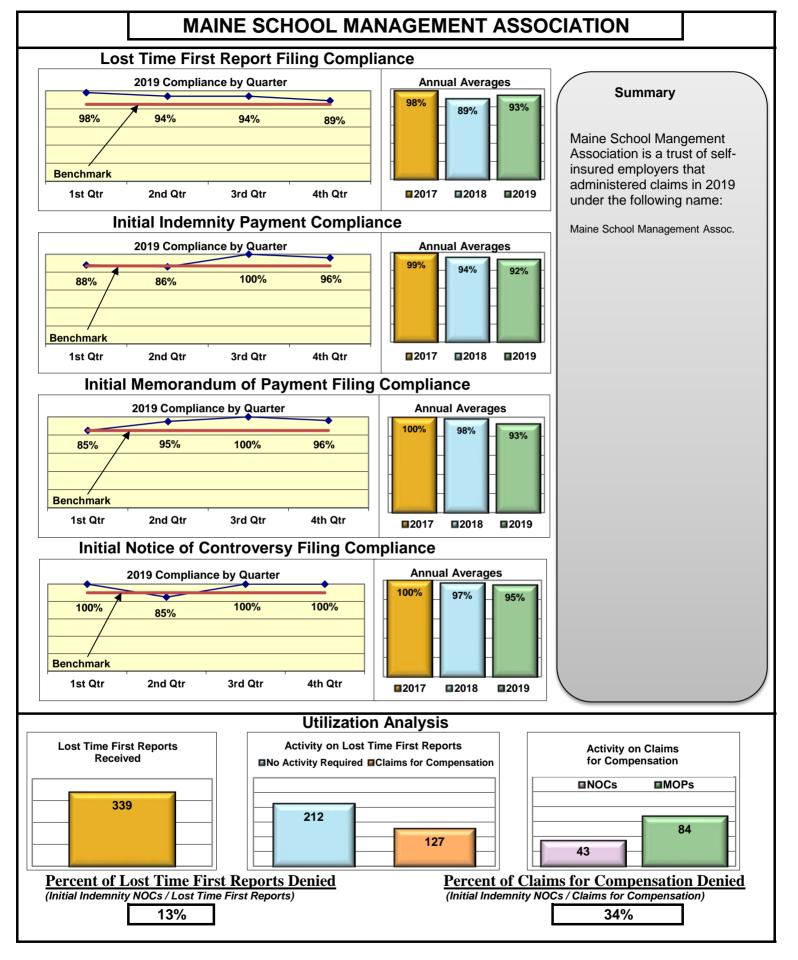


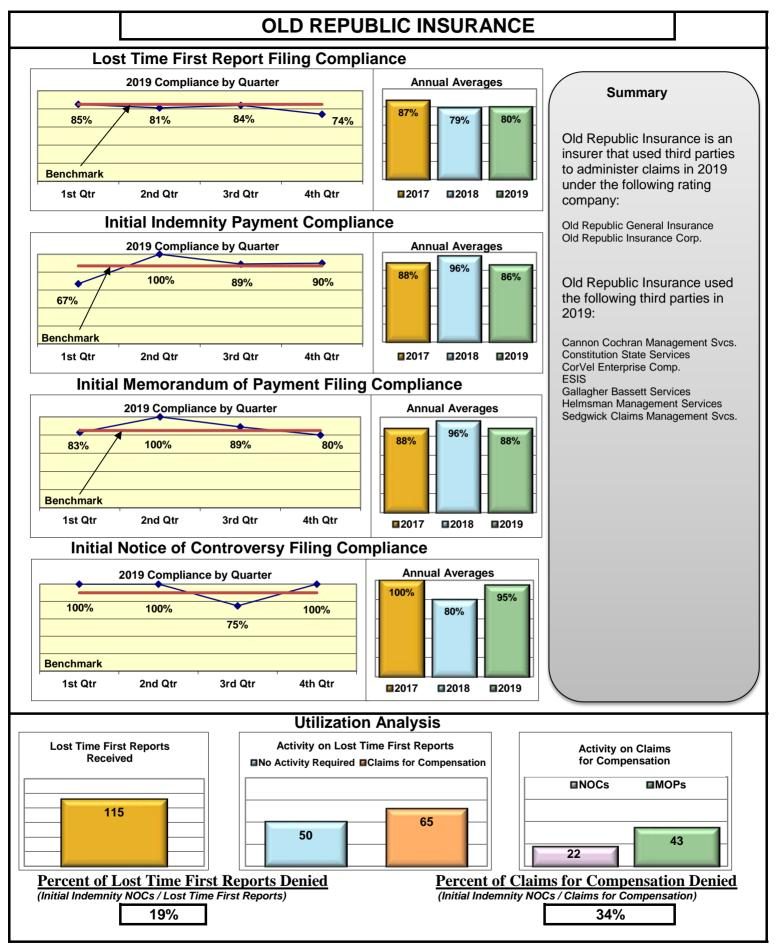


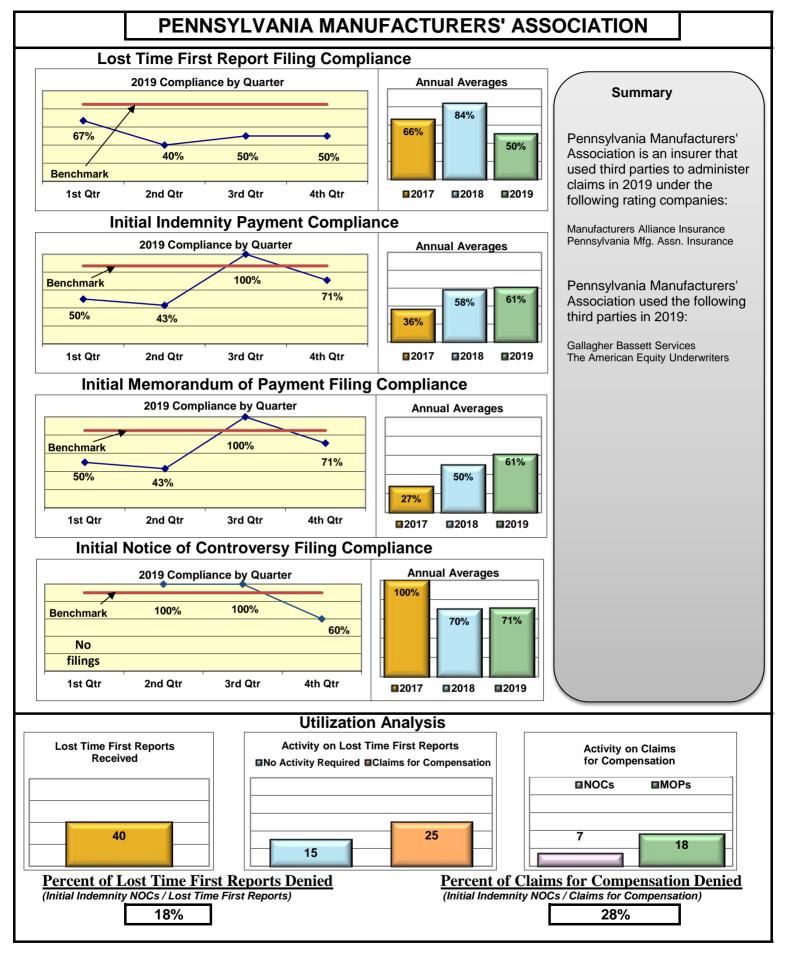


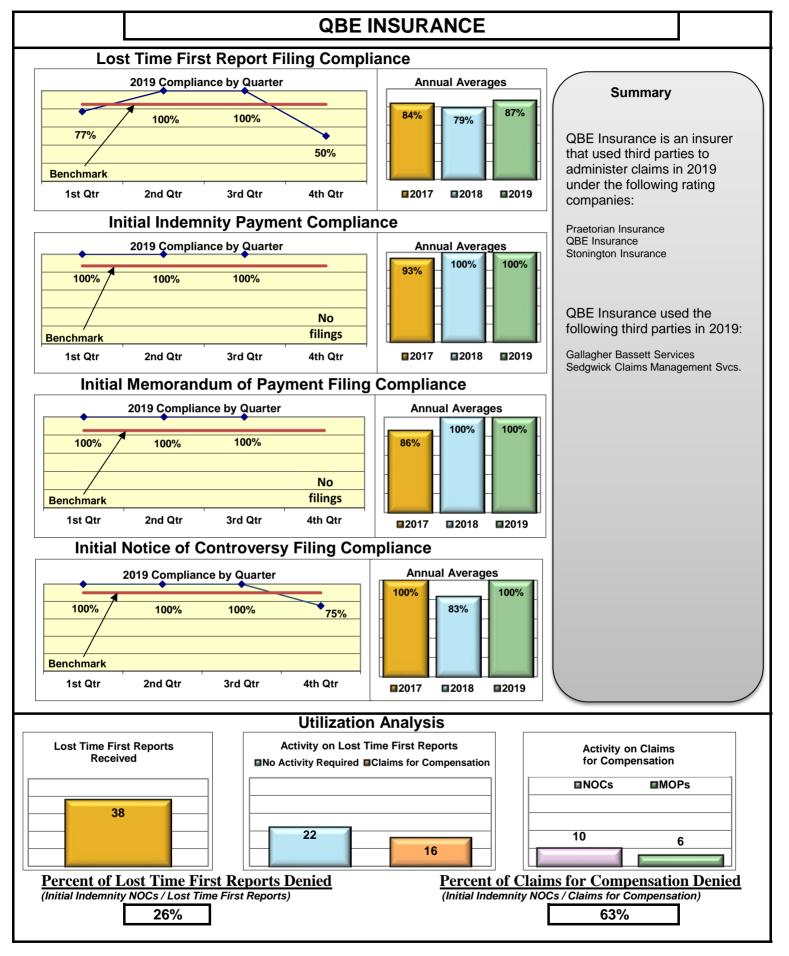


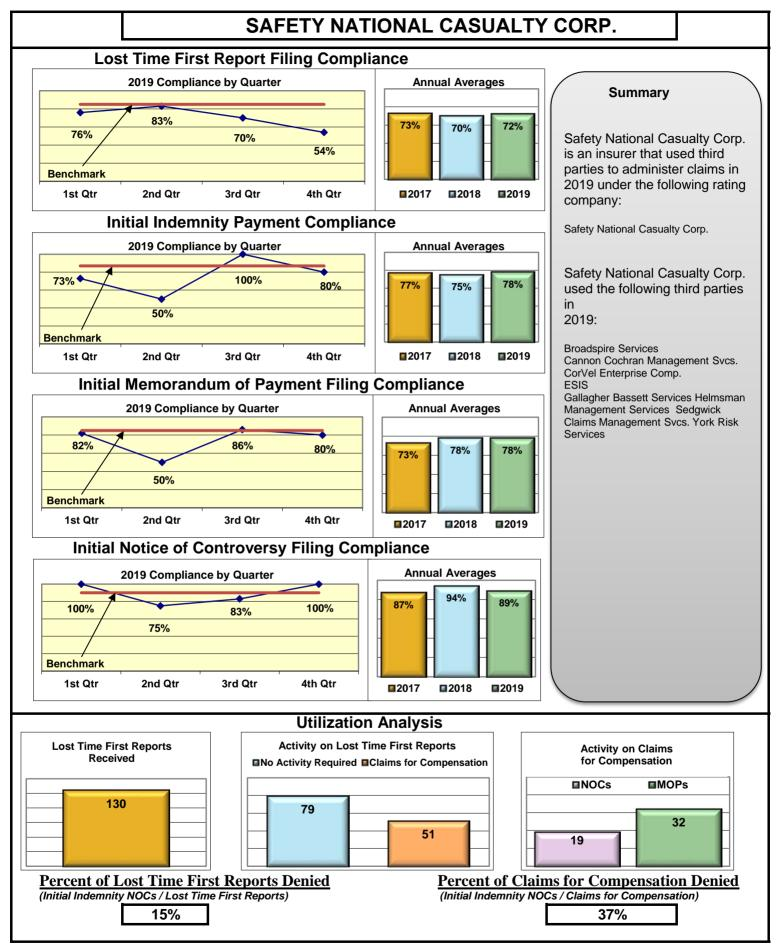


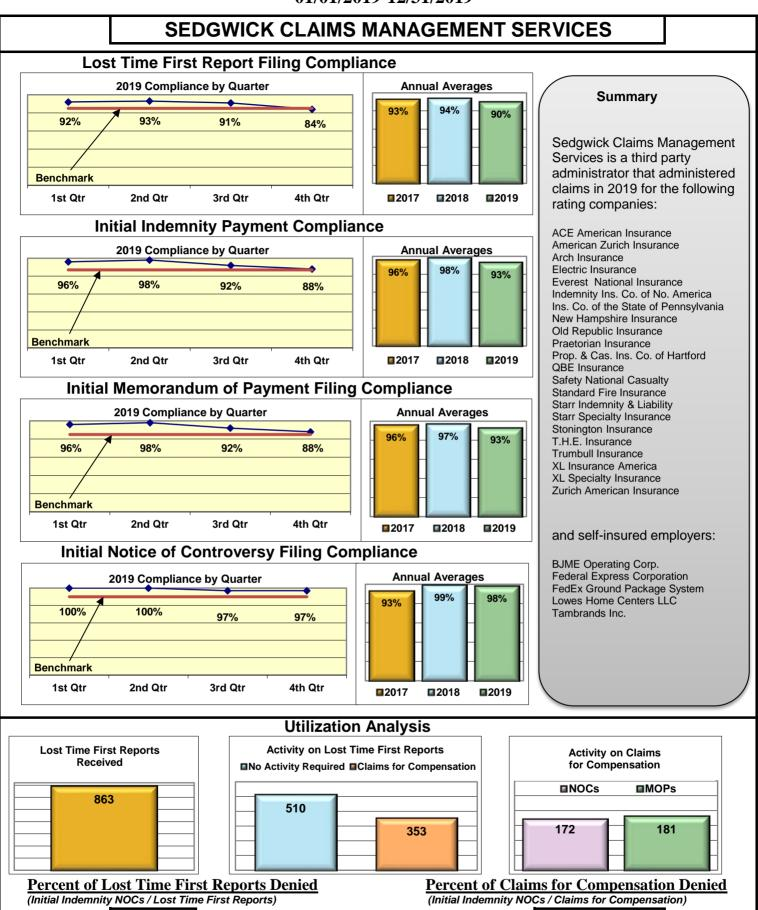






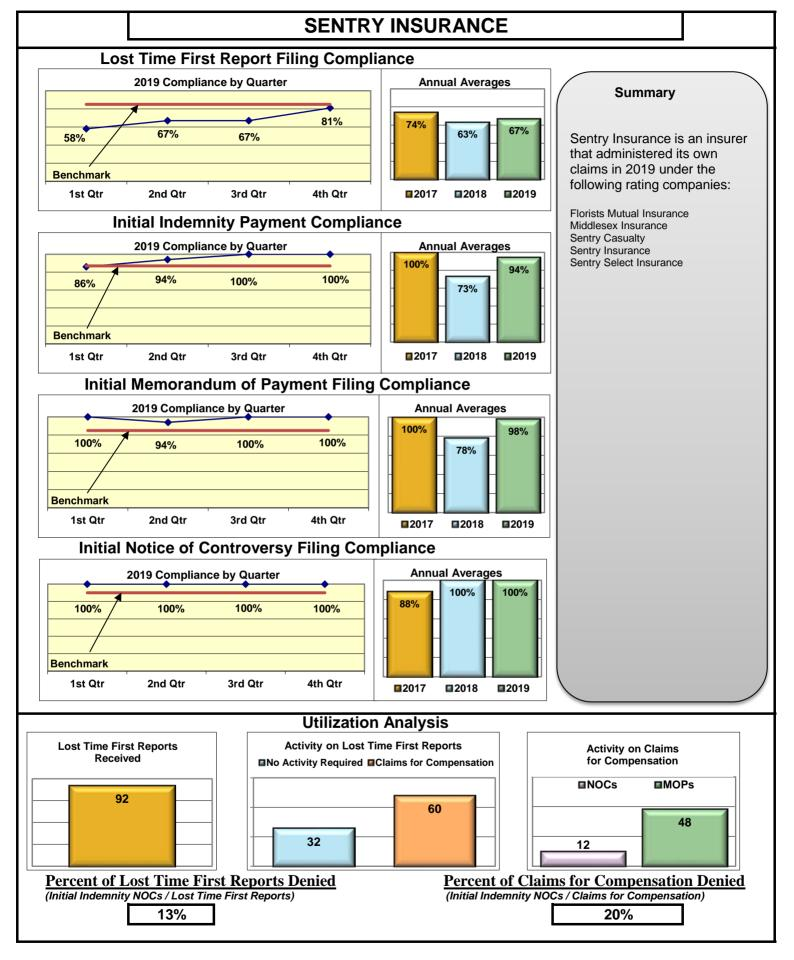


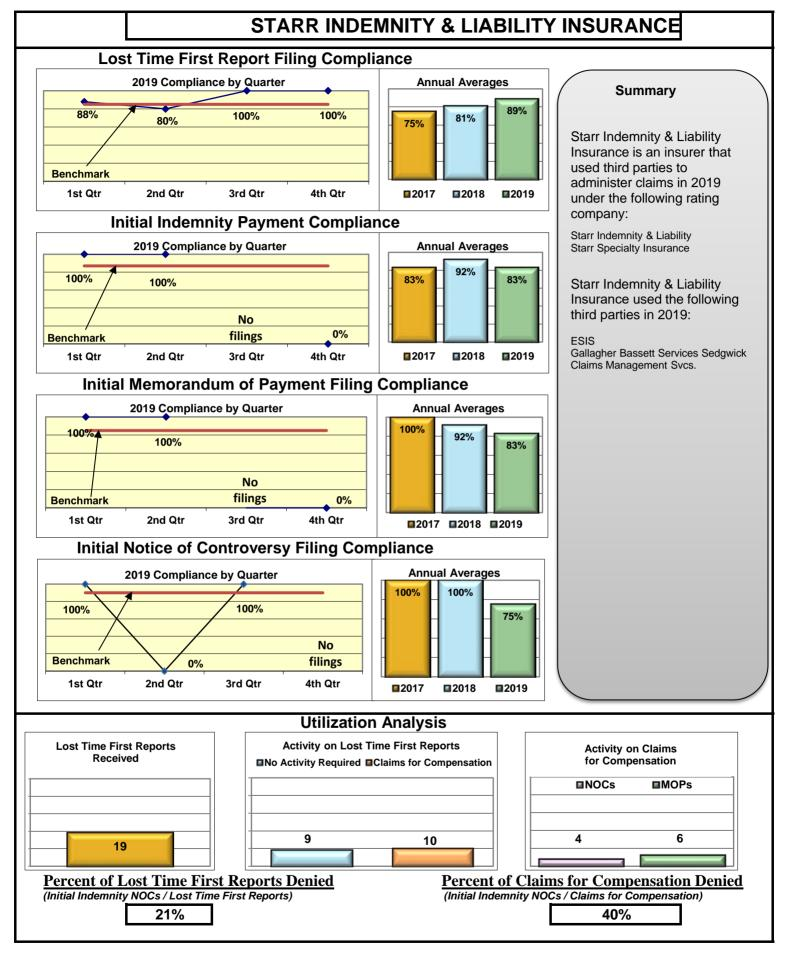


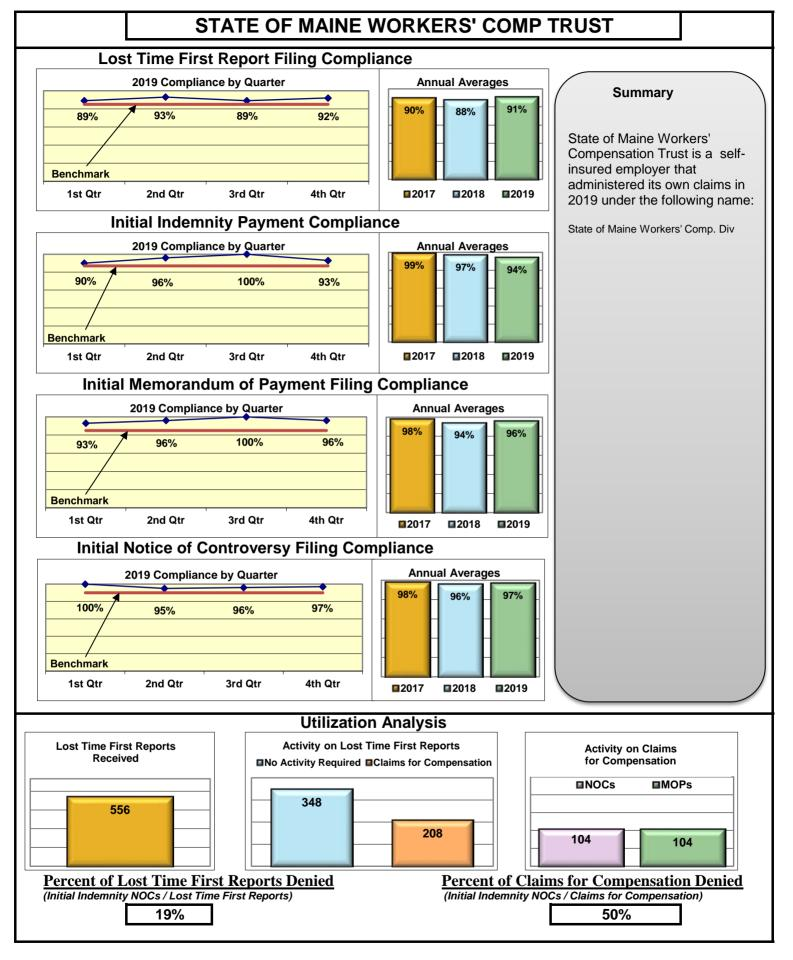


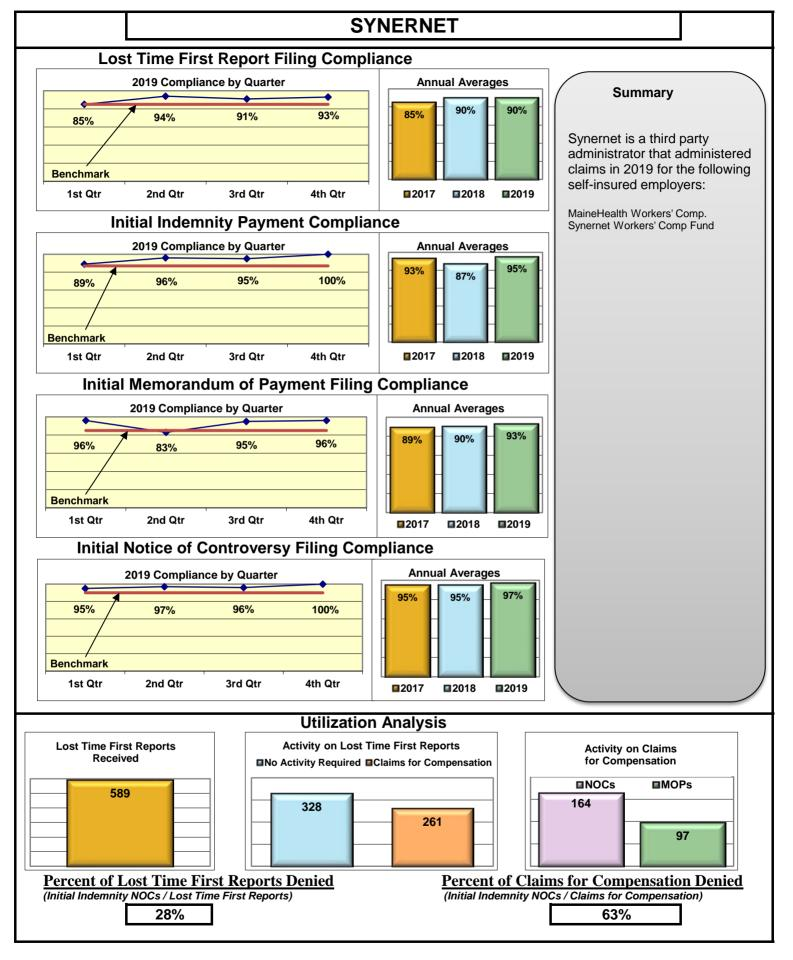
20%

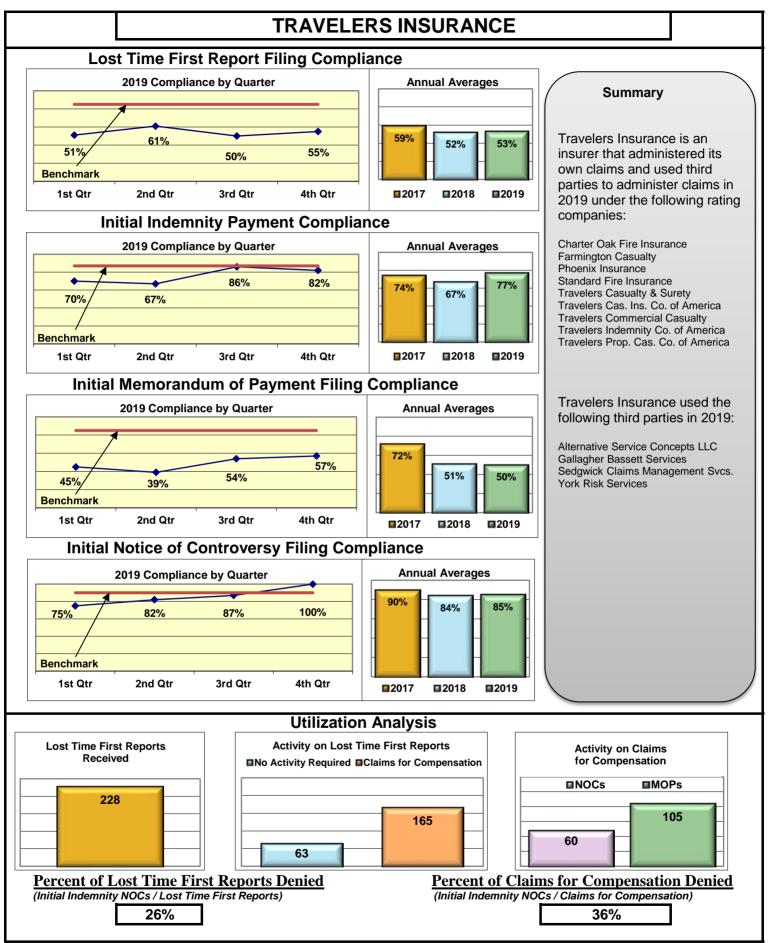
49%

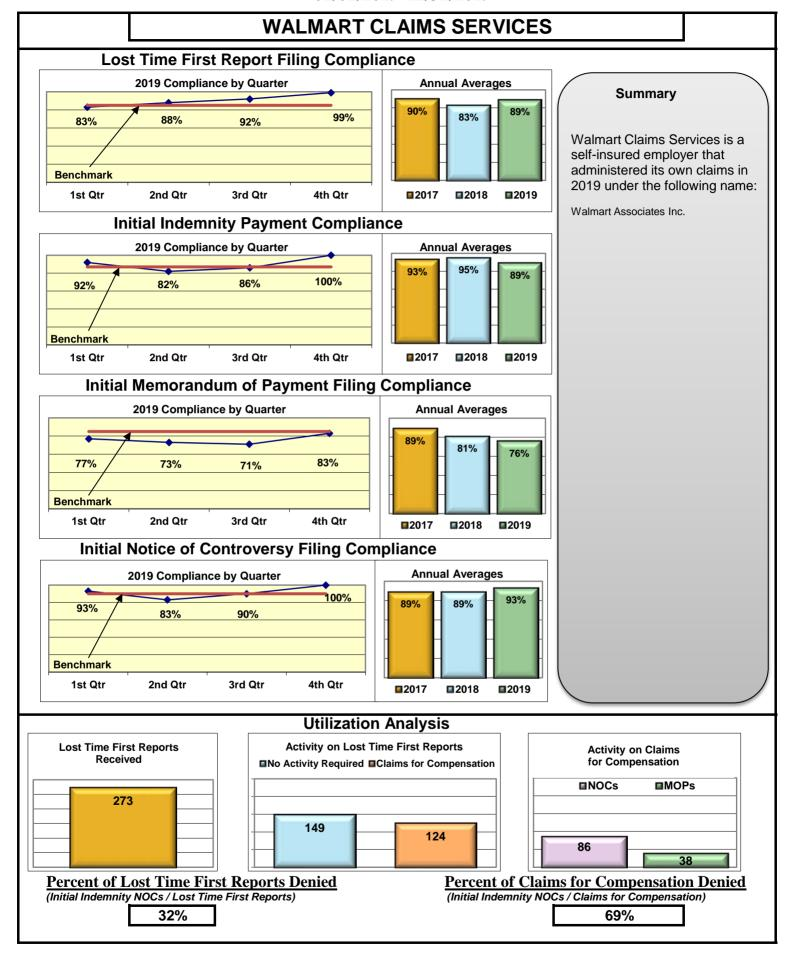


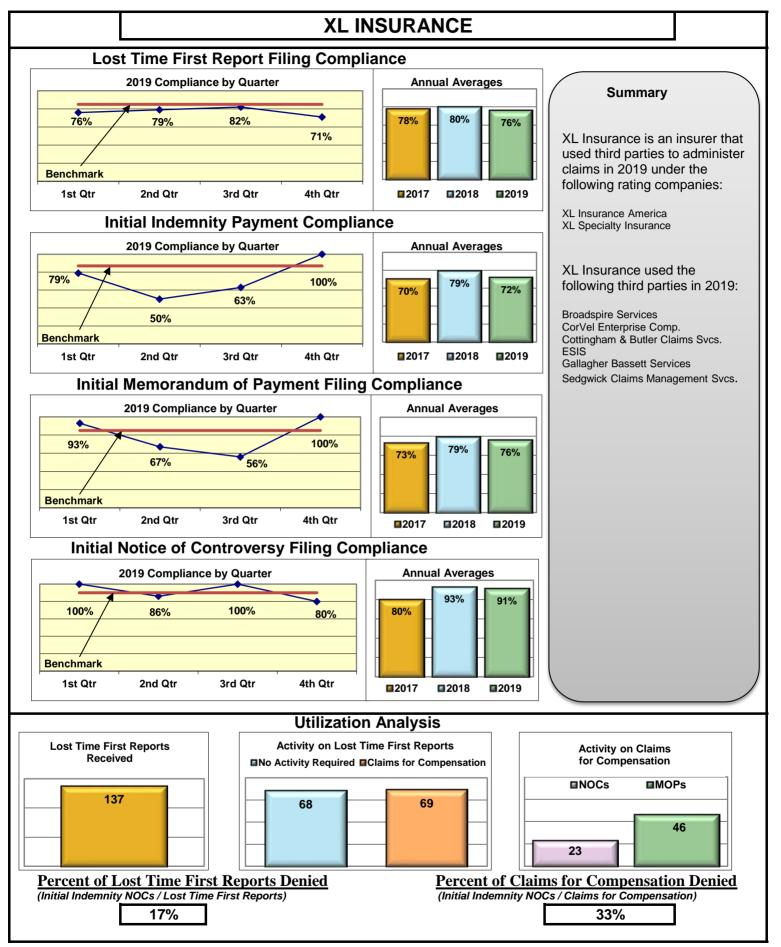


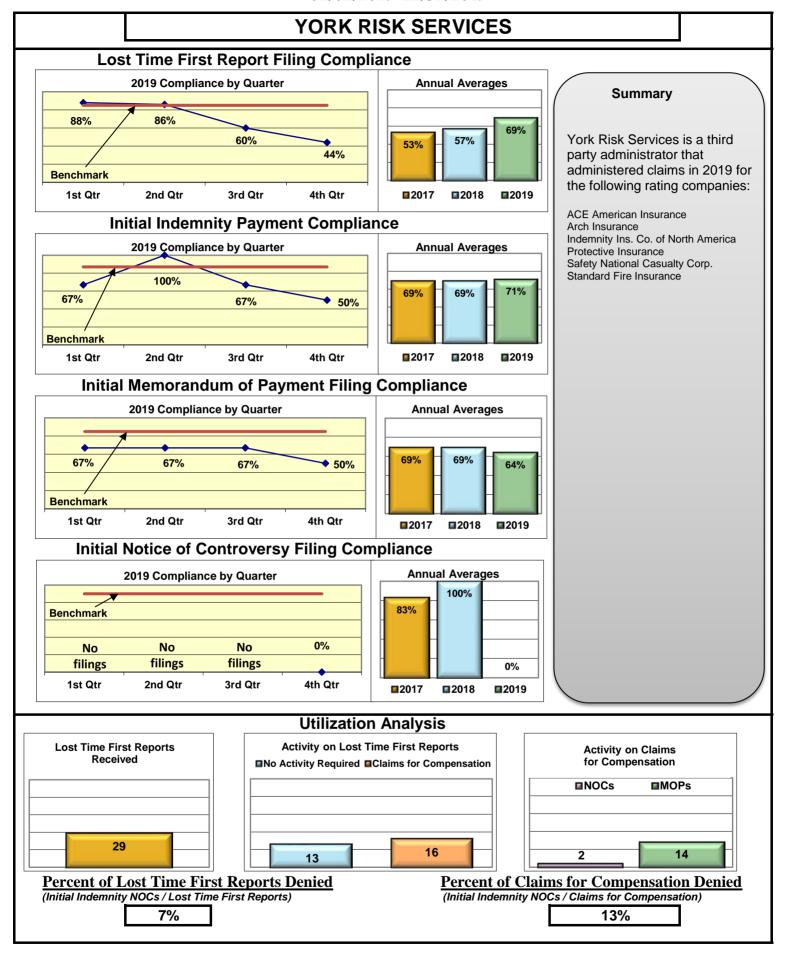


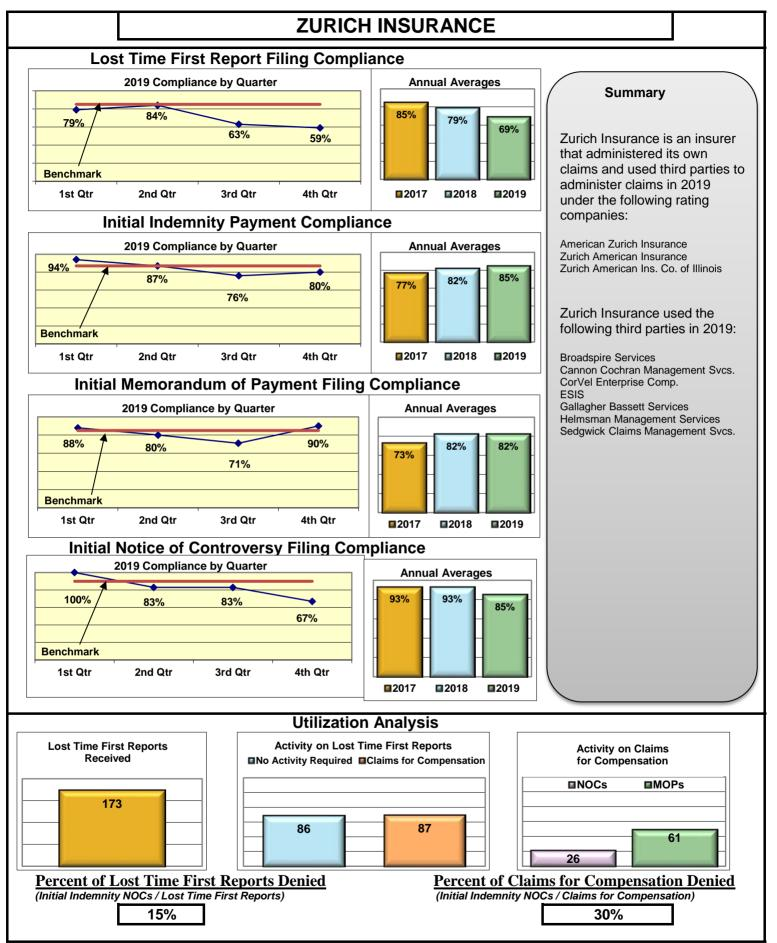












Lost Time FROI and Initial Indemnity Payments Annual

Insurance Company	Total Lost Time FROIs Filed	Lost Time FROIs Filed Timely	Compliance Percentage	Total Initial Indemnity Payments Made	Initial Indemnity Payments Made Timely	Compliar Percenta	
ACADIA INSURANCE	FROIs Filed	Timely FROIs	Compliance	Payments Made	Timely Payments	Complia	nce
CA010 ACADIA INSURANCE	236	167	71%	71	56	79%	
Total	236	167	71%	71	56	79%	•
ACADIA INSURANCE Group Total	236	167	71% 🔻	71	56	79%	•
ACCIDENT FUND INSURANCE ACCIDENT FUND INSURANCE	FROIs Filed	Timely FROIs	Compliance *	Payments Made	Timely Payments	Compliai *	nce
Total	*	*	*	*	*	*	
ACCIDENT FUND INSURANCE TPA Administered Claims CA070 CANNON COCHRAN MANAGEMENT SERVICES	1	1	100%	No Filings	No Filings	No Filings	}
CA190 GALLAGHER BASSETT SERVICES	4	0	0%	4	2	50%	
TPA Total	5	1	20%	4	2	50%	•
ACCIDENT FUND INSURANCE Group Total	5	1	20%	4	2	50%	•
AIG INSURANCE CA015 AIG CLAIMS, INC	FROIs Filed 99	Timely FROIs 82	Compliance 83%	Payments Made 26	Timely Payments	Compliar 88%	nce
Total	99	82	83% 🔻	26	23	88%	A
AIG INSURANCE TPA Administered Claims CA040 BROADSPIRE SERVICES	33	28	85%	8	7	88%	
CA160 ESIS	69	51	74%	36	24	67%	
CA190 GALLAGHER BASSETT SERVICES	96	79	82%	24	20	83%	
CA204 HELMSMAN MANAGEMENT SERVICES	4	1	25%	2	2	100%	
CA300 SEDGWICK CLAIMS MANAGEMENT SERVICES	99	87	88%	18	15	83%	
TPA Total	301	246	82% ▼	88	68	77%	•
AIG INSURANCE Group Total	400	328	82% 🔻	114	91	80%	•
AIM MUTUAL GROUP CA472 AIM MUTUAL INSURANCE	FROIs Filed 5	Timely FROIs	Compliance 40%	Payments Made	Timely Payments	Compliar 100%	nce
Total	5	2	40% ▼	1	1	100%	_
AIM MUTUAL GROUP Group Total	5	2	40% ▼	1	1	100%	A
ALTERNATIVE SERVICE CONCEPTS LLC CA012 ALTERNATIVE SERVICE CONCEPTS LLC	FROIs Filed	Timely FROIs	Compliance 67%	Payments Made	Timely Payments	Compliar	nce
Total	3	2	67%	3	3	100%	A
			67%				

[▲] Indicates benchmark met or exceeded

[▼] Indicates benchmark not met

Lost Time FROI and Initial Indemnity Payments Annual

Insurance Company	Total Lost Time FROIs Filed	Lost Time FROIs Filed Timely	Compliance Percentage	Total Initial Indemnity Payments Made	Initial Indemnity Payments Made Timely	Compliance Percentage		
AMTRUST INSURANCE	FROIs Filed	Timely FROIs	Compliance	Payments Made	Timely Payments	Compliance	Compliance	
CA437 SECURITY NATIONAL INSURANCE	1	0	0%	No Filings	No Filings	No Filings		
CA342 TECHNOLOGY INSURANCE	25	8	32%	12	9	75%		
CA381 WESCO INSURANCE	41	26	63%	11	10	91%		
Total	67	34	51% ▼	23	19	83%	•	
AMTRUST INSURANCE Group Total	67	34	51%	23	19	83%	•	
ARCH INSURANCE	FROIs Filed	Timely FROIs	Compliance	Payments Made	Timely Payments	Compliance	е	
ARCH INSURANCE Total	*	*	*	*	*	*	-	
ARCH INSURANCE TPA Administered Claims								
CA040 BROADSPIRE SERVICES	8	7	88%	3	3	100%		
CA116 CORVEL ENTERPRISE COMP	3	0	0%	1	0	0%		
CA117 COTTINGHAM & BUTLER CLAIMS SERVICES	22	14	64%	12	6	50%		
CA160 ESIS	1	1	100%	1	1	100%		
CA190 GALLAGHER BASSETT SERVICES	21	14	67%	12	8	67%		
CA204 HELMSMAN MANAGEMENT SERVICES	2	0	0%	1	0	0%		
CA300 SEDGWICK CLAIMS MANAGEMENT SERVICES	6	3	50%	3	2	67%		
CA340 YORK RISK SERVICES	8	6	75%	5	4	80%		
TPA Total	71	45	63% ▼	38	24	63%	1	
ARCH INSURANCE Group Total	71	45	63%	38	24	63%	,	
ARROW MUTUAL INSURANCE	FROIs Filed	Timely FROIs	Compliance	Payments Made	Timely Payments	Compliance	e	
CA024 ARROW MUTUAL INSURANCE	1	0	0%	No Filings	No Filings	No Filings		
Total	1	0	0% ▼	No Filings	No Filings	No Filings		
ARROW MUTUAL INSURANCE Group Total	1	0	0% ▼	No Filings	No Filings	No Filings		
BATH IRON WORKS	FROIs Filed	Timely FROIs	Compliance	Payments Made	Timely Payments	Compliance	е	
CA036 BATH IRON WORKS	76	73	96%	52	49	94%		
Total	76	73	96%	52	49	94%	4	
BATH IRON WORKS Group Total	76	73	96% 🔺	52	49	94%	4	
BERKSHIRE HATHAWAY INSURANCE	FROIs Filed	Timely FROIs	Compliance	Payments Made	Timely Payments	Compliance	е	
CA114 BERKSHIRE HATHAWAY HOMESTATE INSURANCE	5	0	0%	4	3	75%		
CA293 REDWOOD FIRE AND CASUALTY INSURANCE	1	0	0%	1	1	100%		
Total	6	0	0% ▼	5	4	80%	1	
BERKSHIRE HATHAWAY INSURANCE Group Total	6	0	0% 🔻	5	4	80%	,	

[▲] Indicates benchmark met or exceeded

[▼] Indicates benchmark not met

Lost Time FROI and Initial Indemnity Payments Annual

Insurance Company	Total Lost Time FROIs Filed	Lost Time FROIs Filed Timely	Compliance Percentage	Total Initial Indemnity Payments Made	Initial Indemnity Payments Made Timely	Complianc Percentag	
BROADSPIRE SERVICES	FROIs Filed	Timely FROIs	Compliance	Payments Made	Timely Payments	Complianc	е
CA040 BROADSPIRE SERVICES	76	57	75%	20	18	90%	
Total	76	57	75% ▼	20	18	90%	A
BROADSPIRE SERVICES Group Total	76	57	75% ▼	20	18	90%	A
BROTHERHOOD MUTUAL INSURANCE COMPANY	FROIs Filed	Timely FROIs	Compliance	Payments Made	Timely Payments	Complianc	e:e
CA043 BROTHERHOOD MUTUAL INSURANCE COMPANY	1	0	0%	1	1	100%	
Total	1	0	0% ▼	1	1	100%	lack
BROTHERHOOD MUTUAL INSURANCE COMPANY Group Total	1	0	0% 🔻	1	1	100%	lack
CANNON COCHRAN MANAGEMENT SERVICES	FROIs Filed	Timely FROIs	Compliance	Payments Made	Timely Payments	Compliano	:e
CA070 CANNON COCHRAN MANAGEMENT SERVICES	291	259	89%	98	85	87%	
Total	291	259	89% 🔺	98	85	87%	\blacksquare
CANNON COCHRAN MANAGEMENT SERVICES Group Total	291	259	89% 🔺	98	85	87%	lack
CHEROKEE INSURANCE	FROIs Filed	Timely FROIs	Compliance	Payments Made	Timely Payments	Compliano	e:e
CA044 CHEROKEE INSURANCE	2	1	50%	1	1	100%	
Total	2	1	50% ▼	1	1	100%	\blacksquare
CHEROKEE INSURANCE Group Total	2	1	50% ▼	1	1	100%	A
CHESTERFIELD SERVICES	FROIs Filed	Timely FROIs	Compliance	Payments Made	Timely Payments	Compliano	e
CA080 CHESTERFIELD SERVICES	2	0	0%	2	2	100%	
Total	2	0	0% ▼	2	2	100%	A
CHESTERFIELD SERVICES Group Total	2	0	0% 🔻	2	2	100%	lack

Lost Time FROI and Initial Indemnity Payments Annual

Insurance Company	Total Lost Time FROIs Filed	Lost Time FROIs Filed Timely	Compliance Percentage	Total Initial Indemnity Payments Made	Initial Indemnity Payments Made Timely	Complian Percenta	
CHUBB INSURANCE	FROIs Filed	Timely FROIs	Compliance	Payments Made	Timely Payments	Complian	ıce
ACE AMERICAN INSURANCE COMPANY	*	*	*	*	*	*	
ACE INSURANCE	*	*	*	*	*	*	
CA046 CHUBB INSURANCE	*	*	*	*	*	*	
CA090 FEDERAL INSURANCE	*	*	*	*	*	*	
INDEMNITY INS CO OF NORTH AMERICA	*	*	*	*	*	*	
PACIFIC INDEMNITY CO	*	*	*	*	*	*	
Total	*	*	*	*	*	*	
CHUBB INSURANCE TPA Administered Claims							
CA040 BROADSPIRE SERVICES	5	4	80%	1	1	100%	
CA070 CANNON COCHRAN MANAGEMENT SERVICES	14	11	79%	7	7	100%	
CA110 CONSTITUTION STATE SERVICES	42	23	55%	14	13	93%	
CA116 CORVEL ENTERPRISE COMP	34	9	26%	8	3	38%	
CA117 COTTINGHAM & BUTLER CLAIMS SERVICES	No Filings	No Filings	No Filings	1	0	0%	
CA160 ESIS	96	40	42%	33	21	64%	
CA190 GALLAGHER BASSETT SERVICES	67	41	61%	31	25	81%	
CA204 HELMSMAN MANAGEMENT SERVICES	3	2	67%	1	0	0%	
CA300 SEDGWICK CLAIMS MANAGEMENT SERVICES	341	322	94%	79	77	97%	
CA340 YORK RISK SERVICES	10	9	90%	3	3	100%	
TPA Total	612	461	75% ▼	178	150	84%	_
CHUBB INSURANCE Group Total	612	461	75% 🔻	178	150	84%	•
CIANBRO CORPORATION	FROIs Filed	Timely FROIs	Compliance	Payments Made	Timely Payments	Complian	ıce
CA085 CIANBRO CORPORATION	3	3	100%	1	1	100%	
Total	3	3	100%	1	1	100%	•
CIANBRO CORPORATION Group Total	3	3	100%	1	1	100%	4
CINCINNATI INSURANCE	FROIs Filed	Timely FROIs	Compliance	Payments Made	Timely Payments	Complian	ıce
CA438 CINCINNATI INSURANCE	No Filings	No Filings	No Filings	1	1	100%	
Total	No Filings	No Filings	No Filings	1	1	100%	_
CINCINNATI INSURANCE Group Total	No Filings	No Filings	No Filings	1	1	100%	

Lost Time FROI and Initial Indemnity Payments Annual

Insurance Company	Total Lost Time FROIs Filed	Lost Time FROIs Filed Timely	Compliance Percentage	Total Initial Indemnity Payments Made	Initial Indemnity Payments Made Timely	Complian Percenta	
CNA INSURANCE	FROIs Filed	Timely FROIs	Compliance	Payments Made	Timely Payments	Compliar	псе
CA017 AMERICAN CASUALTY COMPANY OF READING PA	3	0	0%	2	1	50%	
CA083 CNA CLAIMS PLUS	1	0	0%	2	2	100%	
CA050 CONTINENTAL CASUALTY	5	1	20%	5	5	100%	
CA271 NATIONAL FIRE INSURANCE	6	3	50%	3	2	67%	
CA329 VALLEY FORGE INSURANCE COMPANY	1	0	0%	No Filings	No Filings	No Filings	
Total	16	4	25% ▼	12	10	83%	•
CNA INSURANCE TPA Administered Claims							
CA040 BROADSPIRE SERVICES	1	1	100%	No Filings	No Filings	No Filings	
CA190 GALLAGHER BASSETT SERVICES	1	1	100%	No Filings	No Filings	No Filings	
TPA Total	2	2	100%	No Filings	No Filings	No Filings	6
CNA INSURANCE Group Total	18	6	33%	12	10	83%	•
CONSTITUTION STATE SERVICES	FROIs Filed	Timely FROIs	Compliance	Payments Made	Timely Payments	Compliar	100
CA110 CONSTITUTION STATE SERVICES	47	25	53%	14	13	93%	ice
Total	47	25	53% ▼	14	13	93%	_
CONSTITUTION STATE SERVICES Group Total	47	25	53% ▼	14	13	93%	A
CONTINENTAL INDEMNITY	FROIs Filed	Timely FROIs	Compliance	Payments Made	Timely Payments	Compliar	псе
CA115 CONTINENTAL INDEMNITY	1	1	100%	1	1	100%	
Total	1	1	100%	1	1	100%	A
CONTINENTAL INDEMNITY Group Total	1	1	100%	1	1	100%	•
CORVEL ENTERPRISE COMP	FROIs Filed	Timely FROIs	Compliance	Payments Made	Timely Payments	Compliar	nce
CA116 CORVEL ENTERPRISE COMP	94	31	33%	19	8	42%	
Total	94	31	33% ▼	19	8	42%	_
CORVEL ENTERPRISE COMP Group Total	94	31	33% 🔻	19	8	42%	_
COTTINGHAM & BUTLER CLAIMS SERVICES	EDOIo Filed	Timely EDOIs	Compliance	Doumento Made	Timely Dayments	Complian	
CA117 COTTINGHAM & BUTLER CLAIMS SERVICES	FROIs Filed 25	Timely FROIs 14	Compliance 56%	Payments Made	Timely Payments	Compliar 35%	ice
Total	25	14	56% ▼	17	6	35%	_
					-		
COTTINGHAM & BUTLER CLAIMS SERVICES Group Total	25	14	56% ▼	17	6	35%	_
CROSS INSURANCE	FROIs Filed	Timely FROIs	Compliance	Payments Made	Timely Payments	Compliar	псе
CA093 CROSS INSURANCE	1243	1180	95%	143	136	95%	
Total	1243	1180	95%	143	136	95%	A
CROSS INSURANCE Group Total	1243		95%			95%	

[▲] Indicates benchmark met or exceeded

Lost Time FROI and Initial Indemnity Payments Annual

Insurance Company	Total Lost Time FROIs Filed	Lost Time FROIs Filed Timely	Compliance Percentage	Total Initial Indemnity Payments Made	Initial Indemnity Payments Made Timely	Compliance Percentage
EASTERN ALLIANCE INSURANCE	FROIs Filed	Timely FROIs	Compliance	Payments Made	Timely Payments	Compliance
CA141 EASTERN ALLIANCE INSURANCE	292	212	73%	96	89	93%
Tota	292	212	73% ▼	96	89	93%
EASTERN ALLIANCE INSURANCE Group Tota	292	212	73% 🔻	96	89	93%
ELECTRIC INSURANCE CA150 ELECTRIC INSURANCE	FROIs Filed	Timely FROIs	Compliance *	Payments Made	Timely Payments	Compliance
Tota	*	*	*	*	*	*
ELECTRIC INSURANCE TPA Administered Claims CA300 SEDGWICK CLAIMS MANAGEMENT SERVICES	12	11	92%	3	3	100%
TPA Tota	12	11	92% 🔺	3	3	100%
ELECTRIC INSURANCE Group Tota	12	11	92% 🔺	3	3	100%
EMPLOYERS HOLDING INSURANCE	FROIs Filed	Timely FROIs	Compliance	Payments Made	Timely Payments	Compliance
CA480 EMPLOYERS ASSURANCE COMPANY	*	*	*	*	*	*
CA481 EMPLOYERS COMPENSATION INSURANCE	*	*	*	*	*	*
CA479 EMPLOYERS PREFERRED INSURANCE	*	*	*	*	*	*
Tota EMPLOYERS HOLDING INSURANCE TPA Administered Claims CA040 BROADSPIRE SERVICES TPA Tota	10	4 4	40% 40% ▼	4 4	4	100% 100%
EMPLOYERS HOLDING INSURANCE Group Tota	10	4	40% 🔻	4	4	100%
ESIS CA160 ESIS	FROIs Filed 205	Timely FROIs	Compliance 55%	Payments Made 79	Timely Payments 50	Compliance 63%
Tota		113	55% ▼	79	50	63%
ESIS Group Tota	205	113	55%	79	50	63%
EVEREST REINS HOLDINGS GROUP EVEREST REINS HOLDINGS	FROIs Filed	Timely FROIs *	Compliance *	Payments Made	Timely Payments *	Compliance *
Tota EVEREST REINS HOLDINGS GROUP TPA Administered Claims	*	*	*	*	*	*
CA040 BROADSPIRE SERVICES	1	1	100%	No Filings	No Filings	No Filings
CA116 CORVEL ENTERPRISE COMP	1	1	100%	No Filings	No Filings	No Filings
CA190 GALLAGHER BASSETT SERVICES	1	0	0%	No Filings	No Filings	No Filings
CA300 SEDGWICK CLAIMS MANAGEMENT SERVICES	1	0	0%	1	1	100%
TPA Tota	4	2	50% ▼	1	1	100%
EVEREST REINS HOLDINGS GROUP Group Tota	4	2	50% ▼	1	1	100%

Lost Time FROI and Initial Indemnity Payments Annual

Insurance Company	Total Lost Time FROIs Filed	Lost Time FROIs Filed Timely	Compliance Percentage	Total Initial Indemnity Payments Made	Initial Indemnity Payments Made Timely	Compliand Percentag	
FAIRFAX FINANCIAL GROUP	FROIs Filed	Timely FROIs	Compliance	Payments Made	Timely Payments	Complian	се
CA257 NORTH RIVER INSURANCE	No Filings	No Filings	No Filings	1	0	0%	
CA375 UNITED STATES FIRE INSURANCE	2	0	0%	No Filings	No Filings	No Filings	
Total	2	0	0% 🔻	1	0	0%	•
FAIRFAX FINANCIAL GROUP TPA Administered Claims							
CA040 BROADSPIRE SERVICES	3	3	100%	No Filings	No Filings	No Filings	
TPA Total	3	3	100%	No Filings	No Filings	No Filings	
FAIRFAX FINANCIAL GROUP Group Total	5	3	60% ▼	1	0	0%	•
FEDERATED MUTUAL INSURANCE CA091 FEDERATED MUTUAL INSURANCE	FROIs Filed 21	Timely FROIs 16	Compliance 76%	Payments Made 12	Timely Payments	Complian 58%	се
CA439 FEDERATED RESERVE	1	0	0%	No Filings	No Filings	No Filings	
CA092 FEDERATED SERVICE INSURANCE	1	1	100%	2	2	100%	
Total	23	17	74%	14	9	64%	•
FEDERATED MUTUAL INSURANCE Group Total	23	17	74%	14	9	64%	•
FRANKENMUTH INSURANCE CA274 PATRIOT INSURANCE	FROIs Filed	Timely FROIs	Compliance 100%	Payments Made No Filings	Timely Payments No Filings	Complian No Filings	се
Total	4	4	100%	No Filings	No Filings	No Filings	_
FRANKENMUTH INSURANCE Group Total	4	4	100%	No Filings	No Filings	No Filings	
FUTURECOMP	FROIs Filed	Timely FROIs	Compliance	Payments Made	Timely Payments	Complian	
CA175 FUTURECOMP	199	194	97%	45	39	87%	Je
Total	199	194	97%	45	39	87%	
FUTURECOMP Group Total	199	194	97%	45	39	87%	
GALLAGHER BASSETT SERVICES	FROIs Filed	Timely FROIs	Compliance	Payments Made	Timely Payments	Complian	00
CA190 GALLAGHER BASSETT SERVICES	421	296	70%	179	141	79%	50
Total	421	296	70%	179	141	79%	_
GALLAGHER BASSETT SERVICES Group Total	421	296	70%	179	141	79%	
GREAT AMERICAN INSURANCE	FROIs Filed	Timely FROIs	Compliance	Payments Made	Timely Payments	Complian	ce
CA192 GREAT AMERICAN ALLIANCE	2	0	0%	1	1	100%	
CA193 GREAT AMERICAN INSURANCE	No Filings	No Filings	No Filings	1	0	0%	
Total	2	0	0% ▼	2	1	50%	•
GREAT AMERICAN INSURANCE TPA Administered Claims							
CA323 THE AMERICAN EQUITY UNDERWRITERS	3	1	33%	No Filings	No Filings	No Filings	
TPA Total	3	1	33% ▼	No Filings	No Filings	No Filings	_
GREAT AMERICAN INSURANCE Group Total	5	1	20%	2	1	50%	_

[▲] Indicates benchmark met or exceeded

[▼] Indicates benchmark not met

Lost Time FROI and Initial Indemnity Payments Annual

Insurance Company	Total Lost Time FROIs Filed	Lost Time FROIs Filed Timely	Compliance Percentage	Total Initial Indemnity Payments Made	Initial Indemnity Payments Made Timely	Compliar Percenta	
GREAT FALLS INSURANCE	FROIs Filed	Timely FROIs	Compliance	Payments Made	Timely Payments	Complia	nce
GREAT FALLS INSURANCE	*	*	*	*	*	*	
Total	*	*	*	*	*	*	
GREAT FALLS INSURANCE TPA Administered Claims							
CA070 CANNON COCHRAN MANAGEMENT SERVICES	5	4	80%	1	1	100%	
TPA Total	5	4	80%	1	1	100%	A
GREAT FALLS INSURANCE Group Total	5	4	80%	1	1	100%	A
GREAT WEST INSURANCE	FROIs Filed	Timely FROIs	Compliance	Payments Made	Timely Payments	Complia	nce
CA196 GREAT WEST INSURANCE	3	0	0%	3	3	100%	
Total	3	0	0% ▼	3	3	100%	A
GREAT WEST INSURANCE Group Total	3	0	0%	3	3	100%	
GREAT WEST INSURANCE Group Total	3	U	0 /0	3		100%	
GUARD INSURANCE	FROIs Filed	Timely FROIs	Compliance	Payments Made	Timely Payments	Complia	nce
CA019 AMGUARD INSURANCE	31	13	42%	6	4	67%	
CA140 EASTGUARD INSURANCE	32	25	78%	3	2	67%	
CA272 NORGUARD INSURANCE	17	6	35%	5	5	100%	
Total	80	44	55% ▼	14	11	79%	•
GUARD INSURANCE Group Total	80	44	55% ▼	14	11	79%	•
HANNAFORD BROTHERS CA201 HANNAFORD BROTHERS	FROIs Filed 333	Timely FROIs 207	Compliance 62%	Payments Made 107	Timely Payments 60	Complia 56%	nce
Total	333	207	62% ▼	107	60	56%	•
HANNAFORD BROTHERS Group Total	333	207	62%	107	60	56%	_
HANOVER INSURANCE	FROIs Filed	Timely FROIs	Compliance	Payments Made	Timely Payments	Complia	nce
CA430 ALLMERICA FINANCIAL ALLIANCE	1	0	0%	1	0	0%	
CA428 ALLMERICA FINANCIAL BENEFIT INSURANCE	12	5	42%	6	2	33%	
CA048 CITIZENS INSURANCE COMPANY OF AMERICA	12	8	67%	4	4	100%	
CA429 HANOVER AMERICAN INSURANCE	4	2	50%	1	1	100%	
CA202 HANOVER INSURANCE	24	15	63%	9	6	67%	
CA228 MASSACHUSETTS BAY INSURANCE	18	12	67%	6	5	83%	
Total	71	42	59% ▼	27	18	67%	•
HANOVER INSURANCE Group Total	71	42	59%	27	18	67%	▼

Lost Time FROI and Initial Indemnity Payments Annual

Insurance Company	Total Lost Time FROIs Filed	Lost Time FROIs Filed Timely	Compliance Percentage	Total Initial Indemnity Payments Made	Initial Indemnity Payments Made Timely	Compliar Percenta	
HARTFORD INSURANCE	FROIs Filed	Timely FROIs	Compliance	Payments Made	Timely Payments	Complia	nce
CA188 HARTFORD ACCIDENT & INDEMNITY	7	5	71%	1	1	100%	
CA185 HARTFORD CASUALTY INSURANCE	7	6	86%	3	3	100%	
CA203 HARTFORD FIRE INSURANCE	9	8	89%	4	4	100%	
CA186 HARTFORD INSURANCE COMPANY OF THE MIDWEST	11	10	91%	7	7	100%	
CA187 HARTFORD UNDERWRITERS INSURANCE	21	14	67%	11	8	73%	
CA288 PROPERTY & CASUALTY INSURANCE COMPANY OF HARTFORD	72	52	72%	32	28	88%	
CA296 SENTINEL INSURANCE	12	9	75%	3	2	67%	
CA319 TRUMBULL INSURANCE	21	19	90%	5	5	100%	
CA321 TWIN CITY FIRE INSURANCE	10	6	60%	3	3	100%	
Total	170	129	76%	69	61	88%	4
HARTFORD INSURANCE TPA Administered Claims							
CA070 CANNON COCHRAN MANAGEMENT SERVICES	14	13	93%	5	4	80%	
CA116 CORVEL ENTERPRISE COMP	14	4	29%	No Filings	No Filings	No Filings	3
CA300 SEDGWICK CLAIMS MANAGEMENT SERVICES	22	19	86%	3	3	100%	
TPA Total	50	36	72% ▼	8	7	88%	-
HARTFORD INSURANCE Group Total	220	165	75% ▼	77	68	88%	-
HELMSMAN MANAGEMENT SERVICES	FROIs Filed	Timely FROIs	Compliance	Payments Made	Timely Payments	Complia	nce
CA204 HELMSMAN MANAGEMENT SERVICES	40	20	50%	13	10	77%	
Total	40	20	50% ▼	13	10	77%	_
HELMSMAN MANAGEMENT SERVICES Group Total	40	20	50% ▼	13	10	77%	•
LIBERTY MUTUAL INSURANCE	FROIs Filed	Timely FROIs	Compliance	Payments Made	Timely Payments	Complia	nce
CA003 AMERICAN FIRE & CASUALTY INSURANCE	17	15	88%	8	5	63%	
CA380 EMPLOYERS INSURANCE OF WAUSAU	8	6	75%	5	4	80%	
CA210 LIBERTY MUTUAL INSURANCE	233	157	67%	82	67	82%	
CA406 OHIO CASUALTY INSURANCE	8	5	63%	2	1	50%	
CA407 OHIO SECURITY INSURANCE	30	18	60%	12	10	83%	
CA408 WEST AMERICAN INSURANCE	8	5	63%	2	2	100%	
Total	304	206	68% ▼	111	89	80%	_
LIBERTY MUTUAL INSURANCE Group Total	304	206	68% ▼	111	89	80%	•
MAINE AUTOMOBILE DEALERS ASSOCIATION	FROIs Filed	Timely FROIs	Compliance	Payments Made	Timely Payments	Complia	nce
CA220 MAINE AUTOMOBILE DEALERS ASSOCIATION	142	124	87%	41	31	76%	
Total	142	124	87%	41	31	76%	•

Lost Time FROI and Initial Indemnity Payments Annual

Insurance Company	Total Lost Time FROIs Filed	Lost Time FROIs Filed Timely	Compliance Percentage	Total Initial Indemnity Payments Made	Initial Indemnity Payments Made Timely	Compliar Percenta	
MAINE EMPLOYERS' MUTUAL INSURANCE	FROIs Filed	Timely FROIs	Compliance	Payments Made	Timely Payments	Complia	nce
CA260 MAINE EMPLOYERS' MUTUAL INSURANCE	5100	4079	80%	1316	1168	89%	
Total	5100	4079	80% ▼	1316	1168	89%	A
MAINE EMPLOYERS' MUTUAL INSURANCE TPA Administered Claims							
CA070 CANNON COCHRAN MANAGEMENT SERVICES	3	3	100%	No Filings	No Filings	No Filings	
TPA Total	3	3	100%	No Filings	No Filings	No Filings	S
MAINE EMPLOYERS' MUTUAL INSURANCE Group Total	5103	4082	80%	1316	1168	89%	A
MAINE HEALTHCARE ASSOCIATION CA234 MAINE HEALTHCARE ASSOCIATION	FROIs Filed 99	Timely FROIs 84	Compliance 85%	Payments Made	Timely Payments	Complia 69%	nce
Total	99	84	85%	13	9	69%	▼
MAINE HEALTHCARE ASSOCIATION Group Total	99	84	85%	13	9	69%	•
MAINE MOTOR TRANSPORT ASSOCIATION CA230 MAINE MOTOR TRANSPORT ASSOCIATION	FROIs Filed	Timely FROIs	Compliance 94%	Payments Made	Timely Payments	Complia 100%	nce
Total	204	191	94%	37	37	100%	A
MAINE MOTOR TRANSPORT ASSOCIATION Group Total	204	191	94%	37	37	100%	A
MAINE MUNICIPAL ASSOCIATION	FROIs Filed	Timely FROIs	Compliance	Payments Made	Timely Payments	Complia	nce
CA225 MAINE MUNICIPAL ASSOCIATION	902	856	95%	244	230	94%	
Total	902	856	95%	244	230	94%	A
MAINE MUNICIPAL ASSOCIATION Group Total	902	856	95%	244	230	94%	A
MAINE SCHOOL MANAGEMENT ASSOCIATION	FROIs Filed	Timely FROIs	Compliance	Payments Made	Timely Payments	Complia	nce
CA250 MAINE SCHOOL MANAGEMENT ASSOCIATION	339	314	93%	84	77	92%	
Total	339	314	93%	84	77	92%	A
MAINE SCHOOL MANAGEMENT ASSOCIATION Group Total	339	314	93%	84	77	92%	•
MITSUI SUMITOMO INS CO OF AMERICA MITSUI SUMITOMO INS CO OF AMERICA	FROIs Filed	Timely FROIs	Compliance *	Payments Made	Timely Payments	Complia *	nce
Total	*	*	*	*	*	*	
MITSUI SUMITOMO INS CO OF AMERICA TPA Administered Claims CA070 CANNON COCHRAN MANAGEMENT SERVICES	2	2	100%	2	1	50%	
TPA Total	2	2	100%	2	1	50%	_
MITSUI SUMITOMO INS CO OF AMERICA Group Total	2	2	100%	2	1	50%	•
NATIONAL INTERSTATE INSURANCE	FROIs Filed	Timely FROIs	Compliance	Payments Made	Timely Payments	Complia	nce
CA267 NATIONAL INTERSTATE INSURANCE COMPANY	1	1 milely 1 KOIS	100%	1 ayments made	1 ayments	100%	
Total	1	1	100%	1	1	100%	A
NATIONAL INTERSTATE INSURANCE Group Total	1	1	100%	1	1	100%	

[▲] Indicates benchmark met or exceeded

[▼] Indicates benchmark not met

Lost Time FROI and Initial Indemnity Payments Annual

Insurance Company	Total Lost Time FROIs Filed	Lost Time FROIs Filed Timely	Compliance Percentage	Total Initial Indemnity Payments Made	Initial Indemnity Payments Made Timely	Compliand Percentag	
NATIONAL LIABILITY & FIRE INSURANCE	FROIs Filed	Timely FROIs	Compliance	Payments Made	Timely Payments	Complian	се
CA474 NATIONAL LIABILITY AND FIRE INSURANCE	1	0	0%	1	1	100%	
Total	1	0	0% ▼	1	1	100%	A
NATIONAL LIABILITY & FIRE INSURANCCE Group Total	1	0	0% ▼	1	1	100%	A
NATIONWIDE INSURANCE	FROIs Filed	Timely FROIs	Compliance	Payments Made	Timely Payments	Complian	се
CA291 NATIONWIDE AGRIBUSINESS INSURANCE	1	0	0%	1	0	0%	
Total	1	0	0% 🔻	1	0	0%	•
NATIONWIDE INSURANCE Group Total	1	0	0% ▼	1	0	0%	•
NEXT LEVEL ADMINISTRATOR LLC	FROIs Filed	Timely FROIs	Compliance	Payments Made	Timely Payments	Complian	ce
CA433 NEXT LEVEL ADMINISTRATOR LLC	2	1	50%	2	2	100%	
Total	2	1	50% ▼	2	2	100%	A
NEXT LEVEL ADMINISTRATOR LLC Group Total	2	1	50%	2	2	100%	A
NGM INSURANCE	FROIs Filed	Timely FROIs	Compliance	Payments Made	Timely Payments	Complian	се
CA265 NGM INSURANCE	4	0	0%	1	0	0%	
Total	4	0	0% 🔻	1	0	0%	•
NGM INSURANCE Group Total	4	0	0% 🔻	1	0	0%	•
OLD REPUBLIC INSURANCE	FROIs Filed	Timely FROIs	Compliance	Payments Made	Timely Payments	Complian	се
OLD REPUBLIC GENERAL INSURANCE CORP.	*	*	*	*	*	*	
OLD REPUBLIC INSURANCE	*	*	*	*	*	*	
Total	*	*	*	*	*	*	
OLD REPUBLIC INSURANCE TPA Administered Claims							
CA070 CANNON COCHRAN MANAGEMENT SERVICES	57	50	88%	23	21	91%	
CA110 CONSTITUTION STATE SERVICES	1	1	100%	No Filings	No Filings	No Filings	
CA116 CORVEL ENTERPRISE COMP	1	0	0%	1	0	0%	
CA160 ESIS	4	0	0%	1	0	0%	
CA190 GALLAGHER BASSETT SERVICES	17	12	71%	8	7	88%	
CA204 HELMSMAN MANAGEMENT SERVICES	1	1	100%	1	1	100%	
CA300 SEDGWICK CLAIMS MANAGEMENT SERVICES	34	28	82%	9	8	89%	
TPA Total	115	92	80% ▼	43	37	86%	▼
OLD REPUBLIC INSURANCE Group Total	115	92	80%	43	37	86%	_

[▲] Indicates benchmark met or exceeded

[▼] Indicates benchmark not met

Lost Time FROI and Initial Indemnity Payments Annual

Insurance Company	Total Lost Time FROIs Filed	Lost Time FROIs Filed Timely	Compliance Percentage	Total Initial Indemnity Payments Made	Initial Indemnity Payments Made Timely	Compliance Percentage
PENNSYLVANIA MFG ASSN	FROIs Filed	Timely FROIs	Compliance	Payments Made	Timely Payments	Compliance
MANUFACTURERS ALLIANCE INSURANCE	*	*	*	*	*	*
PENNSYLVANIA MFG ASSN	*	*	*	*	*	*
PENNSYLVANIA MFG INDEMNITY CO Total	*	*	*	*	*	*
PENNSYLVANIA MFG ASSN TPA Administered Claims						
CA190 GALLAGHER BASSETT SERVICES	34	17	50%	18	11	61%
CA323 THE AMERICAN EQUITY UNDERWRITERS	6	3	50%	No Filings	No Filings	No Filings
TPA Total	40	20	50% ▼	18	11	61% ▼
PENNSYLVANIA MFG ASSN Group Total	40	20	50% ▼	18	11	61% ▼
PROTECTIVE INSURANCE CA277 PROTECTIVE INSURANCE COMPANY	FROIs Filed	Timely FROIs	Compliance	Payments Made	Timely Payments	Compliance
Total PROTECTIVE INSURANCE TPA Administered Claims	*	*	*	*	*	*
CA340 YORK RISK SERVICES	5	1	20%	3	0	0%
TPA Total	5	1	20% ▼	3	0	0% ▼
PROTECTIVE INSURANCE Group Total	5	1	20%	3	0	0% ▼
QBE INSURANCE GROUP QBE INSURANCE GROUP	FROIs Filed	Timely FROIs	Compliance *	Payments Made	Timely Payments	Compliance *
Total	*	*	*	*	*	*
QBE INSURANCE GROUP TPA Administered Claims						
CA190 GALLAGHER BASSETT SERVICES	3	2	67%	1	1	100%
CA300 SEDGWICK CLAIMS MANAGEMENT SERVICES	35	31	89%	5	5	100%
TPA Total	38	33	87%	6	6	100%
QBE INSURANCE GROUP Group Total	38	33	87%	6	6	100% 🔺

Lost Time FROI and Initial Indemnity Payments Annual

Insurance Company	Total Lost Time FROIs Filed	Lost Time FROIs Filed Timely	Compliance Percentage	Total Initial Indemnity Payments Made	Initial Indemnity Payments Made Timely	Compliance Percentage
SAFETY NATIONAL CASUALTY CORP SAFETY NATIONAL CASUALTY CORP	FROIs Filed	Timely FROIs	Compliance	Payments Made	Timely Payments	Compliance
Total	*	*	*	*	*	*
SAFETY NATIONAL CASUALTY CORP TPA Administered Claims CA040 BROADSPIRE SERVICES	7	4	57%	2	1	50%
CA070 CANNON COCHRAN MANAGEMENT SERVICES	6	4	67%	3	3	100%
CA116 CORVEL ENTERPRISE COMP	28	13	46%	6	4	67%
CA160 ESIS	10	5	50%	No Filings	No Filings	No Filings
CA190 GALLAGHER BASSETT SERVICES	22	15	68%	12	8	67%
CA204 HELMSMAN MANAGEMENT SERVICES	1	1	100%	No Filings	No Filings	No Filings
CA300 SEDGWICK CLAIMS MANAGEMENT SERVICES	55	50	91%	9	9	100%
CA340 YORK RISK SERVICES	1	1	100%	No Filings	No Filings	No Filings
TPA Total	130	93	72% ▼	32	25	78%
SAFETY NATIONAL CASUALTY CORP Group Total	130	93	72%	32	25	78%
SEDGWICK CLAIMS MANAGEMENT SERVICES CA300 SEDGWICK CLAIMS MANAGEMENT SERVICES	FROIs Filed 863	Timely FROIs 777	Compliance 90%	Payments Made 181	Timely Payments 169	Compliance 93%
Total	863	777	90%	181	169	93%
SEDGWICK CLAIMS MANAGEMENT SERVICES Group Total	863	777	90% 🔺	181	169	93%
SENTRY INSURANCE	FROIs Filed	Timely FROIs	Compliance	Payments Made	Timely Payments	Compliance
CA207 FLORISTS MUTUAL INSURANCE	1	1	100%	No Filings	No Filings	No Filings
CA426 MIDDLESEX INSURANCE COMPANY	2	2	100%	1	1	100%
CA402 SENTRY CASUALTY	73	51	70%	40	38	95%
CA305 SENTRY INSURANCE	15	7	47%	7	6	86%
CA308 SENTRY SELECT INSURANCE	1	1	100%	No Filings	No Filings	No Filings
Total	92	62	67% ▼	48	45	94%
SENTRY INSURANCE Group Total	92	62	67%	48	45	94%
SOMPO JAPAN INSURANCE SOMPO JAPAN INSURANCE COMPANY OF AMERICA	FROIs Filed	Timely FROIs	Compliance *	Payments Made	Timely Payments	Compliance
Total SOMPO JAPAN INSURANCE TPA Administered Claims CA190 GALLAGHER BASSETT SERVICES	* 11	*	* 73%	*	*	* 100%
		•	1070			10070
TPA Total	11	8	73% ▼	4	4	100%

Lost Time FROI and Initial Indemnity Payments Annual

Insurance Company	Total Lost Time FROIs Filed	Lost Time FROIs Filed Timely	Compliance Percentage	Total Initial Indemnity Payments Made	Initial Indemnity Payments Made Timely	Compliance Percentage
STARR INDEMNITY INSURANCE STARR INDEMNITY INSURANCE	FROIs Filed	Timely FROIs	Compliance	Payments Made	Timely Payments	Compliance
Total	*	*	*	*	*	*
STARR INDEMNITY INSURANCE TPA Administered Claims CA160 ESIS	1	1	100%	1	0	0%
CA190 GALLAGHER BASSETT SERVICES	11	9	82%	4	4	100%
CA300 SEDGWICK CLAIMS MANAGEMENT SERVICES	7	7	100%	1	1	100%
TPA Total	19	17	89%	6	5	83% ▼
STARR INDEMNITY INSURANCE Group Total	19	17	89% 🔺	6	5	83% 🔻
STATE OF MAINE WORKERS' COMPENSATION TRUST	FROIs Filed	Timely FROIs	Compliance	Payments Made	Timely Payments	Compliance
CA307 STATE OF MAINE WORKERS' COMPENSATION TRUST	556	504	91%	104	98	94%
Total	556	504	91%	104	98	94%
STATE OF MAINE WORKERS' COMPENSATION TRUST Group Tota	556	504	91% 🔺	104	98	94% 🔺
SYNERNET	FROIs Filed	Timely FROIs	Compliance	Payments Made	Timely Payments	Compliance
CA320 SYNERNET	589	532	90%	97	92	95%
Total	589	532	90%	97	92	95%
SYNERNET Group Total	589	532	90%	97	92	95% 🔺
THE AMERICAN EQUITY UNDERWRITERS CA323 THE AMERICAN EQUITY UNDERWRITERS	FROIs Filed 9	Timely FROIs	Compliance 44%	Payments Made No Filings	Timely Payments No Filings	Compliance No Filings
Total	9	4	44%	No Filings	No Filings	No Filings
THE AMERICAN EQUITY UNDERWRITERS Group Total	9	4	44%	No Filings	No Filings	No Filings

Lost Time FROI and Initial Indemnity Payments Annual

1/1/2019 - 12/31/2019

Insurance Company	Total Lost Time FROIs Filed	Lost Time FROIs Filed Timely	Compliance Percentage	Total Initial Indemnity Payments Made	Initial Indemnity Payments Made Timely	Compliar Percenta	
TRAVELERS INSURANCE	FROIs Filed	Timely FROIs	Compliance	Payments Made	Timely Payments	Complia	nce
CA072 CHARTER OAK FIRE INSURANCE	114	56	49%	50	38	76%	
CA164 FARMINGTON CASUALTY	8	2	25%	4	3	75%	
CA284 PHOENIX INSURANCE	4	2	50%	3	3	100%	
CA306 STANDARD FIRE INSURANCE	21	15	71%	12	9	75%	
CA347 TRAVELERS CASUALTY & SURETY	3	2	67%	1	1	100%	
CA348 TRAVELERS CASUALTY INSURANCE COMPANY OF AMERICA	23	14	61%	8	5	63%	
CA349 TRAVELERS COMMERCIAL CASUALTY	17	6	35%	12	9	75%	
CA343 TRAVELERS INDEMNITY COMPANY	1	0	0%	No Filings	No Filings	No Filings	5
CA346 TRAVELERS INDEMNITY COMPANY OF AMERICA	5	2	40%	1	0	0%	
CA345 TRAVELERS PROPERTY CASUALTY INSURANCE	8	7	88%	4	3	75%	
Total	204	106	52% ▼	95	71	75%	▼
TRAVELERS INSURANCE TPA Administered Claims CA012 ALTERNATIVE SERVICE CONCEPTS LLC	3	2	67%	3	3	100%	
CA110 CONSTITUTION STATE SERVICES	3	0	0%	No Filings	No Filings	No Filings	;
CA190 GALLAGHER BASSETT SERVICES	5	4	80%	1	1	100%	
CA300 SEDGWICK CLAIMS MANAGEMENT SERVICES	8	6	75%	3	3	100%	
CA340 YORK RISK SERVICES	5	3	60%	3	3	100%	
TPA Total	24	15	63% ▼	10	10	100%	A
TRAVELERS INSURANCE Group Total	228	121	53% ▼	105	81	77%	▼
TYSON FOODS INC	FROIs Filed	Timely FROIs	Compliance	Payments Made	Timely Payments	Complia	nce
CA435 TYSON FOODS INC	3	2	67%	3	3	100%	
Total	3	2	67%	3	3	100%	A
TYSON FOODS INC Group Total	3	2	67%	3	3	100%	A
UTICA MUTUAL INSURANCE	FROIs Filed	Timely FROIs	Compliance	Payments Made	Timely Payments	Complia	nce
CA324 UTICA MUTUAL INSURANCE	3	0	0%	3	1	33%	
Total	3	0	0% ▼	3	1	33%	•
UTICA MUTUAL INSURANCE Group Total	3	0	0% ▼	3	1	33%	•
VANLINER INSURANCE CA379 VANLINER INSURANCE	FROIs Filed	Timely FROIs	Compliance 60%	Payments Made	Timely Payments	Complia 67%	nce
Total	5	3	60% ▼	3	2	67%	_
VANLINER INSURANCE Group Total	5	3	60%	3	2	67%	•
WALMART CLAIMS SERVICES	FROIs Filed	Timely FROIs	Compliance	Payments Made	Timely Payments	Complia	nce
CA100 WALMART CLAIMS SERVICES	273	244	89%	38	34	89%	
Total	273	244	89% 🔺	38	34	89%	A
WALMART CLAIMS SERVICES Group Total	273	244	89% 🔺	38	34	89%	A

Maine Workers' Compensation Board Lost Time FROI Filing Benchmark: 85% Initial Indemnity Payment Benchmark: 87% ▲ Indicates benchmark met or exceeded

▼ Indicates benchmark not met

Lost Time FROI and Initial Indemnity Payments Annual

Insurance Company	Total Lost Time FROIs Filed	Lost Time FROIs Filed Timely	Compliance Percentage	Total Initial Indemnity Payments Made	Initial Indemnity Payments Made Timely	Compliand Percentag	
XL INSURANCE	FROIs Filed	Timely FROIs	Compliance	Payments Made	Timely Payments	Complian	се
CA317 T.H.E. INSURANCE	*	*	*	*	*	*	
CA384 XL INSURANCE	*	*	*	*	*	*	
Total	*	*	*	*	*	*	
XL INSURANCE TPA Administered Claims							
CA040 BROADSPIRE SERVICES	2	2	100%	1	1	100%	
CA116 CORVEL ENTERPRISE COMP	5	1	20%	2	0	0%	
CA117 COTTINGHAM & BUTLER CLAIMS SERVICES	3	0	0%	4	0	0%	
CA160 ESIS	2	2	100%	No Filings	No Filings	No Filings	
CA190 GALLAGHER BASSETT SERVICES	66	47	71%	29	22	76%	
CA300 SEDGWICK CLAIMS MANAGEMENT SERVICES	59	52	88%	10	10	100%	
TPA Total	137	104	76% ▼	46	33	72%	_
XL INSURANCE Group Total	137	104	76%	46	33	72%	•
YORK RISK SERVICES	FROIs Filed	Timely FROIs	Compliance	Payments Made	Timely Payments	Complian	се
CA340 YORK RISK SERVICES	29	20	69%	14	10	71%	
Total	29	20	69% ▼	14	10	71%	•
YORK RISK SERVICES Group Total	29	20	69%	14	10	71%	•
ZURICH INSURANCE	FROIs Filed	Timely FROIs	Compliance	Payments Made	Timely Payments	Complian	се
CA021 AMERICAN GUARANTEE & LIABILITY	2	1	50%	No Filings	No Filings	No Filings	
CA022 AMERICAN ZURICH	37	25	68%	14	12	86%	
CA400 ZURICH AMERICAN INSURANCE	23	10	43%	10	7	70%	
CA404 ZURICH AMERICAN INSURANCE COMPANY OF ILLINOIS	5	5	100%	No Filings	No Filings	No Filings	
Total	67	41	61%	24	19	79%	•
ZURICH INSURANCE TPA Administered Claims							
CA040 BROADSPIRE SERVICES	5	2	40%	1	1	100%	
CA070 CANNON COCHRAN MANAGEMENT SERVICES	1	1	100%	1	1	100%	
CA116 CORVEL ENTERPRISE COMP	7	2	29%	1	1	100%	
CA160 ESIS	12	7	58%	4	3	75%	
CA190 GALLAGHER BASSETT SERVICES	46	38	83%	23	21	91%	
CA204 HELMSMAN MANAGEMENT SERVICES	2	1	50%	No Filings	No Filings	No Filings	
CA300 SEDGWICK CLAIMS MANAGEMENT SERVICES	33	28	85%	7	6	86%	
TPA Total	106	79	75% ▼	37	33	89%	A
ZURICH INSURANCE Group Total	173	120	69%	61	52	85%	_

Insurance Company	Total Initial MOPs Filed	Initial MOPs Filed Timely	Compliance Percentage	Total Initial Indemnity NOCs Filed	Initial Indemnity NOCs Filed Timely	Compliand Percentag	
ACADIA INSURANCE	MOPs Filed	Timely MOPs	Compliance	NOCs Filed	Timely NOCs	Complian	се
CA010 ACADIA INSURANCE	71	63	89%	31	24	77%	
Total	71	63	89% 🔺	31	24	77%	•
ACADIA INSURANCE Group Total	71	63	89% 🔺	31	24	77%	•
ACCIDENT FUND INSURANCE ACCIDENT FUND INSURANCE	MOPs Filed	Timely MOPs	Compliance *	NOCs Filed	Timely NOCs	Compliand	ce
Total	*	*	*	*	*	*	
ACCIDENT FUND INSURANCE TPA Administered Claims CA070 CANNON COCHRAN MANAGEMENT SERVICES CA190 GALLAGHER BASSETT SERVICES	No Filings	No Filings	No Filings 25%	No Filings No Filings	No Filings No Filings	No Filings No Filings	
TPA Total	4	1	25%	No Filings	No Filings	No Filings	
ACCIDENT FUND INSURANCE Group Total	4	1	25% ▼	No Filings	No Filings	No Filings	
AIG INSURANCE CA015 AIG CLAIMS, INC	MOPs Filed 26	Timely MOPs 26	Compliance 100%	NOCs Filed 32	Timely NOCs	Compliano 94%	се
Total	26	26	100%	32	30	94%	A
AIG INSURANCE TPA Administered Claims CA040 BROADSPIRE SERVICES	8	7	88%	5	4	80%	
CA160 ESIS	36	28	78%	14	11	79%	
CA190 GALLAGHER BASSETT SERVICES	24	21	88%	30	25	83%	
CA204 HELMSMAN MANAGEMENT SERVICES	2	1	50%	No Filings	No Filings	No Filings	
CA300 SEDGWICK CLAIMS MANAGEMENT SERVICES	18	16	89%	25	25	100%	
TPA Total	88	73	83% 🔻	74	65	88%	•
AIG INSURANCE Group Total	114	99	87%	106	95	90%	A
AIM MUTUAL GROUP CA472 AIM MUTUAL INSURANCE	MOPs Filed	Timely MOPs	Compliance 100%	NOCs Filed	Timely NOCs	Compliand	ce
Total	1	1	100%	1	1	100%	A
AIM MUTUAL GROUP Group Total	1	1	100%	1	1	100%	•
ALTERNATIVE SERVICE CONCEPTS LLC CA012 ALTERNATIVE SERVICE CONCEPTS LLC	MOPs Filed 3	Timely MOPs	Compliance 0%	NOCs Filed No Filings	Timely NOCs No Filings	Compliano No Filings	
Total	3	0	0% ▼	No Filings	No Filings	No Filings	
ALTERNATIVE SERVICE CONCEPTS LLC Group Total	3	0	0% 🔻	No Filings	No Filings	No Filings	

lacktriangle Indicates benchmark met or exceeded

[▼] Indicates benchmark not met

Insurance Company	Total Initial MOPs Filed	Initial MOPs Filed Timely	Compliance Percentage	Total Initial Indemnity NOCs Filed	Initial Indemnity NOCs Filed Timely	Compliance Percentage
AMTRUST INSURANCE	MOPs Filed	Timely MOPs	Compliance	NOCs Filed	Timely NOCs	Compliance
CA437 SECURITY NATIONAL INSURANCE	No Filings	No Filings	No Filings	1	1	100%
CA342 TECHNOLOGY INSURANCE	12	9	75%	4	2	50%
CA381 WESCO INSURANCE	11	9	82%	7	7	100%
Total	23	18	78% ▼	12	10	83% 🔻
AMTRUST INSURANCE Group Total	23	18	78% ▼	12	10	83% ▼
ARCH INSURANCE	MOPs Filed	Timely MOPs	Compliance	NOCs Filed	Timely NOCs	Compliance
ARCH INSURANCE	*	*	*	*	*	*
Total	*	*	*	*	*	*
ARCH INSURANCE TPA Administered Claims						
CA040 BROADSPIRE SERVICES	3	3	100%	No Filings	No Filings	No Filings
CA116 CORVEL ENTERPRISE COMP	1	0	0%	No Filings	No Filings	No Filings
CA117 COTTINGHAM & BUTLER CLAIMS SERVICES	12	6	50%	4	3	75%
CA160 ESIS	1	1	100%	No Filings	No Filings	No Filings
CA190 GALLAGHER BASSETT SERVICES	12	7	58%	3	2	67%
CA204 HELMSMAN MANAGEMENT SERVICES	1	0	0%	No Filings	No Filings	No Filings
CA300 SEDGWICK CLAIMS MANAGEMENT SERVICES	3	2	67%	1	0	0%
CA340 YORK RISK SERVICES	5	4	80%	1	0	0%
TPA Total	38	23	61%	9	5	56% ▼
ARCH INSURANCE Group Total	38	23	61%	9	5	56% ▼
ARROW MUTUAL INSURANCE	MOPs Filed	Timely MOPs	Compliance	NOCs Filed	Timely NOCs	Compliance
CA024 ARROW MUTUAL INSURANCE	No Filings	No Filings	No Filings	No Filings	No Filings	No Filings
Total	No Filings	No Filings	No Filings	No Filings	No Filings	No Filings
ARROW MUTUAL INSURANCE Group Total	No Filings	No Filings	No Filings	No Filings	No Filings	No Filings
BATH IRON WORKS	MOPs Filed	Timely MOPs	Compliance	NOCs Filed	Timely NOCs	Compliance
CA036 BATH IRON WORKS	52	49	94%	7	7	100%
Total	52	49	94%	7	7	100% 🔺
BATH IRON WORKS Group Total	52	49	94%	7	7	100%
BERKSHIRE HATHAWAY INSURANCE	MOPs Filed	Timely MOPs	Compliance	NOCs Filed	Timely NOCs	Compliance
CA114 BERKSHIRE HATHAWAY HOMESTATE INSURANCE	4	0	0%	No Filings	No Filings	No Filings
CA293 REDWOOD FIRE AND CASUALTY INSURANCE	1	0	0%	No Filings	No Filings	No Filings
Total	5	0	0% ▼	No Filings	No Filings	No Filings
BERKSHIRE HATHAWAY INSURANCE Group Total	5	0	0% 🔻	No Filings	No Filings	No Filings

[▲] Indicates benchmark met or exceeded

[▼] Indicates benchmark not met

Insurance Company	Total Initial MOPs Filed	Initial MOPs Filed Timely	Compliance Percentage	Total Initial Indemnity NOCs Filed	Initial Indemnity NOCs Filed Timely	Compliance Percentage
BROADSPIRE SERVICES	MOPs Filed	Timely MOPs	Compliance	NOCs Filed	Timely NOCs	Compliance
CA040 BROADSPIRE SERVICES	20	17	85%	12	11	92%
Total	20	17	85%	12	11	92% 🔺
BROADSPIRE SERVICES Group Total	20	17	85%	12	11	92% 🔺
BROTHERHOOD MUTUAL INSURANCE COMPANY	MOPs Filed	Timely MOPs	Compliance	NOCs Filed	Timely NOCs	Compliance
CA043 BROTHERHOOD MUTUAL INSURANCE COMPANY	1	1	100%	No Filings	No Filings	No Filings
Total	1	1	100%	No Filings	No Filings	No Filings
BROTHERHOOD MUTUAL INSURANCE COMPANY Group Total	1	1	100% 🔺	No Filings	No Filings	No Filings
CANNON COCHRAN MANAGEMENT SERVICES	MOPs Filed	Timely MOPs	Compliance	NOCs Filed	Timely NOCs	Compliance
CA070 CANNON COCHRAN MANAGEMENT SERVICES	98	84	86%	71	68	96%
Total	98	84	86%	71	68	96% 🔺
CANNON COCHRAN MANAGEMENT SERVICES Group Total	98	84	86%	71	68	96% 🔺
CHEROKEE INSURANCE	MOPs Filed	Timely MOPs	Compliance	NOCs Filed	Timely NOCs	Compliance
CA044 CHEROKEE INSURANCE	1	0	0%	No Filings	No Filings	No Filings
Total	1	0	0% ▼	No Filings	No Filings	No Filings
CHEROKEE INSURANCE Group Total	1	0	0% ▼	No Filings	No Filings	No Filings
CHESTERFIELD SERVICES CA080 CHESTERFIELD SERVICES	MOPs Filed 2	Timely MOPs	Compliance 50%	NOCs Filed No Filings	Timely NOCs No Filings	Compliance No Filings
Total	2	1	50% ▼	No Filings	No Filings	No Filings
CHESTERFIELD SERVICES Group Total	2	1	50%	No Filings	No Filings	No Filings

[▲] Indicates benchmark met or exceeded

[▼] Indicates benchmark not met

Insurance Company	Total Initial MOPs Filed	Initial MOPs Filed Timely	Compliance Percentage	Total Initial Indemnity NOCs Filed	Initial Indemnity NOCs Filed Timely	Compliance Percentage
CHUBB INSURANCE	MOPs Filed	Timely MOPs	Compliance	NOCs Filed	Timely NOCs	Compliance
ACE AMERICAN INSURANCE COMPANY	*	*	*	*	*	*
ACE INSURANCE	*	*	*	*	*	*
CA046 CHUBB INSURANCE	*	*	*	*	*	*
CA090 FEDERAL INSURANCE	*	*	*	*	*	*
INDEMNITY INS CO OF NORTH AMERICA	*	*	*	*	*	*
PACIFIC INDEMNITY CO	*	*	*	*	*	*
Total	*	*	*	*	*	*
CHUBB INSURANCE TPA Administered Claims						
CA040 BROADSPIRE SERVICES	1	1	100%	2	2	100%
CA070 CANNON COCHRAN MANAGEMENT SERVICES	7	7	100%	5	5	100%
CA110 CONSTITUTION STATE SERVICES	14	11	79%	15	13	87%
CA116 CORVEL ENTERPRISE COMP	8	2	25%	3	1	33%
CA117 COTTINGHAM & BUTLER CLAIMS SERVICES	1	1	100%	No Filings	No Filings	No Filings
CA160 ESIS	33	23	70%	15	14	93%
CA190 GALLAGHER BASSETT SERVICES	31	24	77%	9	6	67%
CA204 HELMSMAN MANAGEMENT SERVICES	1	0	0%	1	1	100%
CA300 SEDGWICK CLAIMS MANAGEMENT SERVICES	79	78	99%	59	58	98%
CA340 YORK RISK SERVICES	3	3	100%	No Filings	No Filings	No Filings
TPA Total	178	150	84%	109	100	92%
CHUBB INSURANCE Group Total	178	150	84%	109	100	92%
CIANBRO CORPORATION	MOPs Filed	Timely MOPs	Compliance	NOCs Filed	Timely NOCs	Compliance
CA085 CIANBRO CORPORATION	1	1	100%	2	2	100%
Total	1	1	100%	2	2	100%
CIANBRO CORPORATION Group Total	1	1	100% 🔺	2	2	100%
CINCINNATI INSURANCE	MOPs Filed	Timely MOPs	Compliance	NOCs Filed	Timely NOCs	Compliance
CA438 CINCINNATI INSURANCE	1	0	0%	No Filings	No Filings	No Filings
Total	1	0	0% ▼	No Filings	No Filings	No Filings
CINCINNATI INSURANCE Group Total	1	0	0% 🔻	No Filings	No Filings	No Filings

[▲] Indicates benchmark met or exceeded

[▼] Indicates benchmark not met

Initial MOP and Initial Indemnity NOC Filings
Annual
1/1/2019 -12/31/2019

Insurance Company	Total Initial MOPs Filed	Initial MOPs Filed Timely	Compliance Percentage	Total Initial Indemnity NOCs Filed	Initial Indemnity NOCs Filed Timely	Compliance Percentage	
CNA INSURANCE	MOPs Filed	Timely MOPs	Compliance	NOCs Filed	Timely NOCs	Compliance	,
CA017 AMERICAN CASUALTY COMPANY OF READING PA	2	1	50%	No Filings	No Filings	No Filings	
CA083 CNA CLAIMS PLUS	2	2	100%	No Filings	No Filings	No Filings	
CA050 CONTINENTAL CASUALTY	5	1	20%	No Filings	No Filings	No Filings	
CA271 NATIONAL FIRE INSURANCE	3	0	0%	No Filings	No Filings	No Filings	
CA329 VALLEY FORGE INSURANCE COMPANY	No Filings	No Filings	No Filings	No Filings	No Filings	No Filings	
Tota		4	33% ▼	No Filings	No Filings	No Filings	П
CNA INSURANCE TPA Administered Claims	No Ellana	No Eller	No ETrans		_	4000/	
CA040 BROADSPIRE SERVICES	No Filings	No Filings	No Filings	1	1	100%	
CA190 GALLAGHER BASSETT SERVICES	No Filings	No Filings	No Filings	No Filings	No Filings	No Filings	\perp
TPA Tota	I No Filings	No Filings	No Filings	1	1	100%	
CNA INSURANCE Group Total	12	4	33% ▼	1	1	100%	A
CONSTITUTION STATE SERVICES	MOPs Filed	Timely MOPs	Compliance	NOCs Filed	Timely NOCs	Compliance	,
CA110 CONSTITUTION STATE SERVICES	14	11	79%	18	15	83%	
Tota	14	11	79% ▼	18	15	83%	▼.
CONSTITUTION STATE SERVICES Group Total	14	11	79%	18	15	83%	▼
CONTINENTAL INDEMNITY	MOPs Filed	Timely MOPs	Compliance	NOCs Filed	Timely NOCs	Compliance	,
CA115 CONTINENTAL INDEMNITY	1	1	100%	No Filings	No Filings	No Filings	
Tota	1	1	100%	No Filings	No Filings	No Filings	
CONTINENTAL INDEMNITY Group Total	1	1	100%	No Filings	No Filings	No Filings	
CORVEL ENTERPRISE COMP	MOPs Filed	Timely MOPs	Compliance	NOCs Filed	Timely NOCs	Compliance	,
CA116 CORVEL ENTERPRISE COMP	19	7	37%	11	5	45%	
Tota	19	7	37% ▼	11	5	45%	▼
CORVEL ENTERPRISE COMP Group Total	l 19	7	37% ▼	11	5	45%	▼
COTTINGHAM & BUTLER CLAIMS SERVICES	MOPs Filed	Timely MOPs	Compliance	NOCs Filed	Timely NOCs	Compliance)
CA117 COTTINGHAM & BUTLER CLAIMS SERVICES	17	7	41%	4	3	75%	
Tota	l 17	7	41% 🔻	4	3	75%	▼
COTTINGHAM & BUTLER CLAIMS SERVICES Group Total	l 17	7	41%	4	3	75%	▼
CROSS INSURANCE	MOPs Filed	Timely MOPs	Compliance	NOCs Filed	Timely NOCs	Compliance)
CA093 CROSS INSURANCE	143	136	95%	286	285	100%	
Tota	l 143	136	95%	286	285	100%	
CROSS INSURANCE Group Total	l 143	136	95%	286	285	100%	A
EASTERN ALLIANCE INSURANCE	MOPs Filed	Timely MOPs	Compliance	NOCs Filed	Timely NOCs	Compliance	
CA141 EASTERN ALLIANCE INSURANCE	96	88	92%	21	21	100%	
Tota	l 96	88	92%	21	21	100%	A
EASTERN ALLIANCE INSURANCE Group Total	J 96	88	92%	21	21	100%	A

Maine Workers' Compensation Board

Initial MOP Filing Benchmark: 85% Initial Indemnity NOC Benchmark: 90%

[▲] Indicates benchmark met or exceeded

[▼] Indicates benchmark not met

Insurance Company	Total Initial MOPs Filed	Initial MOPs Filed Timely	Compliance Percentage	Total Initial Indemnity NOCs Filed	Initial Indemnity NOCs Filed Timely	Compliance Percentage
ELECTRIC INSURANCE CA150 ELECTRIC INSURANCE	MOPs Filed	Timely MOPs	Compliance *	NOCs Filed	Timely NOCs	Compliance *
Total	*	*	*	*	*	*
ELECTRIC INSURANCE TPA Administered Claims						
CA300 SEDGWICK CLAIMS MANAGEMENT SERVICES	3	3	100%	2	2	100%
TPA Total	3	3	100%	2	2	100%
ELECTRIC INSURANCE Group Total	3	3	100%	2	2	100%
EMPLOYERS HOLDING INSURANCE	MOPs Filed	Timely MOPs	Compliance	NOCs Filed	Timely NOCs	Compliance
CA480 EMPLOYERS ASSURANCE COMPANY	*	*	*	*	*	*
CA481 EMPLOYERS COMPENSATION INSURANCE	*	*	*	*	*	*
CA479 EMPLOYERS PREFERRED INSURANCE	*	*	*	*	*	*
Total EMPLOYERS HOLDING INSURANCE TPA Administered Claims CA040 BROADSPIRE SERVICES	*	*	* 100%	*	*	* 100%
TPA Total	4	4	100%	2	2	100%
EMPLOYERS HOLDING INSURANCE Group Total	4	4	100%	2	2	100% 🔺
ESIS	MOPs Filed	Timely MOPs	Compliance	NOCs Filed	Timely NOCs	Compliance
CA160 ESIS	79	56	71%	40	34	85%
Total	79	56	71% 🔻	40	34	85% ▼
ESIS Group Total	79	56	71%	40	34	85% ▼
EVEREST REINS HOLDINGS GROUP EVEREST REINS HOLDINGS	MOPs Filed	Timely MOPs	Compliance	NOCs Filed	Timely NOCs	Compliance
Total	*	*	*	*	*	*
EVEREST REINS HOLDINGS GROUP TPA Administered Claims						
CA040 BROADSPIRE SERVICES	No Filings	No Filings	No Filings	No Filings	No Filings	No Filings
CA116 CORVEL ENTERPRISE COMP	No Filings	No Filings	No Filings	No Filings	No Filings	No Filings
CA190 GALLAGHER BASSETT SERVICES	No Filings	No Filings	No Filings	No Filings	No Filings	No Filings
CA300 SEDGWICK CLAIMS MANAGEMENT SERVICES	1	0	0%	No Filings	No Filings	No Filings
TPA Total	1	0	0% ▼	No Filings	No Filings	No Filings
EVEREST REINS HOLDINGS GROUP Group Total	1	0	0% 🔻	No Filings	No Filings	No Filings

Insurance Company	Total Initial MOPs Filed	Initial MOPs Filed Timely	Compliance Percentage	Total Initial Indemnity NOCs Filed	Initial Indemnity NOCs Filed Timely	Compliance Percentage
FAIRFAX FINANCIAL GROUP	MOPs Filed	Timely MOPs	Compliance	NOCs Filed	Timely NOCs	Compliance
CA257 NORTH RIVER INSURANCE	1	0	0%	No Filings	No Filings	No Filings
CA375 UNITED STATES FIRE INSURANCE	No Filings	No Filings	No Filings	No Filings	No Filings	No Filings
Total	No Filings	No Filings	No Filings	No Filings	No Filings	No Filings
FAIRFAX FINANCIAL GROUP TPA Administered Claims						
CA040 BROADSPIRE SERVICES	No Filings	No Filings	No Filings	1	1	100%
TPA Total	No Filings	No Filings	No Filings	1	1	100%
FAIRFAX FINANCIAL GROUP Group Total	No Filings	No Filings	No Filings	1	1	100% 🔺
FEDERATED MUTUAL INSURANCE	MOPs Filed	Timely MOPs	Compliance	NOCs Filed	Timely NOCs	Compliance
CA091 FEDERATED MUTUAL INSURANCE	12	2	17%	5	5	100%
CA439 FEDERATED RESERVE	No Filings	No Filings	No Filings	1	1	100%
CA092 FEDERATED SERVICE INSURANCE	2	0	0%	No Filings	No Filings	No Filings
Total	14	2	14%	6	6	100%
FEDERATED MUTUAL INSURANCE Group Total	14	2	14%	6	6	100%
FRANKENMUTH INSURANCE	MOPs Filed	Timely MOPs	Compliance	NOCs Filed	Timely NOCs	Compliance
CA274 PATRIOT INSURANCE	No Filings	No Filings	No Filings	1	1	100%
Total	No Filings	No Filings	No Filings	1	1	100%
FRANKENMUTH INSURANCE Group Total	No Filings	No Filings	No Filings	1	1	100%
FUTURECOMP	MOPs Filed	Timely MOPs	Compliance	NOCs Filed	Timely NOCs	Compliance
CA175 FUTURECOMP	45	41	90%	42	41	98%
Total	44	40	91% 🔺	42	41	98% 🔺
FUTURECOMP Group Total	44	40	91% 🔺	42	41	98% 🔺
GALLAGHER BASSETT SERVICES	MOPs Filed	Timely MOPs	Compliance	NOCs Filed	Timely NOCs	Compliance
CA190 GALLAGHER BASSETT SERVICES	179	143	80%	72	56	78%
Total	179	143	80% 🔻	72	56	78% ▼
GALLAGHER BASSETT SERVICES Group Total	179	143	80%	72	56	78% ▼
GREAT AMERICAN INSURANCE	MOPs Filed	Timely MOPs	Compliance	NOCs Filed	Timely NOCs	Compliance
CA192 GREAT AMERICAN ALLIANCE	1	0	0%	No Filings	No Filings	No Filings
CA193 GREAT AMERICAN INSURANCE	1	0	0%	No Filings	No Filings	No Filings
Total	2	0	0% ▼	No Filings	No Filings	No Filings
GREAT AMERICAN INSURANCE TPA Administered Claims						
CA323 THE AMERICAN EQUITY UNDERWRITERS	No Filings	No Filings	No Filings	No Filings	No Filings	No Filings
TPA Total	No Filings	No Filings	No Filings	No Filings	No Filings	No Filings
GREAT AMERICAN INSURANCE Group Total	2	0	0% 🔻	No Filings	No Filings	No Filings

Insurance Company	Total Initial MOPs Filed	Initial MOPs Filed Timely	Compliance Percentage	Total Initial Indemnity NOCs Filed	Initial Indemnity NOCs Filed Timely	Complianc Percentag	
GREAT FALLS INSURANCE GREAT FALLS INSURANCE	MOPs Filed	Timely MOPs	Compliance	NOCs Filed	Timely NOCs	Compliand	;e
Total	*	*	*	*	*	*	
GREAT FALLS INSURANCE TPA Administered Claims							
CA070 CANNON COCHRAN MANAGEMENT SERVICES	1	1	100%	4	4	100%	
TPA Total	1	1	100%	4	4	100%	•
GREAT FALLS INSURANCE Group Total	1	1	100%	4	4	100%	•
	•	·				100,0	
GREAT WEST INSURANCE	MOPs Filed	Timely MOPs	Compliance	NOCs Filed	Timely NOCs	Complianc	:e
CA196 GREAT WEST INSURANCE	3	2	67%	No Filings	No Filings	No Filings	
Total	3	2	67% ▼	No Filings	No Filings	No Filings	
GREAT WEST INSURANCE Group Total	3	2	67%	No Filings	No Filings	No Filings	
GUARD INSURANCE	MOPs Filed	Timely MOPs	Compliance	NOCs Filed	Timely NOCs	Complianc	e:e
CA019 AMGUARD INSURANCE	6	3	50%	1	0	0%	
CA140 EASTGUARD INSURANCE	3	3	100%	No Filings	No Filings	No Filings	
CA272 NORGUARD INSURANCE	5	4	80%	No Filings	No Filings	No Filings	
Total	14	10	71% 🔻	1	0	0%	•
GUARD INSURANCE Group Total	14	10	71% 🔻	1	0	0%	V
HANNAFORD BROTHERS	MOPs Filed	Timely MOPs	Compliance	NOCs Filed	Timely NOCs	Compliano	e:
CA201 HANNAFORD BROTHERS	107	58	54%	44	32	73%	
Total	107	58	54% ▼	44	32	73%	•
HANNAFORD BROTHERS Group Total	107	58	54% ▼	44	32	73%	•
HANOVER INSURANCE	MOPs Filed	Timely MOPs	Compliance	NOCs Filed	Timely NOCs	Compliano	e:e
CA430 ALLMERICA FINANCIAL ALLIANCE	1	1	100%	No Filings	No Filings	No Filings	
CA428 ALLMERICA FINANCIAL BENEFIT INSURANCE	6	2	33%	2	2	100%	
CA048 CITIZENS INSURANCE COMPANY OF AMERICA	4	3	75%	2	1	50%	
CA429 HANOVER AMERICAN INSURANCE	1	1	100%	No Filings	No Filings	No Filings	
CA202 HANOVER INSURANCE	9	6	67%	No Filings	No Filings	No Filings	
CA228 MASSACHUSETTS BAY INSURANCE	6	4	67%	3	3	100%	
Total	27	17	63% ▼	7	6	86%	•
HANOVER INSURANCE Group Total	27	17	63%	7	6	86%	_

[▼] Indicates benchmark not met

Insurance Company	Total Initial MOPs Filed	Initial MOPs Filed Timely	Compliance Percentage	Total Initial Indemnity NOCs Filed	Initial Indemnity NOCs Filed Timely	Complia Percent	
HARTFORD INSURANCE	MOPs Filed	Timely MOPs	Compliance	NOCs Filed	Timely NOCs	Complia	nce
CA188 HARTFORD ACCIDENT & INDEMNITY	1	1	100%	3	3	100%	
CA185 HARTFORD CASUALTY INSURANCE	3	2	67%	1	0	0%	
CA203 HARTFORD FIRE INSURANCE	4	3	75%	2	2	100%	
CA186 HARTFORD INSURANCE COMPANY OF THE MIDWEST	7	6	86%	3	3	100%	
CA187 HARTFORD UNDERWRITERS INSURANCE	11	8	73%	1	1	100%	
CA288 PROPERTY & CASUALTY INSURANCE COMPANY OF HARTFORD	32	27	84%	14	13	93%	
CA296 SENTINEL INSURANCE	3	3	100%	2	2	100%	
CA319 TRUMBULL INSURANCE	5	4	80%	8	6	75%	
CA321 TWIN CITY FIRE INSURANCE	3	3	100%	1	1	100%	
Total	69	57	83% 🔻	35	31	89%	_
HARTFORD INSURANCE TPA Administered Claims							
CA070 CANNON COCHRAN MANAGEMENT SERVICES	5	4	80%	5	4	80%	
CA116 CORVEL ENTERPRISE COMP	No Filings	No Filings	No Filings	3	1	33%	
CA300 SEDGWICK CLAIMS MANAGEMENT SERVICES	3	3	100%	5	4	80%	
TPA Total	8	7	88% 🔺	13	9	69%	_
HARTFORD INSURANCE Group Total	77	64	83% 🔻	48	40	83%	•
HELMSMAN MANAGEMENT SERVICES	MOPs Filed	Timely MOPs	Compliance	NOCs Filed	Timely NOCs	Complia	nce
CA204 HELMSMAN MANAGEMENT SERVICES	13	9	69%	8	5	63%	
Total	13	9	69% ▼	8	5	63%	V
HELMSMAN MANAGEMENT SERVICES Group Total	13	9	69% ▼	8	5	63%	•
LIBERTY MUTUAL INSURANCE	MOPs Filed	Timely MOPs	Compliance	NOCs Filed	Timely NOCs	Complia	nce
CA003 AMERICAN FIRE & CASUALTY INSURANCE	8	6	75%	4	3	75%	
CA380 EMPLOYERS INSURANCE OF WAUSAU	5	4	80%	1	1	100%	
CA210 LIBERTY MUTUAL INSURANCE	81	66	81%	46	40	87%	
CA406 OHIO CASUALTY INSURANCE	2	1	50%	3	3	100%	
CA407 OHIO SECURITY INSURANCE	12	10	83%	4	3	75%	
CA408 WEST AMERICAN INSURANCE	2	2	100%	1	1	100%	
Total	110	89	81% 🔻	59	51	86%	_
LIBERTY MUTUAL INSURANCE Group Total	110	89	81% 🔻	59	51	86%	•
MAINE AUTOMOBILE DEALERS ASSOCIATION	MOPs Filed	Timely MOPs	Compliance	NOCs Filed	Timely NOCs	Complia	nce
CA220 MAINE AUTOMOBILE DEALERS ASSOCIATION	41	34	83%	6	5	83%	
Total	41	34	83% 🔻	6	5	83%	•
MAINE AUTOMOBILE DEALERS ASSOCIATION Group Total	41	34	83% 🔻	6	5	83%	_

[▲] Indicates benchmark met or exceeded

[▼] Indicates benchmark not met

Initial MOP and Initial Indemnity NOC Filings
Annual
1/1/2019 -12/31/2019

Insurance Company	Total Initial MOPs Filed	Initial MOPs Filed Timely	Compliance Percentage	Total Initial Indemnity NOCs Filed	Initial Indemnity NOCs Filed Timely	Compliance Percentage
MAINE EMPLOYERS' MUTUAL INSURANCE	MOPs Filed	Timely MOPs	Compliance	NOCs Filed	Timely NOCs	Compliance
CA260 MAINE EMPLOYERS' MUTUAL INSURANCE	1316	1131	86%	1026	968	94%
Total	1316	1131	86%	1026	968	94%
MAINE EMPLOYERS' MUTUAL INSURANCE TPA Administered Claims CA070 CANNON COCHRAN MANAGEMENT SERVICES	No Filings	No Filings	No Filings	1	1	100%
TPA Total	No Filings	No Filings	No Filings	1	1	100%
MAINE EMPLOYERS' MUTUAL INSURANCE Group Total	1316	1131	86% 🔺	1027	969	94% 🔺
MAINE HEALTHCARE ASSOCIATION CA234 MAINE HEALTHCARE ASSOCIATION	MOPs Filed 13	Timely MOPs	Compliance 69%	NOCs Filed	Timely NOCs	Compliance
Total	13	9	69% ▼	15	15	100%
MAINE HEALTHCARE ASSOCIATION Group Total	13	9	69%	15	15	100%
MAINE MOTOR TRANSPORT ASSOCIATION CA230 MAINE MOTOR TRANSPORT ASSOCIATION	MOPs Filed 37	Timely MOPs 37	Compliance 100%	NOCs Filed 28	Timely NOCs	Compliance 100%
Total	37	37	100%	28	28	100%
MAINE MOTOR TRANSPORT ASSOCIATION Group Total	37	37	100%	28	28	100%
MAINE MUNICIPAL ASSOCIATION CA225 MAINE MUNICIPAL ASSOCIATION	MOPs Filed 244	Timely MOPs 232	Compliance 95%	NOCs Filed 206	Timely NOCs	Compliance 98%
Total	244	232	95%	206	202	98%
MAINE MUNICIPAL ASSOCIATION Group Total	244	232	95%	206	202	98% 🔺
MAINE SCHOOL MANAGEMENT ASSOCIATION	MOPs Filed	Timely MOPs	Compliance	NOCs Filed	Timely NOCs	Compliance
CA250 MAINE SCHOOL MANAGEMENT ASSOCIATION	84	78	93%	43	41	95%
Total	84	78	93%	43	41	95%
MAINE SCHOOL MANAGEMENT ASSOCIATION Group Total	84	78	93%	43	41	95% 🔺
MITSUI SUMITOMO INS CO OF AMERICA MITSUI SUMITOMO INS CO OF AMERICA	MOPs Filed	Timely MOPs	Compliance *	NOCs Filed	Timely NOCs	Compliance
Total	*	*	*	*	*	*
MITSUI SUMITOMO INS CO OF AMERICA TPA Administered Claims CA070 CANNON COCHRAN MANAGEMENT SERVICES	2	1	50%	No Filings	No Filings	No Filings
TPA Total	2	1	50% ▼	No Filings	No Filings	No Filings
MITSUI SUMITOMO INS CO OF AMERICA Group Total	2	1	50% ▼	No Filings	No Filings	No Filings
NATIONAL INTERSTATE INSURANCE	MOPs Filed	Timely MOPs	Compliance	NOCs Filed	Timely NOCs	Compliance
CA267 NATIONAL INTERSTATE INSURANCE COMPANY	1	1	100%	No Filings	No Filings	No Filings
Total	1	1	100%	No Filings	No Filings	No Filings
NATIONAL INTERSTATE INSURANCE Group Total	1	1	100%	No Filings	No Filings	No Filings

Maine Workers' Compensation Board

▲ Indicates benchmark met or exceeded

▼ Indicates benchmark not met

Insurance Company	Total Initial MOPs Filed	Initial MOPs Filed Timely	Compliance Percentage	Total Initial Indemnity NOCs Filed	Initial Indemnity NOCs Filed Timely	Compliance Percentage
NATIONAL LIABILITY & FIRE INSURANCE	MOPs Filed	Timely MOPs	Compliance	NOCs Filed	Timely NOCs	Compliance
CA474 NATIONAL LIABILITY AND FIRE INSURANCE	1	1	100%	No Filings	No Filings	No Filings
Tot	al 1	1	100%	No Filings	No Filings	No Filings
NATIONAL LIABILITY & FIRE INSURANCE Group Tot	al 1	1	100%	No Filings	No Filings	No Filings
NATIONWIDE INSURANCE	MOPs Filed	Timely MOPs	Compliance	NOCs Filed	Timely NOCs	Compliance
CA291 NATIONWIDE AGRIBUSINESS INSURANCE	1	0	0%	No Filings	No Filings	No Filings
Tot	al 1	0	0% ▼	No Filings	No Filings	No Filings
NATIONWIDE INSURANCE Group Tot	al 1	0	0% ▼	No Filings	No Filings	No Filings
NEXT LEVEL ADMINISTRATOR LLC	MOPs Filed	Timely MOPs	Compliance	NOCs Filed	Timely NOCs	Compliance
CA433 NEXT LEVEL ADMINISTRATOR LLC	2	0	0%	No Filings	No Filings	No Filings
Tot	al 2	0	0% ▼	No Filings	No Filings	No Filings
NEXT LEVEL ADMINISTRATOR LLC Group Tot	al 2	0	0% 🔻	No Filings	No Filings	No Filings
NGM INSURANCE	MOPs Filed	Timely MOPs	Compliance	NOCs Filed	Timely NOCs	Compliance
CA265 NGM INSURANCE	1	1	100%	1	1	100%
Tot	al 1	1	100%	1	1	100%
NGM INSURANCE Group Tot	al 1	1	100% 🔺	1	1	100%
OLD REPUBLIC INSURANCE	MOPs Filed	Timely MOPs	Compliance	NOCs Filed	Timely NOCs	Compliance
OLD REPUBLIC GENERAL INSURANCE CORP.	*	*	*	*	*	*
OLD REPUBLIC INSURANCE	*	*	*	*	*	*
Tot	al *	*	*	*	*	*
OLD REPUBLIC INSURANCE TPA Administered Claims						
CA070 CANNON COCHRAN MANAGEMENT SERVICES	23	21	91%	12	12	100%
CA110 CONSTITUTION STATE SERVICES	No Filings	No Filings	No Filings	No Filings	No Filings	No Filings
CA116 CORVEL ENTERPRISE COMP	1	1	100%	No Filings	No Filings	No Filings
CA160 ESIS	1	0	0%	No Filings	No Filings	No Filings
CA190 GALLAGHER BASSETT SERVICES	8	7	88%	3	2	67%
CA204 HELMSMAN MANAGEMENT SERVICES	1	1	100%	No Filings	No Filings	No Filings
CA300 SEDGWICK CLAIMS MANAGEMENT SERVICES	9	8	89%	7	7	100%
TPA Tot	al 43	38	88% 🔺	22	21	95% 🔺
OLD REPUBLIC INSURANCE Group Tot	al 43	38	88%	22	21	95%

[▲] Indicates benchmark met or exceeded

[▼] Indicates benchmark not met

Insurance Company	Total Initial MOPs Filed	Initial MOPs Filed Timely	Compliance Percentage	Total Initial Indemnity NOCs Filed	Initial Indemnity NOCs Filed Timely	Compliance Percentage
PENNSYLVANIA MFG ASSN	MOPs Filed	Timely MOPs	Compliance	NOCs Filed	Timely NOCs	Compliance
MANUFACTURERS ALLIANCE INSURANCE	*	*	*	*	*	*
PENNSYLVANIA MFG ASSN	*	*	*	*	*	*
PENNSYLVANIA MFG INDEMNITY CO	*	*	*	*	*	*
Total	*	*	*	*	*	*
PENNSYLVANIA MFG ASSN TPA Administered Claims						
CA190 GALLAGHER BASSETT SERVICES	18	11	61%	7	5	71%
CA323 THE AMERICAN EQUITY UNDERWRITERS	No Filings	No Filings	No Filings	No Filings	No Filings	No Filings
TPA Total	18	11	61%	7	5	71% 🔻
PENNSYLVANIA MFG ASSN Group Total	18	11	61%	7	5	71% 🔻
PROTECTIVE INSURANCE CA277 PROTECTIVE INSURANCE COMPANY	MOPs Filed	Timely MOPs	Compliance *	NOCs Filed	Timely NOCs	Compliance
Total PROTECTIVE INSURANCE TPA Administered Claims	*	*	*	*	*	*
CA340 YORK RISK SERVICES	3	1	33%	1	0	0%
TPA Total	3	1	33% ▼	1	0	0% ▼
PROTECTIVE INSURANCE Group Total	3	1	33% 🔻	1	0	0% ▼
QBE INSURANCE GROUP QBE INSURANCE GROUP	MOPs Filed	Timely MOPs *	Compliance *	NOCs Filed	Timely NOCs	Compliance *
Total	*	*	*	*	*	*
QBE INSURANCE GROUP TPA Administered Claims						
CA190 GALLAGHER BASSETT SERVICES	1	1	100%	No Filings	No Filings	No Filings
CA300 SEDGWICK CLAIMS MANAGEMENT SERVICES	5	5	100%	10	10	100%
TPA Total	6	6	100%	10	10	100%
QBE INSURANCE GROUP Group Total	6	6	100%	10	10	100%

Insurance Company	Total Initial MOPs Filed	Initial MOPs Filed Timely	Compliance Percentage	Total Initial Indemnity NOCs Filed	Initial Indemnity NOCs Filed Timely	Compliance Percentage
SAFETY NATIONAL CASUALTY CORP SAFETY NATIONAL CASUALTY CORP	MOPs Filed	Timely MOPs	Compliance	NOCs Filed	Timely NOCs	Compliance
Total	*	*	*	*	*	*
SAFETY NATIONAL CASUALTY CORP TPA Administered Claims CA040 BROADSPIRE SERVICES	2	1	50%	1	1	100%
CA070 CANNON COCHRAN MANAGEMENT SERVICES	3	2	67%	1	1	100%
CA116 CORVEL ENTERPRISE COMP	6	4	67%	3	1	33%
CA160 ESIS	No Filings	No Filings	No Filings	3	3	100%
CA190 GALLAGHER BASSETT SERVICES	12	9	75%	2	2	100%
CA204 HELMSMAN MANAGEMENT SERVICES	No Filings	No Filings	No Filings	No Filings	No Filings	No Filings
CA300 SEDGWICK CLAIMS MANAGEMENT SERVICES	9	9	100%	9	9	100%
CA340 YORK RISK SERVICES	No Filings	No Filings	No Filings	No Filings	No Filings	No Filings
TPA Total	32	25	78% ▼	19	17	89% 🔻
SAFETY NATIONAL CASUALTY CORP Group Total	32	25	78%	19	17	89% 🔻
SEDGWICK CLAIMS MANAGEMENT SERVICES CA300 SEDGWICK CLAIMS MANAGEMENT SERVICES	MOPs Filed 181	Timely MOPs 169	Compliance 93%	NOCs Filed 172	Timely NOCs 169	Compliance 98%
Total	181	169	93%	172	169	98%
SEDGWICK CLAIMS MANAGEMENT SERVICES Group Total	181	169	93% 🔺	172	169	98%
SENTRY INSURANCE	MOPs Filed	Timely MOPs	Compliance	NOCs Filed	Timely NOCs	Compliance
CA207 FLORISTS MUTUAL INSURANCE	No Filings	No Filings	No Filings	No Filings	No Filings	No Filings
CA426 MIDDLESEX INSURANCE COMPANY	1	1	100%	No Filings	No Filings	No Filings
CA402 SENTRY CASUALTY	40	39	98%	8	8	100%
CA305 SENTRY INSURANCE	7	7	100%	4	4	100%
CA308 SENTRY SELECT INSURANCE	No Filings	No Filings	No Filings	No Filings	No Filings	No Filings
Total	48	47	98%	12	12	100%
SENTRY INSURANCE Group Total	48	47	98% 🔺	12	12	100%
SOMPO JAPAN INSURANCE SOMPO JAPAN INSURANCE COMPANY OF AMERICA	MOPs Filed	Timely MOPs	Compliance	NOCs Filed	Timely NOCs	Compliance
Total SOMPO JAPAN INSURANCE TPA Administered Claims	*	*	*	*	*	*
CA190 GALLAGHER BASSETT SERVICES	4	4	100%	No Filings	No Filings	No Filings
TPA Total	4	4	100%	No Filings	No Filings	No Filings
SOMPO JAPAN INSURANCE Group Total	4	4	100%	No Filings	No Filings	No Filings

[▲] Indicates benchmark met or exceeded

[▼] Indicates benchmark not met

Insurance Company	Total Initial MOPs Filed	Initial MOPs Filed Timely	Compliance Percentage	Total Initial Indemnity NOCs Filed	Initial Indemnity NOCs Filed Timely	Complianc Percentag	
STARR INDEMNITY INSURANCE STARR INDEMNITY INSURANCE	MOPs Filed	Timely MOPs *	Compliance *	NOCs Filed	Timely NOCs	Compliand *	е
Total	*	*	*	*	*	*	
STARR INDEMNITY INSURANCE TPA Administered Claims CA160 ESIS	1	0	0%	No Filings	No Filings	No Filings	
CA190 GALLAGHER BASSETT SERVICES	4	4	100%	4	3	75%	
CA300 SEDGWICK CLAIMS MANAGEMENT SERVICES	1	1	100%	No Filings	No Filings	No Filings	
TPA Total	6	5	83% 🔻	4	3	75%	•
STARR INDEMNITY INSURANCE Group Total	6	5	83% 🔻	4	3	75%	•
STATE OF MAINE WORKERS' COMPENSATION TRUST CA307 STATE OF MAINE WORKERS' COMPENSATION TRUST	MOPs Filed	Timely MOPs	Compliance 96%	NOCs Filed	Timely NOCs	Compliand	е
Total	104	100	96%	104	101	97%	A
STATE OF MAINE WORKERS' COMPENSATION TRUST Group Total	104	100	96%	104	101	97%	A
SYNERNET	MOPs Filed	Timely MOPs	Compliance	NOCs Filed	Timely NOCs	Compliano	е
CA320 SYNERNET	97	90	93%	164	159	97%	
Total	97	90	93%	164	159	97%	A
SYNERNET Group Total	97	90	93% 🔺	164	159	97%	A
THE AMERICAN EQUITY UNDERWRITERS CA323 THE AMERICAN EQUITY UNDERWRITERS	MOPs Filed No Filings	Timely MOPs No Filings	Compliance No Filings	NOCs Filed No Filings	Timely NOCs No Filings	Compliand No Filings	е
Total	No Filings	No Filings	No Filings	No Filings	No Filings	No Filings	
THE AMERICAN EQUITY UNDERWRITERS Group Total	No Filings	No Filings	No Filings	No Filings	No Filings	No Filings	

Initial MOP and Initial Indemnity NOC Filings
Annual
1/1/2019 -12/31/2019

Insurance Company	Total Initial MOPs Filed	Initial MOPs Filed Timely	Compliance Percentage	Total Initial Indemnity NOCs Filed	Initial Indemnity NOCs Filed Timely	Compliance Percentage
TRAVELERS INSURANCE	MOPs Filed	Timely MOPs	Compliance	NOCs Filed	Timely NOCs	Compliance
CA072 CHARTER OAK FIRE INSURANCE	50	29	58%	34	28	82%
CA164 FARMINGTON CASUALTY	4	0	0%	1	1	100%
CA284 PHOENIX INSURANCE	3	3	100%	1	1	100%
CA306 STANDARD FIRE INSURANCE	12	7	58%	7	7	100%
CA347 TRAVELERS CASUALTY & SURETY	1	0	0%	No Filings	No Filings	No Filings
CA348 TRAVELERS CASUALTY INSURANCE COMPANY OF AMERICA	8	4	50%	5	4	80%
CA349 TRAVELERS COMMERCIAL CASUALTY	12	4	33%	2	1	50%
CA343 TRAVELERS INDEMNITY COMPANY	No Filings	No Filings	No Filings	No Filings	No Filings	No Filings
CA346 TRAVELERS INDEMNITY COMPANY OF AMERICA	1	0	0%	3	3	100%
CA345 TRAVELERS PROPERTY CASUALTY INSURANCE	4	2	50%	2	2	100%
Total	95	49	52% ▼	55	47	85% ▼
TRAVELERS INSURANCE TPA Administered Claims CA012 ALTERNATIVE SERVICE CONCEPTS LLC	3	0	0%	No Filings	No Filings	No Filings
CA110 CONSTITUTION STATE SERVICES	No Filings	No Filings	No Filings	2	1	50%
CA190 GALLAGHER BASSETT SERVICES	1	1	100%	2	2	100%
CA300 SEDGWICK CLAIMS MANAGEMENT SERVICES	3	2	67%	1	1	100%
CA340 YORK RISK SERVICES	3	1	33%	No Filings	No Filings	No Filings
TPA Total	10	4	40% ▼	5	4	80% ▼
TRAVELERS INSURANCE Group Total	105	53	50% ▼	60	51	85% ▼
TYSON FOODS INC	MOPs Filed	Timely MOPs	Compliance	NOCs Filed	Timely NOCs	Compliance
CA435 TYSON FOODS INC	3	2	67%	No Filings	No Filings	No Filings
Total	3	2	67%	No Filings	No Filings	No Filings
TYSON FOODS INC Group Total	3	2	67%	No Filings	No Filings	No Filings
UTICA MUTUAL INSURANCE	MOPs Filed	Timely MOPs	Compliance	NOCs Filed	Timely NOCs	Compliance
CA324 UTICA MUTUAL INSURANCE	3	2	67%	No Filings	No Filings	No Filings
Total	3	2	67% ▼	No Filings	No Filings	No Filings
UTICA MUTUAL INSURANCE Group Total	3	2	67%	No Filings	No Filings	No Filings
VANLINER INSURANCE	MOPs Filed	Timely MOPs	Compliance	NOCs Filed	Timely NOCs	Compliance
CA379 VANLINER INSURANCE	3	3	100%	No Filings	No Filings	No Filings
Total	3	3	100%	No Filings	No Filings	No Filings
VANLINER INSURANCE Group Total	3	3	100%	No Filings	No Filings	No Filings
WALMART CLAIMS SERVICES	MOPs Filed	Timely MOPs	Compliance	NOCs Filed	Timely NOCs	Compliance
CA100 WALMART CLAIMS SERVICES	38	29	76%	86	80	93%
Total	38	29	76% ▼	86	80	93% 🔺
WALMART CLAIMS SERVICES Group Total	38	29	76%	86	80	93% 🔺

[▲] Indicates benchmark met or exceeded

[▼] Indicates benchmark not met

Initial MOP and Initial Indemnity NOC Filings Annual 1/1/2019 -12/31/2019

Insurance Company	Total Initial MOPs Filed	Initial MOPs Filed Timely	Compliance Percentage	Total Initial Indemnity NOCs Filed	Initial Indemnity NOCs Filed Timely	Compliance Percentage
XL INSURANCE	MOPs Filed	Timely MOPs	Compliance	NOCs Filed	Timely NOCs	Compliance
CA317 T.H.E. INSURANCE	*	*	*	*	*	*
CA384 XL INSURANCE	*	*	*	*	*	*
Tota	*	*	*	*	*	*
XL INSURANCE TPA Administered Claims						
CA040 BROADSPIRE SERVICES	1	0	0%	No Filings	No Filings	No Filings
CA116 CORVEL ENTERPRISE COMP	2	0	0%	2	2	100%
CA117 COTTINGHAM & BUTLER CLAIMS SERVICES	4	0	0%	No Filings	No Filings	No Filings
CA160 ESIS	No Filings	No Filings	No Filings	2	2	100%
CA190 GALLAGHER BASSETT SERVICES	29	25	86%	9	7	78%
CA300 SEDGWICK CLAIMS MANAGEMENT SERVICES	10	10	100%	10	10	100%
TPA Tota	I 46	35	76%	23	21	91% 🔺
XL INSURANCE Group Tota	I 46	35	76%	23	21	91% 🔺
YORK RISK SERVICES	MOPs Filed	Timely MOPs	Compliance	NOCs Filed	Timely NOCs	Compliance
CA340 YORK RISK SERVICES	14	9	64%	2	0	0%
Tota	14	9	64% ▼	2	0	0% ▼
YORK RISK SERVICES Group Total	I 14	9	64%	2	0	0% ▼
ZURICH INSURANCE	MOPs Filed	Timely MOPs	Compliance	NOCs Filed	Timely NOCs	Compliance
CA021 AMERICAN GUARANTEE & LIABILITY	No Filings	No Filings	No Filings	1	1	100%
CA022 AMERICAN ZURICH	14	13	93%	11	10	91%
CA400 ZURICH AMERICAN INSURANCE	10	6	60%	3	1	33%
CA404 ZURICH AMERICAN INSURANCE COMPANY OF ILLINOIS	No Filings	No Filings	No Filings	2	2	100%
Tota	1 24	19	79% 🔻	17	14	82% 🔻
ZURICH INSURANCE TPA Administered Claims						
CA040 BROADSPIRE SERVICES	1	1	100%	No Filings	No Filings	No Filings
CA070 CANNON COCHRAN MANAGEMENT SERVICES	1	1	100%	No Filings	No Filings	No Filings
CA116 CORVEL ENTERPRISE COMP	1	0	0%	No Filings	No Filings	No Filings
CA160 ESIS	4	3	75%	2	2	100%
CA190 GALLAGHER BASSETT SERVICES	23	20	87%	2	1	50%
CA204 HELMSMAN MANAGEMENT SERVICES	No Filings	No Filings	No Filings	1	1	100%
CA300 SEDGWICK CLAIMS MANAGEMENT SERVICES	7	6	86%	4	4	100%
TPA Tota	I 37	31	84%	9	8	89% 🔻
ZURICH INSURANCE Group Tota	I 61	50	82%	26	22	85% ▼

B16

[▼] Indicates benchmark not met

Lost Time FROI and Initial Indemnity Payments
Annual
1/1/2019 - 12/31/2019

		Total Lost Time FROIs Filed	Lost Time FROIs Filed Timely	Compliance Percentage	Total Initial Indemnity Payments Made	Initial Indemnity Payments Made Timely	Compliand Percentaç	
	ACADIA INSURANCE	FROIs Filed	Timely FROIs	Compliance	Payments Made	Timely Payments	Complian	се
CA010	Group Total	236	167	71%	71	56	79%	•
	BATH IRON WORKS	FROIs Filed	Timely FROIs	Compliance	Payments Made	Timely Payments	Complian	се
CA036	Group Total	76	73	96% 🔺	52	49	94%	A
	CANNON COCHRAN MANAGEMENT SERVICES	FROIs Filed	Timely FROIs	Compliance	Payments Made	Timely Payments	Complian	се
CA070	Group Total	291	259	89% 🔺	98	85	87%	A
	CIANBRO CORPORATION	FROIs Filed	Timely FROIs	Compliance	Payments Made	Timely Payments	Complian	се
CA085	Group Total	3	3	100%	1	1	100%	A
	CROSS INSURANCE	FROIs Filed	Timely FROIs	Compliance	Payments Made	Timely Payments	Complian	ce
CA093	Group Total	1243	1180	95% 🔺	143	136	95%	•
	FRANKENMUTH INSURANCE	FROIs Filed	Timely FROIs	Compliance	Payments Made	Timely Payments	Complian	се
CA274	Group Total	4	4	100%	No Filings	No Filings	No Filings	
	FUTURECOMP	FROIs Filed	Timely FROIs	Compliance	Payments Made	Timely Payments	Complian	се
CA175	Group Total	199	194	97% 🔺	45	39	87%	A
	GREAT FALLS INSURANCE	FROIs Filed	Timely FROIs	Compliance	Payments Made	Timely Payments	Complian	се
	Group Total	5	4	80%	1	1	100%	A
	HANNAFORD BROTHERS	FROIs Filed	Timely FROIs	Compliance	Payments Made	Timely Payments	Complian	ce
CA201	Group Total	333	207	62%	107	60	56%	_
	MAINE AUTOMOBILE DEALERS ASSOCIATION	FROIs Filed	Timely FROIs	Compliance	Payments Made	Timely Payments	Complian	ce
CA220	Group Total	142	124	87% 🔺	41	31	76%	_
	MAINE EMPLOYERS' MUTUAL INSURANCE	FROIs Filed	Timely FROIs	Compliance	Payments Made	Timely Payments	Complian	ce
CA260	Group Total	5103	4082	80%	1316	1168	89%	A
	MAINE HEALTHCARE ASSOCIATION	FROIs Filed	Timely FROIs	Compliance	Payments Made	Timely Payments	Complian	ce
CA234	Group Total	99	84	85%	13	9	69%	V
	MAINE MOTOR TRANSPORT ASSOCIATION	FROIs Filed	Timely FROIs	Compliance	Payments Made	Timely Payments	Complian	ce
CA230	Group Total		191	94%	37	37	100%	A
	MAINE MUNICIPAL ASSOCIATION	FROIs Filed	Timely FROIs	Compliance	Payments Made	Timely Payments	Complian	ce
CA225	Group Total	1112121111	856	95%	244	230	94%	A

Maine Workers' Compensation Board

Lost Time FROI Filing Benchmark: 85% Initial Indemnity Payment Benchmark: 87%

^{*} Indicates no claims activity

[▲] Indicates benchmark met or exceeded

Lost Time FROI and Initial Indemnity Payments Annual

		Total Lost Time FROIs Filed	Lost Time FROIs Filed Timely	Compliance Percentage	Total Initial Indemnity Payments Made	Initial Indemnity Payments Made Timely	Compliance Percentage
	MAINE SCHOOL MANAGEMENT ASSOCIATION	FROIs Filed	Timely FROIs	Compliance	Payments Made	Timely Payments	Compliance
CA250	Group Total	339	314	93% 🔺	84	77	92% 🔺
	SEDGWICK CLAIMS MANAGEMENT SERVICES	FROIs Filed	Timely FROIs	Compliance	Payments Made	Timely Payments	Compliance
CA300	Group Total	863	777	90% 🔺	181	169	93% 🔺
S ⁻	TATE OF MAINE WORKERS' COMPENSATION TRUST	FROIs Filed	Timely FROIs	Compliance	Payments Made	Timely Payments	Compliance
CA307	Group Total	556	504	91% 🔺	104	98	94% 🔺
	SYNERNET	FROIs Filed	Timely FROIs	Compliance	Payments Made	Timely Payments	Compliance
CA320	Group Total	589	532	90% 🔺	97	92	95% 🔺
		FROIs Filed	Timely FROIs	Compliance	Payments Made	Timely Payments	Compliance
	TOTAL IN-STATE	11,187	9,555	85% 🔺	2,635	2,338	89% 🔺

Maine Workers' Compensation Board

^{*} Indicates no claims activity

Initial MOP and Initial Indemnity NOC Filings
Annual
1/1/2019 - 12/31/2019

		Total Initial MOPs Filed	Initial MOPs Filed Timely	Compliance Percentage	Total Initial Indemnity NOCs Filed	Initial Indemnity NOCs Filed Timely	Compliance Percentage
	ACADIA INSURANCE	MOPs Filed	Timely MOPSs	Compliance	NOCs Filed	Timely NOCs	Compliance
CA010	Group Total	71	63	89% 🔺	31	24	77% ▼
	BATH IRON WORKS	MOPs Filed	Timely MOPSs	Compliance	NOCs Filed	Timely NOCs	Compliance
CA036	Group Total	52	49	94% 🔺	7	7	100%
	CANNON COCHRAN MANAGEMENT SERVICES	MOPs Filed	Timely MOPSs	Compliance	NOCs Filed	Timely NOCs	Compliance
CA070	Group Total	98	84	86%	71	68	96% 🔺
	CIANBRO CORPORATION	MOPs Filed	Timely MOPSs	Compliance	NOCs Filed	Timely NOCs	Compliance
CA085	Group Total	1	1	100%	2	2	100%
	CROSS INSURANCE	MOPs Filed	Timely MOPSs	Compliance	NOCs Filed	Timely NOCs	Compliance
CA093	Group Total	143	136	95% 🔺	286	285	100%
	FRANKENMUTH INSURANCE	MOPs Filed	Timely MOPSs	Compliance	NOCs Filed	Timely NOCs	Compliance
CA274	Group Total	No Filings	No Filings	No Filings	1	1	100%
	FUTURECOMP	MOPs Filed	Timely MOPSs	Compliance	NOCs Filed	Timely NOCs	Compliance
CA175	Group Total	45	41	90% 🔺	42	41	98% 🔺
	GREAT FALLS INSURANCE	MOPs Filed	Timely MOPSs	Compliance	NOCs Filed	Timely NOCs	Compliance
	Group Total	1	1	100%	4	4	100%
	HANNAFORD BROTHERS	MOPs Filed	Timely MOPSs	Compliance	NOCs Filed	Timely NOCs	Compliance
CA201	Group Total	107	58	54% ▼	44	32	73% ▼
	MAINE AUTOMOBILE DEALERS ASSOCIATION	MOPs Filed	Timely MOPSs	Compliance	NOCs Filed	Timely NOCs	Compliance
CA220	Group Total	41	34	83% 🔻	6	5	83% 🔻
	MAINE EMPLOYERS' MUTUAL INSURANCE	MOPs Filed	Timely MOPSs	Compliance	NOCs Filed	Timely NOCs	Compliance
CA260	Group Total	1316	1131	86%	1027	969	94%
	MAINE HEALTHCARE ASSOCIATION	MOPs Filed	Timely MOPSs	Compliance	NOCs Filed	Timely NOCs	Compliance
CA234	Group Total	13	9	69% ▼	15	15	100%
	MAINE MOTOR TRANSPORT ASSOCIATION	MOPs Filed	Timely MOPSs	Compliance	NOCs Filed	Timely NOCs	Compliance
CA230	Group Total	37	37	100%	28	28	100%

^{*} Indicates no claims activity

[▲] Indicates benchmark met or exceeded

		Total Initial MOPs Filed	Initial MOPs Filed Timely	Compliance Percentage	Total Initial Indemnity NOCs Filed	Initial Indemnity NOCs Filed Timely	Compliance Percentage
	MAINE MUNICIPAL ASSOCIATION	MOPs Filed	Timely MOPSs	Compliance	NOCs Filed	Timely NOCs	Compliance
CA225	Group Total	244	232	95%	206	202	98% 🔺
	MAINE SCHOOL MANAGEMENT ASSOCIATION	MOPs Filed	Timely MOPSs	Compliance	NOCs Filed	Timely NOCs	Compliance
CA250	Group Total	84	78	93% 🔺	43	41	95% 🔺
	SEDGWICK CLAIMS MANAGEMENT SERVICES	MOPs Filed	Timely MOPSs	Compliance	NOCs Filed	Timely NOCs	Compliance
CA300	Group Total	181	169	93% 🔺	172	169	98% 🔺
S	STATE OF MAINE WORKERS' COMPENSATION TRUST	MOPs Filed	Timely MOPSs	Compliance	NOCs Filed	Timely NOCs	Compliance
CA307	Group Total	104	100	96%	104	101	97% 🔺
	SYNERNET	MOPs Filed	Timely MOPSs	Compliance	NOCs Filed	Timely NOCs	Compliance
CA320	Group Total	97	90	93% 🔺	164	159	97% 🔺
		MOPs Filed	Timely MOPs	Compliance	NOCs Filed	Timely NOCs	Compliance
	TOTAL IN-STATE	2,633	2,311	88%	2,253	2,153	96%

^{*} Indicates no claims activity

[▲] Indicates benchmark met or exceeded

[▼] Indicates benchmark not met

Lost Time FROI and Initial Indemnity Payments
Annual
1/1/2019 - 12/31/2019

		Total Lost Time FROIs Filed	Lost Time FROIs Filed Timely	Compliance Percentage	Total Initial Indemnity Payments Made	Initial Indemnity Payments Made Timely	Compliance Percentage
	ACCIDENT FUND INSURANCE	FROIs Filed	Timely FROIs	Compliance	Payments Made	Timely Payments	Compliance
	Group To	tal 5	1	20% ▼	4	2	50% ▼
	AIG INSURANCE	FROIs Filed	Timely FROIs	Compliance	Payments Made	Timely Payments	Compliance
CA015	Group To	tal 400	328	82% 🔻	114	91	80% 🔻
	AIM MUTUAL GROUP	FROIs Filed	Timely FROIs	Compliance	Payments Made	Timely Payments	Compliance
CA472	Group To	tal 5	2	40% ▼	1	1	100%
	ALTERNATIVE SERVICE CONCEPTS LLC	FROIs Filed	Timely FROIs	Compliance	Payments Made	Timely Payments	Compliance
CA012	Group To	tal 3	2	67%	3	3	100%
	AMTRUST INSURANCE	FROIs Filed	Timely FROIs	Compliance	Payments Made	Timely Payments	Compliance
CA342	Group To	tal 67	34	51%	23	19	83% 🔻
	ARCH INSURANCE	FROIs Filed	Timely FROIs	Compliance	Payments Made	Timely Payments	Compliance
	Group To	tal 71	45	63% 🔻	38	24	63% ▼
	ARROW MUTUAL INSURANCE	FROIs Filed	Timely FROIs	Compliance	Payments Made	Timely Payments	Compliance
CA024	Group To	tal 1	0	0% ▼	No Filings	No Filings	No Filings
	BERKSHIRE HATHAWAY INSURANCE	FROIs Filed	Timely FROIs	Compliance	Payments Made	Timely Payments	Compliance
CA114	Group To	tal 6	0	0% 🔻	5	4	80% ▼
	BROADSPIRE SERVICES	FROIs Filed	Timely FROIs	Compliance	Payments Made	Timely Payments	Compliance
CA040	Group To	tal 76	57	75% 🔻	20	18	90% 🔺
	BROTHERHOOD MUTUAL INSURANCE COMPANY	FROIs Filed	Timely FROIs	Compliance	Payments Made	Timely Payments	Compliance
CA043	Group To	tal 1	0	0% ▼	1	1	100%
	CHEROKEE INSURANCE	FROIs Filed	Timely FROIs	Compliance	Payments Made	Timely Payments	Compliance
CA044	Group To	tal 2	1	50%	1	1	100%
	CHESTERFIELD SERVICES	FROIs Filed	Timely FROIs	Compliance	Payments Made	Timely Payments	Compliance
CA080	Group To	tal 2	0	0% 🔻	2	2	100%
	CHUBB INSURANCE	FROIs Filed	Timely FROIs	Compliance	Payments Made	Timely Payments	Compliance
CA046	Group To	tal 612	461	75% y	178	150	84% 🔻
	CINCINNATI INSURANCE	FROIs Filed	Timely FROIs	Compliance	Payments Made	Timely Payments	Compliance
	Group To	tal No Filings	No Filings	No Filings	1	1	100%

Maine Workers' Compensation Board Lost Time FROI Filing Benchmark: 85% Initial Indemnity Payment Benchmark: 87%

^{*} Indicates no claims activity

[▲] Indicates benchmark met or exceeded

Lost Time FROI and Initial Indemnity Payments
Annual
1/1/2019 - 12/31/2019

		Total Lost Time FROIs Filed	Lost Time FROIs Filed Timely	Compliance Percentage	Total Initial Indemnity Payments Made	Initial Indemnity Payments Made Timely	Compliance Percentage
	CNA INSURANCE	FROIs Filed	Timely FROIs	Compliance	Payments Made	Timely Payments	Compliance
CA017	Group Total	18	6	33% 🔻	12	10	83% ▼
	CONSTITUTION STATE SERVICES	FROIs Filed	Timely FROIs	Compliance	Payments Made	Timely Payments	Compliance
CA110	Group Total	47	25	53% ▼	14	13	93% 🔺
	CONTINENTAL INDEMNITY	FROIs Filed	Timely FROIs	Compliance	Payments Made	Timely Payments	Compliance
CA115	Group Total	1	1	100%	1	1	100%
	CORVEL ENTERPRISE COMP	FROIs Filed	Timely FROIs	Compliance	Payments Made	Timely Payments	Compliance
CA116	Group Total	94	31	33% ▼	19	8	42% ▼
	COTTINGHAM & BUTLER CLAIMS SERVICES	FROIs Filed	Timely FROIs	Compliance	Payments Made	Timely Payments	Compliance
CA117	Group Total	25	14	56% ▼	17	6	35% ▼
	EASTERN ALLIANCE INSURANCE	FROIs Filed	Timely FROIs	Compliance	Payments Made	Timely Payments	Compliance
CA141	Group Total	292	212	73%	96	89	93% 🔺
	ELECTRIC INSURANCE	FROIs Filed	Timely FROIs	Compliance	Payments Made	Timely Payments	Compliance
CA150	Group Total	12	11	92% 🔺	3	3	100%
	EMPLOYERS HOLDING INSURANCE	FROIs Filed	Timely FROIs	Compliance	Payments Made	Timely Payments	Compliance
CA480	Group Total	10	4	40%	4	4	100%
	ESIS	FROIs Filed	Timely FROIs	Compliance	Payments Made	Timely Payments	Compliance
CA160	Group Total	205	113	55%	79	50	63% ▼
	EVEREST REINS HOLDINGS GROUP	FROIs Filed	Timely FROIs	Compliance	Payments Made	Timely Payments	Compliance
	Group Total	4	2	50%	1	1	100%
	FAIRFAX FINANCIAL GROUP	FROIs Filed	Timely FROIs	Compliance	Payments Made	Timely Payments	Compliance
CA257	Group Total	2	0	0% 🔻	1	0	0% ▼
	FEDERATED MUTUAL INSURANCE	FROIs Filed	Timely FROIs	Compliance	Payments Made	Timely Payments	Compliance
CA091	Group Total	23	17	74%	14	9	64% ▼
	GALLAGHER BASSETT SERVICES	FROIs Filed	Timely FROIs	Compliance	Payments Made	Timely Payments	Compliance
CA190	Group Total	421	296	70% y	179	141	79% ▼
	GREAT AMERICAN INSURANCE	FROIs Filed	Timely FROIs	Compliance	Payments Made	Timely Payments	Compliance
CA193	Group Total	5	1	20%	2	1	50% ▼
300	GREAT WEST INSURANCE	FROIs Filed	Timely FROIs	Compliance	Payments Made	Timely Payments	Compliance
CA196	Group Total	3	0	0% v	3	3	100% A
	Oroup rotar		•	₹ ,5			10070 -

Maine Workers' Compensation Board

Lost Time FROI Filing Benchmark: 85% Initial Indemnity Payment Benchmark: 87%

^{*} Indicates no claims activity

[▲] Indicates benchmark met or exceeded

[▼] Indicates benchmark not met

Lost Time FROI and Initial Indemnity Payments
Annual
1/1/2019 - 12/31/2019

		Total Lost Time FROIs Filed	Lost Time FROIs Filed Timely	Compliance Percentage	Total Initial Indemnity Payments Made	Initial Indemnity Payments Made Timely	Compliance Percentage
	GUARD INSURANCE	FROIs Filed	Timely FROIs	Compliance	Payments Made	Timely Payments	Compliance
CA019	Group To	tal 80	44	55%	14	11	79% ▼
	HANOVER INSURANCE	FROIs Filed	Timely FROIs	Compliance	Payments Made	Timely Payments	Compliance
CA428	Group To	tal 71	42	59% 🔻	27	18	67% ▼
	HARTFORD INSURANCE	FROIs Filed	Timely FROIs	Compliance	Payments Made	Timely Payments	Compliance
CA188	Group To	tal 220	165	75%	77	68	88% 🔺
	HELMSMAN MANAGEMENT SERVICES	FROIs Filed	Timely FROIs	Compliance	Payments Made	Timely Payments	Compliance
CA204	Group To	tal 40	20	50%	13	10	77% ▼
	LIBERTY MUTUAL INSURANCE	FROIs Filed	Timely FROIs	Compliance	Payments Made	Timely Payments	Compliance
CA003	Group To	tal 304	206	68%	111	89	80% ▼
	MITSUI SUMITOMO INS CO OF AMERICA	FROIs Filed	Timely FROIs	Compliance	Payments Made	Timely Payments	Compliance
	Group To	tal 2	2	100%	2	1	50% ▼
	NATIONAL INTERSTATE INSURANCE	FROIs Filed	Timely FROIs	Compliance	Payments Made	Timely Payments	Compliance
CA267	Group To	tal 1	1	100% 🔺	1	1	100%
	NATIONAL LIABILITY & FIRE INSURANCCE	FROIs Filed	Timely FROIs	Compliance	Payments Made	Timely Payments	Compliance
CA474	Group To	tal 1	0	0% 🔻	1	1	100%
	NATIONWIDE INSURANCE	FROIs Filed	Timely FROIs	Compliance	Payments Made	Timely Payments	Compliance
CA291	Group To	tal 1	0	0% 🔻	1	0	0% ▼
	NEXT LEVEL ADMINISTRATOR LLC	FROIs Filed	Timely FROIs	Compliance	Payments Made	Timely Payments	Compliance
CA433	Group To	tal 2	1	50%	2	2	100%
	NGM INSURANCE	FROIs Filed	Timely FROIs	Compliance	Payments Made	Timely Payments	Compliance
CA265	Group To	tal 4	0	0% 🔻	1	0	0% ▼
	OLD REPUBLIC INSURANCE	FROIs Filed	Timely FROIs	Compliance	Payments Made	Timely Payments	Compliance
	Group To	tal 115	92	80% 🔻	43	37	86% ▼
	PENNSYLVANIA MFG ASSN	FROIs Filed	Timely FROIs	Compliance	Payments Made	Timely Payments	Compliance
	Group To	tal 402	2015	50%	18	11	61% ▼
	PROTECTIVE INSURANCE	FROIs Filed	Timely FROIs	Compliance	Payments Made	Timely Payments	Compliance
CA277	Group To	tal 5	1	20%	3	0	0% ▼
	QBE INSURANCE GROUP	FROIs Filed	Timely FROIs	Compliance	Payments Made	Timely Payments	Compliance
	Group To	tal 38	33	87% 🔺	6	6	100%

Maine Workers' Compensation Board Lost Time FROI Filing Benchmark: 85%

Initial Indemnity Payment Benchmark: 87%

^{*} Indicates no claims activity

[▲] Indicates benchmark met or exceeded

[▼] Indicates benchmark not met

Lost Time FROI and Initial Indemnity Payments
Annual
1/1/2019 - 12/31/2019

		Total Lost Time FROIs Filed	Lost Time FROIs Filed Timely	Compliance Percentage	Total Initial Indemnity Payments Made	Initial Indemnity Payments Made Timely	Compliance Percentage	
	SAFETY NATIONAL CASUALTY CORP	FROIs Filed	Timely FROIs	Compliance	Payments Made	Timely Payments	Compliance	
	Group Tot	al 130	93	72%	32	25	78%	•
	SENTRY INSURANCE	FROIs Filed	Timely FROIs	Compliance	Payments Made	Timely Payments	Compliance	
CA402	Group To	al 92	62	67% ▼	48	45	94%	
	SOMPO JAPAN INSURANCE	FROIs Filed	Timely FROIs	Compliance	Payments Made	Timely Payments	Compliance	
	Group To	al 11	8	73%	4	4	100%	A
	STARR INDEMNITY INSURANCE	FROIs Filed	Timely FROIs	Compliance	Payments Made	Timely Payments	Compliance	
	Group Tot	al 19	17	89%	6	5	83%	•
	THE AMERICAN EQUITY UNDERWRITERS	FROIs Filed	Timely FROIs	Compliance	Payments Made	Timely Payments	Compliance	
CA323	Group Tot	al 9	4	44%	No Filings	No Filings	No Filings	
	TRAVELERS INSURANCE	FROIs Filed	Timely FROIs	Compliance	Payments Made	Timely Payments	Compliance	
CA072	Group Tot	al 228	121	543	105	81	77%	•
	TYSON FOODS INC	FROIs Filed	Timely FROIs	Compliance	Payments Made	Timely Payments	Compliance	
CA435	Group To	al 3	2	67% ▼	3	3	100%	A
	UTICA MUTUAL INSURANCE	FROIs Filed	Timely FROIs	Compliance	Payments Made	Timely Payments	Compliance	
CA324	Group Tot	al 3	0	0% ▼	3	1	33%	•
	VANLINER INSURANCE	FROIs Filed	Timely FROIs	Compliance	Payments Made	Timely Payments	Compliance	
CA379	Group Tot	al 5	3	60%	3	2	67%	•
	WALMART CLAIMS SERVICES	FROIs Filed	Timely FROIs	Compliance	Payments Made	Timely Payments	Compliance	
CA100	Group Tot	al 273	244	89% ▲	38	34	89%	
	XL INSURANCE	FROIs Filed	Timely FROIs	Compliance	Payments Made	Timely Payments	Compliance	
CA384	Group Tot	al 137	104	76%	46	33	72%	•
	YORK RISK SERVICES	FROIs Filed	Timely FROIs	Compliance	Payments Made	Timely Payments	Compliance	
CA340	Group Tot	al 29	20	69%	14	10	71%	•
	ZURICH INSURANCE	FROIs Filed	Timely FROIs	Compliance	Payments Made	Timely Payments	Compliance	
CA022	Group Tot	al 173	120	69%	61	52	85%	•
		FROIs Filed	Timely FROIs	Compliance	Payments Made	Timely Payments	Compliance	
	TOTAL OUT-OF-STAT	E 4,438	3,084	69% ▼	1,513	1,203	80%	•

Maine Workers' Compensation Board Lost Time FROI Filing Benchmark: 85% Initial Indemnity Payment Benchmark: 87%

^{*} Indicates no claims activity

[▲] Indicates benchmark met or exceeded

[▼] Indicates benchmark not met

Initial MOP and Initial Indemnity NOC Filings Annual 1/1/2019 - 12/31/2019

		Total Initial MOPs	Initial MOPs Filed Timely	Compliance Percentage	Total Initial Indemnity NOCs Filed	Initial Indemnity NOCs Filed Timely	Compliance Percentage
	ACCIDENT FUND INSURANCE	MOPs Filed	Timely MOPSs	Compliance	NOCs Filed	Timely NOCs	Compliance
	Group To	tal 4	1	25% ▼	No Filings	No Filings	No Filings
	AIG INSURANCE	MOPs Filed	Timely MOPSs	Compliance	NOCs Filed	Timely NOCs	Compliance
CA015	Group To	tal 114	99	87% 🔺	106	95	90% 🔺
	AIM MUTUAL GROUP	MOPs Filed	Timely MOPSs	Compliance	NOCs Filed	Timely NOCs	Compliance
CA472	Group To	tal 1	1	100%	1	1	100%
	ALTERNATIVE SERVICE CONCEPTS LLC	MOPs Filed	Timely MOPSs	Compliance	NOCs Filed	Timely NOCs	Compliance
CA012	Group To	tal 3	0	0% ▼	No Filings	No Filings	No Filings
	AMTRUST INSURANCE	MOPs Filed	Timely MOPSs	Compliance	NOCs Filed	Timely NOCs	Compliance
CA342	Group To	tal 23	18	78% ▼	12	10	83% ▼
	ARCH INSURANCE	MOPs Filed	Timely MOPSs	Compliance	NOCs Filed	Timely NOCs	Compliance
	Group To	tal 38	23	61%	9	5	56% ▼
	ARROW MUTUAL INSURANCE	MOPs Filed	Timely MOPSs	Compliance	NOCs Filed	Timely NOCs	Compliance
CA024	Group To	tal No Filings	No Filings	No Filings	No Filings	No Filings	No Filings
	BERKSHIRE HATHAWAY INSURANCE	MOPs Filed	Timely MOPSs	Compliance	NOCs Filed	Timely NOCs	Compliance
CA114	Group To	tal 5	0	0% ▼	No Filings	No Filings	No Filings
	BROADSPIRE SERVICES	MOPs Filed	Timely MOPSs	Compliance	NOCs Filed	Timely NOCs	Compliance
CA040	Group To	tal 20	17	85%	12	11	92% 🔺
E	BROTHERHOOD MUTUAL INSURANCE COMPANY	MOPs Filed	Timely MOPSs	Compliance	NOCs Filed	Timely NOCs	Compliance
CA043	Group To	tal 1	1	100%	No Filings	No Filings	No Filings
	CHEROKEE INSURANCE	MOPs Filed	Timely MOPSs	Compliance	NOCs Filed	Timely NOCs	Compliance
CA044	Group To	tal 1	0	0% ▼	No Filings	No Filings	No Filings
	CHESTERFIELD SERVICES	MOPs Filed	Timely MOPSs	Compliance	NOCs Filed	Timely NOCs	Compliance
CA080	Group To	tal 2	1	50% ▼	No Filings	No Filings	No Filings
	CHUBB INSURANCE	MOPs Filed	Timely MOPSs	Compliance	NOCs Filed	Timely NOCs	Compliance
CA046	Group To	tal 178	150	84% 🔻	109	100	92% 🔺

^{*} Indicates no claims activity

[▲] Indicates benchmark met or exceeded

Initial MOP and Initial Indemnity NOC Filings Annual 1/1/2019 - 12/31/2019

		Total Initial MOPs Filed	Initial MOPs Filed Timely	Compliance Percentage	Total Initial Indemnity NOCs Filed	Initial Indemnity NOCs Filed Timely	Compliance Percentage
	CINCINNATI INSURANCE	MOPs Filed	Timely MOPSs	Compliance	NOCs Filed	Timely NOCs	Compliance
	Group Tot	al 1	0	0% ▼	No Filings	No Filings	No Filings
	CNA INSURANCE	MOPs Filed	Timely MOPSs	Compliance	NOCs Filed	Timely NOCs	Compliance
CA017	Group Tot	al 12	4	33% ▼	1	1	100% 🔺
	CONSTITUTION STATE SERVICES	MOPs Filed	Timely MOPSs	Compliance	NOCs Filed	Timely NOCs	Compliance
CA110	Group Tot	al 14	11	79% ▼	18	15	83% 🔻
	CONTINENTAL INDEMNITY	MOPs Filed	Timely MOPSs	Compliance	NOCs Filed	Timely NOCs	Compliance
CA115	Group Tot	al 1	1	100%	No Filings	No Filings	No Filings
	CORVEL ENTERPRISE COMP	MOPs Filed	Timely MOPSs	Compliance	NOCs Filed	Timely NOCs	Compliance
CA116	Group Tot	al 19	7	37% ▼	11	5	45% ▼
	COTTINGHAM & BUTLER CLAIMS SERVICES	MOPs Filed	Timely MOPSs	Compliance	NOCs Filed	Timely NOCs	Compliance
CA117	Group Tot	al 17	7	41% 🔻	4	3	75% ▼
	EASTERN ALLIANCE INSURANCE	MOPs Filed	Timely MOPSs	Compliance	NOCs Filed	Timely NOCs	Compliance
CA141	Group Tot	al 96	88	92% 🔺	21	21	100%
	ELECTRIC INSURANCE	MOPs Filed	Timely MOPSs	Compliance	NOCs Filed	Timely NOCs	Compliance
CA150	Group Tot	al 3	3	100%	2	2	100% 🔺
	EMPLOYERS HOLDING INSURANCE	MOPs Filed	Timely MOPSs	Compliance	NOCs Filed	Timely NOCs	Compliance
CA480	Group Tot	al 4	4	100%	2	2	100%
	ESIS	MOPs Filed	Timely MOPSs	Compliance	NOCs Filed	Timely NOCs	Compliance
CA160	Group Tot	al 79	56	71% 🔻	40	34	85% ▼
	EVEREST REINS HOLDINGS GROUP	MOPs Filed	Timely MOPSs	Compliance	NOCs Filed	Timely NOCs	Compliance
	Group Tot	al 1	0	0% ▼	No Filings	No Filings	No Filings
	FAIRFAX FINANCIAL GROUP	MOPs Filed	Timely MOPSs	Compliance	NOCs Filed	Timely NOCs	Compliance
CA257	Group Tot	al 1	0	0% ▼	1	1	100%
	FEDERATED MUTUAL INSURANCE	MOPs Filed	Timely MOPSs	Compliance	NOCs Filed	Timely NOCs	Compliance
CA091	Group Tot	al 14	2	14%	6	6	100%

^{*} Indicates no claims activity

[▲] Indicates benchmark met or exceeded

Initial MOP and Initial Indemnity NOC Filings Annual 1/1/2019 - 12/31/2019

		Total Initial MOPs Filed	Initial MOPs Filed Timely	Compliance Percentage	Total Initial Indemnity NOCs Filed	Initial Indemnity NOCs Filed Timely	Compliance Percentage
	GALLAGHER BASSETT SERVICES	MOPs Filed	Timely MOPSs	Compliance	NOCs Filed	Timely NOCs	Compliance
CA190	Group Tota	179	143	80% ▼	72	56	78% ▼
	GREAT AMERICAN INSURANCE	MOPs Filed	Timely MOPSs	Compliance	NOCs Filed	Timely NOCs	Compliance
CA193	Group Tota	2	0	0% ▼	No Filings	No Filings	No Filings
	GREAT WEST INSURANCE	MOPs Filed	Timely MOPSs	Compliance	NOCs Filed	Timely NOCs	Compliance
CA196	Group Tota	3	2	67% ▼	No Filings	No Filings	No Filings
	GUARD INSURANCE	MOPs Filed	Timely MOPSs	Compliance	NOCs Filed	Timely NOCs	Compliance
CA019	Group Tota	14	10	71% 🔻	1	0	0% ▼
	HANOVER INSURANCE	MOPs Filed	Timely MOPSs	Compliance	NOCs Filed	Timely NOCs	Compliance
CA428	Group Tota	27	17	63% ▼	7	6	86% ▼
	HARTFORD INSURANCE	MOPs Filed	Timely MOPSs	Compliance	NOCs Filed	Timely NOCs	Compliance
CA188	Group Tota	77	64	83% 🔻	48	40	83% 🔻
	HELMSMAN MANAGEMENT SERVICES	MOPs Filed	Timely MOPSs	Compliance	NOCs Filed	Timely NOCs	Compliance
CA204	Group Tota	13	9	69% ▼	8	5	63% ▼
	LIBERTY MUTUAL INSURANCE	MOPs Filed	Timely MOPSs	Compliance	NOCs Filed	Timely NOCs	Compliance
CA003	Group Tota	111	90	81% ▼	59	51	86% ▼
	MITSUI SUMITOMO INS CO OF AMERICA	MOPs Filed	Timely MOPSs	Compliance	NOCs Filed	Timely NOCs	Compliance
	Group Tota	2	1	50% ▼	No Filings	No Filings	No Filings
	NATIONAL INTERSTATE INSURANCE	MOPs Filed	Timely MOPSs	Compliance	NOCs Filed	Timely NOCs	Compliance
CA267	Group Tota	1	1	100% 🔺	No Filings	No Filings	No Filings
	NATIONAL LIABILITY & FIRE INSURANCCE	MOPs Filed	Timely MOPSs	Compliance	NOCs Filed	Timely NOCs	Compliance
CA474	Group Tota	1	1	100%	No Filings	No Filings	No Filings
	NATIONWIDE INSURANCE	MOPs Filed	Timely MOPSs	Compliance	NOCs Filed	Timely NOCs	Compliance
CA291	Group Tota	1	0	0% ▼	No Filings	No Filings	No Filings
	NEXT LEVEL ADMINISTRATOR LLC	MOPs Filed	Timely MOPSs	Compliance	NOCs Filed	Timely NOCs	Compliance
CA433	Group Tota	2	0	0% ▼	No Filings	No Filings	No Filings

^{*} Indicates no claims activity

[▲] Indicates benchmark met or exceeded

Initial MOP and Initial Indemnity NOC Filings Annual 1/1/2019 - 12/31/2019

			Total Initial MOPs Filed	Initial MOPs Filed Timely	Compliance Percentage	Total Initial Indemnity NOCs Filed	Initial Indemnity NOCs Filed Timely	Compliand Percentag	
	NGM INSURANCE		MOPs Filed	Timely MOPSs	Compliance	NOCs Filed	Timely NOCs	Complian	се
CA265	Group	Total	1	1	100%	1	1	100%	•
	OLD REPUBLIC INSURANCE		MOPs Filed	Timely MOPSs	Compliance	NOCs Filed	Timely NOCs	Complian	се
	Group	Total	43	38	88%	22	21	95%	•
	PENNSYLVANIA MFG ASSN		MOPs Filed	Timely MOPSs	Compliance	NOCs Filed	Timely NOCs	Complian	се
	Group	Total	18	11	61% ▼	7	5	71%	•
04077	PROTECTIVE INSURANCE		MOPs Filed	Timely MOPSs	Compliance	NOCs Filed	Timely NOCs	Complian	се
CA277	Group	Total	3	1	33% ▼	1	0	0%	•
	QBE INSURANCE GROUP		MOPs Filed	Timely MOPSs	Compliance	NOCs Filed	Timely NOCs	Complian	се
	Group	Total	6	6	100%	10	10	100%	A
	SAFETY NATIONAL CASUALTY CORP		MOPs Filed	Timely MOPSs	Compliance	NOCs Filed	Timely NOCs	Complian	се
	Group	Total	32	25	78% ▼	19	17	89%	•
	SENTRY INSURANCE		MOPs Filed	Timely MOPSs	Compliance	NOCs Filed	Timely NOCs	Complian	се
CA402	Group	Total	48	47	98% 🔺	12	12	100%	A
	SOMPO JAPAN INSURANCE		MOPs Filed	Timely MOPSs	Compliance	NOCs Filed	Timely NOCs	Complian	се
	Group	Total	4	4	100%	No Filings	No Filings	No Filings	
	STARR INDEMNITY INSURANCE		MOPs Filed	Timely MOPSs	Compliance	NOCs Filed	Timely NOCs	Complian	ce
	Group	Total	6	5	83% 🔻	4	3	75%	•
	THE AMERICAN EQUITY UNDERWRITERS		MOPs Filed	Timely MOPSs	Compliance	NOCs Filed	Timely NOCs	Complian	ce
CA323	Group	Total	No Filings	No Filings	No Filings	No Filings	No Filings	No Filings	
	TRAVELERS INSURANCE		MOPs Filed	Timely MOPSs	Compliance	NOCs Filed	Timely NOCs	Complian	се
CA072	Group	Total	105	53	50% ▼	60	51	85%	•
	TYSON FOODS INC		MOPs Filed	Timely MOPSs	Compliance	NOCs Filed	Timely NOCs	Complian	се
CA435	Group	Total	3	2	67% ▼	No Filings	No Filings	No Filings	
	UTICA MUTUAL INSURANCE		MOPs Filed	Timely MOPSs	Compliance	NOCs Filed	Timely NOCs	Complian	се
CA324	Group	Total	3	2	67%	No Filings	No Filings	No Filings	

^{*} Indicates no claims activity

[▲] Indicates benchmark met or exceeded

		Total Initial MOPs Filed	Initial MOPs Filed Timely	Compliance Percentage	Total Initial Indemnity NOCs Filed	Initial Indemnity NOCs Filed Timely	Compliance Percentage
	VANLINER INSURANCE	MOPs Filed	Timely MOPSs	Compliance	NOCs Filed	Timely NOCs	Compliance
CA379	Group Total	3	3	100%	No Filings	No Filings	No Filings
	WALMART CLAIMS SERVICES	MOPs Filed	Timely MOPSs	Compliance	NOCs Filed	Timely NOCs	Compliance
CA100	Group Total	38	29	76% ▼	86	80	93% 🔺
	XL INSURANCE	MOPs Filed	Timely MOPSs	Compliance	NOCs Filed	Timely NOCs	Compliance
CA384	Group Total	46	35	76% ▼	23	21	91% 🔺
	YORK RISK SERVICES	MOPs Filed	Timely MOPSs	Compliance	NOCs Filed	Timely NOCs	Compliance
CA340	Group Total	14	9	64% ▼	2	0	0% ▼
	ZURICH INSURANCE	MOPs Filed	Timely MOPSs	Compliance	NOCs Filed	Timely NOCs	Compliance
CA022	Group Total	61	50	82% ▼	26	22	85% ▼
		MOPs Filed	Timely MOPs	Compliance	NOCs Filed	Timely NOCs	Compliance
	TOTAL OUT-OF-STATE	1,513	1,150	76%	819	710	87% 🔻

^{*} Indicates no claims activity

[▲] Indicates benchmark met or exceeded

[▼] Indicates benchmark not met

Lost Time FROI Filings and Initial Indemnity Payments Annual 1/1/2019 - 12/31/2019

		Total Lost Time FROIs Filed	Lost Time FROIs Filed Timely	Compliance Percentage	Total Initial Indemnity Payments Made	Initial Indemnity Payments Made Timely	Compliance Percentage
NSURAN	CE COMPANY						
CA010	ACADIA INSURANCE	236	167	71%	71	56	79%
CA015	AIG CLAIMS, INC	99	82	83%	26	23	88%
CA472	AIM MUTUAL INSURANCE	5	2	40%	1	1	100%
CA430	ALLMERICA FINANCIAL ALLIANCE	1	0	0%	1	0	0%
CA428	ALLMERICA FINANCIAL BENEFIT INSURANCE	12	5	42%	6	2	33%
CA017	AMERICAN CASUALTY COMPANY OF READING PA	3	0	0%	2	1	50%
A003	AMERICAN FIRE & CASUALTY INSURANCE	17	15	88%	8	5	63%
CA021	AMERICAN GUARANTEE & LIABILITY	2	1	50%	No filings	No filings	No filings
CA022	AMERICAN ZURICH	37	25	68%	14	12	86%
CA019	AMGUARD INSURANCE	31	13	42%	6	4	67%
CA024	ARROW MUTUAL INSURANCE	1	0	0%	No filings	No filings	No filings
CA114	BERKSHIRE HATHAWAY HOMESTATE INSURANCE	5	0	0%	4	3	75%
CA043	BROTHERHOOD MUTUAL INSURANCE COMPANY	1	0	0%	1	1	100%
CA072	CHARTER OAK FIRE INSURANCE	114	56	49%	50	38	76%
CA044	CHEROKEE INSURANCE	2	1	50%	1	1	100%
CA438	CINCINNATI INSURANCE	No filings	No filings	No filings	1	1	100%
CA048	CITIZENS INSURANCE COMPANY OF AMERICA	12	8	67%	4	4	100%
CA083	CNA CLAIMS PLUS	1	0	0%	2	2	100%
CA050	CONTINENTAL CASUALTY	5	1	20%	5	5	100%
CA115	CONTINENTAL INDEMNITY	1	1	100%	1	1	100%
CA141	EASTERN ALLIANCE INSURANCE	292	212	73%	96	89	93%
CA140	EASTGUARD INSURANCE	32	25	78%	3	2	67%
CA380	EMPLOYERS INSURANCE OF WAUSAU	8	6	75%	5	4	80%
CA164	FARMINGTON CASUALTY	8	2	25%	4	3	75%
CA091	FEDERATED MUTUAL INSURANCE	21	16	76%	12	7	58%
CA439	FEDERATED RESERVE	1	0	0%	No filings	No filings	No filings

Maine Workers' Compensation Board

Lost Time FROI Filing Benchmark: 85%

Initial Indemnity Payment Benchmark: 87%

G1

Lost Time FROI Filings and Initial Indemnity Payments Annual 1/1/2019 - 12/31/2019

		Total Lost Time FROIs Filed	Lost Time FROIs Filed Timely	Compliance Percentage	Total Initial Indemnity Payments Made	Initial Indemnity Payments Made Timely	Compliance Percentage
CA092	FEDERATED SERVICE INSURANCE	1	1	100%	2	2	100%
CA207	FLORISTS MUTUAL INSURANCE	1	1	100%	No filings	No filings	No filings
CA192	GREAT AMERICAN ALLIANCE	2	0	0%	1	1	100%
CA193	GREAT AMERICAN INSURANCE	No filings	No filings	No filings	1	0	0%
CA196	GREAT WEST INSURANCE	3	0	0%	3	3	100%
CA429	HANOVER AMERICAN INSURANCE	4	2	50%	1	1	100%
CA202	HANOVER INSURANCE	24	15	63%	9	6	67%
CA188	HARTFORD ACCIDENT & INDEMNITY	7	5	71%	1	1	100%
CA185	HARTFORD CASUALTY INSURANCE	7	6	86%	3	3	100%
CA203	HARTFORD FIRE INSURANCE	9	8	89%	4	4	100%
CA186	HARTFORD INSURANCE COMPANY OF THE MIDWEST	11	10	91%	7	7	100%
CA187	HARTFORD UNDERWRITERS INSURANCE	21	14	67%	11	8	73%
CA210	LIBERTY MUTUAL INSURANCE	233	157	67%	82	67	82%
CA260	MAINE EMPLOYERS' MUTUAL INSURANCE	5,100	4,079	80%	1,316	1,168	89%
CA228	MASSACHUSETTS BAY INSURANCE	18	12	67%	6	5	83%
CA426	MIDDLESEX INSURANCE COMPANY	2	2	100%	1	1	100%
CA271	NATIONAL FIRE INSURANCE	6	3	50%	3	2	67%
CA267	NATIONAL INTERSTATE INSURANCE COMPANY	1	1	100%	1	1	100%
CA474	NATIONAL LIABILITY AND FIRE INSURANCE	1	0	0%	1	1	100%
CA291	NATIONWIDE AGRIBUSINESS INSURANCE	1	0	0%	1	0	0%
CA265	NGM INSURANCE	4	0	0%	1	0	0%
CA272	NORGUARD INSURANCE	17	6	35%	5	5	100%
CA257	NORTH RIVER INSURANCE	No filings	No filings	No filings	1	0	0%
CA406	OHIO CASUALTY INSURANCE	8	5	63%	2	1	50%
CA407	OHIO SECURITY INSURANCE	30	18	60%	12	10	83%
CA274	PATRIOT INSURANCE	4	4	100%	No filings	No filings	No filings
CA284	PHOENIX INSURANCE	4	2	50%	3	3	100%
CA288	PROPERTY & CASUALTY INSURANCE COMPANY OF HARTFORD	72	52	72%	32	28	88%

Maine Workers' Compensation Board

Lost Time FROI Filing Benchmark: 85% Initial Indemnity Payment Benchmark: 87%

Lost Time FROI Filings and Initial Indemnity Payments Annual 1/1/2019 - 12/31/2019

		Total Lost Time FROIs	Lost Time FROIs Filed Timely	Compliance Percentage	Total Initial Indemnity Payments Made	Initial Indemnity Payments Made Timely	Compliance Percentage
CA293	REDWOOD FIRE AND CASUALTY INSURANCE	1	0	0%	1	1	100%
CA437	SECURITY NATIONAL INSURANCE	1	0	0%	No filings	No filings	No filings
CA296	SENTINEL INSURANCE	12	9	75%	3	2	67%
CA402	SENTRY CASUALTY	73	51	70%	40	38	95%
A305	SENTRY INSURANCE	15	7	47%	7	6	86%
CA308	SENTRY SELECT INSURANCE	1	1	100%	No filings	No filings	No filings
A306	STANDARD FIRE INSURANCE	21	15	71%	12	9	75%
A342	TECHNOLOGY INSURANCE	25	8	32%	12	9	75%
A347	TRAVELERS CASUALTY & SURETY	3	2	67%	1	1	100%
A348	TRAVELERS CASUALTY INSURANCE COMPANY OF AMERICA	23	14	61%	8	5	63%
A349	TRAVELERS COMMERCIAL CASUALTY	17	6	35%	12	9	75%
A343	TRAVELERS INDEMNITY COMPANY	1	0	0%	No filings	No filings	No filings
A346	TRAVELERS INDEMNITY COMPANY OF AMERICA	5	2	40%	1	0	0%
A345	TRAVELERS PROPERTY CASUALTY INSURANCE	8	7	88%	4	3	75%
A319	TRUMBULL INSURANCE	21	19	90%	5	5	100%
A321	TWIN CITY FIRE INSURANCE	10	6	60%	3	3	100%
A375	UNITED STATES FIRE INSURANCE	2	0	0%	No filings	No filings	No filings
A433	UNITED WISCONSIN INSURANCE	2	1	50%	2	2	100%
A324	UTICA MUTUAL INSURANCE	3	0	0%	3	1	33%
A329	VALLEY FORGE INSURANCE COMPANY	1	0	0%	No filings	No filings	No filings
A379	VANLINER INSURANCE	5	3	60%	3	2	67%
A381	WESCO INSURANCE	41	26	63%	11	10	91%
A408	WEST AMERICAN INSURANCE	8	5	63%	2	2	100%
A400	ZURICH AMERICAN INSURANCE	23	10	43%	10	7	70%
A404	ZURICH AMERICAN INSURANCE COMPANY OF ILLINOIS	5	5	100%	No filings	No filings	No filings
	Total:	6,867	5,238	76%	1,976	1,708	86%

Lost Time FROI Filings and Initial Indemnity Payments Annual 1/1/2019 - 12/31/2019

		Total Lost Time FROIs	Lost Time FROIs Filed Timely	Compliance Percentage	Total Initial Indemnity Payments Made	Initial Indemnity Payments Made Timely	Compliance Percentage
SELF INS	JRED SELF ADMINISTERED						
CA036	BATH IRON WORKS	76	73	96%	52	49	94%
CA085	CIANBRO CORPORATION	3	3	100%	1	1	100%
CA201	HANNAFORD BROTHERS	333	207	62%	107	60	56%
CA220	MAINE AUTOMOBILE DEALERS ASSOCIATION	142	124	87%	41	31	76%
CA234	MAINE HEALTHCARE ASSOCIATION	99	84	85%	13	9	69%
CA230	MAINE MOTOR TRANSPORT ASSOCIATION	204	191	94%	37	37	100%
CA225	MAINE MUNICIPAL ASSOCIATION	902	856	95%	244	230	94%
CA250	MAINE SCHOOL MANAGEMENT ASSOCIATION	339	314	93%	84	77	92%
CA307	STATE OF MAINE WORKERS' COMPENSATION TRUST	556	504	91%	104	98	94%
CA435	TYSON FOODS INC	3	2	67%	3	3	100%
CA100	WALMART CLAIMS SERVICES	273	244	89%	38	34	89%
	Total:	2,930	2,602	89%	724	628	87%
TPAS ADI	IINISTERING FOR INSURERS						
CA012	ALTERNATIVE SERVICE CONCEPTS LLC	3	2	67%	3	3	100%
CA080	AMERICAN ZURICH	2	0	0%	2	2	100%
CA040	BROADSPIRE SERVICES	76	57	75%	20	18	90%
CA070	CANNON COCHRAN MANAGEMENT SERVICES	103	89	86%	42	38	90%
CA110	CONSTITUTION STATE SERVICES	47	25	53%	14	13	93%
CA116	CORVEL ENTERPRISE COMP	94	31	33%	19	8	42%
CA117	COTTINGHAM & BUTLER CLAIMS SERVICES	25	14	56%	17	6	35%
CA093	CROSS INSURANCE	1	1	100%	No filings	No filings	No filings
CA160	ESIS	196	108	55%	76	49	64%
CA175	FUTURECOMP	1	1	100%	No filings	No filings	No filings
CA190	GALLAGHER BASSETT SERVICES	414	290	70%	177	139	79%
CA204	HELMSMAN MANAGEMENT SERVICES	13	6	46%	5	3	60%
CA300	SEDGWICK CLAIMS MANAGEMENT SERVICES	723	655	91%	156	148	95%

Maine Workers' Compensation Board Lost Time FROI Filing Benchmark: 85%

Initial Indemnity Payment Benchmark: 87%

Lost Time FROI Filings and Initial Indemnity Payments Annual 1/1/2019 - 12/31/2019

		Total Lost Time FR0	Ols Lost Time FROIs Filed Timely	Compliance Percentage	Total Initial Indemnity Payments Made	Initial Indemnity Payments Made Timely	Compliance Percentage
CA323	THE AMERICAN EQUITY UNDERWRITERS	9	4	44%	No filings	No filings	No filings
CA340	YORK RISK SERVICES	29	20	69%	14	10	71%
	Т	otal: 1,736	1,303	75%	545	437	80%
TPAS ADI	MINISTERING FOR SELF INSURED						
CA070	CANNON COCHRAN MANAGEMENT SERVICES	188	170	90%	56	47	84%
CA093	CROSS INSURANCE	1,242	1,179	95%	143	136	95%
CA160	ESIS	9	5	56%	3	1	33%
CA175	FUTURECOMP	198	193	97%	45	39	87%
CA190	GALLAGHER BASSETT SERVICES	7	6	86%	2	2	100%
CA204	HELMSMAN MANAGEMENT SERVICES	27	14	52%	8	7	88%
CA300	SEDGWICK CLAIMS MANAGEMENT SERVICES	140	122	87%	25	21	84%
CA320	SYNERNET	589	532	90%	97	92	95%
	т	otal: 2,400	2,221	93%	379	345	92%
	Od T	40.004	44.004	000/	2.000	0.447	000/
	Grand To	otal: 13,931	11,364	82%	3,622	3,117	86%

Initial MOP and Initial Indemnity NOC Filings Annual 1/1/2019 - 12/31/2019

		Total Initial MOPs Filed	Initial MOPs Filed Timely	Compliance Percentage	Total Initial Indemnity NOCs Filed	Initial Indemnity NOCs Filed Timely	Compliance Percentage
NSURAN	CE COMPANY						
CA010	ACADIA INSURANCE	71	63	89%	31	24	77%
CA015	AIG CLAIMS, INC	26	26	100%	32	30	94%
CA472	AIM MUTUAL INSURANCE	1	1	100%	1	1	100%
CA430	ALLMERICA FINANCIAL ALLIANCE	1	1	100%	No filings	No filings	No filings
CA428	ALLMERICA FINANCIAL BENEFIT INSURANCE	6	2	33%	2	2	100%
CA017	AMERICAN CASUALTY COMPANY OF READING PA	2	1	50%	No filings	No filings	No filings
CA003	AMERICAN FIRE & CASUALTY INSURANCE	8	6	75%	4	3	75%
CA021	AMERICAN GUARANTEE & LIABILITY	No filings	No filings	No filings	1	1	100%
CA022	AMERICAN ZURICH	14	13	93%	11	10	91%
CA019	AMGUARD INSURANCE	6	3	50%	1	0	0%
CA114	BERKSHIRE HATHAWAY HOMESTATE INSURANCE	4	0	0%	No filings	No filings	No filings
CA043	BROTHERHOOD MUTUAL INSURANCE COMPANY	1	1	100%	No filings	No filings	No filings
CA072	CHARTER OAK FIRE INSURANCE	50	29	58%	34	28	82%
CA044	CHEROKEE INSURANCE	1	0	0%	No filings	No filings	No filings
CA438	CINCINNATI INSURANCE	1	0	0%	No filings	No filings	No filings
CA048	CITIZENS INSURANCE COMPANY OF AMERICA	4	3	75%	2	1	50%
CA083	CNA CLAIMS PLUS	2	2	100%	No filings	No filings	No filings
CA050	CONTINENTAL CASUALTY	5	1	20%	No filings	No filings	No filings
CA115	CONTINENTAL INDEMNITY	1	1	100%	No filings	No filings	No filings
CA141	EASTERN ALLIANCE INSURANCE	96	88	92%	21	21	100%
CA140	EASTGUARD INSURANCE	3	3	100%	No filings	No filings	No filings
CA380	EMPLOYERS INSURANCE OF WAUSAU	5	4	80%	1	1	100%
CA164	FARMINGTON CASUALTY	4	0	0%	1	1	100%
CA091	FEDERATED MUTUAL INSURANCE	12	2	17%	5	5	100%
CA439	FEDERATED RESERVE	No filings	No filings	No filings	1	1	100%

Maine Workers' Compensation Board

MOP Filing Benchmark: 85%

Initial MOP and Initial Indemnity NOC Filings Annual 1/1/2019 - 12/31/2019

		Total Initial MOPs Filed	Initial MOPs Filed Timely	Compliance Percentage	Total Initial Indemnity NOCs Filed	Initial Indemnity NOCs Filed Timely	Compliance Percentage
CA092	FEDERATED SERVICE INSURANCE	2	0	0%	No filings	No filings	No filings
CA192	GREAT AMERICAN ALLIANCE	1	0	0%	No filings	No filings	No filings
CA193	GREAT AMERICAN INSURANCE	1	0	0%	No filings	No filings	No filings
CA196	GREAT WEST INSURANCE	3	2	67%	No filings	No filings	No filings
CA429	HANOVER AMERICAN INSURANCE	1	1	100%	No filings	No filings	No filings
CA202	HANOVER INSURANCE	9	6	67%	No filings	No filings	No filings
CA188	HARTFORD ACCIDENT & INDEMNITY	1	1	100%	3	3	100%
CA185	HARTFORD CASUALTY INSURANCE	3	2	67%	1	0	0%
CA203	HARTFORD FIRE INSURANCE	4	3	75%	2	2	100%
CA186	HARTFORD INSURANCE COMPANY OF THE MIDWEST	7	6	86%	3	3	100%
A187	HARTFORD UNDERWRITERS INSURANCE	11	8	73%	1	1	100%
CA210	LIBERTY MUTUAL INSURANCE	82	67	82%	46	40	87%
CA260	MAINE EMPLOYERS' MUTUAL INSURANCE	1,316	1,131	86%	1,026	968	94%
CA228	MASSACHUSETTS BAY INSURANCE	6	4	67%	3	3	100%
CA426	MIDDLESEX INSURANCE COMPANY	1	1	100%	No filings	No filings	No filings
CA271	NATIONAL FIRE INSURANCE	3	0	0%	No filings	No filings	No filings
CA267	NATIONAL INTERSTATE INSURANCE COMPANY	1	1	100%	No filings	No filings	No filings
CA474	NATIONAL LIABILITY AND FIRE INSURANCE	1	1	100%	No filings	No filings	No filings
CA291	NATIONWIDE AGRIBUSINESS INSURANCE	1	0	0%	No filings	No filings	No filings
CA265	NGM INSURANCE	1	1	100%	1	1	100%
CA272	NORGUARD INSURANCE	5	4	80%	No filings	No filings	No filings
CA406	OHIO CASUALTY INSURANCE	2	1	50%	3	3	100%
A407	OHIO SECURITY INSURANCE	12	10	83%	4	3	75%
A274	PATRIOT INSURANCE	No filings	No filings	No filings	1	1	100%
A284	PHOENIX INSURANCE	3	3	100%	1	1	100%
CA288	PROPERTY & CASUALTY INSURANCE COMPANY OF HARTFORD	32	27	84%	14	13	93%

Maine Workers' Compensation Board

MOP Filing Benchmark: 85%

Initial MOP and Initial Indemnity NOC Filings Annual 1/1/2019 - 12/31/2019

		Total Initial MOPs Filed	Initial MOPs Filed Timely	Compliance Percentage	Total Initial Indemnity NOCs Filed	Initial Indemnity NOCs Filed Timely	Compliance Percentage
CA293	REDWOOD FIRE AND CASUALTY INSURANCE	1	0	0%	No filings	No filings	No filings
CA437	SECURITY NATIONAL INSURANCE	No filings	No filings	No filings	1	1	100%
CA296	SENTINEL INSURANCE	3	3	100%	2	2	100%
CA402	SENTRY CASUALTY	40	39	98%	8	8	100%
CA305	SENTRY INSURANCE	7	7	100%	4	4	100%
CA306	STANDARD FIRE INSURANCE	12	7	58%	7	7	100%
CA342	TECHNOLOGY INSURANCE	12	9	75%	4	2	50%
CA347	TRAVELERS CASUALTY & SURETY	1	0	0%	No filings	No filings	No filings
CA348	TRAVELERS CASUALTY INSURANCE COMPANY OF AMERICA	8	4	50%	5	4	80%
CA349	TRAVELERS COMMERCIAL CASUALTY	12	4	33%	2	1	50%
CA346	TRAVELERS INDEMNITY COMPANY OF AMERICA	1	0	0%	3	3	100%
CA345	TRAVELERS PROPERTY CASUALTY INSURANCE	4	2	50%	2	2	100%
CA319	TRUMBULL INSURANCE	5	4	80%	8	6	75%
CA321	TWIN CITY FIRE INSURANCE	3	3	100%	1	1	100%
CA433	UNITED WISCONSIN INSURANCE	2	0	0%	No filings	No filings	No filings
CA324	UTICA MUTUAL INSURANCE	3	2	67%	No filings	No filings	No filings
CA379	VANLINER INSURANCE	3	3	100%	No filings	No filings	No filings
CA381	WESCO INSURANCE	11	9	82%	7	7	100%
CA408	WEST AMERICAN INSURANCE	2	2	100%	1	1	100%
CA400	ZURICH AMERICAN INSURANCE	10	6	60%	3	1	33%
CA404	ZURICH AMERICAN INSURANCE COMPANY OF ILLINOIS	No filings	No filings	No filings	2	2	100%
	Total:	1,974	1,633	83%	1,317	1,223	93%

Initial MOP and Initial Indemnity NOC Filings Annual 1/1/2019 - 12/31/2019

		Total Initial MOPs Filed	Initial MOPs Filed Timely	Compliance Percentage	Total Initial Indemnity NOCs Filed	Initial Indemnity NOCs Filed Timely	Compliance Percentage
SELF INS	JRED SELF ADMINISTERED						
CA036	BATH IRON WORKS	52	49	94%	7	7	100%
CA085	CIANBRO CORPORATION	1	1	100%	2	2	100%
CA201	HANNAFORD BROTHERS	107	58	54%	44	32	73%
CA220	MAINE AUTOMOBILE DEALERS ASSOCIATION	41	34	83%	6	5	83%
CA234	MAINE HEALTHCARE ASSOCIATION	13	9	69%	15	15	100%
CA230	MAINE MOTOR TRANSPORT ASSOCIATION	37	37	100%	28	28	100%
CA225	MAINE MUNICIPAL ASSOCIATION	244	232	95%	206	202	98%
CA250	MAINE SCHOOL MANAGEMENT ASSOCIATION	84	78	93%	43	41	95%
CA307	STATE OF MAINE WORKERS' COMPENSATION TRUST	104	100	96%	104	101	97%
CA435	TYSON FOODS INC	3	2	67%	No filings	No filings	No filings
CA100	WALMART CLAIMS SERVICES	38	29	76%	86	80	93%
	Tota	723	628	87%	541	513	95%
TPAS ADI	IINISTERING FOR INSURERS						
CA012	ALTERNATIVE SERVICE CONCEPTS LLC	3	0	0%	No filings	No filings	No filings
CA080	AMERICAN ZURICH	2	1	50%	No filings	No filings	No filings
CA040	BROADSPIRE SERVICES	20	17	85%	12	11	92%
CA070	CANNON COCHRAN MANAGEMENT SERVICES	42	37	88%	28	27	96%
CA110	CONSTITUTION STATE SERVICES	14	11	79%	18	15	83%
CA116	CORVEL ENTERPRISE COMP	19	7	37%	11	5	45%
CA117	COTTINGHAM & BUTLER CLAIMS SERVICES	17	7	41%	4	3	75%
CA093	CROSS INSURANCE	No filings	No filings	No filings	1	1	100%
CA160	ESIS	76	55	72%	36	32	89%
CA190	GALLAGHER BASSETT SERVICES	177	141	80%	72	56	78%
CA204	HELMSMAN MANAGEMENT SERVICES	5	2	40%	2	2	100%
CA300	SEDGWICK CLAIMS MANAGEMENT SERVICES	156	148	95%	135	132	98%

Maine Workers' Compensation Board

MOP Filing Benchmark: 85%

		Total Initial MOPs Filed	Initial MOPs Filed Timely	Compliance Percentage	Total Initial Indemnity NOCs Filed	Initial Indemnity NOCs Filed Timely	Compliance Percentage
CA323	THE AMERICAN EQUITY UNDERWRITERS	No filings	No filings	No filings	No filings	No filings	No filings
CA340	YORK RISK SERVICES	14	9	64%	2	0	0%
	То	tal: 545	435	80%	321	284	88%
TPAS ADI	MINISTERING FOR SELF INSURED						
CA070	CANNON COCHRAN MANAGEMENT SERVICES	56	47	84%	43	41	95%
CA093	CROSS INSURANCE	143	136	95%	285	284	100%
CA160	ESIS	3	1	33%	4	2	50%
CA175	FUTURECOMP	44	40	91%	42	41	98%
CA190	GALLAGHER BASSETT SERVICES	2	2	100%	No filings	No filings	No filings
CA204	HELMSMAN MANAGEMENT SERVICES	8	7	88%	6	3	50%
CA300	SEDGWICK CLAIMS MANAGEMENT SERVICES	25	21	84%	37	37	100%
CA320	SYNERNET	97	90	93%	164	159	97%
	То	tal: 521	480	92%	866	851	98%
	Grand To	tal: 3,622	3,040	84%	2,760	2,587	94%