

QUARTERLY COMPLIANCE REPORT

STATE OF MAINE WORKERS' COMPENSATION BOARD

Fourth Quarter 2019 October 1, 2019 - December 31, 2019

Office of Monitoring, Audit & Enforcement

John C. Rohde Executive Director

27 State House Station Augusta, Maine 04333-0027

State of Maine Workers' Compensation Board Quarterly Compliance Report Fourth Quarter

Table of Contents

1. 2. 3. 4. 5.	Executive Summary Lost Time First Report of Injury Filings Initial Indemnity Payments Initial Memorandum of Payment Filings Initial Indemnity Notice of Controversy Filings	Pages 1-2 Page 3 Page 4 Page 5 Page 6
6.	Wage Information	Page 7
	Table of Charts	
1. 2. 3. 4. 5. 6. 7. 8. 9. 10. 11. 12. 13. 14.	Lost Time First Report of Injury Filings Timeliness Distribution Lost Time First Report of Injury Filings Quarterly Compliance Lost Time First Report of Injury Filings Compliance Trend Initial Indemnity Payments Timeliness Distribution Initial Indemnity Payments Quarterly Compliance Initial Indemnity Payments Compliance Trend Initial Memorandum of Payment Filings Timeliness Distribution Initial Memorandum of Payment Filings Quarterly Compliance Initial Memorandum of Payment Filings Compliance Trend Initial Indemnity Notice of Controversy Filings Timeliness Distribution Initial Indemnity Notice of Controversy Filings Quarterly Compliance Initial Indemnity Notice of Controversy Filings Compliance Trend Wage Statement Timeliness Distribution Fringe Benefits Worksheet(s) Timeliness Distribution	Page 3 Page 3 Page 3 Page 4 Page 4 Page 4 Page 5 Page 5 Page 5 Page 6 Page 6 Page 6 Page 7 Page 7
	Appendices	
A.	Insurance Group Compliance Lost Time FROI Filings and Initial Indemnity Payments	Pages A1-A13
B.	Insurance Group Compliance Initial MOP and Initial Indemnity NOC Filings	Pages B1-B13
C.	Insurance Group Compliance Wage Statements and Fringe Benefit Form Filings	Pages C1-C13

Executive Summary

On August 11, 2020, the Maine Workers' Compensation Board of Directors approved the 2019 Fourth Quarter (October 1, 2019 – December 31, 2019) Compliance Report. This report represents the efforts of the Office of Monitoring, Audit and Enforcement and insurers, self-insurers, and third-party administrators (collectively "insurers").

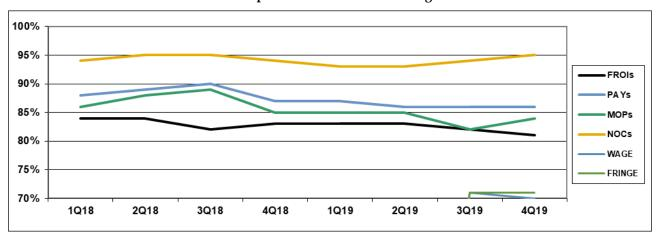
I. COMPLIANCE OVERVIEW

The Reconciliation Report was sent to 100 insurers on January 17, 2020; 76 responded, 18 were not required to respond and 6 did not respond.

The 4Q19 report represents results based upon data received by February 24, 2020. The results are:

	Number of Days	Benchmark	1Q18	2Q18	3Q18	4Q18	1Q19	2Q19	3Q19	4Q19
FROIs	7	85%	84%	84%	82%	83%	83%	83%	82%	81%
PAYs	14	87%	88%	89%	90%	87%	87%	86%	86%	86%
MOPs	17	85%	86%	88%	89%	85%	85%	85%	82%	84%
NOCs	14	90%	94%	95%	95%	94%	93%	93%	94%	95%
WAGE	30	75%	-	-	-	-	-	-	71%	70%
FRINGE	30	75%	-	-	-	-	-	-	71%	71%

Compliance Benchmark Tracking



II. CAVEATS & EXPLANATIONS

A. General

• Question marks ("?") within this report indicate that the insurer did not provide all of the data required to measure compliance in that particular area.

B. Lost Time First Report of Injury (FROI) Filings

• Compliance with this benchmark exists when the FROI is filed (accepted EDI transaction, with or without errors) within 7 days after the employer receives notice or knowledge of an employee injury that has caused the employee to lose a day's work.

C. Initial Indemnity Payments (PAYs)

- Compliance with this benchmark exists when the check is mailed within the later of (i) 14 days after the employer's notice or knowledge of incapacity or (ii) the first day of compensability plus 6 days.
- If an employer continues to pay the employee's salary, payments are deemed timely for purposes of compliance if made consistent with the employer's usual payroll practice.

D. Initial Memorandum of Payment (MOP) Filings

• Compliance with this benchmark exists when the MOP is received within 17 days of the employer's notice or knowledge of incapacity.

E. Initial Indemnity Notice of Controversy (NOC) Filings

 Compliance with this benchmark exists when the NOC is filed (accepted EDI transaction, with or without errors) within 14 days after the employer receives notice or knowledge of the incapacity or death. Measurement excludes filings submitted with full denial reason codes 3A-3H (No Coverage).

F. Wage Information

• Compliance with the benchmark (WCB-2 and WCB-2B forms) exists when the wage information is filed within 30 days of the employer receiving notice or knowledge of incapacity.

III. COMPLETED AUDITS

The Board conducts compliance audits of insurers to ensure that all obligations under the Workers' Compensation Act are met. The functions of the audit program include, but are not limited to: ensuring that all reporting requirements of the Board are met, auditing the timeliness of benefit payments, auditing the accuracy of indemnity payments, evaluating claims-handling techniques, and determining whether claims are unreasonably contested.

The following had an audit completed in the 4Q19:

Auditee (alpha order)	Total Penalties
Cherokee Insurance Company	\$2,700.00
T.H.E. Insurance Company	\$625.00

LOST TIME FIRST REPORT OF INJURY FILINGS

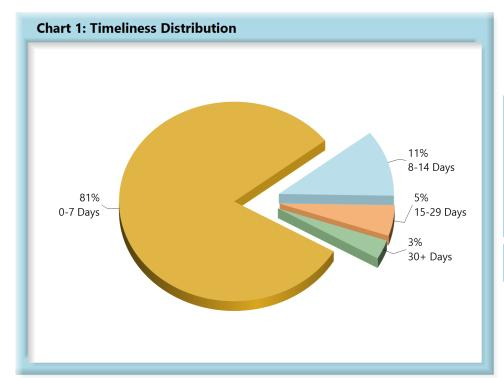
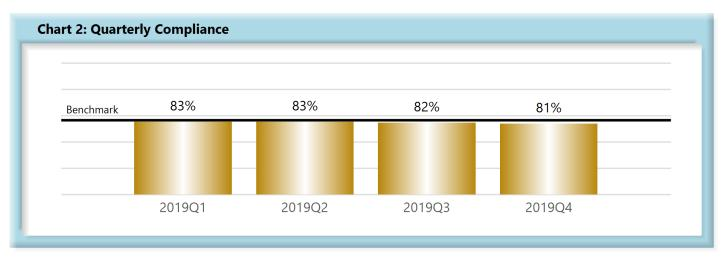
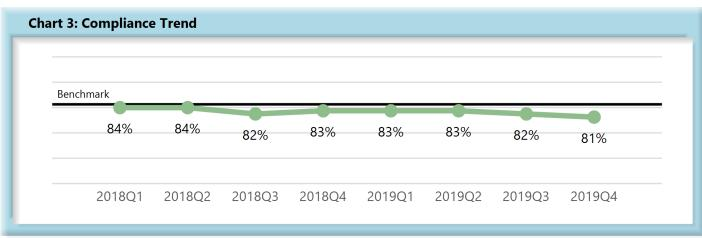


Table 1: Received Within							
0-7 Days	2,750	81%					
8-14 Days	364	11%					
15-29 Days	168	5%					
30+ Days	105	3%					
? Days	0	0%					
Total	3,387	100%					

*The percentages may not always add to 100% due to rounding





Fourth Quarter Compliance Report 10/1/2019 - 12/31/2019

INITIAL INDEMNITY PAYMENTS

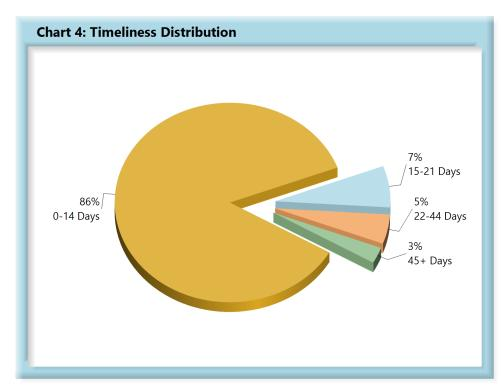
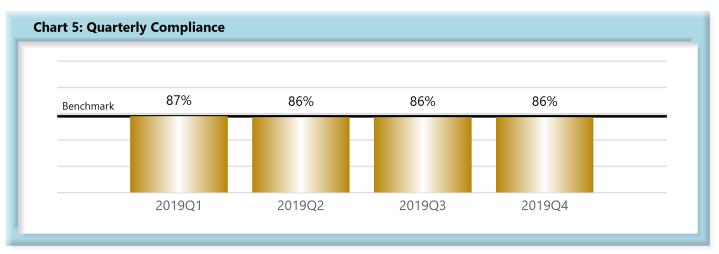
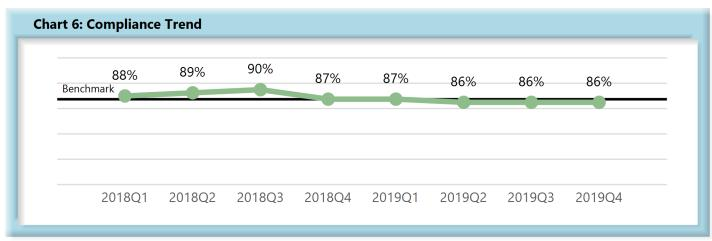


Table 2: Made	Within	
0-14 Days	795	86%
15-21 Days	62	7%
22-44 Days	44	5%
45+ Days	24	3%
? Days	2	0%
Total	927	100%

*The percentages may not always add to 100% due to rounding

Initial indemnity payments are monitored to ensure that payments are initiated within the time limits established in Section 205. As a result of these efforts, \$23,400 was issued to claimants in penalties and there is another \$7,150 in penalties awaiting resolution.





Fourth Quarter Compliance Report 10/1/2019 - 12/31/2019

INITIAL MEMORANDUM OF PAYMENT FILINGS

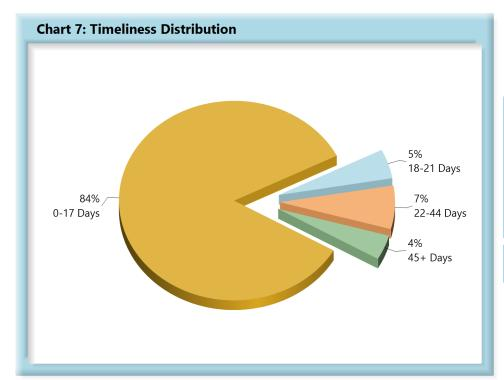
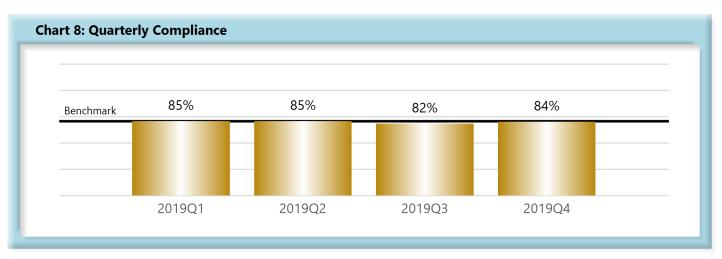
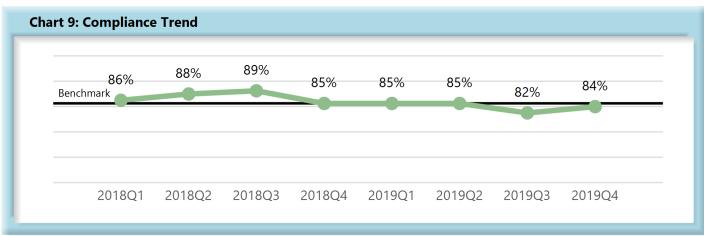


Table 3: Received Within						
0-17 Days	779	84%				
18-21 Days	44	5%				
22-44 Days	65	7%				
45+ Days	37	4%				
? Days	2	0%				
Total	927	100%				

*The percentages may not always add to 100% due to rounding





INITIAL INDEMNITY NOTICE OF CONTROVERSY FILINGS

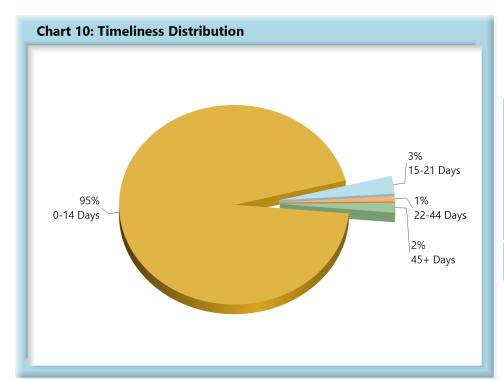
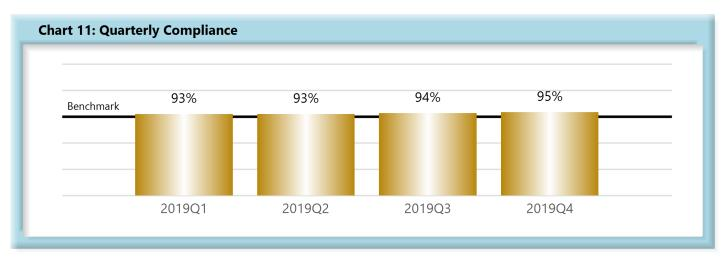
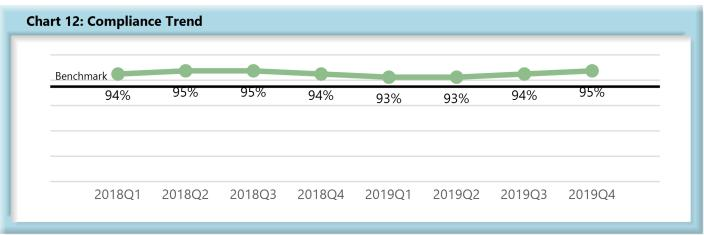


Table 4: Received Within						
0-14 Days	662	95%				
15-21 Days	20	3%				
22-44 Days	6	1%				
45+ Days	11	2%				
? Days	0	0%				
Total	699	100%				

*The percentages may not always add to 100% due to rounding





Fourth Quarter Compliance Report 10/1/2019 - 12/31/2019

WAGE INFORMATION

Wage information (WCB-2 and WCB-2B forms) must be filed within 30 days of an employer's notice or knowledge of a claim for compensation (Title 39-A M.R.S.A. Section 303). This includes both compensated and controverted claims where a claim for compensation has been made.

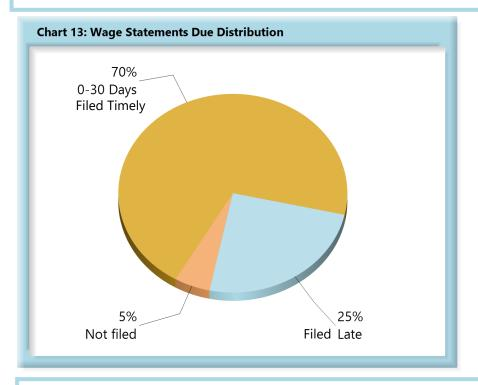


Table 5: Wage Statements Due						
0-30 Days	1,427	70%				
Late	504	25%				
Not filed	103	5%				
Total	2,034	100%				

*The percentages may not always add to 100% due to rounding

Wage Statement(s) Received: 1,135 (78%) of the 1,454 Wage Statement(s) that were received this quarter were filed timely, 320 (22%) were filed late.

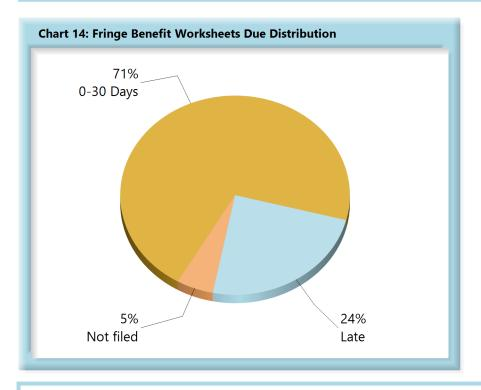


Table 6: Fringe Worksheets Due					
0-30 Days	1,438	71%			
Late	490	24%			
Not filed	106	5%			
Total	2,034	100%			

*The percentages may not always add to 100% due to rounding

Fringe Benefit Worksheet(s) Received: 1,144 (80%) of the 1,434 Fringe Benefit Worksheet(s) received this quarter were filed timely, 294 (20%) were filed late.

Appendix A

Insurance Group Compliance Lost Time FROI Filings and Initial Indemnity Payments Fourth Quarter 2019 10/1/2019-12/31/2019

Insurance Company	Total Lost Time FROIs Filed	Lost Time FROIs Filed Timely	Compliance Percentage	Total Initial Indemnity Payments Made	Initial Indemnity Payments Made Timely	Complian Percenta	
ACADIA INSURANCE	FROIs Filed	Timely FROIs	Compliance	Payments Made	Timely Payments	Complian	ice
CA010 ACADIA INSURANCE	57	36	63%	28	21	75%	
Total	57	36	63% ▼	28	21	75%	•
ACADIA INSURANCE Group Total	57	36	63% ▼	28	21	75%	•
AIG INSURANCE	FROIs Filed	Timely FROIs	Compliance	Payments Made	Timely Payments	Complian	ice
CA015 AIG CLAIMS, INC	10	7	70%	2	2	100%	
CA022 AMERICAN ZURICH	*	*	*	*	*	*	
Total	10	7	70%	2	2	100%	A
AIG INSURANCE TPA Administered Claims							
CA012 ALTERNATIVE SERVICE CONCEPTS LLC	*	*	*	*	*	*	
CA040 BROADSPIRE SERVICES	5	5	100%	No Filings	No Filings	No Filings	
CA160 ESIS	15	11	73%	3	1	33%	
CA190 GALLAGHER BASSETT SERVICES	30	22	73%	11	8	73%	
CA204 HELMSMAN MANAGEMENT SERVICES	2	0	0%	1	1	100%	
CA300 SEDGWICK CLAIMS MANAGEMENT SERVICES	30	25	83%	4	3	75%	
TPA Total	82	63	77% ▼	19	13	68%	▼
AIG INSURANCE Group Total	92	70	76% ▼	21	15	71%	•
AIM MUTUAL	FROIs Filed	Timely FROIs	Compliance	Payments Made	Timely Payments	Complian	се
CA472 AIM MUTUAL INSURANCE	3	2	67%	1	1	100%	
Total	3	2	67% ▼	1	1	100%	
AIM MUTUAL Group Total	3	2	67%	1	1	100%	A
AMTRUST INSURANCE	FROIs Filed	Timely FROIs	Compliance	Payments Made	Timely Payments	Complian	се
CA437 SECURITY NATIONAL INSURANCE	*	*	*	*	*	*	
CA342 TECHNOLOGY INSURANCE	3	0	0%	2	1	50%	
CA381 WESCO INSURANCE	13	7	54%	2	2	100%	
Total	16	7	44%	4	3	75%	▼
AMTRUST INSURANCE Group Total	16	7	44%	4	3	75%	▼

Lost Time FROI and Initial Indemnity Payments Fourth Quarter 10/1/2019 - 12/31/2019

Insurance Company	Total Lost Time FROIs Filed	Lost Time FROIs Filed Timely	Compliance Percentage	Total Initial Indemnity Payments Made	Initial Indemnity Payments Made Timely	Compliance Percentage
ARCH INSURANCE	FROIs Filed	Timely FROIs	Compliance	Payments Made	Timely Payments	Compliance
ARCH INSURANCE	*	*	*	*	*	*
Total	*	*	*	*	*	*
ARCH INSURANCE TPA Administered Claims CA040 BROADSPIRE SERVICES	2	2	100%	1	1	100%
CA116 CORVEL ENTERPRISE COMP	<u>ک</u> *	*	100%	I 	*	100%
CA117 COTTINGHAM & BUTLER CLAIMS SERVICES	11	10	91%	3	3	100%
CA160 ESIS	*	*	91 /0 *	*	*	*
CA160 ESIS CA190 GALLAGHER BASSETT SERVICES	0	4	44%	7	4	57%
CA190 GALLAGHER BASSETT SERVICES CA204 HELMSMAN MANAGEMENT SERVICES	9	0	0%	·	4 No Filingo	
	1	0		No Filings	No Filings 0	No Filings
CA300 SEDGWICK CLAIMS MANAGEMENT SERVICES CA340 YORK RISK SERVICES	3	0	0% 33%	2	0	0% 50%
CA340 YORK RISK SERVICES TPA Total	27	17		14	9	
			63% ▼		-	64%
ARCH INSURANCE Group Total	27	17	63% 🔻	14	9	64%
BATH IRON WORKS CA036 BATH IRON WORKS	FROIs Filed	Timely FROIs	Compliance 94%	Payments Made	Timely Payments	Compliance 92%
Total	17	16	94%	12	11	92%
			94%			
BATH IRON WORKS Group Total	17	16	9470	12	11	92%
BERKSHIRE HATHAWAY INSURANCE	FROIs Filed	Timely FROIs	Compliance	Payments Made	Timely Payments	Compliance
CA114 BERKSHIRE HATHAWAY HOMESTATE INSURANCE	1	0	0%	No Filings	No Filings	No Filings
CA293 REDWOOD FIRE AND CASUALTY INSURANCE	*	*	*	*	*	*
Total	1	0	0% ▼	No Filings	No Filings	No Filings
BERKSHIRE HATHAWAY INSURANCE Group Total	1	0	0% ▼	No Filings	No Filings	No Filings
BROADSPIRE SERVICES	FROIs Filed	Timely FROIs	Compliance	Payments Made	Timely Payments	Compliance
CA040 BROADSPIRE SERVICES	19	15	79%	5	5	100%
Total	19	15	79% ▼	5	5	100%
BROADSPIRE SERVICES Group Total	19	15	79% ▼	5	5	100%
CANNON COCHRAN MANAGEMENT SERVICES	FROIs Filed	Timely FROIs	Compliance	Payments Made	Timely Payments	Compliance
CA070 CANNON COCHRAN MANAGEMENT SERVICES	67	60	90%	22	18	82%
Total	67	60	90% 🔺	22	18	82%
CANNON COCHRAN MANAGEMENT SERVICES Group Total	67	60	90% 🔺	22	18	82%
CHESTERFIELD SERVICES	FROIs Filed	Timely FROIs	Compliance	Payments Made	Timely Payments	Compliance
CA022 AMERICAN ZURICH	1	0	0%	1	1	100%
CA400 ZURICH AMERICAN INSURANCE	*	*	*	*	*	*
Total	1	0	0% ▼	1	1	100%
CHESTERFIELD SERVICES Group Total	1	0	0%	1	1	100%

Maine Workers' Compensation Board Lost Time FROI Filing Benchmark: 85% Initial Indemnity Payment Benchmark: 87% ▲ Indicates benchmark met or exceeded

[▼] Indicates benchmark not met

Insurance Company	Total Lost Time FROIs Filed	Lost Time FROIs Filed Timely	Compliance Percentage	Total Initial Indemnity Payments Made	Initial Indemnity Payments Made Timely	Complian Percenta	
CHUBB INSURANCE	FROIs Filed	Timely FROIs	Compliance	Payments Made	Timely Payments	Compliar	nce
ACE AMERICAN INSURANCE COMPANY	*	*	*	*	*	*	
ACE INSURANCE	*	*	*	*	*	*	
CA046 CHUBB INSURANCE	*	*	*	*	*	*	
CA090 FEDERAL INSURANCE	*	*	*	*	*	*	
INDEMNITY INS CO OF NORTH AMERICA	*	*	*	*	*	*	
PACIFIC INDEMNITY CO	*	*	*	*	*	*	
Tot	al *	*	*	*	*	*	
CHUBB INSURANCE TPA Administered Claims CA040 BROADSPIRE SERVICES	*	*	*	*	*	*	
CA070 CANNON COCHRAN MANAGEMENT SERVICES	4	3	75%	No Filings	No Filings	No Filings	į.
CA110 CONSTITUTION STATE SERVICES	7	4	57%	3	3	100%	
CA116 CORVEL ENTERPRISE COMP	7	0	0%	1	0	0%	
CA117 COTTINGHAM & BUTLER CLAIMS SERVICES	*	*	*	*	*	*	
CA160 ESIS	21	7	33%	7	4	57%	
CA190 GALLAGHER BASSETT SERVICES	16	12	75%	7	7	100%	
CA204 HELMSMAN MANAGEMENT SERVICES	*	*	*	*	*	*	
CA300 SEDGWICK CLAIMS MANAGEMENT SERVICES	71	65	92%	12	12	100%	
CA340 YORK RISK SERVICES	3	3	100%	No Filings	No Filings	No Filings	
TPA Tot		94	73% ▼	30	26	87%	_
CHUBB INSURANCE Group Tot		94	73%	30	26	87%	_
CIANBRO CORPORATION	FROIs Filed	Timely FROIs	Compliance	Payments Made	Timely Payments	Compliar	тсе
CA085 CIANBRO CORPORATION	1	1	100%	1	1	100%	_
Tot		1	100%	1	1	100%	A
CIANBRO CORPORATION Group Tot	al 1	1	100%	1	1	100%	A
CNA INSURANCE CA017 AMERICAN CASUALTY COMPANY OF READING PA	FROIs Filed	Timely FROIs	Compliance	Payments Made	Timely Payments	Compliar *	се
CA083 CNA CLAIMS PLUS	No Filings	No Filings	No Filings	1	1	100%	
CA050 CONTINENTAL CASUALTY	*	*	*	*	*	*	
CA271 NATIONAL FIRE INSURANCE	1	0	0%	2	1	50%	
CA314 TRANSPORTATION INSURANCE	*	*	*	*	*	*	
CA329 VALLEY FORGE INSURANCE COMPANY	*	*	*	*	*	*	
Tot	al 1	0	0% 🔻	3	2	67%	_
CNA INSURANCE TPA Administered Claims CA190 GALLAGHER BASSETT SERVICES	*	*	*	*	*	*	
TPA Tot	al *	*	*	*	*	*	
		0	0% 🔻	3	2	67%	
CNA INSURANCE Group Tot	aı 1	U	0% 🔻	3	2	6/%	

[▲] Indicates benchmark met or exceeded

[▼] Indicates benchmark not met

Insurance Company	Total Lost Time FROIs Filed	Lost Time FROIs Filed Timely	Compliance Percentage	Total Initial Indemnity Payments Made	Initial Indemnity Payments Made Timely	Complian Percenta	
CONSTITUTION STATE SERVICES	FROIs Filed	Timely FROIs	Compliance	Payments Made	Timely Payments	Compliar	nce
CA110 CONSTITUTION STATE SERVICES	7	4	57%	3	3	100%	
Total	7	4	57% ▼	3	3	100%	_
CONSTITUTION STATE SERVICES Group Total	7	4	57%	3	3	100%	A
CONTINENTAL INDEMNITY	FROIs Filed	Timely FROIs	Compliance	Payments Made	Timely Payments	Compliar	nce
CA115 CONTINENTAL INDEMNITY	1	1	100%	1	1	100%	
Total	1	1	100%	1	1	100%	A
CONTINENTAL INDEMNITY Group Total	1	1	100%	1	1	100%	A
CORVEL ENTERPRISE COMP	FROIs Filed	Timely FROIs	Compliance	Payments Made	Timely Payments	Compliar	nce
CA116 CORVEL ENTERPRISE COMP	22	4	18%	4	3	75%	
Total	22	4	18% ▼	4	3	75%	•
CORVEL ENTERPRISE COMP Group Total	22	4	18% 🔻	4	3	75%	•
COTTINGHAM & BUTLER CLAIMS SERVICES	FROIs Filed	Timely FROIs	Compliance	Payments Made	Timely Payments	Compliar	nce
CA117 COTTINGHAM & BUTLER CLAIMS SERVICES	11	10	91%	3	3	100%	
Total	11	10	91% 🔺	3	3	100%	A
COTTINGHAM & BUTLER CLAIMS SERVICES Group Total	11	10	91% 🔺	3	3	100%	A
CROSS INSURANCE	FROIs Filed	Timely FROIs	Compliance	Payments Made	Timely Payments	Compliar	nce
CA093 CROSS INSURANCE	319	303	95%	45	42	93%	
Total	319	303	95%	45	42	93%	A
CROSS INSURANCE Group Total	319	303	95%	45	42	93%	A
EASTERN ALLIANCE INSURANCE	FROIs Filed	Timely FROIs	Compliance	Payments Made	Timely Payments	Compliar	nce
CA141 EASTERN ALLIANCE INSURANCE	78	64	82%	28	27	96%	
Total	78	64	82% 🔻	28	27	96%	A
EASTERN ALLIANCE INSURANCE Group Total	78	64	82%	28	27	96%	A
ELECTRIC INSURANCE CA150 ELECTRIC INSURANCE	FROIs Filed	Timely FROIs	Compliance *	Payments Made	Timely Payments	Compliar *	nce
Total	*	*	*	*	*	*	
ELECTRIC INSURANCE TPA Administered Claims							
CA300 SEDGWICK CLAIMS MANAGEMENT SERVICES	3	3	100%	1	1	100%	
TPA Total	3	3	100%	1	1	100%	A
ELECTRIC INSURANCE Group Total	3	3	100%	1	1	100%	•

Insurance Company	Total Lost Time FROIs Filed	Lost Time FROIs Filed Timely	Compliance Percentage	Total Initial Indemnity Payments Made	Initial Indemnity Payments Made Timely	Compliance Percentage
EMPLOYERS HOLDING INSURANCE	FROIs Filed	Timely FROIs	Compliance	Payments Made	Timely Payments	Compliance
EMPLOYERS ASSURANCE COMPANY	*	*	*	*	*	*
EMPLOYERS COMPENSATION INSURANCE	*	*	*	*	*	*
EMPLOYERS PREFERRED INSURANCE	*	*	*	*	*	*
Total	*	*	*	*	*	*
EMPLOYERS HOLDING INSURANCE TPA Administered Claims CA040 BROADSPIRE SERVICES	7	4	57%	3	3	100%
TPA Total	7	4	57% ▼	3	3	100%
EMPLOYERS HOLDING INSURANCE Group Total	7	4	57% v	3	3	100%
ESIS	FROIs Filed	Timely FROIs	Compliance	Payments Made	Timely Payments	Compliance
CA160 ESIS	45	22	49%	12	5	42%
Total	45	22	49%	12	5	42% ▼
ESIS Group Total	45	22	49%	12	5	42% ▼
FEDERATED MUTUAL INSURANCE	FROIs Filed	Timely FROIs	Compliance	Payments Made	Timely Payments	Compliance
CA091 FEDERATED MUTUAL INSURANCE	3	2	67%	2	0	0%
CA092 FEDERATED SERVICE INSURANCE	*	*	*	*	*	*
Total	3	2	67%	2	0	0% ▼
FEDERATED MUTUAL INSURANCE Group Total	3	2	67%	2	0	0% ▼
FRANKENMUTH INSURANCE CA095 FRANKENMUTH INSURANCE	FROIs Filed	Timely FROIs	Compliance *	Payments Made	Timely Payments	Compliance *
CA274 PATRIOT INSURANCE	3	3	100%	No Filings	No Filings	No Filings
Total	3	3	100%	No Filings	No Filings	No Filings
FRANKENMUTH INSURANCE Group Total	3	3	100%	No Filings	No Filings	No Filings
FUTURECOMP CA175 FUTURECOMP	FROIs Filed 37	Timely FROIs 34	Compliance 92%	Payments Made 16	Timely Payments 12	Compliance 75%
Total	37	34	92%	16	12	75% ▼
FUTURECOMP Group Total	37	34	92% 🔺	16	12	75% ▼
GALLAGHER BASSETT SERVICES CA190 GALLAGHER BASSETT SERVICES	FROIs Filed 114	Timely FROIs 75	Compliance 66%	Payments Made 49	Timely Payments	Compliance 80%
Total	114	75	66% ▼	49	39	80% ▼
GALLAGHER BASSETT SERVICES Group Total	114	75	66%	49	39	80% ▼
GREAT AMERICAN ALLIANCE INSURANCE	FROIs Filed	Timely FROIs	Compliance	Payments Made	Timely Payments	Compliance
CA192 GREAT AMERICAN ALLIANCE INSURANCE	1	0	0%	No Filings	No Filings	No Filings
Total	1	0	0% ▼	No Filings	No Filings	No Filings
GREAT AMERICAN ALLIANCE INSURANCE Group Total	1	0	0% 🔻	No Filings	No Filings	No Filings

[▲] Indicates benchmark met or exceeded

[▼] Indicates benchmark not met

Insurance Company	Total Lost Time FROIs Filed	Lost Time FROIs Filed Timely	Compliance Percentage	Total Initial Indemnity Payments Made	Initial Indemnity Payments Made Timely	Compliance Percentage	
GREAT AMERICAN INSURANCE TPA Administered Claims CA323 THE AMERICAN EQUITY UNDERWRITERS	FROIs Filed	Timely FROIs	Compliance 100%	Payments Made No Filings	Timely Payments No Filings	Compliance No Filings	
TPA Total	1	1	100%	No Filings	No Filings	No Filings	
GREAT AMERICAN INSURANCE Group Total	1	1	100%	No Filings	No Filings	No Filings	
GREAT WEST INSURANCE CA196 GREAT WEST INSURANCE Total	FROIs Filed	Timely FROIs 0	Compliance 0%	Payments Made	Timely Payments	Compliance 100%	
GREAT WEST INSURANCE Group Total	1	0	0%	1	1		
GUARD INSURANCE CA019 AMGUARD INSURANCE CA140 EASTGUARD INSURANCE CA272 NORGUARD INSURANCE	10 11 4	Timely FROIs 5 10 2	Compliance 50% 91% 50%	Payments Made 1 2 1	Timely Payments 1 1 1	Compliance 100% 50% 100%	
Total	25 25	17	68% ▼ 68% ▼	4	3	75% 1	
GUARD INSURANCE Group Total		1	68% ▼		3	75%	▼
HANNAFORD BROTHERS CA201 HANNAFORD BROTHERS Total	FROIs Filed 92 92	Timely FROIs 54 54	59% 59% ▼	Payments Made 33 33	Timely Payments 21 21	Compliance 64%	
HANNAFORD BROTHERS Group Total	92	54	59%	33	21	64%	•
HANOVER INSURANCE CA430 ALLMERICA FINANCIAL ALLIANCE	FROIs Filed	Timely FROIs	Compliance	Payments Made	Timely Payments	Compliance	٦
CA428 ALLMERICA FINANCIAL BENEFIT INSURANCE	2	1	50%	1	0	0%	
CA048 CITIZENS INSURANCE COMPANY OF AMERICA	2	2	100%	No Filings	No Filings	No Filings	
CA429 HANOVER AMERICAN INSURANCE	1	0	0%	1	1	100%	
CA202 HANOVER INSURANCE	3	1	33%	2	2	100%	
CA228 MASSACHUSETTS BAY INSURANCE	*	*	*	*	*	*	
Total	8	4	50% ▼	4	3	75%	•
HANOVER INSURANCE Group Total	8	4	50%	4	3	75%	▼

[▲] Indicates benchmark met or exceeded

Insurance Company	Total Lost Time FROIs Filed	Lost Time FROIs Filed Timely	Compliance Percentage	Total Initial Indemnity Payments Made	Initial Indemnity Payments Made Timely	Compliance Percentage	
HARTFORD INSURANCE	FROIs Filed	Timely FROIs	Compliance	Payments Made	Timely Payments	Compliance	е
CA188 HARTFORD ACCIDENT & INDEMNITY	2	2	100%	No Filings	No Filings	No Filings	
CA185 HARTFORD CASUALTY INSURANCE	No Filings	No Filings	No Filings	1	1	100%	
CA203 HARTFORD FIRE INSURANCE	*	*	*	*	*	*	
CA186 HARTFORD INSURANCE COMPANY OF THE MIDWEST	1	1	100%	No Filings	No Filings	No Filings	
CA187 HARTFORD UNDERWRITERS INSURANCE	5	3	60%	3	2	67%	
CA288 PROPERTY & CASUALTY INSURANCE COMPANY OF HARTFORD	14	12	86%	9	8	89%	
CA296 SENTINEL INSURANCE	1	0	0%	No Filings	No Filings	No Filings	
CA319 TRUMBULL INSURANCE	6	6	100%	No Filings	No Filings	No Filings	
CA321 TWIN CITY FIRE INSURANCE	4	2	50%	2	2	100%	
Total	33	26	79% ▼	15	13	87%	A
HARTFORD INSURANCE TPA Administered Claims CA070 CANNON COCHRAN MANAGEMENT SERVICES	6	5	83%	2	2	100%	
CA116 CORVEL ENTERPRISE COMP	4	1	25%	No Filings	No Filings	No Filings	
CA300 SEDGWICK CLAIMS MANAGEMENT SERVICES	3	2	67%	No Filings	No Filings	No Filings	
TPA Total	13	8	62% ▼	2	2		A
HARTFORD INSURANCE Group Total	46	34	74%	17	15	88%	A
HELMSMAN MANAGEMENT SERVICES	FROIs Filed	Timely FROIs	Compliance	Payments Made	Timely Payments	Compliance	е
CA204 HELMSMAN MANAGEMENT SERVICES	11	6	55%	4	3	75%	
Total	11	6	55% ▼	4	3	75%	▼
HELMSMAN MANAGEMENT SERVICES Group Total	11	6	55%	4	3	75%	•
LIBERTY MUTUAL INSURANCE	FROIs Filed	Timely FROIs	Compliance	Payments Made	Timely Payments	Compliance	е
CA003 AMERICAN FIRE & CASUALTY INSURANCE	5	5	100%	1	1	100%	
CA380 EMPLOYERS INSURANCE OF WAUSAU	6	4	67%	2	2	100%	
CA162 EXCELSIOR INSURANCE	*	*	*	*	*	*	
CA210 LIBERTY MUTUAL INSURANCE	69	46	67%	27	22	81%	
CA406 OHIO CASUALTY INSURANCE	1	1	100%	1	1	100%	
CA407 OHIO SECURITY INSURANCE	7	4	57%	1	1	100%	
CA309 THE NETHERLANDS INSURANCE	*	*	*	*	*	*	
CA408 WEST AMERICAN INSURANCE	3	2	67%	No Filings	No Filings	No Filings	
Total	91	62	68% ▼	32	27	84%	•
LIBERTY MUTUAL INSURANCE Group Total	91	62	68% 🔻	32	27	84%	•
MAINE AUTOMOBILE DEALERS ASSOCIATION	FROIs Filed	Timely FROIs	Compliance	Payments Made	Timely Payments	Compliance	е
CA220 MAINE AUTOMOBILE DEALERS ASSOCIATION	39	32	82%	3	1	33%	
Total	39	32	82% 🔻	3	1	33%	•
MAINE AUTOMOBILE DEALERS ASSOCIATION Group Total	39	32	82%	3	1	33%	▼

[▲] Indicates benchmark met or exceeded

[▼] Indicates benchmark not met

Insurance Company	Total Lost Time FROIs Filed	Lost Time FROIs Filed Timely	Compliance Percentage	Total Initial Indemnity Payments Made	Initial Indemnity Payments Made Timely	Compliar Percenta	
MAINE EMPLOYERS' MUTUAL INSURANCE	FROIs Filed	Timely FROIs	Compliance	Payments Made	Timely Payments	Compliar	nce
CA260 MAINE EMPLOYERS' MUTUAL INSURANCE	1203	958	80%	342	298	87%	
Total	1203	958	80% ▼	342	298	87%	A
MAINE EMPLOYERS' MUTUAL INSURANCE Group Total	1203	958	80%	342	298	87%	•
MAINE HEALTHCARE ASSOCIATION	FROIs Filed	Timely FROIs	Compliance	Payments Made	Timely Payments	Complian	nce
CA234 MAINE HEALTHCARE ASSOCIATION	20	18	90%	2	1	50%	
Total	20	18	90% 🔺	2	1	50%	▼
MAINE HEALTHCARE ASSOCIATION Group Total	20	18	90% 🔺	2	1	50%	▼
MAINE MOTOR TRANSPORT ASSOCIATION	FROIs Filed	Timely FROIs	Compliance	Payments Made	Timely Payments	Complian	nce
CA230 MAINE MOTOR TRANSPORT ASSOCIATION	41	40	98%	8	8	100%	
Total	41	40	98% 🔺	8	8	100%	A
MAINE MOTOR TRANSPORT ASSOCIATION Group Total	41	40	98% 🔺	8	8	100%	•
MAINE MUNICIPAL ASSOCIATION	FROIs Filed	Timely FROIs	Compliance	Payments Made	Timely Payments	Compliar	nce
CA225 MAINE MUNICIPAL ASSOCIATION	236	220	93%	68	62	91%	
Total	236	220	93%	68	62	91%	A
MAINE MUNICIPAL ASSOCIATION Group Total	236	220	93% 🔺	68	62	91%	•
MAINE SCHOOL MANAGEMENT ASSOCIATION CA250 MAINE SCHOOL MANAGEMENT ASSOCIATION	FROIs Filed	Timely FROIs	Compliance 89%	Payments Made	Timely Payments	Compliar 96%	псе
Total	90	80	89%	27	26	96%	
MAINE SCHOOL MANAGEMENT ASSOCIATION Group Total	90	80	89%	27	26	96%	
NATIONAL LIABILITY & FIRE INSURANCCE CA474 NATIONAL LIABILITY AND FIRE INSURANCE	FROIs Filed	Timely FROIs 0	Compliance 0%	Payments Made	Timely Payments	Compliar 100%	тсе
Total	1	0	0% ▼	1	1	100%	•
NATIONAL LIABILITY & FIRE INSURANCE Group Total	1	0	0% ▼	1	1	100%	A
NORTH RIVER INSURANCE TPA Administered Claims CA040 BROADSPIRE SERVICES	FROIs Filed	Timely FROIs	Compliance 100%	Payments Made No Filings	Timely Payments No Filings	Compliar No Filings	
TPA Total	1	1	100%	No Filings	No Filings	No Filings	ŝ
NORTH RIVER INSURANCE Group Total	1	1	100%	No Filings	No Filings	No Filings	à

Insurance Company	Total Lost Time FROIs Filed	Lost Time FROIs Filed Timely	Compliance Percentage	Total Initial Indemnity Payments Made	Initial Indemnity Payments Made Timely	Compliance Percentage
OLD REPUBLIC INSURANCE	FROIs Filed	Timely FROIs	Compliance	Payments Made	Timely Payments	Compliance
OLD REPUBLIC GENERAL INSURANCE CORP.	*	*	*	*	*	*
OLD REPUBLIC INSURANCE	*	*	*	*	*	*
Total	*	*	*	*	*	*
OLD REPUBLIC INSURANCE TPA Administered Claims					_	
CA070 CANNON COCHRAN MANAGEMENT SERVICES	13	11	85%	7	6	86%
CA190 GALLAGHER BASSETT SERVICES	2	1	50%	2	2	100%
CA300 SEDGWICK CLAIMS MANAGEMENT SERVICES	8	5	63%	1	1	100%
TPA Total	23	17	74% ▼	10	9	90% 🔺
OLD REPUBLIC INSURANCE Group Total	23	17	74%	10	9	90%
PENNSYLVANIA MFG ASSN MANUFACTURERS ALLIANCE INSURANCE	FROIs Filed	Timely FROIs	Compliance *	Payments Made	Timely Payments	Compliance
PENNSYLVANIA MFG ASSN	*	*	*	*	*	*
PENNSYLVANIA MFG INDEMNITY CO	*	*	*	*	*	*
Total	*	*	*	*	*	*
PENNSYLVANIA MFG ASSN TPA Administered Claims						
CA190 GALLAGHER BASSETT SERVICES	13	7	54%	7	5	71%
CA323 THE AMERICAN EQUITY UNDERWRITERS	3	1	33%	No Filings	No Filings	No Filings
TPA Total	16	8	50% ▼	7	5	71% ▼
PENNSYLVANIA MFG ASSN Group Total	16	8	50% ▼	7	5	71% 🔻
PROTECTIVE INSURANCE CA277 PROTECTIVE INSURANCE COMPANY	FROIs Filed	Timely FROIs	Compliance	Payments Made	Timely Payments	Compliance
Total	*	*	*	*	*	*
PROTECTIVE INSURANCE TPA Administered Claims CA320 SYNERNET	*	*	*	*	*	*
CA340 YORK RISK SERVICES	1	0	0%	No Filings	No Filings	No Filings
TPA Total	1	0	0% ▼	No Filings	No Filings	No Filings
PROTECTIVE INSURANCE Group Total	1	0	0% 🔻	No Filings	No Filings	No Filings
QBE INSURANCE GROUP QBE INSURANCE GROUP	FROIs Filed	Timely FROIs	Compliance	Payments Made	Timely Payments	Compliance
Total	*	*	*	*	*	*
QBE INSURANCE GROUP TPA Administered Claims						
CA190 GALLAGHER BASSETT SERVICES	3	0	0%	No Filings	No Filings	No Filings
CA300 SEDGWICK CLAIMS MANAGEMENT SERVICES	7	5	71%	No Filings	No Filings	No Filings
TPA Total	10	5	50% ▼	No Filings	No Filings	No Filings
QBE INSURANCE GROUP Group Total	10	5	50%	No Filings	No Filings	No Filings

[▲] Indicates benchmark met or exceeded

[▼] Indicates benchmark not met

Insurance Company	Total Lost Time FROIs Filed	Lost Time FROIs Filed Timely	Compliance Percentage	Total Initial Indemnity Payments Made	Initial Indemnity Payments Made Timely	Compliance Percentage
SAFETY NATIONAL CASUALTY CORP	FROIs Filed	Timely FROIs	Compliance	Payments Made	Timely Payments	Compliance
SAFETY NATIONAL CASUALTY CORP	*	*	*	*	*	*
Total	*	*	*	*	*	*
SAFETY NATIONAL CASUALTY CORP TPA Administered Claims CA040 BROADSPIRE SERVICES	*	*	*	*	*	*
CA070 CANNON COCHRAN MANAGEMENT SERVICES	1	1	100%	No Filings	No Filings	No Filings
CA116 CORVEL ENTERPRISE COMP	7	2	29%	3	3	100%
CA160 ESIS	2	0	0%	No Filings	No Filings	No Filings
CA190 GALLAGHER BASSETT SERVICES	5	3	60%	5	3	60%
CA204 HELMSMAN MANAGEMENT SERVICES	1	1	100%	No Filings	No Filings	No Filings
CA300 SEDGWICK CLAIMS MANAGEMENT SERVICES	8	6	75%	2	2	100%
TPA Total	24	13	54% ▼	10	8	80% ▼
SAFETY NATIONAL CASUALTY CORP Group Total	24	13	54%	10	8	80% ▼
SEDGWICK CLAIMS MANAGEMENT SERVICES	FROIs Filed	Timely FROIs	Compliance	Payments Made	Timely Payments	Compliance
CA300 SEDGWICK CLAIMS MANAGEMENT SERVICES	187	157	84%	33	29	88%
Total	187	157	84%	33	29	88%
SEDGWICK CLAIMS MANAGEMENT SERVICES Group Total	187	157	84%	33	29	88% 🔺
SENTRY INSURANCE	FROIs Filed	Timely FROIs	Compliance	Payments Made	Timely Payments	Compliance
CA426 MIDDLESEX INSURANCE COMPANY	2	2	100%	1	1	100%
CA402 SENTRY CASUALTY	14	12	86%	7	7	100%
CA305 SENTRY INSURANCE	5	3	60%	2	2	100%
Total	21	17	81% ▼	10	10	100%
SENTRY INSURANCE Group Total	21	17	81%	10	10	100%
SOMPO JAPAN INSURANCE	FROIs Filed	Timely FROIs	Compliance	Payments Made	Timely Payments	Compliance
SOMPO JAPAN INSURANCE COMPANY OF AMERICA	*	*	*	*	*	*
Total	*	*	*	*	*	*
SOMPO JAPAN INSURANCE TPA Administered Claims						
CA040 BROADSPIRE SERVICES	*	*	*	*	*	*
CA190 GALLAGHER BASSETT SERVICES	4	4	100%	1	1	100%
TPA Total	4	4	100%	1	1	100%
SOMPO JAPAN INSURANCE Group Total	4	4	100%	1	1	100%

Insurance Company	Total Lost Time FROIs Filed	Lost Time FROIs Filed Timely	Compliance Percentage	Total Initial Indemnity Payments Made	Initial Indemnity Payments Made Timely	Compliance Percentage
STARR INDEMNITY INSURANCE STARR INDEMNITY INSURANCE	FROIs Filed	Timely FROIs	Compliance	Payments Made	Timely Payments	Compliance
STARR INDEMINITY INSURANCE Total	*	*	*	*	*	*
STARR INDEMNITY INSURANCE TPA Administered Claims CA160 ESIS	1	1	100%	1	0	0%
CA190 GALLAGHER BASSETT SERVICES	1	1	100%	No Filings	No Filings	No Filings
CA300 SEDGWICK CLAIMS MANAGEMENT SERVICES	2	2	100%	No Filings	No Filings	No Filings
TPA Total	4	4	100%	1	0	0% ▼
STARR INDEMNITY INSURANCE Group Total	4	4	100%	1	0	0% ▼
STATE OF MAINE WORKERS' COMPENSATION TRUST CA307 STATE OF MAINE WORKERS' COMPENSATION TRUST Total	FROIs Filed 143 143	Timely FROIs 131 131	92% Solution	Payments Made 28 28	Timely Payments 26 26	93% 93%
STATE OF MAINE WORKERS' COMPENSATION TRUST Group Total	143	131	92%	28	26	93% 🔺
SYNERNET CA320 SYNERNET Total	FROIs Filed 165 165	Timely FROIs 153 153	93% Compliance	Payments Made 26 26	Timely Payments 26 26	Compliance 100%
SYNERNET Group Total	165	153	93% 🔺	26	26	100% 🔺
THE AMERICAN EQUITY UNDERWRITERS CA193 GREAT AMERICAN INSURANCE	FROIs Filed	Timely FROIs	Compliance	Payments Made	Timely Payments	Compliance
CA323 THE AMERICAN EQUITY UNDERWRITERS	4	2	50%	No Filings	No Filings	No Filings
Total	4	2	50% ▼	No Filings	No Filings	No Filings
THE AMERICAN EQUITY UNDERWRITERS Group Total	4	2	50%	No Filings	No Filings	No Filings

Insurance Company	Total Lost Time FROIs Filed	Lost Time FROIs Filed Timely	Compliance Percentage	Total Initial Indemnity Payments Made	Initial Indemnity Payments Made Timely	Complian Percenta	
TRAVELERS INSURANCE	FROIs Filed	Timely FROIs	Compliance	Payments Made	Timely Payments	Complian	ıce
CA072 CHARTER OAK FIRE INSURANCE	24	11	46%	15	11	73%	
CA164 FARMINGTON CASUALTY	1	0	0%	1	0	0%	
CA284 PHOENIX INSURANCE	1	1	100%	1	1	100%	
CA306 STANDARD FIRE INSURANCE	4	3	75%	3	3	100%	
CA347 TRAVELERS CASUALTY & SURETY	1	1	100%	No Filings	No Filings	No Filings	
CA348 TRAVELERS CASUALTY INSURANCE COMPANY OF AMERICA	5	3	60%	2	2	100%	
CA349 TRAVELERS COMMERCIAL CASUALTY	1	1	100%	1	1	100%	
CA343 TRAVELERS INDEMNITY COMPANY	*	*	*	*	*	*	
CA346 TRAVELERS INDEMNITY COMPANY OF AMERICA	1	0	0%	No Filings	No Filings	No Filings	
CA345 TRAVELERS PROPERTY CASUALTY INSURANCE	3	3	100%	3	3	100%	
Total	41	23	56% ▼	26	21	81%	▼
TRAVELERS INSURANCE TPA Administered Claims							
CA190 GALLAGHER BASSETT SERVICES	3	2	67%	No Filings	No Filings	No Filings	
CA300 SEDGWICK CLAIMS MANAGEMENT SERVICES	1	1	100%	2	2	100%	
CA340 YORK RISK SERVICES	2	0	0%	No Filings	No Filings	No Filings	
TPA Total	6	3	50% ▼	2	2	100%	_
TRAVELERS INSURANCE Group Total	47	26	55%	28	23	82%	•
UTICA MUTUAL INSURANCE	FROIs Filed	Timely FROIs	Compliance	Payments Made	Timely Payments	Complian	ıce
CA324 UTICA MUTUAL INSURANCE	2	0	0%	2	1	50%	
Total	2	0	0% ▼	2	1	50%	_
UTICA MUTUAL INSURANCE Group Total	2	0	0% 🔻	2	1	50%	•
VANLINER INSURANCE	FROIs Filed	Timely FROIs	Compliance	Payments Made	Timely Payments	Complian	nce
CA379 VANLINER INSURANCE	2	2	100%	1	1	100%	
Total	2	2	100%	1	1	100%	•
VANLINER INSURANCE Group Total	2	2	100%	1	1	100%	•
WALMART CLAIMS SERVICES	FROIs Filed	Timely FROIs	Compliance	Payments Made	Timely Payments	Complian	nce
CA100 WALMART CLAIMS SERVICES	70	69	99%	6	6	100%	
Total	70	69	99% 🔺	6	6	100%	A
WALMART CLAIMS SERVICES Group Total	70	69	99% 🔺	6	6	100%	•

Insurance Company	Total Lost Time FROIs Filed	Lost Time FROIs Filed Timely	Compliance Percentage		Total Initial Indemnity Payments Made	Initial Indemnity Payments Made Timely	Complian Percenta	
XL INSURANCE	FROIs Filed	Timely FROIs	Compliance	,	Payments Made	Timely Payments	Complian	ice
CA317 T.H.E. INSURANCE	*	*	*		*	*	*	
CA384 XL INSURANCE	*	*	*		*	*	*	
Tot	al *	*	*		*	*	*	
XL INSURANCE TPA Administered Claims								
CA040 BROADSPIRE SERVICES	1	1	100%		No Filings	No Filings	No Filings	
CA116 CORVEL ENTERPRISE COMP	1	0	0%		No Filings	No Filings	No Filings	
CA190 GALLAGHER BASSETT SERVICES	16	12	75%		5	5	100%	
CA300 SEDGWICK CLAIMS MANAGEMENT SERVICES	16	11	69%		4	4	100%	
TPA Tot	al 34	24	71%	▼	9	9	100%	A
XL INSURANCE Group Tot	al 34	24	71%	▼	9	9	100%	•
YORK RISK SERVICES	FROIs Filed	Timely FROIs	Compliance	,	Payments Made	Timely Payments	Complian	ice
CA340 YORK RISK SERVICES	9	4	44%		2	1	50%	
Tot	al 9	4	44%	▼	2	1	50%	_
YORK RISK SERVICES Group Tot	al 9	4	44%	▼	2	1	50%	•
ZURICH INSURANCE	FROIs Filed	Timely FROIs	Compliance	,	Payments Made	Timely Payments	Complian	ıce
CA021 AMERICAN GUARANTEE & LIABILITY	2	1	50%		No Filings	No Filings	No Filings	
CA022 AMERICAN ZURICH	9	5	56%		3	2	67%	
CA400 ZURICH AMERICAN INSURANCE	6	2	33%		3	3	100%	
CA404 ZURICH AMERICAN INSURANCE COMPANY OF ILLINOIS	1	1	100%		No Filings	No Filings	No Filings	
Tot	al 18	9	50%	▼	6	5	83%	_
ZURICH INSURANCE TPA Administered Claims								
CA040 BROADSPIRE SERVICES	3	2	67%		1	1	100%	
CA080 CHESTERFIELD SERVICES	*	*	*		*	*	*	
CA116 CORVEL ENTERPRISE COMP	3	1	33%		No Filings	No Filings	No Filings	
CA417 CREATIVE RISK SOLUTIONS	*	*	*		*	*	*	
CA160 ESIS	3	2	67%		No Filings	No Filings	No Filings	
CA190 GALLAGHER BASSETT SERVICES	9	5	56%		2	2	100%	
CA300 SEDGWICK CLAIMS MANAGEMENT SERVICES	8	7	88%		1	0	0%	
TPA Tot	al 26	17	65%	▼	4	3	75%	•
ZURICH INSURANCE Group Tot	al 44	26	59%	▼	10	8	80%	•

Appendix B

Insurance Group Compliance
Initial MOP and Initial Indemnity NOC Filings
Fourth Quarter 2019
10/1/2019-12/31/2019

Insurance Company	Total Initial MOPs Filed	Initial MOPs Filed Timely	Compliance Percentage	Total Initial Indemnity NOCs Filed	Initial Indemnity NOCs Filed Timely	Compliance Percentage
ACADIA INSURANCE	MOPs Filed	Timely MOPs	Compliance	NOCs Filed	Timely NOCs	Compliance
CA010 ACADIA INSURANCE	28	24	86%	4	3	75%
Total	28	24	86%	4	3	75% ▼
ACADIA INSURANCE Group Total	28	24	86%	4	3	75% ▼
AIG INSURANCE	MOPs Filed	Timely MOPs	Compliance	NOCs Filed	Timely NOCs	Compliance
CA015 AIG CLAIMS, INC	2	2	100%	3	3	100%
CA022 AMERICAN ZURICH	*	*	*	*	*	*
Total	2	2	100%	3	3	100%
AIG INSURANCE TPA Administered Claims						
CA012 ALTERNATIVE SERVICE CONCEPTS LLC	*	*	*	*	*	*
CA040 BROADSPIRE SERVICES	No Filings	No Filings	No Filings	2	2	100%
CA160 ESIS	3	1	33%	2	1	50%
CA190 GALLAGHER BASSETT SERVICES	11	9	82%	7	4	57%
CA204 HELMSMAN MANAGEMENT SERVICES	1	0	0%	No Filings	No Filings	No Filings
CA300 SEDGWICK CLAIMS MANAGEMENT SERVICES	4	4	100%	3	3	100%
TPA Total	19	14	74% ▼	14	10	71% ▼
AIG INSURANCE Group Total	21	16	76% ▼	17	13	76% ▼
AIM MUTUAL	MOPs Filed	Timely MOPs	Compliance	NOCs Filed	Timely NOCs	Compliance
CA472 AIM MUTUAL INSURANCE	1	1	100%	1	1	100%
Total	1	1	100%	1	1	100%
AIM MUTUAL Group Total	1	1	100%	1	1	100%
AMTRUST INSURANCE	MOPs Filed	Timely MOPs	Compliance	NOCs Filed	Timely NOCs	Compliance
CA437 SECURITY NATIONAL INSURANCE	*	*	*	*	*	*
CA342 TECHNOLOGY INSURANCE	2	2	100%	No Filings	No Filings	No Filings
CA381 WESCO INSURANCE	2	2	100%	2	2	100%
Total	4	4	100%	2	2	100% 🔺
AMTRUST INSURANCE Group Total	4	4	100%	2	2	100%

lacktriangle Indicates benchmark met or exceeded

Initial MOP and Initial Indemnity NOC Filings Fourth Quarter 10/1/2019 -12/31/2019

Insurance Company	Total Initial MOPs Filed	Initial MOPs Filed Timely	Compliance Percentage	Total Initial Indemnity NOCs Filed	Initial Indemnity NOCs Filed Timely	Complian Percenta	
ARCH INSURANCE ARCH INSURANCE	MOPs Filed	Timely MOPs	Compliance	NOCs Filed	Timely NOCs	Complian	ice
Total	*	*	*	*	*	*	
ARCH INSURANCE TPA Administered Claims							
CA040 BROADSPIRE SERVICES	1	1	100%	No Filings	No Filings	No Filings	
CA116 CORVEL ENTERPRISE COMP	*	*	*	*	*	*	
CA117 COTTINGHAM & BUTLER CLAIMS SERVICES	3	3	100%	1	1	100%	
CA160 ESIS	*	*	*	*	*	*	
CA190 GALLAGHER BASSETT SERVICES	7	3	43%	1	0	0%	
CA204 HELMSMAN MANAGEMENT SERVICES	No Filings	No Filings	No Filings	No Filings	No Filings	No Filings	
CA300 SEDGWICK CLAIMS MANAGEMENT SERVICES	1	0	0%	No Filings	No Filings	No Filings	
CA340 YORK RISK SERVICES	2	1	50%	1	0	0%	
TPA Total	14	8	57% ▼	3	1	33%	•
ARCH INSURANCE Group Total	14	8	57% ▼	3	1	33%	
BATH IRON WORKS	MOPs Filed	Timely MOPs	Compliance	NOCs Filed	Timely NOCs	Complian	ıce
CA036 BATH IRON WORKS	12	11	92%	2	2	100%	
Total	12	11	92% 🔺	2	2	100%	
BATH IRON WORKS Group Total	12	11	92%	2	2	100%	
BERKSHIRE HATHAWAY INSURANCE	MOPs Filed	Timely MOPs	Compliance	NOCs Filed	Timely NOCs	Complian	ice
CA114 BERKSHIRE HATHAWAY HOMESTATE INSURANCE	No Filings	No Filings	No Filings	No Filings	No Filings	No Filings	
CA293 REDWOOD FIRE AND CASUALTY INSURANCE	*	*	*	*	*	*	
Total	No Filings	No Filings	No Filings	No Filings	No Filings	No Filings	i
BERKSHIRE HATHAWAY INSURANCE Group Total	No Filings	No Filings	No Filings	No Filings	No Filings	No Filings	,
BROADSPIRE SERVICES	MOPs Filed	Timely MOPs	Compliance	NOCs Filed	Timely NOCs	Complian	ice
CA040 BROADSPIRE SERVICES	5	5	100%	4	4	100%	
Total	5	5	100%	4	4	100%	
BROADSPIRE SERVICES Group Total	5	5	100%	4	4	100%	
CANNON COCHRAN MANAGEMENT SERVICES	MOPs Filed	Timely MOPs	Compliance	NOCs Filed	Timely NOCs	Complian	ICE
CA070 CANNON COCHRAN MANAGEMENT SERVICES	22	17	77%	15	15	100%	
Total	22	17	77% 🔻	15	15	100%	
CANNON COCHRAN MANAGEMENT SERVICES Group Total	22	17	77% 🔻	15	15	100%	
CHESTERFIELD SERVICES	MOPs Filed	Timely MOPs	Compliance	NOCs Filed	Timely NOCs	Complian	ICE
CA022 AMERICAN ZURICH	1	0	0%	No Filings	No Filings	No Filings	
CA400 ZURICH AMERICAN INSURANCE	*	*	*	*	*	*	
Total	1	0	0% ▼	No Filings	No Filings	No Filings	
CHESTERFIELD SERVICES Group Total	1	0	0% 🔻	No Filings	No Filings	No Filinas	

Maine Workers' Compensation Board

Initial MOP Filing Benchmark: 85% Initial Indemnity NOC Benchmark: 90%

[▲] Indicates benchmark met or exceeded

HUBB INSURANCE ACE AMERICAN INSURANCE COMPANY ACE INSURANCE CA046 CHUBB INSURANCE CA090 FEDERAL INSURANCE INDEMNITY INS CO OF NORTH AMERICA PACIFIC INDEMNITY CO Total CHUBB INSURANCE TPA Administered Claims	MOPs Filed * * * * * * *	Timely MOPs * * * *	Compliance * * *	NOCs Filed	Timely NOCs	Compliance
ACE INSURANCE CA046 CHUBB INSURANCE CA090 FEDERAL INSURANCE INDEMNITY INS CO OF NORTH AMERICA PACIFIC INDEMNITY CO Total	* * * * * * * * * * * * * * * * * * * *	* * * *	* *	*	*	
CA046 CHUBB INSURANCE CA090 FEDERAL INSURANCE INDEMNITY INS CO OF NORTH AMERICA PACIFIC INDEMNITY CO Total	* * * * * * * * * * * * * * * * * * * *	* *	*	*		*
CA090 FEDERAL INSURANCE INDEMNITY INS CO OF NORTH AMERICA PACIFIC INDEMNITY CO Total	* * *	*	*		*	*
INDEMNITY INS CO OF NORTH AMERICA PACIFIC INDEMNITY CO Total	* *	*		*	*	*
PACIFIC INDEMNITY CO Total	*		*	*	*	*
Total	*	*	*	*	*	*
		*	*	*	*	*
HIRR INCIDANCE TRA Administered Claims	*	*	*	*	*	*
CA040 BROADSPIRE SERVICES	*	*	*	*	*	*
CA070 CANNON COCHRAN MANAGEMENT SERVICES	No Filings	No Filings	No Filings	2	2	100%
CA110 CONSTITUTION STATE SERVICES	3	3	100%	2	2	100%
CA116 CORVEL ENTERPRISE COMP	1	0	0%	1	0	0%
CA117 COTTINGHAM & BUTLER CLAIMS SERVICES	*	*	*	*	*	*
CA160 ESIS	7	6	86%	4	4	100%
CA190 GALLAGHER BASSETT SERVICES	7	7	100%	3	2	67%
CA204 HELMSMAN MANAGEMENT SERVICES	*	*	*	*	*	*
CA300 SEDGWICK CLAIMS MANAGEMENT SERVICES	12	12	100%	15	14	93%
CA340 YORK RISK SERVICES	No Filings	No Filings	No Filings	No Filings	No Filings	No Filings
TPA Total	30	28	93% 🔺	27	24	89%
CHUBB INSURANCE Group Total	30	28	93% 🔺	27	24	89%
IANBRO CORPORATION	MOPs Filed	Timely MOPs	Compliance	NOCs Filed	Timely NOCs	Compliance
CA085 CIANBRO CORPORATION	1	1	100%	No Filings	No Filings	No Filings
Total	1	1	100%	No Filings	No Filings	No Filings
CIANBRO CORPORATION Group Total	1	1	100%	No Filings	No Filings	No Filings
NA INSURANCE CA017 AMERICAN CASUALTY COMPANY OF READING PA	MOPs Filed	Timely MOPs	Compliance *	NOCs Filed	Timely NOCs	Compliance *
CA083 CNA CLAIMS PLUS	1	1	100%	No Filings	No Filings	No Filings
CA050 CONTINENTAL CASUALTY	*	*	*	*	*	*
CA271 NATIONAL FIRE INSURANCE	2	0	0%	No Filings	No Filings	No Filings
CA314 TRANSPORTATION INSURANCE	*	*	*	*	*	*
CA329 VALLEY FORGE INSURANCE COMPANY	*	*	*	*	*	*
Total	3	1	33% ▼	No Filings	No Filings	No Filings
NA INSURANCE TPA Administered Claims CA190 GALLAGHER BASSETT SERVICES	*	*	*	*	*	*
TPA Total	*	*	*	*	*	*
CNA INSURANCE Group Total	3	1	33% 🔻	No Filings	No Filings	No Filings

[▲] Indicates benchmark met or exceeded

[▼] Indicates benchmark not met

Insurance Company	Total Initial MOPs Filed	Initial MOPs Filed Timely	Compliance Percentage	Total Initial Indemnity NOCs Filed	Initial Indemnity NOCs Filed Timely	Compliance Percentage
CONSTITUTION STATE SERVICES	MOPs Filed	Timely MOPs	Compliance	NOCs Filed	Timely NOCs	Compliance
CA110 CONSTITUTION STATE SERVICES	3	3	100%	2	2	100%
Total	3	3	100%	2	2	100%
CONSTITUTION STATE SERVICES Group Total	3	3	100%	2	2	100%
CONTINENTAL INDEMNITY	MOPs Filed	Timely MOPs	Compliance	NOCs Filed	Timely NOCs	Compliance
CA115 CONTINENTAL INDEMNITY	1	1	100%	No Filings	No Filings	No Filings
Total	1	1	100%	No Filings	No Filings	No Filings
CONTINENTAL INDEMNITY Group Total	1	1	100%	No Filings	No Filings	No Filings
CORVEL ENTERPRISE COMP	MOPs Filed	Timely MOPs	Compliance	NOCs Filed	Timely NOCs	Compliance
CA116 CORVEL ENTERPRISE COMP	4	3	75%	1	0	0%
Total	4	3	75% ▼	1	0	0% ▼
CORVEL ENTERPRISE COMP Group Total	4	3	75%	1	0	0% ▼
COTTINGHAM & BUTLER CLAIMS SERVICES CA117 COTTINGHAM & BUTLER CLAIMS SERVICES	MOPs Filed	Timely MOPs	Compliance 100%	NOCs Filed	Timely NOCs	Compliance
Total	3	3	100%	1	1	100% 🔺
COTTINGHAM & BUTLER CLAIMS SERVICES Group Total	3	3	100%	1	1	100%
CROSS INSURANCE CA093 CROSS INSURANCE	MOPs Filed 45	Timely MOPs 44	Compliance 98%	NOCs Filed 67	Timely NOCs 67	Compliance 100%
Total	45	44	98%	67	67	100% 🔺
CROSS INSURANCE Group Total	45	44	98% 🔺	67	67	100%
EASTERN ALLIANCE INSURANCE CA141 EASTERN ALLIANCE INSURANCE	MOPs Filed 28	Timely MOPs 27	Compliance 96%	NOCs Filed 9	Timely NOCs	Compliance 100%
Total	28	27	96%	9	9	100%
EASTERN ALLIANCE INSURANCE Group Total	28	27	96%	9	9	100% 🔺
ELECTRIC INSURANCE CA150 ELECTRIC INSURANCE	MOPs Filed	Timely MOPs	Compliance	NOCs Filed	Timely NOCs	Compliance
Total	*	*	*	*	*	*
ELECTRIC INSURANCE TPA Administered Claims CA300 SEDGWICK CLAIMS MANAGEMENT SERVICES	1	1	100%	No Filings	No Filings	No Filings
TPA Total	1	1	100%	No Filings	No Filings	No Filings
ELECTRIC INSURANCE Group Total	1	1	100%	No Filings	No Filings	No Filings

lacktriangle Indicates benchmark met or exceeded

[▼] Indicates benchmark not met

Insurance Company	Total Initial MOPs Filed	Initial MOPs Filed Timely	Compliance Percentage	Total Initial Indemnity NOCs Filed	Initial Indemnity NOCs Filed Timely	Compliance Percentage
EMPLOYERS HOLDING INSURANCE	MOPs Filed	Timely MOPs	Compliance	NOCs Filed	Timely NOCs	Compliance
EMPLOYERS ASSURANCE COMPANY	*	*	*	*	*	*
EMPLOYERS COMPENSATION INSURANCE	*	*	*	*	*	*
EMPLOYERS PREFERRED INSURANCE	*	*	*	*	*	*
Total	*	*	*	*	*	*
EMPLOYERS HOLDING INSURANCE TPA Administered Claims						
CA040 BROADSPIRE SERVICES	3	3	100%	2	2	100%
TPA Total	3	3	100%	2	2	100%
EMPLOYERS HOLDING INSURANCE Group Total	3	3	100%	2	2	100%
ESIS	MOPs Filed	Timely MOPs	Compliance	NOCs Filed	Timely NOCs	Compliance
CA160 ESIS	12	7	58%	6	5	83%
Total	12	7	58% ▼	6	5	83%
ESIS Group Total	12	7	58% ▼	6	5	83%
FEDERATED MUTUAL INSURANCE	MOPs Filed	Timely MOPs	Compliance	NOCs Filed	Timely NOCs	Compliance
CA091 FEDERATED MUTUAL INSURANCE	2	0	0%	1	1	100%
CA092 FEDERATED SERVICE INSURANCE	*	*	*	*	*	*
Total	2	0	0% ▼	1	1	100%
FEDERATED MUTUAL INSURANCE Group Total	2	0	0% ▼	1	1	100%
FRANKENMUTH INSURANCE CA095 FRANKENMUTH INSURANCE	MOPs Filed	Timely MOPs	Compliance	NOCs Filed	Timely NOCs	Compliance
CA274 PATRIOT INSURANCE	No Filings	No Filings	No Filings	1	1	100%
Total	No Filings	No Filings	No Filings	1	1	100%
FRANKENMUTH INSURANCE Group Total	No Filings	No Filings	No Filings	1	1	100%
FUTURECOMP CA175 FUTURECOMP	MOPs Filed 15	Timely MOPs 13	Compliance 87%	NOCs Filed	Timely NOCs	Compliance
Total	15	13	87%	7	7	100%
FUTURECOMP Group Total	15	13	87%	7	7	100%
GALLAGHER BASSETT SERVICES CA190 GALLAGHER BASSETT SERVICES	MOPs Filed 49	Timely MOPs	Compliance 80%	NOCs Filed	Timely NOCs	Compliance
CA190 GALLAGHER BASSETT SERVICES Total	49 49	39 39	80% 80 %	25 25	14	56% 56%
GALLAGHER BASSETT SERVICES Group Total	49	39	80%	25	14	56%
			· ·			
GREAT AMERICAN ALLIANCE INSURANCE	MOPs Filed	Timely MOPs	Compliance	NOCs Filed	Timely NOCs	Compliance
CA192 GREAT AMERICAN ALLIANCE INSURANCE	No Filings	No Filings	No Filings	No Filings	No Filings	No Filings
Total	No Filings	No Filings	No Filings	No Filings	No Filings	No Filings
GREAT AMERICAN ALLIANCE INSURANCE Group Total	No Filings	No Filings	No Filings	No Filings	No Filings	No Filings

[▲] Indicates benchmark met or exceeded

[▼] Indicates benchmark not met

Insurance Company	Total Initial MOPs Filed	Initial MOPs Filed Timely	Compliance Percentage	Total Initial Indemnity NOCs Filed	Initial Indemnity NOCs Filed Timely	Compliance Percentage
GREAT AMERICAN INSURANCE TPA Administered Claims	MOPs Filed	Timely MOPs	Compliance	NOCs Filed	Timely NOCs	Compliance
CA323 THE AMERICAN EQUITY UNDERWRITERS	No Filings	No Filings	No Filings	No Filings	No Filings	No Filings
TPA Total	No Filings	No Filings	No Filings	No Filings	No Filings	No Filings
GREAT AMERICAN INSURANCE Group Total	No Filings	No Filings	No Filings	No Filings	No Filings	No Filings
GREAT WEST INSURANCE	MOPs Filed	Timely MOPs	Compliance	NOCs Filed	Timely NOCs	Compliance
CA196 GREAT WEST INSURANCE	1	1	100%	No Filings	No Filings	No Filings
Total	1	1	100%	No Filings	No Filings	No Filings
GREAT WEST INSURANCE Group Total	1	1	100%	No Filings	No Filings	No Filings
GUARD INSURANCE	MOPs Filed	Timely MOPs	Compliance	NOCs Filed	Timely NOCs	Compliance
CA019 AMGUARD INSURANCE	1	1	100%	No Filings	No Filings	No Filings
CA140 EASTGUARD INSURANCE	2	2	100%	No Filings	No Filings	No Filings
CA272 NORGUARD INSURANCE	1	1	100%	No Filings	No Filings	No Filings
Total	4	4	100%	No Filings	No Filings	No Filings
GUARD INSURANCE Group Total	4	4	100%	No Filings	No Filings	No Filings
HANNAFORD BROTHERS	MOPs Filed	Timely MOPs	Compliance	NOCs Filed	Timely NOCs	Compliance
CA201 HANNAFORD BROTHERS	33	19	58%	13	10	77%
Total	33	19	58% ▼	13	10	77% ▼
HANNAFORD BROTHERS Group Total	33	19	58% ▼	13	10	77% 🔻
HANOVER INSURANCE CA430 ALLMERICA FINANCIAL ALLIANCE	MOPs Filed	Timely MOPs	Compliance	NOCs Filed	Timely NOCs	Compliance
CA428 ALLMERICA FINANCIAL BENEFIT INSURANCE	1	0	0%	No Filings	No Filings	No Filings
CA048 CITIZENS INSURANCE COMPANY OF AMERICA	No Filings	No Filings	No Filings	No Filings	No Filings	No Filings
CA429 HANOVER AMERICAN INSURANCE	1	1	100%	No Filings	No Filings	No Filings
CA202 HANOVER INSURANCE	2	1	50%	No Filings	No Filings	No Filings
CA228 MASSACHUSETTS BAY INSURANCE	*	*	*	*	*	*
Total	4	2	50% ▼	No Filings	No Filings	No Filings
HANOVER INSURANCE Group Total	4	2	50%	No Filings	No Filings	No Filings

[▲] Indicates benchmark met or exceeded

Insurance Company	Total Initial MOPs Filed	Initial MOPs Filed Timely	Compliance Percentage	Total Initial Indemnity NOCs Filed	Initial Indemnity NOCs Filed Timely	Compliance Percentage
HARTFORD INSURANCE	MOPs Filed	Timely MOPs	Compliance	NOCs Filed	Timely NOCs	Compliance
CA188 HARTFORD ACCIDENT & INDEMNITY	No Filings	No Filings	No Filings	No Filings	No Filings	No Filings
CA185 HARTFORD CASUALTY INSURANCE	1	0	0%	No Filings	No Filings	No Filings
CA203 HARTFORD FIRE INSURANCE	*	*	*	*	*	*
CA186 HARTFORD INSURANCE COMPANY OF THE MIDWEST	No Filings	No Filings	No Filings	1	1	100%
CA187 HARTFORD UNDERWRITERS INSURANCE	3	2	67%	No Filings	No Filings	No Filings
CA288 PROPERTY & CASUALTY INSURANCE COMPANY OF HARTFORD	8	6	75%	4	4	100%
CA296 SENTINEL INSURANCE	No Filings	No Filings	No Filings	No Filings	No Filings	No Filings
CA319 TRUMBULL INSURANCE	No Filings	No Filings	No Filings	1	1	100%
CA321 TWIN CITY FIRE INSURANCE	2	2	100%	1	1	100%
Total	14	10	71%	7	7	100%
HARTFORD INSURANCE TPA Administered Claims CA070 CANNON COCHRAN MANAGEMENT SERVICES	2	2	100%	No Filings	No Filings	No Filings
CA116 CORVEL ENTERPRISE COMP	No Filings	No Filinas	No Filings	No Filings	No Filings	No Filings
CA300 SEDGWICK CLAIMS MANAGEMENT SERVICES	No Filings	No Filings	No Filings	1	1	100%
TPA Total	2	2	100% 🔺	1	1	100%
HARTFORD INSURANCE Group Total	16	12	75%	8	8	100%
HELMSMAN MANAGEMENT SERVICES	MOPs Filed	Timely MOPs	Compliance	NOCs Filed	Timely NOCs	Compliance
CA204 HELMSMAN MANAGEMENT SERVICES	4	2	50%	2	1	50%
Total	4	2	50% ▼	2	1	50% ▼
HELMSMAN MANAGEMENT SERVICES Group Total	4	2	50% ▼	2	1	50% ▼
LIBERTY MUTUAL INSURANCE	MOPs Filed	Timely MOPs	Compliance	NOCs Filed	Timely NOCs	Compliance
CA003 AMERICAN FIRE & CASUALTY INSURANCE	1	1	100%	2	2	100%
CA380 EMPLOYERS INSURANCE OF WAUSAU	2	2	100%	1	1	100%
CA162 EXCELSIOR INSURANCE	*	*	*	*	*	*
CA210 LIBERTY MUTUAL INSURANCE	27	21	78%	10	9	90%
CA406 OHIO CASUALTY INSURANCE	1	1	100%	No Filings	No Filings	No Filings
CA407 OHIO SECURITY INSURANCE	1	1	100%	1	0	0%
CA309 THE NETHERLANDS INSURANCE	*	*	*	*	*	*
CA408 WEST AMERICAN INSURANCE	No Filings	No Filings	No Filings	No Filings	No Filings	No Filings
Total	32	26	81% 🔻	14	12	86% ▼
LIBERTY MUTUAL INSURANCE Group Total	32	26	81% 🔻	14	12	86% ▼
MAINE AUTOMOBILE DEALERS ASSOCIATION	MOPs Filed	Timely MOPs	Compliance	NOCs Filed	Timely NOCs	Compliance
CA220 MAINE AUTOMOBILE DEALERS ASSOCIATION	3	2	67%	2	1	50%
Total	3	2	67%	2	1	50% ▼
MAINE AUTOMOBILE DEALERS ASSOCIATION Group Total	3	2	67%	2	1	50% ▼

Insurance Company	Total Initial MOPs Filed	Initial MOPs Filed Timely	Compliance Percentage	Total Initial Indemnity NOCs Filed	Initial Indemnity NOCs Filed Timely	Complian Percenta	
MAINE EMPLOYERS' MUTUAL INSURANCE	MOPs Filed	Timely MOPs	Compliance	NOCs Filed	Timely NOCs	Complian	ice
CA260 MAINE EMPLOYERS' MUTUAL INSURANCE	342	287	84%	262	253	97%	
Total	342	287	84%	262	253	97%	A
MAINE EMPLOYERS' MUTUAL INSURANCE Group Total	342	287	84%	262	253	97%	A
MAINE HEALTHCARE ASSOCIATION	MOPs Filed	Timely MOPs	Compliance	NOCs Filed	Timely NOCs	Complian	ice
CA234 MAINE HEALTHCARE ASSOCIATION	2	1	50%	4	4	100%	
Total	2	1	50% ▼	4	4	100%	A
MAINE HEALTHCARE ASSOCIATION Group Total	2	1	50% ▼	4	4	100%	A
MAINE MOTOR TRANSPORT ASSOCIATION	MOPs Filed	Timely MOPs	Compliance	NOCs Filed	Timely NOCs	Complian	ice
CA230 MAINE MOTOR TRANSPORT ASSOCIATION	8	8	100%	6	6	100%	
Total	8	8	100%	6	6	100%	A
MAINE MOTOR TRANSPORT ASSOCIATION Group Total	8	8	100%	6	6	100%	A
MAINE MUNICIPAL ASSOCIATION CA225 MAINE MUNICIPAL ASSOCIATION	MOPs Filed	Timely MOPs 63	Compliance 93%	NOCs Filed	Timely NOCs	Complian 97%	се
Total	68	63	93% 🔺	63	61	97%	A
MAINE MUNICIPAL ASSOCIATION Group Total	68	63	93%	63	61	97%	A
MAINE SCHOOL MANAGEMENT ASSOCIATION CA250 MAINE SCHOOL MANAGEMENT ASSOCIATION	MOPs Filed 27	Timely MOPs 26	Compliance 96%	NOCs Filed 10	Timely NOCs	Complian 100%	ice
Total	27	26	96%	10	10	100%	A
MAINE SCHOOL MANAGEMENT ASSOCIATION Group Total	27	26	96%	10	10	100%	A
NATIONAL LIABILITY & FIRE INSURANCE CA474 NATIONAL LIABILITY AND FIRE INSURANCE	MOPs Filed	Timely MOPs	Compliance 100%	NOCs Filed No Filings	Timely NOCs No Filings	Complian No Filings	
Total	1	1	100%	No Filings	No Filings	No Filings	
NATIONAL LIABILITY & FIRE INSURANCCE Group Total	1	1	100%	No Filings	No Filings	No Filings	
NORTH RIVER INSURANCE TPA Administered Claims CA040 BROADSPIRE SERVICES TPA Total	MOPs Filed No Filings No Filings	Timely MOPs No Filings No Filings	Compliance No Filings No Filings	NOCs Filed No Filings No Filings	Timely NOCs No Filings No Filings	Complian No Filings No Filings	
NORTH RIVER INSURANCE Group Total	No Filings	No Filings	No Filings	No Filings	No Filings	No Filings	

[▲] Indicates benchmark met or exceeded

[▼] Indicates benchmark not met

Insurance Company	Total Initial MOPs Filed	Initial MOPs Filed Timely	Compliance Percentage	Total Initial Indemnity NOCs Filed	Initial Indemnity NOCs Filed Timely	Compliance Percentage
OLD REPUBLIC INSURANCE	MOPs Filed	Timely MOPs	Compliance	NOCs Filed	Timely NOCs	Compliance
OLD REPUBLIC GENERAL INSURANCE CORP.	*	*	*	*	*	*
OLD REPUBLIC INSURANCE	*	*	*	*	*	*
Tot	al *	*	*	*	*	*
OLD REPUBLIC INSURANCE TPA Administered Claims						
CA070 CANNON COCHRAN MANAGEMENT SERVICES	7	5	71%	5	5	100%
CA190 GALLAGHER BASSETT SERVICES	2	2	100%	No Filings	No Filings	No Filings
CA300 SEDGWICK CLAIMS MANAGEMENT SERVICES	1	1	100%	5	5	100%
TPA Total	al 10	8	80% ▼	10	10	100%
OLD REPUBLIC INSURANCE Group Total	al 10	8	80% ▼	10	10	100% 🔺
PENNSYLVANIA MFG ASSN	MOPs Filed	Timely MOPs	Compliance	NOCs Filed	Timely NOCs	Compliance
MANUFACTURERS ALLIANCE INSURANCE	*	*	*	*	*	*
PENNSYLVANIA MFG ASSN	*	*	*	*	*	*
PENNSYLVANIA MFG INDEMNITY CO	*	*	*	*	*	*
Tot	al *	*	*	*	*	*
PENNSYLVANIA MFG ASSN TPA Administered Claims						
CA190 GALLAGHER BASSETT SERVICES	7	5	71%	5	3	60%
CA323 THE AMERICAN EQUITY UNDERWRITERS	No Filings	No Filings	No Filings	No Filings	No Filings	No Filings
TPA Tota	al 7	5	71%	5	3	60% ▼
PENNSYLVANIA MFG ASSN Group Total	al 7	5	71%	5	3	60% ▼
PROTECTIVE INSURANCE	MOPs Filed	Timely MOPs	Compliance	NOCs Filed	Timely NOCs	Compliance
CA277 PROTECTIVE INSURANCE COMPANY	*	*	*	*	*	*
Tot	al *	*	*	*	*	*
PROTECTIVE INSURANCE TPA Administered Claims						
CA320 SYNERNET	*	*	*	*	*	*
CA340 YORK RISK SERVICES	No Filings	No Filings	No Filings	1	0	0%
TPA Total	No Filings	No Filings	No Filings	1	0	0% ▼
PROTECTIVE INSURANCE Group Total	al No Filings	No Filings	No Filings	1	0	0% ▼
QBE INSURANCE GROUP	MOPs Filed	Timely MOPs	Compliance	NOCs Filed	Timely NOCs	Compliance
QBE INSURANCE GROUP	*	*	*	*	*	*
Tot	al *	*	*	*	*	*
QBE INSURANCE GROUP TPA Administered Claims						
CA190 GALLAGHER BASSETT SERVICES	No Filings	No Filings	No Filings	1	0	0%
CA300 SEDGWICK CLAIMS MANAGEMENT SERVICES	No Filings	No Filings	No Filings	3	3	100%
TPA Tota	No Filings	No Filings	No Filings	4	3	75% ▼
	al No Filings		No Filings			

[▲] Indicates benchmark met or exceeded

[▼] Indicates benchmark not met

Insurance Company	Total Initial MOPs Filed	Initial MOPs Filed Timely	Compliance Percentage	Total Initial Indemnity NOCs Filed	Initial Indemnity NOCs Filed Timely	Compliance Percentage
SAFETY NATIONAL CASUALTY CORP SAFETY NATIONAL CASUALTY CORP	MOPs Filed	Timely MOPs	Compliance *	NOCs Filed	Timely NOCs	Compliance
Total	*	*	*	*	*	*
SAFETY NATIONAL CASUALTY CORP TPA Administered Claims CA040 BROADSPIRE SERVICES	*	*	*	*	*	*
CA070 CANNON COCHRAN MANAGEMENT SERVICES	No Filings	No Filings	No Filings	No Filings	No Filings	No Filings
CA116 CORVEL ENTERPRISE COMP	3	3	100%	No Filings	No Filings	No Filings
CA160 ESIS	No Filings	No Filings	No Filings	No Filings	No Filings	No Filings
CA190 GALLAGHER BASSETT SERVICES	5	3	60%	No Filings	No Filings	No Filings
CA204 HELMSMAN MANAGEMENT SERVICES	No Filings	No Filings	No Filings	No Filings	No Filings	No Filings
CA300 SEDGWICK CLAIMS MANAGEMENT SERVICES	2	2	100%	3	3	100%
TPA Total	10	8	80% ▼	3	3	100%
SAFETY NATIONAL CASUALTY CORP Group Total	10	8	80%	3	3	100%
SEDGWICK CLAIMS MANAGEMENT SERVICES	MOPs Filed	Timely MOPs	Compliance	NOCs Filed	Timely NOCs	Compliance
CA300 SEDGWICK CLAIMS MANAGEMENT SERVICES	33	29	88%	37	36	97%
Total	33	29	88%	37	36	97%
SEDGWICK CLAIMS MANAGEMENT SERVICES Group Total	33	29	88%	37	36	97% 🔺
SENTRY INSURANCE	MOPs Filed	Timely MOPs	Compliance	NOCs Filed	Timely NOCs	Compliance
CA426 MIDDLESEX INSURANCE COMPANY	1	1	100%	No Filings	No Filings	No Filings
CA402 SENTRY CASUALTY	7	7	100%	2	2	100%
CA305 SENTRY INSURANCE	2	2	100%	2	2	100%
Total	10	10	100%	4	4	100%
SENTRY INSURANCE Group Total	10	10	100%	4	4	100% 🔺
SOMPO JAPAN INSURANCE	MOPs Filed	Timely MOPs	Compliance	NOCs Filed	Timely NOCs	Compliance
SOMPO JAPAN INSURANCE COMPANY OF AMERICA	*	*	*	*	*	*
Total	*	*	*	*	*	*
SOMPO JAPAN INSURANCE TPA Administered Claims						
CA040 BROADSPIRE SERVICES	*	*	*	*	*	*
CA190 GALLAGHER BASSETT SERVICES	1	1	100%	No Filings	No Filings	No Filings
TPA Total	1	1	100%	No Filings	No Filings	No Filings
SOMPO JAPAN INSURANCE Group Total	1	1	100%	No Filings	No Filings	No Filings

Insurance Company	Total Initial MOPs Filed	Initial MOPs Filed Timely	Compliance Percentage	Total Initial Indemnity NOCs Filed	Initial Indemnity NOCs Filed Timely	Compliance Percentage
STARR INDEMNITY INSURANCE STARR INDEMNITY INSURANCE	MOPs Filed	Timely MOPs	Compliance	NOCs Filed	Timely NOCs	Compliance
Total	*	*	*	*	*	*
STARR INDEMNITY INSURANCE TPA Administered Claims						
CA160 ESIS	1	0	0%	No Filings	No Filings	No Filings
CA190 GALLAGHER BASSETT SERVICES	No Filings	No Filings	No Filings	No Filings	No Filings	No Filings
CA300 SEDGWICK CLAIMS MANAGEMENT SERVICES	No Filings	No Filings	No Filings	No Filings	No Filings	No Filings
TPA Total	1	0	0% ▼	No Filings	No Filings	No Filings
STARR INDEMNITY INSURANCE Group Total	1	0	0% 🔻	No Filings	No Filings	No Filings
STATE OF MAINE WORKERS' COMPENSATION TRUST	MOPs Filed	Timely MOPs	Compliance	NOCs Filed	Timely NOCs	Compliance
CA307 STATE OF MAINE WORKERS' COMPENSATION TRUST	28	27	96%	31	30	97%
Total	28	27	96%	31	30	97% 🔺
STATE OF MAINE WORKERS' COMPENSATION TRUST Group Total	28	27	96% 🔺	31	30	97% 🔺
SYNERNET	MOPs Filed	Timely MOPs	Compliance	NOCs Filed	Timely NOCs	Compliance
CA320 SYNERNET	26	25	96%	42	42	100%
Total	26	25	96%	42	42	100% 🔺
SYNERNET Group Total	26	25	96% 🔺	42	42	100%
THE AMERICAN EQUITY UNDERWRITERS CA193 GREAT AMERICAN INSURANCE	MOPs Filed	Timely MOPs	Compliance	NOCs Filed	Timely NOCs	Compliance
CA323 THE AMERICAN EQUITY UNDERWRITERS	No Filings	No Filings	No Filings	No Filings	No Filings	No Filings
CA323 THE AMERICAN EQUITY UNDERWRITERS Total	No Filings No Filings	No Filings No Filings	No Filings No Filings	No Filings No Filings	No Filings No Filings	No Filings
THE AMERICAN EQUITY UNDERWRITERS Group Total	No Filings	No Filings	No Filings	No Filings	No Filings	No Filings

Initial MOP and Initial Indemnity NOC Filings Fourth Quarter 10/1/2019 -12/31/2019

Insurance Company	Total Initial MOPs Filed	Initial MOPs Filed Timely	Compliance Percentage	Total Initial Indemnity NOCs Filed	Initial Indemnity NOCs Filed Timely	Compliance Percentage
TRAVELERS INSURANCE	MOPs Filed	Timely MOPs	Compliance	NOCs Filed	Timely NOCs	Compliance
CA072 CHARTER OAK FIRE INSURANCE	15	8	53%	10	10	100%
CA164 FARMINGTON CASUALTY	1	0	0%	No Filings	No Filings	No Filings
CA284 PHOENIX INSURANCE	1	1	100%	No Filings	No Filings	No Filings
CA306 STANDARD FIRE INSURANCE	3	2	67%	No Filings	No Filings	No Filings
CA347 TRAVELERS CASUALTY & SURETY	No Filings	No Filings	No Filings	No Filings	No Filings	No Filings
CA348 TRAVELERS CASUALTY INSURANCE COMPANY OF AMERICA	2	2	100%	1	1	100%
CA349 TRAVELERS COMMERCIAL CASUALTY	1	0	0%	No Filings	No Filings	No Filings
CA343 TRAVELERS INDEMNITY COMPANY	*	*	*	*	*	*
CA346 TRAVELERS INDEMNITY COMPANY OF AMERICA	No Filings	No Filings	No Filings	1	1	100%
CA345 TRAVELERS PROPERTY CASUALTY INSURANCE	3	2	67%	1	1	100%
Total	26	15	58% ▼	13	13	100%
TRAVELERS INSURANCE TPA Administered Claims						
CA190 GALLAGHER BASSETT SERVICES	No Filings	No Filings	No Filings	1	1	100%
CA300 SEDGWICK CLAIMS MANAGEMENT SERVICES	2	1	50%	No Filings	No Filings	No Filings
CA340 YORK RISK SERVICES	No Filings	No Filings	No Filings	No Filings	No Filings	No Filings
TPA Total	2	1	50% ▼	1	1	100% 🔺
TRAVELERS INSURANCE Group Total	28	16	57% ▼	14	14	100% 🔺
UTICA MUTUAL INSURANCE	MOPs Filed	Timely MOPs	Compliance	NOCs Filed	Timely NOCs	Compliance
CA324 UTICA MUTUAL INSURANCE	2	2	100%	No Filings	No Filings	No Filings
Total	2	2	100%	No Filings	No Filings	No Filings
UTICA MUTUAL INSURANCE Group Total	2	2	100% 🔺	No Filings	No Filings	No Filings
VANLINER INSURANCE	MOPs Filed	Timely MOPs	Compliance	NOCs Filed	Timely NOCs	Compliance
CA379 VANLINER INSURANCE	1	1	100%	No Filings	No Filings	No Filings
Total	1	1	100%	No Filings	No Filings	No Filings
VANLINER INSURANCE Group Total	1	1	100% 🔺	No Filings	No Filings	No Filings
WALMART CLAIMS SERVICES	MOPs Filed	Timely MOPs	Compliance	NOCs Filed	Timely NOCs	Compliance
CA100 WALMART CLAIMS SERVICES	6	5	83%	31	31	100%
Total	6	5	83% 🔻	31	31	100% 🔺
WALMART CLAIMS SERVICES Group Tota	6	5	83% 🔻	31	31	100%

lacktriangle Indicates benchmark met or exceeded

Initial MOP and Initial Indemnity NOC Filings Fourth Quarter 10/1/2019 -12/31/2019

Insurance Company	Total Initial MOPs Filed	Initial MOPs Filed Timely	Compliance Percentage		Total Initial Indemnity NOCs Filed	Initial Indemnity NOCs Filed Timely	Compliar Percenta	
XL INSURANCE	MOPs Filed	Timely MOPs	Compliance		NOCs Filed	Timely NOCs	Complia	nce
CA317 T.H.E. INSURANCE	*	*	*		*	*	*	
CA384 XL INSURANCE	*	*	*		*	*	*	
Tota	* *	*	*		*	*	*	
XL INSURANCE TPA Administered Claims								
CA040 BROADSPIRE SERVICES	No Filings	No Filings	No Filings		No Filings	No Filings	No Filings	3
CA116 CORVEL ENTERPRISE COMP	No Filings	No Filings	No Filings		No Filings	No Filings	No Filings	3
CA190 GALLAGHER BASSETT SERVICES	5	5	100%		4	3	75%	
CA300 SEDGWICK CLAIMS MANAGEMENT SERVICES	4	4	100%		1	1	100%	
TPA Tota	ıl 9	9	100%	A	5	4	80%	•
XL INSURANCE Group Total	ıl 9	9	100%	A	5	4	80%	•
YORK RISK SERVICES	MOPs Filed	Timely MOPs	Compliance		NOCs Filed	Timely NOCs	Complia	nce
CA340 YORK RISK SERVICES	2	1	50%		2	0	0%	
Tota		1		▼	2	0	0%	_
YORK RISK SERVICES Group Tota	1 2	1	50%	•	2	0	0%	•
ZURICH INSURANCE	MOPs Filed	Timely MOPs	Compliance		NOCs Filed	Timely NOCs	Complia	nce
CA021 AMERICAN GUARANTEE & LIABILITY	No Filings	No Filings	No Filings		1	1	100%	
CA022 AMERICAN ZURICH	3	3	100%		3	2	67%	
CA400 ZURICH AMERICAN INSURANCE	3	3	100%		No Filings	No Filings	No Filings	3
CA404 ZURICH AMERICAN INSURANCE COMPANY OF ILLINOIS	No Filings	No Filings	No Filings		1	1	100%	
Tota	0	6			5	4	80%	
ZURICH INSURANCE TPA Administered Claims								
CA040 BROADSPIRE SERVICES	1	1	100%		No Filings	No Filings	No Filings	3
CA080 CHESTERFIELD SERVICES	*	*	*		*	*	*	
CA116 CORVEL ENTERPRISE COMP	No Filings	No Filings	No Filings		No Filings	No Filings	No Filings	3
CA417 CREATIVE RISK SOLUTIONS	*	*	*		*	*	*	
CA160 ESIS	No Filings	No Filings	No Filings		No Filings	No Filings	No Filings	s
CA190 GALLAGHER BASSETT SERVICES	2	2	100%		3	1	33%	
CA300 SEDGWICK CLAIMS MANAGEMENT SERVICES	1	0	0%		1	1	100%	
TPA Tota	1 4	3	75%	▼	4	2	50%	▼
ZURICH INSURANCE Group Tota	al 10	9	90%	A	9	6	67%	_

[▲] Indicates benchmark met or exceeded

[▼] Indicates benchmark not met

Appendix C

Insurance Group Compliance
Wage Statement and Fringe Benefit Form Filings
Fourth Quarter 2019
10/1/2019-12/31/2019

Wage Statements and Fringe Benefit Forms Fourth Quarter 10/1/2019 - 12/31/2019

Insurance Company	Total Wage Statement(s) Due	Wage Statement(s) Filed Timely	Compliance Percentage	Total Fringe Benefit Form(s) Due	Fringe Benefit Form(s) Filed Timely	Compliar Percenta	
ACADIA INSURANCE	Wage(s) Due	Timely Wage(s)	Compliance	Fringe(s) Due	Timely Fringe(s)	Complia	nce
CA010 ACADIA INSURANCE	35	28	80%	35	28	80%	
Total	35	28	80%	35	28	80%	A
ACADIA INSURANCE Group Total	35	28	80%	35	28	80%	A
AIG INSURANCE	Wage(s) Due	Timely Wage(s)	Compliance	Fringe(s) Due	Timely Fringe(s)	Complia	nce
CA015 AIG CLAIMS, INC	6	6	100%	6	6	100%	
CA022 AMERICAN ZURICH	*	*	*	*	*	*	
Total	6	6	100%	6	6	100%	A
AIG INSURANCE TPA Administered Claims							
CA040 BROADSPIRE SERVICES	3	1	33%	3	1	33%	
CA160 ESIS	7	2	29%	7	3	43%	
CA190 GALLAGHER BASSETT SERVICES	14	8	57%	14	8	57%	
CA204 HELMSMAN MANAGEMENT SERVICES	2	1	50%	2	0	0%	
CA300 SEDGWICK CLAIMS MANAGEMENT SERVICES	11	9	82%	11	10	91%	
TPA Total	37	21	57% ▼	37	22	59%	▼
AIG INSURANCE Group Total	43	27	63%	43	28	65%	•
AIM MUTUAL CA472 AIM MUTUAL INSURANCE 26158 ASSOCIATED INDUSTRIES OF MASS MUTUAL Total	Wage(s) Due	Timely Wage(s) 1 1	Compliance 33% *	Fringe(s) Due	Timely Fringe(s) 1 *	Complian 33% *	nce
	-	•			•		
AIM MUTUAL Group Total	3	1	33% ▼	3	1	33%	•
ALTERNATIVE SERVICE CONCEPTS LLC	Wage(s) Due	Timely Wage(s)	Compliance	Fringe(s) Due	Timely Fringe(s)	Complia	nce
CA012 ALTERNATIVE SERVICE CONCEPTS LLC	1	1	100%	1	1	100%	
Total	1	1	100%	1	1	100%	A
ALTERNATIVE SERVICE CONCEPTS LLC Group Total	1	1	100%	1	1	100%	•
AMTRUST INSURANCE	Wage(s) Due	Timely Wage(s)	Compliance	Fringe(s) Due	Timely Fringe(s)	Complia	nce
CA342 TECHNOLOGY INSURANCE	2	0	0%	2	0	0%	
CA381 WESCO INSURANCE	7	1	14%	7	1	14%	
Total	9	1	11%	9	1	11%	•
AMTRUST INSURANCE Group Total	9	1	11%	9	1	11%	_

Maine Workers' Compensation Board

Wage Statement Filing Benchmark: 75% Fringe Benefit Form Filing Benchmark: 75%

^{*} Indicates no claims activity

[▲] Indicates benchmark met or exceeded

[▼] Indicates benchmark not met

Wage Statements and Fringe Benefit Forms Fourth Quarter 10/1/2019 - 12/31/2019

Insurance Company	Total Wage Statement(s) Due	Wage Statement(s) Filed Timely	Compliance Percentage	Total Fringe Benefit Form(s) Due	Fringe Benefit Form(s) Filed Timely	Complian Percenta	
ARCH INSURANCE ARCH INSURANCE	Wage(s) Due	Timely Wage(s)	Compliance *	Fringe(s) Due	Timely Fringe(s)	Compliar *	тсе
Total	*	*	*	*	*	*	
ARCH INSURANCE TPA Administered Claims CA040 BROADSPIRE SERVICES	1	1	100%	1	1	100%	
CA117 COTTINGHAM & BUTLER CLAIMS SERVICES	2	1	50%	2	1	50%	
CA190 GALLAGHER BASSETT SERVICES	7	7	100%	7	6	86%	
CA204 HELMSMAN MANAGEMENT SERVICES	*	*	*	*	*	*	
CA300 SEDGWICK CLAIMS MANAGEMENT SERVICES	*	*	*	*	*	*	
CA340 YORK RISK SERVICES	1	0	0%	1	0	0%	
TPA Total	11	9	82%	11	8	73%	_
ARCH INSURANCE Group Total	11	9	82%	11	8	73%	•
BATH IRON WORKS	Wage(s) Due	Timely Wage(s)	Compliance	Fringe(s) Due	Timely Fringe(s)	Compliar	nce
CA036 BATH IRON WORKS	18	17	94%	18	17	94%	
Total	18	17	94%	18	17	94%	•
BATH IRON WORKS Group Total	18	17	94%	18	17	94%	A
BERKSHIRE HATHAWAY INSURANCE	Wage(s) Due	Timely Wage(s)	Compliance	Fringe(s) Due	Timely Fringe(s)	Compliar	псе
CA114 BERKSHIRE HATHAWAY HOMESTATE INSURANCE	1	0	0%	1	0	0%	
CA293 REDWOOD FIRE AND CASUALTY INSURANCE	*	*	*	*	*	*	
Total	1	0	0% ▼	1	0	0%	▼
BERKSHIRE HATHAWAY INSURANCE Group Total	1	0	0% ▼	1	0	0%	•
BROADSPIRE SERVICES	Wage(s) Due	Timely Wage(s)	Compliance	Fringe(s) Due	Timely Fringe(s)	Compliar	тсе
CA040 BROADSPIRE SERVICES	10	6	60%	10	6	60%	
Total	10	6	60% ▼	10	6	60%	•
BROADSPIRE SERVICES Group Total	10	6	60%	10	6	60%	•
BROTHERHOOD MUTUAL INSURANCE COMPANY	Wage(s) Due	Timely Wage(s)	Compliance	Fringe(s) Due	Timely Fringe(s)	Compliar	псе
CA043 BROTHERHOOD MUTUAL INSURANCE COMPANY	1	1	100%	1	1	100%	
Total	1	1	100%	1	1	100%	A
BROTHERHOOD MUTUAL INSURANCE COMPANY Group Total	1	1	100%	1	1	100%	A
CANNON COCHRAN MANAGEMENT SERVICES	Wage(s) Due	Timely Wage(s)	Compliance	Fringe(s) Due	Timely Fringe(s)	Compliar	псе
CA070 CANNON COCHRAN MANAGEMENT SERVICES	49	37	76%	49	36	73%	
Total	49	37	76%	49	36	73%	•
CANNON COCHRAN MANAGEMENT SERVICES Group Total	49	37	76%	49	36	73%	_

Maine Workers' Compensation Board

^{*} Indicates no claims activity

[▲] Indicates benchmark met or exceeded

[▼] Indicates benchmark not met

Wage Statements and Fringe Benefit Forms Fourth Quarter 10/1/2019 - 12/31/2019

Insurance Company	Total Wage Statement(s) Due	Wage Statement(s) Filed Timely	Compliance Percentage	Total Fringe Benefit Form(s) Due	Fringe Benefit Form(s) Filed Timely	Compliance Percentage
CHESTERFIELD SERVICES	Wage(s) Due	Timely Wage(s)	Compliance	Fringe(s) Due	Timely Fringe(s)	Compliance
CA080 CHESTERFIELD SERVICES	2	2	100%	2	2	100%
Tota	1 2	2	100%	2	2	100%
CHESTERFIELD SERVICES Group Total	1 2	2	100%	2	2	100% 🔺
CHUBB INSURANCE	Wage(s) Due	Timely Wage(s)	Compliance	Fringe(s) Due	Timely Fringe(s)	Compliance
ACE AMERICAN INSURANCE COMPANY	*	*	*	*	*	*
ACE INSURANCE	*	*	*	*	*	*
CA046 CHUBB INSURANCE	*	*	*	*	*	*
CA090 FEDERAL INSURANCE	*	*	*	*	*	*
INDEMNITY INS CO OF NORTH AMERICA	*	*	*	*	*	*
PACIFIC INDEMNITY CO	*	*	*	*	*	*
Tota	*	*	*	*	*	*
CHUBB INSURANCE TPA Administered Claims						
CA040 BROADSPIRE SERVICES	1	1	100%	1	1	100%
CA070 CANNON COCHRAN MANAGEMENT SERVICES	3	3	100%	3	3	100%
CA110 CONSTITUTION STATE SERVICES	9	8	89%	9	8	89%
CA116 CORVEL ENTERPRISE COMP	2	2	100%	2	2	100%
CA160 ESIS	8	3	38%	8	3	38%
CA190 GALLAGHER BASSETT SERVICES	11	11	100%	11	9	82%
CA300 SEDGWICK CLAIMS MANAGEMENT SERVICES	32	31	97%	32	31	97%
CA340 YORK RISK SERVICES	*	*	*	*	*	*
TPA Tota	1 66	59	89% 🔺	66	57	86%
CHUBB INSURANCE Group Tota	I 66	59	89% 🔺	66	57	86%
CIANBRO CORPORATION CA085 CIANBRO CORPORATION	Wage(s) Due	Timely Wage(s)	Compliance *	Fringe(s) Due	Timely Fringe(s) *	Compliance *
Tota	*	*	*	*	*	*
CIANBRO CORPORATION Group Total	*	*	*	*	*	*
CNA INSURANCE	Wage(s) Due	Timely Wage(s)	Compliance	Fringe(s) Due	Timely Fringe(s)	Compliance
CA017 AMERICAN CASUALTY COMPANY OF READING PA	*	*	*	*	*	*
CA083 CNA CLAIMS PLUS	*	*	*	*	*	*
CA050 CONTINENTAL CASUALTY	*	*	*	*	*	*
CA271 NATIONAL FIRE INSURANCE	1	1	100%	1	1	100%
CA329 VALLEY FORGE INSURANCE COMPANY	*	*	*	*	*	*
Tota	I 1	1	100%	1	1	100%
CNA INSURANCE Group Tota	1 1	1	100%	1	1	100%

Maine Workers' Compensation Board

^{*} Indicates no claims activity

[▲] Indicates benchmark met or exceeded

[▼] Indicates benchmark not met

Wage Statements and Fringe Benefit Forms Fourth Quarter 10/1/2019 - 12/31/2019

Insurance Company	Total Wage Statement(s) Due	Wage Statement(s) Filed Timely	Compliance Percentage	Total Fringe Benefit Form(s) Due	Fringe Benefit Form(s) Filed Timely	Compliance Percentage
CONSTITUTION STATE SERVICES CA110 CONSTITUTION STATE SERVICES	Wage(s) Due	Timely Wage(s)	Compliance 89%	Fringe(s) Due	Timely Fringe(s) 8	Compliance 89%
Total	9	8	89%	9	8	89% 🔺
CONSTITUTION STATE SERVICES Group Total	9	8	89% 🔺	9	8	89% 🔺
CORVEL ENTERPRISE COMP CA116 CORVEL ENTERPRISE COMP	Wage(s) Due 5	Timely Wage(s)	Compliance 60%	Fringe(s) Due 5	Timely Fringe(s)	Compliance 40%
Total	5	3	60% ▼	5	2	40% ▼
CORVEL ENTERPRISE COMP Group Total	5	3	60%	5	2	40% ▼
COTTINGHAM & BUTLER CLAIMS SERVICES CA117 COTTINGHAM & BUTLER CLAIMS SERVICES	Wage(s) Due	Timely Wage(s)	Compliance 50%	Fringe(s) Due	Timely Fringe(s)	Compliance 50%
Total	2	1	50% ▼	2	1	50% ▼
COTTINGHAM & BUTLER CLAIMS SERVICES Group Total	2	1	50% ▼	2	1	50% ▼
CROSS INSURANCE CA093 CROSS INSURANCE	Wage(s) Due 272	Timely Wage(s) 220	Compliance 81%	Fringe(s) Due 272	Timely Fringe(s) 242	Compliance 89%
Total	272	220	81% 🔺	272	242	89% 🔺
CROSS INSURANCE Group Total	272	220	81% ▲	272	242	89% 🔺
EASTERN ALLIANCE INSURANCE ALLIED EASTERN INDEMNITY COMPANY	Wage(s) Due	Timely Wage(s)	Compliance	Fringe(s) Due	Timely Fringe(s) *	Compliance
EASTERN ADVANTAGE ASSURANCE COMPANY	*	*	*	*	*	*
CA141 EASTERN ALLIANCE INSURANCE	37	26	70%	37	25	68%
Total	37	26	70% ▼	37	25	68% ▼
EASTERN ALLIANCE INSURANCE Group Total	37	26	70%	37	25	68% ▼
ELECTRIC INSURANCE CA150 ELECTRIC INSURANCE	Wage(s) Due	Timely Wage(s)	Compliance *	Fringe(s) Due	Timely Fringe(s)	Compliance *
Total	*	*	*	*	*	*
ELECTRIC INSURANCE TPA Administered Claims CA300 SEDGWICK CLAIMS MANAGEMENT SERVICES	2	1	50%	2	1	50%
TPA Total	2	1	50% ▼	2	1	50% ▼
ELECTRIC INSURANCE Group Total	2	1	50% ▼	2	1	50% ▼

Maine Workers' Compensation Board

^{*} Indicates no claims activity

[▲] Indicates benchmark met or exceeded

Wage Statements and Fringe Benefit Forms Fourth Quarter 10/1/2019 - 12/31/2019

Insurance Company	Total Wage Statement(s) Due	Wage Statement(s) Filed Timely	Compliance Percentage	Total Fringe Benefit Form(s) Due	Fringe Benefit Form(s) Filed Timely	Complian Percenta	
EMPLOYERS HOLDING INSURANCE	Wage(s) Due	Timely Wage(s)	Compliance	Fringe(s) Due	Timely Fringe(s)	Complian	ıce
36870 EMPLOYERS ASSURANCE COMPANY	*	*	*	*	*	*	
41394 EMPLOYERS COMPENSATION INSURANCE	*	*	*	*	*	*	
30317 EMPLOYERS PREFERRED INSURANCE	*	*	*	*	*	*	
Total	*	*	*	*	*	*	
EMPLOYERS HOLDING INSURANCE TPA Administered Claims CA040 BROADSPIRE SERVICES	3	2	67%	3	2	67%	
TPA Total	3	2	67%	3	2	67%	_
EMPLOYERS HOLDING INSURANCE Group Total	3	2	67%	3	2	67%	_
ESIS	Wage(s) Due	Timely Wage(s)	Compliance	Fringe(s) Due	Timely Fringe(s)	Complian	100
CA160 ESIS	20	8	40%	20	9	45%	Ce
Total	20	8	40%	20	9	45%	_
ESIS Group Total	20	8	40%	20	9	45%	
ESIS Group Total	20	0	40 /0	20	9	45%	•
FEDERATED MUTUAL INSURANCE	Wage(s) Due	Timely Wage(s)	Compliance	Fringe(s) Due	Timely Fringe(s)	Complian	ice
CA091 FEDERATED MUTUAL INSURANCE	5	1	20%	5	1	20%	
CA092 FEDERATED SERVICE INSURANCE	*	*	*	*	*	*	
Total	5	1	20% ▼	5	1	20%	▼
FEDERATED MUTUAL INSURANCE Group Total	5	1	20% ▼	5	1	20%	•
FRANKENMUTH INSURANCE CA095 FRANKENMUTH INSURANCE	Wage(s) Due	Timely Wage(s)	Compliance *	Fringe(s) Due	Timely Fringe(s)	Complian *	ice
CA274 PATRIOT INSURANCE	1	0	0%	1	0	0%	
Total	1	0	0% ▼	1	0	0%	▼
FRANKENMUTH INSURANCE Group Total	1	0	0% 🔻	1	0	0%	•
FUTURECOMP CA175 FUTURECOMP	Wage(s) Due 23	Timely Wage(s)	Compliance 96%	Fringe(s) Due 23	Timely Fringe(s)	Complian 96%	ice
Total	23	22	96%	23	22	96%	A
FUTURECOMP Group Total	23	22	96%	23	22	96%	A
GALLAGHER BASSETT SERVICES CA190 GALLAGHER BASSETT SERVICES	Wage(s) Due	Timely Wage(s)	Compliance 71%	Fringe(s) Due	Timely Fringe(s) 48	Complian 69%	ice
Total	70	50	71%	70	48	69%	•
GALLAGHER BASSETT SERVICES Group Total	70	50	71%	70	48	69%	_

Maine Workers' Compensation Board

^{*} Indicates no claims activity

[▲] Indicates benchmark met or exceeded

Wage Statements and Fringe Benefit Forms Fourth Quarter 10/1/2019 - 12/31/2019

Insurance Company	Total Wage Statement(s) Due	Wage Statement(s) Filed Timely	Compliance Percentage	Total Fringe Benefit Form(s) Due	Fringe Benefit Form(s) Filed Timely	Complian Percenta	
GREAT FALLS INSURANCE	Wage(s) Due	Timely Wage(s)	Compliance	Fringe(s) Due	Timely Fringe(s)	Compliar	nce
GREAT FALLS INSURANCE	*	*	*	*	*	*	
Total	*	*	*	*	*	*	
GREAT FALLS INSURANCE TPA Administered Claims							
CA070 CANNON COCHRAN MANAGEMENT SERVICES	1	1	100%	1	1	100%	
TPA Total	1	1	100%	1	1	100%	A
GREAT FALLS INSURANCE Group Total	1	1	100% 🔺	1	1	100%	•
GREAT WEST INSURANCE	Wage(s) Due	Timely Wage(s)	Compliance	Fringe(s) Due	Timely Fringe(s)	Compliar	nce
CA196 GREAT WEST INSURANCE	1	1	100%	1	1	100%	
Total	1	1	100%	1	1	100%	A
GREAT WEST INSURANCE Group Total	1	1	100%	1	1	100%	•
GUARD INSURANCE	Wage(s) Due	Timely Wage(s)	Compliance	Fringe(s) Due	Timely Fringe(s)	Compliar	nce
CA019 AMGUARD INSURANCE	1	0	0%	1	0	0%	
CA140 EASTGUARD INSURANCE	1	1	100%	1	1	100%	
CA272 NORGUARD INSURANCE	*	*	*	*	*	*	
Total	2	1	50% ▼	2	1	50%	•
GUARD INSURANCE Group Total	2	1	50% ▼	2	1	50%	•
HANNAFORD BROTHERS CA201 HANNAFORD BROTHERS	Wage(s) Due 58	Timely Wage(s)	Compliance 69%	Fringe(s) Due 58	Timely Fringe(s) 31	Compliar 53%	nce
Total	58	40	69% ▼	58	31	53%	•
HANNAFORD BROTHERS Group Total	58	40	69%	58	31	53%	•
HANOVER INSURANCE CA430 ALLMERICA FINANCIAL ALLIANCE	Wage(s) Due	Timely Wage(s)	Compliance *	Fringe(s) Due	Timely Fringe(s)	Compliar *	псе
CA428 ALLMERICA FINANCIAL BENEFIT INSURANCE	1	1	100%	1	1	100%	
CA048 CITIZENS INSURANCE COMPANY OF AMERICA	*	*	*	*	*	*	
CA429 HANOVER AMERICAN INSURANCE	*	*	*	*	*	*	
CA202 HANOVER INSURANCE	2	1	50%	2	1	50%	
CA228 MASSACHUSETTS BAY INSURANCE	*	*		*	*		
Total	3	2	67% ▼	3	2	67%	•
HANOVER INSURANCE Group Total	3	2	67%	3	2	67%	•

Maine Workers' Compensation Board

^{*} Indicates no claims activity

[▲] Indicates benchmark met or exceeded

Wage Statements and Fringe Benefit Forms Fourth Quarter 10/1/2019 - 12/31/2019

Insurance Company	Total Wage Statement(s) Due	Wage Statement(s) Filed Timely	Compliance Percentage	Total Fringe Benefit Form(s) Due	Fringe Benefit Form(s) Filed Timely	Compliance Percentage	
HARTFORD INSURANCE	Wage(s) Due	Timely Wage(s)	Compliance	Fringe(s) Due	Timely Fringe(s)	Complianc	:e
CA188 HARTFORD ACCIDENT & INDEMNITY	*	*	*	*	*	*	
CA185 HARTFORD CASUALTY INSURANCE	1	1	100%	1	1	100%	
CA203 HARTFORD FIRE INSURANCE	*	*	*	*	*	*	
CA186 HARTFORD INSURANCE COMPANY OF THE MIDWEST	2	1	50%	2	1	50%	
CA187 HARTFORD UNDERWRITERS INSURANCE	2	0	0%	2	1	50%	
CA288 PROPERTY & CASUALTY INSURANCE COMPANY OF HARTFORD	12	6	50%	12	10	83%	
CA296 SENTINEL INSURANCE	1	1	100%	1	1	100%	
CA319 TRUMBULL INSURANCE	3	1	33%	3	2	67%	
CA321 TWIN CITY FIRE INSURANCE	3	3	100%	3	3	100%	
Total	24	13	54% ▼	24	19	79%	A
HARTFORD INSURANCE TPA Administered Claims CA070 CANNON COCHRAN MANAGEMENT SERVICES	2	1	50%	2	1	50%	
CA116 CORVEL ENTERPRISE COMP	*	*	*	*	*	*	
CA300 SEDGWICK CLAIMS MANAGEMENT SERVICES	2	2	100%	2	2	100%	
TPA Total	4	3	75% 🔺	4	3	75%	•
HARTFORD INSURANCE Group Total	28	16	57%	28	22	79%	A
HELMSMAN MANAGEMENT SERVICES CA204 HELMSMAN MANAGEMENT SERVICES	Wage(s) Due	Timely Wage(s)	Compliance 80%	Fringe(s) Due	Timely Fringe(s)	Complianc 40%	;e
Total	5	4	80%	5	2	40%	•
HELMSMAN MANAGEMENT SERVICES Group Total	5	4	80%	5	2	40%	•
LIBERTY MUTUAL INSURANCE	Wage(s) Due	Timely Wage(s)	Compliance	Fringe(s) Due	Timely Fringe(s)	Complianc	e:
CA003 AMERICAN FIRE & CASUALTY INSURANCE	1	1	100%	1	0	0%	
CA380 EMPLOYERS INSURANCE OF WAUSAU	2	1	50%	2	0	0%	
CA162 EXCELSIOR INSURANCE	*	*	*	*	*	*	
CA210 LIBERTY MUTUAL INSURANCE	41	22	54%	41	21	51%	
CA406 OHIO CASUALTY INSURANCE	1	1	100%	1	1	100%	
CA407 OHIO SECURITY INSURANCE	6	4	67%	6	4	67%	
CA283 PEERLESS INDEMNITY INSURANCE	*	*	*	*	*	*	
CA275 PEERLESS INSURANCE	*	*	*	*	*	*	
CA309 THE NETHERLANDS INSURANCE	*	*	*	*	*	*	
CA408 WEST AMERICAN INSURANCE	*	*	*	*	*	*	
Total	51	29	57% ▼	51	26	51%	•
LIBERTY MUTUAL INSURANCE Group Total	51	29	57%	51	26	51%	•

Maine Workers' Compensation Board

^{*} Indicates no claims activity

[▲] Indicates benchmark met or exceeded

Wage Statements and Fringe Benefit Forms Fourth Quarter 10/1/2019 - 12/31/2019

Insurance Company	Total Wage Statement(s) Due	Wage Statement(s) Filed Timely	Compliance Percentage	Total Fringe Benefit Form(s) Due	Fringe Benefit Form(s) Filed Timely	Complian Percenta	
MAINE AUTOMOBILE DEALERS ASSOCIATION	Wage(s) Due	Timely Wage(s)	Compliance	Fringe(s) Due	Timely Fringe(s)	Compliar	тсе
CA220 MAINE AUTOMOBILE DEALERS ASSOCIATION	9	3	33%	9	3	33%	
Total	9	3	33% ▼	9	3	33%	•
MAINE AUTOMOBILE DEALERS ASSOCIATION Group Total	9	3	33% 🔻	9	3	33%	•
MAINE EMPLOYERS' MUTUAL INSURANCE CA260 MAINE EMPLOYERS' MUTUAL INSURANCE	Wage(s) Due 703	Timely Wage(s) 405	Compliance 58%	Fringe(s) Due 703	Timely Fringe(s) 399	Compliar 57%	nce
Total	703	405	58% ▼	703	399	57%	•
MAINE EMPLOYERS' MUTUAL INSURANCE Group Total	703	405	58% ▼	703	399	57%	•
MAINE HEALTHCARE ASSOCIATION CA234 MAINE HEALTHCARE ASSOCIATION	Wage(s) Due	Timely Wage(s)	Compliance 67%	Fringe(s) Due	Timely Fringe(s)	Compliar 67%	тсе
Total	9	6	67% ▼	9	6	67%	▼
MAINE HEALTHCARE ASSOCIATION Group Total	9	6	67%	9	6	67%	•
MAINE MOTOR TRANSPORT ASSOCIATION CA230 MAINE MOTOR TRANSPORT ASSOCIATION	Wage(s) Due	Timely Wage(s)	Compliance 96%	Fringe(s) Due	Timely Fringe(s)	Compliar	ıce
Total	24	23	96%	24	24	100%	A
MAINE MOTOR TRANSPORT ASSOCIATION Group Total	24	23	96%	24	24	100%	A
MAINE MUNICIPAL ASSOCIATION CA225 MAINE MUNICIPAL ASSOCIATION	Wage(s) Due 137	Timely Wage(s) 125	Compliance 91%	Fringe(s) Due 137	Timely Fringe(s) 126	Compliar 92%	тсе
Total	137	125	91% 🔺	137	126	92%	A
MAINE MUNICIPAL ASSOCIATION Group Total	137	125	91% 🔺	137	126	92%	A
MAINE SCHOOL MANAGEMENT ASSOCIATION CA250 MAINE SCHOOL MANAGEMENT ASSOCIATION	Wage(s) Due 38	Timely Wage(s)	Compliance 82%	Fringe(s) Due 38	Timely Fringe(s) 31	Compliar 82%	тсе
Total	38	31	82%	38	31	82%	A
MAINE SCHOOL MANAGEMENT ASSOCIATION Group Total	38	31	82%	38	31	82%	•
NATIONAL LIABILITY & FIRE INSURANCE CA474 NATIONAL LIABILITY AND FIRE INSURANCE	Wage(s) Due	Timely Wage(s)	Compliance 100%	Fringe(s) Due	Timely Fringe(s)	Compliar 100%	тсе
Total	1	1	100%	1	1	100%	A
NATIONAL LIABILITY & FIRE INSURANCCE Group Total	1	1	100%	1	1	100%	A
NEXT LEVEL ADMINISTRATOR LLC 24244 UNITED WISCONSIN INSURANCE	Wage(s) Due	Timely Wage(s)	Compliance 0%	Fringe(s) Due	Timely Fringe(s)	Compliar 0%	тсе
Total	1	0	0% ▼	1	0	0%	•
NEXT LEVEL ADMINISTRATOR LLC Group Total	1	0	0%	1	0	0%	_

Maine Workers' Compensation Board

Wage Statement Filing Benchmark: 75% Fringe Benefit Form Filing Benchmark: 75%

^{*} Indicates no claims activity

[▲] Indicates benchmark met or exceeded

[▼] Indicates benchmark not met

Wage Statements and Fringe Benefit Forms Fourth Quarter 10/1/2019 - 12/31/2019

Insurance Company	Total Wage Statement(s) Due	Wage Statement(s) Filed Timely	Compliance Percentage	Total Fringe Benefit Form(s) Due	Fringe Benefit Form(s) Filed Timely	Compliance Percentage
OLD REPUBLIC INSURANCE	Wage(s) Due	Timely Wage(s)	Compliance	Fringe(s) Due	Timely Fringe(s)	Compliance
OLD REPUBLIC GENERAL INSURANCE CORP.	*	*	*	*	*	*
OLD REPUBLIC INSURANCE	*	*	*	*	*	*
Tot	al *	*	*	*	*	*
OLD REPUBLIC INSURANCE TPA Administered Claims						
CA070 CANNON COCHRAN MANAGEMENT SERVICES	11	9	82%	11	8	73%
CA190 GALLAGHER BASSETT SERVICES	3	2	67%	3	2	67%
CA300 SEDGWICK CLAIMS MANAGEMENT SERVICES	5	4	80%	5	4	80%
TPA Tot	al 19	15	79% 🔺	19	14	74% 🔻
OLD REPUBLIC INSURANCE Group Tot	al 19	15	79% ▲	19	14	74%
PENNSYLVANIA MFG ASSN	Wage(s) Due	Timely Wage(s)	Compliance	Fringe(s) Due	Timely Fringe(s)	Compliance
MANUFACTURERS ALLIANCE INSURANCE	*	*	*	*	*	*
PENNSYLVANIA MFG ASSN	*	*	*	*	*	*
PENNSYLVANIA MFG INDEMNITY CO	*	*	*	*	*	*
Tot	al *	*	*	*	*	*
PENNSYLVANIA MFG ASSN TPA Administered Claims						
CA190 GALLAGHER BASSETT SERVICES	12	4	33%	12	6	50%
CA323 THE AMERICAN EQUITY UNDERWRITERS	*	*	*	*	*	*
TPA Tot	al 12	4	33% ▼	12	6	50% ▼
PENNSYLVANIA MFG ASSN Group Tot	al 12	4	33% ▼	12	6	50% ▼
PROTECTIVE INSURANCE	Wage(s) Due	Timely Wage(s)	Compliance	Fringe(s) Due	Timely Fringe(s)	Compliance
CA277 PROTECTIVE INSURANCE COMPANY	*	*	*	*	*	*
Tot	al *	*	*	*	*	*
PROTECTIVE INSURANCE TPA Administered Claims						
CA340 YORK RISK SERVICES	1	0	0%	1	0	0%
TPA To	a 1	0	0% ▼	1	0	0% ▼
PROTECTIVE INSURANCE Group Tot	al 1	0	0% 🔻	1	0	0% ▼
QBE INSURANCE GROUP	Wage(s) Due	Timely Wage(s)	Compliance	Fringe(s) Due	Timely Fringe(s)	Compliance
QBE INSURANCE GROUP	*	*	*	*	*	*
Tot	al *	*	*	*	*	*
QBE INSURANCE GROUP TPA Administered Claims CA190 GALLAGHER BASSETT SERVICES	*	*	*	*	*	*
CA300 SEDGWICK CLAIMS MANAGEMENT SERVICES	7	5	71%	7	5	71%
TPA To	al 7	5	71%	7	5	71% 🔻
QBE INSURANCE GROUP Group Tot	al 7	5	71%	7	5	71% 🔻

Maine Workers' Compensation Board

^{*} Indicates no claims activity

[▲] Indicates benchmark met or exceeded

[▼] Indicates benchmark not met

Wage Statements and Fringe Benefit Forms Fourth Quarter 10/1/2019 - 12/31/2019

Insurance Company	Total Wage Statement(s) Due	Wage Statement(s) Filed Timely	Compliance Percentage	Total Fringe Benefit Form(s) Due	Fringe Benefit Form(s) Filed Timely	Compliano Percentaç	
SAFETY NATIONAL CASUALTY CORP	Wage(s) Due	Timely Wage(s)	Compliance	Fringe(s) Due	Timely Fringe(s)	Complian	се
SAFETY NATIONAL CASUALTY CORP	*	*	*	*	*	*	
Total	*	*	*	*	*	*	
SAFETY NATIONAL CASUALTY CORP TPA Administered Claims CA040 BROADSPIRE SERVICES	*	*	*	*	*	*	
CA070 CANNON COCHRAN MANAGEMENT SERVICES	*	*	*	*	*	*	
CA116 CORVEL ENTERPRISE COMP	3	1	33%	3	0	0%	
CA160 ESIS	2	1	50%	2	1	50%	
CA190 GALLAGHER BASSETT SERVICES	4	4	100%	4	3	75%	
CA204 HELMSMAN MANAGEMENT SERVICES	*	*	*	*	*	*	
CA300 SEDGWICK CLAIMS MANAGEMENT SERVICES	5	4	80%	5	4	80%	
TPA Total	14	10	71%	14	8	57%	▼
SAFETY NATIONAL CASUALTY CORP Group Total	14	10	71%	14	8	57%	•
SEDGWICK CLAIMS MANAGEMENT SERVICES	Wage(s) Due	Timely Wage(s)	Compliance	Fringe(s) Due	Timely Fringe(s)	Complian	ce
CA300 SEDGWICK CLAIMS MANAGEMENT SERVICES	87	71	82%	87	73	84%	
Total	87	71	82%	87	73	84%	•
SEDGWICK CLAIMS MANAGEMENT SERVICES Group Total	87	71	82%	87	73	84%	A
SENTRY INSURANCE	Wage(s) Due	Timely Wage(s)	Compliance	Fringe(s) Due	Timely Fringe(s)	Complian	ce
CA426 MIDDLESEX INSURANCE COMPANY	1	1	100%	1	1	100%	
CA402 SENTRY CASUALTY	10	10	100%	10	10	100%	
CA305 SENTRY INSURANCE	4	4	100%	4	4	100%	
Total	15	15	100%	15	15	100%	A
SENTRY INSURANCE Group Total	15	15	100%	15	15	100%	A
SOMPO JAPAN INSURANCE SOMPO JAPAN INSURANCE COMPANY OF AMERICA	Wage(s) Due	Timely Wage(s)	Compliance	Fringe(s) Due	Timely Fringe(s)	Compliand	се
Total	*	*	*	*	*	*	
SOMPO JAPAN INSURANCE TPA Administered Claims							
CA190 GALLAGHER BASSETT SERVICES	2	2	100%	1	1	100%	
TPA Total	2	2	100%	1	1	100%	A
SOMPO JAPAN INSURANCE Group Total	2	2	100%	1	1	100%	\blacksquare

Maine Workers' Compensation Board

^{*} Indicates no claims activity

[▲] Indicates benchmark met or exceeded

Wage Statements and Fringe Benefit Forms Fourth Quarter 10/1/2019 - 12/31/2019

Insurance Company	Total Wage Statement(s) Due	Wage Statement(s) Filed Timely	Compliance Percentage	Total Fringe Benefit Form(s) Due	Fringe Benefit Form(s) Filed Timely	Complianc Percentag	
STARR INDEMNITY INSURANCE STARR INDEMNITY INSURANCE	Wage(s) Due	Timely Wage(s)	Compliance	Fringe(s) Due	Timely Fringe(s)	Compliand	се
Total	*	*	*	*	*	*	
STARR INDEMNITY INSURANCE TPA Administered Claims CA160 ESIS	1	1	100%	1	1	100%	
CA190 GALLAGHER BASSETT SERVICES	*	*	*	*	*	*	
CA300 SEDGWICK CLAIMS MANAGEMENT SERVICES	*	*	*	*	*	*	
TPA Total	1	1	100%	1	1	100%	A
STARR INDEMNITY INSURANCE Group Total	1	1	100%	1	1	100%	A
STATE OF MAINE WORKERS' COMPENSATION TRUST CA307 STATE OF MAINE WORKERS' COMPENSATION TRUST	Wage(s) Due 97	Timely Wage(s)	Compliance 97%	Fringe(s) Due	Timely Fringe(s)	Compliand 96%	ce
Total	97	94	97%	97	93	96%	A
STATE OF MAINE WORKERS' COMPENSATION TRUST Group Total	97	94	97% 🔺	97	93	96%	A
SYNERNET	Wage(s) Due	Timely Wage(s)	Compliance	Fringe(s) Due	Timely Fringe(s)	Compliano	се
CA320 SYNERNET Total	80 80	53 53	66%	80 80	60 60	75% 75%	_
			66%				
SYNERNET Group Total	80	53	66%	80	60	75%	•
THE AMERICAN EQUITY UNDERWRITERS CA323 THE AMERICAN EQUITY UNDERWRITERS	Wage(s) Due	Timely Wage(s)	Compliance *	Fringe(s) Due	Timely Fringe(s) *	Compliand *	ce
Total	*	*	*	*	*	*	
THE AMERICAN EQUITY UNDERWRITERS Group Total	*	*	*	*	*	*	

Maine Workers' Compensation Board

^{*} Indicates no claims activity

[▲] Indicates benchmark met or exceeded

Wage Statements and Fringe Benefit Forms Fourth Quarter 10/1/2019 - 12/31/2019

Insurance Company	Total Wage Statement(s) Due	Wage Statement(s) Filed Timely	Compliance Percentage	Total Fringe Benefit Form(s) Due	Fringe Benefit Form(s) Filed Timely	Complian Percenta	
TRAVELERS INSURANCE	Wage(s) Due	Timely Wage(s)	Compliance	Fringe(s) Due	Timely Fringe(s)	Compliar	nce
CA072 CHARTER OAK FIRE INSURANCE	34	13	38%	34	15	44%	
CA164 FARMINGTON CASUALTY	1	0	0%	1	0	0%	
CA284 PHOENIX INSURANCE	1	1	100%	1	1	100%	
CA306 STANDARD FIRE INSURANCE	2	1	50%	2	0	0%	
CA347 TRAVELERS CASUALTY & SURETY	*	*	*	*	*	*	
CA348 TRAVELERS CASUALTY INSURANCE COMPANY OF AMERICA	2	1	50%	2	1	50%	
CA349 TRAVELERS COMMERCIAL CASUALTY	4	3	75%	4	3	75%	
CA343 TRAVELERS INDEMNITY COMPANY	*	*	*	*	*	*	
CA346 TRAVELERS INDEMNITY COMPANY OF AMERICA	*	*	*	*	*	*	
CA345 TRAVELERS PROPERTY CASUALTY INSURANCE	5	4	80%	5	4	80%	
Total	49	23	47% ▼	49	24	49%	▼
TRAVELERS INSURANCE TPA Administered Claims							
CA012 ALTERNATIVE SERVICE CONCEPTS LLC	1	1	100%	1	1	100%	
CA190 GALLAGHER BASSETT SERVICES	1	1	100%	1	1	100%	
CA300 SEDGWICK CLAIMS MANAGEMENT SERVICES	1	0	0%	1	0	0%	
CA340 YORK RISK SERVICES	*	*	*	*	*	*	
TPA Total	3	2	67%	3	2	67%	▼
TRAVELERS INSURANCE Group Total	52	25	48% 🔻	52	26	50%	•
UTICA MUTUAL INSURANCE	Wage(s) Due	Timely Wage(s)	Compliance	Fringe(s) Due	Timely Fringe(s)	Compliar	nce
CA324 UTICA MUTUAL INSURANCE	2	2	100%	2	2	100%	
Total	2	2	100%	2	2	100%	A
UTICA MUTUAL INSURANCE Group Total	2	2	100%	2	2	100%	A
VANLINER INSURANCE CA379 VANLINER INSURANCE	Wage(s) Due	Timely Wage(s)	Compliance 100%	Fringe(s) Due	Timely Fringe(s)	Compliar	nce
Total	1	1	100%	1	1	100%	_
VANLINER INSURANCE Group Total	1	1	100%	1	1	100%	A
WALMART CLAIMS SERVICES	Wage(s) Due	Timely Wage(s)	Compliance	Fringe(s) Due	Timely Fringe(s)	Compliar	100
CA100 WALMART CLAIMS SERVICES	44	36	82%	44	32	73%	106
Total	44	36	82%	44	32	73%	•
WALMART CLAIMS SERVICES Group Total	44	36	82%	44	32	73%	_

Maine Workers' Compensation Board

Wage Statement Filing Benchmark: 75% Fringe Benefit Form Filing Benchmark: 75%

^{*} Indicates no claims activity

[▲] Indicates benchmark met or exceeded

Wage Statements and Fringe Benefit Forms Fourth Quarter 10/1/2019 - 12/31/2019

Insurance Company	Total Wage Statement(s) Due	Wage Statement(s) Filed Timely	Compliance Percentage	Total Fringe Benefit Form(s) Due	Fringe Benefit Form(s) Filed Timely	Compliar Percenta	
XL INSURANCE	Wage(s) Due	Timely Wage(s)	Compliance	Fringe(s) Due	Timely Fringe(s)	Complian	nce
CA317 T.H.E. INSURANCE	*	*	*	*	*	*	
CA384 XL INSURANCE	*	*	*	*	*	*	
To	al *	*	*	*	*	*	
XL INSURANCE TPA Administered Claims							
CA040 BROADSPIRE SERVICES	*	*	*	*	*	*	
CA116 CORVEL ENTERPRISE COMP	*	*	*	*	*	*	
CA190 GALLAGHER BASSETT SERVICES	8	6	75%	8	6	75%	
CA300 SEDGWICK CLAIMS MANAGEMENT SERVICES	5	4	80%	5	5	100%	
TPA To	tal 13	10	77% 🔺	13	11	85%	A
XL INSURANCE Group To	al 13	10	77% 🔺	13	11	85%	A
YORK RISK SERVICES	Wage(s) Due	Timely Wage(s)	Compliance	Fringe(s) Due	Timely Fringe(s)	Compliar	nce
CA340 YORK RISK SERVICES	2	0	0%	2	0	0%	
To	al 2	0	0% ▼	2	0	0%	▼
YORK RISK SERVICES Group To	al 2	0	0% 🔻	2	0	0%	•
ZURICH INSURANCE	Wage(s) Due	Timely Wage(s)	Compliance	Fringe(s) Due	Timely Fringe(s)	Compliar	nce
CA021 AMERICAN GUARANTEE & LIABILITY	1	0	0%	1	0	0%	
CA022 AMERICAN ZURICH	7	4	57%	7	4	57%	
CA400 ZURICH AMERICAN INSURANCE	2	2	100%	2	2	100%	
CA404 ZURICH AMERICAN INSURANCE COMPANY OF ILLINOIS	*	*	*	*	*	*	
To	al 10	6	60% ▼	10	6	60%	_
ZURICH INSURANCE TPA Administered Claims							
CA040 BROADSPIRE SERVICES	1	0	0%	1	0	0%	
CA070 CANNON COCHRAN MANAGEMENT SERVICES	1	1	100%	1	1	100%	
CA080 CHESTERFIELD SERVICES	2	2	100%	2	2	100%	
CA116 CORVEL ENTERPRISE COMP	*	*	*	*	*	*	
CA160 ESIS	1	1	100%	1	1	100%	
CA190 GALLAGHER BASSETT SERVICES	5	3	60%	5	3	60%	
CA300 SEDGWICK CLAIMS MANAGEMENT SERVICES	2	1	50%	2	1	50%	
TPA To	tal 12	8	67% ▼	12	8	67%	•
ZURICH INSURANCE Group To	al 22	14	64%	22	14	64%	▼

Maine Workers' Compensation Board

^{*} Indicates no claims activity

[▲] Indicates benchmark met or exceeded