

# QUARTERLY COMPLIANCE REPORT

STATE OF MAINE WORKERS' COMPENSATION BOARD

Third Quarter 2019

July 1, 2019 - September 30, 2019

Office of Monitoring, Audit & Enforcement

John C. Rohde Executive Director

27 State House Station Augusta, Maine 04333-0027

# State of Maine Workers' Compensation Board Quarterly Compliance Report Third Quarter

## **Table of Contents**

1. 2. 3. 4. 5. 6.	Executive Summary Lost Time First Report of Injury Filings Initial Indemnity Payments Initial Memorandum of Payment Filings Initial Indemnity Notice of Controversy Filings Wage Information	Pages 1-2 Page 3 Page 4 Page 5 Page 6 Page 7
	Table of Charts	
1. 2. 3. 4. 5. 6. 7. 8. 9. 10. 11. 12. 13.	Lost Time First Report of Injury Filings Timeliness Distribution Lost Time First Report of Injury Filings Quarterly Compliance Lost Time First Report of Injury Filings Compliance Trend Initial Indemnity Payments Timeliness Distribution Initial Indemnity Payments Quarterly Compliance Initial Indemnity Payments Compliance Trend Initial Memorandum of Payment Filings Timeliness Distribution Initial Memorandum of Payment Filings Quarterly Compliance Initial Memorandum of Payment Filings Compliance Trend Initial Indemnity Notice of Controversy Filings Timeliness Distribution Initial Indemnity Notice of Controversy Filings Quarterly Compliance Initial Indemnity Notice of Controversy Filings Compliance Trend Wage Statement Timeliness Distribution Fringe Benefits Worksheet(s) Timeliness Distribution	Page 3 Page 3 Page 3 Page 4 Page 4 Page 4 Page 5 Page 5 Page 5 Page 6 Page 6 Page 6 Page 7 Page 7
	Appendices	
A. B. C.	Insurance Group Compliance Lost Time FROI Filings and Initial Indemnity Payments Insurance Group Compliance Initial MOP and Initial Indemnity NOC Filings Insurance Group Compliance Wage Statements and Fringe Benefit Form Filings	Pages A1-A13 Pages B1-B13 Pages C1-C13

#### **Executive Summary**

On January 14, 2020, the Maine Workers' Compensation Board of Directors approved the 2019 Third Quarter (July 1, 2019 – September 30, 2019) Compliance Report. This report represents the efforts of the Office of Monitoring, Audit and Enforcement and insurers, self-insurers, and third-party administrators (collectively "insurers").

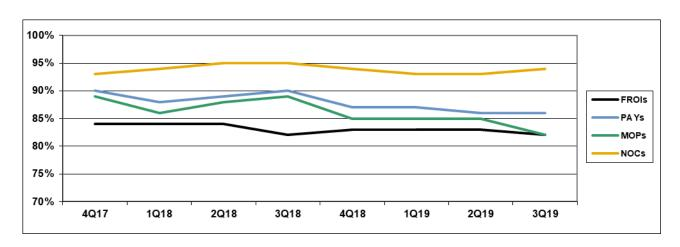
#### I. COMPLIANCE OVERVIEW

The Reconciliation Report was sent to 102 insurers on October 21, 2019; 62 responded, 38 were not required to respond and 5 did not respond.

The 3Q19 report represents results based upon data received by November 25, 2019. The results are:

	Number of Days	Benchmark	4Q17	1Q18	2Q18	3Q18	4Q18	1Q19	2Q19	3Q19
FROIs	7	85%	84%	84%	84%	82%	83%	83%	83%	82%
PAYs	14	87%	90%	88%	89%	90%	87%	87%	86%	86%
MOPs	17	85%	89%	86%	88%	89%	85%	85%	85%	82%
NOCs	14	90%	93%	94%	95%	95%	94%	93%	93%	94%
Wages	30	75%				1	ı	ı		71%
Fringes	30	75%	ı	1				-		71%

#### **Compliance Benchmark Tracking**



#### II. CAVEATS & EXPLANATIONS

#### A. General

• Question marks ("?") within this report indicate that the insurer did not provide all of the data required to measure compliance in that particular area.

#### B. Lost Time First Report of Injury (FROI) Filings

• Compliance with this benchmark exists when the FROI is filed (accepted EDI transaction, with or without errors) within 7 days after the employer receives notice or knowledge of an employee injury that has caused the employee to lose a day's work.

#### C. Initial Indemnity Payments (PAYs)

- Compliance with this benchmark exists when the check is mailed within the later of (i) 14 days after the employer's notice or knowledge of incapacity or (ii) the first day of compensability plus 6 days.
- If an employer continues to pay the employee's salary, payments are deemed timely for purposes of compliance if made consistent with the employer's usual payroll practice.

#### D. Initial Memorandum of Payment (MOP) Filings

• Compliance with this benchmark exists when the MOP is received within 17 days of the employer's notice or knowledge of incapacity.

#### E. Initial Indemnity Notice of Controversy (NOC) Filings

 Compliance with this benchmark exists when the NOC is filed (accepted EDI transaction, with or without errors) within 14 days after the employer receives notice or knowledge of the incapacity or death. Measurement excludes filings submitted with full denial reason codes 3A-3H (No Coverage).

#### F. Wage Information

• Compliance with the benchmark (WCB-2 and WCB-2B forms) exists when the wage information is filed within 30 days of the employer receiving notice or knowledge of incapacity.

#### III. COMPLETED AUDITS

The Board conducts compliance audits of insurers to ensure that all obligations under the Workers' Compensation Act are met. The functions of the audit program include, but are not limited to: ensuring that all reporting requirements of the Board are met, auditing the timeliness of benefit payments, auditing the accuracy of indemnity payments, evaluating claims-handling techniques, and determining whether claims are unreasonably contested.

The following had an audit completed in the 3Q19:

Auditee (alpha order)	Total Penalties
Great American Insurance Group	\$1,150.00

## LOST TIME FIRST REPORT OF INJURY FILINGS

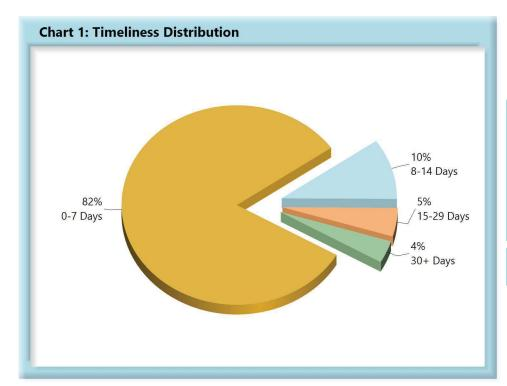
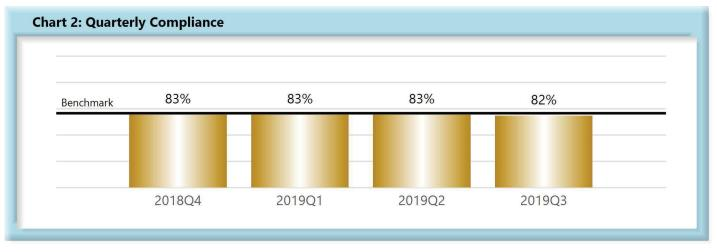
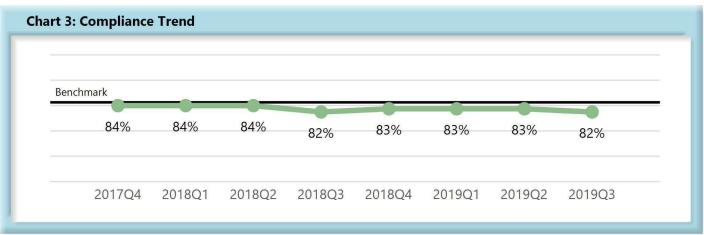


Table 1: Rece	ived Within	1
0-7 Days	2,866	82%
8-14 Days	344	10%
15-29 Days	162	5%
30+ Days	126	4%
? Days	0	0%
Total	3,498	100%

\*The percentages may not always add to 100% due to rounding





## **INITIAL INDEMNITY PAYMENTS**

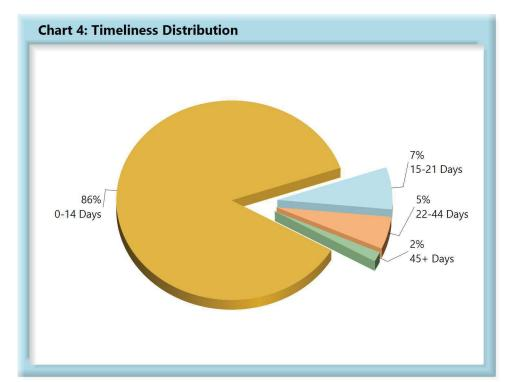
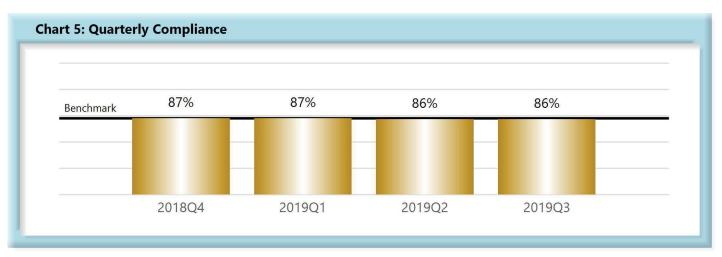
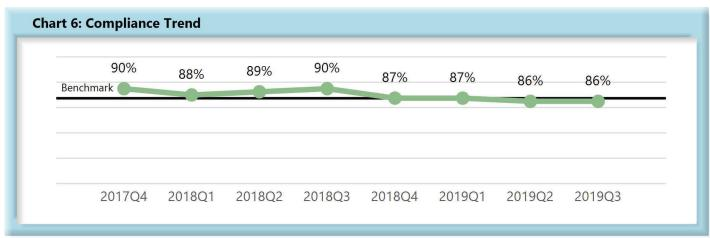


Table 2: Made Within						
0-14 Days	723	86%				
15-21 Days	57	7%				
22-44 Days	44	5%				
45+ Days	13	2%				
? Days	1	0%				
Total	838	100%				

\*The percentages may not always add to 100% due to rounding

Initial indemnity payments are monitored to ensure that payments are initiated within the time limits established in Section 205. As a result of these efforts, \$11,450 was issued to claimants in penalties and there is another \$4,950 in penalties awaiting resolution.





## **INITIAL MEMORANDUM OF PAYMENT FILINGS**

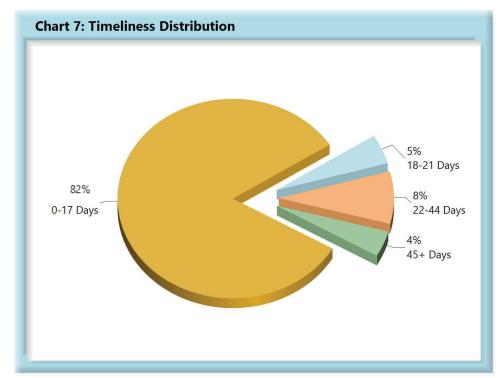
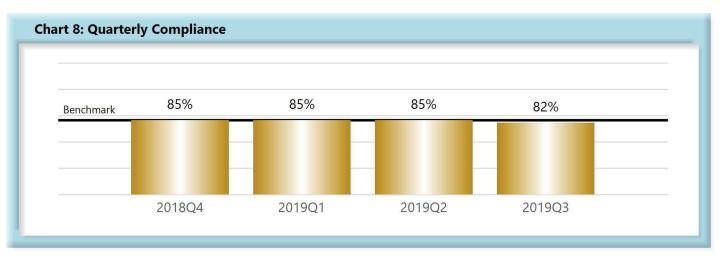
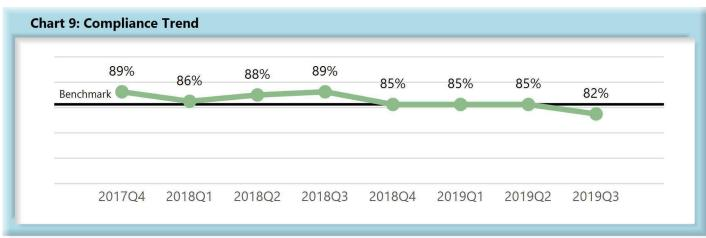


Table 3: Rece	ived Within	
0-17 Days	691	82%
18-21 Days	40	5%
22-44 Days	71	8%
45+ Days	35	4%
? Days	1	0%
Total	838	100%

\*The percentages may not always add to 100% due to rounding





## **INITIAL INDEMNITY NOTICE OF CONTROVERSY FILINGS**

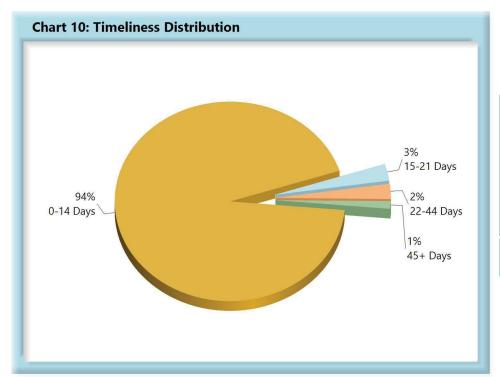
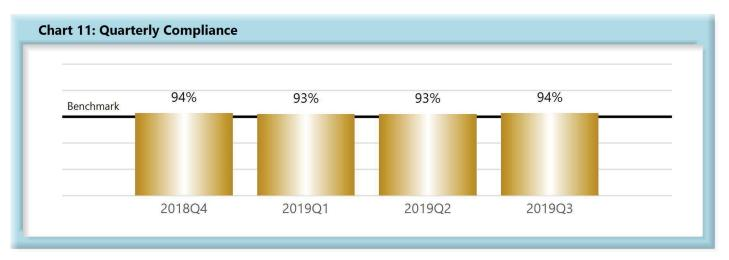
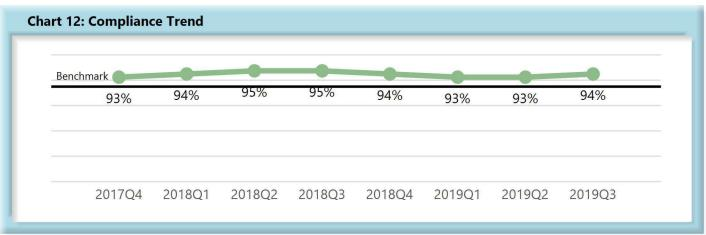


Table 4: Received Within						
0-14 Days	690	94%				
15-21 Days	20	3%				
22-44 Days	18	2%				
45+ Days	9	1%				
? Days	0	0%				
Total	737	100%				

\*The percentages may not always add to 100% due to rounding





# Third Quarter Compliance Report 7/1/2019 - 9/30/2019

### **WAGE INFORMATION**

Wage information (WCB-2 and WCB-2B forms) must be filed within 30 days of an employer's notice or knowledge of a claim for compensation (Title 39-A M.R.S.A. Section 303). This includes both compensated and controverted claims where a claim for compensation has been made.

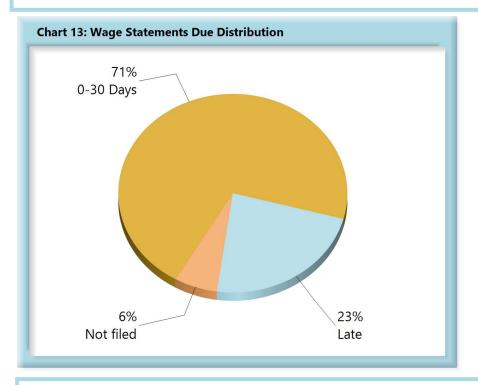


Table 5: Wage Statements Due						
0-30 Days	1,441	71%				
Late	469	23%				
Not filed	124	6%				
Total	2,034	100%				

\*The percentages may not always add to 100% due to rounding

Wage Statement(s) Received: 1,107 (80%) of the 1,384 Wage Statement(s) that were received this quarter were filed timely, 277 (20%) were filed late.

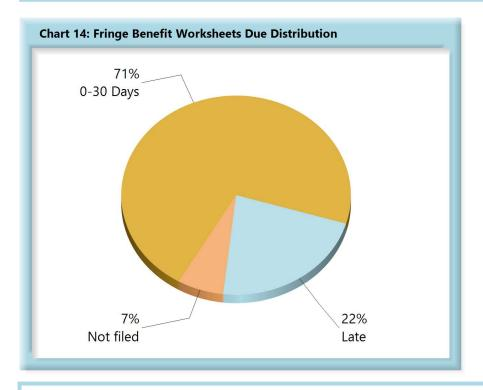


Table 6: Fringe Worksheets Due						
0-30 Days	1,450	71%				
Late	451	22%				
Not filed	133	7%				
Total	2,034	100%				

\*The percentages may not always add to 100% due to rounding

Fringe Benefit Worksheet(s) Received: 1,113 (81%) of the 1,372 Fringe Benefit Worksheet(s) received this quarter were filed timely, 259 (19%) were filed late.

# Appendix A

Insurance Group Compliance Lost Time FROI Filings and Initial Indemnity Payments Third Quarter 2019 7/1/2019-9/30/2019

Lost Time FROI and Initial Indemnity Payments
Third Quarter
7/1/2019 - 9/30/2019

Insurance Company	Total Lost Time FROIs Filed	Lost Time FROIs Filed Timely	Compliance Percentage	Total Initial Indemnity Payments Made	Initial Indemnity Payments Made Timely	Compliar Percenta	
ACADIA INSURANCE	FROIs Filed	Timely FROIs	Compliance	Payments Made	Timely Payments	Complia	nce
CA010 ACADIA INSURANCE	58	47	81%	12	11	92%	
Total	58	47	81% 🔻	12	11	92%	<b>A</b>
ACADIA INSURANCE Group Total	58	47	81%	12	11	92%	•
ACCIDENT FUND INSURANCE	FROIs Filed	Timely FROIs	Compliance	Payments Made	Timely Payments	Complia	nce
ACCIDENT FUND INSURANCE	*	*	*	*	*	*	
Total	*	*	*	*	*	*	
ACCIDENT FUND INSURANCE TPA Administered Claims CA070 CANNON COCHRAN MANAGEMENT SERVICES	*	*	*	*	*	*	
CA190 GALLAGHER BASSETT SERVICES	1	0	0%	1	0	0%	
TPA Total	1	0	0% 🔻	1	0	0%	•
ACCIDENT FUND INSURANCE Group Total	1	0	0% ▼	1	0	0%	•
AIG INSURANCE	FROIs Filed	Timely FROIs	Compliance	Payments Made	Timely Payments	Complia	nce
CA015 AIG CLAIMS, INC	7	7	100%	1	1	100%	
Total	7	7	100%	1	1	100%	<b>A</b>
AIG INSURANCE TPA Administered Claims							
CA040 BROADSPIRE SERVICES	12	11	92%	3	3	100%	
CA160 ESIS	19	14	74%	10	7	70%	
CA190 GALLAGHER BASSETT SERVICES	31	28	90%	7	6	86%	
CA204 HELMSMAN MANAGEMENT SERVICES	2	1	50%	1	1	100%	
CA300 SEDGWICK CLAIMS MANAGEMENT SERVICES	26	24	92%	4	4	100%	
TPA Total	90	78	87%	25	21	84%	•
AIG INSURANCE Group Total	97	85	88%	26	22	85%	•
AIM MUTUAL	FROIs Filed	Timely FROIs	Compliance	Payments Made	Timely Payments	Complia	
CA472 AIM MUTUAL INSURANCE	2	0	0%	No Filings	No Filings	No Filings	
Total	2	0	0% ▼	No Filings	No Filings	No Filings	<b>3</b>
AIM MUTUAL Group Total	2	0	0% 🔻	No Filings	No Filings	No Filings	3
ALTERNATIVE SERVICE CONCEPTS LLC	FROIs Filed	Timely FROIs	Compliance	Payments Made	Timely Payments	Complia	nce
CA012 ALTERNATIVE SERVICE CONCEPTS LLC	3	2	67%	3	3	100%	
Total	3	2	67%	3	3	100%	_
ALTERNATIVE SERVICE CONCEPTS LLC Group Total	3	2	67%	3	3	100%	<b>A</b>
AMTRUST INSURANCE	FROIs Filed	Timely FROIs	Compliance	Payments Made	Timely Payments	Complia	nce
CA342 TECHNOLOGY INSURANCE	6	1	17%	1	1	100%	
CA381 WESCO INSURANCE	9	4	44%	2	1	50%	
Total	15	5	33% ▼	3	2	67%	•
AMTRUST INSURANCE Group Total	15	5	33%	3	2	67%	•

Maine Workers' Compensation Board Lost Time FROI Filing Benchmark: 85% Initial Indemnity Payment Benchmark: 87%

<sup>▲</sup> Indicates benchmark met or exceeded

<sup>▼</sup> Indicates benchmark not met

Insurance Company	Total Lost Time FROIs Filed	Lost Time FROIs Filed Timely	Compliance Percentage	Total Initial Indemnity Payments Made	Initial Indemnity Payments Made Timely	Compliar Percenta	
ARCH INSURANCE ARCH INSURANCE	FROIs Filed	Timely FROIs	Compliance	Payments Made	Timely Payments	Complia:	nce
Total	*	*	*	*	*	*	
ARCH INSURANCE TPA Administered Claims CA040 BROADSPIRE SERVICES	4	3	75%	2	2	100%	
CA116 CORVEL ENTERPRISE COMP	2	0	0%	1	0	0%	
CA117 COTTINGHAM & BUTLER CLAIMS SERVICES	4	3	75%	4	2	50%	
CA160 ESIS	*	*	*	*	*	*	
CA190 GALLAGHER BASSETT SERVICES	5	5	100%	1	1	100%	
CA300 SEDGWICK CLAIMS MANAGEMENT SERVICES	2	1	50%	No Filings	No Filings	No Filings	j
CA340 YORK RISK SERVICES	1	1	100%	1	1	100%	
TPA Total	18	13	72% <b>▼</b>	9	6	67%	_
ARCH INSURANCE Group Total	18	13	72%	9	6	67%	•
ARROW MUTUAL INSURANCE	FROIs Filed	Timely FROIs	Compliance	Payments Made	Timely Payments	Complia	псе
CA024 ARROW MUTUAL INSURANCE	1	0	0%	No Filings	No Filings	No Filings	;
Total	1	0	0% 🔻	No Filings	No Filings	No Filings	\$
ARROW MUTUAL INSURANCE Group Total	1	0	0% 🔻	No Filings	No Filings	No Filings	3
BATH IRON WORKS	FROIs Filed	Timely FROIs	Compliance	Payments Made	Timely Payments	Complia	псе
CA036 BATH IRON WORKS	19	19	100%	16	15	94%	
Total	19	19	100%	16	15	94%	•
BATH IRON WORKS Group Total	19	19	100%	16	15	94%	•
BERKSHIRE HATHAWAY INSURANCE	FROIs Filed	Timely FROIs	Compliance	Payments Made	Timely Payments	Complia	nce
CA114 BERKSHIRE HATHAWAY HOMESTATE INSURANCE	1	0	0%	1	1	100%	
CA293 REDWOOD FIRE AND CASUALTY INSURANCE	1	0	0%	1	1	100%	
Total	2	0	0% 🔻	2	2	100%	<b>A</b>
BERKSHIRE HATHAWAY INSURANCE TPA Administered Claims							
CA160 ESIS	1	1	100%	No Filings	No Filings	No Filings	;
TPA Total	1	1	100%	No Filings	No Filings	No Filings	3
BERKSHIRE HATHAWAY INSURANCE Group Total	3	1	33% 🔻	2	2	100%	•
BROADSPIRE SERVICES	FROIs Filed	Timely FROIs	Compliance	Payments Made	Timely Payments	Complia	псе
CA040 BROADSPIRE SERVICES	28	20	71%	8	8	100%	
Total	28	20	71% 🔻	8	8	100%	<b>A</b>
BROADSPIRE SERVICES Group Total	28	20	71%	8	8	100%	<b>A</b>

<sup>▼</sup> Indicates benchmark not met

Insurance Company	Total Lost Time FROIs Filed	Lost Time FROIs Filed Timely	Compliance Percentage	Total Initial Indemnity Payments Made	Initial Indemnity Payments Made Timely	Compliance Percentage
BROTHERHOOD MUTUAL INSURANCE COMPANY	FROIs Filed	Timely FROIs	Compliance	Payments Made	Timely Payments	Compliance
CA043 BROTHERHOOD MUTUAL INSURANCE COMPANY	1	0	0%	1	1	100%
Total	1	0	0% ▼	1	1	100%
BROTHERHOOD MUTUAL INSURANCE COMPANY Group Total	1	0	0% 🔻	1	1	100%
CANNON COCHRAN MANAGEMENT SERVICES	FROIs Filed	Timely FROIs	Compliance	Payments Made	Timely Payments	Compliance
CA070 CANNON COCHRAN MANAGEMENT SERVICES	75	64	85%	13	12	92%
Total	75	64	85%	13	12	92%
CANNON COCHRAN MANAGEMENT SERVICES Group Total	75	64	85%	13	12	92% 🔺
CHEROKEE INSURANCE	FROIs Filed	Timely FROIs	Compliance	Payments Made	Timely Payments	Compliance
CA044 CHEROKEE INSURANCE	1	1	100%	No Filings	No Filings	No Filings
Total	1	1	100%	No Filings	No Filings	No Filings
CHEROKEE INSURANCE Group Total	1	1	100%	No Filings	No Filings	No Filings
CHESTERFIELD SERVICES	FROIs Filed	Timely FROIs	Compliance	Payments Made	Timely Payments	Compliance
CA080 CHESTERFIELD SERVICES	1	0	0%	1	1	100%
Total	1	0	0% ▼	1	1	100%
CHESTERFIELD SERVICES Group Total	1	0	0% 🔻	1	1	100%
CHUBB INSURANCE	FROIs Filed	Timely FROIs	Compliance	Payments Made	Timely Payments	Compliance
ACE AMERICAN INSURANCE COMPANY	*	*	*	*	*	*
ACE INSURANCE	*	*	*	*	*	*
CHUBB INSURANCE	*	*	*	*	*	*
FEDERAL INSURANCE	*	*	*	*	*	*
INDEMNITY INS CO OF NORTH AMERICA	*	*	*	*	*	*
PACIFIC INDEMNITY CO	*	*	*	*	*	*
Total	*	*	*	*	*	*
CHUBB INSURANCE TPA Administered Claims						
CA040 BROADSPIRE SERVICES	2	2	100%	1	1	100%
CA070 CANNON COCHRAN MANAGEMENT SERVICES	3	3	100%	1	1	100%
CA110 CONSTITUTION STATE SERVICES	11	5	45%	3	3	100%
CA116 CORVEL ENTERPRISE COMP	8	3	38%	2	1	50%
CA160 ESIS	16	8	50%	7	4	57%
CA190 GALLAGHER BASSETT SERVICES	17	7	41%	7	5	71%
CA204 HELMSMAN MANAGEMENT SERVICES	*	*	*	*	*	*
CA300 SEDGWICK CLAIMS MANAGEMENT SERVICES	90	85	94%	21	19	90%
CA340 YORK RISK SERVICES	2	2	100%	2	2	100%
TPA Total	149	115	77% 🔻	44	36	82% ▼
CHUBB INSURANCE Group Total	149	115	77%	44	36	82% ▼

<sup>▲</sup> Indicates benchmark met or exceeded

<sup>▼</sup> Indicates benchmark not met

Lost Time FROI and Initial Indemnity Payments
Third Quarter
7/1/2019 - 9/30/2019

Insurance Company	Total Lost Time FROIs Filed	Lost Time FROIs Filed Timely	Compliance Percentage	Total Initial Indemnity Payments Made	Initial Indemnity Payments Made Timely	Compliar Percenta	
CIANBRO CORPORATION	FROIs Filed	Timely FROIs	Compliance	Payments Made	Timely Payments	Complia	nce
CA085 CIANBRO CORPORATION	*	*	*	*	*	*	
Total			*				
CIANBRO CORPORATION Group Total	*	*	*	*	*	*	
CLAIMS MANAGEMENT (WALMART) CA100 CLAIMS MANAGEMENT (WALMART)	FROIs Filed 74	Timely FROIs 68	Compliance 92%	Payments Made 7	Timely Payments 6	Complia 86%	nce
Total	74	68	92%	7	6	86%	•
CLAIMS MANAGEMENT (WALMART) Group Total	74	68	92% 🔺	7	6	86%	_
CNA INSURANCE CA017 AMERICAN CASUALTY COMPANY OF READING PA CA050 CONTINENTAL CASUALTY CA271 NATIONAL FIRE INSURANCE	FROIs Filed 2 1 4	Timely FROIs 0 0 2	Compliance 0% 0% 50%	Payments Made  1  1	Timely Payments  1  1  1	Complian 100% 100% 100%	nce
CA329 VALLEY FORGE INSURANCE COMPANY	1	0	0%	No Filings	No Filings	No Filings	3
Total	8	2	25% ▼	3	3	100%	
CNA INSURANCE Group Total	8	2	25% ▼	3	3	100%	4
CONSTITUTION STATE SERVICES CA110 CONSTITUTION STATE SERVICES	FROIs Filed	Timely FROIs 5	Compliance 45%	Payments Made	Timely Payments	Complia 100%	nce
Total	11	5	45% ▼	3	3	100%	4
CONSTITUTION STATE SERVICES Group Total	11	5	45%	3	3	100%	_
CORVEL ENTERPRISE COMP  CA116 CORVEL ENTERPRISE COMP  Total	FROIs Filed 22 22	Timely FROIs 6 6	Compliance 27% <b>▼</b>	Payments Made 5	Timely Payments  1 1	20% 20%	nce
CORVEL ENTERPRISE COMP Group Total	22	6	27%	5	1	20%	
COTTINGHAM & BUTLER CLAIMS SERVICES CA117 COTTINGHAM & BUTLER CLAIMS SERVICES	FROIs Filed 6	Timely FROIs	Compliance 50%	Payments Made 6	Timely Payments	Complia 33%	
Total	_	3	50%		_	33%	
COTTINGHAM & BUTLER CLAIMS SERVICES Group Total	6	3	50%	6	2	33%	1
CROSS INSURANCE CA093 CROSS INSURANCE	FROIs Filed 324	Timely FROIs 309	Compliance 95%	Payments Made 34	Timely Payments 33	Complia 97%	nce
Total	324	309	95%	34	33	97%	4
CROSS INSURANCE Group Total	324	309	95%	34	33	97%	
EASTERN ALLIANCE INSURANCE CA141 EASTERN ALLIANCE INSURANCE Total	FROIs Filed 90 90	Timely FROIs 67 67	Compliance 74%	Payments Made 26 26	Timely Payments 24 24	Complian 92%	nce
						92%	
EASTERN ALLIANCE INSURANCE Group Total	90	67	74%	26	24	92%	

Maine Workers' Compensation Board Lost Time FROI Filing Benchmark: 85% Initial Indemnity Payment Benchmark: 87%

<sup>▲</sup> Indicates benchmark met or exceeded

<sup>▼</sup> Indicates benchmark not met

Insurance Company	Total Lost Time FROIs Filed	Lost Time FROIs Filed Timely	Compliance Percentage	Total Initial Indemnity Payments Made	Initial Indemnity Payments Made Timely	Compliance Percentage
ELECTRIC INSURANCE	FROIs Filed	Timely FROIs	Compliance	Payments Made	Timely Payments	Compliance
CA150 ELECTRIC INSURANCE	*	*	*	*	*	*
Total	*	*	*	*	*	*
ELECTRIC INSURANCE TPA Administered Claims						
CA300 SEDGWICK CLAIMS MANAGEMENT SERVICES	4	3	75%	No Filings	No Filings	No Filings
TPA Total	4	3	<b>75%</b> ▼	No Filings	No Filings	No Filings
ELECTRIC INSURANCE Group Total	4	3	75%	No Filings	No Filings	No Filings
EMPLOYERS HOLDING INSURANCE 36870 EMPLOYERS ASSURANCE COMPANY	FROIs Filed	Timely FROIs	Compliance	Payments Made	Timely Payments	Compliance
41394 EMPLOYERS COMPENSATION INSURANCE	*	*	*	*	*	*
30317 EMPLOYERS PREFERRED INSURANCE	*	*	*	*	*	*
Total	*	*	*	*	*	*
EMPLOYERS HOLDING INSURANCE TPA Administered Claims CA040 BROADSPIRE SERVICES	3	0	0%	1	1	100%
TPA Total	3	0	0% ▼	1	1	100%
EMPLOYERS HOLDING INSURANCE Group Total	3	0	0% 🔻	1	1	100%
ESIS	FROIs Filed	Timely FROIs	Compliance	Payments Made	Timely Payments	Compliance
CA160 ESIS	43	25	58%	20	12	60%
Total	43	25	58% ▼	20	12	60% ▼
ESIS Group Total	43	25	58% ▼	20	12	60% ▼
EVEREST REINS HOLDINGS GROUP	FROIs Filed	Timely FROIs	Compliance	Payments Made	Timely Payments	Compliance
EVEREST REINS HOLDINGS	*	*	*	*	*	*
Total	*	*	*	*	*	*
EVEREST REINS HOLDINGS GROUP TPA Administered Claims						
CA040 BROADSPIRE SERVICES	1	1	100%	No Filings	No Filings	No Filings
CA190 GALLAGHER BASSETT SERVICES	1	0	0%	No Filings	No Filings	No Filings
CA300 SEDGWICK CLAIMS MANAGEMENT SERVICES	1	0	0%	1	1	100%
TPA Total	3	1	33% ▼	1	1	100%
EVEREST REINS HOLDINGS GROUP Group Total	3	1	33%	1	1	100%

Insurance Company	Total Lost Time FROIs Filed	Lost Time FROIs Filed Timely	Compliance Percentage	Total Initial Indemnity Payments Made	Initial Indemnity Payments Made Timely	Compliance Percentage
FAIRFAX FINANCIAL GROUP	FROIs Filed	Timely FROIs	Compliance	Payments Made	Timely Payments	Compliance
CA257 NORTH RIVER INSURANCE	*	*	*	*	*	*
CA375 UNITED STATES FIRE INSURANCE	2	0	0% <b>0%</b>	No Filings	No Filings	No Filings
Total	2	U	0% ▼	No Filings	No Filings	No Filings
FAIRFAX FINANCIAL GROUP TPA Administered Claims CA040 BROADSPIRE SERVICES	1	1	100%	No Filings	No Filings	No Filings
TPA Total	1	1	100%	No Filings	No Filings No Filings	No Filings
		•				3
FAIRFAX FINANCIAL GROUP Group Tota	3	1	33% ▼	No Filings	No Filings	No Filings
FEDERATED MUTUAL INSURANCE	FROIs Filed	Timely FROIs	Compliance	Payments Made	Timely Payments	Compliance
CA091 FEDERATED MUTUAL INSURANCE	5	4	80%	2	1	50%
CA092 FEDERATED SERVICE INSURANCE	*	*	*	*	*	*
Total	5	4	80% ▼	2	1	50% ▼
FEDERATED MUTUAL INSURANCE Group Total	5	4	80% 🔻	2	1	50% ▼
FUTURECOMP	FROIs Filed	Timely FROIs	Compliance	Payments Made	Timely Payments	Compliance
CA175 FUTURECOMP	49	47	96%	7	7	100%
Total	49	47	96%	7	7	100%
FUTURECOMP Group Total	49	47	96% 🔺	7	7	100% 🔺
GALLAGHER BASSETT SERVICES CA190 GALLAGHER BASSETT SERVICES	FROIs Filed	Timely FROIs 79	Compliance 73%	Payments Made	Timely Payments	Compliance 81%
Total	108	79	73%	43	35	81% 🔻
GALLAGHER BASSETT SERVICES Group Total	108	79	73%	43	35	81% ▼
GREAT FALLS INSURANCE GREAT FALLS INSURANCE	FROIs Filed	Timely FROIs	Compliance	Payments Made	Timely Payments	Compliance
Total	*	*	*	*	*	*
GREAT FALLS INSURANCE TPA Administered Claims						
CA070 CANNON COCHRAN MANAGEMENT SERVICES	1	0	0%	No Filings	No Filings	No Filings
TPA Total	1	0	0% ▼	No Filings	No Filings	No Filings
GREAT FALLS INSURANCE Group Total	1	0	0% 🔻	No Filings	No Filings	No Filings
GUARD INSURANCE	FROIs Filed	Timely FROIs	Compliance	Payments Made	Timely Payments	Compliance
CA019 AMGUARD INSURANCE	7	4	57%	2	1	50%
CA140 EASTGUARD INSURANCE	6	4	67%	No Filings	No Filings	No Filings
CA272 NORGUARD INSURANCE	2	0	0%	1	11	100%
Total	15	8	53% ▼	3	2	67% ▼
GUARD INSURANCE Group Total	15	8	53%	3	2	67% ▼

Insurance Company	Total Lost Time FROIs Filed	Lost Time FROIs Filed Timely	Compliance Percentage	Total Initial Indemnity Payments Made	Initial Indemnity Payments Made Timely	Complian Percenta	
HANNAFORD BROTHERS	FROIs Filed	Timely FROIs	Compliance	Payments Made	Timely Payments	Compliar	ıce
CA201 HANNAFORD BROTHERS	87	62	71%	17	7	41%	
Total	87	62	71%	17	7	41%	•
HANNAFORD BROTHERS Group Total	87	62	71%	17	7	41%	•
HANOVER INSURANCE	FROIs Filed	Timely FROIs	Compliance	Payments Made	Timely Payments	Compliar	ıce
CA430 ALLMERICA FINANCIAL ALLIANCE	1	0	0%	1	0	0%	
CA428 ALLMERICA FINANCIAL BENEFIT INSURANCE	3	1	33%	2	1	50%	
CA048 CITIZENS INSURANCE COMPANY OF AMERICA	5	4	80%	No Filings	No Filings	No Filings	
CA429 HANOVER AMERICAN INSURANCE	3	2	67%	No Filings	No Filings	No Filings	
CA202 HANOVER INSURANCE	5	3	60%	1	1	100%	
CA228 MASSACHUSETTS BAY INSURANCE	1	0	0%	1	0	0%	
Total	18	10	56% ▼	5	2	40%	•
HANOVER INSURANCE Group Total	18	10	56% ▼	5	2	40%	•
HARTFORD INSURANCE	FROIs Filed	Timely FROIs	Compliance	Payments Made	Timely Payments	Compliar	
CA188 HARTFORD ACCIDENT & INDEMNITY	2	1	50%	No Filings	No Filings	No Filings	
CA185 HARTFORD CASUALTY INSURANCE	5	4	80%	1	1	100%	
CA203 HARTFORD FIRE INSURANCE	3	2	67%	1	1	100%	
CA186 HARTFORD INSURANCE COMPANY OF THE MIDWEST	4	4	100%	2	2	100%	
CA187 HARTFORD UNDERWRITERS INSURANCE	8	5	63%	2	2	100%	
CA288 PROPERTY & CASUALTY INSURANCE COMPANY OF HARTFORD	14	10	71%	6	4	67%	
CA296 SENTINEL INSURANCE	1	1	100%	No Filings	No Filings	No Filings	
CA319 TRUMBULL INSURANCE	9	7	78%	3	3	100%	
CA321 TWIN CITY FIRE INSURANCE	4	3	75%	No Filings	No Filings	No Filings	
Total	50	37	74%	15	13	87%	4
HARTFORD INSURANCE TPA Administered Claims							
CA070 CANNON COCHRAN MANAGEMENT SERVICES	4	4	100%	No Filings	No Filings	No Filings	
CA116 CORVEL ENTERPRISE COMP	3	2	67%	No Filings	No Filings	No Filings	
CA300 SEDGWICK CLAIMS MANAGEMENT SERVICES	11	9	82%	2	2	100%	
TPA Total	18	15	83% 🔻	2	2	100%	
HARTFORD INSURANCE Group Total	68	52	76%	17	15	88%	4
HELMSMAN MANAGEMENT SERVICES	FROIs Filed	Timely FROIs	Compliance	Payments Made	Timely Payments	Compliar	ıce
CA204 HELMSMAN MANAGEMENT SERVICES	9	4	44%	2	2	100%	
Total	9	4	44%	2	2	100%	4
HELMSMAN MANAGEMENT SERVICES Group Total	9	4	44%	2	2	100%	

Insurance Company	Total Lost Time FROIs Filed	Lost Time FROIs Filed Timely	Compliance Percentage	Total Initial Indemnity Payments Made	Initial Indemnity Payments Made Timely	Compliar Percenta	
LIBERTY MUTUAL INSURANCE	FROIs Filed	Timely FROIs	Compliance	Payments Made	Timely Payments	Complia	nce
CA003 AMERICAN FIRE & CASUALTY INSURANCE	5	5	100%	1	1	100%	
CA380 EMPLOYERS INSURANCE OF WAUSAU	2	2	100%	2	2	100%	
CA210 LIBERTY MUTUAL INSURANCE	70	55	79%	22	17	77%	
CA406 OHIO CASUALTY INSURANCE	1	1	100%	No Filings	No Filings	No Filings	S
CA407 OHIO SECURITY INSURANCE	13	10	77%	6	6	100%	
CA408 WEST AMERICAN INSURANCE	2	2	100%	1	1	100%	
Total	93	75	81%	32	27	84%	•
LIBERTY MUTUAL INSURANCE Group Total	93	75	81%	32	27	84%	_
MAINE AUTOMOBILE DEALERS ASSOCIATION	FROIs Filed	Timely FROIs	Compliance	Payments Made	Timely Payments	Complia	nce
CA220 MAINE AUTOMOBILE DEALERS ASSOCIATION	34	26	76%	9	5	56%	
Total	34	26	76% ▼	9	5	56%	▼
MAINE AUTOMOBILE DEALERS ASSOCIATION Group Total	34	26	76%	9	5	56%	•
MAINE EMPLOYERS' MUTUAL INSURANCE CA260 MAINE EMPLOYERS' MUTUAL INSURANCE	FROIs Filed 1274	Timely FROIs	Compliance 80%	Payments Made 333	Timely Payments	Complian 88%	nce
MAINE EMPLOYERS' MUTUAL INSURANCE TPA Administered Claims CA070 CANNON COCHRAN MANAGEMENT SERVICES	<b>1274</b>	<b>1017</b> 1	<b>80%</b> ▼	333 No Filings	<b>294</b> No Filings	88% No Filings	
TPA Total	1	1	100%	No Filings	No Filings	No Filings	S
MAINE EMPLOYERS' MUTUAL INSURANCE Group Total	1275	1018	80%	333	294	88%	<b>A</b>
MAINE HEALTHCARE ASSOCIATION CA234 MAINE HEALTHCARE ASSOCIATION	FROIs Filed 23	Timely FROIs 19	Compliance 83%	Payments Made	Timely Payments	Complia 100%	nce
Total	23	19	83% 🔻	3	3	100%	<b>A</b>
MAINE HEALTHCARE ASSOCIATION Group Total	23	19	83% 🔻	3	3	100%	<b>A</b>
MAINE MOTOR TRANSPORT ASSOCIATION CA230 MAINE MOTOR TRANSPORT ASSOCIATION	FROIs Filed 52	Timely FROIs 49	Compliance 94%	Payments Made	Timely Payments	Complia 100%	nce
Total	52	49	94%	12	12	100%	<b>A</b>
MAINE MOTOR TRANSPORT ASSOCIATION Group Total	52	49	94%	12	12	100%	<b>A</b>
MAINE MUNICIPAL ASSOCIATION CA225 MAINE MUNICIPAL ASSOCIATION	FROIs Filed 203	Timely FROIs 197	Compliance 97%	Payments Made 43	Timely Payments 41	Complia 95%	nce
	203	107	070/	43	41	050/	<b>A</b>
Total	203	197	97%	43	41	95%	

<sup>▼</sup> Indicates benchmark not met

Lost Time FROI and Initial Indemnity Payments
Third Quarter
7/1/2019 - 9/30/2019

Insurance Company	Total Lost Time FROIs Filed	Lost Time FROIs Filed Timely	Compliance Percentage	Total Initial Indemnity Payments Made	Initial Indemnity Payments Made Timely	Compliar Percenta	
MAINE SCHOOL MANAGEMENT ASSOCIATION CA250 MAINE SCHOOL MANAGEMENT ASSOCIATION	FROIs Filed 51	Timely FROIs 48	Compliance 94%	Payments Made	Timely Payments	Complia 100%	nce
Total	51	48	94%	9	9	100%	<b>A</b>
MAINE SCHOOL MANAGEMENT ASSOCIATION Group Total	51	48	94% 🔺	9	9	100%	_
NATIONWIDE INSURANCE CA291 NATIONWIDE AGRIBUSINESS INSURANCE	FROIs Filed	Timely FROIs	Compliance 0%	Payments Made	Timely Payments	Complia:	nce
Total	1	0	0% ▼	1	0	0%	•
NATIONWIDE INSURANCE Group Total	1	0	0% 🔻	1	0	0%	•
NEXT LEVEL ADMINISTRATORS LLC CA433 NEXT LEVEL ADMINISTRATORS LL	FROIs Filed	Timely FROIs	Compliance 100%	Payments Made No Filings	Timely Payments No Filings	Complia No Filings	S
Total	1	1	100%	No Filings	No Filings	No Filings	s
NEXT LEVEL ADMINISTRATORS LLC Group Total	1	1	100%	No Filings	No Filings	No Filings	s
NGM INSURANCE CA265 NGM INSURANCE	FROIs Filed	Timely FROIs	Compliance 0%	Payments Made No Filings	Timely Payments No Filings	Complia No Filings	
Total	1	0	0% ▼	No Filings	No Filings	No Filings	S
NGM INSURANCE Group Total	1	0	0% ▼	No Filings	No Filings	No Filings	S
OLD REPUBLIC INSURANCE OLD REPUBLIC GENERAL INSURANCE CORP.	FROIs Filed	Timely FROIs	Compliance *	Payments Made	Timely Payments	Complia:	nce
OLD REPUBLIC INSURANCE	*	*	*	*	*	*	
OLD REPUBLIC INSURANCE TPA Administered Claims CA070 CANNON COCHRAN MANAGEMENT SERVICES	12	11	92%	3	3	100%	
CA170 CANNON COCHRAN MANAGEMENT SERVICES  CA160 ESIS	2	0	0%	1	0	0%	
CA190 GALLAGHER BASSETT SERVICES CA300 SEDGWICK CLAIMS MANAGEMENT SERVICES	8 9	6 9	75% 100%	3 2	3 2	100% 100%	
TPA Total	31	<b>26</b>	84%	9	8	89%	•
OLD REPUBLIC INSURANCE Group Total	31	26	84%	9	8	89%	
PENNSYLVANIA MFG ASSN	FROIs Filed	Timely FROIs	Compliance	Payments Made	Timely Payments		noo
MANUFACTURERS ALLIANCE INSURANCE	*	rimely PROIS	compliance *	*	*	Complia	nce
PENNSYLVANIA MFG ASSN PENNSYLVANIA MFG INDEMNITY CO	*	*	*	*	*	*	
Total	*	*	*	*	*	*	
PENNSYLVANIA MFG ASSN TPA Administered Claims CA190 GALLAGHER BASSETT SERVICES	6	3	50%	3	3	100%	
TPA Total	6	3	50% ▼	3	3	100%	<b>A</b>
PENNSYLVANIA MFG ASSN Group Total	6	3	50%	3	3	100%	•

Maine Workers' Compensation Board Lost Time FROI Filing Benchmark: 85% Initial Indemnity Payment Benchmark: 87%

<sup>▲</sup> Indicates benchmark met or exceeded

<sup>▼</sup> Indicates benchmark not met

Lost Time FROI and Initial Indemnity Payments
Third Quarter
7/1/2019 - 9/30/2019

Insurance Company	Total Lost Time FROIs Filed	Lost Time FROIs Filed Timely	Compliance Percentage	Total Initial Indemnity Payments Made	Initial Indemnity Payments Made Timely	Complia Percenta	
PROTECTIVE INSURANCE	FROIs Filed	Timely FROIs	Compliance	Payments Made	Timely Payments	Complia	nce
CA277 PROTECTIVE INSURANCE	*	*	*	*	*	*	
Total	*	*	*	*	*	*	
PROTECTIVE INSURANCE TPA Administered Claims CA340 YORK RISK SERVICES	2	0	0%	2	0	0%	
TPA Total	2	0	0% 🔻	2	0	0%	_
PROTECTIVE INSURANCE Group Total	2	0	0% 🔻	2	0	0%	•
QBE INSURANCE GROUP  QBE INSURANCE GROUP	FROIs Filed	Timely FROIs	Compliance	Payments Made	Timely Payments	Complia *	nce
Total	*	*	*	*	*	*	
QBE INSURANCE GROUP TPA Administered Claims		0	4000/		4	4000/	
CA300 SEDGWICK CLAIMS MANAGEMENT SERVICES  TPA Total	9	9 <b>9</b>	100% <b>100%</b>	1	1 1	100% <b>100%</b>	_
		-			•		
QBE INSURANCE GROUP Group Total	9	9	100%	1	1	100%	_
SAFETY NATIONAL CASUALTY CORP SAFETY NATIONAL CASUALTY CORP	FROIs Filed	Timely FROIs	Compliance *	Payments Made	Timely Payments	Complia *	nce
Total	*	*	*	*	*	*	
SAFETY NATIONAL CASUALTY CORP TPA Administered Claims							
CA040 BROADSPIRE SERVICES	1	0	0%	No Filings	No Filings	No Filings	3
CA070 CANNON COCHRAN MANAGEMENT SERVICES	4	3	75%	2	2	100%	
CA116 CORVEL ENTERPRISE COMP	6	1	17%	No Filings	No Filings	No Filings	
CA160 ESIS	2	1	50%	No Filings	No Filings	No Filings	3
CA190 GALLAGHER BASSETT SERVICES	6	4	67%	1	1	100%	
CA300 SEDGWICK CLAIMS MANAGEMENT SERVICES	18	17	94%	4	4	100%	
TPA Total	37	26	70%	7	7	100%	_
SAFETY NATIONAL CASUALTY CORP Group Total	37	26	70%	7	7	100%	<b>A</b>
SEDGWICK CLAIMS MANAGEMENT SERVICES CA300 SEDGWICK CLAIMS MANAGEMENT SERVICES	FROIs Filed 247	Timely FROIs 224	Compliance 91%	Payments Made 49	Timely Payments 45	Complia 92%	nce
Total	247	224	91%	49	45	92%	<b>A</b>
SEDGWICK CLAIMS MANAGEMENT SERVICES Group Total	247	224	91% 🔺	49	45	92%	<b>A</b>
SENTRY INSURANCE CA207 FLORISTS MUTUAL INSURANCE	FROIs Filed	Timely FROIs	Compliance	Payments Made	Timely Payments	Complia *	nce
CA402 SENTRY CASUALTY	10	7	70%	7	7	100%	
CA305 SENTRY INSURANCE	2	1	50%	No Filings	No Filings	No Filings	3
Total	12	8	67% ▼	7	7	100%	<b>A</b>
SENTRY INSURANCE Group Total	12	8	67%	7	7	100%	_

Maine Workers' Compensation Board Lost Time FROI Filing Benchmark: 85% Initial Indemnity Payment Benchmark: 87%

<sup>▲</sup> Indicates benchmark met or exceeded

<sup>▼</sup> Indicates benchmark not met

Insurance Company	Total Lost Time FROIs Filed	Lost Time FROIs Filed Timely	Compliance Percentage	Total Initial Indemnity Payments Made	Initial Indemnity Payments Made Timely	Compliance Percentage
SOMPO JAPAN INSURANCE	FROIs Filed	Timely FROIs	Compliance	Payments Made	Timely Payments	Compliance
SOMPO JAPAN INSURANCE COMPANY OF AMERICA	*	*	*	*	*	*
Total	*	*	*	*	*	*
SOMPO JAPAN INSURANCE TPA Administered Claims CA190 GALLAGHER BASSETT SERVICES	6	4	67%	3	3	100%
TPA Total	6	4	67%	3	3	100%
SOMPO JAPAN INSURANCE Group Total	6	4	67%	3	3	100%
STARR INDEMNITY INSURANCE STARR INDEMNITY INSURANCE	FROIs Filed	Timely FROIs	Compliance	Payments Made	Timely Payments	Compliance
Total	*	*	*	*	*	*
STARR INDEMNITY INSURANCE TPA Administered Claims CA190 GALLAGHER BASSETT SERVICES	1	1	100%	No Filings	No Filings	No Filings
CA300 SEDGWICK CLAIMS MANAGEMENT SERVICES	1	1	100%	No Filings	No Filings	No Filings
TPA Total	2	2	100%	No Filings	No Filings	No Filings
STARR INDEMNITY INSURANCE Group Total	2	2	100%	No Filings	No Filings	No Filings
STATE OF MAINE WORKERS' COMPENSATION TRUST CA307 STATE OF MAINE WORKERS' COMPENSATION TRUST	FROIs Filed 142	Timely FROIs 127	Compliance 89%	Payments Made 18	Timely Payments	Compliance
Total	142	127	89% 🔺	18	18	100%
STATE OF MAINE WORKERS' COMPENSATION TRUST Group Total	142	127	89% 🔺	18	18	100% 🔺
SYNERNET	FROIs Filed	Timely FROIs	Compliance	Payments Made	Timely Payments	Compliance
CA320 SYNERNET	144	131	91%	19	18	95%
Total	144	131	91%	19	18	95%
SYNERNET Group Total	144	131	91% 🔺	19	18	95% 🔺
THE AMERICAN EQUITY UNDERWRITERS CA323 THE AMERICAN EQUITY UNDERWRITERS	FROIs Filed	Timely FROIs	Compliance	Payments Made	Timely Payments	Compliance
Total	*	*	*	*	*	*
THE AMERICAN EQUITY UNDERWRITERS Group Total	*	*	*	*	*	*

Insurance Company	Total Lost Time FROIs Filed	Lost Time FROIs Filed Timely	Compliance Percentage	Total Initial Indemnity Payments Made	Initial Indemnity Payments Made Timely	Complian Percenta	
TRAVELERS INSURANCE	FROIs Filed	Timely FROIs	Compliance	Payments Made	Timely Payments	Compliar	nce
CA072 CHARTER OAK FIRE INSURANCE	29	14	48%	15	12	80%	
CA164 FARMINGTON CASUALTY	3	1	33%	1	1	100%	
CA284 PHOENIX INSURANCE	1	1	100%	1	1	100%	
CA306 STANDARD FIRE INSURANCE	6	3	50%	3	2	67%	
CA347 TRAVELERS CASUALTY & SURETY	1	0	0%	1	1	100%	
CA348 TRAVELERS CASUALTY INSURANCE COMPANY OF AMERICA	7	3	43%	2	2	100%	
CA349 TRAVELERS COMMERCIAL CASUALTY	6	2	33%	6	6	100%	
CA343 TRAVELERS INDEMNITY COMPANY	1	0	0%	No Filings	No Filings	No Filings	;
CA346 TRAVELERS INDEMNITY COMPANY OF AMERICA	1	1	100%	No Filings	No Filings	No Filings	3
CA345 TRAVELERS PROPERTY CASUALTY INSURANCE	3	2	67%	1	0	0%	
Total	58	27	47%	30	25	83%	_
TRAVELERS INSURANCE TPA Administered Claims							
CA012 ALTERNATIVE SERVICE CONCEPTS LLC	3	2	67%	3	3	100%	
CA190 GALLAGHER BASSETT SERVICES	1	1	100%	1	1	100%	
CA300 SEDGWICK CLAIMS MANAGEMENT SERVICES	2	2	100%	No Filings	No Filings	No Filings	ٔ
CA340 YORK RISK SERVICES	No Filings	No Filings	No Filings	1	1	100%	
TPA Total		5	83% 🔻	5	5	100%	<b>A</b>
TRAVELERS INSURANCE Group Total	64	32	50% ▼	35	30	86%	•
VANLINER INSURANCE CA379 VANLINER INSURANCE	FROIs Filed	Timely FROIs	Compliance 0%	Payments Made No Filings	Timely Payments No Filings	Compliar No Filings	
Total	1	0	0% ▼	No Filings	No Filings	No Filings	3
VANLINER INSURANCE Group Total	1	0	0% 🔻	No Filings	No Filings	No Filings	3
XL INSURANCE	FROIs Filed	Timely FROIs	Compliance	Payments Made	Timely Payments	Compliar	nce
CA317 T.H.E. INSURANCE	1	1	100%	1	1	100%	
CA384 XL INSURANCE	*	*	*	*	*	*	
Total	1	1	100%	1	1	100%	<b>A</b>
XL INSURANCE TPA Administered Claims							
CA040 BROADSPIRE SERVICES	1	1	100%	1	1	100%	
CA116 CORVEL ENTERPRISE COMP	1	0	0%	2	0	0%	
	2	0	0%	2	0	0%	
CA117 COTTINGHAM & BUTLER CLAIMS SERVICES		U					
CA117 COTTINGHAM & BUTLER CLAIMS SERVICES CA160 ESIS	*	*	*	*	*	*	
	* 12	10	* 83%	* 8	*	* 75%	
CA160 ESIS	*	*		* 8 2	* 6 2		
CA160 ESIS CA190 GALLAGHER BASSETT SERVICES	* 12	10	83%		•	75%	•

<sup>▲</sup> Indicates benchmark met or exceeded

<sup>▼</sup> Indicates benchmark not met

Insurance Company	Total Lost Time FROIs Filed	Lost Time FROIs Filed Timely	Compliance Percentage	Total Initial Indemnity Payments Made	Initial Indemnity Payments Made Timely	Compliance Percentage	
YORK RISK SERVICES	FROIs Filed	Timely FROIs	Compliance	Payments Made	Timely Payments	Compliance	е
CA340 YORK RISK SERVICES	5	3	60%	6	4	67%	
Total	5	3	60% ▼	6	4	67%	▼
YORK RISK SERVICES Group Total	5	3	60% ▼	6	4	67%	▼
ZURICH INSURANCE	FROIs Filed	Timely FROIs	Compliance	Payments Made	Timely Payments	Compliance	е
CA022 AMERICAN ZURICH	12	8	67%	4	4	100%	
CA400 ZURICH AMERICAN INSURANCE	7	2	29%	4	1	25%	
CA404 ZURICH AMERICAN INSURANCE COMPANY OF ILLINOIS	2	2	100%	No Filings	No Filings	No Filings	
Total	21	12	57% ▼	8	5	63%	▼
ZURICH INSURANCE TPA Administered Claims							
CA040 BROADSPIRE SERVICES	2	0	0%	No Filings	No Filings	No Filings	
CA070 CANNON COCHRAN MANAGEMENT SERVICES	1	1	100%	1	1	100%	
CA116 CORVEL ENTERPRISE COMP	2	0	0%	No Filings	No Filings	No Filings	
CA160 ESIS	2	1	50%	1	1	100%	
CA190 GALLAGHER BASSETT SERVICES	9	7	78%	5	4	80%	
CA300 SEDGWICK CLAIMS MANAGEMENT SERVICES	11	9	82%	2	2	100%	
TPA Total	27	18	67% ▼	9	8	89%	<b>A</b>
ZURICH INSURANCE Group Total	48	30	63%	17	13	76%	▼

# Appendix B

Insurance Group Compliance
Initial MOP and Initial Indemnity NOC Filings
Third Quarter 2019
7/1/2019-9/30/2019

Initial MOP and Initial Indemnity NOC Filings
Third Quarter
7/1/2019 - 9/30/2019

Insurance Company	Total Initial MOPs Filed	Initial MOPs Filed Timely	Compliance Percentage	Total Initial Indemnity NOCs Filed	Initial Indemnity NOCs Filed Timely	Compliance Percentage	-
ACADIA INSURANCE	MOPs Filed	Timely MOPs	Compliance	NOCs Filed	Timely NOCs	Compliance	е
CA010 ACADIA INSURANCE	12	12	100%	9	9	100%	
Total	12	12	100%	9	9	100%	
ACADIA INSURANCE Group Total	12	12	100%	9	9	100%	<b>A</b>
ACCIDENT FUND INSURANCE	MOPs Filed	Timely MOPs	Compliance	NOCs Filed	Timely NOCs	Compliance	е
ACCIDENT FUND INSURANCE	*	*	*	*	*	*	
Total	*	*	*	*	*	*	
ACCIDENT FUND INSURANCE TPA Administered Claims CA070 CANNON COCHRAN MANAGEMENT SERVICES	*	*	*	*	*	*	
CA190 GALLAGHER BASSETT SERVICES	1	0	0%	No Filings	No Filings	No Filings	
TPA Total	1	0	0% 🔻	No Filings	No Filings	No Filings	
ACCIDENT FUND INSURANCE Group Total	1	0	0% 🔻	No Filings	No Filings	No Filings	
AIG INSURANCE	MOPs Filed	Timely MOPs	Compliance	NOCs Filed	Timely NOCs	Compliance	е
CA015 AIG CLAIMS, INC	1	1	100%	3	3	100%	
Total	1	1	100%	3	3	100%	
AIG INSURANCE TPA Administered Claims							
CA040 BROADSPIRE SERVICES	3	3	100%	3	2	67%	
CA160 ESIS	10	8	80%	3	2	67%	
CA190 GALLAGHER BASSETT SERVICES	7	6	86%	12	10	83%	
CA204 HELMSMAN MANAGEMENT SERVICES	1	1	100%	No Filings	No Filings	No Filings	
CA300 SEDGWICK CLAIMS MANAGEMENT SERVICES	4	4	100%	11	11	100%	
TPA Total	25	22	88%	29	25	86%	•
AIG INSURANCE Group Total	26	23	88%	32	28	88%	•
AIM MUTUAL	MOPs Filed	Timely MOPs	Compliance	NOCs Filed	Timely NOCs	Compliance	е
CA472 AIM MUTUAL INSURANCE	No Filings	No Filings	No Filings	No Filings	No Filings	No Filings	
Total	No Filings	No Filings	No Filings	No Filings	No Filings	No Filings	
AIM MUTUAL Group Total	No Filings	No Filings	No Filings	No Filings	No Filings	No Filings	
ALTERNATIVE SERVICE CONCEPTS LLC	MOPs Filed	Timely MOPs	Compliance	NOCs Filed	Timely NOCs	Compliance	е
CA012 ALTERNATIVE SERVICE CONCEPTS LLC	3	0	0%	No Filings	No Filings	No Filings	
Total	3	0	0%	No Filings	No Filings	No Filings	
ALTERNATIVE SERVICE CONCEPTS LLC Group Total	3	0	0% 🔻	No Filings	No Filings	No Filings	
AMTRUST INSURANCE	MOPs Filed	Timely MOPs	Compliance	NOCs Filed	Timely NOCs	Compliance	е
CA342 TECHNOLOGY INSURANCE	1	1	100%	No Filings	No Filings	No Filings	
CA381 WESCO INSURANCE	2	0	0%	2	2	100%	
Total	3	1	33% ▼	2	2	100%	•
AMTRUST INSURANCE Group Total	3	1	33%	2	2	100%	$\blacktriangle$

Maine Workers' Compensation Board

Initial MOP Filing Benchmark: 85% Initial Indemnity NOC Benchmark: 90%

<sup>▲</sup> Indicates benchmark met or exceeded

<sup>▼</sup> Indicates benchmark not met

Insurance Company	Total Initial MOPs Filed	Initial MOPs Filed Timely	Compliance Percentage	Total Initial Indemnity NOCs Filed	Initial Indemnity NOCs Filed Timely	Compliance Percentage
ARCH INSURANCE ARCH INSURANCE	MOPs Filed	Timely MOPs	Compliance	NOCs Filed	Timely NOCs	Compliance
Total	*	*	*	*	*	*
ARCH INSURANCE TPA Administered Claims						
CA040 BROADSPIRE SERVICES	2	2	100%	No Filings	No Filings	No Filings
CA116 CORVEL ENTERPRISE COMP	1	0	0%	No Filings	No Filings	No Filings
CA117 COTTINGHAM & BUTLER CLAIMS SERVICES	4	2	50%	1	1	100%
CA160 ESIS	*	*	*	*	*	*
CA190 GALLAGHER BASSETT SERVICES	1	1	100%	2	2	100%
CA300 SEDGWICK CLAIMS MANAGEMENT SERVICES	No Filings	No Filings	No Filings	1	0	0%
CA340 YORK RISK SERVICES	1	1	100%	No Filings	No Filings	No Filings
TPA Total	9	6	67%	4	3	75% ▼
ARCH INSURANCE Group Total	9	6	67%	4	3	<b>75%</b> ▼
ARROW MUTUAL INSURANCE	MOPs Filed	Timely MOPs	Compliance	NOCs Filed	Timely NOCs	Compliance
CA024 ARROW MUTUAL INSURANCE	No Filings	No Filings	No Filings	No Filings	No Filings	No Filings
Total	No Filings	No Filings	No Filings	No Filings	No Filings	No Filings
ARROW MUTUAL INSURANCE Group Total	No Filings	No Filings	No Filings	No Filings	No Filings	No Filings
BATH IRON WORKS	MOPs Filed	Timely MOPs	Compliance	NOCs Filed	Timely NOCs	Compliance
CA036 BATH IRON WORKS	16	15	94%	2	2	100%
Total	16	15	94%	2	2	100%
BATH IRON WORKS Group Total	16	15	94%	2	2	100% 🔺
BERKSHIRE HATHAWAY INSURANCE	MOPs Filed	Timely MOPs	Compliance	NOCs Filed	Timely NOCs	Compliance
CA114 BERKSHIRE HATHAWAY HOMESTATE INSURANCE	1	0	0%	No Filings	No Filings	No Filings
CA293 REDWOOD FIRE AND CASUALTY INSURANCE	1	0	0%	No Filings	No Filings	No Filings
Total	2	0	0%	No Filings	No Filings	No Filings
BERKSHIRE HATHAWAY INSURANCE TPA Administered Claims						
CA160 ESIS	No Filings	No Filings	No Filings	No Filings	No Filings	No Filings
TPA Total	No Filings	No Filings	No Filings	No Filings	No Filings	No Filings
BERKSHIRE HATHAWAY INSURANCE Group Total	2	0	0%	No Filings	No Filings	No Filings
BROADSPIRE SERVICES	MOPs Filed	Timely MOPs	Compliance	NOCs Filed	Timely NOCs	Compliance
CA040 BROADSPIRE SERVICES	8	7	88%	6	5	83%
Total	8	7	88%	6	5	83% 🔻
BROADSPIRE SERVICES Group Total	8	7	88%	6	5	83% ▼

<sup>▲</sup> Indicates benchmark met or exceeded

<sup>▼</sup> Indicates benchmark not met

Initial MOP and Initial Indemnity NOC Filings
Third Quarter
7/1/2019 - 9/30/2019

Insurance Company	Total Initial MOPs Filed	Initial MOPs Filed Timely	Compliance Percentage	Total Initial Indemnity NOCs Filed	Initial Indemnity NOCs Filed Timely	Compliance Percentage
BROTHERHOOD MUTUAL INSURANCE COMPANY CA043 BROTHERHOOD MUTUAL INSURANCE COMPANY	MOPs Filed	Timely MOPs	Compliance 100%	NOCs Filed No Filings	Timely NOCs No Filings	Compliance No Filings
Total	1	1	100%	No Filings	No Filings	No Filings
BROTHERHOOD MUTUAL INSURANCE COMPANY Group Total	1	1	100%	No Filings	No Filings	No Filings
CANNON COCHRAN MANAGEMENT SERVICES CA070 CANNON COCHRAN MANAGEMENT SERVICES	MOPs Filed 13	Timely MOPs	Compliance 85%	NOCs Filed 19	Timely NOCs	Compliance 95%
Total	13	11	85%	19	18	95%
CANNON COCHRAN MANAGEMENT SERVICES Group Total	13	11	85%	19	18	95%
CHEROKEE INSURANCE CA044 CHEROKEE INSURANCE	MOPs Filed No Filings	Timely MOPs No Filings	Compliance No Filings	NOCs Filed No Filings	Timely NOCs No Filings	Compliance No Filings
Total	No Filings	No Filings	No Filings	No Filings	No Filings	No Filings
CHEROKEE INSURANCE Group Total	No Filings	No Filings	No Filings	No Filings	No Filings	No Filings
CHESTERFIELD SERVICES CA080 CHESTERFIELD SERVICES	MOPs Filed	Timely MOPs	Compliance 100%	NOCs Filed No Filings	Timely NOCs No Filings	Compliance No Filings
Total	1	1	100%	No Filings	No Filings	No Filings
CHESTERFIELD SERVICES Group Total	1	1	100%	No Filings	No Filings	No Filings
CHUBB INSURANCE	MOPs Filed	Timely MOPs	Compliance	NOCs Filed	Timely NOCs	Compliance
ACE AMERICAN INSURANCE COMPANY	*	*	*	*	*	*
ACE INSURANCE	*	*	*	*	*	*
CHUBB INSURANCE	*	*	*	*	*	*
FEDERAL INSURANCE	*	*	*	*	*	*
INDEMNITY INS CO OF NORTH AMERICA PACIFIC INDEMNITY CO	*	*	*	*	*	*
Total	*	*	*	*	*	*
CHUBB INSURANCE TPA Administered Claims						
CA040 BROADSPIRE SERVICES	1	1	100%	1	1	100%
CA070 CANNON COCHRAN MANAGEMENT SERVICES	1	1	100%	2	2	100%
CA110 CONSTITUTION STATE SERVICES	3	2	67%	4	3	75%
CA116 CORVEL ENTERPRISE COMP	2	1	50%	2	1	50%
CA160 ESIS	7	4	57%	3	3	100%
CA190 GALLAGHER BASSETT SERVICES	7	5	71%	4	3	75%
CA204 HELMSMAN MANAGEMENT SERVICES	*	*	*	*	*	*
CA300 SEDGWICK CLAIMS MANAGEMENT SERVICES	21	20	95%	15	15	100%
CA340 YORK RISK SERVICES	2	2	100%	No Filings	No Filings	No Filings
TPA Total	44	36	82%	31	28	90%
CHUBB INSURANCE Group Total	44	36	82%	31	28	90%

Maine Workers' Compensation Board

Initial MOP Filing Benchmark: 85% Initial Indemnity NOC Benchmark: 90%

<sup>▲</sup> Indicates benchmark met or exceeded

<sup>▼</sup> Indicates benchmark not met

Initial MOP and Initial Indemnity NOC Filings
Third Quarter
7/1/2019 - 9/30/2019

Insurance Company	Total Initial MOPs Filed	Initial MOPs Filed Timely	Compliance Percentage	Total Initial Indemnity NOCs Filed	Initial Indemnity NOCs Filed Timely	Compliance Percentage
CIANBRO CORPORATION	MOPs Filed	Timely MOPs	Compliance	NOCs Filed	Timely NOCs	Compliance
CA085 CIANBRO CORPORATION	*	*	*	*	*	*
Total			î			
CIANBRO CORPORATION Group Total	*	*	*	*	*	*
CLAIMS MANAGEMENT (WALMART)	MOPs Filed	Timely MOPs	Compliance	NOCs Filed	Timely NOCs	Compliance
CA100 CLAIMS MANAGEMENT (WALMART)	7	5	71%	21	19	90%
Total	7	5	71%	21	19	90%
CLAIMS MANAGEMENT (WALMART) Group Total	7	5	71%	21	19	90%
CNA INSURANCE CA017 AMERICAN CASUALTY COMPANY OF READING PA CA050 CONTINENTAL CASUALTY	MOPs Filed 1	Timely MOPs 1 0	Compliance 100% 0%	NOCs Filed No Filings No Filings	<b>Timely NOCs</b> No Filings No Filings	Compliance No Filings No Filings
CA271 NATIONAL FIRE INSURANCE	1	0	0%	No Filings	No Filings	No Filings
CA329 VALLEY FORGE INSURANCE COMPANY	No Filings	No Filings	No Filings	No Filings	No Filings	No Filings
Total	3	1	33% ▼	No Filings	No Filings	No Filings
CNA INSURANCE Group Total	3	1	33% ▼	No Filings	No Filings	No Filings
CONSTITUTION STATE SERVICES CA110 CONSTITUTION STATE SERVICES	MOPs Filed	Timely MOPs	Compliance 67%	NOCs Filed	Timely NOCs	Compliance 75%
Total	3	2	67%	4	3	75%
CONSTITUTION STATE SERVICES Group Total	3	2	67%	4	3	75%
CORVEL ENTERPRISE COMP CA116 CORVEL ENTERPRISE COMP	MOPs Filed 5	Timely MOPs	Compliance 20%	NOCs Filed	Timely NOCs	Compliance
Total	5	1	20%	3	1	33%
CORVEL ENTERPRISE COMP Group Total	5	1	20%	3	1	33%
COTTINGHAM & BUTLER CLAIMS SERVICES CA117 COTTINGHAM & BUTLER CLAIMS SERVICES	MOPs Filed 6	Timely MOPs	Compliance 33%	NOCs Filed	Timely NOCs	Compliance
Total	6	2	33% ▼	1	1	100%
COTTINGHAM & BUTLER CLAIMS SERVICES Group Total	6	2	33% 🔻	1	1	100%
CROSS INSURANCE CA093 CROSS INSURANCE	MOPs Filed 34	Timely MOPs 32	Compliance 94%	NOCs Filed 76	Timely NOCs 75	Compliance
Total	34	32	94%	76	75	99%
CROSS INSURANCE Group Total	34	32	94%	76	75	99%
EASTERN ALLIANCE INSURANCE CA141 EASTERN ALLIANCE INSURANCE	MOPs Filed 26	Timely MOPs	Compliance 92%	NOCs Filed	Timely NOCs	Compliance
Total		24	92%	6	6	100%
EASTERN ALLIANCE INSURANCE Group Total	26	24	92%	6	6	100%

Maine Workers' Compensation Board

Initial MOP Filing Benchmark: 85% Initial Indemnity NOC Benchmark: 90% ▲ Indicates benchmark met or exceeded

▼ Indicates benchmark not met

Initial MOP and Initial Indemnity NOC Filings
Third Quarter
7/1/2019 - 9/30/2019

Insurance Company	Total Initial MOPs Filed	Initial MOPs Filed Timely	Compliance Percentage	Total Initial Indemnity NOCs Filed	Initial Indemnity NOCs Filed Timely	Compliance Percentage
ELECTRIC INSURANCE	MOPs Filed	Timely MOPs	Compliance	NOCs Filed	Timely NOCs	Compliance
CA150 ELECTRIC INSURANCE	*	*	*	*	*	*
Total	*	*	*	*	*	*
ELECTRIC INSURANCE TPA Administered Claims CA300 SEDGWICK CLAIMS MANAGEMENT SERVICES	No Filings	No Filings	No Filings	1	1	100%
TPA Total	No Filings	No Filings	No Filings	1	1	100%
ELECTRIC INSURANCE Group Total	No Filings	No Filings	No Filings	1	1	100% 🔺
EMPLOYERS HOLDING INSURANCE	MOPs Filed	Timely MOPs	Compliance	NOCs Filed	Timely NOCs	Compliance
36870 EMPLOYERS ASSURANCE COMPANY	*	*	*	*	*	*
41394 EMPLOYERS COMPENSATION INSURANCE	*	*	*	*	*	*
30317 EMPLOYERS PREFERRED INSURANCE	*	*	*	*	*	*
Total	*	*	*	*	*	*
EMPLOYERS HOLDING INSURANCE TPA Administered Claims						
CA040 BROADSPIRE SERVICES	1	1	100%	No Filings	No Filings	No Filings
TPA Total	1	1	100%	No Filings	No Filings	No Filings
EMPLOYERS HOLDING INSURANCE Group Total	1	1	100%	No Filings	No Filings	No Filings
ESIS	MOPs Filed	Timely MOPs	Compliance	NOCs Filed	Timely NOCs	Compliance
CA160 ESIS	20	13	65%	8	7	88%
Total	20	13	65% ▼	8	7	88% 🔻
ESIS Group Total	20	13	65%	8	7	88% ▼
EVEREST REINS HOLDINGS GROUP EVEREST REINS HOLDINGS	MOPs Filed	Timely MOPs	Compliance	NOCs Filed	Timely NOCs	Compliance *
Total	*	*	*	*	*	*
EVEREST REINS HOLDINGS GROUP TPA Administered Claims						
CA040 BROADSPIRE SERVICES	No Filings	No Filings	No Filings	No Filings	No Filings	No Filings
CA190 GALLAGHER BASSETT SERVICES	No Filings	No Filings	No Filings	No Filings	No Filings	No Filings
CA300 SEDGWICK CLAIMS MANAGEMENT SERVICES	1	0	0%	No Filings	No Filings	No Filings
TPA Total	1	0	0%	No Filings	No Filings	No Filings
EVEREST REINS HOLDINGS GROUP Group Total	1	0	0% 🔻	No Filings	No Filings	No Filings
FAIRFAX FINANCIAL GROUP	MOPs Filed	Timely MOPs	Compliance	NOCs Filed	Timely NOCs	Compliance
CA257 NORTH RIVER INSURANCE	*	*	*	*	*	*
CA375 UNITED STATES FIRE INSURANCE	No Filings	No Filings	No Filings	No Filings	No Filings	No Filings
Total	No Filings	No Filings	No Filings	No Filings	No Filings	No Filings
FAIRFAX FINANCIAL GROUP TPA Administered Claims						1000
CA040 BROADSPIRE SERVICES	No Filings	No Filings	No Filings	1	1	100%
TPA Total	No Filings	No Filings	No Filings	1	1	100%
FAIRFAX FINANCIAL GROUP Group Total	No Filings	No Filings	No Filings	1	1	100% 🔺

Maine Workers' Compensation Board

Initial MOP Filing Benchmark: 85% Initial Indemnity NOC Benchmark: 90% ▼ Indicates benchmark not met

▲ Indicates benchmark met or exceeded

Insurance Company	Total Initial MOPs Filed	Initial MOPs Filed Timely	Compliance Percentage	Total Initial Indemnity NOCs Filed	Initial Indemnity NOCs Filed Timely	Compliano Percentaç	
FEDERATED MUTUAL INSURANCE	MOPs Filed	Timely MOPs	Compliance	NOCs Filed	Timely NOCs	Complian	се
CA091 FEDERATED MUTUAL INSURANCE	2	1	50%	3	3	100%	
CA092 FEDERATED SERVICE INSURANCE	*	*	*	*	*	*	
Total	2	1	50% ▼	3	3	100%	<b>A</b>
FEDERATED MUTUAL INSURANCE Group Total	2	1	50%	3	3	100%	<b>A</b>
FUTURECOMP	MOPs Filed	Timely MOPs	Compliance	NOCs Filed	Timely NOCs	Complian	се
CA175 FUTURECOMP	7	7	100%	10	9	90%	
Total	7	7	100%	10	9	90%	<b>A</b>
FUTURECOMP Group Total	7	7	100%	10	9	90%	<b>A</b>
GALLAGHER BASSETT SERVICES	MOPs Filed	Timely MOPs	Compliance	NOCs Filed	Timely NOCs	Complian	се
CA190 GALLAGHER BASSETT SERVICES	43	34	79%	25	21	84%	
Total	43	34	79% ▼	25	21	84%	▼
GALLAGHER BASSETT SERVICES Group Total	43	34	79% ▼	25	21	84%	•
GREAT FALLS INSURANCE GREAT FALLS INSURANCE	MOPs Filed	Timely MOPs	Compliance *	NOCs Filed	Timely NOCs	Complian	ice
Total	*	*	*	*	*	*	
GREAT FALLS INSURANCE TPA Administered Claims							
CA070 CANNON COCHRAN MANAGEMENT SERVICES	No Filings	No Filings	No Filings	1	1	100%	
TPA Tota	No Filings	No Filings	No Filings	1	1	100%	<b>A</b>
GREAT FALLS INSURANCE Group Total	No Filings	No Filings	No Filings	1	1	100%	<b>A</b>
GUARD INSURANCE	MOPs Filed	Timely MOPs	Compliance	NOCs Filed	Timely NOCs	Complian	ice
CA019 AMGUARD INSURANCE	2	1	50%	1	0	0%	
CA140 EASTGUARD INSURANCE	No Filings	No Filings	No Filings	No Filings	No Filings	No Filings	
CA272 NORGUARD INSURANCE	1	0	0%	No Filings	No Filings	No Filings	
Total	3	1	33% ▼	1	0	0%	▼
GUARD INSURANCE Group Total	3	1	33% ▼	1	0	0%	•
HANNAFORD BROTHERS CA201 HANNAFORD BROTHERS	MOPs Filed 17	Timely MOPs	Compliance 35%	NOCs Filed	Timely NOCs	Complian 64%	ice
Total	17	6	35% ▼	14	9	64%	▼

<sup>▲</sup> Indicates benchmark met or exceeded

<sup>▼</sup> Indicates benchmark not met

Insurance Company	Total Initial MOPs Filed	Initial MOPs Filed Timely	Compliance Percentage	Total Initial Indemnity NOCs Filed	Initial Indemnity NOCs Filed Timely	Compliance Percentage
HANOVER INSURANCE	MOPs Filed	Timely MOPs	Compliance	NOCs Filed	Timely NOCs	Compliance
CA430 ALLMERICA FINANCIAL ALLIANCE	1	1	100%	No Filings	No Filings	No Filings
CA428 ALLMERICA FINANCIAL BENEFIT INSURANCE	2	1	50%	No Filings	No Filings	No Filings
CA048 CITIZENS INSURANCE COMPANY OF AMERICA	No Filings	No Filings	No Filings	No Filings	No Filings	No Filings
CA429 HANOVER AMERICAN INSURANCE	No Filings	No Filings	No Filings	No Filings	No Filings	No Filings
CA202 HANOVER INSURANCE	1	1	100%	No Filings	No Filings	No Filings
CA228 MASSACHUSETTS BAY INSURANCE	1	0	0%	No Filings	No Filings	No Filings
Total	5	3	60%	No Filings	No Filings	No Filings
HANOVER INSURANCE Group Total	5	3	60% ▼	No Filings	No Filings	No Filings
HARTFORD INSURANCE	MOPs Filed	Timely MOPs	Compliance	NOCs Filed	Timely NOCs	Compliance
CA188 HARTFORD ACCIDENT & INDEMNITY	No Filings	No Filings	No Filings	2	2	100%
CA185 HARTFORD CASUALTY INSURANCE	1	1	100%	No Filings	No Filings	No Filings
CA203 HARTFORD FIRE INSURANCE	1	1	100%	2	2	100%
CA186 HARTFORD INSURANCE COMPANY OF THE MIDWEST	2	2	100%	1	1	100%
CA187 HARTFORD UNDERWRITERS INSURANCE	2	2	100%	1	1	100%
CA288 PROPERTY & CASUALTY INSURANCE COMPANY OF HARTFORD	6	4	67%	3	3	100%
CA296 SENTINEL INSURANCE	No Filings	No Filings	No Filings	No Filings	No Filings	No Filings
CA319 TRUMBULL INSURANCE	3	2	67%	4	3	75%
CA321 TWIN CITY FIRE INSURANCE	No Filings	No Filings	No Filings	No Filings	No Filings	No Filings
Total	15	12	80%	13	12	92%
HARTFORD INSURANCE TPA Administered Claims						
CA070 CANNON COCHRAN MANAGEMENT SERVICES	No Filings	No Filings	No Filings	3	3	100%
CA116 CORVEL ENTERPRISE COMP	No Filings	No Filings	No Filings	No Filings	No Filings	No Filings
CA300 SEDGWICK CLAIMS MANAGEMENT SERVICES	2	2	100%	3	2	67%
TPA Total	2	2	100%	6	5	83%
HARTFORD INSURANCE Group Total	17	14	82%	19	17	89%
HELMSMAN MANAGEMENT SERVICES CA204 HELMSMAN MANAGEMENT SERVICES	MOPs Filed	Timely MOPs 2	Compliance 100%	NOCs Filed No Filings	Timely NOCs No Filings	Compliance No Filings
Total	2	2	100%	No Filings	No Filings	No Filings
HELMSMAN MANAGEMENT SERVICES Group Total	2	2	100%	No Filings	No Filings	No Filings

<sup>▲</sup> Indicates benchmark met or exceeded

<sup>▼</sup> Indicates benchmark not met

Insurance Company	Total Initial MOPs Filed	Initial MOPs Filed Timely	Compliance Percentage	Total Initial Indemnity NOCs Filed	Initial Indemnity NOCs Filed Timely	Complianc Percentag	
LIBERTY MUTUAL INSURANCE	MOPs Filed	Timely MOPs	Compliance	NOCs Filed	Timely NOCs	Compliano	се
CA003 AMERICAN FIRE & CASUALTY INSURANCE	1	1	100%	1	0	0%	
CA380 EMPLOYERS INSURANCE OF WAUSAU	2	2	100%	No Filings	No Filings	No Filings	
CA210 LIBERTY MUTUAL INSURANCE	22	17	77%	17	15	88%	
CA406 OHIO CASUALTY INSURANCE	No Filings	No Filings	No Filings	1	1	100%	
CA407 OHIO SECURITY INSURANCE	6	5	83%	3	3	100%	
CA408 WEST AMERICAN INSURANCE	1	1	100%	No Filings	No Filings	No Filings	
Total	32	26	81% 🔻	22	19	86%	•
LIBERTY MUTUAL INSURANCE Group Total	32	26	81%	22	19	86%	•
MAINE AUTOMOBILE DEALERS ASSOCIATION	MOPs Filed	Timely MOPs	Compliance	NOCs Filed	Timely NOCs	Compliano	се
CA220 MAINE AUTOMOBILE DEALERS ASSOCIATION	9	4	44%	1	1	100%	
Total	9	4	44%	1	1	100%	<b>A</b>
MAINE AUTOMOBILE DEALERS ASSOCIATION Group Total	9	4	44%	1	1	100%	•
MAINE EMPLOYERS' MUTUAL INSURANCE CA260 MAINE EMPLOYERS' MUTUAL INSURANCE	MOPs Filed 333	Timely MOPs 284	Compliance 85%	NOCs Filed 271	Timely NOCs 256	Compliano	се
Total  MAINE EMPLOYERS' MUTUAL INSURANCE TPA Administered Claims CA070 CANNON COCHRAN MANAGEMENT SERVICES  TPA Total	No Filings No Filings	No Filings	No Filings  No Filings	No Filings No Filings	256  No Filings  No Filings	94%  No Filings  No Filings	•
MAINE EMPLOYERS' MUTUAL INSURANCE Group Total	333	284	85%	271	256	94%	lack
MAINE HEALTHCARE ASSOCIATION CA234 MAINE HEALTHCARE ASSOCIATION	MOPs Filed	Timely MOPs	Compliance 100%	NOCs Filed	Timely NOCs	Compliano 100%	
Total	3	3	100%	6	6	100%	•
MAINE HEALTHCARE ASSOCIATION Group Total	3	3	100%	6	6	100%	<b>A</b>
MAINE MOTOR TRANSPORT ASSOCIATION	MOPs Filed	Timely MOPs	Compliance	NOCs Filed	Timely NOCs	Compliano	се
CA230 MAINE MOTOR TRANSPORT ASSOCIATION	12	12	100%	5	5	100%	
Total	12	12	100%	5	5	100%	<b>A</b>
MAINE MOTOR TRANSPORT ASSOCIATION Group Total	12	12	100% 🔺	5	5	100%	<b>A</b>
MAINE MUNICIPAL ASSOCIATION CA225 MAINE MUNICIPAL ASSOCIATION	MOPs Filed 43	Timely MOPs 42	Compliance 98%	NOCs Filed 50	Timely NOCs 50	Compliano	се
Total	43	42	98%	50	50	100%	•

<sup>▲</sup> Indicates benchmark met or exceeded

<sup>▼</sup> Indicates benchmark not met

Initial MOP and Initial Indemnity NOC Filings
Third Quarter
7/1/2019 - 9/30/2019

Insurance Company	Total Initial MOPs Filed	Initial MOPs Filed Timely	Compliance Percentage	Total Initial Indemnity NOCs Filed	Initial Indemnity NOCs Filed Timely	Compliance Percentage
MAINE SCHOOL MANAGEMENT ASSOCIATION CA250 MAINE SCHOOL MANAGEMENT ASSOCIATION	MOPs Filed 9	Timely MOPs 9	Compliance 100%	NOCs Filed	Timely NOCs	Compliance 100%
Total	9	9	100%	3	3	100%
MAINE SCHOOL MANAGEMENT ASSOCIATION Group Total	9	9	100% 🔺	3	3	100%
NATIONWIDE INSURANCE CA291 NATIONWIDE AGRIBUSINESS INSURANCE	MOPs Filed	Timely MOPs	Compliance 0%	NOCs Filed No Filings	Timely NOCs No Filings	Compliance No Filings
Total	1	0	0% ▼	No Filings	No Filings	No Filings
NATIONWIDE INSURANCE Group Total	1	0	0% ▼	No Filings	No Filings	No Filings
NEXT LEVEL ADMINISTRATORS LLC CA433 NEXT LEVEL ADMINISTRATORS LL Total	MOPs Filed No Filings	Timely MOPs No Filings	Compliance No Filings	NOCs Filed No Filings	Timely NOCs No Filings	Compliance No Filings No Filings
	No Filings	No Filings	No Filings	No Filings	No Filings	
NEXT LEVEL ADMINISTRATORS LLC Group Total	No Filings	No Filings	No Filings	No Filings	No Filings	No Filings
NGM INSURANCE CA265 NGM INSURANCE	MOPs Filed No Filings	Timely MOPs No Filings	Compliance No Filings	NOCs Filed	Timely NOCs	Compliance 100%
Total	No Filings	No Filings	No Filings	1	1	100%
NGM INSURANCE Group Total	No Filings	No Filings	No Filings	1	1	100%
OLD REPUBLIC INSURANCE OLD REPUBLIC GENERAL INSURANCE CORP. OLD REPUBLIC INSURANCE	MOPs Filed	Timely MOPs  * *	Compliance  * *	NOCs Filed  * *	Timely NOCs	Compliance *
Total	*	*	*	*	*	*
OLD REPUBLIC INSURANCE TPA Administered Claims CA070 CANNON COCHRAN MANAGEMENT SERVICES CA160 ESIS CA190 GALLAGHER BASSETT SERVICES CA300 SEDGWICK CLAIMS MANAGEMENT SERVICES	3 1 3 2	3 0 3 2	100% 0% 100% 100%	1 No Filings 2 1	1 No Filings 1 1	100% No Filings 50% 100%
TPA Total	9	8	89% 🔺	4	3	75%
OLD REPUBLIC INSURANCE Group Total	9	8	89%	4	3	75%
PENNSYLVANIA MFG ASSN  MANUFACTURERS ALLIANCE INSURANCE	MOPs Filed	Timely MOPs	Compliance	NOCs Filed	Timely NOCs	Compliance
PENNSYLVANIA MFG ASSN	*	*	*	*	*	*
PENNSYLVANIA MFG INDEMNITY CO  Total	*	*	*	*	*	*
PENNSYLVANIA MFG ASSN TPA Administered Claims CA190 GALLAGHER BASSETT SERVICES	3	3	100%	1	1	100%
TPA Total	3	3	100%	1	1	100%
TI A Total			100 /0 —	•	•	100/0

Maine Workers' Compensation Board

Initial MOP Filing Benchmark: 85% Initial Indemnity NOC Benchmark: 90% ▲ Indicates benchmark met or exceeded

▼ Indicates benchmark not met

Initial MOP and Initial Indemnity NOC Filings
Third Quarter
7/1/2019 - 9/30/2019

Insurance Company	Total Initial MOPs Filed	Initial MOPs Filed Timely	Compliance Percentage	Total Initial Indemnity NOCs Filed	Initial Indemnity NOCs Filed Timely	Complia Percenta	
PROTECTIVE INSURANCE	MOPs Filed	Timely MOPs	Compliance	NOCs Filed	Timely NOCs	Complia	nce
CA277 PROTECTIVE INSURANCE	*	*	*	*	*	*	
Total	*	*	*	*	*	*	
PROTECTIVE INSURANCE TPA Administered Claims CA340 YORK RISK SERVICES	0	1	50%	No Filippo	No Filippo	No Filipa	
TPA Total	2 <b>2</b>	1	50% <b>50</b> % ▼	No Filings No Filings	No Filings No Filings	No Filings No Filing	
PROTECTIVE INSURANCE Group Total	2	1	50% <b>v</b>			No Filing	
PROTECTIVE INSURANCE Group Total	2	•	JU /6	No Filings	No Filings	No Filing	S
QBE INSURANCE GROUP	MOPs Filed	Timely MOPs	Compliance	NOCs Filed	Timely NOCs	Complia	nce
QBE INSURANCE GROUP	*	*	*	*	*	*	
Total	,	•	•	•	•	•	
QBE INSURANCE GROUP TPA Administered Claims CA300 SEDGWICK CLAIMS MANAGEMENT SERVICES	1	4	100%	4	4	100%	
TPA Total	1	1	100%	4	4	100%	
	1	1	100%	4	4	100%	
QBE INSURANCE GROUP Group Total		·		4	4	100%	
SAFETY NATIONAL CASUALTY CORP SAFETY NATIONAL CASUALTY CORP	MOPs Filed	Timely MOPs	Compliance	NOCs Filed	Timely NOCs	Complia	nce
Total	*	*	*	*	*	*	
SAFETY NATIONAL CASUALTY CORP TPA Administered Claims							
CA040 BROADSPIRE SERVICES	No Filings	No Filings	No Filings	No Filings	No Filings	No Filings	s
CA070 CANNON COCHRAN MANAGEMENT SERVICES	2	1	50%	1	1	100%	
CA116 CORVEL ENTERPRISE COMP	No Filings	No Filings	No Filings	1	0	0%	
CA160 ESIS	No Filings	No Filings	No Filings	2	2	100%	
CA190 GALLAGHER BASSETT SERVICES	1	1	100%	1	1	100%	
CA300 SEDGWICK CLAIMS MANAGEMENT SERVICES	4	4	100%	1	1	100%	
TPA Total	7	6	86%	6	5	83%	•
SAFETY NATIONAL CASUALTY CORP Group Total	7	6	86%	6	5	83%	•
SEDGWICK CLAIMS MANAGEMENT SERVICES	MOPs Filed	Timely MOPs	Compliance	NOCs Filed	Timely NOCs	Complia	nce
CA300 SEDGWICK CLAIMS MANAGEMENT SERVICES	49	45	92%	60	58	97%	
Total	49	45	92%	60	58	97%	<b>A</b>
SEDGWICK CLAIMS MANAGEMENT SERVICES Group Total	49	45	92%	60	58	97%	<b>A</b>
SENTRY INSURANCE	MOPs Filed	Timely MOPs	Compliance	NOCs Filed	Timely NOCs	Complia	nce
CA207 FLORISTS MUTUAL INSURANCE	*	*	*	*	*	*	
CA402 SENTRY CASUALTY	7	7	100%	1	1	100%	
CA305 SENTRY INSURANCE	No Filings	No Filings	No Filings	1	1	100%	
Total	7	7	100%	2	2	100%	<b>A</b>
SENTRY INSURANCE Group Total	7	7	100%	2	2	100%	•

Maine Workers' Compensation Board Initial MOP Filing Benchmark: 85%

lacktriangle Indicates benchmark met or exceeded

Initial Indemnity NOC Benchmark: 95%

MOP Filing Benchmark: 85% ▼ Indicates benchmark not met

Insurance Company	Total Initial MOPs Filed	Initial MOPs Filed Timely	Compliance Percentage	Total Initial Indemnity NOCs Filed	Initial Indemnity NOCs Filed Timely	Compliance Percentage
SOMPO JAPAN INSURANCE SOMPO JAPAN INSURANCE COMPANY OF AMERICA	MOPs Filed	Timely MOPs	Compliance	NOCs Filed	Timely NOCs	Compliance *
Total SOMPO JAPAN INSURANCE TPA Administered Claims CA190 GALLAGHER BASSETT SERVICES	*	*	* 100%	* No Filings	* No Filings	* No Filings
TPA Total	3	3	100%	No Filings	No Filings	No Filings
SOMPO JAPAN INSURANCE Group Total	3	3	100%	No Filings	No Filings	No Filings
STARR INDEMNITY INSURANCE STARR INDEMNITY INSURANCE Total	MOPs Filed  * *	Timely MOPs	Compliance	NOCs Filed	Timely NOCs	Compliance
STARR INDEMNITY INSURANCE TPA Administered Claims CA190 GALLAGHER BASSETT SERVICES CA300 SEDGWICK CLAIMS MANAGEMENT SERVICES TPA Total	No Filings No Filings <b>No Filings</b>	No Filings No Filings <b>No Filings</b>	No Filings No Filings	1 No Filings	1 No Filings <b>1</b>	100% No Filings
STARR INDEMNITY INSURANCE Group Total	No Filings	No Filings	No Filings	1	1	100%
STATE OF MAINE WORKERS' COMPENSATION TRUST CA307 STATE OF MAINE WORKERS' COMPENSATION TRUST Total	MOPs Filed 18 18	Timely MOPs 18 18	Compliance 100%	NOCs Filed 23 23	7 Timely NOCs 22 22	Compliance 96% <b>•</b>
STATE OF MAINE WORKERS' COMPENSATION TRUST Group Tota	18	18	100%	23	22	96%
SYNERNET CA320 SYNERNET Total	MOPs Filed 19 19	Timely MOPs 18 18	<b>Compliance</b> 95% ▲	NOCs Filed 48 48	Timely NOCs 46 <b>46</b>	Compliance 96% <b>96%</b>
SYNERNET Group Total	19	18	95% 🔺	48	46	96% 🔺
THE AMERICAN EQUITY UNDERWRITERS CA323 THE AMERICAN EQUITY UNDERWRITERS	MOPs Filed	Timely MOPs	Compliance	NOCs Filed	Timely NOCs	Compliance
Total	*	*	*	*	*	*
THE AMERICAN EQUITY UNDERWRITERS Group Total	*	*	*	*	*	*

Insurance Company	Total Initial MOPs Filed	Initial MOPs Filed Timely	Compliance Percentage	Total Initial Indemnity NOCs Filed	Initial Indemnity NOCs Filed Timely	Compliance Percentage
TRAVELERS INSURANCE	MOPs Filed	Timely MOPs	Compliance	NOCs Filed	Timely NOCs	Compliance
CA072 CHARTER OAK FIRE INSURANCE	15	10	67%	7	6	86%
CA164 FARMINGTON CASUALTY	1	0	0%	No Filings	No Filings	No Filings
CA284 PHOENIX INSURANCE	1	1	100%	No Filings	No Filings	No Filings
CA306 STANDARD FIRE INSURANCE	3	3	100%	3	3	100%
CA347 TRAVELERS CASUALTY & SURETY	1	0	0%	No Filings	No Filings	No Filings
CA348 TRAVELERS CASUALTY INSURANCE COMPANY OF AMERICA	2	1	50%	3	2	67%
CA349 TRAVELERS COMMERCIAL CASUALTY	6	3	50%	No Filings	No Filings	No Filings
CA343 TRAVELERS INDEMNITY COMPANY	No Filings	No Filings	No Filings	No Filings	No Filings	No Filings
CA346 TRAVELERS INDEMNITY COMPANY OF AMERICA	No Filings	No Filings	No Filings	No Filings	No Filings	No Filings
CA345 TRAVELERS PROPERTY CASUALTY INSURANCE	1	0	0%	1	1	100%
Total	30	18	60% ▼	14	12	86%
TRAVELERS INSURANCE TPA Administered Claims						
CA012 ALTERNATIVE SERVICE CONCEPTS LLC	3	0	0%	No Filings	No Filings	No Filings
CA190 GALLAGHER BASSETT SERVICES	1	1	100%	No Filings	No Filings	No Filings
CA300 SEDGWICK CLAIMS MANAGEMENT SERVICES	No Filings	No Filings	No Filings	1	1	100%
CA340 YORK RISK SERVICES	1	0	0%	No Filings	No Filings	No Filings
TPA Total	5	1	20% ▼	1	1	100%
TRAVELERS INSURANCE Group Total	35	19	54% ▼	15	13	87%
VANLINER INSURANCE CA379 VANLINER INSURANCE	MOPs Filed No Filings	Timely MOPs No Filings	Compliance No Filings	NOCs Filed No Filings	Timely NOCs No Filings	Compliance No Filings
Total	No Filings	No Filings	No Filings	No Filings	No Filings	No Filings
VANLINER INSURANCE Group Total	No Filings	No Filings	No Filings	No Filings	No Filings	No Filings
XL INSURANCE	MOPs Filed	Timely MOPs	Compliance	NOCs Filed	Timely NOCs	Compliance
CA317 T.H.E. INSURANCE	1	1	100%	No Filings	No Filings	No Filings
CA384 XL INSURANCE	*	*	*	*	*	*
Total	1	1	100%	No Filings	No Filings	No Filings
XL INSURANCE TPA Administered Claims						
CA040 BROADSPIRE SERVICES	1	0	0%	No Filings	No Filings	No Filings
CA116 CORVEL ENTERPRISE COMP	2	0	0%	No Filings	No Filings	No Filings
CA117 COTTINGHAM & BUTLER CLAIMS SERVICES	2	0	0%	No Filings	No Filings	No Filings
CA160 ESIS	*	*	*	*	*	*
CA190 GALLAGHER BASSETT SERVICES	8	6	75%	2	2	100%
CA300 SEDGWICK CLAIMS MANAGEMENT SERVICES	2	2	100%	5	5	100%
TPA Total	15	8	53% ▼	7	7	100%
XL INSURANCE Group Total	16	9	56%	7	7	100%

<sup>▼</sup> Indicates benchmark not met

Initial MOP and Initial Indemnity NOC Filings Third Quarter 7/1/2019 - 9/30/2019

Insurance Company	Total Initial MOPs Filed	Initial MOPs Filed Timely	Compliance Percentage	Total Initial Indemnity NOCs Filed	Initial Indemnity NOCs Filed Timely	Compliance Percentage
YORK RISK SERVICES	MOPs Filed	Timely MOPs	Compliance	NOCs Filed	Timely NOCs	Compliance
CA340 YORK RISK SERVICES  Total	6 <b>6</b>	4	67% ▼	No Filings No Filings	No Filings No Filings	No Filings No Filings
YORK RISK SERVICES Group Total	6	4	67%	No Filings	No Filings	No Filings
ZURICH INSURANCE	MOPs Filed	Timely MOPs	Compliance	NOCs Filed	Timely NOCs	Compliance
CA022 AMERICAN ZURICH	4	4	100%	4	4	100%
CA400 ZURICH AMERICAN INSURANCE	4	1	25%	1	0	0%
CA404 ZURICH AMERICAN INSURANCE COMPANY OF ILLINOIS	No Filings	No Filings	No Filings	No Filings	No Filings	No Filings
Total	8	5	63%	5	4	80%
ZURICH INSURANCE TPA Administered Claims						
CA040 BROADSPIRE SERVICES	No Filings	No Filings	No Filings	No Filings	No Filings	No Filings
CA070 CANNON COCHRAN MANAGEMENT SERVICES	1	1	100%	No Filings	No Filings	No Filings
CA116 CORVEL ENTERPRISE COMP	No Filings	No Filings	No Filings	No Filings	No Filings	No Filings
CA160 ESIS	1	1	100%	No Filings	No Filings	No Filings
CA190 GALLAGHER BASSETT SERVICES	5	3	60%	No Filings	No Filings	No Filings
CA300 SEDGWICK CLAIMS MANAGEMENT SERVICES	2	2	100%	1	1	100%
TPA Total	9	7	78% ▼	1	1	100%
ZURICH INSURANCE Group Total	17	12	71%	6	5	83%

# Appendix C

Insurance Group Compliance
Wage Statement and Fringe Benefit Form Filings
Third Quarter 2019
7/1/2019-9/30/2019

Wage Statements and Fringe Benefit Forms
Third Quarter
7/1/2019 - 9/30/2019

Insurance Company	Total Wage Statement(s) Due	Wage Statement(s) Filed Timely	Compliance Percentage	Total Fringe Benefit Form(s) Due	Fringe Benefit Form(s) Filed Timely	Complian Percenta	
ACADIA INSURANCE	Wage(s) Due	Timely Wage(s)	Compliance	Fringe(s) Due	Timely Fringe(s)	Compliar	псе
CA010 ACADIA INSURANCE	32	27	84%	32	27	84%	
Total	32	27	84%	32	27	84%	<b>A</b>
ACADIA INSURANCE Group Total	32	27	84%	32	27	84%	<b>A</b>
ACCIDENT FUND INSURANCE ACCIDENT FUND INSURANCE	Wage(s) Due	Timely Wage(s)	Compliance *	Fringe(s) Due	Timely Fringe(s)	Compliar *	псе
Total	*	*	*	*	*	*	
ACCIDENT FUND INSURANCE TPA Administered Claims CA070 CANNON COCHRAN MANAGEMENT SERVICES	*	*	*	*	*	*	
CA190 GALLAGHER BASSETT SERVICES	1	0	0%	1	0	0%	
TPA Total	1	0	0% ▼	1	0	0%	•
ACCIDENT FUND INSURANCE Group Total	1	0	0%	1	0	0%	•
AIG INSURANCE CA015 AIG CLAIMS, INC	Wage(s) Due	Timely Wage(s)	Compliance 80%	Fringe(s) Due	Timely Fringe(s)	Compliar 80%	псе
Total	10	8	80%	10	8	80%	<b>A</b>
AIG INSURANCE TPA Administered Claims							
CA040 BROADSPIRE SERVICES	6	6	100%	6	6	100%	
CA160 ESIS	15	6	40%	15	12	80%	
CA190 GALLAGHER BASSETT SERVICES	20	16	80%	20	18	90%	
CA204 HELMSMAN MANAGEMENT SERVICES	*	*	*	*	*	*	
CA300 SEDGWICK CLAIMS MANAGEMENT SERVICES	15	12	80%	15	11	73%	
TPA Total	56	40	<b>71</b> % ▼	56	47	84%	<b>A</b>
AIG INSURANCE Group Total	66	48	73% ▼	66	55	83%	<b>A</b>
AIM MUTUAL CA472 AIM MUTUAL INSURANCE	Wage(s) Due	Timely Wage(s)	Compliance *	Fringe(s) Due	Timely Fringe(s)	Compliar *	псе
26158 ASSOCIATED INDUSTRIES OF MASS MUTUAL	*	*	*	*	*	*	
Total	*	*	*	*	*	*	
AIM MUTUAL Group Total	*	*	*	*	*	*	
ALTERNATIVE SERVICE CONCEPTS LLC CA012 ALTERNATIVE SERVICE CONCEPTS LLC	Wage(s) Due	Timely Wage(s)	Compliance 50%	Fringe(s) Due	Timely Fringe(s)	Compliar 0%	псе
Total	2	1	50% ▼	2	0	0%	•
ALTERNATIVE SERVICE CONCEPTS LLC Group Total	2	1	50%	2	0	0%	_

Maine Workers' Compensation Board

<sup>\*</sup> Indicates no claims activity

<sup>▲</sup> Indicates benchmark met or exceeded

<sup>▼</sup> Indicates benchmark not met

Wage Statements and Fringe Benefit Forms
Third Quarter
7/1/2019 - 9/30/2019

Insurance Company	Total Wage Statement(s) Due	Wage Statement(s) Filed Timely	Compliance Percentage	Total Fringe Benefit Form(s) Due	Fringe Benefit Form(s) Filed Timely	Compliar Percenta	
AMTRUST INSURANCE CA437 SECURITY NATIONAL INSURANCE	Wage(s) Due	Timely Wage(s)	Compliance *	Fringe(s) Due	Timely Fringe(s)	Complia *	nce
CA342 TECHNOLOGY INSURANCE	4	0	0%	4	0	0%	
CA381 WESCO INSURANCE	3	0	0%	3	0	0%	
Total	7	0	0% ▼	7	0	0%	▼
AMTRUST INSURANCE Group Total	7	0	0% 🔻	7	0	0%	•
ARCH INSURANCE ARCH INSURANCE	Wage(s) Due	Timely Wage(s)	Compliance	Fringe(s) Due	Timely Fringe(s)	Complia	nce
Total	*	*	*	*	*	*	'
ARCH INSURANCE TPA Administered Claims CA040 BROADSPIRE SERVICES	1	1	100%	1	1	100%	
CA116 CORVEL ENTERPRISE COMP	1	0	0%	1	0	0%	
CA117 COTTINGHAM & BUTLER CLAIMS SERVICES	3	2	67%	3	2	67%	
CA160 ESIS	*	*	*	*	*	*	
CA190 GALLAGHER BASSETT SERVICES	3	3	100%	3	3	100%	
CA204 HELMSMAN MANAGEMENT SERVICES	1	0	0%	1	0	0%	
CA300 SEDGWICK CLAIMS MANAGEMENT SERVICES	1	1	100%	1	0	0%	
CA340 YORK RISK SERVICES	1	1	100%	1	1	100%	
TPA Total	11	8	73%	11	7	64%	•
ARCH INSURANCE Group Total	11	8	73% ▼	11	7	64%	•
ARROW MUTUAL INSURANCE CA024 ARROW MUTUAL INSURANCE	Wage(s) Due	Timely Wage(s)	Compliance 0%	Fringe(s) Due	Timely Fringe(s)	Complia 0%	nce
Total	1	0	0% ▼	1	0	0%	•
ARROW MUTUAL INSURANCE Group Total	1	0	0% ▼	1	0	0%	•
BATH IRON WORKS CA036 BATH IRON WORKS	Wage(s) Due	Timely Wage(s)	Compliance 93%	Fringe(s) Due	Timely Fringe(s)	Complia 93%	nce
Total	15	14	93%	15	14	93%	<b>A</b>
BATH IRON WORKS Group Total	15	14	93% 🔺	15	14	93%	<b>A</b>
BERKSHIRE HATHAWAY INSURANCE	Wage(s) Due	Timely Wage(s)	Compliance	Fringe(s) Due	Timely Fringe(s)	Complia	nce
CA114 BERKSHIRE HATHAWAY HOMESTATE INSURANCE	1	0	0%	1	0	0%	
CA293 REDWOOD FIRE AND CASUALTY INSURANCE	1	0	0%	1	0	0%	
Total	2	0	0% ▼	2	0	0%	•
BERKSHIRE HATHAWAY INSURANCE TPA Administered Claims CA160 ESIS	*	*	*	*	*	*	
TPA Total	*	*	*	*	*	*	
BERKSHIRE HATHAWAY INSURANCE Group Total	2	0	0% 🔻	2	0	0%	_
	_		•			- , -	

Maine Workers' Compensation Board

Wage Statement Filing Benchmark: 75% Fringe Benefit Form Filing Benchmark: 75%

\* Indicates no claims activity

▲ Indicates benchmark met or exceeded

▼ Indicates benchmark not met

Wage Statements and Fringe Benefit Forms
Third Quarter
7/1/2019 - 9/30/2019

Insurance Company	Total Wage Statement(s) Due	Wage Statement(s) Filed Timely	Compliance Percentage	Total Fringe Benefit Form(s) Due	Fringe Benefit Form(s) Filed Timely	Compliance Percentage	
BROADSPIRE SERVICES	Wage(s) Due	Timely Wage(s)	Compliance	Fringe(s) Due	Timely Fringe(s)	Complianc	e:e
CA040 BROADSPIRE SERVICES  Tota	14	12 12	86% <b>86%</b>	14 14	12 12	86% <b>86%</b>	
BROADSPIRE SERVICES Group Total	14	12	86%	14	12	86%	
BROTHERHOOD MUTUAL INSURANCE COMPANY CA043 BROTHERHOOD MUTUAL INSURANCE COMPANY	Wage(s) Due	Timely Wage(s)  *	Compliance *	Fringe(s) Due	Timely Fringe(s)	Complianc *	е
Tota	ıl *	*	*	*	*	*	
BROTHERHOOD MUTUAL INSURANCE COMPANY Group Total	ıl *	*	*	*	*	*	
CANNON COCHRAN MANAGEMENT SERVICES CA070 CANNON COCHRAN MANAGEMENT SERVICES	Wage(s) Due 45	Timely Wage(s)	Compliance 73%	Fringe(s) Due 45	Timely Fringe(s)	Complianc 73%	е
Tota	al 45	33	73% ▼	45	33	73%	•
CANNON COCHRAN MANAGEMENT SERVICES Group Total	al 45	33	73%	45	33	73%	•
CHESTERFIELD SERVICES CA022 AMERICAN ZURICH	Wage(s) Due	Timely Wage(s)	Compliance	Fringe(s) Due	Timely Fringe(s)	Complianc	e
Total	*	*	*	*	*	*	
CHESTERFIELD SERVICES Group Total	nl *	*	*	*	*	*	
CHUBB INSURANCE	Wage(s) Due	Timely Wage(s)	Compliance	Fringe(s) Due	Timely Fringe(s)	Complianc	e:e
ACE AMERICAN INSURANCE COMPANY	*	*	*	*	*	*	
ACE INSURANCE	*	*	*	*	*	*	
CHUBB INSURANCE	*	*	*	*	*	*	
FEDERAL INSURANCE	*	*	*	*	*	*	
INDEMNITY INS CO OF NORTH AMERICA	*	*	*	*	*	*	
PACIFIC INDEMNITY CO	*	*	*	*	*	*	
Tota	ıl *	*	*	*	*	*	
CHUBB INSURANCE TPA Administered Claims							
CA040 BROADSPIRE SERVICES	2	2	100%	2	2	100%	
CA070 CANNON COCHRAN MANAGEMENT SERVICES	2	2	100%	2	2	100%	
CA110 CONSTITUTION STATE SERVICES	8	5	63%	8	5	63%	
CA116 CORVEL ENTERPRISE COMP	5	3	60%	5	3	60%	
CA160 ESIS	9	3	33%	9	3	33%	
CA190 GALLAGHER BASSETT SERVICES	9	7	78%	9	5	56%	
CA204 HELMSMAN MANAGEMENT SERVICES	*	*	*	*	*	*	
CA300 SEDGWICK CLAIMS MANAGEMENT SERVICES	50	44	88%	50	45	90%	
CA340 YORK RISK SERVICES	2	2	100%	2	2	100%	
TPA Tota		68	78%	87	67	77%	<b>A</b>
CHUBB INSURANCE Group Total	l 87	68	78% ▲	87	67	77%	<b>A</b>

Maine Workers' Compensation Board

<sup>\*</sup> Indicates no claims activity

<sup>▲</sup> Indicates benchmark met or exceeded

<sup>▼</sup> Indicates benchmark not met

Wage Statements and Fringe Benefit Forms
Third Quarter
7/1/2019 - 9/30/2019

Insurance Company	Total Wage Statement(s) Due	Wage Statement(s) Filed Timely	Compliance Percentage	Total Fringe Benefit Form(s) Due	Fringe Benefit Form(s) Filed Timely	Compliance Percentage	
CIANBRO CORPORATION CA085 CIANBRO CORPORATION	Wage(s) Due	Timely Wage(s)	Compliance *	Fringe(s) Due	Timely Fringe(s)	Compliance	Э
Total	*	*	*	*	*	*	
CIANBRO CORPORATION Group Total	*	*	*	*	*	*	
CLAIMS MANAGEMENT (WALMART) CA100 CLAIMS MANAGEMENT (WALMART)	Wage(s) Due 38	Timely Wage(s) 27	Compliance 71%	Fringe(s) Due 38	Timely Fringe(s) 26	Compliance	3
Total	38	27	71%	38	26	68%	•
CLAIMS MANAGEMENT (WALMART) Group Total	38	27	71%	38	26	68%	•
CNA INSURANCE CA017 AMERICAN CASUALTY COMPANY OF READING PA CA050 CONTINENTAL CASUALTY CA271 NATIONAL FIRE INSURANCE CA314 TRANSPORTATION INSURANCE	Wage(s) Due 1 1 1 1	Timely Wage(s)  1  0  1  *	Compliance 100% 0% 100%	Fringe(s) Due  1  1  1  *  *	Timely Fringe(s)  1  0  1  *	Compliance 100% 0% 100%	•
CA329 VALLEY FORGE INSURANCE COMPANY  Total	3	2	67% <b>v</b>	3	2	67%	<b>V</b>
CNA INSURANCE Group Total	3	2	67%	3	2	67%	<b>V</b>
CONSTITUTION STATE SERVICES CA110 CONSTITUTION STATE SERVICES Total	Wage(s) Due	Timely Wage(s) 6 6	Compliance 67% 67% ▼	Fringe(s) Due	Timely Fringe(s) 6 6	Compliance 67% 67%	e •
CONSTITUTION STATE SERVICES Group Total	9	6	67%	9	6	67%	<b>V</b>
CORVEL ENTERPRISE COMP  CA116 CORVEL ENTERPRISE COMP  Total	Wage(s) Due 8	Timely Wage(s)  4	Compliance 50%	Fringe(s) Due	Timely Fringe(s) 4 4	Compliance 50%	e
CORVEL ENTERPRISE COMP Group Total	8	4	50% <b>v</b>	8	4		Ţ
COTTINGHAM & BUTLER CLAIMS SERVICES  CA117 COTTINGHAM & BUTLER CLAIMS SERVICES  Total	Wage(s) Due 5 5	Timely Wage(s)	Compliance 40% <b>40%</b>	Fringe(s) Due 5 5	Timely Fringe(s) 2 2	Compliance	
COTTINGHAM & BUTLER CLAIMS SERVICES Group Total	5	2	40%	5	2	40%	•
CROSS INSURANCE CA093 CROSS INSURANCE	Wage(s) Due 239	Timely Wage(s)	Compliance 91%	Fringe(s) Due	Timely Fringe(s)	Compliance 92%	
Total	239	217	91%	239	219	<b>02</b> 70	^
CROSS INSURANCE Group Total	239	217	91%	239	219	92%	<b>A</b>

Maine Workers' Compensation Board

<sup>\*</sup> Indicates no claims activity

<sup>▲</sup> Indicates benchmark met or exceeded

<sup>▼</sup> Indicates benchmark not met

Wage Statements and Fringe Benefit Forms
Third Quarter
7/1/2019 - 9/30/2019

Insurance Company	Total Wage Statement(s) Due	Wage Statement(s) Filed Timely	Compliance Percentage	Total Fringe Benefit Form(s) Due	Fringe Benefit Form(s) Filed Timely	Compliance Percentage
EASTERN ALLIANCE INSURANCE	Wage(s) Due	Timely Wage(s)	Compliance	Fringe(s) Due	Timely Fringe(s)	Compliance
CA141 EASTERN ALLIANCE INSURANCE	38	22	58%	38	21	55%
Total	38	22	58% ▼	38	21	55% ▼
EASTERN ALLIANCE INSURANCE Group Total	38	22	58% ▼	38	21	55% ▼
ELECTRIC INSURANCE CA150 ELECTRIC INSURANCE	Wage(s) Due	Timely Wage(s)	Compliance *	Fringe(s) Due	Timely Fringe(s)	Compliance
Total	*	*	*	*	*	*
ELECTRIC INSURANCE TPA Administered Claims CA300 SEDGWICK CLAIMS MANAGEMENT SERVICES	1	1	100%	1	1	100%
TPA Total	1	<u> </u>	100%	1	1	100%
ELECTRIC INSURANCE Group Total	1	1	100%	1	1	100%
ELECTRIC INSURANCE GIOUP TOtal	'	•	10070	•		100%
EMPLOYERS HOLDING INSURANCE 36870 EMPLOYERS ASSURANCE COMPANY	Wage(s) Due	Timely Wage(s) *	Compliance *	Fringe(s) Due	Timely Fringe(s)  *	Compliance *
41394 EMPLOYERS COMPENSATION INSURANCE	*	*	*	*	*	*
30317 EMPLOYERS PREFERRED INSURANCE	*	*	*	*	*	*
Total	*	*	*	*	*	*
EMPLOYERS HOLDING INSURANCE TPA Administered Claims CA040 BROADSPIRE SERVICES	2	2	100%	2	2	100%
TPA Total	2	2	100%	2	2	100%
EMPLOYERS HOLDING INSURANCE Group Total	2	2	100%	2	2	100%
ESIS	Wage(s) Due	Timely Wage(s)	Compliance	Fringe(s) Due	Timely Fringe(s)	Compliance
CA160 ESIS	32	11	34%	32	16	50%
Total	32	11	34% ▼	32	16	50% ▼
ESIS Group Total	32	11	34%	32	16	50% ▼
EVEREST REINS HOLDINGS GROUP  EVEREST REINS HOLDINGS	Wage(s) Due	Timely Wage(s)	Compliance	Fringe(s) Due	Timely Fringe(s)	Compliance
Total	*	*	*	*	*	*
EVEREST REINS HOLDINGS GROUP TPA Administered Claims						
CA040 BROADSPIRE SERVICES	*	*	*	*	*	*
CA190 GALLAGHER BASSETT SERVICES	*	*	*	*	*	*
CA300 SEDGWICK CLAIMS MANAGEMENT SERVICES	1	1	100%	1	1	100%
TPA Total	1	1	100%	1	1	100%
EVEREST REINS HOLDINGS GROUP Group Total	1	1	100%	1	1	100%

Maine Workers' Compensation Board

Wage Statement Filing Benchmark: 75% Fringe Benefit Form Filing Benchmark: 75%

<sup>\*</sup> Indicates no claims activity

<sup>▲</sup> Indicates benchmark met or exceeded

Wage Statements and Fringe Benefit Forms
Third Quarter
7/1/2019 - 9/30/2019

Insurance Company	Total Wage Statement(s) Due	Wage Statement(s) Filed Timely	Compliance Percentage	Total Fringe Benefit Form(s) Due	Fringe Benefit Form(s) Filed Timely	Complian Percenta	
FAIRFAX FINANCIAL GROUP	Wage(s) Due	Timely Wage(s)	Compliance	Fringe(s) Due	Timely Fringe(s)	Complian	ıce
CA257 NORTH RIVER INSURANCE	*	*	*	*	*	*	
CA375 UNITED STATES FIRE INSURANCE	*	*	*	*	*	*	
Total	*	*	*	*	*	*	
FAIRFAX FINANCIAL GROUP TPA Administered Claims							
CA040 BROADSPIRE SERVICES	1	0	0%	1	0	0%	
TPA Total	1	0	0% ▼	1	0	0%	•
FAIRFAX FINANCIAL GROUP Group Total	1	0	0% 🔻	1	0	0%	•
FEDERATED MUTUAL INSURANCE	Wage(s) Due	Timely Wage(s)	Compliance	Fringe(s) Due	Timely Fringe(s)	Complian	ice
CA091 FEDERATED MUTUAL INSURANCE	6	5	83%	6	5	83%	
CA092 FEDERATED SERVICE INSURANCE	*	*	*	*	*	*	
Total	6	5	83%	6	5	83%	<b>A</b>
FEDERATED MUTUAL INSURANCE Group Total	6	5	83% 🔺	6	5	83%	_
FUTURECOMP	Wage(s) Due	Timely Wage(s)	Compliance	Fringe(s) Due	Timely Fringe(s)	Complian	ıce
CA175 FUTURECOMP	36	27	75%	36	27	75%	
Total	36	27	75%	36	27	75%	_
FUTURECOMP Group Total	36	27	75% 🔺	36	27	75%	•
GALLAGHER BASSETT SERVICES CA190 GALLAGHER BASSETT SERVICES	Wage(s) Due	Timely Wage(s) 48	Compliance 68%	Fringe(s) Due	Timely Fringe(s) 51	Complian 72%	ice
Total	71	48	68% ▼	71	51	72%	_
GALLAGHER BASSETT SERVICES Group Total	71	48	68% ▼	71	51	72%	•
GREAT FALLS INSURANCE GREAT FALLS INSURANCE	Wage(s) Due	Timely Wage(s)	Compliance	Fringe(s) Due	Timely Fringe(s)	Complian *	ice
Total	*	*	*	*	*	*	
GREAT FALLS INSURANCE TPA Administered Claims CA070 CANNON COCHRAN MANAGEMENT SERVICES	*	*	*	*	*	*	
TPA Total	*	*	*	*	*	*	
GREAT FALLS INSURANCE Group Total	*	*	*	*	*	*	
GUARD INSURANCE	Wage(s) Due	Timely Wage(s)	Compliance	Fringe(s) Due	Timely Fringe(s)	Complian	ıce
CA019 AMGUARD INSURANCE CA140 EASTGUARD INSURANCE	*	1 *	25%	4 *	1	25%	
CA272 NORGUARD INSURANCE	*	*	*	*	*	*	
Total	4	1	25% ▼	4	1	25%	•
GUARD INSURANCE Group Total	4	1	25%	4	1	25%	_

Maine Workers' Compensation Board

<sup>\*</sup> Indicates no claims activity

<sup>▲</sup> Indicates benchmark met or exceeded

Wage Statements and Fringe Benefit Forms
Third Quarter
7/1/2019 - 9/30/2019

Insurance Company	Total Wage Statement(s) Due	Wage Statement(s) Filed Timely	Compliance Percentage	Total Fringe Benefit Form(s) Due	Fringe Benefit Form(s) Filed Timely	Compliar Percenta	
HANNAFORD BROTHERS	Wage(s) Due	Timely Wage(s)	Compliance	Fringe(s) Due	Timely Fringe(s)	Complia	nce
CA201 HANNAFORD BROTHERS	50	24	48%	50	19	38%	
Total	50	24	48% ▼	50	19	38%	•
HANNAFORD BROTHERS Group Total	50	24	48% ▼	50	19	38%	•
HANOVER INSURANCE	Wage(s) Due	Timely Wage(s)	Compliance	Fringe(s) Due	Timely Fringe(s)	Complia	nce
CA430 ALLMERICA FINANCIAL ALLIANCE	1	1	100%	1	1	100%	
CA428 ALLMERICA FINANCIAL BENEFIT INSURANCE	1	1	100%	1	1	100%	
CA048 CITIZENS INSURANCE COMPANY OF AMERICA	2	1	50%	2	1	50%	
CA429 HANOVER AMERICAN INSURANCE	*	*	*	*	*	*	
CA202 HANOVER INSURANCE	3	3	100%	3	3	100%	
CA228 MASSACHUSETTS BAY INSURANCE	*	*	*	*	*	*	
Total	7	6	86%	7	6	86%	<b>A</b>
HANOVER INSURANCE Group Total	7	6	86% 🔺	7	6	86%	_
HARTFORD INSURANCE	Wage(s) Due	Timely Wage(s)	Compliance	Fringe(s) Due	Timely Fringe(s)	Complia	nce
CA188 HARTFORD ACCIDENT & INDEMNITY	2	1	50%	2	1	50%	
CA185 HARTFORD CASUALTY INSURANCE	2	0	0%	2	1	50%	
CA203 HARTFORD FIRE INSURANCE	3	2	67%	3	3	100%	
CA186 HARTFORD INSURANCE COMPANY OF THE MIDWEST	2	1	50%	2	1	50%	
CA187 HARTFORD UNDERWRITERS INSURANCE	3	3	100%	3	3	100%	
CA288 PROPERTY & CASUALTY INSURANCE COMPANY OF HARTFORD	12	6	50%	12	10	83%	
CA296 SENTINEL INSURANCE	*	*	*	*	*	*	
CA319 TRUMBULL INSURANCE	5	2	40%	5	3	60%	
CA321 TWIN CITY FIRE INSURANCE	1	0	0%	1	1	100%	
Total	30	15	50% ▼	30	23	77%	<b>A</b>
HARTFORD INSURANCE TPA Administered Claims							
CA070 CANNON COCHRAN MANAGEMENT SERVICES	5	1	20%	5	1	20%	
CA116 CORVEL ENTERPRISE COMP	1	0	0%	1	0	0%	
CA300 SEDGWICK CLAIMS MANAGEMENT SERVICES	5	4	80%	5	4	80%	
TPA Total	11	5	45% ▼	11	5	45%	•
HARTFORD INSURANCE Group Total	41	20	49%	41	28	68%	_
HELMSMAN MANAGEMENT SERVICES CA204 HELMSMAN MANAGEMENT SERVICES	Wage(s) Due	Timely Wage(s)	Compliance 33%	Fringe(s) Due	Timely Fringe(s)	Complian 33%	nce
Total	3	1	33% ▼	3	1	33%	•
HELMSMAN MANAGEMENT SERVICES Group Total	3	1	33% 🔻	3	1	33%	_

Maine Workers' Compensation Board

<sup>\*</sup> Indicates no claims activity

<sup>▲</sup> Indicates benchmark met or exceeded

<sup>▼</sup> Indicates benchmark not met

Wage Statements and Fringe Benefit Forms
Third Quarter
7/1/2019 - 9/30/2019

Insurance Company	Total Wage Statement(s) Due	Wage Statement(s) Filed Timely	Compliance Percentage	Total Fringe Benefit Form(s) Due	Fringe Benefit Form(s) Filed Timely	Compliar Percenta	
LIBERTY MUTUAL INSURANCE	Wage(s) Due	Timely Wage(s)	Compliance	Fringe(s) Due	Timely Fringe(s)	Complia	nce
CA003 AMERICAN FIRE & CASUALTY INSURANCE	2	2	100%	2	2	100%	
CA380 EMPLOYERS INSURANCE OF WAUSAU	2	2	100%	2	2	100%	
CA210 LIBERTY MUTUAL INSURANCE	50	17	34%	50	18	36%	
CA406 OHIO CASUALTY INSURANCE	1	0	0%	1	1	100%	
CA407 OHIO SECURITY INSURANCE	10	5	50%	10	5	50%	
CA408 WEST AMERICAN INSURANCE	2	2	100%	2	2	100%	
Total	67	28	42% ▼	67	30	45%	▼
LIBERTY MUTUAL INSURANCE Group Total	67	28	42%	67	30	45%	_
MAINE AUTOMOBILE DEALERS ASSOCIATION	Wage(s) Due	Timely Wage(s)	Compliance	Fringe(s) Due	Timely Fringe(s)	Complia	nce
CA220 MAINE AUTOMOBILE DEALERS ASSOCIATION	15	12	80%	15	13	87%	
Total	15	12	80%	15	13	87%	<b>A</b>
MAINE AUTOMOBILE DEALERS ASSOCIATION Group Total	15	12	80% 🔺	15	13	87%	<b>A</b>
MAINE EMPLOYERS' MUTUAL INSURANCE CA260 MAINE EMPLOYERS' MUTUAL INSURANCE	Wage(s) Due	Timely Wage(s)	Compliance 66%	Fringe(s) Due	Timely Fringe(s)	Compliai 65%	nce
Total	703	462	66%	703	456	65%	_
MAINE EMPLOYERS' MUTUAL INSURANCE TPA Administered Claims	*	*	*	*	*	4	
CA070 CANNON COCHRAN MANAGEMENT SERVICES	*	*	*	*	*	*	
TPA Total	*	*	*	*	*	*	
MAINE EMPLOYERS' MUTUAL INSURANCE Group Total	703	462	66% 🔻	703	456	65%	•
MAINE HEALTHCARE ASSOCIATION CA234 MAINE HEALTHCARE ASSOCIATION	Wage(s) Due	Timely Wage(s)	Compliance 50%	Fringe(s) Due	Timely Fringe(s)	Compliar 50%	nce
Total	6	3	50% ▼	6	3	50%	•
MAINE HEALTHCARE ASSOCIATION Group Total	6	3	50% ▼	6	3	50%	_
MAINE MOTOR TRANSPORT ASSOCIATION	Wage(s) Due	Timely Wage(s)	Compliance	Fringe(s) Due	Timely Fringe(s)	Complia	nce
CA230 MAINE MOTOR TRANSPORT ASSOCIATION	35	35	100%	35	35	100%	
Total	35	35	100%	35	35	100%	<b>A</b>
MAINE MOTOR TRANSPORT ASSOCIATION Group Total	35	35	100% 🔺	35	35	100%	<b>A</b>
MAINE MUNICIPAL ASSOCIATION CA225 MAINE MUNICIPAL ASSOCIATION	Wage(s) Due	Timely Wage(s)	Compliance 85%	Fringe(s) Due	Timely Fringe(s)	Complia:	nce
Total	104	88	85%	104	89	86%	<b>A</b>
MAINE MUNICIPAL ASSOCIATION Group Total	104	88	85%	104	89	86%	

Maine Workers' Compensation Board

<sup>\*</sup> Indicates no claims activity

<sup>▲</sup> Indicates benchmark met or exceeded

Wage Statements and Fringe Benefit Forms
Third Quarter
7/1/2019 - 9/30/2019

Insurance Company	Total Wage Statement(s) Due	Wage Statement(s) Filed Timely	Compliance Percentage	Total Fringe Benefit Form(s) Due	Fringe Benefit Form(s) Filed Timely	Compliar Percenta	
MAINE SCHOOL MANAGEMENT ASSOCIATION	Wage(s) Due	Timely Wage(s)	Compliance	Fringe(s) Due	Timely Fringe(s)	Complia	nce
CA250 MAINE SCHOOL MANAGEMENT ASSOCIATION	18	16	89%	18	17	94%	
Total	18	16	89%	18	17	94%	_
MAINE SCHOOL MANAGEMENT ASSOCIATION Group Total	18	16	89%	18	17	94%	<b>A</b>
NATIONWIDE INSURANCE CA291 NATIONWIDE AGRIBUSINESS INSURANCE	Wage(s) Due	Timely Wage(s)	Compliance 100%	Fringe(s) Due	Timely Fringe(s)	Compliar 100%	nce
Total	1	1	100%	1	1	100%	<b>A</b>
NATIONWIDE INSURANCE Group Total	1	1	100%	1	1	100%	<b>A</b>
NEXT LEVEL ADMINISTRATORS LLC CA433 NEXT LEVEL ADMINISTRATORS LLC	Wage(s) Due	Timely Wage(s)	Compliance	Fringe(s) Due	Timely Fringe(s)	Complia:	nce
Total	*	*	*	*	*	*	
NEXT LEVEL ADMINISTRATORS LLC Group Total	*	*	*	*	*	*	
NGM INSURANCE CA265 NGM INSURANCE	Wage(s) Due	Timely Wage(s)	Compliance	Fringe(s) Due	Timely Fringe(s)	Compliar	nce
Total	1	1	100%	1	1	100%	<b>A</b>
NGM INSURANCE Group Total	1	1	100%	1	1	100%	<b>A</b>
OLD REPUBLIC INSURANCE OLD REPUBLIC GENERAL INSURANCE CORP.	Wage(s) Due	Timely Wage(s)	Compliance	Fringe(s) Due	Timely Fringe(s)	Complia:	nce
OLD REPUBLIC INSURANCE	*	*	*	*	*	*	
OLD REPUBLIC INSURANCE TPA Administered Claims	*	*	*	*	*	*	
CA100 CANNON COCHRAN MANAGEMENT SERVICES	6	4	67%	6	4	67%	
CA160 ESIS	5	1 3	100% 60%	5	0 3	0%	
CA190 GALLAGHER BASSETT SERVICES CA300 SEDGWICK CLAIMS MANAGEMENT SERVICES	5	3 5	100%	5	3 4	60% 80%	
TPA Total		13	76% <b>^</b>	17	11	65%	_
OLD REPUBLIC INSURANCE Group Total		13	76%	17	11	65%	<u> </u>
PENNSYLVANIA MFG ASSN  MANUFACTURERS ALLIANCE INSURANCE	Wage(s) Due	Timely Wage(s) *	Compliance	Fringe(s) Due	Timely Fringe(s) *	Complia	ıce
PENNSYLVANIA MFG ASSN	*	*	*	*	*	*	
PENNSYLVANIA MFG INDEMNITY CO	*	*	*	*	*	*	
Total	*	*	*	*	*	*	
PENNSYLVANIA MFG ASSN TPA Administered Claims							
CA190 GALLAGHER BASSETT SERVICES	6	3	50%	6	4	67%	
TPA Total		3	50% ▼	6	4	67%	•
PENNSYLVANIA MFG ASSN Group Total	6	3	50%	6	4	67%	•

Maine Workers' Compensation Board

<sup>\*</sup> Indicates no claims activity

<sup>▲</sup> Indicates benchmark met or exceeded

<sup>▼</sup> Indicates benchmark not met

Wage Statements and Fringe Benefit Forms
Third Quarter
7/1/2019 - 9/30/2019

Insurance Company	Total Wage Statement(s) Due	Wage Statement(s) Filed Timely	Compliance Percentage	Total Fringe Benefit Form(s) Due	Fringe Benefit Form(s) Filed Timely	Complian Percenta	
PROTECTIVE INSURANCE CA277 PROTECTIVE INSURANCE COMPANY	Wage(s) Due	Timely Wage(s)	Compliance *	Fringe(s) Due	Timely Fringe(s)	Compliar	тсе
Total	*	*	*	*	*	*	
PROTECTIVE INSURANCE TPA Administered Claims							
CA340 YORK RISK SERVICES	2	1	50%	2	2	100%	
TPA Total	2	1	50% ▼	2	2	100%	<b>A</b>
PROTECTIVE INSURANCE Group Total	2	1	50% ▼	2	2	100%	<b>A</b>
QBE INSURANCE GROUP  QBE INSURANCE GROUP	Wage(s) Due	Timely Wage(s)	Compliance	Fringe(s) Due	Timely Fringe(s)	Compliar	тсе
Total	*	*	*	*	*	*	
QBE INSURANCE GROUP TPA Administered Claims							
CA190 GALLAGHER BASSETT SERVICES	1	0	0%	1	0	0%	
CA300 SEDGWICK CLAIMS MANAGEMENT SERVICES	7	6	86%	7	6	86%	
TPA Total	8	6	75%	8	6	75%	•
QBE INSURANCE GROUP Group Total	8	6	75% ▲	8	6	75%	•
SAFETY NATIONAL CASUALTY CORP SAFETY NATIONAL CASUALTY CORP	Wage(s) Due	Timely Wage(s)	Compliance	Fringe(s) Due	Timely Fringe(s)	Compliar	псе
Total	*	*	*	*	*	*	
SAFETY NATIONAL CASUALTY CORP TPA Administered Claims CA040 BROADSPIRE SERVICES	*	*	*	*	*	*	
CA070 CANNON COCHRAN MANAGEMENT SERVICES	3	3	100%	3	3	100%	
CA116 CORVEL ENTERPRISE COMP	*	*	*	*	*	*	
CA160 ESIS	2	0	0%	2	0	0%	
CA190 GALLAGHER BASSETT SERVICES	2	0	0%	2	0	0%	
CA300 SEDGWICK CLAIMS MANAGEMENT SERVICES	7	6	86%	7	5	71%	
TPA Total	14	9	64%	14	8	57%	_
SAFETY NATIONAL CASUALTY CORP Group Total	14	9	64%	14	8	57%	•
SEDGWICK CLAIMS MANAGEMENT SERVICES	Wage(s) Due	Timely Wage(s)	Compliance	Fringe(s) Due	Timely Fringe(s)	Complian	nce
CA300 SEDGWICK CLAIMS MANAGEMENT SERVICES	137	116	85%	137	113	82%	
Total	137	116	85%	137	113	82%	<b>A</b>
SEDGWICK CLAIMS MANAGEMENT SERVICES Group Total	137	116	85%	137			

Maine Workers' Compensation Board

<sup>\*</sup> Indicates no claims activity

<sup>▲</sup> Indicates benchmark met or exceeded

Wage Statements and Fringe Benefit Forms
Third Quarter
7/1/2019 - 9/30/2019

Insurance Company	Total Wage Statement(s) Due	Wage Statement(s) Filed Timely	Compliance Percentage	Total Fringe Benefit Form(s) Due	Fringe Benefit Form(s) Filed Timely	Compliand Percentag	
SENTRY INSURANCE	Wage(s) Due	Timely Wage(s)	Compliance	Fringe(s) Due	Timely Fringe(s)	Compliano	се
CA207 FLORISTS MUTUAL INSURANCE	1	0	0%	1	0	0%	
CA402 SENTRY CASUALTY	10	10	100%	10	10	100%	
CA305 SENTRY INSURANCE	2	2	100%	2	2	100%	
CA308 SENTRY SELECT INSURANCE	*	*	*	*	*	*	
Total	13	12	92%	13	12	92%	<b>A</b>
SENTRY INSURANCE Group Total	13	12	92% 🔺	13	12	92%	<b>A</b>
SOMPO JAPAN INSURANCE	Wage(s) Due	Timely Wage(s)	Compliance	Fringe(s) Due	Timely Fringe(s)	Compliano	се
SOMPO JAPAN INSURANCE COMPANY OF AMERICA	*	*	*	*	*	*	
Total	*	*	*	*	*	*	
SOMPO JAPAN INSURANCE TPA Administered Claims							
CA190 GALLAGHER BASSETT SERVICES	2	1	50%	2	2	100%	
TPA Total	2	1	50% ▼	2	2	100%	•
SOMPO JAPAN INSURANCE Group Total	2	1	50% ▼	2	2	100%	<b>A</b>
STARR INDEMNITY INSURANCE STARR INDEMNITY INSURANCE	Wage(s) Due	Timely Wage(s)	Compliance	Fringe(s) Due	Timely Fringe(s)	Compliand	се
Total	*	*	*	*	*	*	
STARR INDEMNITY INSURANCE TPA Administered Claims CA190 GALLAGHER BASSETT SERVICES	1	1	100%	1	1	100%	
CA300 SEDGWICK CLAIMS MANAGEMENT SERVICES		1	100%	1	1	100%	
TPA Total	2	2	100%	2	2	100%	
					_	,.	
STARR INDEMNITY INSURANCE Group Total	2	2	100%	2	2	100%	
STATE OF MAINE WORKERS' COMPENSATION TRUST	Wage(s) Due	Timely Wage(s)	Compliance	Fringe(s) Due	Timely Fringe(s)	Compliano	се
CA307 STATE OF MAINE WORKERS' COMPENSATION TRUST	83	75	90%	83	75	90%	
Total	83	75	90%	83	75	90%	<b>A</b>
STATE OF MAINE WORKERS' COMPENSATION TRUST Group Total	83	75	90% 🔺	83	75	90%	<b>A</b>
SYNERNET CA320 SYNERNET	Wage(s) Due 80	Timely Wage(s)	Compliance 64%	Fringe(s) Due	Timely Fringe(s) 54	Compliand	Эе
Total	80	51	64% ▼	80	54	68%	▼
SYNERNET Group Total	80	51	64%	80	54	68%	•
THE AMERICAN EQUITY UNDERWRITERS	Wage(s) Due	Timely Wage(s)	Compliance	Fringe(s) Due	Timely Fringe(s)	Compliano	ce
CA323 THE AMERICAN EQUITY UNDERWRITERS	*	*	*	*	*	*	
Total	*	*	*	*	*	*	
THE AMERICAN EQUITY UNDERWRITERS Group Total	*	*	*	*	*	*	

Maine Workers' Compensation Board

<sup>\*</sup> Indicates no claims activity

<sup>▲</sup> Indicates benchmark met or exceeded

Wage Statements and Fringe Benefit Forms
Third Quarter
7/1/2019 - 9/30/2019

Insurance Company	Total Wage Statement(s) Due	Wage Statement(s) Filed Timely	Compliance Percentage	Total Fringe Benefit Form(s) Due	Fringe Benefit Form(s) Filed Timely	Compliance Percentage
TRAVELERS INSURANCE	Wage(s) Due	Timely Wage(s)	Compliance	Fringe(s) Due	Timely Fringe(s)	Compliance
CA072 CHARTER OAK FIRE INSURANCE	20	8	40%	20	7	35%
CA164 FARMINGTON CASUALTY	2	1	50%	2	1	50%
CA284 PHOENIX INSURANCE	1	1	100%	1	1	100%
CA306 STANDARD FIRE INSURANCE	7	3	43%	7	4	57%
CA347 TRAVELERS CASUALTY & SURETY	1	1	100%	1	1	100%
CA348 TRAVELERS CASUALTY INSURANCE COMPANY OF AMERICA	6	3	50%	6	2	33%
CA349 TRAVELERS COMMERCIAL CASUALTY	3	0	0%	3	0	0%
CA343 TRAVELERS INDEMNITY COMPANY	*	*	*	*	*	*
CA346 TRAVELERS INDEMNITY COMPANY OF AMERICA	1	0	0%	1	0	0%
CA345 TRAVELERS PROPERTY CASUALTY INSURANCE	*	*	*	*	*	*
Total TRAVELERS INSURANCE TPA Administered Claims	41	17	41%	41	16	39% ▼
CA012 ALTERNATIVE SERVICE CONCEPTS LLC	2	1	50%	2	0	0%
CA190 GALLAGHER BASSETT SERVICES	1	1	100%	1	1	100%
CA300 SEDGWICK CLAIMS MANAGEMENT SERVICES	1	1	100%	1	1	100%
CA340 YORK RISK SERVICES	1	0	0%	1	1	100%
TPA Total	5	3	60% ▼	5	3	60% ▼
TRAVELERS INSURANCE Group Total	46	20	43%	46	19	41% 🔻
UTICA MUTUAL INSURANCE CA324 UTICA MUTUAL INSURANCE	Wage(s) Due	Timely Wage(s)	Compliance *	Fringe(s) Due	Timely Fringe(s)	Compliance *
Total	*	*	*	*	*	*
UTICA MUTUAL INSURANCE Group Total	*	*	*	*	*	*
VANLINER INSURANCE CA379 VANLINER INSURANCE	Wage(s) Due	Timely Wage(s)  *	Compliance	Fringe(s) Due	Timely Fringe(s)	Compliance *
Total	*	*	*	*	*	*
VANLINER INSURANCE Group Total	*	*	*	*	*	*

Fringe Benefit Form Filing Benchmark: 75%

Maine Workers' Compensation Board
Wage Statement Filing Benchmark: 75%

<sup>\*</sup> Indicates no claims activity

<sup>▲</sup> Indicates benchmark met or exceeded

Wage Statements and Fringe Benefit Forms Third Quarter 7/1/2019 - 9/30/2019

Insurance Company	Total Wage Statement(s) Due	Wage Statement(s) Filed Timely Timely Wage(s)	Compliance Percentage Compliance	Total Fringe Benefit Form(s) Due Fringe(s) Due	Fringe Benefit Form(s) Filed Timely Timely Fringe(s)	Compliance Percentage Compliance	
XL INSURANCE	Wage(s) Due						
CA317 T.H.E. INSURANCE	1	1	100%	1	1	100%	
CA384 XL INSURANCE	*	*	*	*	*	*	
То	tal 1	1	100%	1	1	100%	<b>A</b>
XL INSURANCE TPA Administered Claims							
CA040 BROADSPIRE SERVICES	1	1	100%	1	1	100%	
CA116 CORVEL ENTERPRISE COMP	1	1	100%	1	1	100%	
CA117 COTTINGHAM & BUTLER CLAIMS SERVICES	2	0	0%	2	0	0%	
CA160 ESIS	1	0	0%	1	0	0%	
CA190 GALLAGHER BASSETT SERVICES	9	6	67%	9	7	78%	
CA300 SEDGWICK CLAIMS MANAGEMENT SERVICES	7	7	100%	7	7	100%	
TPA To	tal 21	15	71%	21	16	76%	_
XL INSURANCE Group To	tal 22	16	73%	22	17	77%	<b>A</b>
YORK RISK SERVICES	Wage(s) Due	Timely Wage(s)	Compliance	Fringe(s) Due	Timely Fringe(s)	Complia	nce
CA340 YORK RISK SERVICES	6	4	67%	6	6	100%	
То	tal 6	4	67% ▼	6	6	100%	<b>A</b>
YORK RISK SERVICES Group To	tal 6	4	67% ▼	6	6	100%	•
ZURICH INSURANCE	Wage(s) Due	Timely Wage(s)	Compliance	Fringe(s) Due	Timely Fringe(s)	Complia	nce
CA021 AMERICAN GUARANTEE & LIABILITY	*	*	*	*	*	*	
CA022 AMERICAN ZURICH	8	4	50%	8	4	50%	
CA400 ZURICH AMERICAN INSURANCE	7	2	29%	7	1	14%	
CA404 ZURICH AMERICAN INSURANCE COMPANY OF ILLINOIS	*	*	*	*	*	*	
То	tal 15	6	40% ▼	15	5	33%	•
ZURICH INSURANCE TPA Administered Claims							
CA040 BROADSPIRE SERVICES	*	*	*	*	*	*	
CA070 CANNON COCHRAN MANAGEMENT SERVICES	*	*	*	*	*	*	
CA116 CORVEL ENTERPRISE COMP	*	*	*	*	*	*	
CA160 ESIS	2	0	0%	2	0	0%	
CA190 GALLAGHER BASSETT SERVICES	8	5	63%	8	5	63%	
CA204 HELMSMAN MANAGEMENT SERVICES	*	*	*	*	*	*	
CA300 SEDGWICK CLAIMS MANAGEMENT SERVICES	8	6	75%	8	6	75%	
TPA To	tal 18	11	61%	18	11	61%	•
ZURICH INSURANCE Group To	tal 33	17	52%	33	16	48%	_

Maine Workers' Compensation Board

<sup>\*</sup> Indicates no claims activity

<sup>▲</sup> Indicates benchmark met or exceeded

<sup>▼</sup> Indicates benchmark not met