#### **New Issue**

This Official Statement provides information about the Bonds. Some of the information appears on this cover page for ready reference. A prospective investor should read the entire Official Statement to make an informed investment decision.

# \$133,345,000 STATE OF MAINE GENERAL OBLIGATION BONDS

Dated: Date of Delivery Due: as shown on the inside cover

Bond Ratings Aa3 Moody's Investors Service, Inc.

AA Standard & Poor's Ratings Services

Interest Payment Dates June 1 and December 1, commencing December 1, 2009.

**Redemption** The Bonds are not subject to redemption prior to maturity.

Source of Payment The Bonds will be general obligations of the State of Maine ("the State") and the full faith and credit of the State are pledged to the punctual payment of principal of and interest on the Bonds, with the State Treasurer being obligated under the Maine Constitution to set aside available General Fund revenues to the extent needed to make said payments if legislative appropriations are insufficient, as more fully described herein. See "DESCRIPTION OF THE BONDS" herein.

In the opinion of Edwards Angell Palmer & Dodge LLP, Bond Counsel to the State, interest on the Tax-Exempt Bonds is excluded from gross income for federal income tax purposes under the Internal Revenue Code of 1986. Interest on the Tax-Exempt Bonds is not a specific preference item for purposes of the federal individual or corporate alternative minimum taxes and is not included in adjusted current earnings when calculating corporate alternative minimum taxable income. Interest on the Taxable Bonds is included in the gross income of the owners of the Taxable Bonds for federal income tax purposes. Under existing law, interest on the Bonds is excluded from gross income for State income tax purposes. Bond Counsel expresses no opinion regarding any other tax consequences related to the ownership or disposition of, or the accrual or receipt of interest on, the Bonds. See "TAX MATTERS" herein.

The Bonds are being issued to pay at maturity on June 17, 2009 the principal amount of certain bond anticipation notes issued by the State to finance certain capital expenditures of the State and to finance certain additional capital expenditures of the State. See "DESCRIPTION OF THE BONDS" herein.

Initial Denominations Multiples of \$5,000

Tax Matters

Closing On or about June 10, 2009.

 $\textbf{\textit{Global Book-Entry System}} \quad \text{The Bonds, when is sued, will be registered in the name of Cede \& Co., as the nominee}$ 

of The Depository Trust Company ("DTC"), New York, New York. DTC will act as securities depository (the "Securities Depository") of the Bonds. Purchasers of the Bonds will not receive certificates representing their interests in the Bonds

purchased.

Bond Counsel Edwards Angell Palmer & Dodge LLP. See "TAX MATTERS" herein.

Financial Advisor Public Financial Management, Inc. See "FINANCIAL ADVISOR" herein.

Issuer Contact David G. Lemoine, Treasurer of State. See "MISCELLANEOUS" herein.

Citi Wachovia Bank, N.A.

J.P. Morgan Merrill Lynch & Co. Morgan Stanley

# MATURITIES, AMOUNTS, INTEREST RATES AND PRICES OR YIELDS \$133,345,000

# State of Maine General Obligation Bonds

**Tax-Exempt General Obligation Bonds** 

**Taxable General Obligation Bonds** 

Maturity (June 1)	Principal Amount	Interest Rate	Yield	CUSIP <sup>†</sup>	Maturity (June 1)	Principal Amount	Interest Rate	Price	CUSIP <sup>†</sup>
2011	\$ 1,985,000	5.00%	1.09%	56052AVC7	2010	\$13,335,000	·	100%	56052AVV5
2012	4,070,000	3.00	1.57	56052AVD5	2011	11,355,000	1.417	100	56052AVW3
2012	9,265,000	4.00	1.57	56052AVE3	2011	11,555,000	1.71/	100	30032A V W 3
2013	7,915,000	2.50	1.89	56052AVF0					
2013	5,420,000	4.00	1.89	56052AVG8					
2014	5,000,000	3.00	2.24	56052AVH6					
2014	8,335,000	4.00	2.24	56052AVJ2					
2015	10,230,000	3.00	2.47	56052AVK9					
2015	3,105,000	5.00	2.47	56052AVL7					
2016	5,765,000	3.00	2.67	56052AVM5					
2016	7,570,000	5.00	2.67	56052AVN3					
2017	1,665,000	4.00	2.87	56052AVP8					
2017	11,670,000	5.00	2.87	56052AVQ6					
2018	4,810,000	3.00	3.07	56052AVR4					
2018	8,520,000	5.00	3.07	56052AVS2					
2019	3,330,000	3.50	3.27	56052AVT0					
2019	10,000,000	4.25	3.27	56052AVU7					
Total	\$108,655,000				Total	\$24,690,000			

No dealer, broker, salesperson or other person has been authorized by the State or the Underwriters to give any information or to make any representation, other than those contained in this Official Statement. If given or made, such other information or representation must not be relied upon as having been authorized by the State or the Underwriters. This Official Statement does not constitute an offer to sell or the solicitation of an offer to buy nor shall there be any sale of the Bonds by any person in any jurisdiction in which it is unlawful for such person to make such offer, solicitation or sale. The information and expressions of opinions herein are subject to change without notice and neither the delivery of this Official Statement nor any sale made hereunder shall under any circumstance create any implication that there has been no change in the affairs of the State since the date hereof.

The Underwriters have provided the following sentence for inclusion in this Official Statement. The Underwriters have reviewed the information in this Official Statement in accordance with, and as part of, their respective responsibilities to investors under the federal securities laws as applied to the facts and circumstances of this transaction, but the Underwriters do not guarantee the accuracy or completeness of such information.

IN CONNECTION WITH THIS OFFERING, THE UNDERWRITERS MAY OVERALLOT OR EFFECT TRANSACTIONS THAT STABILIZE OR MAINTAIN THE MARKET PRICE OF THE BONDS AT A LEVEL ABOVE THAT WHICH MIGHT OTHERWISE PREVAIL IN THE OPEN MARKET. SUCH STABILIZING, IF COMMENCED, MAY BE DISCONTINUED AT ANY TIME.

<sup>&</sup>lt;sup>†</sup> Copyright, American Bankers Association. CUSIP numbers have been assigned by an independent company not affiliated with the State and are included solely for the convenience of the holders of the Bonds. The State is not responsible for the selection or uses of the CUSIP numbers and no representation is made as to their correctness on the Bonds or as indicated above. The CUSIP number for a specific maturity is subject to change after the issuance of the Bonds as a result of various subsequent actions including, but not limited to, a refunding in whole or in part of such maturity or as a result of the procurement of secondary market portfolio insurance or other similar enhancement by investors that may be applicable to all or a portion of certain maturities of the Bonds.

# TABLE OF CONTENTS

	<u>Page</u>
INTRODUCTION	
DESCRIPTION OF THE BONDS	1
LITIGATION	
ΓAX MATTERS	
DOCUMENTS ACCOMPANYING DELIVERY OF THE BONDS	4
Absence of Litigation	4
Treasurer's Certificate	4
Legal Opinions	
Secondary Market Disclosure	
RATINGS	
UNDERWRITING	
FINANCIAL ADVISOR	
MISCELLANEOUS	6
APPENDIX A – State of Maine Information Statement	A-1
APPENDIX B – Selected Financial Information Pertaining to the State of Maine	5.4
for Fiscal Years 2004 through 2008	
APPENDIX C – Certain Revenues of the State	C-1
APPENDIX D – Selected Information Regarding Authorized and Outstanding	D 1
Debt of the State	D-1
APPENDIX E – Maine Public Employees Retirement System Actuarial Balance Sheet	Б 1
June 30, 2008	
APPENDIX F – Selected Economic Information with Respect to the State	
APPENDIX G – Proposed Forms of Approving Opinions of Bond Counsel	
APPENDIX H – The Depository Trust Company	
APPENDIX I – Secondary Market Disclosure	1-1

## Governor

John E. Baldacci State House Augusta, Maine

#### **Treasurer of State**

David G. Lemoine 39 State House Station Augusta, Maine 04333

# **Commissioner of Administrative and Financial Services**

Ryan Low State Offices Augusta, Maine

# **Department of the Attorney General of the State of Maine**

Janet T. Mills, Attorney General of the State of Maine William H. Laubenstein, III, Assistant Attorney General State Offices Augusta, Maine

# **Bond Counsel**

Edwards Angell Palmer & Dodge LLP Boston, Massachusetts

## **Financial Advisor**

Public Financial Management, Inc. Boston, Massachusetts

# **Underwriters' Counsel**

Preti Flaherty Beliveau & Pachios, LLP Augusta, Maine

# \$133,345,000 STATE OF MAINE GENERAL OBLIGATION BONDS

#### **INTRODUCTION**

This Official Statement, including the cover page hereof and the Appendices hereto, sets forth certain information in connection with the issuance by the State of Maine (the "State" or "Maine") of its \$108,655,000 Tax-Exempt General Obligation Bonds (the "Tax-Exempt Bonds") and its \$24,690,000 Taxable General Obligation Bonds (the "Taxable Bonds"). The Tax-Exempt Bonds and the Taxable Bonds are referred to collectively in this Official Statement as the "Bonds." The Bonds are authorized by, and are being issued pursuant to, Article IX, Section 14, of the Constitution of the State and certain laws of the State which were ratified by voters of the State voting in elections thereon. See Appendix D hereto. The Bonds will be general obligations of the State.

#### **DESCRIPTION OF THE BONDS**

The Bonds will bear interest from the date of their delivery payable semiannually on June 1 and December 1 of each year, commencing December 1, 2009, until payment of the principal of the Bonds. Interest on the Bonds will be paid on the interest payment dates, and principal of the Bonds will be paid at maturity, to The Depository Trust Company, New York, New York ("DTC") or its nominee as registered owner of the Bonds. So long as DTC or its nominee is the registered owner of the Bonds, disbursement of such payments to DTC is the responsibility of the State, disbursement of such payments to DTC's participants is the responsibility of DTC, and disbursement of such payments to the Beneficial Owners (as defined in Appendix H hereto) is the responsibility of the Direct Participants or Indirect Participants (as defined in Appendix H hereto) as more fully described herein. See Appendix H, "The Depository Trust Company." The Bonds will bear interest at the rates and will mature on the dates and in the amounts set forth on the inside cover page hereof. Interest on the Bonds will be computed on the basis of a 30-day month and a 360-day year.

The Bonds are not subject to redemption prior to maturity.

The Bonds are general obligations of the State and the **full faith and credit** of the State are pledged to the punctual payment of principal of and interest on the Bonds.

Principal of and interest on the Bonds are payable from the General Fund of the State. Article V, Part Third, Section 5 of the Constitution of the State provides that if sufficient funds are not appropriated to pay the principal of and interest on the Bonds when due, then the Treasurer of State is obligated to set apart from the first General Fund revenues received an amount sufficient to make payment of principal of and interest on the Bonds as such principal and interest become due.

The Bonds are being issued to pay at maturity on June 17, 2009 the principal amount of certain bond anticipation notes issued by the State to finance certain capital expenditures of the State and to finance certain additional capital expenditures of the State. See Appendix D hereto.

#### LITIGATION

There is no controversy or litigation of any nature now pending or, to the knowledge of the Department of the Attorney General, threatened, restraining or enjoining the issuance, sale, execution or delivery of the Bonds, or in any way contesting or affecting the validity of the Bonds, or any law or other authorization with respect to the issuance or sale of the Bonds, or the payment of the Bonds, or the existence or powers of the State, or the title to their respective offices of the present officers of the State who are responsible for the issuance, sale, execution or delivery of the Bonds.

The State is a party to numerous lawsuits. Such lawsuits include actions to recover monetary damages from the State, disputes over individual or corporate income taxes, disputes over sales or use taxes, and actions to alter the regulations or administrative practices of the State in such manner as to cause additional costs to the State. The State is not aware of any pending or threatened litigation or claim against the State, the outcome of which will have a material adverse effect on the financial condition of the State; the matters set forth under the heading "Primary Government – Litigation" in Note 15 Commitments and Contingencies to the Financial Statements attached as Appendix B hereto should be noted.

#### **TAX MATTERS**

In the opinion of Edwards Angell Palmer & Dodge LLP, Bond Counsel to the State of Maine ("Bond Counsel"), based upon an analysis of existing laws, regulations, rulings, and court decisions, and assuming, among other matters, compliance with certain covenants, interest on the Tax-Exempt Bonds is excluded from gross income for federal income tax purposes under Section 103 of the Internal Revenue Code of 1986 (the "Code"). Bond Counsel is of the further opinion that interest on the Tax-Exempt Bonds is not a specific preference item for purposes of the federal individual or corporate alternative minimum taxes and is not included in adjusted current earnings when calculating corporate alternative minimum taxable income. The foregoing opinions reflect the enactment of the American Recovery and Reinvestment Act of 2009 which includes provisions that modify the treatment under the alternative minimum tax of interest on certain bonds of state and local government entities. Bond Counsel expresses no opinion regarding any other federal tax consequences arising with respect to the ownership or disposition of, or the accrual or receipt of interest on, the Tax-Exempt Bonds.

The Code imposes various requirements relating to the exclusion from gross income for federal income tax purposes of interest on obligations such as the Tax-Exempt Bonds. Failure to comply with these requirements may result in interest on the Tax-Exempt Bonds being included in gross income for federal income tax purposes, possibly from the date of original issuance of the Tax-Exempt Bonds. The State has covenanted to comply with such requirements to ensure that interest on the Tax-Exempt Bonds will not be included in federal gross income. The opinion of Bond Counsel assumes compliance with these covenants.

Interest on the Taxable Bonds is included in gross income for federal income tax purposes.

Bond Counsel is also of the opinion that, under existing law, interest on the Bonds is excluded from gross income for State of Maine income tax purposes. Bond Counsel has not opined as to other State of Maine tax consequences arising with respect to the Bonds. Bond Counsel has not opined as to the taxability of the Bonds or the income therefrom under the laws of any state other than the State of Maine. Complete copies of the proposed forms of opinions of Bond Counsel are set forth in Appendix G hereto.

To the extent the issue price of any maturity of the Bonds is less than the amount to be paid at maturity of such Bonds (excluding amounts stated to be interest and payable at least annually over the term of such Bonds), the difference constitutes "original issue discount," the accrual of which, to the extent properly allocable to each owner thereof, is treated as interest on the Bonds which is excluded from gross income for federal income tax purposes (in the case of the Tax-Exempt Bonds) and is exempt from Maine personal income taxes. For this purpose, the issue price of a particular maturity of the Bonds is the first price at which a substantial amount of such maturity of the Bonds is sold to the public (excluding bond houses, brokers, or similar persons or organizations acting in the capacity of underwriters, placement agents or wholesalers). The original issue discount with respect to any maturity of the Bonds accrues daily over the term to maturity of such Bonds on the basis of a constant interest rate compounded semiannually (with straight-line interpolations between compounding dates). The accruing original issue discount is added to the adjusted basis of such Bonds to determine taxable gain or loss upon disposition (including sale, redemption, or payment on maturity) of such Bonds. Holders of the Bonds should consult their own tax advisors with respect to the tax consequences of ownership of Bonds with original issue discount, including the treatment of purchasers who do not purchase such Bonds in the original offering to the public at the first price at which a substantial amount of such Bonds is sold to the public.

Bonds purchased, whether at original issuance or otherwise, for an amount greater than the stated principal amount to be paid at maturity of such Bonds, or, in some cases, at the earlier redemption date of such Bonds ("Premium Bonds"), will be treated as having amortizable bond premium for federal income tax purposes and Maine personal income tax purposes. No deduction is allowable for the amortizable bond premium in the case of obligations, such as the Premium Bonds that are Tax-Exempt Bonds, the interest on which is excluded from gross income for federal income tax purposes. However, a holder's basis in a Premium Bond will be reduced by the amount of amortizable bond premium properly allocable to such holder. Holders of Premium Bonds should consult their own tax advisors with respect to the proper treatment of amortizable bond premium in their particular circumstances.

Bond Counsel has not undertaken to determine (or to inform any person) whether any actions taken (or not taken) or events occurring (or not occurring) after the date of issuance of the Tax-Exempt Bonds may adversely affect the value of, or the tax status of interest on, the Tax-Exempt Bonds. Further, no assurance can be given that pending or future legislation, including amendments to the Code, if enacted into law, or any proposed legislation, including amendments to the Code, or any regulatory or administrative development with respect to existing law, will not adversely affect the value of, or the tax status of interest on, the Tax-Exempt Bonds. Prospective holders of the Tax-Exempt Bonds are urged to consult their own tax advisors with respect to proposals to restructure the federal income tax.

Although Bond Counsel is of the opinion that interest on the Tax-Exempt Bonds is excluded from gross income for federal income tax purposes and that interest on the Bonds is exempt from Maine personal income taxes, the ownership or disposition of, or the accrual or receipt of interest on, the Bonds may otherwise affect a holder's federal tax liability (in the case of the Tax-Exempt Bonds) or state tax liability. The nature and extent of these other tax consequences will depend upon the particular tax status of the holder or the holder's other items of income or deduction. Bond Counsel expresses no opinion regarding any such other tax consequences, and holders of the Bonds should consult with their own tax advisors with respect to such consequences.

#### DOCUMENTS ACCOMPANYING DELIVERY OF THE BONDS

## **Absence of Litigation**

Upon delivery of the Bonds, the State will furnish an opinion of the Department of the Attorney General, dated the date of delivery of the Bonds, to the effect that there is no litigation of any nature pending or threatened to restrain or enjoin the issuance or delivery of the Bonds or in any way contesting or affecting the validity of the Bonds or seeking to restrain or enjoin the issuance and sale thereof or the levy or collection of any taxes to pay principal of or interest on the Bonds. In addition, such opinion will state that, based on consultations with certain officers of the State, there is no litigation of any nature now pending or threatened by or against the State wherein an adverse judgment or ruling could have a material adverse effect on the financial condition of the State or adversely affect the power of the State to levy, collect or enforce the collection of taxes or other revenues for the payment of its Bonds which has not been disclosed in this Official Statement.

#### **Treasurer's Certificate**

Upon delivery of the Bonds, the State will furnish a certificate of the Treasurer of State, dated the date of delivery of the Bonds, to the effect that to the best of his knowledge this Official Statement does not contain any untrue statement of a material fact or omit to state any material fact necessary to make the statements herein, in light of the circumstances under which they were made, not misleading.

# **Legal Opinions**

The opinions of Edwards Angell Palmer & Dodge LLP (i) approving the authorization and issuance of the Bonds and (ii) with respect to the tax-exempt status of the Tax-Exempt Bonds will be delivered at the time of delivery of the Bonds in substantially the forms set forth in Appendix G to this Official Statement.

## **Secondary Market Disclosure**

In order to assist the underwriters who are purchasing the Bonds (the "Underwriters") in complying with the Municipal Securities Disclosure Rule, 17 CFR §240.15c2-12 (the "Rule"), promulgated by the Securities and Exchange Commission, the State will undertake in the Bonds to provide annual reports and notices of certain events. Such undertakings of the State are summarized in Appendix I hereto.

The State has never failed to comply in all material respects with any previous undertakings with respect to the Rule to provide annual financial information or notices of material events.

#### **RATINGS**

Moody's Investors Service, Inc., and Standard & Poor's Ratings Services, a division of The McGraw-Hill Companies, Inc., have assigned their municipal bond ratings of "Aa3" and "AA," respectively, to the Bonds. The State has furnished such rating agencies with certain information and materials concerning the Bonds and the State, some of which is not included in this Official Statement. Generally, each such rating agency bases its ratings on such information and materials and also on such investigations, studies and assumptions as each may undertake or establish independently.

The ratings are not a recommendation to buy, sell or hold the Bonds and each such rating should be evaluated independently. Each such rating is subject to change or withdrawal at any time and any such change or withdrawal may affect the market price or marketability of the Bonds. Neither the State nor the Underwriters have undertaken any responsibility either to bring to the attention of the owners of the Bonds any proposed change in or withdrawal of any rating of the Bonds or to oppose any such change or withdrawal.

#### **UNDERWRITING**

The Bonds are being purchased by the Underwriters for whom Citigroup Global Markets Inc. is acting as representative. The Underwriters have agreed to purchase the Bonds at a price of \$141,244,433.79, which purchase price reflects an Underwriters' discount, from the public offering price of the Bonds, in the amount of \$567,735.51. The purchase contract relating to the Bonds provides that the Underwriters will purchase all of the Bonds, if any Bonds are purchased, the obligation to make such purchase being subject to certain terms and conditions set forth in the purchase contract, subject to the approval of certain legal matters by Preti Flaherty Beliveau & Pachios, LLP, counsel for the Underwriters. The initial public offering prices of the Bonds stated on page ii hereof may be changed, from time to time, by the Underwriters. The State has been advised by the Underwriters that (i) they presently intend to make a market in the Bonds, (ii) they are not, however, obligated to do so, (iii) any market making may be discontinued at any time, and (iv) there can be no assurance that an active public market for the Bonds will develop. The Underwriters may offer and sell the Bonds to certain dealers (including dealers depositing the Bonds into unit investment trusts, certain of which may be sponsored or managed by one or more of the Underwriters) and others at a price lower than the public offering price of the Bonds stated on the inside cover page hereof.

Citigroup Inc. and Morgan Stanley & Co. Incorporated, each one of the Underwriters, have entered into a retail brokerage joint venture. As part of the joint venture each of Citigroup Global Markets Inc. and Morgan Stanley & Co. Incorporated will distribute municipal securities to retail investors through the financial advisor network of a new broker-dealer, Morgan Stanley Smith Barney LLC. This distribution arrangement became effective on June 1, 2009. As part of this arrangement, each of Citigroup Global Markets Inc. and Morgan Stanley & Co. Incorporated will compensate Morgan Stanley Smith Barney LLC for its selling efforts in connection with their respective allocations of the Bonds.

J.P. Morgan Securities Inc., one of the Underwriters, has entered into an agreement (the "Distribution Agreement") with UBS Financial Services Inc. for the retail distribution of certain municipal securities offerings, including the Bonds, at the original issue prices. Pursuant to the Distribution Agreement, J.P. Morgan Securities Inc. will share a portion of its underwriting compensation with respect to the Bonds with UBS Financial Services Inc.

#### FINANCIAL ADVISOR

Public Financial Management, Inc. ("PFM") has served as financial advisor to the State for the issuance of the Bonds. PFM is not obligated to undertake, and has not undertaken, either to make an independent verification of or to assume responsibility for, the accuracy, completeness, or fairness of the information contained in the Official Statement. PFM is an independent financial advisory firm and is not engaged in the business of underwriting, trading, or distributing securities or other public securities.

#### **MISCELLANEOUS**

Any provisions of the constitution of the State, of all laws and of other documents set forth or referred to in this Official Statement are only summarized, and such summaries do not purport to be complete statements of any of such provisions. Only the actual text of such provisions can be relied upon for completeness and accuracy.

This Official Statement contains certain forward-looking statements that are subject to a variety of risks and uncertainties that could cause actual results to differ from the projected results, including without limitation general economic and business conditions, conditions in the financial markets, the financial condition of the State and various state agencies and authorities, receipt of federal grants, litigation, arbitration, force majeure events and various other factors that are beyond the control of the State and its various agencies and authorities. Because of the inability to predict all factors that may affect future decisions, actions, events or financial circumstances, what actually happens may be different from what is set forth in such forward-looking statements. Forward-looking statements are indicated by use of such words as "may," "should," "intends," "expects," "believes," "anticipates," "estimates" and others.

All estimates and assumptions in this Official Statement have been made on the best information available and are believed to be reliable, but no representations whatsoever are made that such estimates and assumptions are correct. So far as any statements in this Official Statement involve any matters of opinion, whether or not expressly so stated, they are intended merely as such and not as representations of fact. The various tables may not add due to rounding of figures.

Neither the office of the State Auditor, nor any other independent accountants, have compiled, examined or performed any procedures with respect to any financial information contained herein, nor have they expressed any opinion or any other form of assurance on such information.

The information, estimates and assumptions and expressions of opinion in this Official Statement are subject to change without notice. Neither the delivery of this Official Statement nor any sale made pursuant to this Official Statement shall, under any circumstances, create any implication that there has been no change in the affairs of the State or its agencies, authorities or political subdivisions since the date of this Official Statement, except as expressly stated.

Questions regarding this Official Statement or requests for additional information concerning the State should be directed to David G. Lemoine, State Treasurer, 39 State House Station, Augusta, Maine 04333, telephone: 207-624-7477; facsimile: 207-287-2367.

STATE OF MAINE

By: /s/David G. Lemoine

David G. Lemoine Treasurer of State

Dated: June 2, 2009



# STATE OF MAINE GENERAL OBLIGATION BONDS

# APPENDIX A

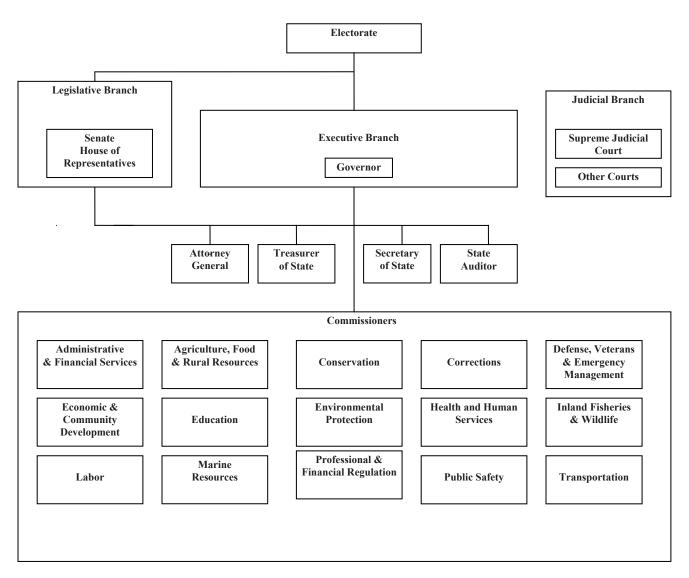
# **State of Maine Information Statement**

# **TABLE OF CONTENTS**

GOVERNMENTAL ORGANIZATION	A-2	Debts of the State	A-24
Executive Branch	A-2	Lease Financing Agreements	A-25
Governor	A-2	Retirement Obligations	A-25
Governor's Cabinet	A-3	Post-Employment Health Care Benefits	
Secretary of State	A-3	Employee Relations	
Treasurer of State	A-3	Interfund Transactions	
Attorney General	A-4	REVENUES OF THE STATE	
The Legislature	A-5	General	A-30
The Judiciary		Certain State Taxes	A-31
Independent Authorities and Agencies	A-7	Individual Income Tax	A-31
County and Municipal Government		Sales and Use Taxes	A-31
FISCAL MANAGEMENT	A-7	Corporate Income Tax	A-32
Department of Administrative and Financial		Certain Motor Fuel Taxes	
Services	A-7	Tobacco Master Settlement Agreement	A-32
Constitutional Debt Limit	A-8	State Investment Pool.	A-33
Overview of the Budget Process	A-8	CERTAIN PUBLIC INSTRUMENTALITIES	A-34
Revenue Forecasting	A-10	Maine Governmental Facilities Authority	A-34
Statutory Responsibilities	A-10	Finance Authority of Maine	A-34
Fiscal Year 2009 Reports	A-11	Maine State Housing Authority	A-35
General Fund Appropriation Limit	A-12	Maine Municipal Bond Bank	A-35
Citizen Initiated Legislation		Maine Health and Higher Educational Facilities	
The Accounting System	A-16	Authority	A-36
Accounting Reports and Practices		Maine Educational Loan Authority	A-36
Department of Audit	A-18	Loring Development Authority	A-36
Audit Reports	A-18	University of Maine System	A-37
STATE BUDGETS	A-18	Maine Turnpike Authority	A-37
CERTAIN EXPENDITURES AND OBLIGATIONS	SA-21	Maine Public Utility Financing Bank	A-37
General Fund Expenditures	A-21	Maine Port Authority	A-37
Education Funding			
Health and Human Services Funding	.A-23		

#### **GOVERNMENTAL ORGANIZATION**

The State of Maine (the "State" or "Maine") became the twenty-third of the United States in 1820. The government of the State is divided into three distinct branches, the legislative, executive and judicial, as outlined in the chart below.



#### **Executive Branch**

The Offices of Governor, Secretary of State, Treasurer of State and Attorney General are created by the Constitution of the State. The Governor is elected quadrennially at a general election and is limited to two consecutive four-year terms of office. The second term of the present Governor began in January 2007. The Secretary of State, Treasurer of State and Attorney General are each elected biennially by a joint ballot of the state Senators and Representatives in convention. A person may not serve more than four consecutive terms as either Secretary of State, Treasurer of State or Attorney General.

**Governor**. The executive power of the State, including the power to recommend measures to the Legislature, and the power to appoint, with the advice and consent of the Senate, certain officers of

State government, is vested in the Governor. The Governor is responsible for the enforcement of the laws of the State.

**Governor's Cabinet**. The Governor's cabinet, which assists the Governor in administration and policymaking, includes the commissioners who head the 15 executive departments and who serve at the pleasure of the Governor.

**Secretary of State**. The Secretary of State, a constitutional officer, serves as executive head of the Department of the Secretary of State, and is authorized to keep his office at the seat of government. have the custody of the state seal and preserve all records in such office at the expense of the State; to keep and preserve the records of all the official acts and proceedings of the Governor, Senate and House of Representatives, and, when required, lay the same before either branch of the Legislature, and perform such other duties as are enjoined by the Constitution or required by law. The Secretary of State attends the Governor, Senate and House of Representatives as they shall respectively require; appoints and renews all notaries public commissions; prepares commissions for appointees, justices of the peace, and certificates of election to office for presentation to the Governor under the seal of the State; distributes printed information and instructions, ballots and blanks for all election returns required by law to clerks of the several towns; files articles of incorporation; files notices of certain security interests and performs other receiving, filing and recording functions for which fees may be collected; files rules adopted pursuant to the Administrative Procedure Act; annually registers motor vehicles and issues licenses for operators thereof; issues certificates of title, licenses new and used car dealers; maintains official state records considered to be permanently valuable; administers the State's address confidentiality program; and supervises the Department's subdivisions as required by statute and recommends to the Legislature such changes as may be required to modernize and improve the functions and services rendered by the Department.

Treasurer of State. The Treasurer of State, a constitutional officer, is authorized to receive and keep records of all items of income accruing to the State; to deposit such items in banks, reconciling said balances and temporarily investing idle funds; to sell bonds of the State as approved by law and keep records pertaining to such debt; to maintain monthly exhibits concerning these moneys; to enter into contracts or agreements with banks for custodial care and servicing of negotiable securities belonging to the State; and to establish accounts with such banks for servicing State agencies. The Treasurer of State also administers the Unclaimed Property Program. The Treasurer of State is an ex officio member of the boards of several authorities and bodies established by the State, including the Maine Municipal Bond Bank, the Maine Public Employees Retirement System, the Maine Health and Higher Educational Facilities Authority, the Maine Governmental Facilities Authority, the Maine State Housing Authority, the Finance Authority of Maine, the Maine Public Utility Financing Bank, the Adaptive Equipment Loan Board, the Northern Maine Transmission Corporation, the Dirigo Health Agency Board of Trustees and the Maine Educational Loan Authority, and is Chair of the NextGen Investment Advisory Board.

The Treasurer of State is responsible daily for the investment of those funds not required to meet current expenditures. Daily deposits are placed in local depositories statewide, wired daily to a central working account and invested fully. All check disbursements are made by the Treasurer of State on warrants issued by the State controller. Funds are disbursed on bank accounts established under competitive bidding. Account costs are offset by compensating balances. Funds are transferred from receipt accounts to disbursement accounts by wire as needed to meet balance requirements.

The Treasurer of State maintains a record of all receipts, disbursements and transfer activity and balances to the State controller monthly. The Treasurer of State maintains the records of the

investments of the State through the State investment pool. The investment pool comprises the entire cash availability of the State (all funds) as well as component units that elect to participate. Monthly transfers of earnings are made by the Treasurer of State to participating funds. The Treasurer of State compiles a listing of State investments held monthly.

When there is excess money in the State Treasury that is not needed to meet current obligations, the Treasurer of State may invest, with the concurrence of the State controller or the Commissioner of Administrative and Financial Services and with the consent of the Governor, those amounts in bonds, notes, certificates of indebtedness or other obligations of the United States and its agencies and instrumentalities that mature not more than 36 months from the date of investment, or in repurchase agreements that mature within the succeeding 12 months that are secured by obligations of the United States and its agencies and instrumentalities, prime commercial paper, tax-exempt obligations and corporate bonds rated "AAA" that mature not more than 36 months from the date of investment, or banker's acceptances or so-called "no-load" shares of any investment company registered under applicable Federal law that complies with certain Federal guidelines and maintains a constant share price.

Attorney General. The Attorney General's primary responsibility is to protect public rights and preserve order through serving as the State's chief law officer and legal representative of the State. In this capacity, the Attorney General ensures enforcement of Maine laws through instituting, conducting, and maintaining such actions and proceedings as the public interest may require. No State agency may appear and advocate positions before a court without the approval of the Attorney General.

The Department of the Attorney General is authorized to (a) appear for the State, or any State agency or official, in all civil actions and proceedings in which the State is a party or interested, or in which the official acts of such officers are questioned in State or Federal courts or Federal agencies; (b) control and direct the investigation and prosecution of homicides and other major crimes, including frauds against the State; (c) render all legal services required by State officers, boards and commissions in matters relating to their official duties; (d) issue written opinions upon questions of law submitted by the Governor, the head of any State department or agency, or by either branch of the Legislature or any member of the Legislature on legislative matters; (e) enforce due application of funds given or appropriated to public trusts and charities within the State and prevent breaches of trust in the administration thereof; (f) consult with and advise the District Attorneys in matters relating to their duties, and, in the discretion of the Attorney General, act in place of or with them in instituting and conducting prosecutions for crime; and (g) administer and enforce the State unfair trade practices and antitrust laws.

Beyond the general purposes discussed above, the Attorney General has a wide range of duties which the office is specifically directed to perform. Those duties include a review and approval as to form and legality of all regulations of State agencies subject to the Administrative Procedure Act. Among other specific statutory functions, the Attorney General must also review and approve write-offs of debts owed to the State, enforce standards of conduct of the legal profession and participate in making investment decisions regarding the State trust funds.

The Attorney General is an ex officio member of many State agencies, including the Baxter State Park Authority, the Judicial Council, the Criminal Law Advisory Commission, the Maine Criminal Justice Planning and Assistance Agency, and the Advisory Committees to the Supreme Judicial Court on Civil Rules and Criminal Rules.

# The Legislature

The legislative power of the State is vested in a Senate and a House of Representatives (collectively, the "Legislature"), each of which has a negative on the other. The Senate consists of 35 members and the House of Representatives consists of 151 members, all of whom are elected for two-year terms from single-member districts. A person may not serve more than four consecutive terms as either a senator or a representative.

The Legislature is organized into 17 Joint Standing Committees, each comprised of 3 Senators and 10 Representatives. Current Joint Standing Committees are: Agriculture, Conservation and Forestry; Appropriations and Financial Affairs; Business, Research and Economic Development; Criminal Justice and Public Safety; Education and Cultural Affairs; Health and Human Services; Inland Fisheries and Wildlife; Insurance and Financial Services; Judiciary; Labor; Legal and Veterans Affairs; Marine Resources; Natural Resources; State and Local Government; Taxation; Transportation; and Utilities and Energy. From time to time, the Legislature has established joint select committees on such matters as property tax reform, research and development, corrections, Indian affairs and rules.

The Legislature of the State convenes in even-numbered years on the first Wednesday of December following the general election in what is designated the first regular session of the Legislature and also convenes on the first Wednesday after the first Tuesday of January in the subsequent even-numbered year in what is designated the second regular session of the Legislature. The business of the second regular session of the Legislature is limited to budgetary matters, legislation in the Governor's call, legislation of an emergency nature admitted by the Legislature, legislation referred to committees for study and report by the Legislature in the first regular session and legislation presented to the Legislature by written petition of the voters pursuant to the Constitution of the State. The Legislature may convene at such other times in special session on the call of the President of the Senate and the Speaker of the House, with the consent of the majority of the members of the Legislature of each political party, all members of the Legislature having first been polled. The Governor may, on extraordinary occasions, also convene special sessions of the Legislature.

The Constitution requires the Legislature to enact appropriate statutory limits on the length of the first and second regular sessions. Under the statute currently in effect, the first regular session of the Legislature adjourns no later than the third Wednesday in June and the second regular session of the Legislature adjourns no later than the third Wednesday in April. The Legislature, in the case of emergency, may by a vote of two-thirds of the members of each of the Senate and House of Representatives present and voting, extend the date for adjournment by no more than five legislative days, and, in the case of further emergency, further extend the date for adjournment by five additional legislative days. The times for adjournment for the first and second regular sessions may also be extended for one additional legislative day for the purpose of considering any veto by the Governor of any bill or resolution passed by the Legislature.

The Legislature, with certain exceptions, is authorized to make and establish all reasonable laws and regulations for the defense and benefit of the people of the State, not repugnant to the Constitution of the State, nor to that of the United States. Legislation enacted by the Legislature may be vetoed by the Governor. The Governor's veto may be overridden by the subsequent vote of at least two-thirds of each of the House of Representatives and the Senate. The Governor also has "line-item" veto power to decrease appropriations or allocations and to increase deappropriations or deallocations within one day after the Governor receives legislation for approval. The Governor's "line-item" veto may be overridden by the subsequent vote of at least a majority of each of the House of Representatives and the Senate. Legislation does not become effective until 90 days after the recess of the session of the

Legislature in which it was passed, unless in case of emergency the Legislature shall, by a vote of twothirds of all the members elected to each of the House of Representatives and the Senate, otherwise direct.

The Constitution of the State provides that, upon written petition by voters equal to not less than 10% of the total vote cast in the last gubernatorial election preceding such petition and filed on or before the ninetieth day after recess of the Legislature requesting that legislation passed by the Legislature but not then in effect be submitted to referendum for ratification by a majority of those voting thereon, such legislation does not take effect, if at all, until thirty days after the Governor has announced that such legislation has been ratified by the voters. Any such ratification vote would take place at the next statewide or general election, not less than 60 days after the Governor has proclaimed that sufficient signatures have been submitted.

The Constitution of the State provides that, by written petition, voters equal to not less than 10% of the total vote cast in the last gubernatorial election preceding such petition and filed before a regular session of the Legislature, may propose legislation to the Legislature for its consideration. The legislation, unless adopted by the Legislature without change, must be submitted to referendum in the next November after the Legislature recesses.

Pursuant to the Constitution of the State, legislative enactments, including bills, orders or resolutions, may originate in either the Senate or the House of Representatives, and may be altered, amended, or rejected in the other, but all bills for raising a revenue shall originate in the House of Representatives, but the Senate may propose amendments as in other cases, provided that the Senate shall not, under color of amendment, introduce any new matter which does not relate to raising a revenue.

# The Judiciary

The judicial power of the State is vested in the Supreme Judicial Court and such other courts as the Legislature may establish. The Legislature has established the Superior Court and the District Court. The courts are administered by the Administrative Office of the Courts under the direction of the State Court Administrator, who is appointed by and serves at the pleasure of the Chief Justice. In addition, the Constitution of the State provides for probate courts in each of the 16 counties of the State.

The Supreme Judicial Court is the highest court in Maine, and as the Law Court is the court of final appeal. It consists of the Chief Justice and six Associate Justices, each of whom is appointed by the Governor with the consent of the Legislature for a seven-year term.

The Superior Court and the District Court are both trial courts of limited, complimentary jurisdiction. The Superior Court offers jury trials and the District Court does not. The Superior Court consists of a Chief Justice and 16 justices, who are appointed by the Governor with the consent of the Legislature for a seven-year term. The Superior Court holds sessions in each of the 16 counties.

The District Court consists of a Chief Judge, a Deputy Chief Judge and 34 judges, each of whom is appointed by the Governor with the consent of the Legislature for a seven-year term. There are 13 districts and several divisions of the court.

#### **Independent Authorities and Agencies**

The State has established several independent authorities and agencies, the budgets of which are not included in the annual budget of the State. Certain of these authorities and agencies receive

appropriations from the State from time to time. Certain of these authorities and agencies are authorized by the statutes creating such authorities and agencies to issue bonds and to undertake financial obligations, payment of which are secured in part by special reserve funds ("Capital Reserves") to which the State may appropriate funds in order to maintain the Capital Reserves at amounts determined by such statutes or by such authorities and agencies (a "Capital Reserve Provision"). While the bonds and obligations of such authorities and agencies and the Capital Reserve Provisions do not constitute legally enforceable obligations of the State or create any debt on behalf of the State, the Constitution of the State does not prohibit future Legislatures from appropriating sums requested by any such authority or agency in compliance with its Capital Reserve Provision. Certain of these authorities and agencies have been authorized by statute to insure or guarantee repayment of certain loans and bonds. See "Fiscal Management - Constitutional Debt Limit" and "Certain Public Instrumentalities" herein.

# **County and Municipal Government**

The State is divided into 16 county governments responsible for various functions, including the operation of county jails and registries of probate and deeds. Each county government assesses the costs of its operations upon the cities, towns and unorganized places located within the county. A law which took effect in 2008 modified the responsibility of county governments to operate county jails. That law is intended to produce savings in State General Fund expenditures for county jail operations in future fiscal years and also established a State board of corrections, the purpose of which is to develop and implement a unified State and county correctional system.

The State is further divided into 22 cities, 434 towns, and 36 plantations which exercise the functions of municipal government, including the provision of elementary and secondary education. There are also 426 unorganized townships, a number of unorganized coastal and inland islands, and three Indian Reservations. Cities are governed by several variations of the mayor and council form of government. In most towns, executive power has been placed in a board of three, five, or seven selectmen, elected to terms of from one to three years and legislative power has been retained by the voters themselves, who assemble in periodic open town meetings. There are various regional districts for school, water supply, solid waste, wastewater disposal and other purposes.

Municipal revenues consist of property taxes, local aid (including State subsidies for education and revenue sharing), local receipts (including motor vehicle and watercraft excise taxes, fines, license and permit fees, charges for local services and investment income) and other sources.

#### FISCAL MANAGEMENT

# **Department of Administrative and Financial Services**

The Department of Administrative and Financial Services, under the supervision and control of the Commissioner of Administrative and Financial Services, is the principal fiscal department of State government. The Commissioner of Administrative and Financial Services has certain duties and authorities, including serving as the Governor's principal fiscal aide, coordinating financial planning and programming activities of the State government for review and action by the Governor, preparing and reporting to the Governor and the Legislature such financial data or statistics as may be required or requested by them, planning with respect to the fiscal needs of State government and ensuring that all publications stating the salary of a State employee also state the value of the employee's fringe benefits. The Department of Administrative and Financial Services includes the Bureau of the Budget, headed by the State budget officer, the Office of the State Controller and the Bureau of Maine Revenue Services, headed by the State tax assessor.

#### **Constitutional Debt Limit**

Article IX, Section 14, of the Constitution of the State provides that the Legislature shall not at any time create any debt or debts, liability or liabilities, on behalf of the State, which shall singly, or in the aggregate, with previous debts and liabilities incurred, exceed \$2,000,000, (i) except to suppress insurrection, to repel invasion, or for purposes of war; (ii) except for temporary loans to be paid out of money raised by taxation during the fiscal year in which they are made; and (iii) excepting also that whenever two-thirds of both the Senate and the House of Representatives shall deem it necessary, by proper enactment ratified by a majority of the electors voting thereon at a general or special election, the Legislature may authorize the issuance of bonds on behalf of the State at such times and in such amounts and for such purposes as may be approved by such action. The issuance of the Bonds described in this Official Statement is authorized pursuant to certain enactments which have been ratified by a majority of the voters at various elections. See Appendix D, "Selected Information Regarding Authorized and Outstanding Debt of the State - Authorized Expenditures," herein. Temporary loans to be paid out of moneys raised by taxation during any fiscal year shall not exceed in the aggregate during the fiscal year in question an amount greater than ten percent of all the moneys appropriated, authorized and allocated by the Legislature from undedicated revenues to the General Fund and dedicated revenues to the Highway Fund for that fiscal year, exclusive of proceeds or expenditures from the sale of bonds, or greater than one percent of the total valuation of the State, whichever is the lesser.

The Constitution also allows the Legislature to authorize the issuance of bonds (i) in the amount of up to \$4,000,000 to guarantee student loans; (ii) to insure payments on up to \$4,000,000 of mortgage loans for war veterans; and (iii) to insure payments on up to \$90,000,000 of mortgage loans for industrial, manufacturing, fishing agricultural and recreational enterprises. The Finance Authority of Maine is authorized to guarantee student loans and to insure payments on certain mortgage loans. See "Certain Public Instrumentalities – Finance Authority of Maine" herein. The Constitution also allows the Legislature to authorize the issuance of bonds to insure payments on up to \$1,000,000 of mortgage loans for Indian housing. The Maine State Housing Authority is authorized to insure payments on mortgage loans for Indian housing. See "Certain Public Instrumentalities – Maine State Housing Authority" herein. Although the Constitution also allows the Legislature to authorize the issuance of bonds to insure the payment of revenue bonds of the Maine School Building Authority on school projects not exceeding \$6,000,000, the statutory authorization for insurance of Maine School Building Authority revenue bonds has been repealed. No bonds are outstanding pursuant to any of the authorizations described in this paragraph.

## **Overview of the Budget Process**

The budget of the State government must present a complete financial plan for each fiscal year of the ensuing period of two fiscal years, commencing July 1 in odd-numbered years. The budget must set forth all proposed expenditures for the administration, operation and maintenance of the departments and agencies of State government, all interest and debt redemption charges during each fiscal year and all expenditures for capital projects to be undertaken and executed during each fiscal year of such two-year period. In addition, the budget must set forth the anticipated revenues of the State government and any other means of financing expenditures proposed for each fiscal year of such two-year period.

The State budget consists of a budget message by the Governor (or the Governor-elect) that outlines the financial policy of the State government for the ensuing period of four fiscal years, describing in connection therewith the important features of the financial plan. The Governor's budget

overview must also lay out a vision for the state's long-range financial plan and describe how the proposed budget complements that longer vision, which includes the upcoming biennium and the two succeeding biennia.

The budget includes a general budget summary setting forth the aggregate figures of the budget showing the balance between total proposed expenditures and total anticipated revenues, together with other means of financing the budget for each fiscal year of the ensuing two fiscal years, contrasted with the corresponding figures for the last completed fiscal year and the fiscal year in progress. For information regarding the revenue projection process, see "Fiscal Management – Revenue Forecasting" below. The budget specifically describes the estimated loss in revenue during the last completed fiscal year and the fiscal year in progress and the anticipated loss in revenue for each fiscal year of such two-year period caused by tax expenditures provided by law. The general budget summary must be supported by explanatory schedules or statements, classifying the expenditures contained therein by organization units, objects and funds, and the income by organization units, sources and funds. The budget also includes statements of the bonded indebtedness of the State government showing the debt redemption requirements, the debt authorized and unissued, and the condition of the sinking funds.

Pursuant to Public Laws of Maine 2005, chapter 2 ("2005 Chapter 2"), the total General Fund appropriation for each of the two fiscal years in the biennial budget may not exceed the General Fund appropriation limit established by law. See "Fiscal Management – General Fund Appropriation Limit." 2005 Chapter 2 became effective for fiscal biennia of the State beginning July 1, 2005 and is subject to modification or repeal at any time by the Legislature.

On or before September 1 of even-numbered years, all departments and other agencies of the State government and corporations and associations receiving or desiring to receive State funds must prepare and submit to the State budget officer estimates of their expenditure and appropriation requirements for each fiscal year of the ensuing two-year fiscal period contrasted with the corresponding figures of the last completed fiscal year and the estimated figures for the fiscal year in progress. The growth in the state's General Fund appropriations is limited by law to the ten-year average annual growth in real personal income (not to exceed 2.75%) plus the ten-year average in population growth. State general purpose aid for kindergarten to grade 12 education ("GPA") is excluded from the General Fund appropriation limit until such time as the State's share of education funding reaches 55% of total state and local education funding. See "Fiscal Management – General Fund Appropriation Limit" below.

The Governor (or the Governor-elect), with the assistance of the State budget officer, reviews the budget estimates and may alter, revise, increase or decrease the items of the estimates as may be deemed necessary in view of the needs of the various departments and agencies and the total anticipated income of the State government during the ensuing two-year fiscal period. The State budget officer, at the direction of the Governor (or the Governor-elect), then prepares a State budget in the form required by law. The Governor must transmit the budget to the Legislature not later than the Friday following the first Monday in January of odd-numbered years. A Governor-elect to his first term of office must transmit the State budget to the Legislature not later than the Friday following the first Monday in February in odd-numbered years.

Not later than June 1 of each year, the head of each department and agency of State government must submit to the State Bureau of the Budget a work program for the ensuing fiscal year. Such work program must include all appropriations, revenues, transfers and other funds made available to that department or agency for its operation and maintenance and for the acquisition of property, and must show the requested allotments of said sums by quarters for the entire fiscal year, classified to show

allotments requested for specific amounts for personal services, capital expenditures and amounts for all other departmental expenses. The Governor, with the assistance of the State budget officer, reviews the requested allotments with respect to the work program of each department or agency and may revise, alter or change its allotments before approving the same. The aggregate of such allotments may not exceed the total sums made available to each department or agency for the fiscal year in question. The State budget officer transmits a copy of the allotments as approved by the Governor to the head of the department or agency concerned and also a copy to the State controller. The State controller authorizes all expenditures to be made from the sums available on the basis of such allotments and not otherwise. Thereafter, the head of any department or agency of the State government may request, and the Governor may approve, revisions of the allotments for the remaining quarters of a fiscal year.

Whenever it appears to the Commissioner of Administrative and Financial Services that the anticipated income and other available funds of the State will not be sufficient to meet the expenditures authorized by the Legislature, the Commissioner so reports in writing to the Governor and to certain officers of the Legislature. After receiving the report, the Governor may temporarily curtail allotments equitably so that expenditures will not exceed the anticipated income and other available funds. The Governor, upon the curtailment of any allotment, notifies certain officers of the Legislature of the specific allotments curtailed, the extent of curtailment of each allotment and the effect of each curtailment on the objects and purposes of the program so affected.

No State department or agency may make expenditures of any Federal funds or expenditures in anticipation of receipt of Federal funds for any new or expanded programs, unless such Federal funds are approved by the Legislature. The Governor may authorize the expenditure of such Federal funds for a period not to exceed twelve calendar months and shall notify the Office of Fiscal and Program Review of the Legislature of such action.

# **Revenue Forecasting**

Statutory Responsibilities. A Revenue Forecasting Committee is responsible for providing the Governor, the Legislature and the State budget officer with analyses, findings and recommendations relating to the projection of revenues for the General Fund and the Highway Fund based on economic assumptions recommended by the Consensus Economic Forecasting Commission. The Revenue Forecasting Committee includes the State budget officer, the State tax assessor, the State economist, an economist on the faculty of the University Maine System selected by the chancellor, the Director of the Office of Fiscal and Program Review of the Legislature and another member of the Legislature's nonpartisan staff familiar with revenue estimating issues appointed by the Legislative Council. The Revenue Forecasting Committee meets at least four times a year.

The Revenue Forecasting Committee develops current fiscal biennium and two ensuing fiscal biennia revenue projections using the economic assumptions recommended by the Consensus Economic Forecasting Commission. The Revenue Forecasting Committee submits recommendations for State revenue projections for the next two fiscal biennia and analyzes revenue projections for the current fiscal biennium. No later than December 1 of each even-numbered year, the Revenue Forecasting Committee submits to the Governor, certain members of the Legislature and the State budget officer analyses, findings and recommendations for General Fund and Highway Fund revenue projections for the next two fiscal biennia. No later than May 1 and December 1 of each odd-numbered year and no later than March 1 and December 1 of each even-numbered year, the Revenue Forecasting Committee submits to the Governor, certain members of the Legislature and the State budget officer analyses,

findings and recommendations for adjustments to General Fund and Highway Fund revenue for the current and ensuing fiscal biennia.

The Revenue Forecasting Committee makes all determinations necessary to calculate the General Fund appropriation limit established by law. See "Fiscal Management – General Fund Appropriation Limit."

The State budget officer uses the revenue projections of the Revenue Forecasting Committee in setting revenue estimates for inclusion in the State budget and in preparing General Fund and Highway Fund revenue and expenditure forecasts for the budget.

The Consensus Economic Forecasting Commission is responsible for providing the Governor, the Legislature and the Revenue Forecasting Committee with analyses, findings and recommendations representing State economic assumptions relevant to revenue forecasting. The Consensus Economic Forecasting Commission consists of five members appointed by the Governor as provided by law. Each Consensus Economic Forecasting Commission member must have professional credentials and demonstrated expertise in economic forecasting. The Consensus Economic Forecasting Commission meets at least four times a year.

The Consensus Economic Forecasting Commission develops five-year and ten-year macroeconomic secular trend forecasts and one-year, two-year and four-year economic forecasts. The Consensus Economic Forecasting Commission submits recommendations for State economic assumptions for the next fiscal biennium and analyzes economic assumptions for the current fiscal biennium. No later than November 1 of each even-numbered year, the Commission submits to the Governor, the Revenue Forecasting Committee and certain members of the Legislature analyses, findings and recommendations for economic assumptions related to revenue forecasting for the next fiscal biennium. No later than April 1 and November 1 of each odd-numbered year and no later than February 1 and November 1 of each even-numbered year, the Commission submits to the Governor, the Revenue Forecasting Committee and certain members of the Legislature the Commission's findings and recommendations for adjustments to the economic assumptions for the current fiscal biennium.

**Fiscal Year 2009 Reports.** The Consensus Economic Forecasting Commission issued its report dated April 1, 2009 which refined the forecast it released in November 2008 and made a number of adjustments to that forecast. This most recent forecast reflects a sharp decline in both national and state economic activity that began to reveal itself in the late fall of 2008. The newest forecast estimates that this decline will result in a continued weakening in the labor market through calendar year 2009 and the beginning of calendar year 2010, with recovery beginning in late 2010. The forecast for annual percentage change in wage and salary employment growth for calendar year 2009 was reduced from the November level of (0.7%) to (3.8%), with growth remaining (1.6%) in calendar year 2010; the forecast improves in calendar year 2011 with the annual percentage change projected to be 1.4%. The Commission also adjusted its forecast of annual percentage change in personal income, reducing it from 2.6% to 1% for the current calendar year; estimates for calendar year 2010 and 2011 were adjusted downward from 3.9% and 4% to 1.2% and 2.8%, respectively. The annual percentage change in inflation was adjusted, as well, moving from 2.5% in calendar year 2009 to (1.4%), from 2.5% in calendar year 2010 to 1.7% and from 2.2% in calendar year 2011 to 2.3%.

In its December 2008 report, the Revenue Forecasting Committee projected a decrease of approximately \$140,000,000 in General Fund revenues for fiscal year 2009 and a decrease of approximately \$330,000,000 for the 2010-2011 biennium. The impact of these revenue downturns was addressed in a supplemental budget enactment for fiscal year 2009 and in the Governor's budget

recommendations for the fiscal year 2010-2011 biennium, described under the caption "State Budgets" herein. The December 2008 report reflected the updated November 2008 forecast of the Consensus Economic Forecasting Commission.

The Revenue Forecasting Committee met in late April and issued a revised forecast on May 1, 2009. This was the first forecast under the new statutory reporting dates. Given the concerns regarding the effect of the decline of financial markets late in calendar year 2008, the additional information gathered from the April income tax collections was critical and resulted in additional downward adjustments to the Committee's assumptions for income tax liability from capital gains. The revised economic forecast reflects significant reductions to projections for individual income and sales taxes, despite consideration of the impact of the American Recovery and Reinvestment Act of 2009 ("ARRA").

The May 2009 report reflects a decrease of approximately \$129.3 million in General Fund revenues in fiscal year 2009 and a decrease of \$439.9 million for the 2010-2011 biennium. The forecast projects a continued decline in revenue through fiscal year 2011, with the largest decline in fiscal year 2009, followed by another 2.1% decline in fiscal year 2010. Downward revisions to the major tax categories including Sales and Use Tax, Individual Income Tax and Corporate Income Tax, account for more than 90% of the negative adjustments made by the Revenue Forecasting Committee. While most of the changes in these categories are driven by the economic forecast generated by the Consensus Economic Forecasting Commission, the Individual Income Tax estimates were driven by April 2009 income tax collection experience, reflecting a significant decline in capital gains realizations.

Projected revenue related to the cigarette and tobacco products tax also exhibited a substantial degradation in the revised forecast, primarily as a result of the impact on volume of sales generated by the recent increase in the federal tax on these products.

For a description of the Governor's May 1, 2009 proposal to balance the budgets for fiscal years 2009, 2010 and 2011, see "State Budgets" below.

# **General Fund Appropriation Limit**

Pursuant to 2005 Chapter 2, the rate of growth of General Fund appropriations in a fiscal year is limited in one of two ways (the "Growth Limit Factor"). For fiscal years when the "state and local tax burden" of the State ranks in the highest one-third of all states, the Growth Limit Factor is "average real personal income growth," but no more than 2.75%, plus "average population growth." For fiscal years when the "state and local tax burden" of the State ranks in the middle one-third of all states, the Growth Limit Factor is "average real personal income growth" plus "forecasted inflation" plus "average population growth."

"Average population growth" means the average for the prior ten calendar years of the percent change in population from July 1 of each year. "Average real personal income growth" means the average for the prior ten calendar years of the percent change in personal income in the State less the percent change in the consumer price index for the calendar year. "Forecasted inflation" means the average amount of change of the consumer price index for the calendar years that are part of the ensuing two fiscal years forecasted by the Consensus Economic Forecasting Commission in its November 1 report in even-numbered years. "State and local tax burden" means the total amount of state and local taxes paid by residents of the State per \$1,000 of income.

As of December 1 of each even-numbered year, a General Fund appropriation limit is established for the ensuing two fiscal years. For the first fiscal year, the General Fund appropriation limit is equal to the "biennial base year appropriation" multiplied by one plus the Growth Limit Factor. For the second fiscal year, the General Fund appropriation limit is the General Fund appropriation limit of the first year multiplied by one plus the Growth Limit Factor. "Biennial base year appropriation" means the amount of the General Fund appropriation limit for the current year as of December 1 of even-numbered years.

The General Fund appropriation limit applies to all General Fund appropriations, except certain education costs described in the following paragraph. The General Fund appropriation limit is approximately \$3.4 billion for fiscal year 2010 and approximately \$3.5 billion for fiscal year 2011.

2005 Chapter 2 provides that the additional cost for certain essential educational programs and services ("Essential Programs and Services") for kindergarten to grade 12 education ("K-12 Education") over the fiscal year 2004-05 appropriation for general purpose aid for local schools is excluded from the General Fund appropriation limit until the State share of that cost reaches 55% of the total State and local cost. Current law provides that the State will pay 55% of the total State and local cost of K-12 Education for fiscal year 2009 and that the General Fund appropriation limit will include the State share of the cost of K-12 Education beginning with fiscal year 2010. Current budget constraints led the Governor to propose a delay in attainment of the 55% share goal until the 2012-2013 biennium. See "Education Funding" herein.

The General Fund appropriation limit may be exceeded for certain extraordinary circumstances which must be outside the control of the Legislature of the State, including (a) catastrophic events, such as natural disaster, terrorism, fire, war and riot, (b) unfunded or underfunded State or Federal mandates, (c) citizens' initiatives or other referendum, (d) court orders or decrees or (e) loss of Federal funding. Extraordinary circumstances do not include changes in economic conditions, revenue shortfalls, increases in salaries or benefits, new programs or program expansions that go beyond existing program criteria and operation. The General Fund appropriation limit may be increased for other purposes only by a vote of both Houses of the Legislature of the State in a separate measure that identifies the intent of the Legislature to exceed the General Fund appropriation limit. 2005 Chapter 2 is subject to modification or repeal at any time by the State Legislature.

"Baseline General Fund revenue" and other available budgeted General Fund resources that exceed the General Fund appropriation limit must be transferred to the Maine Budget Stabilization Fund (the "Stabilization Fund"). If the Stabilization Fund is at its limit of 12% of General Fund revenue of the immediately preceding fiscal year, then amounts that would otherwise have been transferred to the Stabilization Fund must be transferred to the Tax Relief Fund for Maine residents. "Baseline General Fund revenue" means the recommended General Fund revenue forecast reported by the Revenue Forecasting Committee in its December 1 report in even-numbered years, increased by the estimated amount of net General Fund revenue decrease, if any, for all enacted changes reducing the state and local tax burden included in that forecast.

Public Laws of Maine 2005, chapter 519 ("2006 Chapter 519"), changed the priority order of distributions from the unappropriated surplus of the General Fund. It directs transfers to the State Contingent Account as the first priority (until the balance therein equals a maximum amount of \$350,000) and permits transfers to the Loan Insurance Reserve as the second priority in amounts up to \$1,000,000 per year. After these transfers are made, the then available balance of unappropriated surplus is distributed as follows: 35% to the Stabilization Fund; 20% to the Reserve for General Fund

Operating Capital; 20% to the Retirement Allowance Fund; 15% to the Retiree Health Insurance Internal Service Fund; and the final 10% to the Capital Construction and Improvements Reserve Fund.

Public Laws of Maine 2007, chapter 1 ("2007 Chapter 1"), as modified by Public Laws of Maine 2007, chapter 240 ("2007 Chapter 240"), modified the distribution of the unappropriated surplus of the General Fund for fiscal year 2007. 2007 Chapter 1 required the transfer of up to \$82,000,000 of the General Fund unappropriated surplus remaining at the close of fiscal year 2007 to the State Department of Health and Human Services Medical Care Payments Account prior to any of the transfers required by 2006 Chapter 519. The funds were to be used specifically for the payment of outstanding settlements to hospitals participating in the State's Medicaid program (the "MaineCare Program" or "MaineCare") and to increase interim payment rates for those facilities. Public Laws of Maine 2007, chapter 700 ("2007 Chapter 700") provided a transfer of up to \$10,000,000 to the Stabilization Fund prior to the transfers authorized by 2007 Chapter 240. As a result of these legislative modifications, no transfers were made to the State's Reserve for General Fund Operating Capital or the Stabilization Fund in fiscal years 2007 and 2008, with the exception of the \$10,000,000 transfer to the Stabilization Fund at the close of fiscal year 2008, as specified in 2007 Chapter 700.

As of April 30, 2009, the approximate balances in the Stabilization Fund and the Reserve for General Fund Operating Capital were \$75,455,944 and \$40,615,146, respectively. The Retirement Allowance Fund is used to make supplemental payments, if any, to reduce the State's unfunded pension liability and, therefore, does not carry a balance forward from year to year. As of May 21, 2009, the approximate balances in the Retiree Health Insurance Internal Service Fund and the Capital Construction and Improvements Reserve Fund were, respectively, \$75,958,260 and \$132,962. For a description of the Governor's May 1, 2009 proposal to use the balances in the Stabilization Fund and the Reserve for General Fund Operating Capital as part of his plan to balance the budgets for fiscal years 2009 and 2010, see "State Budgets" below.

## **Citizen Initiated Legislation**

Initiatives by certain citizens of the State pursuant to the Constitution of the State have presented the Legislature with four separate legislative documents. Each initiative, unless enacted into law as presented to the Legislature, will be placed before the voters of the State at the statewide election on November 3, 2009 for a decision on whether to enact the initiated legislation. It is also possible for the legislature to place a competing measure on the ballot alongside the initiative. The four pending initiatives are:

An Act to Repeal the School District Consolidation Laws (L.D. 977). This initiated bill repeals the laws related to the consolidation of school administrative units that were enacted by the First Regular Session of the 123rd Legislature in 2007 Chapter 240. It restores the laws that were amended or repealed to accommodate the consolidation. As of the date hereof, the State estimates that this bill, if enacted, could increase General Fund expense of the State by approximately \$37,351,286 in fiscal year 2010 and by approximately \$38,202,896 in fiscal year 2011.

An Act to Decrease the Automobile Excise Tax and Promote Energy Efficiency (L.D. 974). This bill decreases the excise tax imposed on motor vehicles for the first year from 24 mills to 12 mills, for the second year from 17 1/2 mills to 8 mills and for the third year from 13 1/2 mills to 4 mills and imposes a 4 mills rate for the fourth and succeeding years. This bill also exempts from the excise tax imposed on motor vehicles the first three model years of a hybrid gasoline-electric vehicle, a fuel-cell-fueled or hydrogen-fueled vehicle or a highly energy efficient vehicle that has a highway fuel economy

estimate of at least 40 miles to the gallon. After the first three years, the rate of excise tax is the same as on other motor vehicles of the same age.

This bill also exempts from the sales tax 100% of the sale or lease price of a new hybrid gasoline-electric vehicle, a fuel-cell-fueled or hydrogen-fueled vehicle or a vehicle with a highway fuel economy estimate of at least 40 miles per gallon. As of the date hereof, the State estimates that this bill, if enacted, would result in a decrease in the revenues of the State in the amount of approximately \$4 to \$5 million annually.

An Act to Provide Tax Relief (L.D. 976). This initiated bill imposes expenditure limitations on state and local government and requires voter approval of certain state tax increases.

Under this bill, growth in annual expenditures of the General Fund, the Highway Fund and Other Special Revenue Funds are limited according to increases in population and inflation. For the General Fund and Highway Fund budgets, revenues exceeding the expenditure limitation must be distributed by directing 20% of that excess to a budget stabilization fund and 80% of that excess to a tax relief fund. The budget stabilization funds may be used only in years when revenues are not sufficient to fund the level of expenditure permitted by the growth limits. The tax relief fund must be used to provide tax relief through broad-based tax rate reductions or refunds proportional to individual income tax personal exemptions claimed in the previous tax year. The Highway Fund reserve fund must be used to provide a decrease in motor fuel taxes. For state agencies that manage Other Special Revenue Funds, the managers of those funds must report revenues received in excess of expenditure limitations and other uncommitted revenues to the Legislature with a plan for refund of those revenues.

Under this bill, a state tax increase would require a majority vote of each House of the Legislature and majority approval of the voters. This bill also provides that state expenditure limits contained in the bill may be exceeded by a majority vote of each House of the Legislature and majority approval by the voters, and it adds the requirement of majority approval by the voters before municipal and county expenditure limits may be exceeded. The bill requires majority approval by the voters for the annual indexing for inflation of motor fuel taxes and it requires counties and municipalities to use a cost center budget summary format developed by the Department of Audit. The bill requires information in that format to be made available to local voters, filed annually with Maine Revenue Services and posted on any publicly accessible website maintained by the county or municipality as well as on the Maine Revenue Services website. As of the date hereof, the State estimates that this bill, if enacted, would result in a decrease in the revenues of the State in the amount of approximately \$8 to \$9.5 million annually.

An Act to Establish the Maine Medical Marijuana Act (L.D. 975). Current law allows a person who has been diagnosed by a physician as suffering from certain medical conditions to possess marijuana for medical use. This initiated bill changes the description of the medical conditions for which the medical use of marijuana is permitted. It directs the Department of Health and Human Services to issue registry identification cards to patients who qualify to possess marijuana for medical use and to their designated primary caregivers. It sets limits on the amount of marijuana that may be possessed by qualifying patients and their designated primary caregivers. It allows the establishment of nonprofit dispensaries to provide marijuana to qualifying patients and directs the Department of Health and Human Services to issue a registration certificate to a nonprofit dispensary that meets certain criteria. It directs the Department of Health and Human Services to establish application and renewal fees sufficient to pay the expenses of implementing and administering the provisions of the initiated bill. As of the date hereof, the State estimates that this bill, if enacted, would not have any material adverse effect on the revenues of the State.

# **The Accounting System**

The Department of Administrative and Financial Services, through the Office of the State Controller, is authorized to maintain an official system of general accounts (unless otherwise provided by law) embracing all the financial transactions of the State; to examine and approve all contracts, orders and other documents to ascertain that moneys have been duly appropriated and allotted to meet such obligations and will be available when such obligations will become due and payable; to audit and approve bills, invoices, accounts, payrolls and all other evidence of claims, demands or charges against the State government (State government is defined to include the Judiciary and the Executive Department of the Governor); to implement internal control standards applicable to State agencies and departments; and to exercise certain other rights, powers and duties as more fully prescribed by law.

The principal Funds established by the State for budgetary accounting purposes are the Governmental Funds (which include the General Fund, the Special Revenue Funds and the Capital Projects Funds), the Proprietary Funds (which include the Enterprise Funds and the Internal Service Funds) and the Fiduciary Funds (which include the Trust and Agency Funds). The Funds are used as follows:

The Governmental Funds account for the general governmental activities of the State. The **General Fund** is used to account for all governmental transactions that are not accounted for in another fund. Sales tax, individual and corporate income taxes and other business taxes provide most of the funds available for appropriation by the Legislature for general governmental operations, such as education, human services, corrections, the judiciary and the Legislature. The General Fund is the State's major operating fund.

The **Special Revenue Funds** account for specific revenue sources, other than expendable trusts or major capital projects, that are legally restricted to expenditures for specified purposes. The Special Revenue Funds include the following:

The **Highway Fund** is used to account for revenues derived from registration of motor vehicles, operators' licenses, gasoline tax and other dedicated revenues, except for Federal matching funds and bond proceeds used for capital projects. The Legislature allocates this Fund for the operation of various Department of Transportation programs, including construction and maintenance of highways and bridges, for a portion of the State Police administration and for other State programs.

The **Other Special Revenue Funds** are used to account for various special purpose funds which have been established on a self-supporting basis. Revenues are generated by taxes, licenses, fees and Federal matching funds and grants.

**Capital Projects Funds** account for financial resources used to acquire or construct major capital assets other than those financed by proprietary funds. These resources are derived primarily from proceeds of general obligation bonds. The State also includes in this Fund the proceeds from bond issues for uses other than major capital facilities.

The Proprietary Funds account for the State's ongoing activities that are similar to those found in the private sector. The **Enterprise Funds** account for transactions related to resources received and used to finance self-supporting activities of the State. The costs of providing goods and services to the general public on a continuing basis, including depreciation, are financed or recovered primarily through user charges.

The **Internal Service Funds** account for the financing and sale of goods or services between agencies of the State or other governmental units on a user charge basis.

The Fiduciary Funds account for assets held by the State acting as either a trustee or an agent for individuals, private organizations and other governmental units or other Funds. The **Expendable Trust Funds** account for assets held in a trustee capacity where principal and income may be expended for the funds' designated operations. The **Nonexpendable Trust Funds** account for assets held in a trustee capacity where only income may be expended for the funds' designated operations. **Agency Funds** account for assets which the State, as custodian, holds for others.

In addition, the State has established the **General Long-Term Obligations Account Group** to establish control and accountability for long-term obligations of the State, including those related to general obligation bonds, capital leases, certificates of participation and compensated absences, not accounted for in Proprietary Funds or Nonexpendable Trust Funds. The State has also established the **General Fixed Assets Account Group** to establish control and accountability for all fixed assets of the State not accounted for in Proprietary Funds.

The accounting system is designed to assure that expenditures do not exceed amounts authorized by legislative appropriation and to conform, to the extent possible, to standards of the Governmental Accounting Standards Board ("GASB") and its predecessor, the National Council on Governmental Accounting. Financial transactions are recorded in the General Fund, the Highway Fund and certain other funds as described above and in Appendix B hereof.

# **Accounting Reports and Practices**

The State controller shall prepare a comprehensive annual financial report in accordance with standards established by GASB. This report shall be the official financial report of the State government.

The State controller's annual financial report for the fiscal year ended June 30, 2008 is set forth in two separate publications. The first publication consists of the Basic Financial Statements of the State of Maine for the year ended June 30, 2008 which are set forth in Section I of Appendix B. Certain information which is included in the second publication and certain information which has been derived from provisions of the State controller's annual financial reports for certain prior fiscal years comparable to the second publication is included in Section II of Appendix B. The information set forth in Section II of Appendix B is based on budgetary and legal requirements.

The Basic Financial Statements of the State of Maine for the year ended June 30, 2008 which are set forth in Section I of Appendix B have been prepared by the State controller and have been audited by the Department of Audit in accordance with auditing standards generally accepted in the United States of America. The Department of Audit has issued an unqualified opinion on the Basic Financial Statements.

Because of the variety of activities and programs run by the State, the State controller has established several specialized accounting conventions, which are consistently applied within the fund accounting system. For more information on the basis of accounting used by the State, see Appendix B, Section I, "Notes to the Financial Statements, June 30, 2008."

Annual financial reports prepared by the State controller for the fiscal year ending June 30, 2008 and for prior fiscal years are available upon request directed to David G. Lemoine, State Treasurer, 39 State House Station, Augusta, Maine 04333, telephone: 207-624-7477; facsimile: 207-287-2367. The

comprehensive annual financial reports for the fiscal year ended June 30, 2008 and for prior fiscal years are also available at http://www.maine.gov/osc/finanrept/cafr.htm.

# **Department of Audit**

The Department of Audit is headed by the State Auditor, who is elected by the Legislature by a joint ballot of the Senators and Representatives in convention to hold office for a term of four years. A person may not serve more than two consecutive terms as State Auditor. The Department of Audit is authorized to audit all accounts and other financial records of State government, including the Judiciary and the Executive Department of the Governor, except the Governor's expense account, and to report annually on this audit, and at such other times as the Legislature may require; to review and study departmental budgets and capital programs for better and efficient management of State government; to serve as a staff agency to the Legislature or to the Governor in making investigations of any phase of the State's finances; and to perform audits of all accounts and financial records of any organization, institution or other entity receiving or requesting an appropriation or grant from the State; to issue reports on such audits and investigations; and to conduct financial and compliance audits of financial transactions and accounts kept by or for State agencies subject to federal single audit requirements.

# **Audit Reports**

The State Auditor shall audit the Basic Financial Statements included within the Comprehensive Annual Financial Report prepared by the State controller for each fiscal year. The State Auditor's Independent Audit Opinion dated February 19, 2009 with respect to the fiscal year ending June 30, 2008 is set forth in Appendix B hereto. Single audit reports prepared by the Department of Audit for the fiscal year ending June 30, 2008 and for certain prior fiscal years are available upon request directed to the State Treasurer. See "Introduction" herein.

All information in this Official Statement for any period ending after June 30, 2008 is unaudited and therefore is subject to change.

#### **STATE BUDGETS**

Laws authorizing expenditures for fiscal years 2006, 2007 and 2008 were enacted and provided for General Fund expenditures and Highway Fund expenditures in the amounts set forth in the table below. Laws authorizing General Fund expenditures for fiscal year 2009 have been enacted and provide for such expenditures in the amount set forth in the table below. Legislation to modify laws authorizing Highway Fund expenditures for fiscal year 2009 is being considered by the Legislature and, if enacted as proposed, would provide for Highway Fund expenditures in substantially the amount set forth in the table below. A law authorizing General Fund expenditures for fiscal year 2010 and 2011 has been enacted and provides for such expenditures in the amounts set forth in the table below. Legislation to authorize Highway Fund expenditures for fiscal years 2010 and 2011 is being considered by the Legislature and, if enacted as proposed, would provide for such expenditures in substantially the amounts set forth in the table below.

Fiscal Year	General Fund	Highway Fund
Ending June 30	<b>Expenditures Authorized</b>	<b>Expenditures Authorized</b>
2006	\$ 2,871,878,613	\$ 349,584,284
2007	2,978,358,710	346,221,340
2008	3,129,318,355	336,160,213
2009*	3,026,596,034	339,787,932
2010*	2,859,204,750	316,669,137
2011*	2,942,821,730	320,100,561

<sup>\*</sup> Subject to change upon enactment of final budget acts and upon reconciliation of budget acts and miscellaneous acts with fiscal impact.

For information regarding fiscal year 2009 expenditures, see "Certain Expenditures and Obligations – General Fund Expenditures" below.

Since July 1, 2008, adverse economic and fiscal circumstances have necessitated ongoing adjustments to the budget for fiscal year 2009 and to the budget proposed for the 2010-2011 biennium. For first several months of fiscal year 2009, General Fund appropriations were governed by Public Laws of Maine 2007, chapter 539 ("2007 Chapter 539") which took effect on June 30, 2008.

In order to begin as soon as possible to address an expected decline in revenues for fiscal year 2009 of approximately \$140 million as projected in the December 2008 report of the Revenue Forecasting Committee (see "Fiscal Management – Revenue Forecasting – Fiscal Year 2009 Reports" above), the Governor issued an Executive Order on November 19, 2008 curtailing spending by State agencies in fiscal year 2009 by approximately \$80 million. Curtailment is a temporary measure, serving to reduce the rate of spending until a supplemental budget is enacted to address the projected revenue decline. A curtailment maximizes the time available in the current fiscal year to achieve the required spending reductions, thus softening the impact of spending reductions to the greatest extent possible. For additional information regarding curtailment of allotments, see "Fiscal Management – Overview of the Budget Process."

In order to further address the Revenue Forecasting Committee's revised projections, released on December 1, 2008 (see "Fiscal Management – Revenue Forecasting – Fiscal Year 2009 Reports" above), Public Laws of Maine 2009, chapter 1, effective January 29, 2009 ("2009 Chapter 1"), amended the budget for fiscal year 2009 and implemented a net decrease in General Fund appropriations of approximately \$139.6 million.

In order to address the findings of the May 1, 2009 report of the Revenue Forecasting Committee (see "Fiscal Management – Revenue Forecasting – Fiscal Year 2009 Reports" above), the Governor, on May 1, 2009, proposed amendments to 2009 Chapter 1, the budget for fiscal year 2009, and to his budget proposal for fiscal years 2010 and 2011 that were designed to satisfy the State's balanced budget requirement. On May 28, 2009, Public Laws of Maine 2009, Chapter 213 ("2009 Chapter 213") took effect. 2009 Chapter 213 addressed a \$129 million budget shortfall for the current fiscal year which ends June 30, 2009 and a \$440 million budget shortfall for fiscal years 2010-11. Under 2009 Chapter 213 and prior laws, the General Fund budget has been reduced to approximately \$5.8 billion for fiscal years 2010 and 2011 from the approximately \$6.3 billion appropriated in 2007 for fiscal years 2008 and 2009.

2009 Chapter 213 includes a \$68.8 million reduction in GPA in fiscal year 2011 (see "Certain Expenditures and Obligations – Education Funding" below), a \$3 million reduction to higher education funding in each year of the 2010-2011 biennium and adjustments to the State's Homestead Exemption tax program, the tax and rent program known as the Circuit Breaker program, as well as a number of initiatives to decouple from federal tax provisions. 2009 Chapter 213 also reduces Municipal Revenue Sharing and Maine's subsidy payments to dairy farmers. 2009 Chapter 213 also modifies a range of Medicaid programs, primarily aimed at stricter medical management of services and standardization of provider rates. No changes in program eligibility have been enacted and the State remains eligible to receive ARRA funding for the MaineCare program.

2009 Chapter 213 includes several changes that would impact State employees. These include ten days in each fiscal year of the 2010-2011 biennium on which all State government offices will be closed. Merit increases have been suspended during the 2010-2011 biennium and any employee hired on or after October 1, 2009 is required to pay a portion of his or her individual health insurance premium. Historically, the State has paid 100% of that benefit.

2009 Chapter 213 also provides that all of the approximately \$40.6 million in the Reserve for General Fund Operating Capital and approximately \$51.5 million from the Stabilization Fund will be used to assist in balancing the budget for fiscal year 2009 and that all of the approximately \$24 million currently expected to remain in the Stabilization Fund at the beginning of fiscal year 2010 will be used to assist in balancing the budget in that year.

Finally, a Commission to Recommend Streamlining of State Government Programs and Service Delivery has been created pursuant to 2009 Chapter 213. During the remainder of calendar year 2009, the Commission is to develop recommendations for strategies to improve organizational structures, improve alignment of functions and assess the ongoing need for each program of State government. The Commission is to report out recommendations for at least \$37 million in savings to the Governor and the Legislature prior to the convening of the next legislative session.

The May 1, 2009 revenue forecast also impacts the Highway Fund by approximately \$16.7 million in fiscal year 2009 and by approximately \$42.3 million for fiscal years 2010-2011. The Governor has proposed amendments to the Highway Fund budget to bring it into balance. The Governor's proposal is being reviewed by the Legislature.

The State anticipates a significant increase in federal aid for certain programs in fiscal years 2009, 2010 and 2011 as a result of funds made available through the ARRA. The State expects to receive an aggregate amount of approximately \$1.3 billion of ARRA funds flowing through State government over the course of the recovery period. Of the funds to be received by the State, \$193.5 million is expected to be available in State fiscal stabilization funds and approximately \$334 million is expected to be available for the State's Medicaid program. The actual amounts received by the State for particular programs may change as federal guidelines continue to be published.

As described in this Official Statement, the recent and continuing adverse economic and fiscal circumstances have necessitated a series of downward revenue forecasts, which have led to certain budget adjustments in order to maintain a balanced budget. These actions have included a number of one-time measures, such as the use of reserves, which will not be available to address future budget needs. In addition, it is foreseeable that adjustments to 2009 Chapter 213, the budget for fiscal years 2010-2011, will be made. Furthermore, in light of the current circumstances, significant budget deficits are expected for the years following the 2010-2011 biennium and additional significant adjustments to both revenues and expenditures will likely be necessary for the adoption of balanced budgets for the

years following the 2010-2011 biennium. The State cannot now predict what adjustments, if any, will be made to the 2010-2011 budget or the outcome of the budget process for the years following the 2010-2011 biennium.

For additional information regarding General Fund expenditures and Highway Fund expenditures during fiscal years 2004 through 2008, see Appendices B and C.

#### CERTAIN EXPENDITURES AND OBLIGATIONS

# **General Fund Expenditures**

Total authorized General Fund expenditures for fiscal year 2009 are approximately 19% greater, on a budgetary basis, than those for fiscal year 2003. Total General Fund expenditures for fiscal years 2008 and 2009 are approximately 5.2% higher, on a budgetary basis, than those for fiscal years 2006 and 2007. It is expected that total General Fund expenditures for fiscal years 2010 and 2011 will be approximately 5.75% lower, on a budgetary basis, than those for fiscal years 2008 and 2009.

The following table sets forth, by certain major categories, General Fund expenditures set forth in 2009 Chapter 213, the budget for fiscal years 2010 and 2011. The following amounts are subject to change upon reconciliation of budget acts and miscellaneous acts with fiscal impact.

	2010	2011
Governmental Support and Operations	\$ 230,544,773	\$ 221,499,383
Economic Development & Workforce		
Training	37,719,723	37,860,073
Education	1,457,428,498	1,406,540,472
Arts, Heritage & Cultural Enrichment	8,015,618	8,150,969
Natural Resources Development &		
Protection	73,174,476	74,379,465
Health & Human Services	766,156,051	907,726,090
Justice & Protection	286,165,611	286,665,278
Total	\$2,859,204,750	\$2,942,821,730

General Fund expenditures for fiscal years 2010 and 2011 are currently budgeted at approximately \$5.8 billion of which approximately 49% will be attributable to education, approximately 29% will be attributable to health and human services inclusive of Medicaid and approximately 22% will be attributable to other purposes of State government.

For additional information regarding General Fund expenditures during fiscal years 2004 through 2008, and for information regarding Highway Fund expenditures during fiscal years 2004 through 2008, see Appendices B and C hereto. See also "Certain Public Instrumentalities" herein.

## **Education Funding**

At the initiative of certain citizens of the State pursuant to the Constitution of the State, the voters of the State voted to enact legislation known as the School Finance Act of 2003 (the "Initiated School Finance Act") at a statewide election held June 8, 2004. The Initiated School Finance Act required that the Legislature each year provide at least 55% of the cost of the total allocation for K-12

Education from General Fund revenue sources and 100% of the State and local cost of providing all special education services mandated under federal or State law. The Initiated School Finance Act was amended by 2005 Chapter 2 to provide that, beginning in fiscal year 2009, the Legislature each year will provide, as a target, (a) 55% of the statewide adjusted total cost of the components of Essential Programs and Services and (b) 100% of a school administrative unit's special education costs calculated pursuant to applicable State law.

2007 Chapter 539 provides that, as a target, (a) the State will provide 53.51% and 54.01%, respectively, of the statewide adjusted total cost of the components of Essential Programs and Services and (b) the State will provide 100% of a school administrative unit's special education costs calculated pursuant to applicable State law for fiscal years 2008 and 2009. The budget for fiscal years 2008 and 2009, as amended by 2007 Chapter 539, includes approximately \$1,966,000,000 to fund the State's share of K-12 Education costs attributable to the Initiated School Finance Act. 2007 Chapter 539 also amended applicable law to provide that the State's payment of 55% of the total State and local cost of K-12 Education be delayed until fiscal year 2010 and that inclusion of the State share of the cost of K-12 Education in the General Fund appropriation limit be delayed until fiscal year 2011.

The Governor's Executive Order issued in November 2008 included curtailment of State spending for K-12 Education in the amount of approximately \$27,000,000. The Governor's proposal to revise the budget for fiscal year 2009 included a reduction in baseline funding for GPA for fiscal year 2009 in an amount equal to the curtailment which was enacted as part of 2009 Chapter 1.

2009 Chapter 213 establishes the baseline budget for GPA at approximately \$986,000,000 and continues the reduction of GPA approved in the fiscal year 2009 supplemental budget (2009 Chapter 1) of \$27,056,044 in each year. Pursuant to 2009 Chapter 213, GPA will be 51.01% of the total State and local cost of K-12 Education in fiscal years 2010 and 2011.

In order to address the findings of the May 1, 2009 report of the Revenue Forecasting Committee (see "Fiscal Management – Revenue Forecasting – Fiscal Year 2009 Reports" above), 2009 Chapter 213 also includes a reduction in GPA in fiscal year 2011 in the amount of approximately \$68.8 million and a reduction in the State share of special education funding of \$11.6 million in fiscal year 2010 and \$2.8 million in fiscal year 2011. This reduction is expected to be mitigated by a reallocation of unexpended federal Individuals with Disabilities Act monies. Neither of these reductions violates the "maintenance of effort" requirements of the ARRA.

2009 Chapter 213 has resulted in government funding of GPA totaling approximately \$1 billion in fiscal year 2010 and \$946 million in fiscal year 2011. The State General Fund contribution will be approximately \$947 million in fiscal year 2010 and approximately \$887 million in fiscal year 2011. The balance of the government payments will be derived from ARRA monies awarded to the State for K-12 Education totaling approximately \$129 million over the course of the 2010-2011 biennium. Total payments by the State to local school districts (including ARRA monies) will comprise 52.11% of the total cost of Essential Program and Services in fiscal year 2010 and 48.5% in fiscal year 2011.

# **Health and Human Services Funding**

After education, spending on health and human services and programs comprises the second most significant area of expenditure, at 29% of General Fund appropriations for the 2010-2011 biennium. Furthermore, expenditures for the State's Medicaid program, MaineCare, are the largest, and are approximately 60% of all health and human services spending. The State has made significant

efforts to hold down the rate of increase in the growth of MaineCare. While remaining committed to provide access to care for the State's most vulnerable residents, the State is employing more aggressive care management techniques, continues to standardize provider reimbursement rates and has developed more capacity in the area of third party recovery.

Continuing revenue declines and recently promulgated changes in federal Medicaid rules have resulted in a substantial curtailment of spending within Maine's health and human services, including MaineCare. Authorized expenditures for these programs will decline between the 2008-09 biennium and the 2010-11 biennium, reflecting the projected continued revenue decline. As a first priority, spending reductions were targeted to State-funded grant programs, thereby minimizing loss of available funds by avoiding loss of federal matching dollars. While these reductions do result in a loss of services to certain individuals, persons affected are not Medicaid eligible.

The enactment of the ARRA provides a substantial infusion of federal funds into Maine's Medicaid program. At this time, approximately \$410 million is expected to be made available to the MaineCare program from ARRA funds over the course of the twenty-seven month period covered by the ARRA (October 1, 2008 through December 31, 2010). These moneys are primarily in the form of enhanced federal matching dollars. This funding will assist the State in meeting expected increases in demand for MaineCare services occurring as a result of the economic downturn and in redeploying some General Fund resources to provide more timely payment of MaineCare settlements to Maine hospitals, helping to ensure those facilities are able to retain employees, avoid further job losses and maintain the spectrum of services required by residents, particularly in rural areas of the State.

In March 2009, the Governor submitted a proposal to the Legislature for the appropriation of a portion of the General Fund monies expected to be freed up for redeployment as a result of the new federal appropriation of ARRA funds. That proposal was amended and is included in 2009 Chapter 213. A portion of these funds - \$105 million - will be used to meet increased demand for services of the MaineCare program as well as further utilization increases projected for the 2010-2011 biennium. 2009 Chapter 213 includes approximately \$82 million for hospital settlement payments, \$500 thousand for funding an initiative of the Maine Department of Health and Human Services focused on the development of patient-centered medical homes, \$1.2 million for support of students at the University of Maine Graduate School of Biomedical Science, to bolster the State's science workforce, and \$2.5 million for scholarships for Maine students attending in-state medical school programs, to assist in building the State's medical workforce.

## **Debts of the State**

As of March 31, 2009, there were outstanding general obligation bonds of the State in the principal amount of \$446,060,000, including the principal amount of \$350,240,000 to be paid from the General Fund and the principal amount of \$95,820,000 to be paid from the Highway Fund. As of the date hereof, there are outstanding bond anticipation notes of the State in the principal amount of \$112,110,000 which mature June 17, 2009. Debt service requirements to maturity for the outstanding general obligation bonds are set forth in Appendix D herein.

As of the date hereof, there are no outstanding tax anticipation notes of the State. Based upon current cash flow projections, the State expects to borrow for general fund cash flow purposes in fiscal year 2010. The State expects first to use interfund borrowings from the State investment pool to satisfy its cash flow needs and second to borrow externally, if necessary. The amount to be borrowed externally is not currently expected to exceed \$275,000,000. If external borrowing is required, a

combination of tax anticipation notes and a proposed line of credit could be used. The timing and amount of any such borrowings will depend upon the actual cash flow needs of the State.

Immediately after delivery of the Bonds, there will be indebtedness authorized by the voters of the State for certain purposes, but unissued as either bonds or notes, in the aggregate principal amount of \$83,439,000. As of the date hereof, the aggregate principal amount of bonds of the State authorized by the Constitution and implementing legislation for certain purposes, but unissued, is \$99,000,000. See "Fiscal Management – Constitutional Debt Limit" and "Certain Public Instrumentalities – Finance Authority of Maine" and "– Maine State Housing Authority" herein.

New general obligation bond proposals may be sent to the voters for authorization. As of the date hereof, no such proposals have been adopted by the Legislature.

Other than the Bonds, the State does not expect to issue any additional notes or bonds during the fiscal year ending June 30, 2009. For additional information concerning long-term debts of the State, see Appendix D hereto.

# **Lease Financing Agreements**

From time to time, the State enters into lease agreements for the purpose of acquiring or financing capital equipment and buildings. A lease agreement is secured solely by the equipment or building which is the subject of such agreement and is not a pledge of the full faith and credit of the State. Lease payment obligations are subject to appropriation by the Legislature. In certain instances, the State has issued certificates of participation in the lease payments to be made pursuant to certain lease agreements. As of March 31, 2009, the aggregate principal amount of such lease obligations outstanding was \$49,679,987. For additional information regarding such lease agreements, see Appendix D hereto. For information regarding rental payments to be made by the State, subject to appropriation, to the Maine Governmental Facilities Authority, see "CERTAIN PUBLIC INSTRUMENTALITIES - Maine Governmental Facilities Authority."

## **Retirement Obligations**

The Maine Public Employees Retirement System was established as of July 1, 1942 to administer retirement plans for State employees. The System's coverage was extended as of July 1, 1947 to include the State's public school teachers. The System became an independent agency pursuant to legislation that took effect on July 1, 1993. For additional information about the System, including, in particular, the principal actuarial assumptions used in determining the State's annual contributions as well as the funded status and funding progress of the State plans, information regarding the State's net pension obligation to the System and certain other related information, see Note 9 of the State's financial statements on pages B-60 – 64 and B-97 hereof and the System's Comprehensive Annual Financial Report for the fiscal year ended June 30, 2008 available at <a href="http://www.mainepers.org/">http://www.mainepers.org/</a>.

The System administers defined benefit retirement plans providing retirement, disability and death benefits for all State employees in the executive, judicial and legislative branches, all of the State's public school teachers (which term includes administrators and other professional staff), members of the judiciary, members of the Legislature, and employees of participating state and local public entities ("PLD's"). In addition, the System administers a group life insurance plan which provides or makes available life insurance benefits for active and retired System members and employees of certain PLD's.

On June 30, 2008, the System's State employee and teacher defined benefit plan membership, for actuarial purposes, was comprised of approximately 41,790 active members, 7,098 terminated vested members and 26,991 retirees and surviving beneficiaries. The defined benefit plan covering the State's judges had, at June 30, 2008, 59 active members, two terminated vested members and 50 retirees and surviving beneficiaries. At the same date, the defined benefit plan covering the State's legislators had 170 active members, 72 terminated vested members and 120 retirees and surviving beneficiaries. As of June 30, 2008, 272 PLD's participated in the Maine Public Employees Retirement System. The State itself has no retirement obligations to the PLD's or to their covered employees. As of June 30, 2008, the System's group life insurance plan, for actuarial purposes, was comprised of approximately 34,031 active members and 14,918 retirees, which includes 5,945 PLD active members and 2,254 PLD retirees.

Retirement, disability and death benefits provided by the System are financed by employee contributions as set by statute and by employer contributions determined on an actuarial basis. An actuarial valuation is prepared biennially in even years for each of the State's three defined benefit plans to determine the State's employer contribution requirements. For State employees and teachers, the State's annual required contribution (the "ARC") is comprised of the normal cost contribution plus the payment required to amortize the plan's unfunded actuarial liability. As of June 30, 2008, the actuarial value of assets of the plans for State employees, including members of the judicial and legislative plans, and teachers was \$8,691,075,704 and the actuarial accrued liability was \$11,721,271,968, resulting in an unfunded accrued actuarial liability of \$3,030,196,264 and a funded ratio of approximately 74.1%. As of June 30, 2008, 20 years remained in the current amortization period for the unfunded liability. The judicial retirement plan had an actuarial surplus of \$2,784,490 at June 30, 2008. The legislative retirement plan had an actuarial surplus of \$3,494,128 at June 30, 2008.

The State has generally funded its ARC for state employees and teachers, although actual contributions in the past have, in some cases, been less than the ARC and in other cases exceeded the ARC. As of June 30, 2008, the State had a net pension obligation to the System of \$18,708,000. 2009 Chapter 213 fully funds the projected ARC for State employees and teachers for the coming biennium.

The ARC proposed to be funded in the 2010-2011 biennial budget is based upon an actuarial valuation as of June 30, 2008 prepared by Cheiron. The valuation and the resulting calculation of the ARC is based upon a number of actuarial assumptions relating to various factors such as investment rate of return, projected salary increases, inflation assumptions, cost of living adjustments and mortality experience. To the extent the State's actual experience varies from these assumptions, the resulting funded status of the plans and the ARC for future years may be adversely affected.

For example, the June 30, 2008 valuation does not take into account the substantially adverse financial market conditions that have occurred since June 30, 2008. The valuation assumes an annual rate of return on investments of 7.75%, subject to the use of a 3-year smoothing methodology to offset the volatility of market values. As of April 30, 2009, the market value of the System's assets allocable to the state employee and teacher plans (unaudited and subject to change) was estimated to be \$6,294,078,372, which is an approximate decline of \$2,017,892,252 or 24%, as compared to the June 30, 2008 market value of \$8,311,970,624. The June 30, 2008 valuation projected that State contributions would increase from \$288,146,000 in fiscal year 2009 to \$437,520,000 in fiscal year 2018. The adverse market performance since June 30, 2008 will result in greater annual increases in the ARC, absent significant offsetting changes in other variables that affect the calculation of the ARC. The State anticipates significant increases in the ARC will occur after the coming 2010-2011 biennium but it cannot now predict the actual increases, as they are dependent upon many different factors, including both the market value and actuarial value of assets, the experience of the members and beneficiaries of the System and the actual employer contributions made by the State.

Group life insurance benefits provided by the System are funded by premiums paid by employers and participants and by investment returns on reserves. As of June 30, 2008, the unfunded actuarial liability of the plan, excluding the unfunded liabilities attributable to PLD's, for which the State itself has no obligations, was approximately \$76,000,000.

The actuarial balance sheet for the plan covering State employees and public school teachers from the June 30, 2008 valuation is set forth in Appendix E hereto. Also set forth in Appendix E hereto are the actuarial balance sheets for the judicial and legislative plans and for the group life insurance plan from the June 30, 2008 valuations of these plans.

# **Post-Employment Health Care Benefits**

GASB has promulgated its statement 45 ("GASB 45") which requires the State, for fiscal years beginning on and after July 1, 2007, to account for retiree health care benefits and other postemployment benefits in a manner similar to that required for pension benefits. GASB 45 does not require that such benefits be funded in advance. If the State continues to pay such benefits as they come due, however, it is expected that annual cost and liability accruals will increase due to GASB 45.

The State funds post-employment health care benefits for most retired State employees and legislators and a portion of the health insurance premiums for retired teachers. The State pays 100 percent of post-employment health insurance premiums for eligible retirees who were first employed on or before July 1, 1991. A pro rata portion, ranging from zero percent for eligible retirees with less than five years participation to 100 percent for eligible retirees with ten or more years of participation, is paid for eligible retirees first employed after July 1, 1991. Retirees who are not eligible for Medicare retain coverage in the same group health plan as active employees. An eligible retiree must pay for Medicare Part B coverage to be eligible to participate in the State-funded companion plan. Coverage for retirees who are not eligible for Medicare includes basic hospitalization, supplemental major medical and prescription drugs, and costs for treatment of mental health, alcoholism, and substance abuse. The State contribution to the health insurance premiums for retired teachers is currently 45 percent. County and municipal law enforcement officers and municipal firefighters began coverage in fiscal year 2008 with the State contributing 45 percent of the cost of their respective plans.

5 MRSA §286-B authorizes an Irrevocable Trust Fund for Other Post-employment Benefits to meet the State's unfunded liability obligations for retiree health benefits for eligible participants who are the beneficiaries of the irrevocable trust fund. Annually, beginning with the fiscal year starting July 1, 2009, the Legislature shall appropriate funds to meet the State's obligations under any group health plan, policy or contract purchased by the State Employee Health Commission. Unfunded liabilities may not be created except those resulting from experience losses. Unfunded liability resulting from experience losses must be retired over a period not to exceed 10 years. The unfunded liability for retiree health benefits for eligible participants must be retired in 30 years or less from July 1, 2009. 2007 Chapter 240 amended Title 5 MRSA Chapter 421 by establishing the Irrevocable Trust for Other Postemployment Benefits. The Maine Public Employees Retirement System holds and invests long-term funds in the irrevocable trust fund. Its fiduciary responsibilities include setting investment policy in order to fund the plan in accordance with a projected disbursement schedule that does not begin before the year 2027.

Contribution requirements are set forth in State law. The annual other post-employment benefit ("OPEB") cost (expense) for each plan is calculated based on the employer's ARC, which is an amount actuarially determined in accordance with the parameters of GASB Statement 45. The ARC represents

a level of funding that, if paid on an ongoing basis, is projected to cover normal cost each year and to amortize any unfunded actuarial liabilities (or funding excess) over a period not to exceed thirty years. The State's annual OPEB cost for the current year and the related information for each plan are as follows:

(Expressed in Thousands)							
Employees Teachers First Responders							
111,000	\$	46,000	\$	1,045			
166,388		17,657		-			
(55,388)		28,343		1,045			

1,045

Annual required contribution	\$ 111,000	2	46,000	\$
Contributions made	 166,388		17,657	
Increase (decrease) in net healthcare obligation	 (55,388)		28,343	
Net healthcare obligation beginning of year	 		-	
Net healthcare (asset) end of year	\$ (55,388)			
Net healthcare obligation end of year		\$	28,343	\$

As of June 30, 2008, there were 8,772 retired eligible State employees, 9,201 retired teachers, and 45 retired first responders. In fiscal year 2008, the State made contributions for other postemployment benefits of \$166.4 million for retired employees and \$17.7 million for retired teachers.

The funded status of the plans as of June 30, 2008 was as follows:

	(Expressed in Millions)			ns)	(in 000's)	
	State	<u>Employees</u>	<u>Te</u>	achers_	First F	Responders .
Actuarial accrued liability (AAL) (a)	\$	1,242	\$	1,044	\$	19,806
Actuarial value of plan assets (b)		98				
Unfunded actuarial accrued liability						
(funding excess) (UAAL) (a)-(b)	\$	1,144	\$	1,044	\$	19,806
Funded ratio (b)/(a)		7.89%		0.00%		0.00%
Covered payroll (c)	\$	568	\$	1,160	\$	51,021
UAAL (as a percentage of covered payroll)						
([(a)-(b)]/(c)		201.41%		90.00%		38.82%

Actuarial valuations involve estimates of the value of reported amounts and assumptions about the probability of events far into the future, and actuarially determined amounts are subject to continual revision as actual results are compared to past expectations and new estimates are made about the future. The required schedules of funding progress presented as required supplementary information in the State's audited financial statements (see Appendix B herein) present multiyear trend information about whether the actuarial value of plan assets is increasing or decreasing over time relative to the actuarial accrued liability for benefits. The State made an initial funding of this trust fund of \$100 million in fiscal year 2008 and expects to deposit an additional \$10 million in fiscal year 2009. A revised actuarial study was completed February 10, 2009.

#### **Employee Relations**

As of April 30, 2009, the State had approximately 13,250 Executive Branch employees.

The State Employees Labor Relations Act allows State employees in the Executive Branch to engage in collective bargaining. As of April 30, 2009, approximately 12,000 employees were covered

by the law. The Maine State Employees Association is the bargaining agent for four bargaining units which include approximately 10,100 employees. The American Federation of State, County, and Municipal Employees, AFL-CIO, represents the employees in State institutions and the Maine State Troopers Association represents the State Police unit. The Commissioner of Administrative and Financial Services, acting through the Bureau of Employee Relations, is the Governor's designee for collective bargaining and is responsible for the negotiations and all other employee relations functions. Current contracts expire June 30, 2009. Negotiations to extend the current contracts are under way.

Collective bargaining has also been extended to employees of the Judicial Department, the University of Maine System, the Maine Community College System, the Maine Maritime Academy, and to employees of counties, municipalities and special districts, including public school teachers.

## **Interfund Transactions**

Due to Other Funds are amounts owed by one State fund to another for goods sold or services rendered. Due from Other Funds are amounts to be received from one State fund by another for goods sold or services rendered. The following is a summary of amounts due from other funds and due to other funds as of June 30, 2008:

# **Interfund Receivables** (Expressed in Thousands)

	<b>Due to Other Funds</b>					
			Federal	Other Special	Other	
<b>Due from Other Funds</b>	General	Highway	Fund	Revenue	Governmental	
General	\$ 2,238	\$ -	\$ 2,287	\$ -	\$ 27	
Highway	218	1	2,431	1	-	
Federal	9,058	43	368	2,135	-	
Other Special Revenue	17,495	370	634	582	-	
Other Governmental	159	-	-	-	-	
Employment Security	-	-	25	-	-	
Non-Major Enterprise	98	47	357	4	-	
Internal Service	18,677	1,948	1,941	2,023	-	
Fiduciary	16,944	<u>=</u>	<u>-</u>	<u>-</u>	<del>_</del>	
Total	\$ 64,887	\$ 2,409	\$ 8,043	<u>\$ 4,745</u>	<u>\$ 27</u>	
	Non-Major	Internal				
<b>Due from Other Funds</b>	<b>Enterprise</b>	<b>Service</b>	<b>Fiduciary</b>	<b>Total</b>		
General	\$ 19,083	\$ 14,038	\$ 5,648	\$ 43,321		
Highway	-	222	-	2,873		
Federal	-	4,435	-	16,039		
Other Special Revenue	27	351	-	19,459		
Other Governmental	-	-	-	159		
Employment Security	-	-	-	25		
Non-Major Enterprise	-	36	-	542		
Internal Service	243	21,093	15	45,940		
Fiduciary	<del>_</del>	<del>_</del>		16,944		
Total	<u>\$ 19,353</u>	<u>\$ 40,175</u>	\$ 5,663	<u>\$ 145,302</u>		

Advances to or from other funds are for long-term loans made by one fund to another. Advances from the General Fund are for inventory of the Postal, Printing and Supply Fund. The following is a summary of interfund advances as of June 30, 2008:

#### Schedule of Advances to or from Other Funds June 30, 2008

(Dollars in Thousands)

Fund Type	<u>Working Capital</u> <u>Receivable</u>	Working Capital Payable		
General Other Special Revenue Internal Service	\$ 111 - -	\$ - - 111		
Total All Funds	<u>\$ 111</u>	<u>\$ 111</u>		

#### **REVENUES OF THE STATE**

#### General

In order to fund its programs and services, the State collects a variety of taxes and receives revenues from other non-tax sources, including the federal government and various fees, fines, reimbursements, interest earnings and transfers from non-budgetary sources. For additional information concerning revenues of the State, see Appendices B and C.

Revenues for April 2009 totaled \$338.9 million, over budget by \$1.6 million, or 0.5%. Revenues for the ten months ended April 30, 2009 were over budget by \$2.1 million, or 0.1%. Individual income tax was on budget for the month, and on budget year to date. Sales and service provider taxes, combined, were under budget for the month by \$68 thousand, 0.1%, and \$199 thousand, 0.0%, under budget year to date. Corporate tax revenues were on budget for the month, and on budget for the year. Estate taxes were on budget for the month and for the year. Tobacco taxes were on budget for the month, and year to date. Insurance companies tax was over budget by \$515 thousand, 5.4%, for the month, and \$3.7 million over budget, or 10.4%, for the year. Lottery income was over projections by \$412 thousand, 10.3%, for the month, and under projections by \$588 thousand, 1.4%, for the year. Miscellaneous revenues were over budget for the month by \$707 thousand, 3.2%, and under budget \$1.2 million, 0.7%, year to date. The foregoing revenue information has been prepared based on preliminary, unaudited month end figures and is subject to change. The budgeted amounts reflect the estimated reduction in projected revenue provided by the Revenue Forecasting Committee in May 2009. For additional information, see Appendix C hereto.

As previously described in this Official Statement, adverse economic and fiscal circumstances have necessitated ongoing adjustments to the budget for fiscal year 2009. 2009 Chapter 1 amended 2007 Chapter 539, the budget in effect at the beginning of fiscal year 2009, based on the decrease in revenues of approximately \$140 million projected in the December 2008 report of the Revenue Forecasting Committee. See "State Budgets" herein. 2009 Chapter 213 enacted further adjustments in response to the Revenue Forecasting Committee's May 2009 report which projects an additional revenue shortfall of approximately \$129 million in fiscal year 2009. See "Fiscal Management – Revenue Forecasting – Fiscal Year 2009 Reports" above. The following table shows budgeted revenues by category at the beginning of fiscal year 2009 and as adjusted to reflect the December 2008 and May 2009 revenue forecasts.

CATEGORY	FISCAL YEAR 2009 BUDGET (2007 CHAPTER 539)	FISCAL YEAR 2009 BUDGET (2009 CHAPTER 1)*	FISCAL YEAR 2009 BUDGET (2009 CHAPTER 213)
Sales and Use Tax	\$1,007,627,341	\$ 987,320,733	\$ 929,698,051
Service Provider Tax	53,452,742	53,452,742	53,452,742
Individual Income Tax	1,397,767,286	1,327,231,135	1,281,982,990
Corporate Income Tax	196,994,770	168,904,770	148,940,000
Cigarette and Tobacco Tax	153,408,502	149,948,844	143,213,844
Public Utilities Tax	16,464,397	18,405,029	18,405,029
Insurance Companies Tax	77,169,754	71,978,985	71,978,985
Estate Tax	49,524,882	35,288,827	34,335,010
Property Tax -			
Unorganized Territory	12,229,199	12,969,540	12,969,540
Income from Investments	(3,204,682)	752,451	1,154,221
Transfer to Municipal			
Revenue Sharing	(136,028,000)	(129,962,428)	(123,539,567)
Transfer from Lottery			
Commission	53,049,250	52,549,250	49,549,250
Other Revenues	<u>216,969,557</u>	212,981,559	210,393,288
<b>Total Undedicated</b>			
Revenues	<u>\$3,095,424,998</u>	<u>\$2,961,821,437</u>	<u>\$2,832,533,383</u>

<sup>\*</sup> The figures in this column may not match the corresponding figures in the December 2008 report of the Revenue Forecasting Committee due to changes to the budget contained in 2009 Chapter 1.

#### **Certain State Taxes**

Individual Income Tax. The State assesses individual income taxes at progressive rates from 2% to 8.5%, based on classifications or brackets of taxable income, depending upon filing status and after specified deductions and exemptions. Taxable income of resident individuals is derived from federal adjusted gross income. The dollar amounts of the tax rate tables are indexed for inflation. For tax year 2009, the maximum rate applies to Maine taxable income of \$40,350 or greater for married persons filing joint returns (\$20,150 for single individuals and married persons filing separate returns and \$30,250 for individuals filing as heads of households). A resident individual is allowed \$2,850 for each exemption to which the individual is entitled for the tax year for federal income tax purposes. For resident taxpayers not itemizing deductions, the standard deduction is the same as the federal standard deduction of the taxpayer (the standard deduction for married joint filers does not conform to the recent federal marriage penalty relief adjustments), which is also indexed at the federal level. Nonresident Maine taxpayers are taxed in a similar fashion, but they are allowed a credit for their non-Maine sourced income.

**Sales and Use Taxes.** A sales tax is imposed on the value of all tangible personal property and taxable services sold at retail in the State. The rate of tax is 7% on the value of liquor sold in licensed establishments, 7% on the value of rental of living quarters in any hotel, rooming house, tourist or trailer camp, 10% on the value of rental for a period of less than one year of an automobile, 7% on the value of prepared food and 5% on the value of all other tangible personal property and taxable services.

A use tax is imposed, at the rates provided for sales taxes, on the storage, use or other consumption in the State of tangible personal property or a service, the sale of which would be subject to sales tax.

No sales or use tax is imposed on sales, storage or use of certain tangible personal property. Some of the major exemptions are grocery staples (which do not include liquor, prepared food); prescription medicines; certain products used in agricultural and aquacultural production; certain motor fuels; coal, oil, wood and all other fuels, except electricity, when bought for cooking and heating in residential units; the first 750 kilowatt hours of residential electricity per month; fuel oil or coal, the byproducts from the burning of which become an ingredient or component part of tangible personal property for later sale; packaging materials; certain periodicals; sales to incorporated hospitals, licensed and incorporated non-profit nursing homes, licensed and incorporated non-profit boarding care facilities, medical research facilities, schools, regularly organized churches and similar institutions; water pollution and air pollution control facilities certified by the State Commissioner of Environmental Protection; and ninety-five percent (95%) of the sale price of all fuel and electricity purchased for use at a manufacturing facility.

**Corporate Income Tax.** An income tax is imposed upon the Maine net income of taxable corporations at progressive rates from 3.5% on Maine net income not over \$25,000 to 8.93% on Maine net income in excess of \$250,000. The tax computed using Maine net income is then apportioned to Maine. Maine net income is derived from taxable income of the taxpayer under the laws of the United States, adjusted by certain modifications, including additions for certain tax deductions, certain net operating losses and certain depreciation deductions and subtractions for income exempt by law from taxation by the State, certain apportionable dividend income and certain net operating losses.

Certain Motor Fuel Taxes. An excise tax is imposed at the rate of \$0.284 per gallon on internal combustion engine fuel (gasoline) sold or used within the State. An excise tax is imposed on all suppliers of special fuel sold and on all users of special fuel used in the State at the rate of \$0.296 per gallon of distillate. Low-energy fuel such as liquefied natural gas, propane, methane and butane is taxed at a rate based on the energy content of each fuel as compared to gasoline. Special fuels include all combustible gases and liquids used in an internal combustion engine, except fuel subject to the gasoline tax. Since 2003, motor fuel tax rates have been subject to indexing annually. The rates in effect on July 1, 2009 are \$0.295 per gallon on gasoline and \$0.307 on special fuel.

Pursuant to the Constitution of the State, all revenues derived from fees, excises and license taxes relating to registration, operation and use of vehicles on public highways, and to fuels used for propulsion of such vehicles shall be expended solely for the cost of administration, state enforcement of traffic laws, statutory refunds and adjustments, and the cost of construction, reconstruction, maintenance and repair of public highways and bridges and for the payment of interest and principal on bonds issued for, and the payment of obligations incurred in, the construction and reconstruction of highways and bridges. Such funds may not be diverted for any other purpose.

#### **Tobacco Master Settlement Agreement**

The State entered into the tobacco master settlement agreement (the "Settlement Agreement") on November 23, 1998 with certain tobacco manufacturers to settle a suit the State brought against those tobacco manufacturers. The State is one of forty-six states and five U.S. territories (the "Settling States") that executed the Settlement Agreement with the manufacturers. The lawsuit included a variety of claims, including claims to recover smoking related Medicaid costs (the "Claims"). Pursuant to the

Settlement Agreement, the manufacturers who have joined the Settlement Agreement ("Participating Manufacturers") have agreed to make certain annual payments that are allocated among all the Settling States.

Certain initial and annual payments by the Participating Manufacturers that were allocated to the State pursuant to the Settlement Agreement commenced December 1999. The initial payments ended in 2003 and the annual payments are expected to continue in perpetuity.

The State expects to expend the annual payments received from the Participating Manufacturers for smoking prevention, cessation and control activities, prenatal and young children's care, child care for children up to 15 years of age, health care for children and adults, prescription drugs for adults who are elderly or disabled, dental and oral health care to low-income persons who lack adequate dental coverage, substance abuse prevention and treatment and comprehensive school health programs, pursuant to 22 MRSA §1511(6).

In addition, certain payments (the "Strategic Contribution Payments") to be made by the Participating Manufacturers and allocated among certain Settling States in recognition of strategic contributions made by specific Settling States, including Maine, to the negotiation of the Settlement Agreement were established pursuant to the Settlement Agreement. The Strategic Contribution Payments began in 2008 and will be made annually ending in 2017.

Annual payments received by the State pursuant to the Settlement Agreement have ranged from approximately \$63,000,000 in fiscal year 2000 to approximately \$46,000,000 in fiscal year 2005. The State received \$58,219,190.19 in fiscal year 2008 pursuant to the Settlement Agreement. The State projected that it would receive approximately \$59,550,000 in fiscal year 2009 pursuant to the Settlement Agreement. As of April 30, 2009, the State had received approximately \$59,219,000.

Pursuant to the Settlement Agreement, Participating Manufacturers may dispute annual payment amounts. Participating Manufacturers have disputed certain amounts of each year's payment since 2003. The predominant dispute, though not the only dispute, is that certain Participating Manufacturers have claimed that they are entitled to a downward adjustment in the amount they owe because of loss of market share to non-participating manufacturers. If the Participating Manufacturers prevail on this claim against the State, the amount the State is entitled to for each disputed year would decrease. The State is pursuing arbitration, pursuant to the Settlement Agreement, to obtain a determination that it diligently enforced its "qualifying statute," in keeping with the terms of the Settlement Agreement, and that accordingly Maine is entitled to the full amount of its annual payment without a reduction for the market share loss to non-participating manufacturers. Other Settling States are pursuing similar arbitration seeking a determination of the amount to which they are entitled for previous years' tobacco settlement payments to their states.

#### **State Investment Pool**

As described above under the heading "Governmental Organization – Executive Branch – Treasurer of State," when there is money in the State Treasury that is not needed to meet current obligations, the Treasurer of State may, with the concurrence of the State controller or the Commissioner of Administrative and Financial Services and with the consent of the Governor, invest those amounts in certain instruments authorized by State law. The Treasurer of State maintains the records of the investments of the State through the State investment pool. The average daily balance of

the State investment pool was \$564,076,098 in fiscal year 2008. The balance of the State investment pool as of April 30, 2009 was approximately \$468,933,000.

On August 8, 2007, \$19,930,361.11 was invested in Mainsail II Commercial Paper (the "Mainsail Commercial Paper"), issued by Mainsail Limited, an affiliate of Solent Capital Partners, LLP ("Mainsail"). On August 31, 2007, the date of maturity of the Mainsail Commercial Paper, the approximate \$20,000,000 payment of principal and accrued interest due to the State from Mainsail was not made. The Mainsail Commercial Paper was purchased at par by Merrill Lynch on August 28, 2008. The State currently holds no commercial paper in its cash pool. More than 90% of cash pool holdings are currently collateralized with explicit federal guarantees, and approximately 9% are collateralized with implicit federal guarantees.

#### **CERTAIN PUBLIC INSTRUMENTALITIES**

# **Maine Governmental Facilities Authority**

The Maine Governmental Facilities Authority is authorized to assist in financing the acquisition, construction, improvement, reconstruction or equipping of, or construction of an addition or additions to, structures designed for use as court facilities or state offices and the acquisition, construction, improvement, reconstruction or repair of equipment or other personal property, all of which are rented to agencies of the State. The Authority was created in 1987 and was known as the Maine Court Facilities Authority until 1997 when its name was changed and its purposes were broadened. Under current statutory limits, the Authority may not issue securities in excess of \$280,485,000 outstanding at any one time except for the issuance of revenue refunding securities authorized by the Act and provided that no less than \$75,000,000 shall be allocated to court facilities and provided further that no less than \$85,000,000 shall be allocated to correctional facilities, no less than \$33,000,000 shall be allocated to a psychiatric facility in Augusta and no less than \$33,485,000 shall be allocated to capital repairs and improvements at various state facilities. No securities may be issued without the prior approval of the Legislature. Neither the faith and credit nor the taxing power of the State or of any political subdivision of the State is pledged to the payment of the principal of, redemption premium, if any, or interest on the Authority's bonds. The Authority has no taxing power. As of March 31, 2009, the aggregate principal amount of the Authority's bonds outstanding was \$192,935,000. The State has agreed, subject to appropriation, to make rental payments to be applied to payment of the Authority's bonds. Debt service on the Authority's bonds for the State fiscal year ending June 30, 2009 is \$17,130,000 and for the State fiscal year ending June 30, 2010 is \$17,130,000.

# **Finance Authority of Maine**

The Finance Authority of Maine was created in 1983 to undertake various economic development finance programs and to assume the responsibilities of several smaller state authorities. The Authority is currently authorized to insure repayment of commercial loans and to require the State to fund the Authority's insurance obligations, from proceeds of bonds of the State or from other sources, provided that insurance obligations and bonds of the State issued to fund insurance obligations shall not exceed in the aggregate at any one time outstanding the principal amount of \$90,000,000 plus an additional \$4,000,000 with respect to loans for eligible veterans. As of March 31, 2009, amounts committed by the Authority pursuant to these authorizations were \$39,230,580 and \$744,288 respectively. See "FISCAL MANAGEMENT - Constitutional Debt Limit" herein. Since the creation of the Authority in 1983, the Treasurer of State has not been asked by the Authority to issue bonds of the State to pay off defaulted loans insured by the Authority pursuant to these authorizations.

In 1990, the Authority was authorized to provide certain student financial assistance services, including continuation of a student loan insurance program meeting certain federal requirements in order to secure loans to students attending institutions of higher education. Pursuant to this authorization, the Authority has entered into agreements with the United States Secretary of Education relating to federal, state and private programs of low-interest insured loans to students in institutions of higher education. The Constitution allows the Legislature to authorize the issuance of bonds in the amount of up to \$4,000,000 to secure funds for loans to Maine students attending institutions of higher education. As of March 31, 2009, the student loan insurance obligations of the Authority were \$1,072,125,182. See "FISCAL MANAGEMENT - Constitutional Debt Limit" herein. Since 1977, the Treasurer of State has not been asked to issue bonds of the State to pay off defaulted loans insured pursuant to the bond issuance authorization set forth in the Constitution.

In addition, the Authority may issue bonds and other obligations which shall not be a debt or liability of any municipality, the State or any political subdivision thereof. The statutes governing the Authority include Capital Reserve Provisions. As of March 31, 2009, the aggregate principal amount outstanding of the Authority's obligations undertaken pursuant to the Authority's Capital Reserve Provisions was \$16,685,000 for electric rate stabilization projects and \$20,430,106 for other projects. The State has not been asked to restore the Authority's Capital Reserve since the inception of the Authority's Capital Reserve Provision. See "GOVERNMENTAL ORGANIZATION - Independent Authorities and Agencies" herein.

# **Maine State Housing Authority**

The Maine State Housing Authority was created in 1969 to undertake various programs related to housing. The bonds and other obligations of the Authority shall not be a debt of any municipality, the State or any political subdivision thereof and neither the State nor any municipality nor any political subdivision thereof shall be liable thereon. As of March 31, 2009, the aggregate principal amount of the Authority's bonds and notes outstanding was approximately \$1,460,770,000. The statutes governing the Authority include Capital Reserve Provisions. The State has not been asked to restore the Authority's Capital Reserve Provisions. See "GOVERNMENTAL ORGANIZATION -Independent Authorities and Agencies" herein.

The Authority is also authorized to insure repayment of mortgage loans on Indian housing and to require the State to fund the Authority's insurance obligations, from proceeds of bonds of the State or from other sources, provided that insurance obligations shall not exceed in the aggregate at any one time outstanding the principal amount of \$1,000,000. As of March 31, 2009, the Authority's Indian housing mortgage insurance obligations were approximately \$414,205. See "FISCAL MANAGEMENT – Constitutional Debt Limit" herein.

#### Maine Municipal Bond Bank

The Maine Municipal Bond Bank was created in 1972 to lend money to counties, cities, towns, school administrative districts, community school districts, and quasi-municipal corporations to finance certain capital expenditures (the "Original Program"). Bonds and notes issued by the Bond Bank shall not be in any way a debt or liability of the State and shall not create any debt or debts, liability or liabilities, on behalf of the State or be or constitute a pledge of the full faith and credit of the State. As of March 31, 2009, the aggregate principal amount of the Bond Bank's bonds outstanding was \$1,192,980,000 of which (a) \$59,705,000 is attributable to loans to certain municipalities to assist in

financing certain wastewater and drinking water treatment facilities pursuant to a revolving loan fund program, (b) \$83,175,000 is attributable to certain grant anticipation bonds payable solely from annual federal highway grants to the State, (c) \$50,000,000 is attributable to certain transportation revenue bonds payable solely from certain State revenues and (d) substantially all of the balance is attributable to the Original Program. The statutes governing the Bond Bank include Capital Reserve Provisions. The State has not been asked to restore the Bond Bank's Capital Reserves since the inception of the Bond Bank's Capital Reserve Provisions. See "GOVERNMENTAL ORGANIZATION - Independent Authorities and Agencies" herein.

# Maine Health and Higher Educational Facilities Authority

The Maine Health and Higher Educational Facilities Authority was created in 1971 to provide the means to expand, enlarge and establish health care, hospital, nursing home and other related facilities and to assist institutions of higher education in the State to provide facilities and structures. Bonds and notes issued by the Authority do not constitute or create any debt or debts, liability or liabilities, on behalf of the State or any political subdivision thereof other than the Authority or a loan of credit of the State or a pledge of the faith and credit of the State or of any political subdivision other than the Authority. As of March 31, 2009, the aggregate principal amount of the Authority's bonds outstanding was \$1,467,415,000. The statutes governing the Authority include a Capital Reserve Provision. The State has not been asked to restore the Authority's Capital Reserve since the inception of the Authority's Capital Reserve Provision. See "GOVERNMENTAL ORGANIZATION - Independent Authorities and Agencies" herein.

# **Maine Educational Loan Authority**

The Maine Educational Loan Authority was established in 1988 to carry out programs making financial and other assistance available to students and their parents to finance costs of attendance at institutions of higher education. Bonds of the Authority do not constitute or create any debt or debts, liability or liabilities, on behalf of the State or of any political subdivision of the State, other than the Authority, or a loan of the credit of the State or a pledge of the faith and credit of the State or of any political subdivision, other than the Authority. As of March 31, 2009, the aggregate principal amount of the Authority's bonds outstanding was \$148,115,000. The statutes governing the Authority include a Capital Reserve Provision. The State has not been asked to restore the Authority's Capital Reserve since the inception of the Authority's Capital Reserve Provision. See "GOVERNMENTAL ORGANIZATION - Independent Authorities and Agencies" herein.

## **Loring Development Authority**

Loring Development Authority was established in 1993 to acquire and manage the former Loring Air Force Base in northern Maine. Bonds of the Authority are payable solely from the income, proceeds, revenues and funds of the Authority and do not constitute an indebtedness within the meaning of any constitutional or statutory debt limitation or restriction. As of March 31, 2009, the Authority had not issued any bonds. The statutes governing the Authority include a Capital Reserve Provision. See "GOVERNMENTAL ORGANIZATION - Independent Authorities and Agencies" herein.

# **University of Maine System**

The University of Maine System (the "System") includes the University of Maine, established in 1865, and all other public institutions of higher education in Maine, except the Maine Maritime Academy and the seven colleges of the Maine Community College System. Money borrowed by the System and evidences of indebtedness issued by the System do not constitute any debt or liability of the State or of any municipality or political subdivision of the State, but shall be payable solely from the revenues of the System or any project for which they are issued. As of March 31, 2009, the aggregate principal amount of the System's bonds outstanding was \$206,000,000.

# **Maine Turnpike Authority**

The Maine Turnpike Authority was created in 1941 and has constructed and operates and maintains a turnpike approximately 109 miles long between York and Augusta. Bonds issued by the Authority shall not be deemed to be a debt of the State, but such bonds shall be payable exclusively from tolls. The bonds shall not directly or indirectly or contingently obligate the State to levy or pledge any form of taxation whatever therefor or to make any appropriation for the payment thereof. As of March 31, 2009, the aggregate principal amount of the Authority's bonds outstanding was \$398,970,000.

## **Maine Public Utility Financing Bank**

The Maine Public Utility Financing Bank was created in 1981 to lend money to public utilities in the State. Bonds and notes issued by the Authority do not constitute a debt or liability of the State or of any municipality therein or any political subdivision thereof or a pledge of the faith and credit of the State or of any such municipality or political subdivision. As of March 31, 2009, the aggregate principal amount of the Bank's bonds outstanding was \$22,600,000.

#### **Maine Port Authority**

The Maine Port Authority was established in 1945 and is authorized to acquire, construct and operate any kind of port terminal facility within the State and to acquire and construct any railroad facility within the State. Bonds of the Authority do not constitute a debt of the State, or of any agency or political subdivision thereof, but are payable solely from the revenues of the Authority, and neither the faith nor credit nor taxing power of the State, or any political subdivision thereof, is pledged to the payment of the Authority's bonds. As of March 31, 2009, there were no outstanding bonds of the Authority.

# STATE OF MAINE GENERAL OBLIGATION BONDS

# **APPENDIX B**

Selected Financial Information Pertaining to the State of Maine for Fiscal Years 2004 through 2008

# INDEX TO FINANCIAL INFORMATION

<b>Section I</b> - General Purpose Financial Statements of the State of Maine for the Year Ended June 30, 2008	Page
Independent Auditor's Report dated February 19, 2009	B-3
Management's Discussion and Analysis	B-5
Government-wide Financial Statements	
Statement of Net Assets Statement of Activities	
Governmental Fund Financial Statements	
Balance Sheet	B-23
Reconciliation of the Balance Sheet – Governmental Funds to the Statement of Net Assets	B-24
Statement of Revenues, Expenditures and Changes in Fund Balances – Governmental Funds Reconciliation of the Statement of Revenues, Expenditures and Changes in Fund Balances –	B-25
Governmental Funds to the Statement of Activities	B-26
Proprietary Fund Financial Statements	
Statement of Net Assets – Proprietary Funds	B-27
Statement of Revenues, Expenses and Changes in Fund Net Assets – Proprietary Funds	
Statement of Cash Flows – Proprietary Funds	B-29
Fiduciary Fund Financial Statements	
Statement of Fiduciary Net Assets – Fiduciary Funds	B-30
Statement of Changes in Fiduciary Net Assets – Fiduciary Funds	B-31
Component Unit Financial Statements	
Statement of Net Assets – Component Units	B-32
Statement of Activities – Component Units	B-34
Notes to the Financial Statements	B-36
Required Supplementary Information:	
Budgetary Comparison Schedule – Major Governmental Funds	B-92
Budgetary Comparison Schedule – Budget to GAAP Reconciliation	
Notes to Required Supplementary Information – Budgetary Reporting	B-95
Required Supplementary Information – State Retirement Plan	B-97
Required Supplementary Information – Other Post-employment Benefit Plans	B-98
Required Supplementary Information – Information about Infrastructure Assets Reported	
Using the Modified Approach	B-100

# INDEX TO FINANCIAL INFORMATION

ection II - Certain Information from the State Controller's Budgetary and egal Requirements Reports for Fiscal Years 2004 through 2008 (Unaudited)	Page
Governmental Funds, Combined Statement of Resources, Expenditures and Changes in Fund Equity	B-104
General Fund, Statement of Resources, Expenditures and Changes in Fund Equity	B-105
Highway Fund, Statement of Resources, Expenditures and Changes in Fund Equity	B-106
Other Special Revenue Funds, Statement of Resources, Expenditures and Changes in Fund Equity	B-107
Combined Balance Sheets, June 30, 2008	B-108
General Fund Unappropriated Surplus	B-109

No representation is made hereby that the information set forth in Section II of Appendix B has been prepared in full conformity with generally accepted accounting principles.



# STATE OF MAINE DEPARTMENT OF AUDIT

66 STATE HOUSE STATION AUGUSTA, MAINE 04333-0066

> TEL: (207) 624-6250 FAX: (207) 624-6273

RICHARD H. FOOTE, CPA
DEPUTY STATE AUDITOR
CAROL A. LEHTO CPA, CIA
SINGLE AUDIT COORDINATOR
MICHAEL J. POULIN, CIA
DIRECTOR OF AUDIT and ADMINISTRATION

## INDEPENDENT AUDITOR'S REPORT

To the President of the Senate and the Speaker of the House of Representatives

We have audited the accompanying financial statements of the governmental activities, the business-type activities, the aggregate discretely presented component units, each major fund, and the aggregate remaining fund information of the State of Maine, as of and for the year ended June 30, 2008, which collectively comprise the State's basic financial statements as listed in the table of contents. These financial statements are the responsibility of the State of Maine's management. Our responsibility is to express opinions on these financial statements based on our audit. We did not audit the financial statements of the following component units: Child Development Services, Finance Authority of Maine, Maine Educational Center for the Deaf and Hard of Hearing, Loring Development Authority, Maine Educational Loan Authority, Maine Governmental Facilities Authority, Maine Health and Higher Educational Facilities Authority, Maine Maritime Academy, Maine Municipal Bond Bank, Maine Port Authority, Maine State Housing Authority, Maine Public Employees Retirement System, Maine Community College System, Maine Technology Institute, Northern New England Passenger Rail Authority, Small Growth Enterprise Fund, and University of Maine System. We also did not audit the financial statements of the NextGen College Investing Plan. These financial statements reflect the following percentages of total assets and revenues or additions of the indicated opinion unit:

	Percent of Opinion Unit's	Percent of Opinion Unit's
Opinion Unit	Total Assets	Total Revenue/ Additions
Aggregate Discretely Presented Component Uni	ts 100%	100%
Aggregate Remaining Fund Information	96%	65%

Those financial statements were audited by other auditors whose reports thereon have been furnished to us and our opinions, insofar as they relate to the amounts included for these entities, are based on the reports of the other auditors.

We conducted our audit in accordance with auditing standards generally accepted in the United States of America and the standards applicable to financial audits contained in *Government Auditing Standards*, issued by the Comptroller General of the United States. Those standards require that we plan and perform our audit to obtain reasonable assurance about whether the financial statements are free of material misstatement. The financial statements of the Maine Educational Loan Authority, Maine Technology Institute, Northern New England Passenger Rail Authority and the Small Enterprise Growth Fund were not audited in accordance with *Government Auditing Standards*. An audit includes examining, on a test basis, evidence supporting the amounts and disclosures in the financial statements. An audit also includes assessing the accounting principles used and significant estimates made by management, as well as evaluating the overall financial statement presentation. We believe that our audit and the reports of other auditors provide a reasonable basis for our opinions.

In our opinion, based on our audit and the reports of other auditors, the financial statements referred to above present fairly, in all material respects, the respective financial position of the governmental activities, the business-type activities, the aggregate discretely presented component units, each major fund, and the aggregate remaining fund information of the State of Maine, as of June 30, 2008, and the respective changes in financial position and, where applicable, cash flows, thereof for the year then ended in conformity with accounting principles generally accepted in the United States of America.

In accordance with Government Auditing Standards, a report on our consideration of the State's internal control over financial reporting and our tests of its compliance with certain provisions of laws, regulations, contracts, grants, and other matters will be issued under separate cover. The purpose of that report is to describe the scope of our testing of internal control over financial reporting and compliance and the results of that testing and not to provide an opinion on the internal control over financial reporting or on compliance. That report, is an integral part of an audit performed in accordance with Government Auditing Standards and should be read in conjunction with this report in assessing the results of our audit.

As discussed in Note 3, the State has adopted the provisions of Government Accounting Standards Board (GASB) Statement No. 43, Financial Reporting for Postemployment Benefit Plans Other Than Pension Plans, GASB No. 45 Accounting and Financial Reporting by Employers for Postemployment Benefit Plans Other Than Pension Plans, GASB No. 48, Sales and Pledges of Receivables and Future Revenues and Intra-Entity Transfers of Assets and Future Revenues, and GASB No. 50, Pension Disclosures.

The Management's Discussion and Analysis on pages 4 – 15, and budgetary comparison schedules and related notes, State Retirement Plan and Post-Employment Benefits Plans schedules of funding progress and employer contributions, and Information About Infrastructure Assets Reported Using the Modified Approach, included on pages 102 - 113, are not a required part of the basic financial statements but are supplementary information required by accounting principles generally accepted in the United States of America. We and other auditors have applied certain limited procedures, which consisted principally of inquiries of management regarding the methods of measurement and presentation of the required supplementary information. However, we did not audit the information and express no opinion on it.

Our audit was conducted for the purpose of forming opinions on the financial statements that collectively comprise the State of Maine's basic financial statements. The supplementary information – combining statements and individual fund statements, as listed in the table of contents, are presented for purposes of additional analysis and are not a required part of the basic financial statements. The combining statements and individual fund statements have been subjected to the auditing procedures applied by us and the other auditors in the audit of the basic financial statements and, in our opinion, based on our audit and the reports of the other auditors, are fairly stated in all material respects in relation to the basic financial statements taken as a whole. The introductory section and the statistical section, as listed in the table of contents, have not been subjected to the auditing procedures applied by us and the other auditors in the audit of the basic financial statements and accordingly, we express no opinion on them.

Neria R. Douglass, JD, CIA

State Auditor

February 19, 2009

#### MANAGEMENT'S DISCUSSION AND ANALYSIS

This section of the State of Maine's annual financial report presents the State's discussion and analysis of financial performance during the year ended June 30, 2008. Please read it in conjunction with the transmittal letter at the front of this report and with the State's financial statements, which follow this section.

#### FINANCIAL HIGHLIGHTS

#### **Government-wide:**

• The State's net assets decreased by 0.7 percent from the previous fiscal year. Net assets of Governmental Activities decreased by \$25.7 million, while net assets of Business-type Activities decreased by \$5.7 million. The State's assets exceeded its liabilities by \$4.2 billion at the close of fiscal year 2008. Component units reported net assets of \$2.0 billion, an increase of \$74.8 million (3.9 percent) from the previous year, as restated.

#### **Fund level:**

- At the end of the fiscal year, the State's governmental funds reported combined ending fund balances of \$187.9 million, a decrease of \$76.5 million from the previous year. The General Fund's total fund balance was a negative \$238.5 million, a decline of \$73.7 million from the previous year, as restated. The Highway Fund total fund balance also decreased by \$29.8 million.
- The proprietary funds reported net assets at year end of \$617.1 million, a decrease of \$89.0 million. This decrease is due to several factors: a decrease in the Retiree Health Insurance Fund of \$94.9 million, a decrease in the Dirigo Health Fund of \$26.5 million, a decrease in the Maine Military Fund of \$3.1 million, offset by an increase in the Alcoholic Beverages Fund of \$12.5 million, an increase in the Employment Security Fund of \$4.1 million, an increase in the Ferry Service Fund of \$5.7 million, and an increase in the Workers' Compensation Fund of \$3.6 million

#### **Long-term Debt:**

• The State's liability for general obligation bonds increased by \$27.1 million during the fiscal year, which represents the difference between new issuances and payments of outstanding debt. During the year, the State issued \$104.1 million in bonds and made principal payments of \$77 million.

Additional information regarding the government-wide, fund level, and long-term debt activities can be found beginning on page 7.

#### OVERVIEW OF THE FINANCIAL STATEMENTS

This discussion and analysis is an introduction to the State of Maine's basic financial statements, which are comprised of three components: 1) government-wide financial statements, 2) fund financial statements, and 3) notes to the financial statements. This report also contains other supplementary information in addition to the basic financial statements.

#### **Government-wide Statements**

The government-wide statements report information about the State as a whole using accounting methods similar to those used by private-sector companies. The Statement of Net Assets presents all of the State's assets and liabilities, with the difference between the two reported as *net assets*. Over time, increases and decreases in net assets are an indicator of whether the financial position is improving or deteriorating.

The Statement of Activities presents information showing how the State's net assets changed during the most recent fiscal year. All changes in net assets are reported as soon as the underlying events giving rise to the change

occur, regardless of the timing of related cash flows. Therefore, revenues and expenses are reported in these statements for some items that will only result in cash flows in future fiscal periods (e.g., uncollected taxes and earned but unused leave).

Both government-wide statements report three activities:

Governmental activities - Most basic services, such as health & human services, education, governmental support & operations, justice & protection, and transportation are included in this category. The Legislature, Judiciary and the general operations of the Executive departments fall within the Governmental Activities. Income taxes, sales and use taxes, and State and federal grants finance most of these activities.

Business-type activities - The State charges fees to customers to help cover all or most of the costs of certain services it provides. Operating costs not covered by customer fees are subsidized by the General Fund. Lottery tickets, transportation services, and the State's unemployment compensation services are examples of business-type activities.

Component units - Although legally separate, component units are important because the State is financially accountable for these entities. The State has "blended" one component unit, the Maine Governmental Facilities Authority (MGFA) with Governmental Activities as described above. Maine reports 15 other component units (6 major and 9 non-major) as discretely presented component units of the State, and one component unit is reported with the State's fiduciary funds. Complete financial statements of the individual component units may be obtained directly from their respective administrative offices as shown in Note 1 A to the financial statements.

Government-wide statements are reported utilizing an economic resources measurement focus and full accrual basis of accounting. The following summarizes the impact of the transition from modified accrual to full accrual accounting:

- Capital assets used in governmental activities are not reported on governmental fund statements but are included on government-wide statements
- Certain tax revenues that are earned, but not available, are reported as revenues in the Governmental Activities, but are reported as deferred revenue on the governmental fund statements
- Other long-term assets that are not available to pay for current period expenditures are deferred in governmental fund statements, but not deferred on the government-wide statements
- Internal service funds are reported as Governmental Activities, but reported as proprietary funds in the fund financial statements
- Governmental fund long-term liabilities, such as certificates of participation, pension obligations, compensated absences, bonds and notes payable, and others appear as liabilities only in the governmentwide statements
- Capital outlay spending results in capital assets on the government-wide statements, but is recorded as expenditures on the governmental fund statements
- Proceeds from bonds, notes and other long-term financing arrangements result in liabilities on the government-wide statements, but are recorded as other financing sources on the governmental fund statements

• Net asset balances are allocated as follows:

Net Assets Invested in Capital Assets, Net of Related Debt; are capital assets, net of accumulated depreciation, and reduced by outstanding balances for bonds, notes, and other debt attributed to the acquisition, construction or improvement of those assets.

Restricted Net Assets are those with constraints placed on the use by external sources (creditors, grantors, contributors, or laws or regulations of governments) or imposed by law through constitutional provisions or enabling legislation; and

*Unrestricted Net Assets* are net assets that do not meet any of the above restrictions.

#### **Fund Financial Statements**

The fund financial statements provide more detailed information about the State's most significant funds. Funds are fiscal and accounting entities with self-balancing sets of accounts that the State uses to keep track of specific revenue sources and spending for particular purposes. The State's funds are divided into three categories – governmental, proprietary, and fiduciary – and use different measurement focuses and bases of accounting.

Governmental funds: Most of the basic services are included in governmental funds, which generally focus on how money flows into and out of those funds and the balances left at year-end that are available for future spending. The governmental fund statements provide a detailed short-term view that helps determine whether there are more or fewer financial resources that can be spent in the near future to finance the programs of the State. The governmental fund statements focus primarily on the sources, uses, and balance of current financial resources and often have a budgetary orientation. These funds are reported using a flow of current financial resources measurement focus and the modified accrual basis of accounting. Because this information does not encompass the additional long-term focus of the government-wide statements, a separate reconciliation provides additional information that explains the relationship (or differences) between them. The governmental funds consist of the General Fund, special revenue, capital projects, and permanent funds.

*Proprietary funds:* When the State charges customers for the services it provides, whether to outside customers or to other agencies within the State, these services are generally reported in proprietary funds. Proprietary funds (enterprise and internal service) apply the accrual basis of accounting utilized by private sector businesses. Enterprise funds report activities that provide supplies and services to the general public. An example is the State Lottery Fund. Internal service funds report activities that provide supplies and services to the State's other programs and activities – such as the State's Postal, Printing & Supply Fund. Internal service funds are reported as Governmental Activities on the government-wide statements.

Fiduciary funds: The State is the trustee or fiduciary for assets that belong to others. The State is responsible for ensuring that the assets reported in these funds are used only for their intended purposes and by those to whom the assets belong. These funds include pension and other employee benefit trusts administered by the Maine Public Employees Retirement System, a component unit, private-purpose trusts, and agency funds. Fiduciary funds are reported using the accrual basis of accounting. The State excludes these activities from the government-wide financial statements because these assets are restricted in purpose and do not represent discretionary assets of the State to finance its operations.

#### **Notes to the Financial Statements**

The notes to the financial statements provide additional information that is essential to a full understanding of the data provided in both the government-wide and fund financial statements.

#### **Required Supplementary Information**

The required supplementary information includes budgetary comparison schedules for the General Fund and major special revenue funds. Also included are notes and a reconciliation of fund balance from the budgetary basis to fund balance determined according to generally accepted accounting principles. This section also includes schedules of funding progress for certain pension and other post-employment benefit trust funds and condition and maintenance data regarding certain portions of the State's infrastructure.

#### **Other Supplementary Information**

Other supplementary information includes combining financial statements for non-major governmental, proprietary, and fiduciary funds. These funds are added together, by fund type, and presented in single columns in the basic financial statements. Budgetary comparison schedules by agency are also included for the general fund, the highway fund, federal funds, and other special revenue fund.

#### FINANCIAL ANALYSIS OF THE STATE AS A WHOLE

The State's net assets decreased by 0.7 percent to \$4.2 billion at June 30, 2008, as detailed in Tables A-1 and A-2.

**Table A- 1:** Condensed Statement of Net Assets (Expressed in Thousands)

	Govern	mental	Busines	ss-type	То	tal
	Activ	ities	Activ	ivities Primary Gove		overnment
	<u>2008</u>	<b>2007*</b>	<u>2008</u>	<u>2007</u>	<u>2008</u>	<u>2007*</u>
Current and other	\$2,097,624	\$1,988,591	\$511,516	\$530,972	\$2,609,140	\$2,519,563
noncurrent assets						
Capital assets	4,095,417	3,934,171	95,905	90,361	4,191,322	4,024,532
Total Assets	6,193,041	5,922,762	607,421	621,333	6,800,462	6,544,095
Current liabilities	1,610,654	1,381,509	44,095	39,703	1,654,749	1,421,212
Long-term liabilities	848,256	781,373	63,088	75,646	911,344	857,019
Total Liabilities	<u>2,458,910</u>	2,162,882	107,183	115,349	2,566,093	2,278,231
Net assets (deficit):						
Investment in capital assets,						
net of related debt	3,632,073	3,519,371	95,905	90,361	3,727,978	3,609,732
Restricted	200,888	198,786	493,733	489,677	694,621	688,463
Unrestricted (deficit)	(98,830)	41,723	(89,400)	(74,054)	(188,230)	(32,331)
Total Net Assets	\$ 3,734,131	\$ 3,759,880	\$ 500,238	\$ 505,984	\$ 4,234,369	\$ 4,265,864

<sup>\*</sup>As Restated

#### **Changes in Net Assets**

The State's fiscal year 2008 revenues totaled \$7.2 billion. (See Table A-2) Taxes and operating grants and contributions accounted for most of the State's revenue by contributing 48.5 percent and 35.7 percent, respectively, of every dollar raised. The remainder came from charges for services and other miscellaneous sources.

The total cost of all programs and services totaled \$7.2 billion for the year 2008. (See Table A-2) These expenses are predominantly (69.2 percent) related to health & human services and education activities. The State's governmental support & operations activities accounted for 7.5 percent of total costs. Total net assets decreased by \$31.5 million.

**Table A-2 -** Changes in Net Assets (Expressed in Thousands)

		Governmental Activities		ss-type vities	To Primary G	tal overnment
	<u>2008</u>	<u>2007*</u>	<u>2008</u>	<u>2007</u>	<u>2008</u>	<u>2007*</u>
Revenues						
Program Revenues:						
Charges for Services	\$ 460,080	\$ 406,582	\$493,197	\$463,518	\$ 953,277	\$ 870,100
Operating Grants/Contributions	2,559,533	2,353,398	22,950	21,386	2,582,483	2,374,784
Capital Grants/Contributions	-	6,434	-	4,143	-	10,577
General Revenues:					-	-
Taxes	3,512,767	3,448,127	-		3,512,767	3,448,127
Other	189,349	211,168	2	2	189,351	211,170
Total Revenues	6,721,729	6,425,709	516,149	489,049	7,237,878	6,914,758
Expenses						
Governmental Activities:						
Governmental Support	540,789	460,315			540,789	460,315
Education	1,669,353	1,622,653			1,669,353	1,622,653
Health & Human Services	3,290,482	2,989,001			3,290,482	2,989,001
Justice & Protection	407,879	358,718			407,879	358,718
Transportation Safety	329,914	267,994			329,914	267,994
Other	412,007	414,597			412,007	414,597
Interest	35,524	36,246			35,524	36,246
	33,324	30,240			33,324	30,240
Business-Type Activities:			122,518	120,215	122,518	120,215
Employment Security			178,419	180,722	178,419	180,722
Lottery			80,306	,	,	35,140
Military Equip. Maint.			,	35,140	80,306	,
Dirigo Health			76,860	65,178	76,860	65,178
Other	( (05.040	( 140 524	25,322	22,595	25,322	22,595
Total Expenses	6,685,948	6,149,524	483,425	423,850	7,169,373	6,573,374
Excess (Deficiency) before	25.701	277.105	22.724	65.100	60.505	241 204
Special Items and Transfers	35,781	276,185	32,724	65,199	68,505	341,384
Special Items	(100,000)	-	-	-	(100,000)	-
Transfers	38,470	40,979	(38,470)	(40,979)		_
Increase (Decrease) in Net Assets	(25,749)	317,164	(5,746)	24,220	(31,495)	341,384
Net Assets, beginning of year	3,759,880	3,442,716	505,984	481,764	4,265,864	3,924,480
Ending Net Assets	\$ 3,734,131	\$ 3,759,880	\$ 500,238	\$505,984	\$ 4,234,369	\$ 4,265,864

<sup>\*</sup>As Restated

#### **Governmental Activities**

Revenues for the State's Governmental Activities totaled \$6.7 billion while total expenses equaled \$6.7 billion. The decrease in net assets for Governmental Activities was \$25.7 million in 2008. This is due, primarily, to an initial contribution during fiscal year 2008 of \$100 million to an irrevocable trust for State employees' retiree healthcare costs. Additionally, program revenues were insufficient to cover program expenses. Therefore, the net program expenses of these governmental activities were supported by general revenues, mainly taxes. Tax revenue increased by \$64.6 million from the prior year, however net expenses supported by tax revenue increased by approximately \$291.7 million.

The users of the State's programs financed \$460.1 million of the cost. The federal and State governments subsidized certain programs with grants and contributions of \$2.6 billion. \$3.7 billion of the State's net costs were financed by taxes and other miscellaneous revenue.

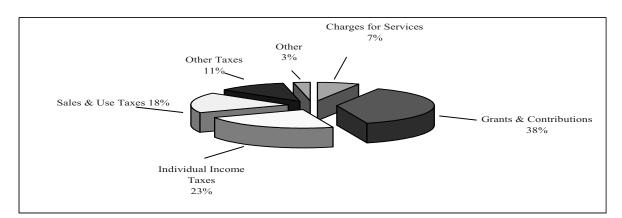
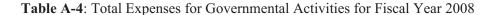
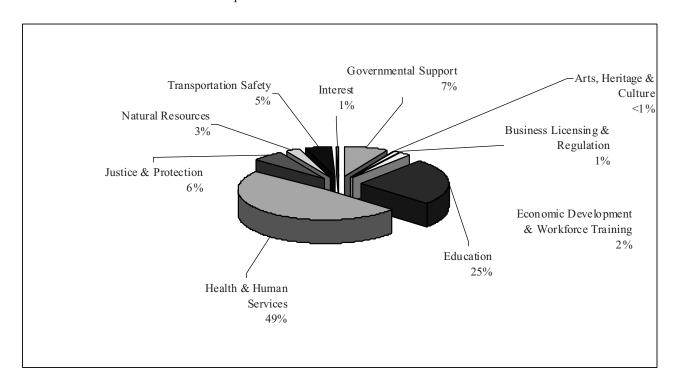


Table A-3: Total Sources of Revenues for Governmental Activities for Fiscal Year 2008





#### **Business-type Activities**

Revenues for the State's Business-type Activities totaled \$516.1 million while expenses totaled \$483.4 million. The decrease in net assets for Business-type Activities was \$5.7 million in 2008, due mainly to the timing of revenue collections from the Savings Offset Program of Dirigo Health.

Table A-5 presents the cost of State Business-type Activities: employment security, alcoholic beverages, lottery, military equipment maintenance, Dirigo Health and other. The table also shows each activity's net cost (total cost less fees generated by the activities and intergovernmental aid provided for specific programs). The net cost shows the financial burden placed on the State's taxpayers by each of these functions.

**Table A-5:** Net Cost of Business-Type Activities (Expressed in Thousands)

	Total Cos	st	Net (Cost) Revenue		
Category	<u>2008</u>	<u>2007</u>	2008	<u>2007</u>	
Employment Security	\$122,518	\$120,215	\$6,968	\$13,991	
Alcoholic Beverages	-	-	12,527	12,525	
Lottery	178,419	180,722	50,561	50,906	
Military Equip. Maint.	80,306	35,140	(3,077)	(4,822)	
Dirigo Health	76,860	65,178	(22,353)	(1,839)	
Other	25,322	23,595	(11,902)	(5,562)	
Total	<u>\$483,425</u>	<u>\$424,850</u>	<u>\$32,724</u>	<u>\$65,199</u>	

The cost of all Business-type Activities this year was \$483.4 million. The users of the State's programs financed most of the cost. The State's net revenue from Business-type Activities was \$32.7 million, with the Lottery making up \$50.6 million of the total. The State's Business-type Activities transferred \$38.5 million (net) to the Governmental Activities in statutorily required profit transfers.

#### FINANCIAL ANALYSIS OF THE STATE'S FUNDS

**Table A-6**: Governmental Fund Balances (Expressed in Thousands)

2008	2007*	~-
	<u>2007*</u>	<b>Change</b>
(\$238,472)	(\$164,779)	(\$73,693)
(2,263)	27,559	(29,822)
38,155	37,595	560
291,084	263,983	27,101
99,404	100,098	(694)
\$187,908	\$264,456	(\$76,548)
	(2,263) 38,155 291,084 99,404	(2,263)       27,559         38,155       37,595         291,084       263,983         99,404       100,098

<sup>\*</sup> As restated

The State's governmental fund balances decreased during fiscal year 2008 from fiscal year 2007 by \$76.5 million. The General Fund's decrease of \$73.7 million was due mainly to an increase in the Medicaid hospital and IBNP accruals of approximately \$60.8 million. The Highway Fund fund balance decreased by \$29.8 million from fiscal year 2007. Transportation, safety and development expenditures were \$31.5 million higher in fiscal year 2008. However, revenues to support those expenditures, mainly taxes, decreased by \$5.6 million.

#### **Budgetary Highlights**

For the 2008 fiscal year, the final legally adopted budgeted expenditures for the General Fund amounted to \$3.2 billion, an increase of about \$18.7 million from the original legally adopted budget of approximately \$3.2 billion. Actual expenditures on a budgetary basis amounted to approximately \$93.6 million less than those authorized in the final budget; however, after deducting the encumbered obligations and other commitments that will come due in fiscal year 2009, \$44.6 million of funds remained as a result of a continuing concerted effort to control spending, primarily in the broad categories of education and social services. Of this amount, all but \$935 thousand was designated for Mainecare appropriations in fiscal year 2009. Actual revenues exceeded final budget forecasts by \$44.3 million. The unobligated balance reported on a budgetary basis was overstated by \$11.1 million due to an accounting/programming error. This accounting error was corrected legislatively in fiscal year 2009 by transferring funds from the State's Budget Stabilization Fund.

As a part of the final budget adjustment for Fiscal Year 2008, the Legislature approved a direct appropriation to the State's Budget Stabilization Fund in the amount of \$10 million. The additional appropriation and interest earnings increased the balance in the Fund to \$128.9 million as of June 30, 2008. This item is further explained in Note 2 of Notes to the Financial Statements.

#### CAPITAL ASSET AND DEBT ADMINISTRATION

#### **Capital Assets**

By the end of fiscal year 2008, the State had roughly \$4.2 billion in a broad range of capital assets, including land, infrastructure, improvements, buildings, equipment, vehicles and intangibles. During fiscal year 2008, the State acquired or constructed more than \$230.4 million of capital assets. The most significant impact on capital assets during the year resulted from continued construction and rehabilitation of roads and bridges, and major construction and renovation of State-owned facilities. More detailed information about the State's capital assets and significant construction commitments is presented in Notes 8 and 15 to the financial statements.

**Table A-7 -** Capital Assets (Expressed in Thousands)

	Govern Activ		Busines Activi	• •	Total Primary Government			
	<u>2008</u>	<u>2007</u>	<u>2008</u>	<u>2008</u> <u>2007</u> <u>2008</u>		<u>2007</u>		
Land	\$ 434,230	\$ 424,331	\$ 43,345	\$ 38,417	\$ 477,575	\$ 462,748		
Buildings	564,182	560,307	9,499	9,769	573,681	570,076		
Equipment	250,828	248,129	44,194	43,385	295,022	291,514		
Improvements	19,541	18,246	62,607	61,218	82,148	79,464		
Infrastructure	3,178,666	3,023,973	-	-	3,178,666	3,023,973		
Construction in Progress	24,175	10,230	10,368	3,613	34,543	13,843		
Total Capital Assets	4,471,622	4,285,216	170,013	156,402	4,641,635	4,441,618		
Accumulated Depreciation	376,205	351,045	74,108	66,041	450,313	417,086		
Capital Assets, net	\$ 4,095,417	\$ 3,934,171	\$ 95,905	\$ 90,361	\$ 4,191,322	\$ 4,024,532		

#### **Modified Approach for Infrastructure**

As allowed by GASB Statement No. 34, the State has adopted an alternative process for recording depreciation expense on selected infrastructure assets – highways and bridges. Under this alternative method, referred to as the modified approach, the State expenses certain maintenance and preservation costs and does not report depreciation expense. Utilization of this approach requires the State to: 1) maintain an asset management system that includes an up-to-date inventory of infrastructure assets; 2) perform condition assessments that use a measurement scale and document that the infrastructure assets are being preserved at or above the condition level established; and 3) estimate the annual amounts that must be expended to preserve and maintain the infrastructure at the condition level established by the State. As long as the State meets these requirements, any additions or improvements to infrastructure are capitalized and all other maintenance and preservation costs are expensed.

Highways and bridges are included in the State's infrastructure. There are 8,816 highway miles or 17,912 lane miles within the State. Bridges have a deck area of 11.5 million square feet among 2,962 total bridges. The State has established a policy to maintain its highways at an average condition assessment of 60. At June 30, 2008, the actual average condition was 75.6. Its policy for bridges is an average sufficiency rating condition assessment of 60. The actual average condition for bridges was 79 at June 30, 2008. Preservation costs for fiscal year 2008 totaled \$81.6 million compared to estimated preservation costs of \$99.7 million.

Transportation bonds, approved by referendum, are issued to fund improvements to highways and bridges. Of the amount authorized by Chapter 39, PL 2007, \$60 million was spent during FY 2008.

Additional information on infrastructure assets can be found in Required Supplementary Information (RSI).

## **Long-Term Debt**

The State Constitution authorizes general obligation long-term borrowing, with 2/3 approval of the Legislature and ratification by a majority of the voters, and general obligation short-term notes, of which the principal may not exceed an amount greater than 10 percent of all moneys appropriated, authorized and allocated by the Legislature from undedicated revenues to the General Fund and dedicated revenues to the Highway Fund for that fiscal year, or greater than 1 percent of the total valuation of the State of Maine, whichever is the lesser.

At year-end, the State had \$1 billion in general obligation and other long-term debt outstanding. More detailed information about the State's long-term liabilities is presented in Note 11 to the financial statements.

**Table A-8 -** Outstanding Long-Term Debt (Expressed in Thousands)

		Governmental Activities			ss-type vities	:	Total Primary Government			
	<u>2008</u>	<u>2007</u>	<u>20</u>	08	20	<u>007</u>	<u>2008</u>	<u>2007</u>		
General Obligation Bonds Other Long-Term	\$ 475,835	\$ 448,760	\$	-	\$	-	\$ 475,835	\$ 448,760		
Obligations Total	523,906 \$ 999,741	470,815 \$ 919,575	\$	750 750	\$	718 718	524,656 \$1,000,491	471,533 \$ 920,293		

During the year, the State reduced outstanding long-term obligations by \$77 million for outstanding general obligation bonds and \$230.4 million for other long-term debt. Also during fiscal year 2008, the State incurred \$387.6 million of additional long-term obligations.

#### **Credit Ratings**

Three of the major bond rating agencies regularly assess the State's credit rating. During fiscal year 2008, Moody's Investors Service rated the State at Aa3, Standard & Poor's rated it at AA, and Fitch Ratings rated it at AA. For fiscal year 2007, the Moody's rating was Aa3, Standard & Poor's was AA, and Fitch Ratings was AA.

#### FACTORS BEARING ON THE FUTURE OF STATE AND NEXT YEAR'S BUDGETS

Inflation continued to rise though the past year. The Consumer Price Index rose nearly 2.6 percent from July 2007 to July 2008; however, fuel and utilities prices rose much faster. The rise in oil prices to over \$140 a barrel in late summer due to unrest in the Middle East and a strained dollar put pressure on both household and government budgets. Oil prices throughout the summer of 2008 in the \$140 a barrel range, are imposing significant challenges to Maine households and governmental operations at all levels in the State during the winter heating season. Fuel oil prices started 2008 at approximately \$3.34 per gallon rising steadily through the summer months to \$4.65 per gallon in July which is the peak of the pre-buy season for consumers in Maine, and then declined steadily to \$2.64 per gallon in December 2008. The decline in fuel oil prices was driven by the worsening economy in the US driven by the crises in the subprime mortgage credit markets which developed into a nationwide recession and banking credit crunch.

Personal income continues to rise in Maine faster than inflation. According to the latest statistics available, the average weekly wage in Maine is estimated to have risen by 3.9 percent in calendar year 2007 and personal income by 5.5 percent. The moderate growth in 2007 is in contrast to the much slower growth in 2005 when the state was affected by a number of events, the most significant of which was the Base Realignment and Closure Commission process. Unemployment has hovered around the national average throughout the year. The rate in Maine stood at 7.2 percent in December of 2008 which was consistent with the rest of New England; however, unemployment in Maine is expected to reach 9 percent in calendar year 2009 as the nationwide recession continues.

The General Fund Revenue estimate accepted by the Independent Revenue Forecasting Commission for the 2010-2011 Biennium provides approximately \$6.1 billion in resources to be available for general purpose spending. The 2008-2009 biennial budget had to be brought into balance by a curtailment order issued by the Governor and enacted into law by a supplemental budget Public Law 2009, Chapter 1. We expect the upcoming biennial budget will require several adjustments to keep in balance throughout the next biennium as revenues continue to erode. The Budget will be amended several times through various public laws to ensure adequate resources are available for the fiscal years of the biennium as revenues and resources appear to be in decline as the result of high energy costs, inflation, and the real estate market's sub prime mortgage crises.

The national economic recession is forecasted to impact Maine, but not as severely as the rest of the nation. While the housing market has slowed in Maine, homes prices have mostly held steady and most financial institutions in Maine are solid. Maine's economy is not heavily dependent on financial services jobs, and therefore is not expected to be significantly affected by the crisis in the nation's financial sector. The one area that is estimated to be strongly affected by the recession is the retail sector. Employment in the retail sector is forecasted to contract during the first half of 2009 as consumers continue to retrench.

At the close of fiscal year 2008, the deficit balance in the State of Maine's Unreserved Fund Balance Account in the General Fund has increased to \$403.9 million. The deficit in 2007 amounted to \$283.5 million causing a single year increase of approximately 42.5 percent.

There are many factors that adversely affect our General Fund Balance Sheet that we should strive to resolve over the next several years. The paramount cause for the current condition is the increasing Medicaid liabilities that accrue at the end of each fiscal year. Included in the end of the year Medicaid liabilities are the growing number of incurred but not paid claims and the unpaid hospital settlements that date back several years that are still unresolved. In the past year, Medicaid liabilities increased by 23 percent while General Fund Tax Revenue only increased by approximately 3 percent. The increases in funding that the State has provided to local school districts has also placed a huge strain on resources. Other factors that have a significant impact on the State's Financial Statements compiled and issued in accordance with Generally Accepted Accounting Principles as applicable to governments include such factors as accruing tax revenues for budgetary purposes and for financial statement

purposes without accruing the offsetting liabilities for budgetary purposes, the increase in the demand for carrying accounts and a lack of allowing money to accrue to the Unreserved Fund Balance of the General Fund.

These items together, conspire to cause the State of Maine's General Fund to be subjected to a lack of liquidity each year and an inability to adequately manage its Balance Sheet within existing resources.

These factors will have a significant impact on Maine's economy and the State's budget for the next several years.

#### CONTACTING THE STATE'S FINANCIAL MANAGEMENT

This financial report is designed to provide citizens, taxpayers, customers, investors and creditors with a general overview of the finances of the State and to demonstrate the State's accountability for the money it receives. If you have any questions about this report or need additional financial information, please contact:

State of Maine
Office of the State Controller
14 State House Station
Augusta, ME 04333-0014
(207)-626-8420
financialreporting@maine.gov



# STATE OF MAINE STATEMENT OF NET ASSETS

June 30, 2008 (Expressed in Thousands)

	 Primary Government						
	vernmental Activities	Busines Activ		Totals		c	omponent Units
Assets							
Current Assets:							
Equity in Treasurer's Cash Pool	\$ 436,430	\$	3,253	\$	439,683	\$	53,342
Cash and Cash Equivalents	289		2,848		3,137		52,783
Cash with Fiscal Agent	72,139		-		72,139		-
Investments	74,975		-		74,975		738,425
Restricted Assets:							
Restricted Equity in Treasurer's Cash Pool	9,201		-		9,201		-
Restricted Deposits and Investments	24,112	4	63,574		487,686		-
Inventories	7,918		849		8,767		2,142
Receivables, Net of Allowance for Uncollectibles:							
Taxes Receivable	384,522		-		384,522		-
Loans Receivable	5,853		-		5,853		77,045
Notes Receivable	-		-		-		145
Other Receivables	229,706		55,825		285,531		57,277
Internal Balances	17,377	(	17,377)		_		-
Due from Other Governments	693,846	,	_		693,846		143,045
Due from Primary Government	_		-		_		28,501
Loans receivable from primary government	_		-		-		4,617
Due from Component Units	180		73		253		-
Other Current Assets	4,054		76		4,130		39,621
Total Current Assets	1,960,602	5	09,121		2,469,723		1,196,943
Noncurrent Assets:							
Equity in Treasurer's Cash Pool	28,640		210		28,850		3,272
Assets Held in Trust			-				4,205
Restricted Assets:							.,200
Restricted Equity in Treasurer's Cash Pool	380		_		380		_
Restricted Deposits and Investments	-		_		-		785,128
Investments	_		_		_		339,612
Receivables, Net of Current Portion:							000,012
Taxes Receivable	50,724		_		50,724		_
Loans Receivable	50,724				00,724		2,557,204
Notes Receivable			_		_		269,130
Other Receivables	_		_		_		10,387
Due from Other Governments	4,075		_		4,075		
	4,073		-		4,073		1,136,345 34,203
Loans receivable from primary government	-		-		-		
Due From Primary Government	-		-		-		2,386
Other Noncurrent Assets	-		- 0.405		-		33,883
Post-Employment Benefit Asset	53,203		2,185		55,388		-
Capital Assets:	0.007.07		F0 740		0.000.70		400.000
Land, Infrastructure, and Other Non-Depreciable Assets	3,637,071		53,713		3,690,784		106,293
Buildings, Equipment and Other Depreciable Assets	834,551		16,300		950,851		1,129,389
Less: Accumulated Depreciation	 (376,205)		74,108)		(450,313)		(390,462)
Capital Assets, Net of Accumulated Depreciation	 4,095,417		95,905		4,191,322		845,220
Total Noncurrent Assets	 4,232,439		98,300		4,330,739		6,020,975
Total Assets	\$ 6,193,041	\$ 6	07,421	\$	6,800,462	\$	7,217,918

	 F						
	vernmental Activities	ness-Type ctivities	Totals		С	Component Units	
Liabilities							
Current Liabilities:							
Accounts Payable	\$ 1,109,584	\$ 7,486	\$	1,117,070	\$	78,843	
Accrued Payroll	50,258	1,632		51,890		842	
Tax Refunds Payable	147,719	-		147,719		-	
Due to Component Units	30,909	-		30,909		-	
Due to Primary Government	-	-		-		253	
Undistributed Grants and Administrative Funds	-	-		-		10,970	
Allowances for Losses on Insured Commercial Loans	-	-		-		9,208	
Current Portion of Long-Term Obligations:							
Compensated Absences	5,294	162		5,456		2,280	
Due to Other Governments	87,606	-		87,606		1,931	
Amounts Held under State & Federal Loan Programs	-	-		-		19,664	
Claims Payable	24,964	-		24,964		-	
Bonds and Notes Payable	79,190	-		79,190		151,546	
Revenue Bonds Payable	15,625	_		15,625		41,089	
Obligations under Capital Leases	6,247	_		6,247		301	
Certificates of Participation and Other Financing Arrangements	30,785	-		30,785		-	
Pledged Future Revenues	4,135	-		4,135		-	
Accrued Interest Payable	7,611	-		7,611		46,983	
Deferred Revenue	949	14,051		15,000		42,753	
Other Current Liabilities	9,778	20,764		30,542		50,078	
Total Current Liabilities	1,610,654	 44,095	_	1,654,749		456,741	
Long-Term Liabilities:							
Compensated Absences	39,340	588		39,928		-	
Due to Other Governments	253	-		253		14,655	
Amounts Held under State & Federal Loan Programs	_	-		_		45,391	
Claims Payable	41,457	-		41,457		-	
Bonds and Notes Payable	396,645	-		396,645		3,176,211	
Revenue Bonds Payable	192,935	-		192,935		1,413,479	
Obligations under Capital Leases	31,275	-		31,275		4,563	
Certificates of Participation and Other Financing Arrangements	44,073	-		44,073		-	
Pledged Future Revenues	34,203	_		34,203		_	
Deferred Revenue	14,502	62,500		77,002		23,454	
Pension Obligation	18,708	-		18,708		_	
Other Post-Employment Benefit Obligation	34,865	_		34,865		_	
Other Noncurrent Liabilities		_				88,821	
Total Long-Term Liabilities	 848,256	 63,088		911,344		4,766,574	
. o.a. 25.1g 10.11. 2.ab.11.00	 0.0,200	00,000		011,011		.,. 00,0	
Total Liabilities	 2,458,910	 107,183	_	2,566,093		5,223,315	
Net Assets	0.000.5==	0= 0==		0.707.5=-		044 = = -	
Invested in Capital Assets, Net of Related Debt	3,632,073	95,905		3,727,978		611,964	
Restricted:	05 :			05:			
Federal Programs	38,155	-		38,155		-	
Natural Resources	16,458	-		16,458		-	
Capital Projects and Debt Service	24,342	-		24,342		-	
Unemployment Compensation	-	493,733		493,733		-	
Other Purposes	46,871	-		46,871		1,103,699	
Funds Held as Permanent Investments:							
Expendable	62,171	-		62,171		-	
Nonexpendable	12,891	-		12,891		-	
Unrestricted	 (98,830)	(89,400)		(188,230)		278,940	
Total Net Assets	\$ 3,734,131	\$ 500,238	\$	4,234,369	\$	1,994,603	

# STATE OF MAINE STATEMENT OF ACTIVITIES

Fiscal Year Ended June 30, 2008 (Expressed in Thousands)

		1	es .			
			Operating	Capital		
		Charges for	<b>Grants and</b>	<b>Grants and</b>		
	Expenses	Services	Contributions	Contributions		
Primary government:						
Governmental activities:						
Governmental Support & Operations	\$ 540,789	\$ 86,178	\$ 8,315	\$ -		
Arts, Heritage & Cultural Enrichment	12,406	1,303	2,567	-		
Business Licensing & Regulation	63,417	69,845	597	-		
Economic Development & Workforce Training	149,970	2,361	75,490	-		
Education	1,669,353	3,653	187,014	-		
Health & Human Services	3,290,482	11,694	2,013,056	-		
Justice & Protection	407,879	89,580	72,543	-		
Natural Resources Development & Protection	186,214	92,737	34,571	-		
Transportation Safety & Development	329,914	102,729	165,380	-		
Interest Expense	35,524					
Total Governmental Activities	6,685,948	460,080	2,559,533			
Business-Type Activities:						
Employment Security	122,518	106,536	22,950	-		
Alcoholic Beverages	-	12,527	-	-		
Lottery	178,419	228,980	-	-		
Transportation	7,432	2,089	-	-		
Marine Ports	1,925	315	-	-		
Ferry Services	9,292	4,116	_	-		
Military Equipment Maintenance	80,306	77,229	-	-		
Dirigo Health	76,860	54,507	-	-		
Other	6,673	6,898	-	-		
Total Business-Type Activities	483,425	493,197	22,950			
Total Primary Government	\$ 7,169,373	\$ 953,277	\$ 2,582,483	\$ -		
Component Units:						
Finance Authority of Maine	50,579	19,233	28,691	-		
Maine Community College System	106,194	25,266	28,414	2,651		
Maine Health & Higher Educational Facilities Authority	73,670	70,087	7,235	-		
Maine Municipal Bond Bank	65,272	47,418	14,790	21,432		
Maine State Housing Authority	226,865	73,386	179,250	-		
University of Maine System	654,380	278,178	163,337	5,624		
All Other Non-Major Component Units	97,014	33,722	41,566	3,990		
Total Component Units	\$ 1,273,974	\$ 547,290	\$ 463,283	\$ 33,697		

General Revenues:

Taxes:

Corporate

Individual Income

Fuel

Property

Sales & Use

Unrestricted Investment Earnings Non-Program Specific Grants, Contributions & Appropriations

Miscellaneous Income Loss on Assets Held for Sale

Tobacco Settlement

Special Items

Transfers - Internal Activities

Total General Revenues and Transfers

Change in Net Assets

Net Assets - Beginning (As Restated)

Net Assets - Ending

The accompanying notes are an integral part of the financial statements.

		Net (Expenses) R				
	Di	Changes in N imary Government		ssets		
Go	vernmental	Business-type			_	omnonont
	Activities	Activities		Total	·	omponent Units
					_	
\$	(446,296)	\$ -	\$	(446,296)	\$	-
	(8,536)	-		(8,536)		-
	7,025	-		7,025		-
	(72,119)	-		(72,119)		-
	(1,478,686)	-		(1,478,686)		-
	(1,265,732)	-		(1,265,732)		-
	(245,756)	-		(245,756)		
	(58,906)	-		(58,906)		
	(61,805)	-		(61,805)		
	(35,524)		_	(35,524)		
	(3,666,335)			(3,666,335)		<u> </u>
		6.068		6 068		
	-	6,968 12,527		6,968 12,527		
	-	12,527 50,561		12,527 50,561		
	-					•
	-	(5,343)		(5,343)		
	-	(1,610)		(1,610)		
	-	(5,176)		(5,176)		
	-	(3,077)		(3,077)		
	-	(22,353)		(22,353)		
		225		225		
		32,722		32,722		
\$	(3,666,335)	\$ 32,722	\$	(3,633,613)	\$	-
	-	-		-		(2,655
	-	-		-		(49,863
	-	-		-		3,652
	-	-		-		18,368
	-	-		-		25,771
	-	-		-		(207,241
	-	-	_		_	(17,736
\$		\$ -	\$		\$	(229,704
	291,463	-		291,463		
	1,552,412	-		1,552,412		
	177,937 43,672	-		177,937 43,672		
	43,672 1,192,986	-		43,672 1,192,986		
	254,297	-		254,297		
	5,857	-		5,857		8,532
	-	-		-		293,613
	120,109	2		120,111		2,854
	(1,016)	-		(1,016)		(492
	64,399	-		64,399		
	(100,000)	(20.470)		(100,000)		
	38,470	(38,470)	_	3,602,118		304,507
	3 640 586	(38 168)				
	3,640,586	(38,468)	_			
	3,640,586 (25,749) 3,759,880	(38,468) (5,746) 505,984		(31,495)		74,803 1,919,800



# STATE OF MAINE BALANCE SHEET GOVERNMENTAL FUNDS

June 30, 2008 (Expressed in Thousands)

Assets  Equity in Treasurer's Cash Pool Cash and Short-Term Investments Cash with Fiscal Agent Investments Restricted Assets: Restricted Equity in Treasurer's Cash Pool Restricted Deposits and Investments Inventories Receivables, Net of Allowance for Uncollectibles: Taxes Receivable	\$ 62,935 124 603	\$ 20,422 116	\$		Other Governmental Funds		
Cash and Short-Term Investments Cash with Fiscal Agent Investments Restricted Assets: Restricted Equity in Treasurer's Cash Pool Restricted Deposits and Investments Inventories Receivables, Net of Allowance for Uncollectibles:	\$ 124	\$ - /	\$				
Cash with Fiscal Agent Investments Restricted Assets: Restricted Equity in Treasurer's Cash Pool Restricted Deposits and Investments Inventories Receivables, Net of Allowance for Uncollectibles:		116	3,982	\$ 217,703	\$	78	\$ 305,120
Investments Restricted Assets: Restricted Equity in Treasurer's Cash Pool Restricted Deposits and Investments Inventories Receivables, Net of Allowance for Uncollectibles:	603		4	42		-	286
Restricted Assets:  Restricted Equity in Treasurer's Cash Pool Restricted Deposits and Investments Inventories Receivables, Net of Allowance for Uncollectibles:	-	2,986	-	50,664			54,253
Restricted Equity in Treasurer's Cash Pool Restricted Deposits and Investments Inventories Receivables, Net of Allowance for Uncollectibles:		-	-	-		74,975	74,975
Restricted Deposits and Investments Inventories Receivables, Net of Allowance for Uncollectibles:							
Inventories Receivables, Net of Allowance for Uncollectibles:	3,370	-	-	-		6,211	9,581
Receivables, Net of Allowance for Uncollectibles:	-	-	-	-		21,150	21,150
,,	1,984	-	613	-		-	2,597
	405,747	19,688	-	9,811		-	435,246
Loans Receivable	1	62	-	5,790		-	5,853
Other Receivable	83,191	1,767	62,395	73,459		-	220,812
Due from Other Funds	43,321	2,873	16,039	19,459		159	81,851
Due from Other Governments	-	-	693,301	-		-	693,301
Due from Component Units	51	-	10	-		119	180
Other Assets	2,989	-	52	-		-	3,041
Working Capital Advances Receivable	 111	 	 	 			 111
Total Assets	\$ 604,427	\$ 47,914	\$ 776,396	\$ 376,928	\$	102,692	\$ 1,908,357
Liabilities and Fund Balances							
Accounts Payable	\$ 381,876	\$ 30,201	\$ 626,056	\$ 32,377	\$	875	\$ 1,071,385
Accrued Payroll	22,845	9,967	5,494	8,585		-	46,891
Tax Refunds Payable	147,561	158	-	-		-	147,719
Due to Other Governments	-	-	87,606	-		-	87,606
Due to Other Funds	64,887	2,409	8,043	4,745		27	80,111
Due to Component Units	3,371	58	9,911	1,474		2,386	17,200
Deferred Revenue	215,541	7,382	650	35,708		-	259,281
Other Accrued Liabilities	 6,818	 2	 481	 2,955			 10,256
Total Liabilities	 842,899	 50,177	 738,241	 85,844		3,288	 1,720,449
Fund Balances:							
Reserved							
Continuing Appropriations	118.657	35,591	48.403	228.317		155	431.123
Capital Projects	-	-	-	-		24,342	24,342
Permanent Trusts	-	-	-	-		12,891	12,891
Other	46,745	62	-	46,461		62,016	155,284
Unreserved	 (403,874)	 (37,916)	 (10,248)	 16,306			 (435,732)
Total Fund Balances	 (238,472)	 (2,263)	 38,155	 291,084		99,404	 187,908
Total Liabilities and Fund Balances	\$ 604,427	\$ 47,914	\$ 776,396	\$ 376,928	\$	102,692	\$ 1,908,357

The accompanying notes are an integral part of the financial statements.

# STATE OF MAINE RECONCILIATION OF THE BALANCE SHEET - GOVERNMENTAL FUNDS TO THE STATEMENT OF NET ASSETS

June 30, 2008 (Expressed in Thousands)

Total fund balances for governmental funds		\$ 187,908
Amounts reported for governmental activities in the Statement of Net Assets are different because:		
Capital assets used in governmental activities are not financial resources and therefore are not reported in the governmental funds.  Less: Accumulated depreciation	4,167,592 (193,681)	3,973,911
Other Post-Employment Benefit Assets are not financial resources		53,203
Long-term liabilities are not due and payable in the current period. Therefore, long-term liabilities are not reported in the governmental fund statements. However, these amounts are included in the Statement of Net Assets. This is the net effect of these balances on the statement:  Bonds Payable Interest Payable Related to Long-term Financing Certificates of Participation and Other Financing Arrangements Pledged Future Revenues Compensated Absences Pension Obligation Other Post-Employment Benefit Obligation	(475,835) (4,650) (25,736) (38,338) (40,786) (18,708) (34,865)	(638,918)
Certain revenues are earned but not available and therefore are not reported in the governmental fund statements.		249,716
Internal service funds are used by management to charge the costs of certain activities to individual funds. The assets and liabilities of the internal service funds are included in governmental activities in the Statement of Net Assets.		(91,689)
Net assets of governmental activities		\$ 3,734,131

The accompanying notes are an integral part of the financial statements.

# STATE OF MAINE STATEMENT OF REVENUES, EXPENDITURES AND CHANGES IN FUND BALANCES GOVERNMENTAL FUNDS

Fiscal Year Ended June 30, 2008 (Expressed in Thousands)

	_	General		Highway		Federal		Other Special Revenue		Other Sovernmental Funds	Go	Total Governmental Funds	
Revenues:													
Taxes	\$	3,079,706	\$	221,492	\$	-	\$	209,439	\$	-	\$	3,510,637	
Assessments and Other Revenue		116,742		93,714		-		109,907		-		320,363	
Federal Grants and Reimbursements		11,041		465		2,551,346		6,780		-		2,569,632	
Service Charges		47,262		6,995		1,449		89,385		-		145,091	
Investment Income (Loss)		2,562		675		222		1,640		(2,743)		2,356	
Miscellaneous Revenue		7,872		-		3,891		117,933		4,414		134,110	
Total Revenues		3,265,185	_	323,341	_	2,556,908	_	535,084	_	1,671		6,682,189	
Expenditures Current:													
Governmental Support & Operations		280,871		37,749		9,431		167,181		7,891		503,123	
Economic Development & Workforce Training		39,360		-		80,649		27,428		4,966		152,403	
Education		1,478,192		-		184,441		5,918		12,545		1,681,096	
Health and Human Services		1,063,499		-		2,028,571		261,913		2,700		3,356,683	
Business Licensing & Regulation		-		-		548		64,922		-		65,470	
Natural Resources Development & Protection		72,709		28		32,426		85,951		4,216		195,330	
Justice and Protection		267,117		36,229		72,495		39,436		368		415,645	
Arts, Heritage & Cultural Enrichment		8,632		-		2,566		1,258		261		12,717	
Transportation Safety & Development Debt Service:		-		273,852		152,451		21,349		69,104		516,756	
Principal Payments		66,250		10,750		4,015		-		-		81,015	
Interest Payments		16,058	_	2,051		1,466			_			19,575	
Total Expenditures		3,292,688		360,659		2,569,059		675,356	_	102,051		6,999,813	
Revenue over (under) Expenditures		(27,503)		(37,318)		(12,151)		(140,272)		(100,380)		(317,624)	
Other Financing Sources (Uses):													
Transfer from Other Funds		101,092		8,162		28,195		173,314		1,391		312,154	
Transfer to Other Funds		(152,813)		(3,995)		(15,484)		(47,623)		(5,780)		(225,695)	
COP's and Other		5,531		3,329		-		41,682		-		50,542	
Bonds Issued			_	-		-		_		104,075		104,075	
Net Other Finance Sources (Uses)		(46,190)		7,496		12,711		167,373		99,686		241,076	
Revenues and Other Sources over (under)													
Expenditures and Other Uses		(73,693)		(29,822)		560		27,101		(694)		(76,548)	
Fund Balances at Beginning of Year (As Restated)		(164,779)		27,559		37,595		263,983		100,098		264,456	
Fund Balances at End of Year	\$	(238,472)	\$	(2,263)	\$	38,155	\$	291,084	\$	99,404	\$	187,908	

#### **STATE OF MAINE**

### RECONCILIATION OF THE STATEMENT OF REVENUES, EXPENDITURES, AND CHANGES IN FUND BALANCES - GOVERNMENTAL FUNDS TO THE STATEMENT OF ACTIVITIES

June 30, 2008 (Expressed in Thousands)

Net change in fund balances - total governmental funds		\$ (76,548)
Amounts reported for governmental activities in the statement of activities are different because:		
Governmental funds report capital outlay as expenditures. However, in the Statement of Activities, the cost of those assets is allocated over their estimated useful lives as depreciation expense. In the current period, the amounts are:  Capital outlay  Depreciation expense	177,432 (18,796)	158,636
Depression expense	(10,730)	100,000
The net effect of various transactions involving capital assets (ie. sales, trade ins and contributions) is to increase net assets.		(1,316)
Post-employment benefit asset funding, net		53,203
The issuance of long-term debt provides current financial resources to governmental funds which increases long-term debt in the Statement of Net Assets. Repayment of the principal of long-term debt consumes the current financial resources of governmental funds, but repayment reduces long-term debt in the Statement of Net Assets. This is the amount that proceeds exceed repayments:  Bond proceeds Proceeds from other financing arrangements Repayment of bond principal Repayment of other financing debt Accrued interest	(104,075) (8,860) 77,000 10,840 101	(24,994)
Certain expenditures are reported in the funds. However, they either increase or decrease long-term liabilities reported as expenditures on the Statement of Net Assets and have been eliminated from the Statement of Activities as follows:  Pension obligation Other post-employment benefit obligation Pledged future revenues	(264) (34,865) 4,015	
Compensated absences	(2,693)	(33,807)
Certain revenues are earned but not available and therefore are not reported in the governmental fund statements.		8,262
Internal service funds are used by management to charge the costs of certain activities to individual funds. The net revenue (expense) of the internal service funds is included in governmental activities in the Statement of Activities.		(109,185)
Changes in net assets of governmental activities		\$ (25,749)

#### STATE OF MAINE STATEMENT OF NET ASSETS PROPRIETARY FUNDS

June 30, 2008 (Expressed in Thousands)

<del>-</del>	Major	Enterprise Funds		Activities
		Non-Major		Internal
	Employment	Other		
Assets	Security	Enterprise	Totals	Service Funds
Current Assets:				
Equity in Treasurer's Cash Pool	\$ -	\$ 3,253	\$ 3,253	\$ 150,172
Cash and Short-Term Investments	2,091	757	2,848	3
Cash with Fiscal Agent	-	-	-	17,886
Restricted Assets:				
Restricted Deposits and Investments Inventories	463,574	849	463,574 849	2,962
Receivables, Net of Allowance for Uncollectibles:	-	049	049	5,321
Loans Receivable	_	_	_	15,625
Other Receivable	30,273	25,552	55,825	3,231
Due from Other Funds	25	542	567	45,940
Due from Component Units	-	73	73	_
Other Current Assets	-	76	76	1,013
Total Current Assets	495,963	31,102	527,065	242,153
Noncurrent Assets:		040	040	0.770
Equity in Treasurer's Cash Pool Receivables, Net of Allowance for Uncollectibles:	-	210	210	9,778
Loans Receivable	_	_	_	192.935
Post-Employment Benefit Asset	_	2,185	2,185	-
Capital Assets - Net of Depreciation	_	95,905	95,905	121,506
Total Noncurrent Assets		98,300	98,300	324,219
<del>-</del>				
Total Assets	495,963	129,402	625,365	566,372
LI-LUM.				
Liabilities Current Liabilities:				
Accounts Payable	1,358	6,128	7,486	21,254
Accrued Payroll	-	1,632	1,632	3,367
Due to Other Governments	-	-	-	253
Due to Other Funds	-	19,353	19,353	40,175
Due to Component Units	-	-	-	13,709
Current Portion of Long-Term Obligations:				
Certificates of Participation and Other Financing Arrangements	-	-	-	20,701
Revenue Bonds Payable	-	-	-	15,625
Obligations Under Capital Leases	-	-	-	6,247
Claims Payable	-	-	-	24,964
Compensated Absences Deferred Revenue	-	162 14,051	162 14,051	481 299
Other Accrued Liabilities	872	19,892	20,764	2,483
Total Current Liabilities	2,230	61,218	63,448	149,558
<del>-</del>				
Long-Term Liabilities:				
Working Capital Advances Payable	-	-	-	111
Deferred Revenue	-	62,500	62,500	967
Certificates of Participation and Other Financing Arrangements	-	-	-	28,421
Revenue Bonds Payable	-	-	-	192,935
Obligations Under Capital Leases	-	-	-	31,275
Claims Payable	-	588	-	41,457
Compensated Absences Total Long-Term Liabilities	<del></del>	63,088	63,088	3,367 298,533
Total Long Total Liabilities		00,000	00,000	200,000
Total Liabilities	2,230	124,306	126,536	448,091
<del>-</del>				
Net Assets				
Invested in Capital Assets, Net of Related Debt	-	95,905	95,905	64,096
Restricted for:				
Unemployment Compensation	493,733	-	493,733	
Other Purposes	-	(00.000)	(00.000)	2,676
Unrestricted		(90,809)	(90,809)	51,509
Total Net Assets \$	493,733	\$ 5,096	498,829	\$ 118,281
=				
Amounts reported for business-type activities in the government-wide Stateme		5		
are different due to elimination of the State's internal business-type activities	S.		1,409	
Net Assets of Business-Type Activities			\$ 500,238	
Hotz woods of Dustriess-Type Autivities			ψ J00,236	

## STATE OF MAINE STATEMENT OF REVENUES, EXPENSES AND CHANGES IN FUND NET ASSETS PROPRIETARY FUNDS

Fiscal Year Ended June 30, 2008 (Expressed in Thousands)

	Business-Type Activities Enterprise Funds			Governmental Activities	
	Major Employment	Non-Major Other	T	Internal Service	
Operating Revenues	Security	Enterprise	Totals	Funds	
Charges for Services	\$ -	\$ 371,576	\$ 371,576	\$ 420,721	
Assessments	105,986	1,746	107,732	Ψ 420,721	
Miscellaneous Revenues	550	576	1,126	16,128	
Wilderland Court New York Court Cour		070	1,120	10,120	
Total Operating Revenues	106,536	373,898	480,434	436,849	
Operating Expenses					
General Operations	-	350,917	350,917	349,217	
Depreciation	-	10,139	10,139	18,077	
Claims/Fees Expense	122,518	-	122,518	10,197	
Other Operating Expenses				719	
T.1.0	100 510	004.050	100 574	070.040	
Total Operating Expenses	122,518	361,056	483,574	378,210	
Operating Income (Loss)	(15,982)	12,842	(3,140)	58,639	
Nonoperating Revenues (Expenses)					
Investment Revenue (Expense) - net	22,950	-	22,950	3,501	
Interest Expense	-	-	-	(16,053)	
Other Nonoperating Revenues (Expenses)- net		12,763	12,763	317	
Total Nonoperating Revenues (Expenses)	22,950	12,763	35,713	(12,235)	
Income (Loss) Before Capital Contributions,					
Transfers and Special Items	6,968	25,605	32,573	46,404	
Capital Contributions, Transfers and Special Items					
Capital Contributions from (to) Other Funds	_	14,371	14,371	3,177	
Transfers from Other Funds	_	4,564	4,564	916	
Transfers to Other Funds	(2,912)	(54,498)	(57,410)	(33,570)	
Special Items	-	-	-	(100,000)	
Total Capital Contributions, Transfers In (Out)					
and Special Items	(2,912)	(35,563)	(38,475)	(129,477)	
Change in Net Assets	4,056	(9,958)	(5,902)	(83,073)	
Total Net Assets - Beginning of Year	489,677	15,054		201,354	
Total Net Assets - End of Year	\$ 493,733	\$ 5,096		\$ 118,281	
Amounts reported for business-type activities in the government-wide S are different due to elimination of the State's internal business-types a			156		
Changes in Business-Types Net Assets			\$ (5,746)		
5.16.1.355 .11 Buointood 1 y pool 1101 / 100010			<del>y</del> (0,170)		

#### STATE OF MAINE STATEMENT OF CASH FLOWS PROPRIETARY FUNDS

June 30, 2008 (Expressed in Thousands)

		Business-Type Activities Enterprise Funds			Governmental Activities	
	_	Major mployment	Non-Major Other	·		Internal Service
	_	Security	Enterprise	Total	s	Funds
Cash Flows from Operating Activities						
Receipts from Customers and Users Payments of Benefits	\$	105,093 § (123,454)	378,819		3,912 \$ 3,454)	389,993
Payments to Prize Winners		-	(143,951)		3,951)	- (044.000)
Payments to Suppliers Payments to Employees		-	(156,245) (37,917)		6,245) 7,917)	(244,638) (74,528)
Net Cash Provided (Used) by Operating Activities		(18,361)	40,706		2,345	70,827
Cash Flows from Noncapital Financing Activities						
Operating Transfers in		-	4,564	4	4,564	916
Operating Transfers out		(2,912)	(54,498)	(5)	7,410)	(33,570)
Special Items - Initial OPEB Trust Contribution	_					(100,000)
Net Cash Provided (Used) by Noncapital Financing Activities	_	(2,912)	(49,934)	(5	2,846)	(132,654)
Cash Flows from Capital and Related Financing Activities						
Payments for Acquisition of Capital Assets		-	(1,449)	(	1,449)	(19,435)
Proceeds from Financing Arrangements		-	-		-	42,285
Principal and Interest Paid on Financing Arrangements Proceeds from Sale of Capital Assets		<u> </u>	137		137	(40,087) 1,353
Net Cash Provided (Used) by Capital Financing Activities			(1,312)	(	1,312)	(15,884)
Cash Flows from Investing Activities						
Interest Revenue	_	22,950	263	2	3,213	3,501
Net Cash Provided (Used) by Investing Activities		22,950	263	2	3,213	3,501
Net Increase (Decrease) in Cash/Cash Equivalents		1,677	(10,277)	(8	8,600)	(74,210)
Cash/Cash Equivalents - Beginning of Year	_	463,988	14,497	478	8,485	255,011
Cash/Cash Equivalents - End of Year	\$	465,665	4,220	\$ 469	9,885 \$	180,801
Reconciliation of Operating Income (Loss) to Net Cash Used by Operating Activities						
Operating Income (Loss)	\$	(15,982) \$	12,842	\$ (3	3,140) \$	58,639
		<u>, , , , , , , , , , , , , , , , , , , </u>		,	<u> </u>	
Adjustments to Reconcile Operating Income to Net Cash Provided by Operating Activities						
Depreciation Expense		_	10,139	10	0,139	18,077
Decrease (Increase) in Assets						
Accounts Receivable		(1,434)	(3,467)		4,901)	(23,368)
Interfund Balances		(9)	18,047	18	8,038	(13,123)
Inventories Increase (Decrease) in Liabilities		-	(70)		(70)	(630)
Accounts Payable		(938)	3,355	:	2,417	15,442
Accrued Payroll Expenses		-	187		187	302
Change in Compensated Absences		-	32		32	261
Other Accruals	_	2	(359)		(357)	15,227
Total Adjustments		(2,379)	27,864	2	5,485	12,188
Net Cash Provided (Used) by Operating Activities	\$	(18,361)	40,706	\$ 23	2,345 \$	70,827
Non Cash Investing, Capital and Financing Activities						
Property Leased, Accrued, or Acquired		-	-		-	526
Contributed Capital Assets		-	14,371		4,371	3,177
Recognize revenue from the prior sale of liquor operations		-	12,500	1:	2,500	-

## STATE OF MAINE STATEMENT OF FIDUCIARY NET ASSETS FIDUCIARY FUNDS

June 30, 2008 (Expressed in Thousands)

	Pension (and Other Employee Benefit) Trusts	Private Purpose Trusts	Agency Funds
Assets	œ.	¢ 4.076	¢ 7,000
Equity in Treasurer's Cash Pool Cash and Short-Term Investments	\$ - 568,402	\$ 1,276	\$ 7,002 42
Receivables. Net of Allowance for Uncollectibles:	300,402	_	42
State and Local Agency Contributions	10,289	_	_
Interest and Dividends	23,065	442	-
Due from Brokers for Securities Sold	187,899	-	-
Investments at Fair Value:			
Debt Securities	4,245,834	-	-
Equity Securities	1,998,003	-	-
Common/Collective Trusts	3,944,741	-	-
Other	5,552	10,980	-
Securities Lending Collateral	2,689,790	-	-
Due from other funds	-	16,937	7
Investments Held on Behalf of Others	-	5,316,066	60,263
Capital Assets - Net of Depreciation	4,898	-	-
Other Assets	-	14,195	6,115
Total Assets	13,678,473	5,359,896	73,429
Liabilities			
Accounts Payable	4,878	417	27
Due to Other Funds	-	15	5,648
Due to Brokers for Securities Purchased	198,802	-	-
Agency Liabilities	-	-	67,738
Obligations Under Securities Lending	2,689,790	-	-
Other Accrued Liabilities	137,821	- 100	16
Total Liabilities	3,031,291	432	73,429
Net Assets			
Net Assets Held in Trust for Pension, Disability, Death,			
Group Life Insurance Benefits and Other Purposes	10,647,182	5,359,464	
Total Net Assets	\$ 10,647,182	\$ 5,359,464	\$ -

# STATE OF MAINE STATEMENT OF CHANGES IN FIDUCIARY NET ASSETS FIDUCIARY FUNDS

Fiscal Year Ended June 30, 2008 (Expressed in Thousands)

	•	Pension and Other Employee Benefit) Trusts	Private Purpose Trusts
Additions:			
Contributions:			
Members	\$	163,711	\$ 1,857,853
State and Local Agencies		482,780	-
Investment Income (Loss):			
Net Increase (Decrease) in the Fair Value of Investments		(523,607)	(748,803)
Capital Gains Distributions from Investments		-	216,531
Interest and Dividends		218,646	161,153
Less Investment Expense:			
Investment Activity Expense		34,644	- (074 440)
Net Investment Income (Loss)		(339,605)	(371,119)
Miscellaneous Revenues		-	7,212
Transfers In			574
Total Additions		306,886	1,494,520
Deductions:			
Benefits Paid to Participants or Beneficiaries		650,945	1,355,735
Refunds and Withdrawals		27,899	-
Administrative Expenses		10,544	44,001
Claims Processing Expense		621	-
Transfers Out			1,533
Total Deductions		690,009	1,401,269
Net Increase (Decrease)		(383,123)	93,251
Net Assets Held in Trust for Pension, Disability, Death,			
Group Life Insurance Benefits and Other Purposes:			
Beginning of Year (As Restated)		11,030,305	5,266,213
End of Year	\$	10,647,182	\$ 5,359,464

## STATE OF MAINE STATEMENT OF NET ASSETS COMPONENT UNITS

June 30, 2008 (Expressed in Thousands)

	Finance Authority of Maine	Maine Community College System	Maine Health and Higher Educational Facilities Authority
Assets Current Assets:			
Current Assets: Equity in Treasurer's Cash Pool	\$ 24,158	\$ 8,043	\$ -
Cash and Cash Equivalents	6,904	ъ 6,043 671	- 11,452
Investments	144,351	24,303	22,392
Restricted Assets:	144,001	24,000	22,002
Inventories	_	1,159	-
Receivables, Net of Allowance for Uncollectibles:			
Loans Receivable	-	-	39,935
Notes Receivable	-	-	-
Other Receivables	5,002	3,447	1,877
Due from Other Governments	1,142	-	-
Due from Primary Government	-	11,638	-
Loans receivable from primary government	- 2.696	724	586
Other Current Assets Total Current Assets	2,686 184.243	734 49.995	76.242
Total Current Assets	104,243	49,995	70,242
Noncurrent Assets:			
Equity in Treasurer's Cash Pool	1,573	524	-
Assets Held in Trust	-	-	-
Restricted Assets:			
Restricted Deposits and Investments	-	1,149	166,033
Investments	-	8,631	-
Receivables, Net of Current Portion:			
Loans Receivable		-	1,279,357
Notes Receivable	223,841	-	- 440
Other Receivables  Due from Other Governments	-	-	110
Due from Other Government  Due from Primary Government	-	-	-
Loans receivable from primary government			
Capital Assets - Net of Depreciation	2.060	109,258	3,036
Other Noncurrent Assets	_,	287	974
Total Noncurrent Assets	227,474	119,849	1,449,510
Total Assets	411,717	169,844	1,525,752
11-1-1101			
Liabilities Current Liabilities:			
Accounts Payable	1,322	2,281	1,128
Accrued Payroll	1,022	2,201	1,120
Compensated Absences	_	1,860	_
Due to Other Governments	-	-	296
Due to Primary Government	-	-	-
Amounts Held under State & Federal Loan Programs	-	-	-
Undistributed Grants and Administrative Funds	10,919	-	-
Allowances for Losses on Insured Commercial Loans	9,208	-	-
Bonds Payable	54	-	40,955
Obligations under Capital Leases	-	-	-
Accrued Interest Payable Deferred Revenue	839	1 074	27,578 1,060
Other Current Liabilities	1,768 45	1,974 8,445	1,817
Total Current Liabilities	24,155	14,560	72,834
Total Garrent Elabilities	24,100	14,000	72,004
Long-Term Liabilities:			
Due to Other Governments	1,322	-	2,000
Amounts Held under State & Federal Loan Programs	45,391	-	-
Bonds Payable	303,884	23,399	1,411,240
Obligations under Capital Leases	-	3,490	-
Deferred Revenue	-	-	-
Other Noncurrent Liabilities Total Long-Term Liabilities	350,597	26,889	1,413,240
Total Long-Term Liabilities	330,331	20,009	1,413,240
Total Liabilities	374,752	41,449	1,486,074
	·		
Net Assets			
Invested in Capital Assets, Net of Related Debt	2,060	83,806	3,036
Restricted	7,450	19,531	3,841
Unrestricted	27,455	25,058	32,801
Total Net Assets	\$ 36,965	\$ 128,395	\$ 39,678

Maine Municipal Bond Bank	Maine State Housing Authority	University of Maine System	Non-Major Component Units	Totals
\$ -	\$ -	\$ 17,839	\$ 3,302	\$ 53,342
49	3,236	1,097	29,374	52,783
20,796	389,966	133,970	2,647	738,425
-	-	-	983	2,142
	24,801		12,309	77,045
-	24,001	113	30	145
1,330	16,978	22,926	5,717	57,277
125,095	4,148	11,329	1,331	143,045
-	1,069	10,595	5,199	28,501
4,617	· -	-	· -	4,617
26,355	-	6,924	2,336	39,621
178,242	440,200	204,793	63,228	1,196,943
_	_	1,162	13	3,272
_	_	1,102	4,205	4,205
			-,	-,
248,910	322,024	43,098	3,914	785,128
-	2,574	280,250	48,157	339,612
	1,182,809		95,038	2,557,204
_	661	43,005	1,623	269,130
_	-	6,687	3,590	10,387
1,136,345	_	-	-	1,136,345
	_	2,386	_	2,386
34,203	_	-	_	34,203
775	2,323	621,302	106,466	845,220
3,536	4,086	18,778	6,222	33,883
1,423,769	1,514,477	1,016,668	269,228	6,020,975
1 602 011	1.054.677	1 221 461	222.456	7 017 019
1,602,011	1,954,677	1,221,461	332,456	7,217,918
361	43,308	22,828	7,615	78,843
-		-	842	842
-	-	-	420	2,280
1,507	116	-	12	1,931
-	-	-	253	253
19,664	-	-	-	19,664
51	-	-	-	10,970
-	-		-	9,208
102,548	41,245	7,699	134	192,635
8,939	9,139	285	16 488	301 46,983
1,607	8,471	14,815	13,058	42,753
- 1,007		34,959	4,812	50,078
134,677	102,279	80,586	27,650	456,741
2,196	5,638	-	3,499	14,655
-	-	-	-	45,391
983,065	1,509,284	209,212	149,606	4,589,690
-	-	1,031	42	4,563
-	22,228	- 00 004	1,226	23,454
985,261	1,537,150	88,821 299,064	154,373	4,766,574
1,119,938	1,639,429	379,650	182,023	5,223,315
-	2,323	417,633	103,106	611,964
423,197	298,322	326,627	24,731	1,103,699
58,876	14,603	97,551	22,596	278,940
\$ 482,073	\$ 315,248	\$ 841,811	\$ 150,433	\$ 1,994,603

# STATE OF MAINE STATEMENT OF ACTIVITIES COMPONENT UNITS

Fiscal Year Ended June 30, 2008 (Expressed in Thousands)

Expenses         \$ 50,579         \$ 106,194         \$ 73,670           Program Revenues           Charges for Services         19,233         25,266         70,087           Program Investment Income         8,091         (540)         7,235           Operating Grants and Contributions         20,600         28,954         -           Capital Grants and Contributions         -         2,651         -
Charges for Services         19,233         25,266         70,087           Program Investment Income         8,091         (540)         7,235           Operating Grants and Contributions         20,600         28,954         -
Program Investment Income 8,091 (540) 7,235 Operating Grants and Contributions 20,600 28,954 -
Operating Grants and Contributions 20,600 28,954 -
Capital Grants and Contributions
Net Revenue (Expense) (2,655) (49,863) 3,652
<u></u>
General Revenues
Unrestricted Investment Earnings - 518 1,406
Non-program Specific Grants,
Contributions and Appropriations - 63,692 -
Miscellaneous Income - 1,511 134
Gain (Loss) on Assets Held for Sale
Total General Revenues
Change in Net Assets (2,655) 15,922 5,192
Net Assets, Beginning of the Year (As Restated) 39,620 112,473 34,486
Net Assets, End of Year         \$ 36,965         \$ 128,395         \$ 39,678

_	Maine Municipal Bond Bank	1	aine State Housing Authority		niversity of Maine System	on-Major omponent Units		Totals
\$	65,272	\$	226,865	\$	654,380	\$ 97,014	\$	1,273,974
	47,418		73,386		278,178	33,722		547,290
	10,239		44,196		-	2,574		71,795
	4,551		135,054		163,337	38,992		391,488
_	21,432		-		5,624	 3,990		33,697
_	18,368		25,771	_	(207,241)	 (17,736)	_	(229,704)
	995		713		3,724	1,176		8,532
	000		7 10		0,721	1,170		0,002
	_		_		210,195	19,726		293,613
	939		-		(363)	633		2,854
	_		_			 (556)		(492)
_	1,934		713		213,556	 20,979		304,507
	20,302		26,484		6,315	3,243		74,803
_	461,771		288,764		835,496	 147,190	_	1,919,800
\$	482,073	\$	315,248	\$	841,811	\$ 150,433	\$	1,994,603

## INDEX NOTES TO THE FINANCIAL STATEMENTS

	<b>PAGE</b>
Note 1 - Summary of Significant Accounting Policies	
A. Reporting Entity	B-33
B. Government-Wide and Fund Financial Statements	B-35
C. Measurement Focus, Basis of Accounting and	
Financial Statement Presentation	B-36
D. Fiscal Year-Ends	B-38
E. Assets, Liabilities, and Net Assets/Fund Balance	B-38
F. Revenues and Expenditures/Expenses	B-41
Note 2 – Budgeting and Budgetary Control, and Legal Compliance	B-42
Note 3 – Accounting Changes and Restatements	B-43
Note 4 – Deficit Fund Balances/Net Assets	B-44
Note 5 – Deposits and Investments	B-45
Note 6 – Receivables	B-51
Note 7 – Interfund Transactions	B-52
Note 8 – Capital Assets	B-55
Note 9 – Maine Public Employees Retirement System	B-56
Note 10 – Other Postemployment Benefits	B-60
Note 11 – Long-Term Obligations	B-67
Note 12 – Self-Insurance	
A. Risk Management	B-74
B. Unemployment Insurance	B-76
C. Workers' Compensation	B-76
D. Employee Health Insurance	B-76
Note 13 – Joint Ventures	B-77
Note 14 – Related Party Transactions	B-79
Note 15 – Commitments and Contingencies	B-81
Note 16 – Subsequent Events	B-86
Note 17 – Special Items	B-87

#### **NOTE 1 - SUMMARY OF SIGNIFICANT ACCOUNTING POLICIES**

The accompanying financial statements of the State of Maine (the State) have been prepared under guidelines established by generally accepted accounting principles (GAAP) as mandated by the Governmental Accounting Standards Board (GASB).

Preparation of the financial statements in conformity with GAAP requires management to make estimates and assumptions that affect the reported amounts and disclosures in the financial statements.

#### A. REPORTING ENTITY

For financial reporting purposes, the State of Maine's reporting entity includes the "primary government" and its "component units." The primary government includes all funds, organizations, agencies, boards, commissions and authorities. Component units are legally separate organizations for which the State is financially accountable. Component units can also be legally separate, tax exempt entities that raise and hold economic resources for the direct benefit of a governmental unit.

GASB Statement No. 14, *The Financial Reporting Entity*, defines financial accountability. The State is financially accountable for those entities for which it appoints a voting majority of the governing board and either is able to impose its will on that entity or the entity may provide specific financial benefits to, or impose specific financial burdens on, the primary government. Entities for which the State does not appoint a voting majority of the governing board may be included if the organization is fiscally dependent on the primary government or if the nature and significance of its relationship with the primary government is such that exclusion would cause the reporting entity's financial statements to be misleading or incomplete.

GASB Statement No. 39, Determining Whether Certain Organizations are Component Units, an Amendment of GASB Statement No. 14, establishes criteria for legally separate, tax-exempt entities that should be reported as component units if all of the criteria are met. Although the State has not identified any organizations that would qualify as direct component units of the State by meeting all of the criteria of GASB Statement No. 39, a few of the component units described later in this note have significant foundations that meet the criteria of GASB Statement No. 39.

**Blended Component Units** - The Maine Governmental Facilities Authority (MGFA) is a legally separate organization that has its board appointed by the primary government and provides services entirely, or almost entirely, to the State. Therefore, the State reports MGFA's balances and transactions as though they were part of the primary government, using the blending method.

The MGFA was created in 1997, as a successor to the Maine Court Facilities Authority, for the purpose of assisting in the financing, acquisition, construction, improvement, reconstruction, and equipping of additions to structures designed for use as a court facility, State office or State activity space. The MGFA is included as an internal service fund in the State's financial statements.

**Discrete Component Units** - Discrete component units are entities that are legally separate from the State but are either accountable to the State or related so closely to the State that exclusion would cause the State's financial statements to be misleading or incomplete. Component units that are not material to the State's financial statements have been excluded. The column labeled "Component Units" emphasizes these organizations' separateness from the State's primary government.

The State is able to impose its will upon these discretely presented component units:

The Maine Community College System is Maine's primary provider of post-secondary technical education leading to a certificate, diploma, or associate degree. The combined financial statements of the System include the activity

of seven colleges, the central administrative office, the Center for Career Development (including the Maine Career Advantage and Maine Quality Centers programs), and its component unit, Maine Community College Educational Foundations.

The University of Maine System is the State University governed by a single Board of Trustees appointed by the Governor. The combined financial statements of the System include the activity of seven universities, eleven centers, the central administrative office, and its component units, which include several foundations and alumni associations that raise funds on the System's behalf.

There is a financial burden/benefit relationship between these entities and the State:

The Finance Authority of Maine provides commercial financing and loan guarantees to Maine businesses and educational financing to Maine students and their parents. The Authority also provides financial and other services for the Potato Marketing Improvement Fund Board, the Nutrient Management Fund Board, the Northern Maine Transmission Corporation, the Adaptive Equipment Loan Program Fund Board, the Fund Insurance Review Board, the Agricultural Marketing Loan Fund Board, and the Occupational Safety Program Fund Board. Additionally, the Authority administers the Maine College Savings Program. Net assets of the program, NextGen College Investing Plan, are included in the State's fiduciary fund financial statements. The Governor appoints the fifteen voting members of the Authority.

Maine Health & Higher Educational Facilities Authority (MHHEFA) – MHHEFA assists Maine health care institutions and institutions of higher education in undertaking projects involving the acquisition, construction, improvement, reconstruction and equipping of their facilities and the refinancing of existing indebtedness. The Authority, pursuant to the Student Loan Corporations Act of 1983, may also finance student loan programs of institutions of higher education. MHHEFA consists of twelve members, four of whom serve ex officio and must be the Superintendent of Financial Institutions, the Commissioner of Health and Human Services, the Commissioner of Education, and the Treasurer of State. The remaining eight members must be residents of the State appointed by the Governor.

The Maine Municipal Bond Bank issues bonds on behalf of counties, cities, towns, school administrative districts, community school districts, or other quasi-municipal corporations or eligible borrowers as designated by the Legislature (the "governmental units") within the State. The Governor appoints three residents of the State to the five-member Board of Commissioners. The remaining two members include the Treasurer of State and Superintendent of Financial Institutions who serve as commissioners, ex officio.

Maine State Housing Authority issues bonds to purchase notes and mortgages on residential units, both single and multi-family, for the purpose of providing housing for persons and families of low income in the State. The Authority also acts as an agent for the State in administering federal weatherization, energy conservation, fuel assistance and homeless grant programs and collecting and disbursing federal rent subsidies for low income housing. The Governor appoints five of the Authority's seven commissioners. The remaining two commissioners are the Treasurer of State and the Director of the Maine State Housing Authority, both of whom serve *ex officio*. The Authority's fiscal year ends on December 31.

The State's financial statements also include a fiduciary component unit:

Maine Public Employees Retirement System administers an agent-multiple employer public employee retirement system. It provides pension, death, and disability benefits to its members, which include employees of the State, some public school employees, employees of approximately 270 local municipalities and other public entities in Maine. The Governor appoints four of the Board's eight voting trustees. A fifth trustee is either the Treasurer of State or the Deputy Treasurer of State.

Complete financial statements of the major component units can be obtained directly from their respective administrative offices by writing to:

Finance Authority of Maine	Maine Governmental	Maine Municipal Bond Bank	Maine State Housing
5 Community Dr.	Facilities Authority	PO Box 2268	Authority
PO Box 949	PO Box 2268	Augusta, ME 04338-2268	89 State House Station
Augusta, ME 04332-0949	Augusta, ME 04338-2268		353 Water Street
-			Augusta, ME 04330-4633
Maine Community College	Maine Health and Higher Ed.	Maine Public Employees	University of Maine System
System	Facilities Authority	Retirement System	16 Central Street
323 State Street	PO Box 2268	46 State House Station	Bangor, ME 04401-5106
Augusta, ME 04330-7131	Augusta, ME 04338-2268	Augusta, ME 04333-0046	-

#### **Related Organizations**

Officials of the State's primary government appoint a voting majority of the governing boards of the Maine Turnpike Authority and the Maine Veteran's Home. The primary government has no material accountability for these organizations beyond making board appointments.

#### B. GOVERNMENT-WIDE AND FUND FINANCIAL STATEMENTS

#### **Government-Wide Financial Statements**

The Statement of Net Assets and Statement of Activities report information on all non-fiduciary activities of the primary government and its component units. Primary government activities are distinguished between governmental and business-type activities. Governmental activities generally are financed through taxes, intergovernmental revenues, and other non-exchange revenues. Business-type activities are financed in whole or in part by fees charged to external parties for goods or services.

The *Statement of Net Assets* presents the reporting entity's non-fiduciary assets and liabilities, with the difference reported as net assets. Net assets are reported in three categories:

**Invested in capital assets, net of related debt** consists of capital assets, net of accumulated depreciation and reduced by outstanding balances for bonds, notes, and other debt that are attributed to the acquisition, construction, or improvement of those assets.

**Restricted net assets** result when constraints placed on net asset use are either externally imposed by creditors, grantors, contributors, and the like, or imposed by law through constitutional provisions or enabling legislation. The government-wide statement of net assets reports \$694.6 million of restricted net assets, of which \$41.2 million is restricted by enabling legislation.

**Unrestricted net assets** consist of net assets that do not meet the definition of the two preceding categories. Unrestricted net assets often are designated, to indicate that management does not consider them to be available for general operations. Unrestricted net assets often have constraints on resources that are imposed by management, but can be removed or modified.

The Statement of Activities demonstrates the degree to which the direct expenses of a given function or segment is offset by program revenues. Direct expenses are those that are clearly identifiable within a specific function. Program revenues include 1) charges to customers or applicants who purchase, use, or directly benefit from goods, services, or privileges provided by a given function, and 2) grants and contributions that are restricted to meeting the operational or capital requirements of a particular function. Taxes and other items not meeting the definition of program revenues are instead reported as general revenues.

#### **Fund Financial Statements**

Separate financial statements are provided for governmental funds, proprietary funds, and fiduciary funds, even though the latter are excluded from the government-wide statements. Major individual governmental funds and major individual proprietary funds are reported as separate columns in the fund financial statements, with non-major funds being combined into a single column.

#### C. MEASUREMENT FOCUS, BASIS OF ACCOUNTING AND FINANCIAL STATEMENT PRESENTATION

#### **Measurement Focus and Basis of Accounting**

The government-wide statements are reported using the economic resources measurement focus and the accrual basis of accounting, as are the proprietary and fiduciary fund financial statements. Revenues are recorded when earned and expenses are recorded when a liability is incurred, regardless of the timing of cash flows. Property taxes are recognized as revenues in the year for which they are levied. Grants and similar items are recognized as revenues as soon as all eligibility requirements imposed by the provider have been met.

As allowed by GASB Statement No. 20, Accounting and Financial Reporting for Proprietary Funds and Other Governmental Entities that Use Proprietary Fund Accounting, the State's proprietary funds follow all GASB pronouncements and those Financial Accounting Standards Board (FASB) Statements and Interpretations, Accounting Principles Board Opinions, and Accounting Research Bulletins that were issued on or prior to November 30, 1989, except those that conflict with a GASB pronouncement.

Proprietary funds distinguish operating revenues and expenses from nonoperating items. Operating revenues and expenses generally result from providing services and producing and delivering goods in connection with a proprietary fund's principal ongoing operations. All revenues and expenses not meeting this definition are reported as non-operating revenues and expenses.

Governmental fund statements are reported using the current financial resources measurement focus and the modified accrual basis of accounting. Revenues are recognized in the governmental funds when they become susceptible to accrual, generally when they become both measurable and available. "Available" means earned and collected or expected to be collected within the current period or soon enough thereafter to pay liabilities of the current period. For this purpose, the State generally considers revenues available if they are collected within 60 days of the end of the fiscal year.

Significant revenues susceptible to accrual include: income taxes, sales and use taxes, and other taxes; federal grants; federal reimbursements; and other reimbursements for use of materials and services. Revenues from other sources are recognized when received because they are generally not measurable until received in cash. Property taxes are recognized as revenue in the year for which they are levied, provided the "available" criterion is met.

The State Tax Assessor levies taxes on properties located in the unorganized territory of Maine by August 1 of each year, and on telecommunications personal properties statewide by May 30 of each year. Unorganized territory property taxes are due on October 1 and telecommunications personal property taxes are due on August 15. Formal collection procedures begin on November 1, and unpaid property taxes become a lien no later than March 15 of the fiscal year for which they are levied.

Expenditures are generally recorded when a liability is incurred. However, expenditures related to claims and judgments, debt service and compensated absences are recorded only when payment is due and payable.

#### **Financial Statement Presentation**

The State reports the following major governmental funds:

The *General Fund* is the State's primary operating fund. It accounts for all financial resources except those required to be accounted for in another fund.

The *Highway Fund* accounts for the regulation, construction and maintenance of State highways and bridges and is funded by motor fuel taxes, motor vehicle license and registration fees, special State appropriations, and other charges.

The Federal Fund accounts for grants and other financial assistance received from the federal government, including federal block grants, that are legally restricted to expenditures for purposes specified in the grant awards or agreements.

The *Other Special Revenue Fund* accounts for specific revenue sources that are legally restricted to expenditures for specified purposes, and the related current liabilities, including some major capital projects that are not accounted for in the Highway and Federal Funds. Example of the most significant types of revenue sources include: Fund for a Healthy Maine (tobacco settlement revenue), State municipal revenue sharing, hospital and service provider taxes, and oil transfer fees.

The State reports the following major enterprise fund:

The *Maine Employment Security Fund* receives contributions from employers and provides unemployment compensation benefits to eligible unemployed workers.

Additionally, the State reports the following fund types:

#### **Governmental Fund Types:**

*Special Revenue Funds* include operating fund activities financed by specific revenue sources that are legally restricted for specified purposes. An example is funds for acquisition of public reserved lands.

Capital Projects Funds account for the acquisition or construction of major capital assets and other programs financed by bond proceeds.

*Permanent Trust Funds* report resources that are legally restricted to the extent that only earnings, and not principal, may be used for purposes that benefit the government or its citizenry. An example is the Baxter State Park Fund.

#### **Proprietary Fund Types:**

*Enterprise Funds* report the activities for which fees are charged to external users for goods or services, such as the unemployment compensation program, lottery operations and transportation services.

*Internal Service Funds* provide goods or services primarily to other agencies or funds of the State, rather than to the general public. These goods and services include printing and mailing services, supplies warehousing, information technology, fleet management, risk management, health-related benefits, and financing for acquisition and construction of governmental facilities.

#### **Fiduciary Fund Types:**

Pension (and Other Employee Benefit) Trust Funds report resources that are required to be held in trust for members and beneficiaries of the State's pension, death and disability benefit plans. These resources are managed by the Maine Public Employees Retirement System (MPERS). The fund also reports resources that are required to be held in trust for members and beneficiaries of the State's retiree healthcare benefits. The investment trust, managed by the Maine Public Employees Retirement System, holds the long-term investments of the trust. The trustees of the Other Employee Benefit Trust Fund are the State Controller and State Treasurer.

Private Purpose Trust Funds report resources of all other trust arrangements in which principal and income benefit individuals, private organizations, or other governments. Examples include Abandoned Property, Public Reserved Lands, Permanent School funds, and the NextGen College Investing Plan.

Agency Funds report assets and liabilities for deposits and investments entrusted to the State as an agent for others. Examples include amounts held for payroll withholdings, inmate and student guardianship accounts.

#### D. FISCAL YEAR-ENDS

All funds and discretely presented component units are reported using fiscal years which end on June 30, except for the Maine Educational Loan Authority and the Maine State Housing Authority, which utilize December 31 year-ends.

#### E. ASSETS, LIABILITIES, AND NET ASSETS/FUND BALANCE

#### **Equity in Treasurer's Cash Pool**

The State pools cash and cash equivalents for a variety of State agencies and public sector entities. The pooled balances are reported at fair value. Interest earned on pooled cash is allocated to the various funds, generally based on their average equity balances. The Treasurer's Cash Pool has the general characteristics of a demand deposit account and is comprised primarily of prime commercial paper, repurchase agreements, U.S. Treasury Bills, U.S. Treasury Notes, and other U.S. Agency Obligations, certificates of deposit, and corporate bonds.

For component units that participate in the cash pool, equity is shown at fair value.

#### **Cash and Cash Equivalents**

Cash equivalents consist of short-term, highly liquid investments that are both readily convertible to known amounts of cash and are near maturity. On the Statement of Cash Flows, the amount reported as "Cash and Cash Equivalents" is equal to the total of the amounts reported on the Statement of Net Assets as "Equity in Treasurer's Cash Pool," "Cash and Cash Equivalents," "Cash with Fiscal Agent," "Restricted Equity in Treasurer's Cash Pool," and "Restricted Deposits and Investments."

#### **Cash with Fiscal Agent**

Cash with Fiscal Agent in Governmental Funds represents cash that will be used for debt service on bonds, the unspent proceeds of bonds and Certificates of Participation, as well as unspent funds of the Maine Biological Research Board being held by the State.

Cash with Fiscal Agent in Proprietary Funds represents proceeds of Certificates of Participation and other financing arrangements that have not been spent.

Other investments of the State are carried at fair value. Donated investments are stated at fair value at the date of donation.

#### **Investments Held on Behalf of Others**

These assets include amounts held by the State in a fiduciary capacity, acting as either a trustee or an agent for individuals, organizations or other funds. Generally, these investments are reported at fair value or at amortized cost which approximates fair value. The State also holds \$167 million of Workers' Compensation, \$46 million of Bureau of Insurance, and \$24 million of Maine Department of Labor surety bonds and letters of credit that are not reflected on the financial statements.

#### **Restricted Deposits and Investments**

Restricted deposits and investments include: unemployment tax receipts deposited with the United States Treasury that are drawn down to pay unemployment benefits; cash and investments of the Maine Governmental Facilities Authority, a blended component unit that has been independently audited; unspent bond proceeds, and funds invested in Certificates of Deposit and other investments at various financial institutions within the State. The financial institutions lend these deposits and investments to local commercial and agricultural enterprises to foster economic growth in Maine.

#### **Inventories**

The costs of materials and supplies of the Governmental Funds are reported as expenditures when purchased. Undistributed vaccines and food commodities are reported as inventory and deferred revenue in the Federal Fund. Revenues and corresponding expenditures are recognized when food stamps are used (EBT cards), and when vaccines and food commodities are issued. Inventories of materials and supplies in the Proprietary Funds are determined by physical counts and by perpetual inventory systems. Proprietary Fund inventories are stated at cost or average cost.

Inventories included in the component unit column are stated at the lower of cost or market (using the first-in, first-out method).

#### Receivables

Receivables consist primarily of amounts due to the State from taxpayers and service providers. Also included in receivables are amounts due but not yet remitted to the State from lottery sales by agents. Loans receivable for the primary government represent low interest financing arrangements to construct and modernize agricultural storage facilities and local commercial enterprises, as well as Department of Transportation loans to local governments. Receivables in the component units' column arise in the normal course of business. Receivables are stated net of estimated allowances for uncollectible amounts that are determined based upon past collection experience and aging of the accounts. Receivables due from related providers for interim payments are \$33 million, net of an allowance for uncollectible amounts of \$19.5 million.

#### **Interfund Transactions and Balances**

Numerous transactions are made between funds to finance operations, provide services, and acquire or construct assets. To the extent that transactions between funds were not completed as of June 30, interfund receivables and payables have been recorded in the fund financial statements. Interfund receivables and payables have been eliminated from the Statement of Net Assets.

Long-term loans made by one fund to another are classified as "Working Capital Advances Receivable" and "Working Capital Advances Payable." In the fund financial statements, advances receivable are offset by reservations of fund balance indicating that the reserves do not constitute expendable financial resources.

#### **Due from/to Primary Government/Component Units**

Numerous transactions are made between the primary government and component units to finance operations, provide services, acquire or construct assets, or repay bonds. To the extent that transactions between funds were not completed as of June 30, "Due from Primary Government" and "Due to Component Unit" receivables and payables have been recorded. Two component units have December 31 year ends, therefore the "due to" and "due from" amounts will differ.

#### **Due from/to Other Governments**

Due from/to Other Governments represents amounts receivable from or payable to municipalities or the federal government. Due from Other Governments represents primarily federal grants receivable for Medicaid claims, other health and human services programs, and federal grants receivable for transportation-related expenditures. Due from Other Governments in the component units' column represents amounts receivable for grants, bond repayment and retirement benefits. Due to Other Governments primarily consist of amounts owed to municipalities for Municipal Revenue Sharing and the federal government for Medicaid cost recoveries from providers.

#### **Capital Assets**

Capital assets, which include land, buildings, equipment and infrastructure assets (e.g., roads, bridges, ramps and similar items), are reported in the government-wide statements and applicable fund financial statements. Capital assets that are used for governmental activities are only reported in the government-wide statements. The State capitalizes governmental fund buildings valued at \$1 million or more and proprietary fund buildings valued at \$100 thousand or more. Governmental fund equipment is capitalized at \$10 thousand or more and proprietary fund

equipment is capitalized \$5 thousand or more. All land, regardless of value, is capitalized. Capital assets are recorded at cost or, if donated, at estimated fair market value at date of acquisition. In some instances, capital assets historical cost were not available. The costs of these assets at the date of acquisitions have been estimated.

In the government-wide statements, most capital assets are depreciated on a straight-line basis over the assets' estimated useful lives, which are 10-40 years for buildings and improvements, and 2-25 years for equipment. The State uses the modified approach for reporting its significant infrastructure assets. As long as the State maintains and preserves its infrastructure assets at pre-determined condition levels, maintenance costs are expensed and depreciation is not reported. This approach is discussed further in the Required Supplementary Information.

Capital assets of component units are capitalized upon purchase and depreciated over their estimated useful lives. Interest incurred during construction is capitalized. The estimated useful lives of fixed assets are 5–60 years for structures and improvements and 3–15 years for equipment, furniture, fixtures and vehicles. Component units reflect infrastructure in improvements other than buildings and record depreciation expense on them.

#### **Accounts Payable**

Accounts payable represent the gross amount of expenditures or expenses incurred as a result of normal operations, but for which no actual payment has yet been issued to vendors/providers. Incurred but not paid (IBNP) Medicaid claims settlements are actuarially estimated. The IBNP estimate at June 30, 2008 is \$380 million.

#### **Tax Refunds Payable**

The amount of collected or accrued tax revenues that will be refunded is estimated and accrued as a General Fund liability.

#### Claims Payable

Claims payable represent workers' compensation, retiree health, employee health, and other claims payable, including actual claims submitted and actuarially determined claims incurred but not reported. The actuarially determined claims liability is discounted and presented at net present value.

#### **Compensated Employee Absences**

In the government-wide statements and proprietary fund financial statements, compensated absences are recorded as liabilities as required by GASB. In the governmental fund financial statements, vested or accumulated leave expected to be liquidated with current available financial resources is reported as an expenditure and fund liability. In the discretely presented component units, employees' accumulated compensated absences are recorded as an expense and liability as the benefits accrue.

#### **Deferred Revenue**

In the government-wide statements and proprietary fund financial statements, deferred revenue is recognized when cash, receivables, or other assets are received prior to their being earned. In the governmental fund statements, amounts recorded as receivable that do not meet the "availability" criterion for recognition as revenue in the current period are classified as deferred revenue. Resources received by the government before it has a legal claim to them are also included as deferred revenue. Deferred revenue reported in the General Fund relates to sales and income taxes. Deferred revenue in the Federal Fund consists primarily of food commodities not yet issued. Deferred revenue in the Alcoholic Beverages Fund comprises the proceeds from the sale of the State's liquor operations.

#### **Pledged Future Revenues**

In the Statement of Net Assets, the amount of bond proceeds received by a component unit for unmatured GARVEE bond proceeds is called "Pledged Future Revenues." The offsetting receivables are classified as "Loans Receivable from Primary Government."

#### **Long-Term Obligations**

In the government-wide statements and proprietary fund financial statements, long-term debt and other long-term obligations are recorded as liabilities.

In the fund financial statements, governmental fund types recognize the face amount of debt issued as other financing sources.

#### **Net Assets/Fund Balances**

The difference between fund assets and liabilities is "Net Assets" on the government-wide, proprietary, and fiduciary fund statements, and "Fund Balances" on governmental fund statements.

#### **Fund Balance Reservations**

Fund balances for governmental funds are classified as either reserved or unreserved in the fund financial statements. Reserved fund balances reflect either: funds legally restricted for a specific future use, or assets which, by their nature, are not available for expenditure. Unreserved fund balances reflect the balances available for appropriation for the general purposes of the fund.

The State reported the following fund balance reservations:

Continuing Appropriations - indicates appropriations and encumbrances that the Legislature has specifically authorized to be carried into the next fiscal year, if unexpended.

Capital Projects - indicates a legally segregated portion of funds available to finance the construction of major capital facilities.

Permanent Trusts – indicates assets reserved for the purpose of the permanent fund.

Other - indicates fund balance reserved for other specified purposes including amounts for working capital needs, long-term loans to other funds, transfers to other funds, and contingency funds from which the Governor may allocate sums for various purposes.

#### F. REVENUES AND EXPENDITURES/EXPENSES

In the government-wide Statement of Activities, revenues and expenses are segregated by activity (governmental or business-type), then further by function (e.g., governmental support & operations, education, health & human services, etc). Additionally, revenues are classified between program and general revenues. Program revenues include: charges to customers or applicants for goods, services, or privileges provided; operating grants and contributions; and capital grants and contributions. Internally dedicated resources are reported as general revenues, rather than as program revenue. General revenues include all taxes. Certain indirect costs are included in the program expenses reported for individual functions.

In the governmental fund financial statements, revenues are reported by source. For budgetary control purposes, revenues are further classified as either "dedicated" or "undedicated." Undedicated revenues are available to fund any activity accounted for in the fund. Dedicated revenues are, either by State law or by outside restriction (e.g., federal grants), available only for specified purposes. Unused dedicated revenues at year-end are recorded as reservations of fund balance. When both dedicated and undedicated funds are available for use it is the State's policy to use dedicated resources first.

In the governmental fund financial statements, expenditures are reported by function. Capital outlay expenditures for real property or infrastructure (e.g. highways) are included with expenditures by function.

Revenues and expenses of proprietary funds are classified as operating or nonoperating and are subclassified by object (e.g. general operations and depreciation). Operating revenues and expenses generally result from providing

services and producing and delivering goods. All other revenues and expenses are reported as nonoperating, capital contributions, transfers or special items.

#### NOTE 2 – BUDGETING AND BUDGETARY CONTROL, AND LEGAL COMPLIANCE

#### **Appropriation Limits**

The total General Fund appropriation for each fiscal year of the biennium in the Governor's budget submission to the Legislature may not exceed the General Fund appropriation of the previous fiscal year multiplied by one plus the average real personal income growth rate, as defined in Title 5 Maine Revised Statutes Annotated (MRSA) § 1665, subsection 1, plus the average forecasted inflation rate. "Average forecasted inflation rate" means the average forecasted change in the Consumer Price Index underlying the revenue projections developed by the Revenue Forecasting Committee.

This appropriation limitation may be exceeded only by the amount of the additional costs or the lost federal revenue from the following exceptional circumstances: unfunded or under-funded new federal mandates; losses in federal revenues or other revenue sources; citizens' initiatives or referenda that require increased State spending; court orders or decrees that require additional State resources to comply with the orders or decrees; and sudden or significant increases in demand for existing State services that are not the result of legislative changes that increased eligibility or increased benefits.

The Governor may designate exceptional circumstances that are not explicitly defined, but meet the intent of, this statute. "Exceptional circumstances" means an unforeseen condition or conditions over which the Governor and the Legislature have little or no control. Exceptional circumstances do not apply to new programs or program expansions that go beyond existing program criteria and operation.

#### **Budget Stabilization Fund**

The Maine Budget Stabilization Fund, a fund designation established under Title 5 MRSA C. 142, is included in the negative \$403.9 million unreserved General Fund fund balance. Amounts in the stabilization fund may be expended only to offset a General Fund revenue shortfall. The Governor may also allocate funds for payment of death benefits for law enforcement officers, firefighters and emergency medical services personnel.

Balances in the fund do not lapse, but carry forward each year. Money in the fund may be invested with any earnings credited to the fund except when the fund is at its statutory cap. In addition to interest earnings, the fund received \$10.0 million according to Public Law 2007, Chapter 700, Part C.

The statutory cap for the fund is 12 percent of the total General Fund revenue received in the immediately preceding fiscal year. At the close of the fiscal year, the cap is based on the revenue received in the fiscal year being closed. Based on fiscal year 2008 actual General Fund revenue, the statutory cap at the close of fiscal year 2008 and during fiscal year 2008 was \$370.5 million. At the close of fiscal year 2008, the balance of the Maine Budget Stabilization Fund was \$128.9 million. No reductions to the Maine Budget Stabilization Fund balance are required when it exceeds the balance of the statutory cap as a result of a decline of General Fund revenue.

#### **Budget Stabilization Fund Activity**

(Expressed in Thousands)

Balance, beginning of year	\$ 115,480
Increase in fund balance	13,397
Balance, end of year	\$ 128,877

#### **Budget and Budgetary Expenditures**

The gross unified budget bills and budget document encompass resources from the General Fund, Highway Fund, Federal Expenditures Fund, Federal Block Grant Fund, Other Special Revenue Funds, internal service funds and enterprise funds. Separate gross unified budget bills must be submitted for the General Fund and the Highway Fund. All funds except trust and agency funds, bond funds and costs of goods sold expenditures in internal service funds and enterprise funds are subject to legislative allocation. The biennial budget sets forth proposed expenditures for the administration, operation and maintenance of the departments and agencies of the State Government; all interest and debt redemption charges during each fiscal year and all expenditures for capital projects to be undertaken and executed during each fiscal year. Within this structure, budgetary control by agency is maintained at the program and line category level. The State Budget Officer and the Governor must approve budget revisions during the year, reflecting program changes or intradepartmental administrative transfers.

Except in specific instances, only the Legislature may transfer appropriations between departments. Changes in appropriation, allocation, or funding for new programs are presented to the Legislature as a supplemental budget. For the year ended June 30, 2008, the Legislature decreased supplemental appropriations to the General Fund by \$19.5 million.

Actual expenditures did not exceed legislatively authorized appropriations at the Department level; therefore, the State complied with all related budget laws at the legal level.

#### **NOTE 3 - ACCOUNTING CHANGES AND RESTATEMENTS**

#### **Accounting Changes**

The State established, and partially funded, an irrevocable trust for postemployment benefits during fiscal 2008. The State implemented the Governmental Accounting Standards Board's Statement No. 43, *Financial Reporting for Postemployment Benefit Plans Other Than Pension Plans*. The statement requires accounting and financial reporting for postretirement benefits provided to employees similarly to accounting for pension benefits. The statement provides specific guidance for plans that are held as trusts or equivalent arrangements and for plans that are not held in that manner. Required notes to the financial statements include a brief plan description, a summary of significant accounting policies, and information about contributions.

Governmental Accounting Standards Board (GASB) Statement No. 45, Accounting and Financial Reporting by Employers for Postemployment Benefit Plans Other Than Pension Plans, is required to be implemented by the State as of June 30, 2008. The statement establishes standards for the measurement, recognition, and display of OPEB expense/expenditures and related liabilities/(assets), note disclosures, and, if applicable, required supplementary information (RSI) in the financial statements of State governmental employers. The effects of applying this standard require the State to account for other postemployment benefits (OPEB), primarily healthcare, on an accrual basis rather than on the past pay-as-you-go basis. The effect is the recognition of an actuarially required contribution as an expense on the Statement of Revenues, Expenses, and Changes in Net Assets when future retirees earn their postemployment benefits, rather than when they use their postemployment benefit. To the extent that an entity does not fund their actuarially required contribution, a post employment benefit obligation is recognized on the Balance Sheet over time. Required Supplementary Information includes a schedule of funding progress for the most recent valuation and the two preceding valuations accompanied by notes regarding factors that significantly affect the identification of trends in the amounts reported. The statement was implemented prospectively with a zero net OPEB obligation at transition.

In addition, the State has implemented Governmental Accounting Standards Board (GASB) Statement No. 48, Sales and Pledges of Receivables and Future Revenues and Intra-Entity Transfers of Assets and Future Revenues. This statement establishes criteria that governments will use to ascertain whether a transaction should be regarded as a sale or as collateralized borrowings and if the resulting proceeds received should be reported as revenue or as a liability. The criteria should be used to determine the extent to which a transferor government either retains or

relinquishes control over the receivables or future revenues. Implementation of this statement did not require any modification to the financial statements.

Governmental Accounting Standards Board (GASB) Statement No. 50, *Pension Disclosures*, became effective in fiscal year 2008. This statement more closely aligns the financial reporting requirements for pensions with those for other postemployment benefits and, in doing so, enhances information disclosed in notes to the financial statements by employers that provide pension benefits.

#### **Restatement – Primary Government**

The beginning net assets of the General Fund, a major governmental fund, and the Governmental Activities decreased by \$8.4 million to correct an error in reported accounts receivable.

#### **Restatement – Fiduciary Fund Financial Statements**

The beginning net assets on the Statement of Changes in Fiduciary Net Assets increased \$7.3 million to reflect the assets of the Defined Contribution Retirement Plans.

#### **Restatement – Component Units**

The beginning net assets on the Statement of Activities increased \$5.9 million with the inclusion of the Small Enterprise Growth Fund as a reported non-major component unit.

#### **NOTE 4 - DEFICIT FUND BALANCES/NET ASSETS**

Four internal service funds showed deficit Net Assets for the fiscal year ended June 30, 2008. The Workers' Compensation Fund reported a deficit of \$11.6 million, which reflects accruals for actuarially determined claims payable. The Leased Space Fund had a fund balance deficit of \$4.3 million because rates charged were insufficient to cover expenses incurred. The Postal, Printing & Supply fund reported a deficit of \$918 thousand because expenses are recognized when incurred; however, related revenue is not earned until jobs are satisfactorily completed. The Financial & Personnel Services Fund had a fund balance deficit of \$182 thousand because rates charged were insufficient to cover expenses incurred. All of the deficits mentioned above are expected to be funded by future service charges.

The Alcoholic Beverages Enterprise Fund shows a deficit of \$75.0 million. During fiscal year 2004, the State of Maine entered into a 10 year contract with a vendor to manage and operate wholesale liquor distribution as the State's agent. The deficit reflects the deferral of license fees that will be amortized over that 10 year period.

The Maine Military Authority Enterprise Fund shows a deficit of \$3.2 million. Expenses are recognized when incurred; however, related revenue is not earned until repair projects are satisfactorily completed. The deficit will be funded by future billings as projects are completed.

The Dirigo Health Enterprise Fund shows a deficit of \$15.9 million. This deficit is the result of the timing of revenue collections from the Savings Offset Program.

The General Fund shows a deficit fund balance of \$238.5 million at June 30, 2008. This deficit is due to the full recognition of the State's share of Medicaid liabilities at fiscal year end, which are funded throughout the year with the aforementioned tax revenue. The federal portion of these liabilities is also fully accrued, with an offsetting receivable from the federal government as allowed under Governmental Accounting Standards Board (GASB) Statement No. 33. Per GASB 33, revenue associated with government mandated non-exchange transactions should be recognized when applicable eligibility requirements have been met and the resources are available. Medicaid is an entitlement program. Therefore, the funds are available when the payments for these liabilities are processed.

The Highway Fund shows a deficit fund balance of \$2.3 million. The deficit reflects the way in which the State accrues liabilities related to Highway Planning and Construction. The deficit will be funded by future federal grant payments.

#### **NOTE 5 - DEPOSITS AND INVESTMENTS**

Title 5 MRSA § 135 governs the deposit and investment policies of the State of Maine Office of the Treasurer. The Treasurer may deposit State funds, including trust funds of the State, in any of the banking institutions (including trust companies, State or federal savings and loan associations, and mutual savings banks) organized under the laws of this State and any national bank or federal savings and loan association located in the State.

The State follows the practice of pooling cash and cash equivalents for a variety of State agencies and public sector entities. The Treasurer may invest funds that exceed current obligations, with the concurrence of the State Controller or the Commissioner of Administrative and Financial Services and the consent of the Governor.

Approved investments include bonds, notes, certificates of indebtedness, other obligations of the United States that mature not more than 36 months from the date of investment; repurchase agreements secured by obligations of the United States that mature within the succeeding 12 months; prime commercial paper; tax-exempt obligations; corporate bonds rated "AAA" that mature within 36 months from the date of investment; banker's acceptances; and "no-load" shares of an investment company registered under the Federal Investment Company Act of 1940, whose shares maintain a constant share price. Although authorized to do so, the Treasurer does not participate in the securities loan market.

Investment policies of the permanent trusts are governed by Title 5 MRSA § 138. The Treasurer, with the approval of the Commissioner of Administrative and Financial Services, the Superintendent of Financial Institutions and the Attorney General, shall invest the funds in securities that are legal investments in accordance with Title 9-B MRSA. The investments need not be segregated to the separate trusts, but the identity of each trust must be maintained. The Treasurer may enter into custodial care and servicing contracts or agreements negotiated in accordance with the laws of this State for the handling of funds held in trust.

No amounts exceeding 25 percent of the capital, surplus, and undivided profits of any trust company or national bank or 25 percent of the reserve fund and undivided profits of a mutual savings bank or State or federal savings and loan association, shall be on deposit in any one institution at any one time. This restriction does not apply to deposits subject to immediate withdrawal to meet the payment of any bonded debt or interest or to pay current bills or expenses of the State. Also exempt are deposits secured by the pledge of certain securities as collateral or fully covered by insurance.

With assistance from the Finance Authority of Maine, the Treasurer participates in a restricted deposit program to encourage banks to provide loans at two percent below market rate. The Treasurer may invest up to \$8 million in lending institutions at a two percent lower-than-market rate provided the lenders pass the rate reduction on to the borrowers. \$4 million of this program are earmarked for loans to agricultural enterprises and the other \$4 million are designated for commercial entities.

The Primary Government's Deposits and Investments excluding component units that are fiduciary in nature at June 30, 2008:

#### **Primary Government Deposits and Investments**

(Expressed in Thousands)

	Governmental Activities	Business- Type Activities	Private Purpose Trusts	Agency Funds	Total	
Equity in Treasurer's Cash						
Pool	\$ 465,070	\$ 3,463	\$ 1,276	\$ 7,002	\$ 476,811	
Cash and Cash Equivalents	289	2,848	-	15	3,152	
Cash with Fiscal Agent	72,139	-	-	27	72,166	
Investments	74,975	-	10,980	-	85,955	
Restricted Equity in						
Treasurer's Cash Pool	9,581	-	-	-	9,581	
Restricted Deposits and						
Investments	24,112	463,574	-	-	487,686	
Investments Held on						
Behalf of Others	-	-	5,316,066	60,263	5,376,329	
Other Assets	-	-	-	-	-	
Total Primary Government	\$ 646,166	\$ 469,885	\$ 5,328,322	\$ 67,307	\$ 6,511,680	

Interest Rate Risk – Interest rate risk is the risk that changes in interest rates of debt investments will adversely affect the fair value of an investment. In general, the State holds securities to maturity. All debt securities are reported at full-term.

The following table provides the segmented time distribution of the Primary Government's investments at June 30, 2008:

	Less than 1	<u>1 - 5</u>	<u>6 - 10</u>	<u>11 - 20</u>	More than 20	No <u>Maturity</u>	Fair <u>Value</u>
Governmental and Business-Type	e Activities, exclu	ding Non-Major S	Special Revenue d	and Permanent Fi	unds		
US Instrumentalities	\$27,913	\$26,009	\$ -	\$ -	\$ -	\$ -	\$53,922
US Treasury Notes	4,101	-	-	-	-	-	4,101
Repurchase Agreements	73,038	-	-	-	-	-	73,038
Corporate Notes and Bonds	8,714	2,449	-	-	-	-	11,163
Commercial Paper	5,653	-	-	-	-	-	5,653
Certificates of Deposit	11,770	-	-	-	-	-	11,770
Money Market	327,188	-	-	-	-	-	327,188
Cash and Cash Equivalents	-	-	-	-	-	18,529	18,529
Unemployment Fund							
Deposits with US Treasury	-	-	-	-	-	463,574	463,574
Private-Purpose Trusts, Agency	Funds, and Non-N	Aajor Special Rev	enue and Perma	nent Funds			
US Instrumentalities	2,095	2,804	436	1,042	6,568	-	12,945
US Treasury Notes	1,857	9,882	4,253	6,262	4,197	-	26,451
Repurchase Agreements	898	-	-	-	-	-	898
Corporate Notes and Bonds	745	3,097	3,531	401	1,862	5,140	14,776
Other Fixed Income							
Securities	-	-	136	-	46	-	182
Commercial Paper	98	-	-	-	-	-	98
Certificates of Deposit	175	-	-	-	-	10,150	10,325
Money Market	5,665	-	-	-	-	820	6,485
Cash and Cash Equivalents	-	-	-	-	-	18,794	18,794
Equities	-	-	-	-	-	61,749	61,749
Other	-					1,807	1,807
	\$469,910	\$44,241	\$8,356	\$7,705	\$12,673	\$580,563	\$1,123,448
NextGen College Investing Plan Other Assets							5,316,066
Cash with Fiscal Agent							72,166
Total Primary Government							\$6,511,680

Credit Risk – Credit risk is the risk that an issuer or other counterparty to an investment will not fulfill its obligations. This credit risk is measured by the credit quality ratings of investments as described by nationally recognized statistical rating organizations. To the extent possible in the Treasurer's Cash Pool, at least 30 percent of the portfolio shall be invested in U.S. Treasury, Federal Agency or Federal Instrumentality securities, or Repurchase Agreements. The State limits credit risk in its trusts by ensuring that at least 85 percent of the debt securities are rated A or better.

98

5,892

\$347,581

136

98

6,485

182

462,965

Commercial Paper

Other Fixed Income

Money Market

Securities
Total Primary

Government

For the Fiscal Year Ended June 30, 2008

The Primary Government's total investments by credit quality rating as of June 30, 2008 are presented below:

Standard & Poor's Credit Rating (Expressed in Thousands)

593

\$ 110,568

	4.1	A AA AA+			5 \ <b>1</b>		DDD		Not	T-4-1						
	<u>A1</u>		<u>A</u>	•	AA	7	AA	<u>1+</u>	AAA	<u>B</u>	<u>B</u>	BB	<u>B</u>	Rated	-	<u>Total</u>
Governmental and Business	-Type Ac	tivitie	s, excl	uding	Non-I	Major	· Speci	ial Re	venue and Pe	rmanen	t Fund	ds				
US Instrumentalities	\$	-	\$	-	\$	-	\$	-	\$ 53,923	\$	-	\$	-	\$ -	\$	53,923
US Treasury Notes		-		-		-		-	-		-		-	4,101		4,101
Corporate Notes and Bonds		-		-		-		-	11,163		-		-	-		11,163
Commercial Paper		-		-		-		-	-		-		-	5,653		5,653
Money Market		-		-		-		-	34,261		-		-	292,927		327,188
Private-Purpose Trusts, Age	ency Fun	ds, and	d Non-	-Мајо	r Spec	ial Re	evenue	e and I	Permanent Fi	unds						
US Instrumentalities		-		-	1	101		-	3,688		-		-	9,156		12,945
US Treasury Notes		-		-		-		-	4,999		-		-	21,452		26,451
Corporate Notes and Bonds		-	2,4	143	1,3	320		-	1,941		78	6	92	8,302		14,776

Concentration of Credit Risk –Concentration of credit risk is the risk of loss attributed to the magnitude of a government's investment in a single issuer. The State limits concentration of credit risk in its trusts by requiring that no single stock represent more than 10 percent of the total portfolio. There is no concentration of credit risk policy for the Treasurer's Cash Pool. At June 30, 2008, more than 5 percent of the cash pool's investments were in Bank of America and Morgan Stanley. These investments are \$28.0 million (5.17 percent) and \$30.0 million (5.5 percent), respectively, of the cash pool's total investments.

\$ 1,445

Custodial Credit Risk - For investments, custodial credit risk is the risk that, in the event of a failure of the counterparty to a transaction, the State will not be able to recover the value of its investment or collateral securities that are in the possession of an outside party. The State limits its custodial credit risk for the Treasurer's Cash Pool by maintaining a file of the most recent credit rating analysis reports performed for each approved financial institution. The State also requires that all securities be perfected in the name of the State and held in third party safekeeping by a state approved custodian. Of the cash pool's \$11.8 million invested in non-negotiable certificates of deposit, \$3.5 million exceeded the FDIC insured amounts for the institutions at which they were held. The State does not have a policy regarding custodial credit risk for its trusts. The Percival P. Baxter Trust is held by the counterparty's trust department, but not in the State's name.

The fair value of the trust's investments as of June 30, 2008 was \$62.0 million and was comprised of the following:

U.S. Instrumentalities	\$ 8,297
US Treasury Notes	4,054
Corporate Notes and Bonds	5,393
Other Fixed Income Securities	136
Equities	43,346
Cash and Equivalents	289
Other	530
Total	\$ 62,045

The State and certain vendors contract with a fiscal intermediary, Clareon, for electronic disbursements from the State to its vendors. During fiscal year 2008 these disbursements, on average, exceeded \$149.6 million per month. The funds in transit are not collateralized and are not held by the State Treasurer. Until the vendor receives payment, the State retains some liability.

#### MAINE PUBLIC EMPLOYEES RETIREMENT SYSTEM

The Maine Public Employees Retirement System (the System) makes investments in a combination of equities, fixed income securities, mutual funds, commingled mutual and index funds, derivative financial instruments, and other investment securities established by the Trustee's investment policy. The System prohibits its investment managers from using leverage in its derivative financial instruments or from investing in speculative positions.

Securities Lending - The System has also entered into agreements for securities lending transactions, which are collateralized in an amount at least equal to 102 percent (105 percent for international securities) of the market value of the securities loaned. All securities and loans can be terminated on demand by either the lender or the borrower.

Cash open collateral is invested in a short-term investment pool, the Global Core Collateral Section. Cash collateral may also be invested separately in "term loans." At June 30, 2008, all of the collateral for securities lending is subject to custodial credit risk. The System believes that there is no credit risk as defined in GASB Statement No. 28 and GASB Statement No. 40. The collateral held and the market value of securities on loan for the System as of June 30, 2008 was \$3.8 billion and \$3.7 billion, respectively.

#### NEXTGEN COLLEGE INVESTING PLAN

The Maine College Savings Program Fund (the Fund) doing business as NextGen College Investing Plan (the Program), was established in accordance with Title 20-A MRSA §11473, to encourage the investment of funds to be used for Qualified Higher Education Expenses at institutions of higher education. The Program is designed to comply with the requirements for treatment as a Qualified State Tuition Program under Section 529 of the Internal Revenue Code.

The statute authorizes the Finance Authority of Maine ("FAME") to administer the Program and act as administrator of the Fund. The Fund is held by the Treasurer of the State who invests it under the direction of and with the advice of a seven member Advisory Committee on College Savings, which is chaired by the Treasurer. FAME and the Treasurer have selected Merrill Lynch as the Program Manager. The Program is reported as a private purpose trust fund in the financial statements of the State.

NextGen's investments are comprised of 47 different investment portfolios which are reported at fair value and total \$5.3 billion at June 30, 2008.

Custodial Credit Risk – NextGen, in accordance with its Program Description, primarily invests in open-end mutual funds, which, according to GASB Statement No. 40, do not bear custodial credit risk; hence, the Program's exposure to custodial credit risk arising from its investment in mutual funds is considered to be insignificant.

The Program makes some investments in entities which are not mutual funds including a Guaranteed Investment Contract (GIC) issued by Transamerica Life Insurance Company in the Principal Plus Portfolio. Because an investment in a GIC represents a contractual investment rather than a security, it is not deemed to be subject to custodial credit risk.

The Program also invests in the Cash Allocation Account (the Account), a separate account that was established by FAME. All of the Account investments are held in either the name of the Account or the Account Agent's name, thereby minimizing the custodial credit risk.

Credit Risk - The Program has not established an investment policy that specifically limits its exposure to credit risk. The Program's investments in fixed income mutual funds, the Principal Plus Portfolio, and the Account may bear credit risk. The GIC underlying the Program's investment in the Principal Plus Portfolio has not been rated by any of the nationally recognized statistical rating organizations. The fair value of the GIC at June 30, 2008 was \$79.8 million.

The assets of the Account are invested in a portfolio of high-quality, short-term money-market securities consisting primarily of direct U.S. Government obligations, U.S. Government agency securities, obligations of domestic and foreign banks, U.S. dollar denominated commercial paper, and other short-term debt securities issued by U.S. and foreign entities repurchase agreements. In addition, the Account invests in certificates of deposit issued by Maine financial institutions in accordance with instructions of FAME and the Treasurer. All Maine Certificate of Deposit's are FDIC insured or fully collateralized. The value of the Account at June 30, 2008 was \$370.6 million.

Concentration of Credit Risk – The Program has not established an investment policy that specifically limits its exposure to concentration of credit risk because the Program principally invests in mutual funds which have been excluded by GASB Statement No. 40 from its concentration of disclosure risk requirements.

Interest Rate Risk – The Program has not established an investment policy that limits investment maturities as a means of managing its exposure to fair value losses arising from increasing interest rates. The Program's investments in fixed income mutual funds, the Principal Plus Portfolio, and the Account all invest in securities that are subject to interest rate risk.

Market values of the above-mentioned investments are presented below (in thousands):

	<u>Fair Value</u>
Principal Plus Portfolio	\$ 79,770
Cash Allocation Account	370,623
Fixed Income Securities	1,228,975
Total Fair Value	\$1,679,368

#### **COMPONENT UNITS**

Generally, component unit investment policies authorize investments in obligations of U.S. Treasury and Agency Securities, repurchase agreements, corporate bonds, certificates of deposit and money market funds. Some component units may invest in stocks, bonds, fixed income securities, mutual funds, commingled mutual funds and index funds, guaranteed investment contracts, real estate and other investment securities.

Certain component units also invest in the Treasurer's Cash Pool and comprise approximately 13 percent of pool assets. The component units reported their participation as either Cash and Cash Equivalents or Investments on their financial statements. The State reclassified \$53.5 million of the component units' participation to "Equity in Treasurer's Cash Pool" on the State's financial statements. In addition to the amounts reported, the State Treasurer's Cash Pool includes \$18.3 million, consisting of Finance Authority of Maine component unit fiduciary funds that, because of GASB Statement No. 34 reporting criteria, are not shown in the accompanying financial statements.

#### **NOTE 6 - RECEIVABLES**

Receivable balances are segregated by type, and presented in the fund financial statements net of allowance for uncollectibles. The following tables disaggregate amounts considered to be uncollectible by fund and type of receivable as of the close of the fiscal year:

#### **Primary Government - Receivables**

(Expressed in Thousands)

				Allowance		
				for	Net	
	<u>Taxes</u>	Accounts	<b>Loans</b>	<u>Uncollectibles</u>	Receivables	
Governmental Funds:						
General	\$547,767	\$143,834	\$1	(\$202,663)	\$488,939	
Highway	24,954	1,790	62	(5,289)	21,517	
Federal	-	89,625	-	(27,230)	62,395	
Other Special Revenue	10,166	78,674	6,127	(5,907)	89,060	
Other Governmental Funds	-	-	-	-	-	
Total Governmental Funds	582,887	313,923	6,190	(241,089)	661,911	
Allowance for Uncollectibles	(147,641)	(93,111)	(337)			
Net Receivables	\$435,246	\$220,812	\$5,853		\$661,911	
Proprietary Funds:						
Employment Security	\$0	\$40,025	\$0	(\$9,752)	\$30,273	
Nonmajor Enterprise	-	26,269	-	(717)	25,552	
Internal Service	-	3,231	208,560	-	211,791	
Total Proprietary Funds	-	69,525	208,560	(10,469)	267,616	
Allowance for Uncollectibles	-	(10,469)	-			
Net Receivables	\$0	\$ 59,056	\$208,560		\$267,616	

#### Component Units - Receivables

(Expressed in Thousands)

				Allowance	
				For	Net
	Accounts	<u>Loans</u>	Notes	<b>Uncollectibles</b>	Receivables
Finance Authority of Maine	\$5,002	\$ -	\$228,593	(\$4,752)	\$228,843
Maine Community College System Maine Health and Educational	4,390	-	-	(943)	3,447
Facilities Authority	2,863	1,319,292	-	(876)	1,321,279
Maine Municipal Bond Bank	1,330	-	-	-	1,330
Maine State Housing Authority	16,978	1,216,922	663	(9,312)	1,225,251
University of Maine System	32,285	-	44,092	(3,646)	72,731

#### **NOTE 7 - INTERFUND TRANSACTIONS**

Interfund receivables and payables represent amounts owed to one State fund by another, for goods sold or services received, or for borrowings to eliminate negative balances in the Treasurer's Cash Pool.

Balances due within one year are recorded as Due to/Due from Other Funds. The balances of current interfund receivables and payables as of June 30, 2008 were:

#### **Interfund Receivables**

(Expressed in Thousands)

	Due to Other Funds									
								Other		
							S	pecial	O	ther
<b>Due from Other Funds</b>	<u>C</u>	General <u>Highway</u>		<u>ighway</u>	<u>F</u>	<u>'ederal</u>	<u>R</u>	<u>evenue</u>	<b>Governmental</b>	
General	\$	2,238	\$	-	\$	2,287	\$	-	\$	27
Highway		218		1		2,431		1		_
Federal		9,058		43		368		2,135		-
Other Special Revenue		17,495		370		634		582		-
Other Governmental		159		-		-		-		-
Employment Security		-		-		25		-		-
Non-Major Enterprise		98		47		357		4		-
Internal Service		18,677		1,948		1,941		2,023		-
Fiduciary		16,944		-		-		-		-
Total	\$	64,887	\$	2,409	\$	8,043	\$	4,745	\$	27
	No	n-Major	Iı	Internal						
<b>Due from Other Funds</b>	En	<u>terprise</u>	<u>s</u>	ervice	Fi	<u>duciary</u>		<u>Total</u>		

	Tion Tingor								
<b>Due from Other Funds</b>	<b>Enterprise</b>		<u>s</u>	Service_	<u>Fi</u>	<u>duciary</u>	<b>Total</b>		
General	\$	19,083	\$	14,038	\$	5,648	\$	43,321	
Highway		-		222		-		2,873	
Federal		-		4,435		-		16,039	
Other Special Revenue		27		351		-		19,459	
Other Governmental		-		-		-		159	
Employment Security		-		-		-		25	
Non-Major Enterprise		-		36		-		542	
Internal Service		243		21,093		15		45,940	
Fiduciary		-		-		-		16,944	
Total	\$	19,353	\$	40,175	\$	5,663	\$	145,302	

Not included in the table above are interfund loans/advances, which are not expected to be repaid within one year. Postal, Printing & Supply (an internal service fund) owes \$111 thousand to the General Fund for operating capital.

Transfers are made in accordance with statutory authority. Significant transfers are used to 1) move revenues from the fund that statute requires to collect them to the fund that statute requires to expend them, 2) move receipts restricted to debt service from the funds collecting the receipts to the funds required to pay debt service as principal and interest payments come due, 3) use unrestricted revenues collected in the General Fund to finance various

programs accounted for in other funds in accordance with budgetary authorizations, 4) move profits from the Lottery Fund, and 5) transfer accumulated surpluses from other funds to the General Fund when authorized by statute.

During fiscal year 2008, the State of Maine, in accordance with the legislatively authorized budget, recorded several non-routine, nonrecurring transfers.

The Other Special Revenue Fund transferred \$2.5 million to the unappropriated surplus of the General Fund.

The Retiree Health Insurance Fund transferred \$16.8 million to the unappropriated surplus of the General Fund, and \$3.1 million to the unappropriated surplus of the Highway Fund.

The Accident, Sickness, and Health Insurance Fund transferred \$10.4 million to the unappropriated surplus of the General Fund, and \$2.3 million to the unappropriated surplus of the Highway Fund.

Interfund transfers for the year ended June 30, 2008, consisted of the following:

#### **Interfund Transfers**

(Expressed in Thousands)

Transferred From

		Transferred From									
								Other			
							5	Special	Other		
Transferred To	9	<u>General</u>		<u>lighway</u>	<u>F</u>	ede ral	R	<u>Revenue</u>	Governmental		
C1	¢.		e		e.	2010	¢.	10.014	¢.		
General	\$	-	\$	-	\$	2,818	\$	19,914	\$	-	
Highway		1,958		-		-		524		-	
Federal		63		-		-		25,220		-	
Other Special Revenue		149,473		-		12,500		-		5,780	
Other Governmental Funds		-		-		-		1,391		-	
Employment Security		-		-		-		-		-	
Non-Major Enterprise		569		3,995		-		-		-	
Internal Service		750		-		166		-		-	
Fiduciary		-		-		-		574		-	
Total	\$	152,813	\$	3,995	\$	15,484	\$	47,623	\$	5,780	

	err		

	E mj	ployment	No	on-Major	I	nternal				
Transferred To	<u>Security</u>		Enter prise		<u>Service</u>		<u>Fiduciary</u>		<u>Total</u>	
Company	\$	_	S	49,518	\$	27,890	\$	952	\$	101,092
General	Ψ	_	Ψ	77,510	Φ	27,090	Ψ	932	Ψ	101,092
Highway		-		-		5,680		-		8,162
Federal		2,912		-		-		-		28,195
Other Special Revenue		-		4,980		-		581		173,314
Other Governmental Funds		-		-		-		-		1,391
Employment Security		-		-		-		-		-
Non-Major Enterprise		-		-		-		-		4,564
Internal Service		-		-		-		-		916
Fiduciary		-		-		-		-		574
Total	\$	2,912	\$	54,498	\$	33,570	\$	1,533	\$	318,208

#### **NOTE 8 - CAPITAL ASSETS**

The following schedule details changes in capital assets for the governmental activities and business-type activities of the primary government for the fiscal year ended June 30, 2008:

### Primary Government – Capital Assets (Expressed in Thousands)

	Beginning Balance		Increases and Other Additions		Decreases and Other Deletions		Ending Balance	
Governmental Activities:								
Capital assets not being depreciated:								
Land	\$	424,331	\$	11,391	\$	1,492	\$	434,230
Construction in progress		10,230		24,055		10,110		24,175
Infrastructure		3,023,973		154,693		-		3,178,666
Total capital assets not being depreciated		3,458,534		190,139		11,602		3,637,071
Capital assets being depreciated:								
Buildings		560,307		3,990		115		564,182
Equipment		248,129		20,193		17,494		250,828
Improvements other than buildings		18,246		1,295		-		19,541
Total capital assets being depreciated		826,682		25,478		17,609		834,551
Less accumulated depreciation for:								
Buildings		183,908		17,243		350		200,801
Equipment		158,140		20,457		13,345		165,252
Improvements other than buildings		8,997		1,155		_		10,152
Total accumulated depreciation	351,04		38,855		13,695		376,205	
Total capital assets being depreciated, net		475,637		(13,377)		3,914		458,346
Governmental Activities Capital Assets, net	\$	3,934,171	\$	176,762	\$	15,516	\$	4,095,417
	Beg	inning					]	Ending
		lance	Net Additions		<b>Net Deletions</b>		Balance	
Business-Type Activities:								
Capital assets not being depreciated:								
Land	\$	38,417	\$	4,928	\$	-	\$	43,345
Construction in progress		3,613		6,755		-		10,368
Total capital assets not being depreciated		42,030		11,683		-		53,713
Capital assets being depreciated:								
Buildings		9,769		-		270		9,499
Equipment		43,385		1,669		860		44,194
Improvements other than buildings		61,218		1,389				62,607
Total capital assets being depreciated		114,372		3,058		1,130		116,300
Less accumulated depreciation		66,041		9,049		982		74,108
Total capital assets being depreciated, net		48,331		(5,991)		148		42,192
Business-Type Activities Capital Assets, net	\$	90,361	\$	5,692	\$	148	\$	95,905

During the fiscal year, depreciation expense was charged to the following functions in the governmental activities column of the Statement of Activities for the primary government:

#### **Governmental Activities – Depreciation Expense**

(Expressed in Thousands)

	An	<u>10unt</u>
Governmental Activities:		
Arts, Heritage and Cultural Enrichment	\$	27
Business Licensing and Regulation		459
Economic Development and Workforce Training		1,475
Education		310
Governmental Support and Operations		6,334
Health and Human Services		5,791
Justice and Protection		12,360
Natural Resources Development and Protection		4,202
Transportation Safety and Development		7,241
Total Depreciation Expense – Governmental Activities	\$	38,199

#### NOTE 9 - MAINE PUBLIC EMPLOYEES RETIREMENT SYSTEM

#### PLAN DESCRIPTIONS

The Maine Public Employees Retirement System, formerly named the Maine State Retirement System, (the System), is a component unit of the State of Maine. For financial reporting purposes, the System administers an agent, multiple-employer, defined benefit public employee retirement system established and administered under the Title 5 MRSA C. 421, 423, and 425. The System provides pension, disability, and death benefits to its members, which includes employees of the State, public school employees (defined by Maine law as teachers and for whom the State is the employer for retirement contribution and benefit purposes, or SETP) and employees of 272 local municipalities and other public entities (Participating Local Districts, or PLDs) in Maine, each of which contracts for participation in the System under provisions of the relevant statutes. The System issues a publicly available comprehensive annual financial report that includes financial statements and required supplementary information (RSI) for the plan. The June 30, 2008 report may be obtained from the Maine Public Employees Retirement System, 46 State House Station, Augusta, ME 04333.

The Maine Public Employees Retirement System management's interpretation of the State of Maine statutes is that all assets accumulated for the payment of benefits may legally be used to pay benefits, including refunds of member contributions, to any plan members or beneficiaries. The System is therefore regarded as administering an agent, multiple-employer plan for financial reporting purposes. The statements include \$2.1 billion of assets related to the PLD's. The Attorney General's Office does not concur that these assets are available for payment of State benefits.

The total funds managed by the System are constitutionally restricted and held in trust for the payment of pension and related benefits to its members. The System's Board of Trustees, in its fiduciary capacity, establishes the System's investment policies and their overall implementation. The System maintains separate reserves and accounts for each participating entity and performs separate actuarial valuations for each participating entity's respective plan.

The System administers three defined contribution plans for employees of PLD's that elect to participate. At June 30, 2008, there were 43 employers participating in these plans. The 429 participants individually direct the \$7.4 million in assets covered by the plans.

The System also provides group life insurance under a plan administered by a third party insurance company and invests long-term assets for the Retiree Health Insurance Post-Employment Benefits Investment Trust Fund. Note 10 provides for further disclosure.

#### **BASIS OF ACCOUNTING**

The System's financial statements are prepared on the accrual basis of accounting. Pension contributions are recognized as additions in the period when they become due pursuant to formal commitments or statutory or contractual requirements. Investment income is recognized when earned. Contributions to defined contribution plans are recognized in the period they are contributed. Pension benefits and contributions and premium refunds are recognized as deductions when due and payable in accordance with Statutes. Benefits payable incurred but not reported are reflected as other liabilities. Distributions from defined contribution plans are recognized in the period the disbursement is made.

#### **INVESTMENTS**

Investments are reported at fair value. Investments that do not have an established market are reported at estimated fair value. Fair value of shares in managed investment pools is based on unit values reported by the funds. The fair value of other investments, including real estate holdings and mortgage participation agreements, are based on third-party appraisals and valuations provided by the sponsor of the agreement. Investment purchases and sales are recorded as of their trade date. Proceeds related to securities sold not yet purchased are carried as a liability and adjusted to the fair value of the securities.

#### **CONTRIBUTION INFORMATION**

Membership in each defined benefit plan consisted of the following at June 30, 2008:

	State	
	Employees and	Consolidated
	Teachers Plan	Plan for PLD
Active vested and nonvested members	41,790	9,612
Terminated vested participants	7,098	1,095
Retirees and benefit recipients	26,991	7,191
Total	75,879	17,898
Number of participating employers/sponsors	1	272

Contributions from members and employers and earnings from investments fund retirement benefits. Employer contributions and investment earnings fund disability and death benefits. Member and employer contributions are a percentage of applicable member compensation. Member contribution rates are defined by law and depend on the terms of the plan under which a member is covered. Employer contribution rates are determined by biennial actuarial valuations.

Upon termination of membership, members' accumulated employee contributions are refundable with interest, credited in accordance with statute. Withdrawal of accumulated contributions results in forfeiture of all benefits and membership rights. The annual rate of interest credited to terminated members' accounts is set by the System's Board of Trustees and is currently 6 percent.

DI DI.

#### STATE EMPLOYEES AND TEACHERS PENSION PLAN SPECIFICS

The System's retirement programs provide retirement benefits based on members' average final compensation and creditable service. Vesting occurs upon the earning of five years of service credit or the earning of one year of service credit immediately preceding retirement at or after normal retirement age. Normal retirement age is age 60 or 62, determined by whether the member had at least 10 years of creditable service on June 30, 1993 (effective October 1, 1999, the prior ten-year requirement was reduced to five years by legislative action). The monthly benefit is reduced by a statutorily prescribed factor for each year of age that a member is below her/his normal retirement age at retirement. The System also provides disability and survivor benefits, which are established by statute for State employee and teacher members, and by contract with other participating employers under applicable statutory provisions.

#### PARTICIPATING LOCAL DISTRICTS PLAN SPECIFICS

In the event that a PLD withdraws from the System, its individual employee-members can terminate membership or remain contributing members. The PLD remains liable for contributions sufficient to fund benefits for its already retired former employee-members; for its terminated vested members; and for those active employees, whether or not vested, who remain contributing System members.

#### SPECIAL FUNDING SITUATION – TEACHERS DEFINED BENEFIT PENSION PLAN

The State is legally responsible for contributions to the Teacher Group that covers retirees of other governmental entities. The State is the sole "employer" contributor for the teachers; therefore, is acting as the employer.

#### FUNDED STATUS AND FUNDING PROGRESS - DEFINED BENEFIT PENSION PLANS

The funded status of each plan as of June 30, 2008, the most recent biennial actuarial valuation date, is as follows:

	(a)	(b)	(b-a)	(a/b)	(c)	(b-a)/c)
Plans	Actuarial Value of	Actuarial Accrued				UAAL (as a
	Assets	Liability (AAL) – Entry Age	Unfunded AAL		Annual Covered	percentage of covered
		Zinti ji rige	(UAAL)	<b>Funded Ratio</b>	Payroll	payroll)
SETP	8,691,075,704	11,721,271,968	3,030,196,264	74.1%	1,628,421,362	186.1%
PLD's	2,201,652,592	1,953,629,020	(248,023,572)	112.7%	362,783,243	-68.4%

The schedules of funding progress, presented as required supplementary information (RSI) following the notes to the financial statements, present multi-year trend information about whether the actuarial values of plan assets are increasing or decreasing over time relative to the AALs for benefits. Additional information as of the latest actuarial valuation date follows:

CETD

	SETP	PLD's
Valuation date	June 30, 2008	June 30, 2008
Actuarial cost method	Entry age	Entry age
Amortization method	Level percent	Level percent
	closed	open
Remaining amortization period	20 1	15
Asset valuation method	3-Year smoothed	3-Year smoothed
	market	market
Actuarial assumptions:		
Investment rate of return	7.75%	7.75%
Projected salary increases	4.75% - 10.00%	4.50% - 9.00%
Includes inflation at	4.50%	4.50%
Cost of living adjustments	3.75%	3.75%
Most recent review of plan		
experience:	2006	2006
Plan changes from last valuation	none	none

<sup>&</sup>lt;sup>1</sup> The System amortizes the unfunded liability of the State and teacher plan over a closed period that cannot be longer than 31 years from July 1, 1997 but may be, and at certain times has been, shorter than that period. In 2000, the amortization period was reduced to a 19-year period from June 30, 2000. In 2004, the Legislature relengthened the period to 25 years, the full extent of the then-remaining Constitutional years for the 2004-2005 biennium, and reshortened the period effective July 1, 2005 to the 13

years that will then remain in the earlier shortened period. In 2005, the State repealed the "sunset" provision, with the result that the period for reduction of these unfunded actuarial liabilities continues to the full extent permitted by the State constitution, or June 30, 2028. The contribution rate in effect for 2008 was determined by the 2006 valuation, as revised, and reflects the relengthened amortization period. The unfunded actuarial accrual liability of the judicial plan is amortized over a period of which 9 years remained at June 30, 2008.

#### CONTRIBUTION RATES – DEFINED BENEFIT PENSION PLANS

The Maine Constitution, Maine Statutes and the System's funding policy provide for periodic employer contributions at actuarially determined rates that, based upon certain assumptions, are expressed as percentages of annual covered payroll and are sufficient to accumulate adequate assets to pay benefits when due.

In order to reduce any unfunded pension liability for State employees and teachers under Title 5 MRSA § 1536, the State is required to remit 20 percent of its General Fund unappropriated surplus to the System at year-end. For fiscal 2008, no General Fund unappropriated surplus existed.

Significant actuarial assumptions used to compute the contribution requirements are the same as those used to compute the standardized measure of the pension obligation.

The actuarially determined contribution rates in effect for 2008 for participating entities:

State		
Employees	1	7.65-8.65%
Employer	1	15.01-47.07%
<u>Teachers</u>		
Employees		7.65%
Employer		17.23%
Participating Loca	al Entities	
Employees	1	3.0-8.0%
Employer	1	1.5-6.5%

<sup>&</sup>lt;sup>1</sup> Contribution rates vary depending on specific terms of plan benefits for certain classes of employees and/or, in the case of participating local districts (PLDs), on benefit plan options selected by a particular participating local entity. Withdrawn entities' contributions are set in dollar amounts, not as rates.

#### ANNUAL PENSION COST AND NET PENSION OBLIGATION

The State is one of several employers whose employees are System members. The State's net pension obligation shown at the end of the year includes the pension liability related to its employees. It does not include the pension liability related to PLD's. The State's annual pension cost and net pension obligation to the System for the current year were:

#### **Net Pension Obligation**

(Expressed in Thousands)

Annual required contribution	\$ 305,361
Interest on net pension obligation	1,429
Adjustment to annual required contribution	(1,165)
Annual pension cost	305,625
Contributions made	 305,361
Increase (decrease) in net pension obligation	264
Net pension obligation beginning of year	 18,444
Net pension obligation end of year	\$ 18,708

#### **Analysis of Funding Progress**

(Expressed in Thousands)

	Annual		Net
	Pension	Percentage	Pension
<b>Year</b>	Cost	Covered	<b>Obligation</b>
2008	305,625	99.91%	18,708
2007	303,470	99.87%	18,444
2006	287,253	105.63%	18,050

Employer contributions met actuarially determined contribution requirements.

#### COMPONENT UNIT PARTICIPANTS

The Maine Municipal Bond Bank, Maine Maritime Academy, and the Maine Public Employees Retirement System have defined benefit pension plans. All are participating local entity participants in plans administered by the Maine Public Employees Retirement System. For financial reporting purposes, employees of the Maine Community College System, Maine Educational Center for the Deaf and Hard of Hearing, and the Northern New England Passenger Rail Authority are combined with State employees for retirement benefit purposes and are included in the pension disclosures of the State.

#### **NOTE 10 - OTHER POSTEMPLOYMENT BENEFITS**

#### STATE ADMINISTERED OR SPONSORED POST RETIREMENT HEALTHCARE PLANS

The State sponsors and contributes to three defined benefit healthcare plans: a sole employer plan for its employees, and separate agent multiple-employer plans for teachers, and county and municipal law enforcement officers and firefighters (First Responders). Each plan provides medical benefits to eligible retired employees and beneficiaries. Statute prescribes what portion of health insurance costs are funded by the State.

The State of Maine funds post retirement health care benefits for most retired State employees and legislators, as authorized by Title 5 MRSA § 285, and for a portion of the premiums for teachers, as authorized by Title 20-A MRSA § 13451. Pursuant to Title 5 MRSA § 285 most retired employees of the Maine Turnpike Authority, Maine Community College System, Maine Maritime Academy, Maine Public Employees Retirement System, and Maine Educational Center for the Deaf and Hard of Hearing are eligible to participate in the health plan but are not funded by the State. Specifically excluded (Title 5 MRSA § 285 1-B) are members of the Maine Municipal Association, Maine Teachers Association and employees of counties and municipalities and their instrumentalities, except as provided in subsection 11-A. Title 5 MRSA § 286-M included retired county or municipal law enforcement officer and municipal firefighters, as defined in subsection 286-M, who participate in an employer-sponsored retirement plan and, prior to July 1, 2007 were enrolled in a self-insured health benefits plan offered by the employing county or municipality.

The State pays 100 percent of post retirement health insurance premiums for state employee retirees who were first employed on or before July 1, 1991. A pro rata portion, ranging from zero percent for retirees with less than five years participation to 100 percent for retirees with ten or more years of participation, is paid for eligible individuals first employed after July 1, 1991. Per Title 5 MRSA § 285 paragraphs 2 and 3, coverage depends upon terms and conditions contained in collective bargaining agreements with the State Health Commission. Retirees who are not eligible for Medicare retain coverage in the same group health plan as active employees. Retirees must pay for Medicare Part B coverage to be eligible to participate in the State-funded Companion Plan. Coverage for retirees ineligible for Medicare includes basic hospitalization; supplemental major medical and prescription drugs; and costs for treatment of mental health, alcoholism, and substance abuse.

Effective January 1, 2006, the State contribution to retired teacher health premiums was increased to 45 percent of the retiree-only premium. The rate is based on a single rate for single and employee plus children coverage, or 50 percent of the two party rate for two party and family coverage.

For State employees and Teachers, other options exist. Part-time employees are eligible for prorated benefits with retirees who worked 50 percent or more of full-time hours receiving 100 percent of the benefit. Surviving spouses and dependents may continue in the plan and pay 100 percent of the premium. Retirees ineligible for a State contribution are allowed to participate and pay the retiree premium.

County and municipal law enforcement officers and municipal firefighters began coverage in Fiscal Year 2008 with the State contributing 45 percent of the retiree-only premium of their respective plans. The State's premium subsidy is based on the Title 5 MRSA § 285 paragraph 11-A C cost of the retiree's share of the individual premium for the standard plan identified and offered under the group health insurance plan in which the retiree enrolls. The State subsidy ends after the retiree is eligible for Medicare. First Responders are eligible if they retire after age 50 with 25 or more years of service and receive a retirement benefit from either the MPERS or a defined contribution plan. If retirees have fewer than 25 years of service, the normal retirement benefit must be at least 50 percent of final average compensation. Retirees must also participate in their employer's health insurance plan or other fully insured health plan for at least 5 years. Retirees can elect to participate in the plan at their retirement date. If participation is waived at that time, the retiree is ineligible to participate at a later date.

The State also administers a fourth defined benefit healthcare plan, (Ancillary Group Plan), which covers one major, and two non-major discretely presented component units and a few small commissions. Under the last plan, the State acts as the plan administrator only.

Beginning in the fiscal year ending June 30, 2008, each participating employer is required by GASB Statement 45, *Accounting and Financial Reporting by Employer for Postemployment Benefits Other Than Pensions*, to disclose additional information with regard to funding policy, the employer's annual OPEB cost and contributions made, the funded status and funding progress of the employer's individual plan, and actuarial methods and assumptions used.

#### PLAN MEMBERSHIP

Membership in the four healthcare plans administered by the State is as follows:

	State Employees	Teachers	First Responders	Ancillary Groups
Actives	14,654	27,180	934	1,452
Retirees	8,772	9,201	45	239
Total	23,426	36,381	979	1,691
Number of employers	1			3
Contributing entities		1	1	3

#### STATE EMPLOYEES PLAN FUNDING POLICY

Title 5 MRSA § 286-B authorizes an Irrevocable Trust Fund for Other Post-employment Benefits to meet the State's unfunded liability obligations for retiree health benefits for eligible participants who are the beneficiaries of the irrevocable trust fund. Annually, beginning with the fiscal year starting July 1, 2009, the Legislature shall appropriate funds to meet the State's obligations under any group health plan, policy or contract purchased by the State Employee Health Commission. Unfunded liabilities may not be created except those resulting from experience losses. Unfunded liability resulting from experience losses must be retired over a period not to exceed 10 years. The unfunded liability for retiree health benefits for eligible participants must be retired in 30 years or less from July 1, 2009.

Public Law 2007, Chapter 240, amended Title 5 Chapter 421 by establishing the Irrevocable Trust for Other Post-employment Benefits. MPERS holds and invests long-term funds in the irrevocable trust fund. Its fiduciary responsibilities include setting investment policy in order to fund the plan in accordance with a projected disbursement schedule that does not begin before the year 2027.

#### TEACHERS PLAN AND FIRST RESPONDERS PLAN FUNDING

A special funding situation exists for these plans. The State is statutorily responsible for contributions to the Teachers Plan and the First Responders Plan that cover the retirees of other governmental entities. The State is the sole contributing entity for Teachers and the primary contributing entity for the First Responders, therefore, making the contribution on behalf of the employing jurisdictions at a 45 percent level for the current portion of the health plan costs and are not included in the Trust.

No implied subsidy is calculated for either plan. The State does not pay for any of the costs of active employees. The State limited its contribution to 45 percent of the retiree-only premium.

#### ANCILLARY GROUP PLAN

The following plan, administered by the State is financially independent and is not included in the State Retiree Health Internal Service Fund. This multiple-employer agent postemployment benefit plan covers 239 retirees of three component units: Maine Community College System, Maine School for the Deaf and Hard of Hearing and the Northern New England Passenger Rail Authority. The plan also covers 21 retirees of five small councils and commissions. All active employees participate in the State Employee Group Health Insurance Plan. All eligible retired employees who elect coverage are included in this plan. The State Employee Health Commission establishes premiums annually.

#### ANNUAL OPEB COST

Contribution requirements are set forth in statute. The annual other post-employment benefit (OPEB) cost (expense) for each plan is calculated based on the annual required contribution of the employer (ARC), an amount actuarially determined in accordance with the parameters of GASB Statement 45. The ARC represents a level of funding that, if paid on an ongoing basis, is projected to cover normal cost each year and to amortize any unfunded actuarial liabilities (or funding excess) over a period not to exceed thirty years. The State's annual OPEB cost for the current year and the related information for each plan are as follows:

#### (Expressed in Thousands)

Too ah and Finet Doom and and

	State	Employees	1	eacners	FIrst R	esponders
Annual required contribution	\$	111,000	\$	46,000	\$	1,045
Contributions made		166,388		17,657		-
Increase (decrease) in net healthcare obligation		(55,388)		28,343		1,045
Net healthcare obligation beginning of year				-		-
Net healthcare (asset) end of year	\$	(55,388)				
Net healthcare obligation end of year			\$	28,343	\$	1,045

The annual OPEB cost for the current year, the percentage of annual OPEB cost contributed to the plan, and the net OPEB (asset) obligation for each plan are as follows:

#### **Analysis of Funding Progress - 2008**

(Expressed in Thousands)

	Annual	Percentage	Net	Net
	OPEB	of OPEB Cost	OPEB	OPEB
<u>Plan</u>	Cost	Contributed	<u>Asset</u>	<b>Obligation</b>
State Employees	111,000	149.90%	55,388	
Teachers	46,000	38.38%		28,343
First Responders	1,045	0.00%		1,045

Initial year of prospective implementation.

#### FUNDED STATUS AND FUNDING PROGRESS

The funded status of the plans as of June 30, 2008 was as follows:

	(Expressed in Millions)			ons)	(in 000's)	
	State	<u>Employees</u>	<u>T</u>	eachers	First	Responders
Actuarial accrued liability (AAL) (a) Actuarial value of plan assets (b) Unfunded actuarial accrued liability (funding	\$	1,242 98	\$	1,044	\$	19,806
excess) (UAAL) (a)-(b)	\$	1,144	\$	1,044	\$	19,806
Funded ratio (b)/(a)		7.89%		0.00%		0.00%
Covered payroll (c)	\$	568	\$	1,160	\$	51,021
UAAL (as a percentage of covered payroll)						
([(a)-(b)]/(c)		201.41%		90.00%		38.82%

Actuarial valuations involve estimates of the value of reported amounts and assumptions about the probability of events far into the future, and that actuarially determined amounts are subject to continual revision as actual results are compared to past expectations and new estimates are made about the future. The required schedule of funding progress presented as required supplementary information presents multiyear trend information about whether the actuarial value of plan assets is increasing or decreasing over time relative to the actuarial accrued liability for benefits.

#### ACTUARIAL METHODS AND ASSUMPTIONS

Projection of benefits are based on the terms of the substantive plan at the time of each valuation and include types of benefits in force at the valuation date and the pattern of sharing of costs between the employer and plan members to that point. Actuarial calculations reflect a long-term perspective and employ methods and assumptions that are designed to reduce short-term volatility in actuarial accrued liabilities and the actuarial value of assets. Significant methods and assumptions were as follows:

	State Employees	Teachers	First Responders
Valuation date Actuarial cost method Amortization method	June 30, 2008 Entry age normal Level percent closed	June 30, 2008 Entry age normal Level percent closed	6/30/2007 rollforward to 6/30/2008 Entry age normal Level percent closed
Remaining amortization period - UAAL	29	29	29
Plan changes - closed 20 year period	n/a	n/a	<sup>1</sup> n/a
(Gains) /losses	n/a	n/a	1 rolling 15 year period
Asset valuation method	market	n/a	n/a
Actuarial assumptions:			
Investment rate of return	4.50% initial 7.50% ultimate	4.50%	4.50%
Projected salary increases	4.75%	4.75%	3.75%
Inflation rate	3.75%	3.75%	3.75%
Healthcare inflation rate	initial 9% ultimate 4.5%	initial 9% ultimate 5%	4.50%

<sup>&</sup>lt;sup>1</sup> For the State and Teachers, the UAAL is amortized as a level percent of payroll over a 30-year period because the ARC calculated using separate amortization periods resulted in an equivalent single amortization period greater than the maximum 30-year period.

#### SUMMARY OF SIGNIFICANT ACCOUNTING POLICIES

The State's fiduciary financial statements are prepared on the accrual basis of accounting. Premiums are recognized when due and benefits are paid when incurred using the accrual basis of accounting. Premium refunds reduce premium revenue and claims recoveries reduce claims expense. Investment income is recognized when earned.

#### CONTRIBUTIONS AND RESERVES

The State Employees Health Insurance Committee establishes contributions to the plan by member employers and employees annually. Both active and retired members pay the same premium rate. Claims liabilities of the plan are periodically computed using statistical techniques to establish premium rates. Administrative costs of the plan are allocated to plan participants.

#### **INVESTMENTS**

Investments are reported at fair value. Investments that do not have an established market are reported at estimated fair value. Fair value of shares in managed investment pools is based on unit values reported by the funds. The fair value of other investments, including real estate holdings and mortgage participation agreements, are based on third-party appraisals and valuations provided by the sponsor of the agreement. Investment purchases and sales are recorded as of their trade date. Proceeds related to securities sold not yet purchased are carried as a liability and adjusted to the fair value of the securities.

#### POST RETIREMENT GROUP LIFE INSURANCE BENEFIT PLAN

The Maine Public Employees Retirement System, (the System), is a component unit of the State of Maine. For financial reporting purposes, the System administers an agent, multiple-employer, defined benefit Group Life Insurance Plan (GLIP) administered by a third party insurance company in accordance with Title 5 MRSA C. 423 and 425. Members include employees of the State, public school employees (defined by Maine law as teachers and for whom the State acts like the employer for retirement contribution and benefit purposes), members of the Judiciary and the Legislature, that are eligible for membership in the System. Group life insurance benefits are also provided to employees of 431 local municipalities and other public entities (Participating Local Districts, or PLDs) in Maine, that elect to participate under provisions of the relevant statutes. The System issues a publicly available comprehensive annual financial report that includes financial statements and required supplementary information (RSI) for the plan. The June 30, 2008 report may be obtained from the Maine Public Employees Retirement System, 46 State House Station, Augusta, ME 04333.

The Plan provides Basic group life insurance benefits, during retirement, to retirees who participated in the group life insurance plan prior to retirement for a minimum of 10 years. The 10 year participation requirement does not apply to recipients of disability retirement benefits. The level of coverage in retirement is initially set to an amount equal to the retiree's average final compensation. The initial amount of Basic group life insurance benefit is then subsequently reduced at the rate of 15% per year to the greater of 40% of the initial amount or \$2,500.

Group life insurance funds managed by the System are constitutionally restricted and held in trust for the payment of benefits to participants or their beneficiaries. The System's Board of Trustees, in its fiduciary capacity, establishes the System's investment policies and their overall implementation. The System maintains separate reserves and accounts for each participating entity and performs a single actuarial valuation that provides separate data for each participating entity.

#### BASIS OF ACCOUNTING

The System's financial statements are prepared on the accrual basis of accounting. Premiums paid, by or on behalf of those covered, are set and collected by the System. The insurance company makes benefit payments. The System remits payments to the insurance company for premiums collected plus additional payments representing administrative fees.

Group life insurance premiums are recognized as additions in the period when they become due. Investment income is recognized when earned. Employer contributions are recognized when due and the employer has made a formal commitment to provide the contributions. Group life insurance benefits and premium refunds are recognized as deductions when due and payable in accordance with Statutes. In addition, an estimate is made for group life insurance death benefits incurred before year end but not reported to the System until after year end. Group life insurance death benefits incurred but not reported are reflected as other liabilities.

#### **INVESTMENTS**

Investments are reported at fair value. Investments that do not have an established market are reported at estimated fair value. Fair value of shares in managed investment pools is based on unit values reported by the funds. The fair value of other investments, including real estate holdings and mortgage participation agreements, are based on third-party appraisals and valuations provided by the sponsor of the agreement. Investment purchases and sales are recorded as of their trade date. Proceeds related to securities sold not yet purchased are carried as a liability and adjusted to the fair value of the securities.

#### FUNDING POLICY

Premium rates are those determined by the System's Board of Trustees to be actuarially sufficient to pay anticipated claims and cover administrative costs. For State employee, legislative and judicial classes, the premiums for retiree life insurance coverage are factored into the premiums paid for Basic coverage while participants are active members. The State remits premiums at a single rate that supports basic coverage for active and retired State employees. This rate is \$.56 per month for every \$1,000 of coverage. Premiums for retiree life

insurance coverage for retired teachers are paid by the State based on a rate of \$.33 per \$1,000 of coverage per month during the post-employment retired period.

#### ANNUAL OPEB COST

The State's OPEB cost, percentage of annual OPEB cost contributed to the plan, and the net OPEB obligation for the first year of implementation is as follows:

#### **Analysis of Funding Progress - 2008**

(Expressed in Thousands)

	Annual		Net	Percentage
	OPEB	<b>Employer</b>	OPEB	of OPEB Cost
Fiscal Year Ended	Cost	Contribution	<b>Obligation</b>	Contributed
June 30, 2008	5,500	23	5,477	0.42%

#### FUNDED STATUS AND FUNDING PROGRESS

The funded status of the plan as of June 30, 2008 was as follows:

		(1	Expressed in Tho	usands)			
		(a)	(b)	(b-a)	(a/b)	(c)	(b-a)/c)
Plan	Actuarial Valuation Date	Actuarial Value of Assets	Actuarial Accrued Liability (AAL)	Unfunded AAL (UAAL)	Funded Ratio	Annual Covered Payroll	UAAL (as a percentage of covered payroll)
	June 30, 2008	21,100	64,900	43,800	32.51%	601,100	7.29%
State Employees	June 30, 2007	20,800	65,200	44,400	31.90%	521,200	8.52%
	June 30, 2008	19,900	52,100	32,200	38.20%	591,100	5.45%
Teachers	June 30, 2007	19,100	54,100	35,000	35.30%	559,100	6.26%

Actuarial valuations involve estimates of the value of reported amounts and assumptions about the probability of events far into the future, and that actuarially determined amounts are subject to continual revision as actual results are compared to past expectations and new estimates are made about the future. The required schedule of funding progress presented as required supplementary information presents multiyear trend information about whether the actuarial value of plan assets is increasing or decreasing over time relative to the actuarial accrued liability for benefits.

#### ACTUARIAL METHODS AND ASSUMPTIONS

Projection of benefits are based on the terms of the substantive plan at the time of each valuation and include types of benefits in force at the valuation date and the pattern of sharing of costs between the employer and plan members to that point. Actuarial calculations reflect a long-term perspective and employ methods and assumptions that are designed to reduce short-term volatility in actuarial accrued liabilities and the actuarial value of assets.

Significant methods and assumptions were as follows:

Valuation date	June 30, 2008
Actuarial cost method	Entry age normal
Amortization method	Level percent
	open
Asset valuation method	3-Year smoothed
	market
Actuarial assumptions:	
Investment rate of return	7.75%
Projected salary increases	4.75% - 10.00%
Cost of living increases in life benefits	N/A
Participation percent for future retirees	100.00%
Form of benefit payment	lump sum

#### **NOTE 11 - LONG-TERM OBLIGATIONS**

#### PRIMARY GOVERNMENT

The State records its liability for general obligation bonds in the Governmental Activities column on the Statement of Net Assets. Other long-term obligations recognized by the State include: revenue bonds issued by the Maine Governmental Facilities Authority, a blended component unit; obligations under Certificates of Participation and other financing arrangements; pledged future revenues for repayment of bonds issued by the MMBB on behalf of the Maine Department of Transportation; compensated employee absences; and the State's net pension obligation.

#### **GENERAL OBLIGATION BONDS**

Programs for which the State issues general obligation bonds include: adaptive equipment loan programs; environmental cleanup and protection; highway and transportation related projects; agricultural and small business job creation; and acquisition, construction, and renovation of major capital facilities including State parks and historic sites. General obligation bonds are secured by the full faith and credit of the State. Debt service requirements are provided by legislative appropriation from the State's general tax revenues and are repaid in annual installments beginning not more than one year after issuance.

Changes in general obligation bonds of the primary government during fiscal year 2008 were:

#### **Primary Government - Changes in General Obligation Bonds** (Expressed in Thousands)

	Balance			Balance	<b>Due Within</b>
	<b>July 1, 2007</b>	<b>Additions</b>	Retirements	June 30, 2008	One Year
General Obligation Debt:					
General Fund	\$398,280	\$46,525	\$66,230	\$378,575	\$65,685
Special Revenue Fund	50,460	57,550	10,750	97,260	13,505
Self Liquidating	20		20		
Total	\$448,760	\$104,075	\$77,000	\$475,835	\$79,190

Debt service requirements (principal and interest) for all outstanding general obligation bonds of the primary government, from June 30, 2008 until maturity, are summarized in the following table:

#### **Future Debt Service on General Obligation Bonds**

(Expressed in Thousands)

Fiscal <u>Year</u>	<u>Principal</u>	<u>Interest</u>	<u>Total</u>
2009	\$ 79,190	\$ 19,027	\$ 98,217
2010	73,390	15,784	89,174
2011	68,030	12,687	80,717
2012	64,005	10,072	74,077
2013	61,245	7,631	68,876
2014-2018	129,975	12,679	142,654
Total	\$ 475,835	\$ 77,880	\$ 553,715

General fund, special revenue and other general obligation bonds issued and outstanding at June 30, 2008 are as follows:

#### **Primary Government – General Obligation Bonds Outstanding**

(Expressed in Thousands)

					Fiscal Year		
	Amo	unts	Outst	anding	Maturities First	Last	Interest
	Issue	d	June	30, 2008	Year	Year	Rates
General Fund:							
Series 1999	\$	54,385	\$	3,875	2000	2009	4.20% - 6.75%
Series 2000		66,290		11,210	2000	2010	4.875% - 7.75%
Series 2001		22,050		6,315	2002	2011	4.00% - 6.08%
Series 2002		27,610		11,040	2003	2012	3.00% - 5.75%
Series 2003		97,080		48,525	2003	2013	1.50% - 5.00%
Series 2004		117,275		71,700	2005	2014	2.00% - 5.27%
Series 2005		137,525		106,905	2006	2015	2.00% - 5.27%
Series 2006		52,390		41,905	2007	2016	4.00% - 5.51%
Series 2007		33,975		30,575	2008	2017	4.00% - 5.50%
Series 2008		46,525		46,525	2009	2018	3.00% - 5.13%
Total General Fund			\$	378,575			
Special Revenue Fund:							
Series 1999	\$	16,900	\$	1,690	2000	2009	4.00% - 5.50%
Series 2001		19,225		5,760	2002	2011	4.00% - 5.00%
Series 2004		13,000		7,960	2005	2014	2.00% - 4.00%
Series 2007		27,000		24,300	2008	2017	4.00% - 5.50%
Series 2008		57,550		57,550	2009	2018	3.00% - 5.13%
Total Special Revenue			\$	97,260			

#### **AUTHORIZED UNISSUED BONDS**

Any bonds not issued within five years of the date of ratification may not be issued after that date. Within two years after expiration of the five-year period, the Legislature may extend, by a majority vote, the five-year period for an additional five years or may deauthorize the bonds. If the Legislature fails to take action within those two years, the bond issue shall be considered to be deauthorized and no further bonds may be issued. At June 30, 2008, general obligations bonds authorized and unissued totaled \$191.8 million.

#### REVENUE BONDS OF THE MAINE GOVERNMENTAL FACILITIES AUTHORITY

The State included \$208.6 million in other financing arrangements to reflect revenue bonds issued by the Maine Governmental Facilities Authority (MGFA), a blended component unit. Payment of the bonds is subject to, and dependent upon, biennial appropriations being made by the State Legislature. Debt issued by MGFA is not debt of the State or any political subdivision within the State. The State is not obligated for such debt, nor is the full faith and credit of the State pledged for such debt. MGFA may not issue securities in excess of \$263.5 million outstanding, at any one time, except for the issuance of certain revenue refunding securities.

During the fiscal year ended June 30, 2008, MGFA issued the Series 2008 Bonds, which totaled \$40.6 million at an interest rate between 4 percent and 5 percent. At June 30, 2008, there were approximately \$71.9 million of MGFA in-substance defeased bonds outstanding.

#### CERTIFICATES OF PARTICIPATION AND OTHER FINANCING ARRANGEMENTS

The State uses financing companies, Certificates of Participation (COP's), and lease/purchase agreements to finance construction of certain State buildings, to purchase or generate software, and to purchase equipment and vehicles, including school buses. COP's are issued through a trustee, and the State is responsible for payments to the trustee that approximate the interest and principal payments made to the certificate holders. The State and school districts maintain custody and use of the assets; however, the trustee holds a lien as security until such time as the certificates are fully paid.

Neither COP's nor the other financing arrangements constitute a legal debt, liability, or contractual obligation in excess of amounts appropriated. The State's obligation to make minimum payments or any other obligation under agreements is subject to, and dependent upon, appropriations being made by the Legislature. The Legislature has no obligation to appropriate the money for future minimum payments or other obligations under any agreement.

#### SHORT TERM OBLIGATIONS

The State of Maine issued and retired \$87.6 million in Bond Anticipation Notes during fiscal year 2008. Short term obligations are used to meet temporary operating cash flow needs. At June 30, 2008 there were no outstanding Tax Anticipation Notes or Bond Anticipation Notes.

#### **OTHER LONG-TERM OBLIGATIONS**

In general, expenditures and fund liabilities are not recorded in governmental funds for long-term obligations until amounts owed are "due and payable." Fund liabilities are recorded in the proprietary funds when obligations are incurred. In the Statement of Net Assets, the State has recorded long-term obligations for its compensated employee absences and net pension obligation.

Changes in other long-term obligations for governmental and business-type activities for the fiscal year ended June 30, 2008, are summarized as follows:

#### **Primary Government - Changes in Other Long-Term Obligations**

(Expressed in Thousands)

	Balance			Balance	<b>Due Within</b>
	July 1, 2007	Additions	Reductions	June 30, 2008	One Year
<b>Governmental Activities:</b>					
MGFA Revenue Bonds	\$182,605	\$40,565	\$14,610	\$208,560	\$15,625
COP's and Other Financing	79,886	17,343	22,371	74,858	30,785
Compensated Absences	41,680	3,320	366	44,634	5,294
Claims Payable	64,096	183,804	181,479	66,421	24,964
Capital Leases	41,751	3,350	7,579	37,522	6,247
Pledged Future Revenues	42,353	-	4,015	38,338	4,135
Net Pension Obligation	18,444	264	-	18,708	-
Other Post-Employment					
Benefit Obligation	-	34,865	-	34,865	-
Total Governmental Activities	\$470,815	\$283,511	\$230,420	\$523,906	\$87,050
<b>Business-Type Activities:</b>					
Compensated Absences	\$718	\$32	\$ -	\$750	\$162
Total Business-Type Activities	\$718	\$32	\$ -	\$750	\$162

Debt service requirements (principal and interest) for COP's and other financing arrangements of the primary government, from June 30, 2008 until maturity, are summarized as follows:

## Future Debt Service on MGFA Revenue Bonds, COP's and Other Financing Arrangements (Expressed in Thousands)

	<u>Go</u>	vernmental Fund	<u>ls</u>	<b>Internal Service Funds</b>					
Fiscal Year	<b>Principal</b>	<b>Interest</b>	<b>Total</b>	<b>Principal</b>	<b>Interest</b>	<b>Total</b>			
2009	\$ 10,084	\$ 1,047	\$ 11,131	\$ 36,326	\$ 10,217	\$ 46,543			
2010	9,423	572	9,995	28,579	9,463	38,042			
2011	3,572	223	3,795	23,777	8,298	32,075			
2012	1,757	94	1,851	21,302	7,358	28,660			
2013	359	34	393	20,624	6,520	27,144			
2014 - 2018	541	63	604	77,344	20,776	98,120			
2019 - 2023	-	-	-	37,870	5,848	43,718			
2024 - 2028	-	-	-	10,410	1,635	12,045			
2029 - 2033				1,450	36	1,486			
Total	\$ 25,736	\$ 2,033	\$ 27,769	\$ 257,682	\$ 70,151	\$ 327,833			

#### **CONDUIT DEBT OBLIGATIONS**

Under a General Bond Resolution adopted on June 5, 1973, Maine Health and Higher Educational Facilities Authority (MHHEFA) issues tax exempt bonds to assist in financing health care institutions and institutions for higher education. Loans to institutions made with proceeds of general resolution bonds are written for the entire amount of the bonds, including debt service reserve funds. Security for these bonds is limited to debt service reserve funds of and the loans to the specific institution for which the bond was issued. Therefore, these bonds are considered conduit debt.

#### PLEDGED FUTURE REVENUES

On December 16, 2004, the Maine Municipal Bond Bank (MMBB) issued \$48.4 million of GARVEE grant anticipation revenue bonds on behalf of the Maine Department of Transportation, to provide financing for construction of a new Waldo-Hancock bridge. Net proceeds from the bonds totaled \$49.4 million including bond premium of approximately \$900 thousand. The bonds payable bear interest rates from 2.5 percent to 5 percent, and have maturities from 2005 to 2015. Payment of principal and interest on the bonds shall be subject to appropriation each year by the Legislature in an amount sufficient to cover the principal and interest requirements of MMBB's debt for these bonds. The State's receipt of these funds is subject to continuing federal appropriations. MMBB insured payments of principal and interest with a financial guaranty insurance policy. The bonds do not constitute a debt or obligation of the State.

Total principal and interest requirements over the life of the bonds are \$60.2 million, with annual requirements of up to \$5.6 million. Federal transportation funds received by the State for the federal fiscal year preceding the issuance of the bonds totaled \$175 million. Total federal transportation funds received in federal fiscal year 2008 were \$146.5 million. Current year payments to MMBB were \$5.5 million (3.8 percent of federal transportation funds received).

#### **OBLIGATIONS UNDER CAPITAL LEASES**

The State leases various assets under noncancelable leasing arrangements. Leases that constitute rental agreements are classified as operating leases; the resulting expenditures are recognized as incurred over the lease term. Leases that are comparable to purchases are classified as capital leases.

In the government-wide and proprietary fund statements, assets and liabilities resulting from capital leases are recorded at lease inception. The principal portion of lease payments reduces the liability; the interest portion is expensed.

Most leases have cancellation clauses in the event that funding is not available. For reporting purposes, such cancellation clauses are not considered because the likelihood that they will be exercised is considered remote. Some lease agreements include renewal or purchase options. The effect of such options is reflected in the minimum lease payments only if it is considered reasonably assured that an option will be exercised. Because the accounting treatment for installment purchase agreements is similar, such agreements are reported with capital leases.

Leases that exist between the State and the Maine Governmental Facilities Authority (MGFA), a blended component unit, are not recorded as leases in this report. In their separately issued financial statements, MGFA records a lease receivable from the State. Although payables and receivables technically exist between these parties, when combined for government-wide reporting, they are eliminated. A long-term liability exists on the government-wide statements for the bonds issued by MGFA to construct the assets associated with the leases. Future payments to MGFA are, therefore, not included in the schedule of lease commitments below. At June 30, 2008 capital assets include \$68.1 million of capitalized buildings in the internal service funds, net of related accumulated depreciation of \$34.9 million.

#### **OBLIGATIONS UNDER OPERATING LEASES**

The State is obligated under certain leases, accounted for as operating leases, in the proprietary funds. Operating leases do not give rise to property rights or lease obligations, and therefore assets and liabilities related to the lease agreements are not recorded in the State's financial statements. Rental expense incurred under operating leases totaled \$2.0 million during the year.

A summary of the operating and noncancelable capital lease commitments to maturity follows:

#### Future Minimum Lease Payments Capital and Operating Leases

(Expressed in Thousands)

	Capital	Operating
Fiscal Year	Leases	<u>Leases</u>
2009	\$ 6,247	\$ 1,343
2010	5,608	809
2011	5,328	464
2012	5,090	360
2013	4,082	269
2014-2018	14,291	645
2019-2023	4,510	2
2024-2028	1,114	-
2029-2033	-	-
Total Minimum Payments	46,270	\$ 3,892
Less: Amount Representing Interest	8,748	
Present Value of Future Minimum Payments	\$ 37,522	

#### MGFA REVENUE BONDS, COP'S AND OTHER FINANCING ARRANGEMENTS

MGFA revenue bonds will be liquidated by the MGFA Internal Service Fund, from revenues received through lease agreements with various governmental funds. The liability for pledged future revenues will be liquidated from the Federal Fund. The vast majority of COP's and other financing arrangements will be liquidated by the internal service fund in which the leases are recorded; the General and Highway Funds will pay relatively small amounts.

#### **CLAIMS PAYABLE**

Claims payable that represent Medicaid claims will be paid from the General Fund and Federal Fund. Claims payable that represent workers' compensation and retiree/employee health will be liquidated by the applicable governmental and internal service funds that account for the salaries and wages of the related employees. Other claims and judgments attributable to governmental activities will be liquidated by the General Fund and related special revenue funds.

#### **COMPENSATED ABSENCES**

In the government-wide statements and proprietary fund financial statements, compensated absences are reported as liabilities as required by GASB. In the governmental fund financial statements, liabilities for compensated absences are accrued when they are considered "due and payable" and recorded in the fund only for separations or transfers that occur before year-end. The liabilities are liquidated by the funds that account for the salaries and wages of the related employees.

#### **COMPONENT UNITS**

Bonds payable of the discretely presented component units are legal obligations of the component units and are not general obligations of the State. The following table summarizes bonds outstanding for selected material balances of discretely presented component units, as reported in their separately issued financial statements, utilizing their respective fiscal year-ends:

#### **Component Unit Bonds Outstanding**

(Expressed in Thousands)

Component Unit	<b>Interest Rates</b>	<b>Amount</b>	<b>Maturity Dates</b>
Finance Authority of Maine	1.0 - 3.31%	303,938	2025 - 2037
Maine Community College System	4.0 - 5.0%	23,399	2012 - 2036
Maine Health and Higher			
Educational Facilities Authority			
debt	2.0 - 6.2%	1,452,195	1993 - 2038
conduit debt	4.5- 7.3%	49,880	1990 - 2043
Maine Municipal Bond Bank	1.0 - 10.25%	1,085,613	1991 - 2038
Maine State Housing Authority	2.35 - 6.40%	1,550,529	2008 - 2039
University of Maine System	2.0 - 5.75%	216,911	2000 - 2037

MHHEFA advance refunded various bond obligations in prior years. Proceeds were primarily used to purchase U.S. Government securities that will provide for future payment on the debt. Between July 18, 2007 and June 19, 2008, MHHEFA issued \$279.2 million Series 2007A, 2008A, 2008B and 2008C revenue bonds with either variable interest rates or an average interest rate of 4.75 percent or 4.38 percent. A portion of the \$241.7 million proceeds was used to refund \$237.0 million of outstanding bonds. At June 30, 2008, there were approximately \$97.0 million of in-substance defeased bonds remaining outstanding with respect to all advance-refunded issues within the reserve fund and taxable fund resolutions. Approximately \$160.0 million of the total \$237.0 million reserve fund bonds refunded in 2008 were immediately called. At June 30, 2008, there were approximately \$38.3 million of defeased bonds outstanding with respect to advance refunded bond issues of the general resolution. The general resolution bonds are considered conduit debt.

UMS advance refunded various bond obligations in prior years. Proceeds were primarily used to purchase U.S. Government securities that will provide for future payment on the debt. The refunding resulted in a deferred amount on refunding of \$841 thousand, of which the unamortized balance was \$120 thousand as of June 30, 2008. At June 30, 2008, \$41.2 million of advance refunded bonds remained outstanding.

In periods of declining interest rates, MMBB has refunded its bond obligations, reducing aggregate debt service. Where allowed, the bank retires outstanding bonds prior to their contractual maturity. In other cases, the proceeds of the refunding bonds were principally used to purchase U.S. Government securities that will provide for future payment on the debt. At June 30, 2008, the remaining balances of the General Tax-Exempt Fund Group insubstance defeased bonds total approximately \$154 million.

For the period ended December 31, 2007, MSHA redeemed \$251.9 million of its Mortgage Purchase Fund bonds from reserve funds, mortgage prepayments, surplus revenues and the proceeds of refunding bonds. Mortgage Purchase Fund losses of \$345 thousand were attributable to recognition of the redemption premium, bond discount and debt issuance expenses associated with the redeemed bonds.

The following table summarizes debt service requirements for outstanding bonds of the discretely presented component units:

#### **Component Units Principal Maturities**

(Expressed in Thousands)

Fiscal Year Ending	<u> F</u>	FAME	<u>I</u>	M MBB	$\mathbf{N}$	<u>ICCS</u>	]	MSHA	<u>UMS</u>	$\mathbf{M}$	HHEFA
2009	\$	54	\$	102,763	\$	-	\$	41,245	\$ 7,475	\$	40,955
2010		54		99,881		-		43,755	7,885		50,680
2011		55		97,510		-		202,927	8,325		52,925
2012		55		88,758		-		41,200	39,225		57,710
2013		56		82,776		545		45,630	7,410		62,190
2014-2018		289		323,324		3,065		217,575	36,900		305,980
2019-2023		303		199,445		3,775		273,515	35,040		301,885
2024-2028		1 14		80,390		4,790		254,035	31,550		264,780
2029-2033		69,500		7,385		6,095		259,995	30,800		204,575
2034-2038		234,500		2,545		4,352		163,295	8,865		107,750
2039-2043		-		-		-		22,560	-		2,765
2044-2048		-		-		-		-	-		-
Net unamortized premium											
or (deferred amount)		(1,042)		836		777		(15,203)	3,436		
Total Principal Payments	\$	303,938	\$	1,085,613	\$	23,399	\$	1,550,529	\$ 216,911	\$	1,452,195

#### **NOTE 12 - SELF-INSURANCE**

#### A. RISK MANAGEMENT

The State maintains several types of insurance plans and accounts for them in two funds that are combined for financial statement purposes as the Risk Management Fund. The Risk Management Division provides insurance advice and services to State governmental agencies. The State-Administered Fund offers similar services to quasi-governmental entities. Statute requires the Self-Insurance Fund to be replenished by appropriation if the fund balance drops below \$1 million. The State-Administered Fund balance has no similar provision; however, statutes prevent it from being used for any purpose other than providing insurance services.

Insurance plans offered include property, vehicle, boat and aircraft, tort, civil rights, employee bonds, police professionals, and a variety of other insurance products. All departments have elected to insure through the Risk Management Division. The Department of Transportation elected to purchase general liability insurance as of April 1, 2007; in prior fiscal years the Department of Transportation had elected not to purchase general liability insurance through the Risk Management Division.

In some cases the State purchases excess insurance to limit the State's liability for insured events. For example, coverage for property damage is \$400 million per occurrence. The State retains \$2 million of this risk per occurrence. A private insurance carrier covers the remaining risk (excess insurance). Settled claims have not exceeded insurance coverage in any of the past three fiscal years.

Coverage, risk retention, and excess insurance amounts for major types of insurance are listed below:

	Coverage	Risk Retention	Excess Insurance
Type of Insurance	Per Occurrence	Per Occurrence	Per Occurrence
Property *	\$400 million	\$ 2 million	\$400 million
Ocean Marine Boat Liability *	10 million	10 thousand	10 million
Boiler and Machinery*	150 million	2 million	150 million
General Liability Including			
<b>Employment Practices</b>	400 thousand	400 thousand	none
Police Professionals	400 thousand	400 thousand	none
Vehicular Liability	400 thousand	400 thousand	none
Bonding	500 thousand	500 thousand	none
Foster Parents	300 thousand	300 thousand	none
Inland Marine (various policies)	1 million	1 million	none

<sup>\*</sup> These lines of insurance have commercial excess insurance covering losses above the risk retention amount up to the per occurrence amount listed. All other insurance programs are wholly self-insured.

The plan funds the cost of providing claims servicing and claims payment by charging a premium to each agency based on a review of past losses and estimated losses for the current period.

All risk-financing liabilities are reported when it is probable that a loss has occurred and the amount of the loss can be reasonably estimated. Claims liabilities represent the estimated cost of claims as of March 31, 2008. This cost of claims includes case reserves, the development of known claims, and the direct administrative expenses for settling specific claims.

Claims liabilities are determined on an actuarial basis. Biennial re-evaluation occurs to take into consideration recently settled claims, the frequency of claims, and other economic and social factors. Because actual claims liabilities depend on such complex factors as inflation, changes in legal doctrines, and damage awards, the process used in computing claims liability does not necessarily result in an exact amount.

At March 31, 2008 and 2007, the present value of the claims payable for the State's self-insurance plan was estimated at \$3.5 million and \$3.2 million, respectively. The actuary calculated this based on the State's rate on investments.

#### Risk Management Fund Changes in Claims Payable (Expressed in Thousands)

	<u>2008</u>		2		<u> 2007 </u>
Liability at Beginning of Year	\$	3,190		\$	3,190
Current Year Claims and					
Changes in Estimates		1,058			683
Claims Payments		723			683
Liability at End of Year	\$	3,525		\$	3,190

As of June 30, 2008, fund assets of \$21.6 million exceeded fund liabilities of \$4.0 million by \$17.6 million. The portion of this amount that may be reserved for catastrophic losses has not been determined.

In the past, general liability insurance coverage excluded lawsuits brought by employees. Therefore, the loss history used by the actuary to project claims did not include the effects of any such lawsuits. Effective July 1,

1999, the State added \$50 thousand coverage per occurrence for the cost of defending the State in any such lawsuits. Effective July 1, 2000, the State increased coverage to include both defense and indemnification costs up to \$400 thousand. The effect of this change has been partially incorporated into the estimate used to determine claims payable as of June 30, 2008.

#### **B.** Unemployment Insurance

The State is self-insured for unemployment compensation. As a direct reimbursement employer, the State recognizes all costs for unemployment compensation as claims are paid. These costs totaled \$875.8 thousand for the fiscal year ended June 30, 2008.

#### C. WORKERS' COMPENSATION

Workers' Compensation is accounted for in an Internal Service Fund. Interfund premiums are treated as quasi-external transactions. Each State agency is charged a premium based on the number of employees to be covered plus an added amount to reduce the unfunded liability. The Legislature, Legislative Council, and Law Library employees are self-insured for workers' compensation purposes. The State assumes the full risk of all claims filed for workers' compensation.

Claims liabilities are actuarially determined based on estimates of the ultimate cost of claims, including future claim adjustment expenses that have been incurred but not reported and claims reported but not settled. Because actual claims liabilities depend on such complex factors as inflation, changes in legal doctrines, and damage awards, the process used in computing claims liability does not necessarily result in an exact amount. Claims liabilities are re-evaluated periodically to take into consideration recently settled claims, the frequency of claims, and other economic and social factors. The balance of claims liabilities as of June 30, 2008:

### Workers' Compensation Fund Changes in Claims Payable

(Expressed in Thousands)

	<u>2008</u>	<u>2007</u>
Liability at Beginning of Year	\$ 45,358	\$ 53,343
Current Year Claims and		
Changes in Estimates	9,474	474
Claims Payments	9,474	8,459
Liability at End of Year	\$ 45,358	\$ 45,358

Based on the actuarial calculation as of June 30, 2007, the State is liable for unfunded claims, and incurred but not reported claims, of approximately \$58.8 million. The discounted amount is \$45.4 million and was calculated based on a 4 percent yield on investments.

#### D. EMPLOYEE HEALTH INSURANCE

The employee health and retiree health insurance programs are accounted for in two Internal Service Funds. The State became self insured for employee and retiree health care coverage on July 1, 2003. A stop loss agreement with Anthem Blue Cross and Blue Shield provides catastrophic coverage for individual claims exceeding \$500 thousand.

The State retained an independent contractor for claims administration, utilization review, and case management services. Premiums are paid to the independent contractor based upon rates established with the technical assistance of the plan's consulting actuary.

There are two primary health plans available. HMO Choice is a point-of-service plan available to all active employees and retirees not eligible for Medicare. The Group Companion Plan is a supplement to Medicare Parts A & B and is available to Medicare eligible retirees. Total enrollment averaged approximately 40,100 covered individuals. This total includes 29,000 active employees and dependents, 4,400 pre-Medicare retirees and dependents, and 6,700 Medicare retirees and dependents.

Claims expenses are recorded when premiums are paid to the claims servicing contractor. At the end of the period, the total of these premium payments are compared with the actual claims paid and claims expense is adjusted for any overage or shortage with an offsetting receivable or liability recorded. For the period ending June 30, 2008, the State recorded a receivable of \$155 thousand for an overpayment of health care premiums.

Expenses and liabilities for incurred but not reported claims, based on an actuarial analysis of claim lag pattern, have been recorded as liabilities in the amount of \$17.4 million. Changes in the Employee Health Insurance and Retiree Health Insurance claims liability for the fiscal year ending June 30, 2008 follows (in thousands):

	Employee Fun	<u>Reti</u>	ree I Fun	<u>Health</u> d	
Liability at Beginning of Year	\$	9,946		\$	5,602
Current Year Claims and					
Changes in Estimates		118,715			54,557
Claims Payments		117,705			53,577
Liability at End of Year	\$	10,956		\$	6,582

The table above reflects actual activity of the employee health and retiree health insurance programs. In accordance with GASB Statement No. 45, certain costs reported above were reclassified for financial statement purposes. \$41.5 million in retiree healthcare costs were reclassified from the internal service fund to the OPEB Trust Fund, a fiduciary fund. Additionally, \$25 million of active employee healthcare costs was reclassified from the internal service fund to the OPEB Trust Fund to reflect age-adjusted claims.

#### **NOTE 13 – JOINT VENTURES**

Joint ventures are independently constituted entities generally created by two or more governments for a specific purpose. The State of Maine participates in two separate joint venture arrangements; the Tri-State Lotto Commission (Commission) and the Multi-State Lottery Association (MUSL).

#### **Tri-State Lotto Commission**

The Commission was established in 1985 pursuant to passage into law of the Tri-State Lotto Compact by the States of Maine, New Hampshire, and Vermont. The Commission is authorized and empowered to promulgate rules and regulations regarding the conduct of lottery games, including ticket prices, prizes, and the licensing of agents under Title 8 MRSA C. 16.

The Commission is composed of one member from each of the participating states. Each member State's commission appoints one of its members to serve on the Commission and each member holds office at the pleasure of his or her appointing authority. The Commission annually elects a chairman from among its members. The Commission designated that 50 percent of its operating revenue be aggregated in a common prize pool.

A prize award liability is established when the winning ticket number is selected. If no winning ticket is selected, the available jackpot is carried over to the following drawing. The Tri-State Lotto Compact requires that prizes not

claimed within one year from the date of the drawing be forfeited. All expired unclaimed prizes are credited to future prize pools. The Commission funds its jackpots through annuity contracts purchased from insurance companies and zero-coupon U.S. Government Treasury Strips.

A proportional share of revenues and expenses are allocated to each State based on ticket sales made by each State. Exceptions are the facility's management fee, which is based on a contracted percentage of operating revenue that varies from State to State; Daily Number expenses that are allocated to each State based on Daily Number ticket sales; and certain other miscellaneous costs that are based on actual charges generated by each State.

The Tri-State Lotto Commission financial report for fiscal year 2008, which may be obtained from the Bureau of Alcoholic Beverages and Lottery Operations, 8 State House Station, Augusta, ME 04333-0008, includes the following selected financial information:

#### **Tri-State Lotto Commission**

(Expressed in Thousands)

Current Assets	\$ 35,817
Noncurrent Assets	82,496
Total Assets	\$ 118,313
Current Liabilities	\$ 24,139
Long-term Liabilities	78,561
Total Liabilities	102,700
Designated Prize Reserves	4,096
Reserve for Unrealized Gains	11,517
Total Net Assets	15,613
Total Liabilities and Net Assets	\$ 118,313
Total Revenue	\$ 73,901
Total Expenses	49,692
Allocation to Member States	24,209
Change in Unrealized Gain on Investments Held for Resale	3,217
Change in Net Assets	\$ 3,217

#### **Multi-State Lottery Association**

The Maine State Lottery became a member of the Multi-State Lottery Association (MUSL) in July 2004. The MUSL currently has 29 member State lotteries, including the District of Columbia and the United States Virgin Islands. The MUSL is managed by a board of directors, which is comprised of the lottery directors or their designee from each of the party States, and authorized to initiate, promulgate, administer and carry out one or more lottery product offerings that will enhance the participating party lottery's revenue.

Participating lotteries sell Powerball tickets, collect all revenues, and remit prize funds to the MUSL, net of lower tier prize awards. The operating costs of the board are divided equally among all of the participating lotteries. Jackpot prizes payable in installments are satisfied through investments purchased by the MUSL. The MUSL purchases US government obligations which are held in irrevocable trusts established by the MUSL for the benefit of participating State lotteries. Each week the MUSL allocates 50 percent of sales to the prize pool. If no winning ticket is selected, the available jackpot is carried over to the following jackpot drawing.

The Multi-State Lottery Association's financial report for fiscal year 2008, which may be obtained from the Bureau of Alcoholic Beverages and Lottery Operations, 8 State House Station, Augusta, ME 04333-0008, includes the following selected information:

#### **Multi-State Lottery Association**

(Expressed in Thousands)

Cash and Cash Equivalents	\$ 100,901
Investments in US Government Securities	123,273
US Government Securities Held for Prize Annuities	651,055
Due from Party Lotteries	23,131
Other Assets	1,342
Total Assets	\$ 899,702
Amount Held for Future Prizes	\$ 204,932
Grand Prize Annuities Payable	681,867
Other Liabilities	12,628
	899,427
Net Assets, Unrestricted	275
Total Liabilities and Net Assets	\$ 899,702
Total Revenue	\$ 4,204
Total Expenses	4,126
Excess of revenue over expenses	 78
Net assets, beginning	197
Net assets, ending	\$ 275

#### **NOTE 14 - RELATED PARTY TRANSACTIONS**

#### PRIMARY GOVERNMENT

Title 20 MRSA § 11473 establishes the Maine College Savings Program Fund (the Fund), administered by the Finance Authority of Maine (FAME). The Fund holds all monies associated with the Maine College Savings Program doing business as the NextGen College Investing Plan (NextGen). NextGen is the primary program of the Fund and was established to encourage the investment of funds to be used for qualified higher education expenses at institutions of higher education. The program has been designed to comply with the requirements for treatment as a "Qualified State Tuition Program" under Section 529 of the Internal Revenue Code.

By statute, program assets are held by the Treasurer of the State of Maine. FAME and the Treasurer of the State of Maine have entered into a management agreement for the Treasurer to act as a fiduciary of the Fund. The Treasurer is responsible for investment of the Fund and determining, with the advice of the Advisory Committee on College Savings, the proper allocation of the investments of the Fund. The NextGen had approximately \$5.3 billion in net assets at June 30, 2008, which have been recorded in an Agency Fund on the financial statements of the State.

The State of Maine pays a local company as a provider for mental health and independent living services through the MaineCare program. The Executive Director of the Company also serves as House Chair of the Joint Standing Committee on Health and Human Services in the Maine Legislature. During fiscal 2008, the State paid \$14 million for these services; \$5 million from the General Fund and \$9 million from the Federal Fund. At June 30, 2008, the State owed \$705 thousand to this vendor.

The State of Maine pays a family owned company as a provider for road reconstruction through the Department of Transportation. The family includes a House Representative on the Utilities and Energy Committee. During fiscal 2008, the State paid \$7.7 million for these services; \$6.4 million from the Highway Fund, \$1.1 million from the Other Special Revenue Fund and \$.2 million from the Capital Projects Fund. At June 30, 2008, the State owed \$613 thousand to this yendor.

The State of Maine pays subsidiaries of a local business for nursing facilities medical care services for seniors. The Chief Executive Officer of the company is the spouse of a Deputy Director. During fiscal 2008, the State paid \$10.8 million for these services; \$3.9 million from the General Fund and \$6.9 million from the Federal Fund. At June 30, 2008, the State had no outstanding balance with this vendor.

The State of Maine pays a local non-profit to provide medical care, nursing facilities and MaineCare services to individuals with developmental disabilities. The Chief Executive Officer of the company is the spouse of the Commissioner of the Department of Health and Human Services. During fiscal 2008, the State paid \$4.4 million for these services; \$2.7 million from the Federal Fund and \$1.7 million from the General Fund. At June 30, 2008, the State had no outstanding balance with this vendor.

The State of Maine entered into memoranda of understanding with the Wells National Estuarine Research Reserve Management Authority, a jointly governed organization, through the Bureau of Public Lands and the Bureau of Parks and Recreation. These agreements outline each entity's responsibilities in relation to the operation of the Reserve and the management of the property included within the boundaries of the Reserve. The Authority's responsibilities are generally to manage the Reserve consistent with the Wells National Estuarine Research Reserve Management Plan dated May 1991.

#### **COMPONENT UNITS**

The State provided appropriations and grant monies to the following discretely presented component units: University of Maine System, \$231.4 million; Maine Community College System, \$57.1 million; Maine Municipal Bond Bank, \$3.4 million; Finance Authority of Maine, \$16.8 million; and Maine State Housing Authority, \$9.7 million.

FAME administers several revolving loan funds on behalf of the State of Maine. FAME recorded these funds, which total \$32.7 million at June 30, 2008, as a liability in Amounts Held Under State Revolving Loan Programs in their financial statements. The state reports the asset as a receivable in the Special Revenue Fund. During fiscal year 2008, the State expended \$4.6 million to FAME for State revolving loan funds. The State also transferred \$1 million from its Loan Insurance Reserves to FAME.

Title 20-A MRSA Chapter 419-A established the Maine State Grant Program as a fund under the jurisdiction of the Finance Authority of Maine. All grant revenues under this fund must be distributed by FAME to students who meet the eligibility requirements for a grant under this chapter. During fiscal year 2007, the NextGen College Savings grant funds and the Maine State Grant funds were pooled into the new State of Maine Grant. FAME paid approximately \$8.6 million in grants to the University of Maine System (UMS) on behalf of eligible students. The UMS reflected these as grant revenues from the State.

#### **RELATED ORGANIZATIONS**

The State receives transfers in the amount of the annual operating surplus from the Maine Turnpike Authority under the Sensible Transportation Act of 1991. The Legislature defined operating surplus within the Maine Turnpike Authority statute to be the total operating revenues of the Authority after money has been set aside to pay

reasonable operating expenses and to meet the requirements of any resolution authorizing bonds. The Authority, with the concurrence of the Maine Department of Transportation, established the operating surplus at \$4.7 million annually. The payment of debt service costs in connection with the issuance of the Series 1996 Special Obligation Bonds is considered to constitute payment of the operating surplus for the year 2008.

#### **NOTE 15 - COMMITMENTS AND CONTINGENCIES**

#### **PRIMARY GOVERNMENT**

#### LITIGATION

The State of Maine, its units, and its employees are parties to numerous legal proceedings, many of which are the result of normal governmental operations. In the opinion of the Attorney General and other legal counsel representing the State, in all of the cases listed, the State or its agencies or employees have valid defenses. The following cases have the potential for liability in excess of \$1 million. Even if liability is found, the State should not expect to pay out the full amounts being sought against it in all of the cases. In any given case, however, the State could incur a large judgment.

Franklin Memorial Hospital v DHHS. The issue in this case is whether DHHS has failed to issue interim settlements for the fiscal years 2005 and 2006, and if so, whether DHHS is required legally to issue those interim settlements. Maine regulations require that payment follows within 30 days of settlements. The complaint alleges that DHHS owes Franklin approximately \$3.0 million for 2005 and \$1.7 million for 2006. Should the plaintiff prevail, many other outstanding hospital settlements would be affected. Status: DHHS prevailed in Superior Court and Franklin has filed an appeal. The potential for expenditure is moderate.

Callahan Mine Superfund Site. The U.S. EPA identified the State of Maine as a Potentially Responsible Party for a Superfund site – the Callahan Mine Site in Brooksville, Maine. The mining occurred pursuant to a lease from 1968 to 1972 in part on state-owned submerged land that had been drained. No court action has been filed by EPA at this time. If the State is found liable as a Responsible Party for the site, costs could exceed \$1 million just for the work conducted by EPA to date. The State has only agreed to conduct feasibility studies to date. Potential liability for remedial actions could greatly exceed \$1 million; however, feasibility studies have not yet been completed. The potential for expenditure regarding this matter is probable; however, the State cannot reasonably estimate the amount of potential loss.

In various lawsuits, Plaintiffs seek damages in excess of \$1 million against the State or against State officials, and various notices of claim also specify damages in excess of \$1 million where no lawsuit has been filed. In none of these lawsuits, in the view of the Attorney General, is there any reasonable possibility that the State's liability could reach or exceed \$1 million. Therefore, these suits have not been individually identified.

Numerous workers' compensation claims are now pending against various State agencies. Since most claims involve the possibility for significant long-term damages, and since the test for demonstrating a causal relationship between the employment and the illness or injury is not as rigorous as in ordinary civil cases, these cases involve the possibility of significant liability for the State. Since possible damages include future medical costs and wage replacements for the employee (and in some cases spouse), it is difficult to estimate the total potential liability to the State.

All other legal proceedings are not, in the opinion of management after consultation with the Attorney General, likely to have a material adverse effect on the financial position of the State.

#### FEDERAL GRANTS

The State receives significant financial assistance from the federal government. The receipt of grants is generally dependent upon compliance with terms and conditions of the grant agreements and applicable federal regulations,

including the expenditure of resources for allowable purposes. Grants are subject to the Federal Single Audit Act. Disallowances by federal officials as a result of these audits may become liabilities of the State. The amount of expenditures that may be disallowed by the grantor agencies cannot be determined at this time.

#### MUNICIPAL SOLID WASTE LANDFILLS

Title 38 MRSA §1310-F, establishes within the Department of Environmental Protection (DEP) a cost-sharing program for the closure and remediation of municipal solid waste landfills that pose an actual or potential hazard to the environment and public health. The State's obligation to provide cost sharing to municipalities is subject to the availability of funds approved for that purpose. State expenditures for landfill remediation projects totaled \$28 thousand for fiscal year 2008.

During the 2008 fiscal year, no State general funds or bond funds were expended for municipal solid waste landfill closure projects. After January 1, 2000, the State is no longer liable for the costs relating to the closure of municipal solid waste landfills, except the Commissioner may make grants or payments up to 30 percent, if they are incurred pursuant to an alternative closure schedule approved by DEP prior to January 1, 2000, and if they are specifically identified in a department order or license, schedule of compliance or consent agreement. No reimbursement applications for past closure costs are on file. No additional cost share eligible closures have been approved by DEP. Consequently, the DEP expects no further expenditures for municipal landfill closures.

During the 2008 fiscal year, the State expended \$28 thousand of general obligation bond funds for municipal solid waste landfill remediation projects. Remediation funding, subject to the availability of funds, will continue for 90 percent of the cost of remediation for threats posed by a municipal landfill to wells or other structures constructed on or before December 31, 1999. The maximum reimbursement for remediation funding is 50 percent for structures constructed after that date. The DEP recognizes that, in the future, some landfills will require State funds for post closure investigation and remediation activities. The DEP has estimated the amount of these potential future costs could be as much as \$5 million, based on current site knowledge, the increasing frequency of residential development near closed municipal landfills, the discovery of older abandoned dump sites now occupied by residential homes, and recent issues involving gas migration from two municipal landfills in the state. Approximately \$18 thousand remains in the existing municipal landfill bond account. The bond approved by the voters on the June 2008 ballot will be insufficient to fully cover identified obligations. Additional bond funds will be necessary to cover these outstanding remedial obligations.

#### SAND AND SALT STORAGE PROGRAM

The State estimates the potential aggregate cost to comply with the environmental requirements associated with the Sand and Salt Storage program to be \$24 million. This consists of approximately \$18 million for State-owned facilities and approximately \$6 million for the State's share, under a cost sharing arrangement, for municipal facilities.

#### POLLUTION ABATEMENT PROGRAM

Title 38 MRSA § 411 establishes within DEP a cost-sharing program for pollution abatement projects. Subject to funding by the Legislature and the approval of the Commissioner, the State may contribute to the design, engineering and construction of municipal pollution abatement facilities. During the 2008 fiscal year, \$2.8 million of general obligation bond funds were expended for pollution abatement projects. As of June 30, 2008, amounts encumbered for pollution abatement projects totaled \$6.6 million; and general obligation bonds authorized for these projects, but not yet encumbered or expended, totaled \$7.5 million. As of June 30, 2008, DEP estimated the total cost (federal, State, and local) of future projects to be \$422 million.

#### DESIGNATION AS A POTENTIALLY RESPONSIBLE PARTY BY THE ENVIRONMENTAL PROTECTION AGENCY

The State has been identified as a potentially responsible party at two hazardous wastes clean-up sites in Maine. These are located in Plymouth and Brooksville. The remedy for the Plymouth site has been identified in concept but the final cost has yet to be determined. The Brooksville site is presently under investigation but no remedy has been identified.

#### GROUND WATER OIL CLEAN-UP FUND

The Ground Water Oil Clean-up Fund is established in Title 38 MRSA § 569-A. Fund activities include, but are not limited to, providing insurance to public and private entities for clean up of oil spills. The program is funded by a per barrel assessment on petroleum products imported into the State. Coverage is up to \$1 million per occurrence for both aboveground and underground storage tanks. Third party injury coverage may not exceed \$200 thousand per claimant.

A report to the legislature dated February 15, 2007, submitted by the Maine Department of Environmental Protection (DEP), identified 359 long-term remediation sites as of January 2007 that are covered by the insurance program. As of August 28, 2007 there were 377 sites on the long-term remediation priority list. Since it is not possible for the DEP to estimate the cost of remediation, the State has not accrued a liability in the financial statements.

#### **CONSTRUCTION COMMITMENTS**

A portion of the payment that is made to municipalities for General Purpose Aid to Local Schools is allocated for debt service. Although the outstanding indebtedness for school construction projects is debt of the municipalities, the State subsidizes 54.0 percent of the annual payments. As of June 30, 2008, outstanding commitments by municipalities for school bond issues that are eligible for State subsidy totaled \$837.3 million.

At June 30, 2008, the Department of Transportation had contractual commitments of approximately \$59.5 million for construction of various highway projects. The State's share of that amount is expected to be approximately \$11.2 million. Of these amounts, \$2.2 million has already been accrued. Federal and State funds plus bond proceeds are expected to fund these future expenditures.

#### TOBACCO SETTLEMENTS

On November 23, 1998, Maine along with 45 other states and five civil jurisdictions (known under the MSA as the "Settling States"), entered into a Master Settlement Agreement (MSA) with certain Participating Tobacco Manufacturers (PM's). The MSA is a settlement of lawsuits brought by many States against the four largest tobacco companies alleging a variety of misconduct and claiming damages, including a claim for all the State's Medicaid costs caused by or related to tobacco use. The MSA includes provisions to annually compensate the State for smoking-related Medicaid costs and to impose marketing and advertising restrictions on PM's to protect public health. In this settlement, the PM's agreed, among other things, to make annual payments to the states and jurisdictions based on their allocated share of the market. In return, the states agreed to relinquish claims to further damages resulting from, among other things, Medicaid costs. Annual payments fluctuate subject to various adjustments and are partially contingent on the passage and enforcement of a State statute imposing economic conditions related to the State's public health claims on the Nonparticipating manufacturers (NPM's) in the form of an annual escrow payment due from each NPM with in-state sales. The NPM adjustment is set forth in the Master Settlement Agreement (MSA). If the PM's claim an NPM adjustment for a given year and prove that they lost market share to the NPM's and it is determined that the MSA was a significant factor contributing to that lost market share then the PM's are entitled to an NPM adjustment, which in effect means for the challenged sales year they owe less money to a losing State or States. However, a State that has passed qualifying statue imposing escrow requirements on NPM's and that 'diligently enforced' that qualifying statue is not liable for any amount of that NPM adjustment. Due to the provisions of the MSA, a losing State may lose up to its entire annual payment amount due to the NPM adjustment for a given year.

The NPM adjustment may be claimed each year and has been claimed for each completed calendar year since 2003. Frequently PM's claim entitlement to the NPM adjustment and either withhold the amount from their annual payments, or place the amount in what is known as a 'disputed payment account'. Each year beginning in 2003 Maine's annual payments have been lower than calculated due to the NPM adjustment claims of many of the PM's. For the year 2003, the adjustment claimed by the PM's, and calculated as set forth in the MSA, was approximately 18 percent of the total amount paid by the PM's and distributed among the Settling States.

In the MSA, the PM's have also agreed to pay \$8.6 billion in Strategic Contribution Payments (SCP) to certain states and jurisdictions as compensation for their contribution to the overall settlement. Maine's share of this total amount is approximately \$114 million. Maine will receive this amount through ten annual SCP payments starting in 2008. In April 2008, Maine received a total of \$58.2 million including both the annual payment amount and the strategic contribution amount.

#### **DIRIGO HEALTH AGENCY**

#### Savings Offset Payment

Title 24-A MRSA § 6913 established the Savings Offset Payment (SOP) within the Dirigo Health Fund where it uses the SOP as a source of revenue to pay for the activities of the Maine Quality Forum and to subsidize the purchase of health coverage. Each year the Board of Directors of Dirigo Health Agency determines the aggregate measurable cost savings to health care providers in this State as a result of the operation of Dirigo Health. Upon approval of the cost savings amount by the Superintendent of Insurance, the Board determines a savings offset amount to be paid by health insurance carriers, employee benefit excess insurance carriers and third party administrators. The Board calculates the savings offset payment as a percentage of paid claims.

For the first Savings Offset Payment, the State Superintendent of Insurance determined that \$43.7 million was saved in the health care system because of Dirigo Health. The Board established a percentage of .02408 to be applied to claims paid by health insurance carriers, employee benefit excess insurance carriers and third party administrators. In SFY 2008, the Agency collected \$7.9 million of this first assessment. The Agency does not anticipate any further collections for the first Savings Offset Payment.

For the second Savings Offset Payment, the State Superintendent of Insurance determined that \$34.3 million was saved in the health care system because of Dirigo Health. The Board established a percentage of .0185 to be applied to claims paid by health insurance carriers, employee benefit excess insurance carriers and third party administrators. In SFY 2008, the Agency collected \$13.4 million of this second assessment. The Agency expects to collect the remaining \$18.7 million in SFY 2009 for the second Savings Offset Payment.

#### **ESCHEAT PROPERTY**

The State Abandoned Property Statute requires the deposit of certain defined and unclaimed assets into a state-managed Abandoned Property Fund (Private Purpose Trust Fund). The State Statute provides that whenever the cash balance of the fund exceeds \$500 thousand at fiscal year-end, the excess must be remitted to the General Fund where it is reported as operating transfers from other funds. At June 30, 2008, the Fund included \$14.2 million of securities not yet liquidated that were not subject to transfer to the General Fund. Net collections from inception (1979) to June 30, 2008 of approximately \$144.1 million represent a contingent liability to the State since claims for refund may be filed by the owners of such property.

A liability representing the probable amount of escheat property that will be reclaimed and paid to claimants and other third parties is reported in the Fund. To the extent that the assets in the Fund are less than the claimant liability, a receivable (due from other funds) is reported in that Fund and an equal liability (due to other funds) is reported in the General Fund. At June 30, 2008, the amount reported in the Fund for claimant liability is \$24.9 million. The General Fund shows a \$16.9 million payable to the Escheat Fund.

#### NURSING HOME LOANS

In 1994, the Maine Department of Human Services substantially revised the eligibility criteria for Medicaid coverage of nursing facility services, causing a decline in occupancy in nursing facilities. The occupancy decline has not affected each nursing facility equally. In some instances, particularly in proprietary nursing homes, borrowing under the taxable financing reserve fund resolution, which consists primarily of loans to nursing homes, these declines in occupancy created cash flow problems.

MHHEFA advanced approximately \$613 thousand from the operating fund as of June 30, 2008 to other financially troubled institutions, with combined loan amounts due the Authority of approximately \$10.1 million at June 30, 2008, including loans of \$9.4 million reserved at June 30, 2008. These advances were primarily made to assist

these institutions in meeting debt service requirements in years prior to fiscal 2008. MHHEFA also has approximately \$.4 million of other receivables outstanding with the operating fund at June 30, 2008, primarily related to amounts due from institutions to reimburse the Authority for arbitrage rebate payments made on their behalf. MHHEFA established a \$.9 million reserve in its operating fund related to the above loans, advances and other receivables outstanding.

#### CONSTITUTIONAL OBLIGATIONS

Article 9, § 14-A, C, and D of the Maine State Constitution provides that the State may insure the payment of mortgage loans for industrial, manufacturing, fishing, agricultural and recreational enterprises; mortgage loans for the acquisition, construction, repair and remodeling of houses owned or to be owned by members of two tribes on several Indian reservations; and mortgage loans to resident Maine veterans of the Armed Forces of the United States, including loans to a business organization owned in whole or in part by resident Maine veterans. The aggregate of these obligations, at any one time, may not exceed \$90 million, \$1 million, and \$4 million, respectively. At June 30, 2008, loans outstanding pursuant to these authorizations are \$40.1 million, less than \$1 million, respectively. The State has not paid, nor does it expect to pay, any amounts as a result of these authorizations as of June 30, 2008.

Article 8, § 2, of the Maine State Constitution provides that the State may secure funds, through the issuance of bonds authorized by the Governor, for loans to Maine students attending institutions of higher education. The amount of bonds issued and outstanding shall not at any one time exceed \$4 million in the aggregate. At June 30, 2008, no bonds were outstanding. The State has not paid, nor does it expect to pay, any amount as a result of this authorization as of June 30, 2008.

#### TARGETED CASE MANAGEMENT

The Federal Department of Health and Human Services, Office of the Inspector General (OIG), conducted an audit of the State's Targeted Case Management (TCM) services for Federal fiscal years 2002 and 2003. During that time, the OIG alleges that approximately \$44 million (\$29 million being the Federal share) of TCM costs were not in accordance with Federal and State requirements, and therefore should be disallowed. Another \$12 million (\$8 million Federal share) requires further investigation as to whether these same services were provided under other Federal programs. The State has notified the OIG that it disagrees with these findings. The resolution is still pending, and the State cannot predict the outcome of this matter. The potential for expenditure is moderate.

#### MORAL OBLIGATIONS

The State of Maine, through statute, enables certain Authorities to establish capital reserve funds. These funds may be used to secure a variety of financial undertakings including the issuance of bonds. The minimum amount of the capital reserve fund may be determined by statute or set by the Authority. The statutes may also limit the amount of debt that may be secured by the capital reserve funds, and allow the Authority to issue debt that is not secured by these funds.

On or before December first of each year, the Authority is required to certify to the Governor the amount, if any, necessary to restore any capital reserve fund to its required minimum. If there is a shortfall, the Governor is required to pay first from the "Contingent Account" the amounts necessary for restoration. The Governor shall certify any remaining unpaid amounts to the Legislature, which is then required to appropriate and pay the remaining amounts to the Authority during the then-current State fiscal year.

These moral obligations are not considered to be "full faith and credit" obligations of the State, and voter approval of the underlying bonds is not required. No capital reserve fund restorations have been made in the current or previous years.

The following summarizes information regarding outstanding moral obligations:

#### **Moral Obligation Bonds**

(Expressed in Thousands)

<u>Issuer</u>	Bonds Outstanding	Required Debt Reserve	Obligation Debt <u>Limit</u>	<u>Legal Citation</u>
Maine Health and Higher				
Facilities Authority - debt	\$ 1,452,195	\$116,098	no limit	22 MRSA § 2075
conduit debt	49,880		no limit	22 MRSA § 2075
Finance Authority of Maine	36,287	-	\$ 700,795	10 MRSA §1032, 1053
	-	_	50,000	20-A MRSA §11449
	-		50,000	38 MRSA §2221
Loring Development Authority *	-	-	100,000	5 MRSA §13080-N
Maine Municipal Bond Bank	1,084,778	126,731	no limit	30-A MRSA §6006
Maine Educational Loan Authority *	32,115	1,285	50,000	20-A MRSA §11424
Maine State Housing Authority	1,404,720	125,519	2,150,000	30-A MRSA §4906
Total	\$ 4,059,975	\$369,633		

<sup>\*</sup> Reported in combining non-major component unit financial statements.

#### **NOTE 16 - SUBSEQUENT EVENTS**

#### PRIMARY GOVERNMENT

On August 14, 2008, October 16, 2008, and January 23, 2009, the State issued \$58.6 million, \$24.5 million, and \$28.9 million respectively, of Bond Anticipation Notes that mature on June 17, 2009.

#### **COMPONENT UNITS**

On March 1, 2008 the Maine State Housing Authority (MSHA) redeemed \$10.4 million of its 2005 Series A and B General Housing Draw Down bonds, with variable interest rates maturing in 2010. On January 29, 2008, MSHA issued a total of \$50 million 2008 Series A-1, A-2 and B Mortgage Purchase Fund bonds at par, with variable interest rates with maturities from 2016 to 2041. On March 12, 2008, MSHA committed to redeem \$22 million of various series of its Mortgage Purchase Program bonds at par. The bonds carried interest rates from 3.65 percent to 5.60 percent, and maturities from 2008 to 2035.

On September 1, 2008, the Maine Municipal Bond Bank issued \$50 million of Series 2008A Grant Anticipation Bonds. The bonds mature from 2009 to 2020 and carry an interest rate ranging from 3.25 percent to 4.00 percent.

Maine Health and Higher Educational Facilities Authority entered into an asset purchase and sale agreement to sell all of the assets of Portland Center for Assisted Living to a third-party. The parties have agreed to a purchase price and are awaiting final approval from the Department of Health and Human Services. If the transaction closes, the purchase price will exceed the carrying value of the assets sold.

In accordance with the Higher Education Loan Purchase Program, the Finance Authority of Maine (FAME) committed to lend up to \$25 million to a lending partner for the purpose of originating FFELP student loans.

#### **COMMERCIAL PAPER**

On August 8, 2007, approximately \$20 million was invested in Mainsail II Commercial Paper, "Mainsail". At that date, Mainsail was rated A1+ and P1 by Standard & Poor's and Moody's, respectively. On August 20, 2007, Mainsail announced it might be forced to sell assets because it had been unable to raise short-term funding due to market volatility. This resulted in the State's Mainsail position being frozen. On August 31, 2007, the date of the maturity of the Mainsail II Commercial Paper, the payment of principal and accrued interest was not made.

As of June 30, 2008 Mainsail had a fair market value of \$6.7 million. On August 28, 2008 the State came to an agreement with Merrill Lynch which involved the purchase of Mainsail at the price paid by the State, approximately \$20 million.

#### FINANCIAL MARKETS

Investments are reported at fair value as of June 30, 2008. Subsequent to year-end, financial markets have experienced substantial volatility that has had a significant adverse impact on investment portfolios. As a result, certain investments reported in the accompanying financial statements have incurred significant declines in value. Because the values of individual investments fluctuate with market conditions, the amount of losses, if any, that the State will recognize in the future, cannot be determined.

#### FISCAL STABILIZATION

On February 12, 2009, the United States Congress enacted the American Recovery and Reinvestment Act of 2009 providing funds to all States to aid in the economic recovery of the U.S. economy. Funds are being made available for infrastructure and economic development, energy efficiency projects, assistance to the unemployed, and for state and local government fiscal stabilization. It is estimated that the State of Maine will receive approximately \$1.2 billion in additional federal aid over the next two and half years. This bill was signed into law on February 17, 2009.

#### **NOTE 17 – SPECIAL ITEMS**

The Retiree Health Insurance Post-employment Benefits Investment Trust Fund is established as an irrevocable trust for the sole purpose of holding and investing funds appropriated or otherwise provided to the investment trust fund for the benefit of the Irrevocable Trust Fund for Other Post-employment Benefits established in Title 5 MRSA § 286-B with respect to the State's liabilities for retiree health benefits. The purpose of accumulating assets in this investment trust fund is to provide funding of the State's unfunded liability obligations for retiree health benefits. Funds appropriated for the irrevocable trust must be held in trust and must be invested or disbursed for the exclusive purpose of providing for retiree health benefits and may not be encumbered for, or diverted to, other purposes. Funds appropriated for the irrevocable trust fund may not be diverted or deappropriated by any subsequent action. On January 21, 2008 the State transferred \$100 million to the Maine Public Employees Retirement System for the Retiree Health Insurance Post-Employment Benefits Investment Trust Fund.

## Required Supplementary Information - Budgetary Reporting

## STATE OF MAINE BUDGETARY COMPARISON SCHEDULE MAJOR GOVERNMENTAL FUNDS

Fiscal Year Ended June 30, 2008 (Expressed in Thousands)

		Genera	l Fund		Highway Fund				
	Original Budget	Final Budget	Actual	Variance with Final Budget	Original Budget	Final Budget	Actual	Variance with Final Budget	
Revenues Taxes	\$ 2.987.226	\$ 2.943.976	\$ 2.976.959	\$ 32.983	\$ 234.551	223.369	\$ 225.235	\$ 1.866	
Assessments and Other	108,281	110,744	114,302	3,558	93,611	92,216	92,023	(193)	
Federal Grants	16,256	10,950	11,041	91	-	465	3,983	3,518	
Service Charges	40,161	38,380	47,288	8,908	5,474	5,030	6,995	1,965	
Income from Investments	4,500	900	4,452	3,552	795	1,000	1,152	152	
Miscellaneous Revenue	17,971	11,320	6,521	(4,799)	2,244	2,185	(1,666)	(3,851)	
Total Revenues	3,174,395	3,116,270	3,160,563	44,293	336,675	324,265	327,722	3,457	
Expenditures									
Governmental Support and Operations	251,313	252,677	245,992	6,685	39,458	40,280	37,646	2,634	
Economic Development & Workforce Training	40,600	39,695	38,253	1,442	-	-	-	-	
Education	1,487,084	1,488,433	1,471,239	17,194	-	-	-	-	
Health and Human Services	1,029,976	1,044,185	985,139	59,046	-	-	-	-	
Business Licensing & Regulation			2	(2)					
Natural Resources Development & Protection	74,700	75,024	72,957	2,067	37	37	28	9	
Justice and Protection	266,892	269,326	262,299	7,027	37,058	36,941	35,476	1,465	
Arts, Heritage & Cultural Enrichment	8,871	8,797	8,682	115					
Transportation Safety & Development					267,191	303,487	276,294	27,193	
Total Expenditures	3,159,436	3,178,137	3,084,563	93,574	343,744	380,745	349,444	31,301	
Revenues Over (Under) Expenditures	14,959	(61,867)	76,000	137,867	(7,069)	(56,480)	(21,722)	34,758	
Other Financing Sources (Uses)									
Operating Transfers Net	(68,732)	(75,529)	(20,073)	55,456	2,472	2,092	6,569	4,477	
Net Other Financing Sources (Uses)	(68,732)	(75,529)	(20,073)	55,456	2,472	2,092	6,569	4,477	
Excess of Revenues and Other Sources Over (Under) Expenditures and Other Uses	\$ (53,773)	\$ (137,396)	\$ 55,927	\$ 193,323	\$ (4,597)	\$ (54,388)	\$ (15,153)	\$ 39,235	
Fund Balances at Beginning of Year (As Restated)			265,424				130,067		
Fund Balances at End of Year			\$ 321,351				\$ 114,914		

	Federa	l Funds		Other Special Revenue Fund				
Original Budget	Final Budget	Actual	Variance with Final Budget	Original Budget	Final Budget	Actual	Variance with Final Budget	
\$ - 2,530,365 932 17 4,056 2,535,370	\$ - 2,637,181 932 17 4,611 2,642,741	\$ - 160 2,198,403 1,478 293 (2,676) 2,197,658	\$ - 160 (438,778) 546 276 (7,287) (445,083)	\$ 194,631 121,308 13,590 141,954 2,169 243,007 716,659	\$ 218,361 125,968 15,549 152,300 2,224 250,934 765,336	\$ 212,033 108,515 6,950 147,623 2,218 176,301 653,640	\$ (6,328) (17,453) (8,599) (4,677) (6) (74,633) (111,696)	
9,269 120,445 188,953 1,898,019 822 41,764 101,214 3,279 191,893 2,555,658	15,860 126,458 202,448 1,927,941 955 48,297 137,806 3,371 194,310 2,657,446 (14,705)	6,991 81,058 178,762 1,667,197 488 32,000 65,346 2,490 155,760 2,190,092	8,869 45,400 23,686 260,744 467 16,297 72,460 881 38,550 467,354	161,569 29,684 6,305 469,410 76,238 112,743 37,185 1,986 14,605 909,725	178,255 32,881 9,328 489,292 77,907 122,379 41,241 2,140 21,105 974,528 (209,192)	160,309 24,105 5,871 400,857 65,113 89,020 32,935 1,261 17,731 797,202 (143,562)	17,946 8,776 3,457 88,435 12,794 33,359 8,306 879 3,374 177,326	
258 258	258 258	(8,405) (8,405)	(8,663)	164,481 164,481	145,321 145,321	134,105 134,105	(11,216)	
\$ (20,030)	\$ (14,447)	\$ (839) 3,522 \$ 2,683	\$ 13,608	\$ (28,585)	\$ (63,871)	\$ (9,457) 231,574 \$ 222,117	\$ 54,414	

## **Required Supplementary Information - Budgetary Reporting**

# STATE OF MAINE BUDGETARY COMPARISON SCHEDULE BUDGET TO GAAP RECONCILIATION

Fiscal Year Ended June 30, 2008

(Expressed in Thousands)

	Gen	General Fund		Highway Fund		Federal Funds		Special Revenue Fund	
Fund Balances - Non-GAAP Budgetary Basis		321,351	\$	114,914	\$	2,683	\$	222,117	
Basis Differences									
Revenue Accruals/Adjustments:									
Taxes Receivable		210,261		(2,383)		-		8,552	
Intergovernmental Receivables		-		-		691,834		-	
Other Receivables		41,922		1,683		62,173		71,335	
Inventories		1,982		-		613		-	
Due from Component Units		51				10			
Due from Other Funds		6,886		5,345		15,141		63,394	
Other Assets		-		-		-		-	
Deferred Revenues		(215,541)		(7,382)		(613)		(29,555)	
Total Revenue Accruals/Adjustments		45,561		(2,737)		769,158		113,726	
Expenditure Accruals/Adjustments:									
Accounts Payable		(372,783)		(25,433)		(622,459)		(30,476)	
Due to Component Units		(3,371)		(58)		(9,911)		(1,474)	
Bonds Issued		-		-		-		-	
Accrued Liabilities		(16,782)		(9,953)		(5,667)		(8,064)	
Taxes Payable		(147,561)		(158)		-		-	
Intergovernmental Payables		-		(2,409)		(87,606)		-	
Due to Other Funds		(64,887)		(76,429)		(8,043)		(4,745)	
Total Expenditure Accruals/Adjustments		(605,384)		(114,440)		(733,686)		(44,759)	
Fund Balances - GAAP Basis	\$	(238,472)	\$	(2,263)	\$	38,155	\$	291,084	

# NOTES TO REQUIRED SUPPLEMENTARY INFORMATION BUDGETARY REPORTING

#### **Statutory/Budgetary Presentation**

In accordance with statute, the Governor presents a biennial budget for the General Fund and special revenue funds to the Legislature for enactment or revision. Effective November 27, 1995, a State Constitutional Amendment provided the Governor a "line item" veto of dollar amounts, allowing a dollar substitution for those amounts disapproved, as long as an appropriation or allocation is not increased (or a deappropriation or deallocation decreased) either in the specified line or in any other line in the legislative document. Another Constitutional Amendment requires the State to fund at least 90 percent of the annual cost of future mandates imposed on local governments; any exception requires a two-thirds vote of the elected members of the House and Senate.

Once passed and signed, the budget becomes the financial plan for the next biennium. It includes proposed expenditures for all departments and agencies, interest and debt redemption charges, and expenditures for capital projects to be undertaken and executed during each fiscal year. The budget also includes anticipated revenues and any other means of financing expenditures. The State Budget Officer is required to use the revenue projections of the Revenue Forecasting Committee in preparing the General Fund and Highway Fund budgets.

Exceptional circumstances do not apply to new programs or program expansions that go beyond existing program criteria and operation.

Detailed budgetary control is maintained at the program and line category level at which appropriations and allocations are approved by the Legislature, principally through a quarterly allotment system. The State Budget Officer and the Governor must approve budget revisions during the year, reflecting program changes or intradepartmental administrative transfers. Except in specific instances, only the Legislature may transfer appropriations between departments. Increases in appropriation, allocation, or funding for new programs are presented to the Legislature as a supplemental budget. For the year ended June 30, 2008, the legislature deappropriated \$19.5 million of original appropriations for the General Fund.

Encumbrance accounting, under which purchase orders, contracts, and other commitments for the expenditure of funds are recorded to reserve a portion of the applicable appropriation or allocation, is employed in governmental fund types. For financial statement purposes, encumbrances outstanding at June 30 are shown as reservations of fund balance. Unencumbered appropriations in the General Fund and Highway Fund lapse at June 30 unless, by law, they are carried forward to a subsequent year. Amounts carried forward are shown as reservations of fund balance.

The State's budget is prepared primarily on a cash basis. Sales, income, corporate and fuel taxes include a modified accrual basis adjustment to recognize revenues that are expected to be collected within 60 days of the end of the fiscal year.

The Budgetary Comparison Schedule is presented as Required Supplementary Information (RSI) in this report. Actual amounts in this schedule are presented on a budgetary basis. Because this basis differs from accounting principles generally accepted in the United States of America (GAAP), a reconciliation between the budgetary and GAAP basis is presented in the RSI.

The various funds and programs within funds utilize a number of different budgetary control processes. Annual legislative appropriations and revenue estimates are provided for most "operating" funds.

The original executive budget and original legislative appropriations provide general purpose (unrestricted) revenue estimates in order to demonstrate compliance with constitutional provisions. Revenues restricted by law or outside grantors to a specific program are estimated at a level of detail consistent with controlling related expenditure accounts.

For programs financed from restricted revenues, spending authorization is generally contingent upon recognition of the related revenue. Reductions of spending authority occur if revenues fall short of estimates. If revenues exceed the estimate, supplemental appropriations are required before the additional resources can be spent.

The budgetary comparison schedule presented for the General Fund, the Highway Fund, the Federal Fund, and the Other Special Revenue Fund presents the original and final appropriated budgets for fiscal year 2008-2009, as well as the actual resource inflows, outflows and fund balances stated on the budgetary basis.

The original budget and related estimated revenues represent the spending authority enacted into law by the appropriation bills as of June 7, 2007, and includes encumbrances carried forward from the prior year.

Generally accepted accounting principles (GAAP) require that the final legal budget be reflected in the "final budget" column. Therefore updated revenue estimates available for appropriations as of June 30, 2008 rather than the amounts shown in the original budget, are reported.

The final appropriations budget represents original and supplemental appropriations, carry-forwards, approved transfers, and executive order reductions. Expenditures, transfers out, other financing uses, and encumbrances are combined and classified by policy area rather than being reported by character and function as shown in the GAAP statements. This policy area classification is used to better reflect organizational responsibility and to be more consistent with the budget process.

#### Compliance at the Legal Level of Budgetary Control

The Budgetary Comparison Schedules by Agency depict budgeted to actual expenditures at the Department level, which is the legal level of budgetary control for all governmental funds. The schedules provide further detail at the agency level within departments for transparency.

#### Required Supplementary Information – State Retirement Plan

## **Schedule of Funding Progress**

	(a)	(b)	(b-a)	(a/b)	(c)	(b-a)/c)
Actuarial Valuation Date	Actuarial Value Of Assets	Actuarial Accrued Liability (AAL) – Entry Age	Unfunded AAL (UAAL)	Funded Ratio	Annual Covered Payroll	UAAL (as a percentage of covered payroll)
June 30, 2008	8,691,075,704	11,721,271,968	3,030,196,264	74.1%	1,628,421,362	186.1%
June 30, 2007	8,302,466,643	11,209,708,127	2,907,241,484	74.1%	1,595,199,514	182.2%
June 30, 2006	7,556,514,663	10,598,346,071	3,041,831,408	71.3%	1,546,315,522	196.7%
June 30, 2005	7,013,846,148	10,048,587,643	3,034,741,495	69.8%	1,516,390,862	200.1%
June 30, 2004	6,498,608,717	9,485,605,608	2,986,996,891	68.5%	1,472,429,214	202.9%
June 30, 2003	6,085,632,834	9,007,851,422	2,922,218,588	67.6%	1,442,278,362	202.6%

Major changes in actuarial assumptions include the following:

Valuation date	June 30, 2008	June 30, 2006	June 30, 2004
Actuarial assumptions:			
Investment rate of return	7.75%	7.75%	8.00%
Projected salary increases	4.75% - 10.00%	4.75% - 10.00%	5.50% - 9.50%
Includes inflation at	4.50%	4.50%	4.50%
Cost of living adjustments	3.75%	3.75%	4.00%

The Maine Public Retirement System (the System), which is a component unit of the State, is the administrator of an agent, multiple-employer, defined benefit public employee retirement system. The June 30, 2008 report may be obtained from the Maine Public Employees Retirement System, 46 State House Station, Augusta, ME 04333.

The System amortizes the unfunded liability of the State and teacher plan over a closed period that cannot be longer than 31 years from July 1, 1997 but may be, and at certain times has been, shorter than that period. In 2000, the amortization period was reduced to a 19-year period from June 30, 2000. In 2004, the Legislature relengthened the period to 25 years, the full extent of the then-remaining Constitutional years for the 2004-2005 biennium, and reshortened the period effective July 1, 2005 to the 13 years that will then remain in the earlier shortened period. In 2005, the State repealed the "sunset" provision, with the result that the period for reduction of these unfunded actuarial liabilities continues to the full extent permitted by the State constitution, or June 30, 2028. The contribution rate in effect for 2008 was determined by the 2006 valuation, as revised, and reflects the relengthened amortization period. The unfunded actuarial accrual liability of the judicial plan is amortized over a period of which 9 years remained at June 30, 2008.

Note: Actuarial valuations are performed biennially on even years. Rollforward valuations occur on odd numbered years. The latest actuarial valuation occurred June 30, 2008.

# **Required Supplementary Information – Other Post-employment Benefit Plans**

# Schedules of Funding Progress (Expressed in millions)

State Em	ployees	Healt	hcare	Plan
----------	---------	-------	-------	------

	(a)	(b)	(b-a)	(a/b)	(c)	(b-a)/c)
Actuarial Valuation Date	Actuarial Value Of Assets	Actuarial Accrued Liability (AAL) – Entry Age	Unfunded AAL (UAAL)	Funded Ratio	Annual Covered Payroll	UAAL (as a percentage of covered payroll)
June 30, 2008	98	1,242	1,144	7.89%	568	201.41%
Teachers Hea	lthcare Plan					
	(a)	(b)	(b-a)	(a/b)	(c)	(b-a)/c)
Actuarial Valuation Date	Actuarial Value Of Assets	Actuarial Accrued Liability (AAL) – Entry Age	Unfunded AAL (UAAL)	Funded Ratio	Annual Covered Payroll	UAAL (as a percentage of covered payroll)
June 30, 2008	\$-	1,044	1,044	0.00%	1,160	90.00%
State Employ	ees Group Li	fe Insurance Plan				
	(a)	(b)	(b-a)	(a/b)	(c)	(b-a)/c)
Actuarial Valuation Date	Actuarial Value Of Assets	Actuarial Accrued Liability (AAL) – Entry Age	Unfunded AAL (UAAL)	Funded Ratio	Annual Covered Payroll	UAAL (as a percentage of covered payroll)
June 30, 2008	21.1	64.9	43.8	32.51%	601.1	7.29%
June 30, 2007	20.8	65.2	44.4	31.90%	521.2	8.52%
Teachers Gro	oup Life Insui	ance Plan				
	(a)	(b)	(b-a)	(a/b)	(c)	(b-a)/c)
Actuarial Valuation Date	Actuarial Value Of Assets	Actuarial Accrued Liability (AAL) – Entry Age	Unfunded AAL (UAAL)	Funded Ratio	Annual Covered Payroll	UAAL (as a percentage of covered payroll)
June 30, 2008	19.9	52.1	32.2	38.20%	591.1	5.45%
June 30, 2007	19.1	54.1	35.0	35.30%	559.1	6.26%

# Required Supplementary Information – Other Post-employment Benefit Plans (continued)

## **Schedules of Funding Progress**

(Expressed in 000's)

## First Responders Healthcare Plan

	(a)	(b)	(b-a)	(a/b)	(c)	(b-a)/c)
Actuarial Valuation Date	Actuarial Value Of Assets	Actuarial Accrued Liability (AAL) – Entry Age	Unfunded AAL (UAAL)	Funded Ratio	Annual Covered Payroll	UAAL (as a percentage of covered payroll)
June 30, 2008	\$-	19,806	19.806	0.00%	51.021	38.82%

# Schedule of Employer Contributions (Expressed in 000's)

	Employer Contributions							
	Sta	ite					Fir	rst
	Empl	oyees		Teachers			Responders	
Fiscal Year Ended	Annual Required Contribution	Percentage Contributed		Annual Required Contribution	Percentage Contributed		Annual Required Contribution	Percentage Contributed
June 30, 2008								
Healthcare	111,000	149.90%		46,000	38.38%		1,045	0%
Group Life	5,500	.42%					N/A	N/A

## Required Supplementary Information – Information about Infrastructure Assets Reported Using the Modified Approach

As allowed by GASB Statement No. 34, the State has adopted an alternative process for recording depreciation expense on selected infrastructure assets. Under this process, the State does not record depreciation expense nor are amounts capitalized in connection with improvements to these assets, unless the improvements expand the capacity or efficiency of an asset. Assets accounted for under the modified approach include 8,816 highway miles or 17,912 lane miles of roads and 2,962 bridges having a total deck area of 11.5 million square feet that the State is responsible to maintain.

In order to utilize the modified approach, the State is required to:

- Maintain an asset management system that includes an up-to-date inventory of eligible infrastructure.
- Perform condition assessments of eligible assets and summarize the results using a measurement scale.
- Estimate each year the annual amount to maintain and preserve the assets at the condition level established and disclosed by the State.
- Document that the assets are being preserved at, or above, the established condition level.

Roads and bridges maintained by the Department of Transportation are accounted for using the modified approach.

#### **Highways**

#### **Measurement Scale for Highways**

The Maine Department of Transportation (MDOT) uses six indicators to determine the condition of highway adequacy. The six indicators and their relative point weighting are listed in the table below.

	Point Rating	
Data Element	(%)	Description
Pavement Condition	45	PCR is defined as the composite condition of the pavement on a
Rating (PCR)		roadway only, and is compiled from the severity and extent of
		pavement distresses such as cracking, rutting and patching. It is the key
		indicator used to determine the optimum time to treat a particular
		section of road. Points decrease as PCR decreases.
Safety	20	Statewide crash rates are used to allocate points. Locations with high
		rates get fewer points.
Backlog (Built v	15	A "Built" road is one that has been constructed to a modern standard,
Unbuilt roadway)		usually post 1950. This includes adequate drainage, base, and
		pavement to carry the traffic load, and adequate sight distance and
		width to meet current safety standards. "Unbuilt" (backlog) is defined
		as a roadway section that has not been built to modern standards. Yes
		or No (15 or 0).
Annual Average Daily	10	This ratio measures how intensely a highway is utilized. As a highway
Traffic divided by the		facility's AADT/C ratio increases, the average speed of vehicles on that
hourly highway		facility tends to decrease. This decrease in average speed is evidence of
capacity (AADT/C)		reduced mobility. As congestion increases, points decrease (0-10).
Posted Speed	5	Lower speeds equal fewer points.
Paved Shoulder	5	In general, roadways with paved shoulders perform at a higher level and
		last longer than those without shoulders or with only gravel shoulders.
		Yes or No (5 or 0).
	100	

#### **Bridges**

MDOT uses four separate factors to obtain a numerical value used to indicate the ability of bridges to remain in service at the current level of usage. The numeric value is a percentage ranging from 0% to represent an entirely insufficient or deficient bridge, and 100% to represent an entirely sufficient bridge. The four indicators and their relative point weighting are listed in the table below. The composite numeric value is based on the sufficiency rating formula in the <u>Recording and Coding Guide for Structure Inventory and Appraisal of the Nation's Bridges.</u>

	Point Rating	
Data Element	(%)	Description
Structural Adequacy and	55	This category considers inventory rating, superstructure, substructure and
Safety		culverts.
Serviceability and	30	Serviceability and functional obsolescence that addresses the number of
Functional Obsolescence		lanes, average daily traffic, roadway width, bridge width, deck condition,
		under clearances, waterway adequacy, alignment, and defense highway
		designation.
Essentiality for Public Use	15	This considers detour length, average daily traffic, and defense highway
		designation.
Special Reductions	(13)	The sufficiency rating also includes consideration of special reductions for
		detour length, safety features, and type of structure.

#### **Assessed Conditions**

The following table shows adequacy ratings for maintenance levels from Excellent to Poor.

Adequacy Rating	Total
Excellent	80-100
Good	70-80
Fair	60-70
Poor	0-60

MDOT intends to maintain highways and bridges at an adequacy rating of 60 or higher. The following table shows adequacy ratings achieved by MDOT.

Fiscal Year	Highways	Bridges
2008	75.6	79.0
2007	76.0	78.0
2006	75.0	77.0

#### **Comparison of Estimated-to-Actual Preservation Costs**

The following table presents the State's preservation costs for the past five fiscal years. It also shows the estimate of spending necessary to preserve and maintain the roads and bridges at, or above, a sufficiency rating of 60 for both highways and bridges (in millions).

# Actual Preservation Costs (Amounts in millions)

Highways	2008 \$ 80.0	2007 \$ 71.7	2006 \$ 46.3	2005 \$ 42.1	2004 \$ 33.3
Bridges	1.6	1.6	4.8	4.0	2.0
Total	\$ 81.6	\$ 73.3	\$ 51.1	\$ 46.1	\$ 35.3
Es		Preservationts in million	11 00000		
TT' 1	2008	<u>2007</u>	<u>2006</u>	<u>2005</u>	2004
Highways	\$ 97.7	\$ 59.7	\$ 47.1	\$ 43.8	\$ 28.3
Bridges	2.0	1.3	4.9	4.2	1.7
Total	\$ 99.7	\$ 61.0	\$ 52.0	\$ 48.0	\$ 30.0

## **Transportation Bonds**

Transportation bonds, approved by referendum, are issued to fund improvements to highways and bridges. Of the amount authorized by Chapter 39, PL 2007, \$60 million was spent during FY2008.

# INDEX TO FINANCIAL INFORMATION

<b>Section II</b> - Certain Information from the State Controller's Budgetary and Legal Requirements Reports for Fiscal Years 2004 through 2008 (Unaudited)	Page
Governmental Funds, Combined Statement of Resources, Expenditures and Changes in Fund Equity	B-104
General Fund, Combined Statement of Resources, Expenditures and Changes in Fund Equity	B-105
Highway Fund, Statement of Resources, Expenditures and Changes in Fund Equity	B-106
Other Special Revenue Funds, Statement of Resources, Expenditures and Changes in Fund Equity	B-107
Governmental Funds, Combined Balance Sheets, June 30, 2008	B-108
General Fund Unappropriated Surplus	B-109

No representation is made hereby that the information set forth in Section II of Appendix B has been prepared in full conformity with generally accepted accounting principles.

#### GOVERNMENTAL FUNDS

#### COMBINED STATEMENT OF RESOURCES, EXPENDITURES AND CHANGES IN FUND EQUITY

#### For the Years Ended June 30

(thousands \$000's)

	(thousands \$000's)					
	2004	2005	2006	2007	<b>2008</b> (2)	
Revenues						
Taxes						
Sales, Use and Service Provider Tax	\$ 996,147	\$1,033,595	\$1,105,148	\$1,142,801	\$1,157,608	
Individual Income Tax	1,226,380	1,345,416	1,323,049	1,427,163	1,521,890	
Corporate Income Tax	117,308	142,792	197,604	193,184	216,503	
Cigarette and Tobacco Tax	96,605	96,351	156,951	158,953	150,499	
Inheritance and Estate Tax	32,076	32,256	75,331	54,820	39,891	
Gasoline, Use Fuel and Motor Carrier Tax	216,044	224,033	225,889	231,214	229,600	
Insurance Tax	99,116	93,326	103,108	89,437	102,032	
Public Utilities Tax	49,831	50,515	45,975	40,758	49,564	
Other Industry or Occupation Taxes	93,694	131,831	150,888	202,616	182,327	
Real Estate Transfer Tax	28,412	32,995	33,953	29,355	24,685	
Unorganized Territories Property Tax	16,266	17,264	19,354	19,864	19,159	
Other Taxes	28,035	28,470	41,073	9,047	15,003	
Total Taxes	2,999,914	3,228,844	3,478,323	3,599,212	3,708,762	
From Federal Government	2,330,556	2,323,057	2,372,356	2,166,136	2,211,181	
From Cities, Towns and Counties	13,873	9,945	8,264	12,050	13,672	
From Private Sources	184,033	173,608	171,569	168,051	189,838	
Service Charge for Current Services	204,926	234,561	196,689	153,736	157,515	
Fines, Forfeitures & Penalties	47,290	43,800	47,908	52,386	55,033	
Vehicle Registration and Drivers Licenses	85,772	87,801	90,830	90,457	89,096	
Hunting, Fishing and Related Licenses	18,581	18,275	18,262	18,566	17,917	
Transferred from Bureau of Alcoholic Beverages	27,183	(155)	26	_	_	
Transferred from Lottery Commission	41,273	49,328	51,788	50,625	49,491	
Transferred from Other Funds	55,548	42,543	30,881	30,958	30,998	
Transferred for Revenue Sharing	(111,464)	(119,713)	(124,222)	(130,491)	(135,820)	
Income from Investments	7,464	13,078	16,228	9,672	5,861	
Other Revenues	9,496	13,094	9,207	11,680	30,266	
	2,914,531	2,889,224	2,889,786	2,633,826	2,715,049	
Other Financial Resources						
Proceeds of General Obligation Bonds	130,275	144,325	52,944	61,535	108,590	
Other	(11,191)	55,349	(89,766)	36,912	29,219	
<b>Total Revenues and Resources</b>	6,033,529	6,317,742	6,331,287	6,331,485	6,561,621	
Expenditures <sup>(1)</sup>						
Governmental Support & Operations	512,886	483,930	426,868	448,559	458,393	
Arts, Heritage & Cultural Enrichment	12,734	13,329	12,564	13,349	12,710	
Business Licensing & Regulation	47,060	52,025	55,207	60,357	65,603	
Economic Development & Workforce Training	182,623	177,525	163,136	164,201	151,141	
Education	1,358,734	1,427,663	1,496,135	1,620,175	1,668,137	
Health & Human Services	2,784,166	2,889,647	3,039,911	2,983,031	3,055,914	
Justice & Protection	330,457	373,969	410,304	396,099	396,502	
Manpower	_	-	ŕ	, -	-	
Natural Resources Development & Protection	199,504	184,554	187,130	202,609	198,049	
Transportation Safety & Development	479,893	494,062	497,402	494,624	522,473	
Total Expenditures	5,908,057	6,096,704	6,288,657	6,383,004	6,528,922	
Excess Resources Over (Under) Expenditures	125,472	221,038	42,630	(51,519)	32,699	
Excess resources over (onder) Experianties	123,172	221,030	,	(- , /	,,,,,	
Fund Equity July 1 of preceding calendar year	336,359	461,831	682,866	725,572	660,728	
Fund Equity June 30	\$ 461,831	\$ 682,869	<u>\$ 725,496</u>	<u>\$ 674,053</u>	\$ 693,427	

<sup>(1) 2004</sup> expenditures depict a statutory realignment of agencies among policy areas. Prior year amounts were not restated. Therefore, comparisons between 2004 and prior years may not be possible in certain instances.

<sup>(2)</sup>Fund Equity for General Fund as restated.

#### GENERAL FUND

#### COMBINED STATEMENT OF RESOURCES, EXPENDITURES AND CHANGES IN FUND EQUITY

## For the Years Ended June 30

(thousands \$000's)

	2004	2005	2006	2007	2008(6)
Revenues					
Taxes					
Sales, Use and Service Provider Tax	\$ 917,243	\$ 941,222	\$ 993,203	\$ 1,020,856	\$ 1,035,158
Individual Income Tax	1,164,070	1,277,638	1,254,511	1,353,934	1,443,468
Corporate Income Tax	111,616	135,863	188,015	183,853	207,093
Cigarette and Tobacco Tax	96,605	96,351	156,951	158,953	150,499
Inheritance and Estate Tax	32,076	32,256	75,331	54,820	39,891
Insurance Tax	72,206	75,669	76,066	74,452	72,293
Public Utilities Tax	27,991	25,403	20,627	16,317	16,858
Other Industry or Occupation Taxes	19,514	30,842	36,242	72,180	50,340
Real Estate Transfer Tax	22,196	24,113	24,595	22,207	17,465
Unorganized Territories Property Tax	10,709	10,623	11,559	11,376	12,217
Other Taxes	18,942	19,021	31,215	2,956	3,809
Total Taxes	2,493,168	2,669,001	2,868,315	2,971,904	3,049,092
From Federal Government	23,138	24,308	17,987	15,311	11,040
From Cities, Towns and Counties	5,894	1,768	57	116	163
From Private Sources	4,039	2,664	5,379	6,500	8.023
Service Charges for Current Services	110,827	81,126	35,196	30,256	26,157
Fines, Forfeitures & Penalties	38,219	35,507	37,781	41,415	44,466
Hunting, Fishing and Related Licenses	16,898	16,691	16,840	16,401	15,683
Transferred from Bureau of Alcoholic Beverages	27,183	(155)	26	0	0
Transferred from Lottery Commission	41,273	49,328	50,880	50,625	49,491
Transferred from Other Funds	31,545	24,233	15,090	15,051	18,823
Transferred from Other Funds Transferred for Revenue Sharing	(111,464)		(124,222)	(130,491)	(135,820)
Income from Investments	2,310	(119,713) 5,855	8,272	1,216	1,074
Other Revenues		232	224	4,247	,
Other Revenues	510 190,372	121,844	63,510	50,647	21,724 60,324
Other Financial Resources	190,372	121,644	03,310	30,047	00,324
Proceeds of General Obligation Bonds					
Other	(56,265)	27,688	(49,100)	14,134	31,074
Total Revenues and Resources	2,627,275	2,818,533		3,036,684	3,140,490
	2,027,273	2,616,333	2,882,725	3,030,084	3,140,490
Expenditures (5)					
Governmental Support & Operations (1)	302,843	297,169	228,574	253,529	245,992
Arts, Heritage & Cultural Enrichment	8,355	8,508	8,433	8,999	8,682
Business Licensing & Regulation	-	-	-	-	2
Economic Development & Workforce Training	48,019	41,756	45,361	40,668	38,253
Education (2)	1,145,855	1,206,089	1,277,692	1,419,036	1,471,239
Health & Human Services (3)	804,322	892,524	970,178	1,008,391	985,139
Justice & Protection	204,628	219,571	227,565	242,654	262,299
Manpower	-	-		-	-
Natural Resources Development & Protection	66,609	68,922	70,525	71,143	72,957
Transportation Safety & Development (4)	3,601	3,584	188		
Total Expenditures	2,584,232	2,738,123	2,828,516	3,044,420	3,084,563
Excess Resources Over (Under) Expenditures	43,043	80,410	54,209	(7,736)	55,927
Fund Equity July 1 of preceding calendar year	108,824	151,867	232,277	286,486	265,424
Fund Equity June 30	<u>\$ 151,867</u>	\$ 232,277	\$ 286,486	<u>\$ 278,750</u>	<u>\$ 321,351</u>

<sup>(1)</sup> Governmental Support & Operations includes the Governor's Office, the State Treasurer's Office and the Attorney General, Audit, Finance and Administration, Judicial, Legislative and State Departments.

<sup>(2)</sup> Education includes the Education Department, the Maine Technical College System, the Maine Maritime Academy and the University of Maine System.

<sup>(3)</sup> Health & Human Services includes the Human Services, Mental Health and Retardation and Corrections Departments.

<sup>(4)</sup> Transportation Safety & Development includes the Transportation Department.

<sup>(5)</sup> Beginning with 2004, expenditures depict a statutory realignment of agencies among policy areas. Prior year amounts were not restated. Therefore, comparisons between 2004 and prior years may not be possible in certain instances.

<sup>(6)</sup> Fund Equity as restated.

# HIGHWAY FUND STATEMENT OF RESOURCES, EXPENDITURES AND CHANGES IN FUND EQUITY For the Years Ended June 30 (thousands \$000's)

	2004	2005	2006	2007	2008
Revenues					
Taxes					
Gasoline, Use Fuel and Motor Carrier Tax	\$212,601	\$220,485	\$221,575	\$226,824	\$225,235
Other Taxes	1,514	1,089	1,201	1,169	1,748
Total Taxes	214,115	221,574	222,776	227,993	226,983
From Federal Government	-	-	-	-	465
Service Charges for Current Services	4,977	4,988	5,397	5,440	5,038
Fines, Forfeitures & Penalties	1,919	1,518	1,810	1,668	1,183
Vehicle Registration and Drivers Licenses	85,772	87,801	90,830	90,457	89,096
Income from Investments	720	1,441	1,834	1,106	1,152
Other Revenues	4,525	8,756	3,899	4,062	4,188
	97,913	104,504	103,770	102,733	101,122
Other Financial Resources					
Proceeds of General Obligation Bonds	-	-	-	-	-
Other	(18,412)	_(1,410)	(1,336)	15,179	6,185
<b>Total Revenues and Resources</b>	293,616	324,668	325,210	345,905	334,291
Expenditures (2)					
Governmental Support & Operations	30,773	34,239	34,304	35,405	37,646
Economic Development & Workforce Training	-	-	-	-	-
Justice & Protection	33,116	32,460	35,453	36,806	35,476
Natural Resources Development & Protection	34	30	33	40	28
Transportation Safety & Development (1)	219,420	232,868	245,443	272,746	276,294
Total Expenditures	283,343	299,597	315,233	344,997	349,444
Excess Resources Over (Under) Expenditures	10,273	25,071	9,977	908	(15,153)
Fund Equity July 1 of preceding calendar year	83,838	94,111	119,182	129,159	130,067
Fund Equity June 30	<u>\$ 94,111</u>	<u>\$ 119,182</u>	<u>\$129,159</u>	<u>\$130,067</u>	<u>\$114,914</u>

<sup>(1)</sup> Includes payment of debt service on bonds of the State previously issued for highway purposes.

<sup>(2)</sup> Beginning with 2004, expenditures depict a statutory realignment of agencies among policy areas. Prior year amounts were not restated. Therefore, comparisons between 2004 and prior years may not be possible in certain instances.

# OTHER SPECIAL REVENUES FUND STATEMENT OF RESOURCES, EXPENDITURES AND CHANGES IN FUND EQUITY

# For the Years Ended June 30 (thousands \$000's)

	2004	2005	2006	2007	2008
Revenues					
Taxes					
Sales, Use and Service Provider Tax	\$ 78,904	\$ 92,374	\$ 111,945	\$ 121,944	\$ 122,450
Individual Income Tax	62,310	67,778	68,538	73,229	78,422
Corporate Income Tax	5,692	6,929	9,589	9,332	9,410
Gasoline, Use Fuel and Motor Carrier Tax	3,443	3,548	4,314	4,390	4,365
Insurance Tax	26,910	17,657	27,042	14,985	29,740
Public Utilities Tax	21,840	25,112	25,348	24,441	32,705
Other Industry or Occupation Taxes	74,180	100,988	114,646	130,436	131,986
Real Estate Transfer Tax	6,216	8,882	9,358	7,148	7,220
Unorganized Territories Property Tax	5,557	6,641	7,795	8,488	6,941
Other Taxes	7,579	8,360	8,657	4,923	9,446
Total Taxes	292,631	338,269	387,232	399,316	432,687
From Federal Government	2,307,418	2,298,749	2,354,369	2,150,825	2,199,675
From Cities, Towns and Counties	7,979	8,177	8,207	11,934	13,509
From Private Sources	179,994	170,944	166,190	161,551	181,815
Service Charges for Current Services	89,122	148,448	156,096	118,040	126,320
Fines, Forfeitures & Penalties	7,152	6,775	8,317	9,303	9,385
Hunting, Fishing and Related Licenses	1,684	1,584	1,422	2,165	2,234
Transfers from Other Funds	24,003	18,310	16,699	15,907	12,676
Income from Investments	1,032	2,153	4,199	5,344	2,514
Other Revenues	4,189	3,938	5,080	3,371	4,355
	2,622,573	2,659,078	2,720,579	2,478,440	2,552,483
Other Financial Resources					
Proceeds of General Obligation Bonds	-	-	-	-	-
Other	77,610	31,708	(37,337)	10,008	(8,172)
Total Revenues and Resources	2,992,814	3,029,055	3,070,474	2,887,764	2,976,998
Expenditures (1)					
Governmental Support & Operations	163,332	143,526	154,236	154,215	167,300
Arts, Heritage & Cultural Enrichment	3,618	3,247	3,372	3,791	3,751
Business Licensing & Regulation	47,060	52,025	55,207	60,357	65,601
Economic Development & Workforce Training	126,004	112,620	110,875	113,633	105,163
Education	181,629	187,699	186,611	192,720	184,633
Health & Human Services	1,978,250	1,996,523	2,067,953	1,972,766	2,068,054
Justice & Protection	92,448	99,552	146,474	116,260	98,281
Manpower	-	-	-	-	-
Natural Resources Development & Protection	121,864	121,702	110,776	127,570	121,020
Transportation Safety & Development	208,710	224,576	239,314	182,571	173,491
Total Expenditures	2,922,915	2,941,470	3,074,818	2,923,883	2,987,294
Excess Resources Over (Under) Expenditures	69,899	87,585	(4,344)	(36,119)	(10,295)
Fund Equity July 1 of preceding calendar year	118,074	_187,973	275,558	271,214	235,095
Fund Equity June 30	<u>\$ 187,973</u>	<u>\$ 275,558</u>	<u>\$ 271,214</u>	<u>\$ 235,095</u>	\$ 224,800

<sup>(1)</sup> Beginning with 2004, expenditures depict a statutory realignment of agencies among policy areas. Prior year amounts were not restated. Therefore, comparisons between 2004 and prior years may not be possible in certain instances.


# GOVERNMENTAL FUNDS COMBINED BALANCE SHEETS

JUNE 30, 2008 (thousands \$000's)

	Total (Memorandum) (only)	General Fund	HIGHWAY Fund	Other Special Revenues	Capital Projects	Debt Service
ASSETS						
Equity in Treasurer's Cash Pool	\$ 357,929	\$ 99,801	\$ 22,899	\$ 225,936	\$ 6,185	\$ 5,108
Cash - Other	21,457	124	116	46	21,171	_
Accounts, Notes and Grants Receivable						
Net of Reserves for Uncollectible Accounts	329,460	236,719	81,878	10,863	_	-
Due from Other Funds	6,954	3,542	37	3,375	-	-
Working Capital Advances to Other Funds	16,877	111	16,766	-	-	-
Prepaid Expenses and Other Assets	2,961	2,989	1	(29)		<u>-</u>
TOTAL ASSETS	735,638	343,286	119,697	240,191	27,356	5,108
LIABILITIES AND EQUITY						
LIABILITIES:						
Accounts Payable	19,421	9,054	4,768	5,498	101	-
Other Liabilities	22,789	12,881	15	9,893		<u>-</u>
TOTAL LIABILITIES	42,210	21,935	4,783	15,391	101	
EQUITY:						
Reserved for Encumbrances	104,083	24,832	2,223	66,849	10,179	-
Reserved for Authorized Expenditures	302,351	93,814	33,366	158,095	17,076	-
Reserved for Utility Loans	62	-	62	-	-	-
Working Capital Advances to Other Funds	16,877	111	16,766	-	-	-
Designated for Other Purposes	106,711	47,194	59,661	(144)	-	-
Budget Stabilization Fund	128,877	128,877	-	-	-	-
Unappropriated Surplus	34,467	26,523	2,836			5,108
TOTAL EQUITY	693,428	321,351	114,914	224,800	27,255	5,108
TOTAL LIABILITIES AND EQUITY	<u>\$ 735,638</u>	<u>\$ 343,286</u>	<u>\$ 119,697</u>	<u>\$ 240,191</u>	<u>\$ 27,356</u>	<u>\$ 5,108</u>

# GENERAL FUND UNAPPROPRIATED SURPLUS For the Years Ended June 30

	General Fund Unappropriated Surplus (Million)	General Fund Revenues (Million)	Surplus as Percentage of Revenues
2008	\$26.5	\$3,109.4	0.85%
2007	17.6	3,022.6	0.58%
2006	14.5	2,931.8	0.50%
2005	33.7	2,790.8	1.21%
2004	14.9	2,683.5	0.55%
2003	28.9	2,394.7	1.21%
2002	0.0	2,331.7	0%
2001	38.8	2,390.6	1.62%
2000	300.9	2,500.9	12.03%
1999	229.2	2,336.1	9.81%
1998	98.3	2,111.9	4.65%
1997	21.1	1,863.1	1.13%
1996	25.8	1,766.4	1.46%
1995	4.4	1,671.7	.26%
1994	3.8	1,623.8	.23%
1993	4.1	1,561.4	.26%
1992	13.3	1,512.4	.88%
1991	3.5	1,424.0	.24%
1990	61.0	1,420.3	4.22%
1989	163.1	1,431.5	11.39%
1988	134.5	1,283.7	10.40%



# STATE OF MAINE GENERAL OBLIGATION BONDS

# **APPENDIX C**

# **Certain Revenues of the State (Unaudited)**

	Page
Undedicated Revenues, General Fund, Fiscal Years Ended June 30, 2005 and June 30, 2006	C-2
Undedicated Revenues, General Fund, Fiscal Years Ended June 30, 2007 and June 30, 2008	C-3
Undedicated Revenues, General Fund, Ten Months Ended April 30, 2009	C-4
Highway Fund Revenues, Fiscal Years Ended June 30, 2005 and June 30, 2006	C-5
Highway Fund Revenues, Fiscal Years Ended June 30, 2007 and June 30, 2008	C-6
Highway Fund Revenues, Ten Months Ended April 30, 2009	C-7

### STATE OF MAINE UNDEDICATED REVENUES GENERAL FUND

#### FISCAL YEARS ENDED JUNE 30, 2005 AND JUNE 30, 2006

	2005				2006				
	Actual	Budget	Actual More/(Less)	Percent More/(Less)	Actual	Budget	Actual More/(Less)	Percent More/(Less)	
Sales and Use Tax	\$ 896,576,322	\$ 899,710,000	\$ (3,133,678)	(0.3)%	\$ 946,174,276	\$ 930,641,080	\$ 15,533,196	1.7%	
Service Provider Tax	44,645,517	44,200,000	445,517	1.0	47,028,431	46,494,165	534,266	1.1	
Individual Income Tax	1,270,225,329	1,259,880,674	10,344,655	0.8	1,254,510,746	1,228,307,845	26,202,901	2.1	
Corporate Income Tax	135,862,913	123,300,647	12,562,266	10.2	188,015,557	175,150,000	12,865,557	7.3	
Cigarette and Tobacco Tax	96,350,704	96,019,864	330,840	0.3	156,951,370	151,738,325	5,213,045	3.4	
Public Utilities Tax	25,403,214	25,300,000	103,214	0.4	20,627,030	21,440,000	(812,970)	(3.8)	
Insurance Companies Tax	75,669,053	69,615,872	6,053,181	8.7	76,065,864	72,141,931	3,923,933	5.4	
Inheritance & Estate Tax	32,255,727	31,542,767	712,960	2.3	75,330,514	70,099,322	5,231,192	7.5	
Property Tax - Unorganized Territory	10,622,666	10,580,086	42,580	0.4	11,559,305	11,278,476	280,829	2.5	
Income from Investments	5,854,625	4,896,463	958,162	19.6	8,271,870	6,563,582	1,708,288	26.0	
Transfer to Municipal Revenue Sharing	(119,712,814)	(118,681,657)	(1,031,157)	(0.9)	(124,222,180)	(121,410,248)	(2,811,932)	(2.3)	
Transfer from Liquor Commission	21,467	-	21,467	- ′	25,653	-	25,653	-	
Transfer from Lottery Commission	49,328,102	50,292,750	(964,648)	(1.9)	50,879,646	50,334,250	545,396	1.1	
Other Revenues	267,742,227	264,281,977	3,460,250	1.3	220,607,603	214,959,376	5,648,227	2.6	
Transfer to Sales Tax									
Reserve/ME Rainy Day	<del>_</del>				<del>_</del>				
<b>Total Undedicated Revenue</b>	\$2,790,845,053	\$2,760,939,443	<u>\$29,905,610</u>	1.1%	\$2,931,825,685	\$2,857,738,104	<u>\$74,087,581</u>	<u>2.6%</u>	

### STATE OF MAINE UNDEDICATED REVENUES GENERAL FUND

#### FISCAL YEARS ENDED JUNE 30, 2007 AND JUNE 30, 2008

	2007				2008				
	Actual	Budget	Actual More/(Less)	Percent More/(Less)	Actual	Budget	Actual More/(Less)	Percent More/(Less)	
Sales and Use Tax	\$ 971,455,721	\$ 974,740,367	\$ (3,284,646)	(0.3)%	\$ 983,057,278	\$ 978,060,502	\$ 4,996,776	0.5%	
Service Provider Tax	49,400,532	48,911,765	488,767	1.0	52,100,664	51,181,910	918,754	1.8	
Individual Income Tax	1,353,934,495	1,347,619,508	6,314,987	0.5	1,443,468,204	1,400,047,321	43,420,883	3.1	
Corporate Income Tax	183,851,533	172,078,755	11,772,778	6.8	184,514,568	182,170,000	2,344,568	1.3	
Cigarette and Tobacco Tax	158,953,466	158,502,981	450,485	0.3	150,499,432	154,786,180	(4,286,748)	(2.8)	
Public Utilities Tax	16,317,029	16,891,746	(574,717)	(3.4)	16,858,472	17,476,987	(618,515)	(3.5)	
Insurance Companies Tax	74,452,542	76,336,389	(1,883,847)	(2.5)	72,292,532	76,751,673	(4,459,141)	(5.8)	
Inheritance & Estate Tax	54,820,038	55,465,498	(645,460)	(1.2)	39,890,577	44,562,240	(4,671,663)	(10.5)	
Property Tax - Unorganized Territory	11,376,293	11,597,312	(221,019)	(1.9)	12,217,081	12,611,986	(394,905)	(3.1)	
Income from Investments	1,215,836	1,517,319	(301,483)	(19.9)	1,074,143	950,648	123,495	13.0	
Transfer to Municipal Revenue Sharing	(130,490,756)	(129,710,869)	(779,887)	(0.6)	(135,820,176)	(133,184,448)	(2,635,728)	(2.0)	
Transfer from Lottery Commission	50,624,741	50,334,250	290,491	0.6	49,491,086	49,154,250	336,836	0.7	
Other Revenues	223,683,920	220,713,733	2,970,187	1.3	218,175,129	206,171,173	12,003,956	5.8	
Transfer to Sales Tax									
Reserve/ME Rainy Day						<del>_</del>			
Total Undedicated Revenue	\$3,019,595,390	\$3,004,998,754	\$14,596,636	0.5%	\$3,087,818,991	\$3,040,740,422	\$47,078,569	1.5%	

# C-4

# STATE OF MAINE PRELIMINARY UNDEDICATED REVENUES GENERAL FUND

#### **TEN MONTHS ENDED APRIL 30, 2009**

	Month				Year to Date				Total Budgeted
	Actual	Budget	Variance Over/ (Under)	Percent Over/ (Under)	Actual	Budget	Variance Over/ (Under)	Percent Over/ (Under)	Fiscal Year Ending 6/30/09
Sales and Use Tax	\$ 64,419,676	\$ 64,419,676	\$ 0	0.0%	\$ 697,222,167	\$ 697,222,167	\$ 0	0.0%	\$ 929,698,051
Service Provider Tax	4,387,674	4,455,326	(67,652)	(1.5)	39,871,988	40,071,317	(199,329)	(0.5)	53,452,742
Individual Income Tax	215,235,610	215,235,610	0	0.0	999,900,018	999,900,020	(2)	(0.0)	1,281,982,990
Corporate Income Tax	18,518,077	18,518,077	0	0.0	110,931,941	110,931,941	0	0.0	148,940,000
Cigarette and Tobacco Tax	12,871,779	12,871,779	0	0.0	119,730,926	119,730,926	0	0.0	143,213,844
Public Utilities Tax	-	-	-	-	231,231	231,238	(7)	(0.0)	18,405,029
Insurance Companies Tax	9,991,073	9,476,177	514,896	5.4	39,562,792	35,823,711	3,739,081	10.4	71,978,985
Estate Tax	1,742,574	1,742,574	0	0.0	22,507,370	22,507,369	1	0.0	34,335,010
Property Tax - Unorganized Territory	-	-	-	-	10,995,373	11,006,279	(10,906)	(0.1)	12,969,540
Income from Investments	(119,363)	(119,363)	0	0.0	1,255,748	1,019,773	235,975	23.1	1,154,221
Transfer to Municipal Revenue Sharing	(15,430,613)	(15,430,613)	0	0.0	(94,244,234)	(94,353,242)	109,008	0.1	(123,539,567)
Transfer from Lottery Commission	4,411,847	4,000,000	411,847	10.3	41,559,579	42,147,130	(587,551)	(1.4)	49,549,250
Other Revenues	22,907,273	22,200,756	706,517	3.2	163,427,628	164,599,059	(1,171,431)	(0.7)	210,393,288
<b>Total Undedicated Revenue</b>	\$338,935,607	\$337,369,999	<u>\$ 1,565,608</u>	(0.5)%	\$2,152,952,527	\$2,150,837,688	<u>\$ 2,114,839</u>	(0.1)%	\$2,832,533,383

NOTES: (1) Included in the above is \$15,430,613 for the month and \$94,244,234 year to date that was set aside for Revenue Sharing with cities and towns.

- (2) The amounts set forth above under the headings "Month Budget," "Year to Date Budget" and "Total Budgeted" reflect estimated reductions in projected revenue provided by the Maine State Revenue Forecasting Committee in its May 1, 2009 report. For additional information concerning the revisions to the State's fiscal year 2009 budget, see "Revenues of the State General," including the table therein, in Appendix A to this Official Statement.
- (3) This report has been prepared from preliminary month end figures and is subject to change.

# C-5

# STATE OF MAINE HIGHWAY FUND REVENUES

# FISCAL YEARS ENDED JUNE 30, 2005 AND JUNE 30, 2006

	2005		200	2006		
	<u>Actual</u>	Budget	Actual	<u>Budget</u>		
Fuel Taxes	\$220,484,728	\$220,838,729	\$221,575,309	\$226,776,993		
Motor Vehicle Registration & Fees	84,645,422	81,378,234	87,658,962	87,172,358		
Inspection Fees	4,260,059	4,281,459	4,373,692	4,397,970		
Fines, Forfeits & Penalties	1,518,580	1,890,359	1,809,813	1,973,665		
Earnings on Investments	1,440,739	1,059,903	1,833,807	1,300,000		
All Other Revenues	13,728,627	13,817,473	9,294,574	9,286,173		
TOTAL	<u>\$326,078,155</u>	<u>\$323,266,157</u>	<u>\$326,546,157</u>	\$330,907,159		

Source: Revenue Highway General Accounting

# C-6

# STATE OF MAINE HIGHWAY FUND REVENUES FISCAL YEARS ENDED JUNE 30, 2007 AND JUNE 30, 2008

	200	07	200	8
_	<u>Actual</u>	Budget	Actual	Budget
Fuel Taxes	\$226,824,018	\$227,484,941	\$225,235,339	\$223,368,718
Motor Vehicle Registration & Fees	87,291,874	86,476,317	86,094,837	85,953,481
Inspection Fees	4,342,519	4,379,756	4,193,874	4,468,458
Fines, Forfeits & Penalties	1,668,000	2,018,239	1,747,986	1,794,049
Earnings on Investments	1,105,987	795,000	1,152,491	1,000,000
All Other Revenues	9,588,686	9,603,076	9,712,051	9,771,333
TOTAL	\$330,821,084	<u>\$330,757,329</u>	<u>\$328,136,579</u>	\$326,356,039

Source: Revenue Highway General Accounting


## STATE OF MAINE PRELIMINARY HIGHWAY FUND REVENUES

## **TEN MONTHS ENDED APRIL 30, 2009**

	Month							Total Budgeted		
-	Actual	Budget	Varianc Over/(und		Percent Over/ (under)	Actual	Budget	Variance Over/(under)	Percent Over/ (under)	Fiscal Year Ending 6-30- 2009
Fuel Taxes	\$16,481,675	\$16,481,675	\$	0	0.0%	\$161,679,510	\$161,679,510	\$ 0	0.0%	\$217,243,255
Motor Vehicle Registration & Fees Inspection Fees	7,869,867 438,329	7,869,867 438,329		0	0.0	72,979,931 3,262,177	74,685,358 3,660,563	(1,705,427) (398,386)	(2.3) (10.9)	92,284,651 3,996,421
Fines, Forfeits & Penalties	172,306	144,582	27,7	724	19.2	1,478,016	1,461,451	16,565	1.1	1,795,049
Earnings on Investments	24,647	24,647		0	0.0	405,020	405,020	0	0.0	458,392
All Other	490,008	490,008		0	0.0	8,155,107	8,299,715	(144,608)	(1.7)	9,401,872
Total Revenue	\$25,476,832	\$25,449,108	\$ 27,	<u>724</u>	<u>0.1%</u>	\$247,959,760	\$250,191,617	<u>\$(2,231,857)</u>	(0.9)%	\$325,149,639

Note: This report has been prepared from preliminary month end figures and is subject to change.

The amounts set forth above under the headings "Month – Budget," "Year to Date – Budget" and "Total Budgeted" reflect estimated reductions in projected revenue provided by the Maine State Revenue Forecasting Committee in its May 1, 2009 report. For additional information concerning the revisions to the State's fiscal year 2009 budget, see "Revenues of the State – General," including the table therein, in Appendix A to this Official Statement.



# STATE OF MAINE GENERAL OBLIGATION BONDS

# APPENDIX D

# Selected Information Regarding Authorized and Outstanding Debt of the State

	Page
Authorized Expenditures	D-2
General Fund Bonds, Debt Service Requirements to Maturity, June 30, 2008	D-6
Highway Fund Bonds, Debt Service Requirements to Maturity, June 30, 2008	D-6
Information Regarding Lease Financing Agreements	D-7
Debt Ratios	D-8
Debt Ratio Statistics.	D-8
Debt Service Paid Over Past Ten Fiscal Years	D-9
Bonds Outstanding at June 30 of Certain Fiscal Years	D-9

# D-2

#### AUTHORIZED EXPENDITURES

The purposes for which authorized expenditures may be made, the expending department or agency, the authorizing acts and the balances of authorized expenditures were as of the date hereof as follows:

Agency	ncy Law Description		Acct Codes		Bond Sale xable	Total Bond Sale Tax- Exempt	Balance of Authorized but Unissued After June Bond Sale
DAG	2007 PL, Chapter 39	Agricultural water source development grant program. Provides funds to assist farmers in the development of environmentally sound water sources to manage weather- related risk and to comply with in-stream flow rules that will leverage \$375,000 in other funds	018-01A-0833-02	¢		6750,000	£250,000
DECD	2005 PL, Chapter	Provides funds for the Maine Biomedical Research Fund to support capital infrastructure and equipment.	018-19A-0617-04	\$	-	\$750,000	\$250,000
	462	support capital infrastructure and equipment.		\$	-	\$750,000	\$1,250,000
DECD	2005 PL, Chapter 462	Provides funds for the Marine Infrastructure and Technology Fund administered by the Maine Technology Institute.	018-19A-0995-02	\$	<u>-</u>	\$250,000	\$250,000
DECD	2007 PL, Chapter 39	Provides funds to make investments, under the Riverfront Community Development Program established in the Maine Revised Statutes, Title 5, section 13083-T, in competitive river-based community and economic revitalization projects, which must be matched with at least \$10,000,000	018-19A-Z084-01	\$	_	\$5,000,000	s -
DECD	2007 PL, Chapter	Provides funds so that eligible municipalities may apply for a public service infrastructure grant or loan from The Municipal Investment Trust Fund.	018-19A-0069-08			. , ,	
DEP	39 2007 PL, Chapter	SRF	018-06A-0248-46	\$	-	\$1,500,000	\$ -
DEP	39 2007 PL, Chapter 39	Waste Water Construction grants	018-06A-0248-47	\$ \$		\$1,700,000 \$750,000	\$ -
DEP	2007 PL, Chapter	Community Grants	018-06A-0248-48	\$		\$550,000	\$450,000
DEP	2007 PL, Chapter	Hazardous Waste	018-06A-0247-51	\$		\$700,000	\$1,300,000
DEP	2007 PL, Chapter	Landfills	018-06A-0247-41	\$		\$800,000	\$ -
DEP	2007 PL, Chapter	Industrial landfills		\$		\$ -	\$300,000

DEP	2007	1	018-06A-0250-18	ı		I		I	ı
DEI	PL,	A in	018-00A-0230-18						
	Chapter	Air quality							
DEP	39 2007		018-06A-0248-49	\$	-		\$300,000	\$	-
DEP	PL,		018-06A-0248-49						
	Chapter	Wastewater treatment							
	673			\$	-	\$	-		\$1,700,000
DHHS	2007		018-10A-0143-10						
	PL, Chapter	Drinking Water Program							
	39			\$	-		\$700,000	\$	-
DHHS	2007		018-10A-0143-11						
	PL, Chapter	Drinking water program							
	673			\$	_		\$1,700,000	\$	_
DIFW	2007		018-09A-0530-01	,			, , ,	,	
	PL,	Dam Repair							
	Chapter 39	" T"		\$	_		\$200,000		\$100,000
DIFW	2007		018-09A-0535-02	Ψ			\$200,000		\$100,000
	PL,	Hatchery Rehab							
	Chapter 39	Tracellery Remain		6			£745.000		¢1 255 000
DOC	2007		018-04A-0246-49	\$	-		\$745,000		\$1,255,000
Вос	PL,	Bureau of Parks and Lands. Provides funds to make necessary	010-04/1-02-10-47						
	Chapter	capital improvements in the State's parks and historic sites.							
DOE	39 2005		010 05 4 0027 01	\$	-		\$5,053,000		\$1,197,000
DOE	PL,	Provides funds for the development of the Sunrise Business	018-05A-0837-01						
	Chapter	and Career Center in the Town of Jonesboro							
	462			\$	-	\$	-		\$762,000
DOT	2007 PL,		016-17A-0406-96						
	Chapter	Highway and Bridge Improvements							
	39			\$	-		\$40,000,000	\$	-
DOT	2007		017-17C-0346-60						
	PL, Chapter	Portland IMT							
	39			\$	-	\$	-		\$300,000
DOT	2007		017-17E-0350-61						
	PL, Chapter	IRAP,FRIP, and State Rail Track Improvement							
	39			\$	_	\$	_		\$1,200,000
DOT	2005		018-17A-0443-58			·			, -,,,,,,,
	PL,	Transit and Bus Improvements							
	Chapter 462			s			\$150,000	\$	_
DOT	2007		018-17A-0443-62	Ψ			\$150,000	Ψ	-
	PL,	Buses, FRIP, and State Rail Track Capital Imp.							
	Chapter 39	Dasso, 1 Kii, and State Kan 11ack Capital Imp.					¢2 500 000	e	
DOT	2005		018-17B-0294-57	\$	-		\$2,500,000	\$	-
DO1	PL,	A :	010-1/ <b>D-</b> 027 <b>4-</b> 3/						
	Chapter	Airports							
	462			\$	-		\$650,000	\$	-

DOT	2007	I	018-17B-0294-63	ĺ			l	
DOI	PL,	Aviation	010 1715 0251 03					
	Chapter 39			\$	-	\$350,000		\$1,850,000
DOT	2005		018-17C-0346-56	,		, , , , , , , , , , , , , , , , , , ,		, , , , , , , , ,
	PL, Chapter	Ferry Vessels and facilities						
	462			\$	-	\$850,000		\$1,750,000
DOT	2007		018-17C-0346-60					
	PL, Chapter	SHIP and Searsport Study						
	39			\$	-	\$500,000		\$400,000
DOT	2007 PL,		018-17E-0350-61					
	Chapter	Mountain Div and Trails						
DOT	39 2007		018-17A-0406-96	\$	-	\$350,000		\$150,000
DOT	PL,	Highway and Bridge Repair	018-1/A-0400-90					
	Chapter 39	riigiiway and Bridge Repair		\$		\$10,000,000	\$	
DOT	2007		018-17C-0346-67	3	-	\$10,000,000	Э	-
	PL,	Ferry and Port-Casco Bay Island Transit District, Bulkhead						
	Chapter 39	and wharf		\$	_	\$250,000		\$950,000
DOT	2007		018-17B-0294-66	Ψ		\$230,000		\$750,000
	PL,	State funded aviation projects						
	Chapter 39			\$	-	\$ -		\$200,000
DOT	2007		018-17A-0443-65					
	PL, Chapter	Transit and Bus-						
	39			\$	-	\$1,000,000	\$	-
DOT	2007 PL,		018-17E-0350-64					
	Chapter	Pedestrian and Bike						
DOT	39		015 155 0250 (0	\$	-	\$200,000		\$750,000
DOT	2007 PL,		017-17E-0350-69					
	Chapter	Rail-taxable						
DOT	39 2007				\$8,425,000	\$ -	\$	-
DOI	PL,	Rail-Rockland Branch Station Community Investments						
	Chapter 39, G	Kan-Rockland Branch Station Community investments		\$	_	\$ -		\$500,000
DOT	2007		018-17E-0350-69	Ψ		<b>5</b>		\$300,000
	PL,	Rail-Tax-Exempt, Mountain division rebuild						
	Chapter 39,G			\$	-	\$750,000	\$	-
MCCS	2007	Provides funds for interior and exterior building renovations,	018-99T-0560-17			,		
	PL, Chapter	improvements and additions at all campuses of the Maine						
	39	Community College System.		\$	-	\$10,500,000		\$3,300,000
MMA	2007 PL,	Provides funds for interior and exterior building renovations,	018-75A-0362-03					
	Chapter	improvements and additions at the Maine Maritime Academy Campus.						
	39	Campus.		\$	-	\$750,000	\$	-

MSCAF   2007   Chapter   2007   2007   Chapter   2007   200	MRDA	2007		017-99Q-0974-02	l					1
MSCAF   Provides funds for the New Century Community Program   Provides funds for the New Century Community program. Provides funds to revisitate obstitution area preserve and strengthen site and community instoric and cultural assets and expand access to digital and educational resources.   Society and agriculture, information to proceed to the use of Provides funds to the use of Provides funds for research, development and community instoric and cultural assets and expand access to digital and educational resources.   Society and agriculture, information technology, advanced technology, advanced technology, and precision annual funds to the use of Provides funds in the Intelligent of the Intelligent of the Intelligent of Provides funds for research, development and marries technology, composite materials technology, and precision annual funds to provide technology, advanced technology, and precision annual funds to provide technology, and precision annual funds to provide for the use of Provides funds in an Intelligent of Provides funds in order to leverage statistics, withful and for some receivation, and working susterform precervation and working susterform		Chapter	Maine Rural Development Authority			\$1,000,000	\$	_	\$	_
P1, Chapter 39 community instore and cultural assets and expand access to digital and educational resources.  MT1 P1, Chapter 39 privides funds for research, development and community historic and cultural assets and expand access to digital and educational resources.  MT2 P1, Chapter 39 privides funds for research, development and commercialization as prioritized by the Office of Innovation's 200 Science and Technology, Action Plan for Maine. The funds must be allocated to biotechnology, acquired by the Office of Innovation's and marine technology, composite materials technology, environmental technology, daywared technologics for forestry and agriculture, information technology and precision manufacturing technology through a competitive process, and must be awarded to Maine-based public and private entities to leverage multing technology through a competitive process, and must be awarded to Maine-based public and private entities to leverage multing technology through a competitive process, and must be awarded to Maine-based public and private entities to leverage and must be awarded to Maine-based public and private entities to leverage and must be awarded to Maine-based public and private entities to leverage and access, outdoor recreation, wildlife and fish habitat, farmland preservation and working waterfront preservation and preservation and working waterfront preservation provides for the use of bond proceeds to be used for the acquisition of land and interest in land for working waterfront preservation and preservation of land and interest in land for conservation; water access, with must receive 13 17,00,000 under the conservation; water access, with must receive 13 17,00,000 under the conservation; water access, with must receive 13 17,00,000 under the conservation; water access with must receive 13 17,00,000 under the conservation; water access with must receive 13 17,00,000 under the conservation; water access, with must receive 13 17,00,000 under the conservation; water access which must receive	MSCAF	2005 PL, Chapter	Provides funds for the New Century Community Program	018-94O-0904-25	\$			\$50,000	,	\$50,000
MTI   PL, Chapter   39   Provides funds for research, development and commercialization as prioritized by the Office of Innovation's 2005 Science and Technology, aquaculture and marrine technology, advanced technology, aquaculture and marrine technology, advanced technology, adva	MSCAF	PL, Chapter	revitalize downtown areas preserve and strengthen state and community historic and cultural assets and expand access to	018-940-0904-26	\$	1		\$975,000		\$1,025,000
SPO   2005   Provides for the use of bond proceeds to be used for the acquisition of land and interest in land for conservation, water decess, outdoor recreation, wildlife and fish habitat, farmland preservation and working waterfront preservation and working waterfront preservation of land and interest in land for working waterfront preservation of land and interest in land for working waterfront preservation   S	MTI	PL, Chapter	commercialization as prioritized by the Office of Innovation's 2005 Science and Technology Action Plan for Maine. The funds must be allocated to biotechnology, aquaculture and marine technology, composite materials technology, environmental technology, advanced technologies for forestry and agriculture, information technology and precision manufacturing technology through a competitive process, and must be awarded to Maine-based public and private entities to	017-19A-0995-01		\$15,000,000	s	_		\$35,000,000
SPO 2005 PL, Chapter 462  SPO 2007 PL, Chapter 39  SPO 2005 PL, Chapter 462  SPO 2007 PL, Chapter 462  SPO 2007 PL, Chapter 39  SPO 2007 PL, Chapter 462  SPO 300 PROVIDES funds for the Laboratory for Surface Science 462  SPO 300 PROVIDES funds for interior and exterior building renovations, improvements and additions at all campuses of the University of Maine System.  SPO 313,500,000 SPO 36,000,000	SPO	PL, Chapter	Provides for the use of bond proceeds to be used for the acquisition of land and interest in land for conservation, water access, outdoor recreation, wildlife and fish habitat, farmland	018-07B-0060-03	\$	±10,000,000	¥	\$7,900,000	¢	\$35,000,000
SPO 2007 PL, Chapter 39 Provides funds to be used for working waterfront preservation in order to leverage \$3,000,000 in other funds to be used for the acquisition of land and intertest in land preservation; wildlife and fish habitat; and farmland preservation, which much receive \$1,700,000; outdoor recreation; wildlife and fish habitat; and farmland preservation, which much receive \$1,700,000.  SPO 2007 PL, Chapter 39 Provides funds to be used for working waterfront preservation in order to leverage \$3,000,000 in other funds.  SPO 2005 PL, Chapter 462 Technology  UMS 2007 PL, Chapter 462 Provides funds for the Laboratory for Surface Science Technology  Provides funds for interior and exterior building renovations, improvements and additions at all campuses of the University of Maine System.  Olaboratory acquired to the Science and additions at all campuses of the University of Maine System.  Olaboratory acquired to the Science	SPO	2005 PL, Chapter	Provides for the use of bond proceeds to be used for the acquisition of land and interest in land for working waterfront	018-07B-0060-04		_		, ,		_
SPO 2007 PL, Chapter 39 Provides funds to be used for working waterfront preservation in order to leverage \$3,000,000 in other funds.  UMS 2005 PL, Chapter 462 Provides funds for the Laboratory for Surface Science Technology  UMS 2007 PL, Chapter 462 Provides funds for interior and exterior building renovations, improvements and additions at all campuses of the University of Maine System.  O18-07B-0060-06  S - \$1,000,000  \$2,000,000  \$2,000,000  \$200,000 \$ \$ \$200,000 \$ \$200,000 \$ \$200,000 \$ \$ \$200,000 \$ \$ \$200,000 \$ \$ \$200,000 \$ \$ \$200,000 \$ \$ \$200,000 \$ \$ \$200,000 \$ \$ \$200,000 \$ \$ \$ \$200,000 \$ \$ \$200,000 \$ \$ \$200,000 \$ \$ \$200,000 \$ \$ \$200,000 \$ \$ \$200,000 \$ \$ \$200,000 \$ \$ \$200,000 \$ \$ \$200,000 \$ \$ \$200,000 \$ \$ \$200,000 \$ \$ \$200,000 \$ \$ \$200,000 \$ \$ \$200,000 \$ \$ \$ \$200,000 \$ \$ \$200,000 \$ \$ \$ \$200,000 \$ \$ \$ \$ \$200,000 \$ \$ \$ \$ \$ \$200,000	SPO	2007 PL, Chapter	leverage \$8,500,000 in other funds to be used for the acquisition of land and interest in land for conservation; water access, which must receive \$1,700,000; outdoor recreation; wildlife and fish habitat; and farmland preservation, which	018-07B-0060-05					7	\$14,000,000
UMS 2005 PL, Chapter 462  UMS 2007 PL, Chapter 39  Provides funds for the Laboratory for Surface Science Technology  017-78A-0361-07  018-78A-0361-07  018-78A-0361-15  \$200,000 \$ - \$200,000  \$200,000 \$ - \$200,000  \$300,000 \$ - \$300,000  \$400,000 \$ - \$13,500,000  \$400,000 \$ - \$13,500,000  \$400,000 \$ - \$13,500,000  \$400,000 \$ - \$13,500,000	SPO	PL, Chapter	Provides funds to be used for working waterfront preservation	018-07B-0060-06	Ψ			\$5,000,000		#X 1,000,000
UMS 2007 PL, Chapter 39 Provides funds for interior and exterior building renovations, improvements and additions at all campuses of the University of Maine System. \$ - \$13,500,000 \$6,000,000	UMS	PL, Chapter		017-78A-0361-07	\$	- -	¢.	. , ,		\$2,000,000
	UMS	2007 PL, Chapter	improvements and additions at all campuses of the University	018-78A-0361-15	\$		\$			\$200,000
					¥			. , ,		\$83,439,000

# GENERAL FUND BONDS<sup>1</sup> **Debt Service Requirements to Maturity** June 30, 2008

Fiscal Year	Principal	Interest	Total
2009	\$65,685,000.00	\$15,179,119.69	\$80,864,119.69
2010	61,570,000.00	12,410,688.02	73,980,688.02
2011	56,205,000.00	9,734,844.27	65,939,844.27
2012	54,100,000.00	7,550,823.66	61,650,823.66
2013	51,340,000.00	5,473,642.06	56,813,642.06
2014	35,110,000.00	3,488,558.96	38,598,558.96
2015	28,590,000.00	2,146,419.48	30,736,419.48
2016	13,280,000.00	1,179,106.50	14,459,106.50
2017	8,045,000.00	584,847.40	8,629,847.40
2018	4,650,000.00	215,367.80	4,865,367.80
	<del></del>	<u>-</u> -	
TOTAL	\$378,575,000.00	\$57,963,417.84	\$436,538,417.84

# HIGHWAY FUND BONDS<sup>2</sup> **Debt Service Requirements to Maturity** June 30, 2008

Fiscal Year	Principal	Interest	Total
2009	\$13,505,000.00	\$3,848,227.09	\$17,353,227.09
2010	11,820,000.00	3,373,241.26	15,193,241.26
2011	11,825,000.00	2,952,081.88	14,777,081.88
2012	9,905,000.00	2,520,793.75	12,425,793.75
2013	9,905,000.00	2,157,100.00	12,062,100.00
2014	9,180,000.00	1,759,787.50	10,939,787.50
2015	8,455,000.00	1,387,162.50	9,842,162.50
2016	8,455,000.00	1,008,287.50	9,463,287.50
2017	8,455,000.00	646,437.50	9,101,437.50
2018	5,755,000.00	263,750.00	6,018,750.00
TOTAL	97,260,000.00	19,916,868.98	117,176,868.98
ТОТАТ	¢475 025 000 00	Ф77 000 <b>2</b> 07 0 <b>2</b>	Φ552 715 <b>2</b> 97 9 <b>2</b>
TOTAL	<u>\$475,835,000.00</u>	<u>\$77,880,286.82</u>	<u>\$553,715,286.82</u>

Highway Fund, see "Fiscal Management - The Accounting System" herein.

D-6

<sup>&</sup>lt;sup>1</sup> General Fund Bonds are expected to be paid from amounts in the General Fund. For a description of the General Fund, see "Fiscal Management - The Accounting System" herein.

Highway Fund Bonds are expected to be paid from amounts in the Highway Fund. For a description of the

#### INFORMATION REGARDING LEASE FINANCING AGREEMENTS

Agency	Date of Agreement	Original Principal <u>Amount</u>	Principal Amount Outstanding 3/31/09	Principal & Interest Due 4/1/09 – 6/30/09
Department of Transportation	May, 2002	\$ 5,000,000	\$ 1,890,000	\$ 41,494
Department of Transportation	December, 2003	793,200	184,298	38,026
Department of Corrections	March, 2005	1,200,000	261,607	0
Administrative & Financial Services	April, 2005	2,900,000	384,438	391,031
Department of Transportation	May, 2005	1,200,000	327,589	140,176
Administrative & Financial Services	April, 2006	4,100,000	2,091,494	1,077,933
Department of Transportation	September, 2005	2,000,000	436,455	0
Administrative & Financial Services	October, 2005	9,200,000	3,335,106	0
Public Safety	April, 2006	1,800,000	612,186	624,706
Administrative & Financial Services	July, 2006	10,000,000	5,932,634	0
Department of Corrections	August, 2006	3,600,000	2,483,008	0
Department of Education	September, 2006	19,278,694	6,391,610	1,329,942
Administrative & Financial Services	February, 2007	14,000,000	10,055,700	0
Administrative & Financial Services	February, 2007	800,000	277,384	0
Public Safety	March, 2007	1,300,000	449,446	0
Department of Transportation	March, 2007	2,500,000	1,295,234	0
Administrative & Financial Services	April, 2007	4,500,000	2,895,450	614,294
Department of Education	September, 2007	4,618,993	2,685,784	319,360
Department of Education	October, 2007	139,414	78,420	8,713
Public Safety	April, 2008	1,800,000	1,213,026	0
Administrative & Financial Services	April, 2008	2,248,970	1,586,351	241,879
Administrative & Financial Services	June, 2008	1,700,416	1,537,267	185,055
Administrative & Financial Services	June, 2008	2,800,000	2,800,000	733,197
Department of Transportation	July, 2008	565,925	475,500	99,961
TOTALS:		\$98,045,612	<u>\$49,679,987</u>	\$5,845,767

#### **Debt Ratios**

The following table sets forth certain ratios relating to the State's general obligation debt and certain lease financing agreements as of June 30, 2008.

	Amount of Debt	Per Capita (1)	Debt to Estimated Full Valuation (2)	Debt to Personal Income (3)
General Fund Highways & Bridges	\$378,575,000 97,260,000	\$287.57 73.88	0.23% 0.06%	0.81% 0.21%
Total	\$475,835,000	\$361.45	0.29%	<u>1.02</u> %

- (1) Based on population estimate of 1,316,456 for 2008 by the U.S. Department of Commerce, Bureau of the Census.
- (2) Based on assessed property valuation at full value by the Maine Revenue Services as of January 2009 of \$168,006,150,000.
- (3) Based on State of Maine total personal income reported by the U.S. Department of Commerce for 2008 of \$46,577,941,000.

#### **Debt Ratio Statistics**

#### June 30, 2008


Debt to Full Value	
1999	0.63%
2009	0.29%
Debt to Personal Income	
1999	1.60%
2009	1.02%
Per Capita Debt	
1999	\$374.72
2009	\$361.45

#### DEBT SERVICE PAID OVER PAST TEN FISCAL YEARS

Fiscal Year	General Fund Principal	General Fund Interest	Highway Fund Principal	Highway Fund Interest	Total Principal	Total Interest
1999	57,235,000	17,716,780	22,380,000	7,305,133	79,615,000	25,021,913
2000	59,810,000	17,497,114	22,470,000	6,862,012	82,280,000	24,359,126
2001	65,850,000	18,082,743	21,820,000	5,619,484	87,670,000	23,702,227
2002	64,225,000	15,444,189	23,300,000	5,299,529	87,525,000	20,743,718
2003	63,880,000	12,941,300	21,215,000	4,003,828	85,095,000	16,945,128
2004	56,240,000	12,567,264	16,015,000	3,022,015	72,255,000	15,589,279
2005	53,440,000	12,525,813	13,280,000	2,477,535	66,720,000	15,003,348
2006	57,915,000	15,253,937	13,950,000	2,007,306	71,865,000	17,261,243
2007	69,280,000	17,364,513	10,415,000	1,387,084	79,695,000	18,751,597
2008	66,230,000	16,057,428	10,750,000	2,050,995	76,980,000	18,108,423
2009	65,685,000	15,179,120	13,505,000	3,848,227	79,190,000	19,027,347

#### BONDS OUTSTANDING AT JUNE 30 of Certain Fiscal Years Compared to Total Governmental Funds Revenue

					Total Governmental	Percent of
Year	General	Highway			Funds	State
Ended	Fund	Fund	Self-Liquidating	Total	Revenue	Revenues
1988	\$201,160,000	\$ 88,170,000	\$18,945,000	\$308,275,000	\$2,205,527,000	14.0%
1989	221,645,000	98,850,000	17,605,000	338,100,000	2,428,486,000	13.9
1990	202,405,000	87,610,000	16,260,000	306,275,000	2,421,264,000	12.6
1991	277,710,000	102,870,000	14,840,000	395,420,000	2,533,777,000	15.6
1992	308,890,000	107,395,000	13,395,000	429,680,000	2,995,325,000	14.0
1993	405,823,000	136,320,000	2,562,000	544,705,000	3,178,491,000	17.2
1994	383,618,000	143,355,000	2,312,000	529,285,000	3,311,809,213	16.0
1995	377,055,000	136,950,000	2,055,000	516,060,000	3,381,332,000	15.3
1996	369,457,945	144,440,000	1,792,055	515,690,000	3,598,717,000	14.3
1997	339,620,600	129,060,000	1,529,400	470,210,000	3,756,557,734	12.5
1998	337,575,000	139,180,000	1,290,000	478,045,000	4,168,141,000	11.5
1999	334,725,000	133,700,000	1,115,000	469,540,000	4,257,340,458	11.0
2000	341,205,000	111,230,000	940,000	453,375,000	4,604,954,195	9.8
2001	297,405,000	108,635,000	765,000	406,805,000	4,608,742,000	8.8
2002	260,790,000	85,335,000	600,000	346,725,000	4,808,788,859	7.2
2003	293,990,000	64,120,000	445,000	358,555,000	5,114,542,674	7.0
2004	355,025,000	61,105,000	290,000	416,420,000	5,902,866,220	7.1
2005	439,110,000	47,825,000	160,000	487,095,000	6,114,225,943	8.0
2006	433,585,000	33,875,000	90,000	467,550,000	6,336,819,316	7.4
2007	398,280,000	50,460,000	20,000	448,760,000	6,906,395,835	6.5
2008	378,575,000	97,260,000	0	475,835,000	6,406,301,524	7.4



# APPENDIX E

# Maine Public Employees Retirement System State Employees and Public School Teachers Actuarial Balance Sheet, June 30, 2008

ASSETS (Present Value of expected income)		State Employees	MTRA Teachers	All Employees
(1) Inves	ted Assets			
	<ul><li>(a) Members Contribution Fund</li><li>(b) Retirement Allowance Fund</li><li>(c) Total Invested Assets (a + b)*</li></ul>	\$ 693,443,091 \$2,374,432,793 \$3,067,875,884	\$1,204,705,474 \$4,358,976,271 \$5,563,681,745	\$1,898,148,565 \$6,733,409,064 \$8,631,557,629
(2) Futur	re Contributions			
	<ul><li>(a) Future Contributions</li><li>(b) Actuarial Costs</li><li>(c) Total Contribution Income (a + b)</li></ul>	\$ 392,579,552 \$1,371,640,650 \$1,764,220,202	\$ 678,247,273 \$2,430,173,006 \$3,108,420,279	\$ 1,070,826,825 \$ 3,801,813,656 \$ 4,872,640,481
(3)	Present Value of Total Income (1 + 2)	\$4,832,096,086	\$8,672,102,024	\$13,504,198,110
LIABILITIES (Present Value of expected benefit payments)				
(1) Activ	e Employees			
	<ul><li>(a) Current Accrued Benefits</li><li>(b) Future Benefit Accruals</li><li>(c) Total Active Benefits (a + b)</li></ul>	\$1,268,080,760 \$1,130,121,090 \$2,398,201,850	\$2,689,415,668 \$2,207,574,976 \$4,896,990,644	\$ 3,957,496,428 \$ 3,337,696,066 \$ 7,295,192,494
(2) Inactive Employees				
	(a) Total Inactive Benefits	\$2,433,894,236	\$3,775,111,380	\$ 6,209,005,616
(3) Presen	nt Value of Total Benefits (1 + 2)	\$4,832,096,086	\$8,672,102,024	\$13,504,198,110

<sup>\*</sup>Actuarial Value

# Maine Public Employees Retirement System

# Judicial Plan

## Actuarial Balance Sheet, June 30, 2008

#### Assets

(Present Value of expected income)

(1) Invested Assets

(a) Members Contribution Fund	\$ 7,481,505
(b) Retirement Allowance Fund	\$42,937,437
(c) Total Invested Assets (a+b)*	\$50,418,942

(2) Future Contributions

(a) Member Contributions	\$ 2,482,796
(b) Actuarial Costs	\$ 3,639,561
(c) Total Contribution Income (a+b)	\$ 6,122,357

(3) Present Value of Total Income (1+2)

\$56,541,299

#### Liabilities

(Present Value of Expected Benefit Payments)

(1) Active Employees

<ul><li>(a) Current Accrued Benefits</li><li>(b) Future Benefit Accruals</li><li>(c) Total Active Benefits (a+b)</li></ul>	\$20,880,544 \$10,717,179 \$31,597,723
(2) Inactive Employees	
(a) Total Inactive Benefits	\$24,943,576
(3) Present Value of Total Benefits (1+2)	\$56,541,299

<sup>\*</sup>Actuarial Value

# Maine Public Employees Retirement System

# Legislative Plan

## Actuarial Balance Sheet, June 30, 2008

Δ	ccet	C
∕┪	うりたし	`

(Present Value of expected income)

(	1)	Invested	Assets
---	----	----------	--------

(a) Members Contribution Fund	\$ 1,892,250
(b) Retirement Allowance Fund	\$ 7,206,883
(c) Total Invested Assets (a+b)*	\$ 9,099,133

# (2) Future Contributions

(a) Future Contributions	\$ 843,299
(b) Actuarial Costs	(\$2,132,724)
(c) Total Contribution Income (a+b)	(\$1,289,425)

# (3) Present Value of Total Income (1+2)

\$ 7,809,708

#### Liabilities

(Present Value of Expected Benefit Payments)

# (1) Active Employees

(a) Current Accrued Benefits	\$ 2,176,497
(b) Future Benefit Accruals	\$ 2,395,335
(c) Total Active Benefits (a+b)	\$ 4,571,832
(2) Inactive Employees	
(a) Total Inactive Benefits	\$ 3,237,876

<sup>(3)</sup> Present Value of Total Benefits (1+2) \$ 7,809,708

<sup>\*</sup>Actuarial Value

# Maine Public Employees Retirement System State Employees and Public School Teachers Actuarial Balance Sheet for Group Life Insurance, June 30, 2008

ASSETS (Present Value of expected income)		State Employees	MTRA Teachers	All Employees
(1) Inves	sted Assets			
	<ul><li>(a) Members Contribution Fund</li><li>(b) Retirement Allowance Fund</li><li>(c) Total Invested Assets (a + b)*</li></ul>	\$0 \$20,699,882 \$20,699,882	\$0 \$19,947,296 \$19,947,296	\$0 \$ 40,647,178 \$ 40,647,178
(2) Futu	re Contributions			
	<ul><li>(a) Future Contributions</li><li>(b) Actuarial Costs</li><li>(c) Total Contribution Income (a + b)</li></ul>	\$0 \$49,670,704 \$49,670,704	\$0 \$35,260,853 \$35,260,853	\$0 \$ 84,931,557 \$ 84,931,557
(3)	Present Value of Total Income (1 + 2)	\$70,370,586	\$55,208,149	\$125,578,735
LIABILITIES (Present Value of expected benefit payments)				
(1) Activ	ve Employees			
	<ul><li>(a) Current Accrued Benefits</li><li>(b) Future Benefit Accruals</li><li>(c) Total Active Benefits (a + b)</li></ul>	\$19,598,928 \$13,837,774 \$33,436,702	\$17,280,532 \$11,185,750 \$28,466,282	\$ 36,879,460 \$ 25,023,524 \$ 61,902,984
(2) Inactive Employees				
	(a) Total Inactive Benefits	\$36,933,884	\$26,741,867	\$ 63,675,751
(3) Prese	ent Value of Total Benefits (1 + 2)	\$70,370,586	\$55,208,149	\$125,578,735

<sup>\*</sup>Actuarial Value

# Maine Public Employees Retirement System

#### Judicial Plan

# Actuarial Balance Sheet for Group Life Insurance, June 30, 2008

٨	C	a	Δ	ta
ᄸ	O.	0		เอ

(Present Value of expected income)

(	(1)	Invested	Assets
---	-----	----------	--------

(a) Members Contribution Fund	\$0
(b) Retirement Allowance Fund	\$ 324,137
(c) Total Invested Assets (a+b)*	\$ 324,137

# (2) Future Contributions

(a) Future Contributions	\$0
(b) Actuarial Costs	\$ 775,863
(c) Total Contribution Income (a+b)	\$ 775,863

# (3) Present Value of Total Income (1+2) \$1,100,000

#### Liabilities

(Present Value of Expected Benefit Payments)

# (1) Active Employees

(a) Current Accrued Benefits	\$ 511,194
(b) Future Benefit Accruals	\$ 154,497
(c) Total Active Benefits (a+b)	\$ 665,691
(2) Inactive Employees	

# (2) Inactive Employees

/ `	Total Inactive Benefits	Th .	43	<b>1</b>	_	. ^	$\sim$
12	Lotal Inactive Renetits	•	4.	44	. 4	. ( )	u
ıα	Total macrive Deficitio	J	т.	ᇧ		v	_

# (3) Present Value of Total Benefits (1+2) \$1,100,000

<sup>\*</sup>Actuarial Value

# Maine Public Employees Retirement System

# Legislative Plan

# Actuarial Balance Sheet for Group Life Insurance, June 30, 2008

٨	C	a	Δ	ta
ᄸ	O.	0		เอ

(Present Value of expected income)

(1) Invested Assets

(a) Members Contribution Fund	\$	0
(b) Retirement Allowance Fund	\$ 60	,195
(c) Total Invested Assets (a+b)*	\$ 60	,195

(2) Future Contributions

(a) Future Contributions	\$0
(b) Actuarial Costs	\$127,207
(c) Total Contribution Income (a+b)	\$127,207

(3) Present Value of Total Income (1+2) \$187,402

#### Liabilities

(Present Value of Expected Benefit Payments)

(1) Active Employees

\$ 9,16	_
\$ 4,11	1
\$ 13,27	3
	\$ 4,111 \$ 13,273

(2) Inactive Employees

(a) Total Inactive Benefits	\$174,129
-----------------------------	-----------

(3) Present Value of Total Benefits (1+2) \$187,402

<sup>\*</sup>Actuarial Value

# STATE OF MAINE GENERAL OBLIGATION BONDS

# **APPENDIX F**

Selected Economic Information with Respect to the State

Maine Population

Year	Population	Rank U.S.	Percent Increase	Per Square Mile
	•			
1920	768,000	35	-	24.9
1930	797,000	-	3.8%	25.8
1940	847,000	35	6.3%	27.4
1950	914,000	35	7.9%	29.6
1960	969,000	36	6.0%	31.4
1970	992,000	38	2.4%	32.1
1980	1,126,000	38	13.5%	36.5
1990	1,227,928	38	9.1%	39.8
2000	1,274,923	40	3.8%	41.3
2001	1,284,470	40	0.7%	41.6
2002	1,294,464	40	0.8%	41.9
2003	1,305,728	40	0.9%	42.3
2004	1,317,253	40	0.9%	37.2
2005	1,321,505	40	0.3%	41.3
2006	1,321,574	40	0.005%	43.0
2007	1,317,207	40	(.3%)	42.7
2008	1,316,456	40	(.06%)	43

Personal Income and Earnings by Industry in Maine 2004-2008

	2004	2005	2006	2007	2008
Total Personal Income (thousands of dollars)	39,487,538	40,377,970	42,403,742	44,711,062	46,577,941
Earnings by Place of Work	28,225,889	28,863,925	29,980,834	31,183,763	32,156,719
Farm earnings	115,984	92,459	102,524	129,094	161,570
Nonfarm earnings	28,109,905	28,771,466	29,878,310	31,054,669	31,995,149
Forestry, Fishing, Related Activities and other	326,588	351,655	366,272	384,013	362,134
Mining	12,033	13,751	16,410	18,253	22,990
Utilities	214,065	215,515	222,762	242,067	248,521
Construction	1,935,812	1,995,353	2,082,278	2,034,995	1,928,168
Manufacturing	3,720,994	3,606,760	3,728,866	3,810,804	3,936,974
Wholesale Trade	1,196,919	1,238,036	1,290,853	1,340,100	1,333,997
Retail Trade	2,539,910	2,591,901	2,646,364	2,733,190	2,758,002
Transportation and Warehousing	732,660	758,399	785,303	816,478	822,074
Information	597,661	614,661	632,633	663,248	673,508
Finance and Insurance	1,701,589	1,691,188	1,730,582	1,781,471	1,848,190
Real Estate and Rental and Leasing	521,163	515,807	514,446	501,728	498,848
Professional and Technical Services	1,667,769	1,769,158	1,854,644	1,965,791	2,155,201
Management of Companies and Enterprises	458,532	389,299	394,214	510,692	600,802
Administrative and Waste Services	735,545	772,411	832,158	902,211	980,122
Educational Services	401,212	413,184	436,155	471,572	479,849
Arts, Entertainment, and Recreation	289,090	297,734	312,818	337,490	343,509
Accommodation and Food Services	937,019	961,430	1,010,151	1,042,696	1,054,252
Other Services, except Public Administration	777,209	804,531	815,385	850,583	881,272
Government and Government Enterprises	5,308,871	5,539,805	5,758,996	5,982,380	6,158,690

Source: U.S. Bureau of Economic Analysis

Per Capita Personal Income Maine, New England, U.S. 1999-2008

	Per Capita		As Percent of	of Income of	Annual Percent Increase			
	US	NE	Maine	US	NE	US	NE	Maine
1999	27,939	33,126	24,484	87.6%	74.5%	3.9%	4.6%	3.8%
2000	29,847	36,120	25,974	87.0%	73.9%	6.8%	9.0%	6.1%
2001	30,582	37,332	27,328	89.4%	71.9%	2.5%	3.4%	5.2%
2002	30,838	37,378	27,827	90.2%	73.2%	0.8%	0.1%	1.8%
2003	31,530	37,966	28,811	91.4%	74.4%	2.2%	1.6%	3.5%
2004	33,157	40,081	30,191	91.1%	75.9%	5.2%	5.6%	4.8%
2005	34,690	41,736	30,798	88.8%	75.3%	4.6%	4.1%	2.0%
2006	36,794	44,574	32,287	87.8%	73.8%	6.1%	6.8%	4.8%
2007	38,615	47,221	33,991	88.0%	72.4%	4.9%	5.9%	5.3%
2008	39,751	48,715	35,381	89.0%	72.0%	2.9%	3.2%	4.1%

Source: U.S. Bureau of Economic Analysis.

# State Valuation of Taxable Real and Personal Property

January 1990       57,085,900,000         January 1991       64,905,350,000         January 1992       68,471,100,000         January 1993       67,751,400,000         January 1994       66,565,550,000         January 1995       66,425,500,000         January 1996       67,102,925,900         January 1998       69,691,900,000         January 1999       71,779,350,000         January 2000       74,260,000,000         January 2001       78,389,400,000         January 2002       84,874,550,000         January 2004       104,219,950,000         January 2005       118,038,020,000         January 2006       133,628,600,000         January 2007       148,946,200,000         January 2008       162,744,550,000         January 2009       168,006,150,000	January 1989	\$ 43,361,250,000
January 1992       68,471,100,000         January 1993       67,751,400,000         January 1994       66,565,550,000         January 1995       66,425,500,000         January 1996       67,102,925,900         January 1997       68,286,600,000         January 1998       69,691,900,000         January 1999       71,779,350,000         January 2000       74,260,000,000         January 2001       78,389,400,000         January 2002       84,874,550,000         January 2003       94,034,050,000         January 2004       104,219,950,000         January 2005       118,038,020,000         January 2006       133,628,600,000         January 2007       148,946,200,000         January 2008       162,744,550,000	January 1990	57,085,900,000
January 1993       67,751,400,000         January 1994       66,565,550,000         January 1995       66,425,500,000         January 1996       67,102,925,900         January 1997       68,286,600,000         January 1998       69,691,900,000         January 2000       74,260,0000,000         January 2001       78,389,400,000         January 2002       84,874,550,000         January 2003       94,034,050,000         January 2004       104,219,950,000         January 2005       118,038,020,000         January 2006       133,628,600,000         January 2007       148,946,200,000         January 2008       162,744,550,000	January 1991	64,905,350,000
January 1994       66,565,550,000         January 1995       66,425,500,000         January 1996       67,102,925,900         January 1997       68,286,600,000         January 1998       69,691,900,000         January 2000       74,260,000,000         January 2001       78,389,400,000         January 2002       84,874,550,000         January 2003       94,034,050,000         January 2004       104,219,950,000         January 2005       118,038,020,000         January 2006       133,628,600,000         January 2007       148,946,200,000         January 2008       162,744,550,000	January 1992	68,471,100,000
January 1995       66,425,500,000         January 1996       67,102,925,900         January 1997       68,286,600,000         January 1998       69,691,900,000         January 2000       71,779,350,000         January 2001       78,389,400,000         January 2002       84,874,550,000         January 2003       94,034,050,000         January 2004       104,219,950,000         January 2005       118,038,020,000         January 2006       133,628,600,000         January 2007       148,946,200,000         January 2008       162,744,550,000	January 1993	67,751,400,000
January 1996       67,102,925,900         January 1997       68,286,600,000         January 1998       69,691,900,000         January 1999       71,779,350,000         January 2000       74,260,000,000         January 2001       78,389,400,000         January 2002       84,874,550,000         January 2003       94,034,050,000         January 2004       104,219,950,000         January 2005       118,038,020,000         January 2006       133,628,600,000         January 2007       148,946,200,000         January 2008       162,744,550,000	January 1994	66,565,550,000
January 1997       68,286,600,000         January 1998       69,691,900,000         January 1999       71,779,350,000         January 2000       74,260,000,000         January 2001       78,389,400,000         January 2002       84,874,550,000         January 2003       94,034,050,000         January 2004       104,219,950,000         January 2005       118,038,020,000         January 2006       133,628,600,000         January 2007       148,946,200,000         January 2008       162,744,550,000	January 1995	66,425,500,000
January 1998     69,691,900,000       January 1999     71,779,350,000       January 2000     74,260,000,000       January 2001     78,389,400,000       January 2002     84,874,550,000       January 2003     94,034,050,000       January 2004     104,219,950,000       January 2005     118,038,020,000       January 2006     133,628,600,000       January 2007     148,946,200,000       January 2008     162,744,550,000	January 1996	67,102,925.900
January 1999       71,779,350,000         January 2000       74,260,000,000         January 2001       78,389,400,000         January 2002       84,874,550,000         January 2003       94,034,050,000         January 2004       104,219,950,000         January 2005       118,038,020,000         January 2006       133,628,600,000         January 2007       148,946,200,000         January 2008       162,744,550,000	January 1997	68,286,600,000
January 2000       74,260,000,000         January 2001       78,389,400,000         January 2002       84,874,550,000         January 2003       94,034,050,000         January 2004       104,219,950,000         January 2005       118,038,020,000         January 2006       133,628,600,000         January 2007       148,946,200,000         January 2008       162,744,550,000	January 1998	69,691,900,000
January 2001       78,389,400,000         January 2002       84,874,550,000         January 2003       94,034,050,000         January 2004       104,219,950,000         January 2005       118,038,020,000         January 2006       133,628,600,000         January 2007       148,946,200,000         January 2008       162,744,550,000	January 1999	71,779,350,000
January 2002       84,874,550,000         January 2003       94,034,050,000         January 2004       104,219,950,000         January 2005       118,038,020,000         January 2006       133,628,600,000         January 2007       148,946,200,000         January 2008       162,744,550,000	January 2000	74,260,000,000
January 2003       94,034,050,000         January 2004       104,219,950,000         January 2005       118,038,020,000         January 2006       133,628,600,000         January 2007       148,946,200,000         January 2008       162,744,550,000	January 2001	78,389,400,000
January 2004       104,219,950,000         January 2005       118,038,020,000         January 2006       133,628,600,000         January 2007       148,946,200,000         January 2008       162,744,550,000	January 2002	84,874,550,000
January 2005     118,038,020,000       January 2006     133,628,600,000       January 2007     148,946,200,000       January 2008     162,744,550,000	January 2003	94,034,050,000
January 2006     133,628,600,000       January 2007     148,946,200,000       January 2008     162,744,550,000	January 2004	104,219,950,000
January 2007     148,946,200,000       January 2008     162,744,550,000	January 2005	118,038,020,000
January 2008 162,744,550,000	January 2006	133,628,600,000
	January 2007	148,946,200,000
January 2009 168,006,150,000	January 2008	162,744,550,000
	January 2009	168,006,150,000

Source: State Revenue Services.

The State valuation of taxable property is equal to 100% of value. The State valuation filed in January of each year is based on the value of property as of April 1, 21 months prior to the filing date.

**Selected Labor Market Information for Maine** 

#### Annual Averages, 2004 through 2008

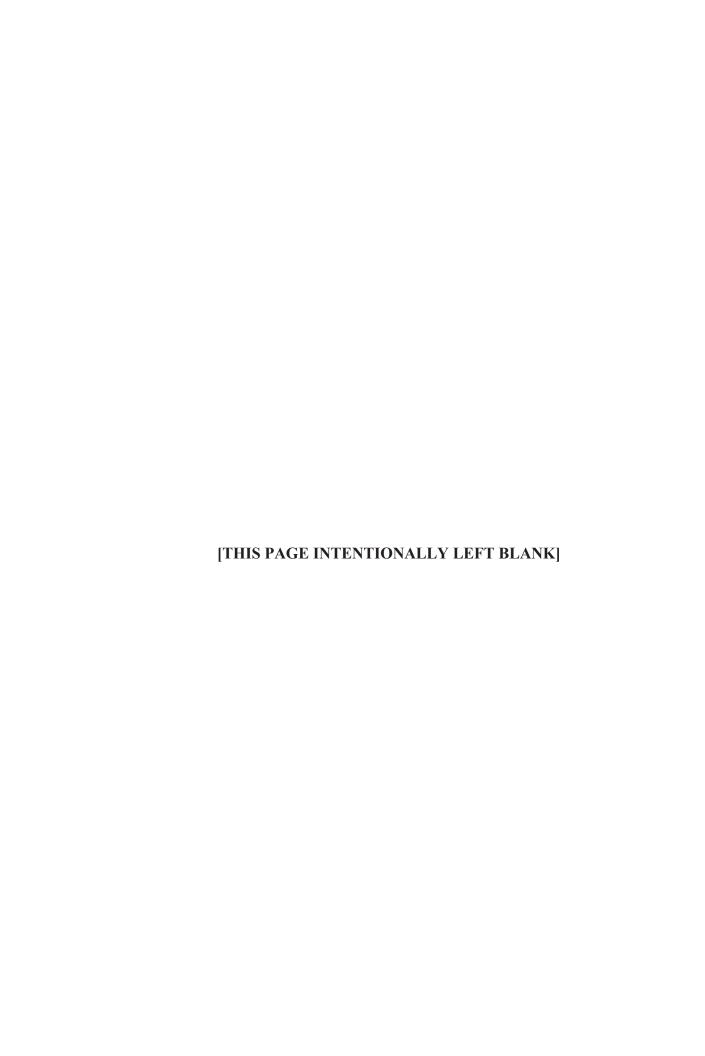
	2004	2005	2006	2007	2008
Nonfarm Wage and Salary Employment	611,700	611,700	614,700	617,700	615,900
Manufacturing Employment	63,000	61,400	60,000	59,400	58,900
Nonmanufacturing Employment	548,700	550,300	554,700	558,300	557,000
Average Weekly Hours of Manufacturing Production Workers	39.6	39.6	41.4	41.9	41.4
Average Hourly Earnings of Manufacturing Production Workers	\$16.97	\$17.28	\$18.58	\$19.19	\$19.72
Unemployment Rate	4.6%	4.9%	4.6%	4.6%	5.4%
Number Unemployed	31,687	33,728	32,438	32,601	38,105

Source: Maine Department of Labor, Center for Workforce Research and Information.

Civilian Labor Force Employed and Unemployed by Labor Market Area, Not Seasonally Adjusted February, 2009

	Civil	ian Labor F	orce	I	Employment		Ur	employme	ent	Uner	nployment	Rate
LABOR MARKET AREA	Feb-09	Jan-09	Feb-08	Feb-09	Jan-09	Feb-08	Feb-09	Jan-09	Feb-08	Feb-09	Jan-09	Feb-08
Augusta Augusta-Waterville	44,120	43,870	43,290	40,400	40,390	41,000	3,720	3,480	2,290	8.4%	7.9%	5.3%
Combined	66,590	66,400	65,500	60,840	61,000	61,950	5,750	5,410	3,550	8.6	8.1	5.4
Bangor	72,000	72,000	72,200	66,300	66,400	68,500	5,800	5,600	3,600	8.0	7.8	5.1
Belfast	13,160	13,110	13,000	11,690	11,780	12,030	1,470	1,330	970	11.2	10.1	7.5
Boothbay Harbor	3,710	3,700	3,770	3,330	3,340	3,490	390	360	280	10.4	9.8	7.4
Bridgton-Paris	14,120	14,200	14,180	12,520	12,670	13,170	1,600	1,530	1,010	11.3	10.8	7.1
Brunswick	34,720	35,010	34,570	32,120	32,470	32,990	2,600	2,540	1,580	7.5	7.3	4.6
Calais	5,840	5,830	5,860	5,050	5,090	5,190	790	750	670	13.5	12.8	11.4
Camden	7,300	7,410	7,260	6,560	6,730	6,810	740	680	450	10.2	9.2	6.3
Conway, NH-ME	4,030	4,050	3,900	3,660	3,680	3,710	380	370	190	9.3	9.1	4.9
Dover-Foxcroft	9,510	9,520	9,260	8,220	8,360	8,530	1,290	1,160	730	13.5	12.2	7.9
Ellsworth	27,910	28,000	27,240	24,380	24,760	24,970	3,520	3,240	2,270	12.6	11.6	8.3
Farmington	17,430	16,890	17,220	15,630	15,160	16,130	1,800	1,730	1,090	10.3	10.3	6.3
Houlton	8,640	8,760	8,410	7,610	7,720	7,830	1,040	1,040	580	12.0	11.9	6.9
Lewiston-Auburn	57,600	58,000	57,700	52,100	52,800	54,600	5,500	5,200	3,100	9.6	9.0	5.4
Lincoln	3,650	3,700	3,600	3,240	3,290	3,350	410	420	250	11.3	11.3	6.8
Machias	7,770	7,680	7,880	6,710	6,710	7,120	1,060	960	760	13.6	12.6	9.6
Madawaska	2,900	2,890	2,950	2,610	2,630	2,770	290	260	190	10.1	9.1	6.3
Millinocket	4,110	4,120	3,880	3,400	3,460	3,530	710	660	350	17.3	16.1	9.1
Pittsfield	7,860	7,830	7,600	6,720	6,760	6,940	1,140	1,070	660	14.6	13.7	8.7
Portland-South Portland- Biddeford Portland-South Portland-	201,100	201,700	201,000	187,000	188,200	192,900	14,000	13,500	8,100	7.0	6.7	4.0
Sanford Combined	212,900	213,600	212,600	197,500	198,800	203,600	15,400	14,900	9,000	7.2	7.0	4.2
Portsmouth, NH-ME	9,340	9,530	9,180	8,650	8,720	8,780	680	810	400	7.3	8.5	4.4
Presque Isle	25,120	25,010	24,770	22,480	22,450	23,030	2,640	2,560	1,740	10.5	10.2	7.0
Rochester-Dover, NH-ME	11,840	12,140	11,400	10,560	10,570	10,820	1,280	1,570	590	10.8	12.9	5.1
Rockland	12,230	12,320	11,970	11,000	11,150	11,230	1,230	1,170	730	10.0	9.5	6.1
Rumford	10,440	10,550	10,440	9,340	9,450	9,750	1,100	1,100	690	10.5	10.4	6.6
Saint George	1,380	1,390	1,370	1,280	1,300	1,310	100	100	60	7.2	6.9	4.5
Sanford	11,820	11,890	11,520	10,480	10,560	10,690	1,340	1,340	840	11.3	11.2	7.3
Skowhegan	14,740	14,790	14,460	12,920	13,040	13,180	1,810	1,740	1,280	12.3	11.8	8.8
Waldoboro	9,210	9,260	9,030	8,370	8,450	8,560	840	810	470	9.1	8.7	5.2
Waterville	22,470	22,530	22,210	20,440	20,610	20,950	2,030	1,920	1,260	9.0	8.5	5.7
York	16,410	16,460	16,320	14,960	14,960	15,440	1,450	1,500	880	8.8	9.1	5.4
MAINE	699,000	700,700	693,800	635,700	639,600	655,400	63,300	61,000	38,400	9.1	8.7	5.5
UNITED STATES (000)	153,804	153,445	152,503	140,105	140,436	144,550	13,699	13,009	7,953	8.9	8.5	5.2
Source: Maine Dept. of Labor for Workforce Research & Inj												

F-5



#### STATE OF MAINE GENERAL OBLIGATION BONDS

#### **APPENDIX G**

#### PROPOSED FORM OF BOND COUNSEL OPINION

Upon delivery of the Tax-Exempt Bonds, Edwards Angell Palmer & Dodge LLP, as Bond Counsel, proposes to issue its approving opinion as to the Tax-Exempt Bonds in substantially the following form:

# EDWARDS ANGELL PALMER & DODGE IIP

111 Huntington Avenue Boston, MA 02199 617.239.0100 fax 617.227.4420 eapdlaw.com

[Date of Delivery]

The Honorable David G. Lemoine Treasurer of State The State of Maine 39 State House Station Augusta, Maine 04333

> \$108,655,000 State of Maine Tax-Exempt General Obligation Bonds Dated Date of Delivery

We have acted as bond counsel to the State of Maine in connection with the issuance by the State of Maine of the above-referenced bonds (the "Bonds"). In such capacity, we have examined the law and such certified proceedings and other papers as we have deemed necessary to render this opinion.

As to questions of fact material to our opinion we have relied upon representations and covenants of the State of Maine contained in the certified proceedings and other certifications of public officials furnished to us, without undertaking to verify the same by independent investigation.

Based on our examination, we are of the opinion, under existing law, as follows:

1. The Bonds are valid and binding general obligations of the State of Maine and the full faith and credit of the State of Maine are pledged for the payment of the principal of and interest on the Bonds.

- 2. Interest on the Bonds is excluded from the gross income of the owners of the Bonds for federal income tax purposes. In addition, interest on the Bonds is not a specific preference item for purposes of the federal individual or corporate alternative minimum taxes and is not included in adjusted current earnings when calculating corporate alternative minimum taxable income. In rendering the opinions set forth in this paragraph, we have assumed compliance by the State of Maine with all requirements of the Internal Revenue Code of 1986 that must be satisfied subsequent to the issuance of the Bonds in order that interest thereon be, and continue to be, excluded from gross income for federal income tax purposes. The State of Maine has covenanted to comply with all such requirements. Failure by the State of Maine to comply with certain of such requirements may cause interest on the Bonds to become included in gross income for federal income tax purposes retroactive to the date of issuance of the Bonds.
- 3. Interest on the Bonds is excluded from gross income for State of Maine income tax purposes. We express no opinion regarding any other State of Maine tax consequences arising with respect to the Bonds or any tax consequences arising with respect to the Bonds under the laws of any state other than the State of Maine.

This opinion is expressed as of the date hereof, and we neither assume nor undertake any obligation to update, revise, supplement or restate this opinion to reflect any action taken or omitted, or any facts or circumstances or changes in law or in the interpretation thereof, that may hereafter arise or occur, or for any other reason.

The rights of the holders of the Bonds and the enforceability of the Bonds may be subject to bankruptcy, insolvency, reorganization, moratorium and other similar laws affecting creditors' rights heretofore or hereafter enacted to the extent constitutionally applicable, and their enforcement may also be subject to the exercise of judicial discretion in appropriate cases.

Edwards Angell Palmer & Dodge LLP

#### PROPOSED FORM OF BOND COUNSEL OPINION

Upon delivery of the Taxable Bonds, Edwards Angell Palmer & Dodge LLP, as Bond Counsel, proposes to issue its approving opinion as to the Taxable Bonds in substantially the following form:

# EDWARDS ANGELL PALMER & DODGE LLP

111 Huntington Avenue Boston, MA 02199 617.239.0100 fax 617.227.4420 eapdlaw.com

[Date of Delivery]

The Honorable David G. Lemoine Treasurer of State The State of Maine 39 State House Station Augusta, Maine 04333

> \$24,690,000 State of Maine Taxable General Obligation Bonds Dated Date of Delivery

We have acted as bond counsel to the State of Maine in connection with the issuance by the State of Maine of the above-referenced bonds (the "Bonds"). In such capacity, we have examined the law and such certified proceedings and other papers as we have deemed necessary to render this opinion.

As to questions of fact material to our opinion we have relied upon representations and covenants of the State of Maine contained in the certified proceedings and other certifications of public officials furnished to us, without undertaking to verify the same by independent investigation.

Based on our examination, we are of the opinion, under existing law, as follows:

- 1. The Bonds are valid and binding general obligations of the State of Maine and the full faith and credit of the State of Maine are pledged for the payment of the principal of and interest on the Bonds.
- 2. Interest on the Bonds is included in the gross income of the owners of the Bonds for federal income tax purposes.
- 3. Interest on the Bonds is excluded from gross income for State of Maine income tax purposes. We express no opinion regarding any other State of Maine tax consequences

arising with respect to the Bonds or any tax consequences arising with respect to the Bonds under the laws of any state other than the State of Maine.

This opinion is expressed as of the date hereof, and we neither assume nor undertake any obligation to update, revise, supplement or restate this opinion to reflect any action taken or omitted, or any facts or circumstances or changes in law or in the interpretation thereof, that may hereafter arise or occur, or for any other reason.

The rights of the holders of the Bonds and the enforceability of the Bonds may be subject to bankruptcy, insolvency, reorganization, moratorium and other similar laws affecting creditors' rights heretofore or hereafter enacted to the extent constitutionally applicable, and their enforcement may also be subject to the exercise of judicial discretion in appropriate cases.

Edwards Angell Palmer & Dodge LLP

# STATE OF MAINE GENERAL OBLIGATION BONDS

# APPENDIX H

#### **The Depository Trust Company**

The Depository Trust Company ("DTC"), New York, NY, will act as securities depository for the Bonds. The Bonds will be issued as fully-registered securities registered in the name of Cede & Co. (DTC's partnership nominee) or such other name as may be requested by an authorized representative of DTC. One fully-registered Tax-Exempt Bond certificate will be issued in the aggregate principal amount of each maturity thereof and will be deposited with DTC. One fully-registered Taxable Bond certificate will be issued in the aggregate principal amount of each maturity thereof and will be deposited with DTC.

DTC, the world's largest securities depository, is a limited-purpose trust company organized under the New York Banking Law, a "banking organization" within the meaning of the New York Banking Law, a member of the Federal Reserve System, a "clearing corporation" within the meaning of the New York Uniform Commercial Code, and a "clearing agency" registered pursuant to the provisions of Section 17A of the Securities Exchange Act of 1934, as amended. DTC holds and provides asset servicing for over 3.5 million issues of U.S. and non-U.S. equity issues, corporate and municipal debt issues, and money market instruments (from over 100 countries) that DTC's participants ("Direct Participants") deposit with DTC. DTC also facilitates the post-trade settlement among Direct Participants of sales and other securities transactions in deposited securities through electronic computerized book-entry transfers and pledges between Direct Participants' accounts. This eliminates the need for physical movement of securities certificates. Direct Participants include both U.S. and non-U.S. securities brokers and dealers, banks, trust companies, clearing corporations, and certain other organizations. DTC is a wholly-owned subsidiary of The Depository Trust & Clearing Corporation ("DTCC"). DTCC is the holding company for DTC, National Securities Clearing Corporation and Fixed Income Clearing Corporation, all of which are registered clearing agencies. DTCC is owned by the users of its regulated subsidiaries. Access to the DTC system is also available to others such as both U.S. and non-U.S. securities brokers and dealers, banks, trust companies, and clearing corporations that clear through or maintain a custodial relationship with a Direct Participant, either directly or indirectly ("Indirect Participants"). DTC has Standard & Poor's highest rating: AAA. The DTC Rules applicable to its Participants are on file with the Securities and Exchange Commission. More information about DTC can be found at www.dtc.com and www.dtc.org.

Purchases of the Bonds under the DTC system must be made by or through Direct Participants, which will receive a credit for the Bonds on DTC's records. The ownership interest of each actual purchaser of each Bond ("Beneficial Owner") is in turn to be recorded on the Direct and Indirect Participants' records. Beneficial Owners will not receive written confirmation from DTC of their purchase. Beneficial Owners are, however, expected to receive written confirmations providing details of the transaction, as well as periodic statements of their holdings, from the Direct or Indirect Participant through which the Beneficial Owner entered into the transaction. Transfers of ownership interests in the Bonds are to be accomplished by

entries made on the books of Direct and Indirect Participants acting on behalf of Beneficial Owners. Beneficial Owners will not receive certificates representing their ownership interests in Bonds, except in the event that use of the book-entry system for the Bonds is discontinued.

To facilitate subsequent transfers, all Bonds deposited by Direct Participants with DTC are registered in the name of DTC's partnership nominee, Cede & Co., or such other name as may be requested by an authorized representative of DTC. The deposit of Bonds with DTC and their registration in the name of Cede & Co. or such other DTC nominee do not effect any change in beneficial ownership. DTC has no knowledge of the actual Beneficial Owners of the Bonds; DTC's records reflect only the identity of the Direct Participants to whose accounts such Bonds are credited, which may or may not be the Beneficial Owners. The Direct and Indirect Participants will remain responsible for keeping account of their holdings on behalf of their customers.

Conveyance of notices and other communications by DTC to Direct Participants, by Direct Participants to Indirect Participants, and by Direct Participants and Indirect Participants to Beneficial Owners will be governed by arrangements among them, subject to any statutory or regulatory requirements as may be in effect from time to time. Beneficial Owners of the Bonds may wish to take certain steps to augment the transmission to them of notices of significant events with respect to the Bonds, such as redemptions and defaults. For example, Beneficial Owners of the Bonds may wish to ascertain that the nominee holding the Bonds for their benefit has agreed to obtain and transmit notices to Beneficial Owners. In the alternative, Beneficial Owners may wish to provide their names and addresses to the State and request that copies of notices be provided directly to them.

Neither DTC nor Cede & Co. (nor any other DTC nominee) will consent or vote with respect to the Bonds unless authorized by a Direct Participant in accordance with DTC's MMI Procedures. Under its usual procedures, DTC mails an omnibus proxy to the State as soon as possible after the record date. The omnibus proxy assigns Cede & Co.'s consenting or voting rights to those Direct Participants to whose accounts the Bonds are credited on the record date (identified in a listing attached to the omnibus proxy).

Principal, interest and redemption payments, if any, on the Bonds will be made to Cede & Co., or such other nominee as may be requested by an authorized representative of DTC. DTC's practice is to credit Direct Participants' accounts, upon DTC's receipt of funds and corresponding detail information from the State on payable date in accordance with their respective holdings shown on DTC's records. Payments by Participants to Beneficial Owners will be governed by standing instructions and customary practices, as is the case with securities held for the accounts of customers in bearer form or registered in "street name," and will be the responsibility of such Participant and not of DTC, or the State, subject to any statutory or regulatory requirements as may be in effect from time to time. Payment of principal, interest and redemption proceeds, if any, to Cede & Co. (or such other nominee as may be requested by an authorized representative of DTC) is the responsibility of the State, and disbursement of such payments to Direct Participants will be the responsibility of DTC, and disbursement of such payments to the Beneficial Owners will be the responsibility of Direct and Indirect Participants.

DTC may discontinue providing its services as securities depository with respect to the Bonds at any time by giving reasonable notice to the State. Under such circumstances, in the event that a successor securities depository is not obtained, Bonds certificates are required to be printed and delivered.

The State may decide to discontinue use of the system of book-entry transfers through DTC (or a successor securities depository). In that event, Bonds certificates will be printed and delivered to DTC.

The information in this Appendix H concerning DTC and DTC's book-entry system has been obtained from sources that the State believes to be reliable, but the State takes no responsibility for the accuracy thereof.

THE STATE WILL NOT HAVE ANY RESPONSIBILITY OR OBLIGATION TO PARTICIPANTS, OR THE PERSONS FOR WHOM THEY ACT AS NOMINEES WITH RESPECT TO THE PAYMENTS TO OR THE PROVIDING OF NOTICE FOR THE DIRECT PARTICIPANTS, THE INDIRECT PARTICIPANTS, OR THE BENEFICIAL OWNERS OF THE BONDS. NO ASSURANCES CAN BE PROVIDED THAT IN THE EVENT OF BANKRUPTCY OR INSOLVENCY OF DTC OR A DIRECT PARTICIPANT OR INDIRECT PARTICIPANT THROUGH WHICH A BENEFICIAL OWNER HOLDS INTERESTS IN THE BONDS, PAYMENT WILL BE MADE BY DTC, THE DIRECT PARTICIPANT OR THE INDIRECT PARTICIPANT ON A TIMELY BASIS.

SO LONG AS CEDE & CO., AS NOMINEE OF DTC, IS THE HOLDER OF ALL OF THE BONDS, REFERENCES HEREIN TO THE OWNERS OR HOLDERS OF THE BONDS SHALL MEAN CEDE & CO. AND SHALL NOT MEAN THE BENEFICIAL OWNERS. THEREFORE, ANY STATEMENTS IN THE OFFICIAL STATEMENT SUMMARIZING THE TERMS OF PAYMENT AND REDEMPTION OF THE BONDS, ANY REQUIREMENTS OF NOTICE TO HOLDERS OF THE BONDS AND ANY RIGHTS OF CONSENT OF THE HOLDERS OF THE BONDS SHALL APPLY TO CEDE & CO., AS HOLDER OF THE BONDS, AND NO REPRESENTATIONS ARE MADE IN RESPECT OF THE FOREGOING TO THE BENEFICIAL OWNERS OF THE BONDS.



# STATE OF MAINE GENERAL OBLIGATION BONDS

# APPENDIX I

#### **Secondary Market Disclosure**

Pursuant to the Municipal Securities Disclosure Rule, 17 CFR §240.15c2-12 (the "Rule"), promulgated by the Securities and Exchange Commission (the "SEC"), the Underwriters shall not purchase or sell the Bonds unless the Underwriters have reasonably determined that the State, as issuer of the Bonds, has undertaken in a written agreement or contract for the benefit of the holders of the Bonds to provide certain information in the manner and to the locations described below. In order to assist the Underwriters in complying with the Rule, the State has covenanted in the Bonds for the benefit of the Beneficial Owners that:

- A. Within one year after the end of each fiscal year of the State, the State will provide to each nationally recognized municipal securities information repository ("NRMSIR") and to any state information depository for the State ("SID"), financial information and operating data, for the prior fiscal year, of the type set forth in Appendices B, D and E of this Official Statement;
- B. If not submitted as part of the annual financial information described in paragraph A above, then when and if available, the State will provide to each NRMSIR and SID, audited financial statements for the State prepared in accordance with generally accepted accounting principles in effect from time to time;
- C. The State will provide, in a timely manner, to each NRMSIR and to any SID, notice of any of the following events with respect to the Bonds, if material:
  - 1. principal and interest payment delinquencies;
  - 2. non-payment related defaults;
  - 3. unscheduled draws on debt service reserves reflecting financial difficulties:
  - 4. unscheduled draws on credit enhancements reflecting financial difficulties;
  - 5. substitution of credit or liquidity providers, or their failure to perform;
  - 6. adverse tax opinions or events affecting the tax-exempt status of the Bonds;
  - 7. modifications to rights of the holders (including Beneficial Owners) of the Bonds;
  - 8. bond calls;
  - 9. defeasances;
  - 10. release, substitution, or sale of property securing repayment of the Bonds; and
  - 11. rating changes; and

D. The State will provide, in a timely manner, to each NRMSIR and to any SID, notice of any failure of the State to comply with paragraph A above.

In a letter from the staff of the SEC to the National Association of Bond Lawyers, dated September 19, 1995, the SEC staff stated that undertakings pursuant to the Rule may not eliminate references to events 1 through 11 set forth in the Rule and in paragraph C above, regardless of whether any particular event is believed to be applicable to the Bonds. Certain of events 1 through 11 set forth in paragraph C above may not, however, be applicable. Events 3, 4 and 5 may not be applicable, since the terms of the Bonds do not provide for "debt service reserves," "credit enhancements" or "credit or liquidity providers." For a description of the Bonds, see "Description of the Bonds." With respect to events 4 and 5, the State does not undertake to provide any notice with respect to credit enhancement added after the primary offering of the Bonds, unless the State applies for or participates in obtaining the enhancement. With respect to event 6, for information on the tax status of the Bonds, see "Tax Matters." Event 8 may not be applicable since the Bonds do not provide for redemption prior to maturity. Event 10 may not be applicable since the State has not granted any security interest to secure repayment of the Bonds.

The State expects to provide the information described in paragraph A above by providing an official statement or a preliminary official statement for its bonds, notes or other obligations that includes such information for the preceding fiscal year or, if no such official statement is available within one year after the end of such preceding fiscal year, by providing its controller's annual financial report within such one year.

Beginning July 1, 2009 the sole NRMSIR within the meaning of the Rule will be the Municipal Securities Rulemaking Board. As of the date hereof, there is no SID.

The State may from time to time choose to provide notice of the occurrence of certain other events in addition to those listed above if, in the judgment of the State, such other events are material with respect to the Bonds, but the State does not undertake to provide any such notice of the occurrence of any material event except those events listed above.

The covenants described herein under the heading "Secondary Market Disclosure" (the "Covenants") are for the benefit of the Beneficial Owners and shall be enforceable by any Beneficial Owner. No Beneficial Owner may institute any suit, action or proceeding at law or in equity ("Proceeding") for the enforcement of the Covenants, unless such Beneficial Owner shall have filed with the Treasurer of State and the Attorney General a written request to cure such breach, and the State shall have refused or failed to comply within a reasonable time. Any assertion of beneficial ownership must be included in such written request and must be supported by independent evidence or documents. All Proceedings shall be instituted only in a State court located in the City of Augusta, Maine for the equal benefit of all Beneficial Owners of the outstanding Bonds. If a court of competent jurisdiction finds that the State has breached any of the Covenants, then the sole remedy for any such breach shall be an order of specific performance of the Covenants and there shall be no right of acceleration of the Bonds. Moreover, Proceedings filed by Beneficial Owners against the State may be subject to the defense of sovereign immunity which may substantially limit the scope and nature of any legal

action against the State or of any order of specific performance that may be granted against the State.

The Covenants may only be amended if:

- (i) the amendment is made in connection with a change in circumstances that arises from a change in legal requirements, change in law, or change in the identity, nature, or status of the State, or type of business conducted; the Covenants, as amended, would have complied with the Rule as of the date of issuance of the Bonds, after taking into account any amendments or changes in circumstances; and the amendment does not materially impair the interest of Beneficial Owners, as determined by parties unaffiliated with the State; or
- (ii) all or any part of the Rule, as interpreted by the staff of the SEC at the date of the adoption of such Rule, ceases to be in effect for any reason, and the State elects that the Covenants shall be deemed amended accordingly.







