#### **New Issue**

This Official Statement provides information about the Bonds. Some of the information appears on this cover page for ready reference. A prospective investor should read the entire Official Statement to make an informed investment decision.

> \$97,705,000 STATE OF MAINE GENERAL OBLIGATION BONDS **Consisting of** \$38,030,000 2016 Series A (Federally Taxable) and

**Dated: Date of Delivery** Due: as shown on the inside cover

\$59,675,000 2016 Series B

Moody's Investors Service, Inc. See "RATINGS" herein. **Bond Ratings** 

Standard & Poor's Ratings Services. See "RATINGS" herein.

June 1 and December 1, commencing December 1, 2016. **Interest Payment Dates** 

> Redemption The Bonds are not subject to redemption prior to maturity.

The Bonds will be general obligations of the State of Maine ("the State") and the full faith and credit of the State are pledged to the punctual payment of principal of and interest on the Bonds, with the State Treasurer being obligated under the Maine Constitution to set aside available General Fund revenues to the extent needed to make said payments if legislative appropriations are insufficient, as more fully

described herein. See "DESCRIPTION OF THE BONDS" herein.

Tax Matters

Source of Payment

In the opinion of Locke Lord LLP, Bond Counsel to the State, interest on the Series B Bonds is excluded from gross income for federal income tax purposes under the Internal Revenue Code of 1986, as amended. Interest on the Series B Bonds is not a specific preference item for purposes of the federal individual or corporate alternative minimum taxes, although such interest is included in adjusted current earnings when calculating corporate alternative minimum taxable income. Interest on the Series A Bonds is included in the gross income of the owners of the Series A Bonds for federal income tax purposes. Under existing law, interest on the Bonds is excluded from gross income for State income tax purposes. Bond Counsel expresses no opinion regarding any other tax consequences related to the ownership or disposition of, or the accrual or receipt of interest on, the Bonds. See "TAX MATTERS" herein.

Purpose

The Bonds are being issued to finance certain capital expenditures of the State. See "DESCRIPTION OF THE BONDS" herein.

**Initial Denominations** Multiples of \$5,000.

> June 22, 2016. Closing

Global Book-Entry

System

The Bonds, when issued, will be registered in the name of Cede & Co., as the nominee of The Depository Trust Company ("DTC"), New York, New York. DTC will act as securities depository (the "Securities Depository") of the Bonds. Purchasers of the Bonds will not receive certificates representing their interests in the Bonds

purchased.

Locke Lord LLP. See "TAX MATTERS" herein. **Bond Counsel** 

Financial Advisor FirstSouthwest, a Division of Hilltop Securities Inc. See "FINANCIAL ADVISOR"

herein.

**Issuer Contact** Terry Hayes, Treasurer of State. See "MISCELLANEOUS" herein.

### MATURITIES, AMOUNTS, INTEREST RATES AND YIELDS

### \$97,705,000 State of Maine General Obligation Bonds

## \$38,030,000 General Obligation Bonds, 2016 Series A (Federally Taxable)

Maturity	Principal	Interest		$\mathbf{CUSIP}^{\dagger}$	
(June 1)	Amount	Rate	<b>Yield</b>	<u>No.</u>	
2017	\$9,775,000	1.000%	0.700%	56052AYP5	
2018	9,770,000	1.150	0.880	56052AYQ3	
2019	9,770,000	1.300	1.120	56052AYR1	
2020	8,715,000	1.375	1.270	56052AYS9	

## \$59,675,000 General Obligation Bonds, 2016 Series B

Maturity	Principal	Interest		$\mathbf{CUSIP}^\dagger$
(June 1)	<b>Amount</b>	<b>Rate</b>	<u>Yield</u>	<u>No.</u>
2020	\$ 1,055,000	1.750%	1.000%	56052AYT7
2021	9,770,000	5.000	1.120	56052AYU4
2022	9,770,000	5.000	1.250	56052AYV2
2023	9,770,000	5.000	1.360	56052AYW0
2024	9,770,000	5.000	1.470	56052AYX8
2025	9,770,000	5.000	1.600	56052AYY6
2026	9,770,000	5.000	1.720	56052AYZ3

No dealer, broker, salesperson or other person has been authorized by the State to give any information or to make any representation, other than those contained in this Official Statement. If given or made, such other information or representation must not be relied upon as having been authorized by the State. This Official Statement does not constitute an offer to sell or the solicitation of an offer to buy nor shall there be any sale of the Bonds by any person in any jurisdiction in which it is unlawful for such person to make such offer, solicitation or sale. The information and expressions of opinions herein are subject to change without notice and neither the delivery of this Official Statement nor any sale made hereunder shall under any circumstance create any implication that there has been no change in the affairs of the State since the date hereof.

<sup>&</sup>lt;sup>†</sup> Copyright, American Bankers Association. CUSIP numbers have been assigned by an independent company not affiliated with the State or the Financial Advisor and are included solely for the convenience of the holders of the Bonds. The State is not responsible for the selection or uses of the CUSIP numbers and no representation is made as to their correctness on the Bonds or as indicated above. The CUSIP number for a specific maturity is subject to change after the issuance of the Bonds as a result of various subsequent actions including, but not limited to, a refunding in whole or in part of such maturity or as a result of the procurement of secondary market portfolio insurance or other similar enhancement by investors that may be applicable to all or a portion of certain maturities of the Bonds.

# TABLE OF CONTENTS

INTRODUCTION	1
DESCRIPTION OF THE BONDS	1
INFORMATION CONCERNING THE STATE	
LITIGATION	2
TAX MATTERS	2
DOCUMENTS ACCOMPANYING DELIVERY OF THE BONDS	8
Absence of Litigation	8
Treasurer's Certificate	
Legal Opinions	
Secondary Market Disclosure	
THE DEPOSITORY TRUST COMPANY	
RATINGS	
COMPETITIVE SALE OF BONDS	
FINANCIAL ADVISOR	13
MISCELLANEOUS	14
APPENDIX A – State of Maine Information Statement	A-1
APPENDIX B – Selected Financial Information Pertaining to the State of Maine	
for Fiscal Years 2011 through 2015	B-1
APPENDIX C – Certain Revenues of the State.	
APPENDIX D – Selected Information Regarding Authorized and Outstanding	
Debt of the State	D-1
APPENDIX E – Maine Public Employees Retirement System Actuarial Balance Sheet	2
June 30, 2015	E-1
APPENDIX F – Selected Economic Information with Respect to the State	
APPENDIX G – Proposed Forms of Approving Opinions of Bond Counsel	
APPENDIX H – Secondary Market Disclosure	
APPENDIX I – Notice of Sale	

### Governor

Paul Richard LePage State House Station 1 Augusta, Maine

# **Treasurer of State**

Terry Hayes State House Station 39 Augusta, Maine 04333

# **Commissioner of Administrative and Financial Services**

Richard Rosen State House Station 78 Augusta, Maine

# **Department of the Attorney General of the State of Maine**

Janet T. Mills, Attorney General of the State of Maine William Laubenstein, Assistant Attorney General State Offices Augusta, Maine

### **Bond Counsel**

Locke Lord LLP Boston, Massachusetts

### **Financial Advisor**

FirstSouthwest, a Division of Hilltop Securities Inc. Lincoln, Rhode Island

## \$97,705,000 STATE OF MAINE GENERAL OBLIGATION BONDS

Consisting of \$38,030,000 2016 Series A (Federally Taxable) and \$59,675,000 2016 Series B

#### **INTRODUCTION**

This Official Statement, including the cover page hereof and the Appendices hereto, sets forth certain information in connection with the issuance by the State of Maine (the "State" or "Maine") of its \$38,030,000 General Obligation Bonds, 2016 Series A (Federally Taxable) (the "Series A Bonds") and its \$59,675,000 General Obligation Bonds, 2016 Series B (the "Series B Bonds" and, together with the Series A Bonds, the "Bonds"). The Bonds are authorized by, and are being issued pursuant to, Article IX, Section 14, of the Constitution of the State and certain laws of the State which were ratified by voters of the State voting in elections thereon. See Appendix D hereto. The Bonds will be general obligations of the State.

### **DESCRIPTION OF THE BONDS**

The Bonds will bear interest from the date of their delivery payable semiannually on June 1 and December 1 of each year, commencing December 1, 2016, until payment of the principal of the Bonds. Interest on the Bonds will be paid on the interest payment dates, and principal of the Bonds will be paid at maturity, to The Depository Trust Company, New York, New York ("DTC") or its nominee as registered owner of the Bonds. So long as DTC or its nominee is the registered owner of the Bonds, disbursement of such payments to DTC is the responsibility of the State, disbursement of such payments to the Direct Participants (as defined under the heading "The Depository Trust Company" below) is the responsibility of DTC, and disbursement of such payments to the Beneficial Owners (as defined under the heading "The Depository Trust Company" below) is the responsibility of the Direct Participants or Indirect Participants (as defined under the heading "The Depository Trust Company" below) as more fully described herein. See "The Depository Trust Company" below. The Bonds will bear interest at the rates and will mature on the dates and in the amounts set forth on the inside cover page hereof. Interest on the Bonds will be computed on the basis of a 30-day month and a 360-day year.

The Bonds are not subject to redemption prior to maturity.

The Bonds are general obligations of the State and the full faith and credit of the State are pledged to the punctual payment of principal of and interest on the Bonds. Article V, Part Third, Section 5 of the Constitution of the State provides that if sufficient funds are not appropriated to pay the principal of and interest on all bonded debt (including the Bonds), when due,

then the Treasurer of State is obligated to set apart from the first General Fund revenues received an amount sufficient to make payment of principal of and interest on the Bonds as such principal and interest become due.

The Bonds are being issued to finance certain capital expenditures of the State. See Appendix D hereto.

#### INFORMATION CONCERNING THE STATE

Certain information regarding the State is included in Appendix A hereto. The State's audited financial statements for the fiscal year ended June 30, 2015 and certain other selected financial information pertaining to the State are included in Appendix B hereto. Certain information with respect to revenues of the State is included in Appendix C hereto. Certain information regarding authorized and outstanding debt of the State is included in Appendix D hereto. Certain information derived from actuarial valuation reports for the retirement programs administered by the Maine Public Employee Retirement System is included in Appendix E hereto. Selected economic information pertaining to the State is included in Appendix F hereto.

#### LITIGATION

There is no controversy or litigation of any nature now pending or, to the knowledge of the Department of the Attorney General, threatened, seeking to restrain or enjoin the issuance, sale, execution or delivery of the Bonds, or in any way contesting or affecting the validity of the Bonds, or any law or other authorization with respect to the issuance or sale of the Bonds, or the payment of the Bonds, or the existence or powers of the State, or the title to their respective offices of the present officers of the State who are responsible for the issuance, sale, execution or delivery of the Bonds. See "Litigation" in Appendix A hereto.

### **TAX MATTERS**

#### Series B Bonds – Tax Exempt Bonds

In the opinion of Locke Lord LLP, Bond Counsel to the State ("Bond Counsel"), based upon an analysis of existing laws, regulations, rulings, and court decisions, and assuming, among other matters, compliance with certain covenants, interest on the Series B Bonds is excluded from gross income for federal income tax purposes under Section 103 of the Internal Revenue Code of 1986 (the "Code"). Bond Counsel is of the further opinion that interest on the Series B Bonds is not a specific preference item for purposes of the federal individual or corporate alternative minimum taxes. However, Bond Counsel observes that such interest is included in adjusted current earnings when calculating corporate alternative minimum taxable income. Bond Counsel expresses no opinion regarding any other federal tax consequences arising with respect to the ownership or disposition of, or the accrual or receipt of interest on, the Series B Bonds.

The Code imposes various requirements relating to the exclusion from gross income for federal income tax purposes of interest on obligations such as the Series B Bonds. Failure to comply with these requirements may result in interest on the Series B Bonds being included in gross income for federal income tax purposes, possibly from the date of original issuance of the Series B Bonds. The State has covenanted to comply with such requirements to ensure that

interest on the Series B Bonds will not be included in federal gross income. The opinion of Bond Counsel assumes compliance with these requirements.

Bonds counsel is also of the opinion that, under existing law, interest on the Series B Bonds is excluded from gross income for Maine income tax purposes. Bond Counsel expresses no opinion regarding any other Maine tax consequences arising with respect to the Series B Bonds. Bond Counsel also has not opined as to the taxability of the Series B Bonds or the income therefrom under the laws of any state other than Maine. A complete copy of the proposed form of opinion of Bond Counsel with respect to the Series B Bonds is set forth in Appendix G hereto.

To the extent the issue price of any maturity of the Series B Bonds is less than the amount to be paid at maturity of such Series B Bonds (excluding amounts stated to be interest and payable at least annually over the term of such Series B Bonds), the difference constitutes "original issue discount," the accrual of which, to the extent properly allocable to each Beneficial Owner thereof, is treated as interest on the Series B Bonds which is excluded from gross income for federal income tax purposes and is exempt from Maine personal income taxes. For this purpose, the issue price of a particular maturity of the Series B Bonds is the first price at which a substantial amount of such maturity of the Series B Bonds is sold to the public (excluding bond houses, brokers, or similar persons or organizations acting in the capacity of underwriters, placement agents or wholesalers). The original issue discount with respect to any maturity of the Series B Bonds accrues daily over the term to maturity of such Series B Bonds on the basis of a constant interest rate compounded semiannually (with straight-line interpolations between compounding dates). The accruing original issue discount is added to the adjusted basis of such Series B Bonds to determine taxable gain or loss upon disposition (including sale, redemption, or payment on maturity) of such Series B Bonds. Beneficial Owners of the Series B Bonds should consult their own tax advisors with respect to the tax consequences of ownership of Series B Bonds with original issue discount, including the treatment of purchasers who do not purchase such Series B Bonds in the original offering to the public at the first price at which a substantial amount of such Series B Bonds is sold to the public.

Series B Bonds purchased, whether at original issuance or otherwise, for an amount greater than the stated principal amount to be paid at maturity of such Series B Bonds, or, in some cases, at the earlier redemption date of such Series B Bonds ("Premium Bonds"), will be treated as having amortizable bond premium for federal income tax purposes and for Maine personal income tax purposes. No deduction is allowable for the amortizable bond premium in the case of obligations, such as the Premium Bonds, the interest on which is excluded from gross income for federal income tax purposes. However, a Beneficial Owner's basis in a Premium Bond will be reduced by the amount of amortizable bond premium properly allocable to such Beneficial Owner. Beneficial Owners of Premium Bonds should consult their own tax advisors with respect to the proper treatment of amortizable bond premium in their particular circumstances.

Bond Counsel has not undertaken to determine (or to inform any person) whether any actions taken (or not taken) or events occurring (or not occurring) after the date of issuance of the Series B Bonds may adversely affect the value of, or the tax status of interest on, the Series B Bonds.

Prospective Beneficial Owners should be aware that from time to time legislation is or may be proposed which, if enacted into law, could result in interest on the Series B Bonds being subject directly or indirectly to federal income taxation, or otherwise prevent Beneficial Owners from realizing the full benefit provided under current federal tax law of the exclusion of interest on the Series B Bonds from gross income. To date, no such legislation has been enacted into law. However, it is not possible to predict whether any such legislation will be enacted into law. Further, no assurance can be given that any pending or future legislation, including amendments to the Code, if enacted into law, or any proposed legislation, including amendments to the Code, or any future judicial, regulatory or administrative interpretation or development with respect to existing law, will not adversely affect the market value and marketability of, or the tax status of interest on, the Series B Bonds. Prospective Beneficial Owners are urged to consult their own tax advisors with respect to any such legislation, interpretation or development.

Although Bond Counsel is of the opinion that interest on the Series B Bonds is excluded from gross income for federal income tax purposes and for Maine personal income taxes purposes, the ownership or disposition of, or the accrual or receipt of interest on, the Series B Bonds may otherwise affect a Beneficial Owner's federal or state tax liability. The nature and extent of all such other tax consequences will depend upon the particular tax status of the Beneficial Owner or the Beneficial Owner's other items of income, deduction or exclusion. Bond Counsel expresses no opinion regarding any such other tax consequences, and Beneficial Owners should consult with their own tax advisors with respect to such consequences.

### Series A Bonds – Federally Taxable Bonds

In the opinion of Bond Counsel, under existing law, interest on the Series A Bonds is included in gross income for federal income tax purposes. Bond Counsel expresses no opinion regarding any other federal tax law consequences related to the ownership or disposition of, or accrual or receipt of interest on, the Series A Bonds.

Bonds Counsel is also of the opinion that, under existing law, interest on the Series A Bonds is excluded from gross income for Maine income tax purposes. Bond Counsel expresses no opinion regarding any other Maine tax consequences arising with respect to the Series A Bonds. Bond Counsel also has not opined as to the taxability of the Series A Bonds or the income therefrom under the laws of any state other than Maine. A complete copy of the proposed form of opinion of Bond Counsel with respect to the Series A Bonds is set forth in Appendix G hereto.

The following discussion is generally limited to "U.S. owners," meaning beneficial owners of Series A Bonds that for United States federal income tax purposes are individual citizens or residents of the United States, corporations or other entities taxable as corporations created or organized in or under the laws of the United States or any state thereof (including the District of Columbia), and certain estates or trusts with specific connections to the United States. Partnerships holding Series A Bonds, and partners in such partnerships, should consult their tax advisers regarding the tax consequences of an investment in the Series A Bonds (including their status as U.S. owners).

Prospective purchasers of the Series A Bonds upon their original issuance at prices other than the respective prices indicated on the inside cover of this Official Statement, and prospective purchasers of the Series A Bonds at other than their original issuance, should consult

their own tax advisers regarding other tax considerations such as the consequences of market discount, as to all of which Bond Counsel expresses no opinion.

### **Payment of Interest**

In general, interest paid or accrued on the Series A Bonds, including qualified stated interest on Discount Bonds (as defined below), if any, will be treated as ordinary income to U.S. owners. A U.S. owner using the accrual method of accounting for U.S. federal income tax purposes must include interest paid or accrued on the Series A Bonds in ordinary income as the interest accrues, while a U.S. owner using the cash receipts and disbursements method of accounting for U.S. federal income tax purposes must include interest in ordinary income when payments are received or constructively received by the owner, except as described below under the section entitled "Original Issue Discount and Original Issue Premium."

## Original Issue Discount and Original Issue Premium

Certain of the Series A Bonds ("Discount Bonds") may be offered and sold to the public at an original issue discount ("OID"). OID is the excess of the stated redemption price at maturity (the principal amount) over the "issue price" of a Discount Bond, provided that excess equals or exceeds a statutory de minimis amount (one-quarter of one percent of the Discount Bond's stated redemption price at maturity multiplied by the number of complete years to its maturity (or, if required by applicable Treasury Regulations, to an earlier call date)). The issue price of a Discount Bond is the initial offering price to the public (other than to bond houses, brokers or similar persons acting in the capacity of underwriters or wholesalers) at which a substantial amount of the Discount Bonds of the same maturity is sold pursuant to that offering. For federal income tax purposes, OID accrues to the owner of a Discount Bond over the period to maturity based on the constant yield method, compounded semiannually (or over a shorter permitted compounding interval selected by the owner). The portion of OID that accrues during the time a U.S. owner owns a Discount Bond (i) is interest includable in the U.S. owner's gross income for federal income tax purposes, and (ii) is added to the U.S. owner's tax basis for purposes of determining gain or loss on the maturity, redemption, prior sale, or other disposition of the Discount Bond. The effect of OID is to accelerate the recognition of taxable income for a US owner using the cash method of accounting during the term of the Discount Bond.

Certain of the Series A Bonds ("Premium Bonds") may be offered and sold to the public at a price in excess of their stated redemption price at maturity (the principal amount). If a U.S. owner purchases a Premium Bond, that owner will be considered to have purchased such Premium Bond with "amortizable bond premium" equal in amount to such excess. The U.S. owner may elect (which election shall apply to all securities purchased at a premium by such U.S. owner), in accordance with the applicable provisions of Section 171 of the Code, to amortize that premium as an offset to the interest payments on the Premium Bond using a constant yield to maturity method over the remaining term of the Premium Bond (or, if required by applicable Treasury Regulations, to an earlier call date). Pursuant to Section 67(b)(11) of the Code, the amortization of that premium is not considered a miscellaneous itemized deduction. Any amortization of bond premium will reduce the basis of the Premium Bond pursuant to Section 1016(a)(5) of the Code.

Owners of Discount Bonds and Premium Bonds should consult their tax advisers as to the determination for federal tax purposes of the amount of OID or amortizable bond premium properly accruable or amortizable in any period with respect to the Discount Bonds or Premium Bonds and as to other federal tax consequences and the treatment of OID and amortizable bond premium for purposes of state or local taxes on, or based on, income.

### Sale, Exchange, Retirement or Other Taxable Disposition of Series A Bonds

Upon the sale, exchange, retirement or other taxable disposition of a Series A Bond, a U.S. owner will recognize gain or loss equal to the difference between the amount realized from the sale, exchange, retirement or other disposition and the owner's adjusted basis in the Series A Bond or applicable portion of the adjusted basis. The owner's adjusted basis generally will equal the cost of the Series A Bond to the owner, increased by any OID includible in the owner's ordinary income for the Series A Bond and reduced by any principal payments on the Series A Bond previously received by the owner (including any other payments on the Series A Bond that are not qualified stated interest payments) and by any amortizable bond premium allowed as a deduction, as described above under the section entitled "Original Issue Discount and Original Issue Premium." Any gain or loss recognized upon a sale, exchange, retirement or other disposition of a Series A Bond (excluding amounts attributable to accrued interest or OID) will generally be capital gain or loss and will be long-term capital gain or loss if the U.S. owner's holding period in the Series A Bond exceeds one year. Long-term capital gains of individuals are currently eligible for reduced rates of taxation. The deductibility of capital losses is subject to limitations.

### Information Reporting and Backup Withholding

General information reporting requirements will apply to payments of principal and interest made on Series A Bonds and the proceeds of the sale of Series A Bonds to non-corporate holders of the Series A Bonds, and "backup withholding," currently at a rate of 28%, will apply to such payments if the owner fails to provide an accurate taxpayer identification number in the manner required or fails to report all interest required to be shown on its federal income tax returns. A beneficial owner of Series A Bonds that is a U.S. owner generally can obtain complete exemption from backup withholding by providing a properly completed Internal Revenue Service ("IRS") Form W-9 (Request for Taxpayer Identification Number and Certification).

### **Medicare Tax Affecting U.S. Owners**

A U.S. owner of a Series A Bond that is an individual or estate, or a trust not included in a special class of trusts that is exempt from such tax, is subject to a 3.8% Medicare tax on the lesser of (1) the U.S. owner's "net investment income" for the taxable year and (2) the excess of the U.S. owner's modified adjusted gross income for the taxable year over a certain threshold (which in the case of individuals is between \$125,000 and \$250,000, depending on the individual's circumstances). A U.S. owner's net investment income generally includes interest income on, and net gains from the disposition of, Series A Bonds, unless such interest income or net gains are derived in the ordinary course of a trade or business (other than a trade or business

that consists of certain passive or trading activities). A U.S. owner that is an individual, estate, or trust, should consult its tax adviser regarding the applicability of the Medicare tax.

#### Non-U.S. Owners

Under the Code, interest and OID on any Series A Bond whose beneficial owner is not a U.S. owner are generally not subject to United States income tax or withholding tax (including backup withholding) if the non-U.S. owner provides the payor of interest on the Series A Bonds with an appropriate statement as to its status as a non-U.S. owner. This statement can be made on IRS Form W-8BEN or a successor form. If, however, the non-U.S. owner conducts a trade or business in the United States and the interest or OID on the Series A Bonds held by the non-U.S. owner is effectively connected with such trade or business, that interest or OID will be subject to United States income tax but will generally not be subject to United States withholding tax (including backup withholding). The foregoing is a brief summary of certain federal income tax consequences to a non-U.S. owner. *Non-U.S. owners should consult their tax advisers regarding the tax consequences of an investment in the Series A Bonds*.

### **Foreign Account Tax Compliance Act**

The Foreign Account Tax Compliance Act ("FATCA") generally imposes a 30% withholding tax on interest payments and proceeds from the sale of interest-bearing obligations for payments made after the relevant effective date to (i) certain foreign financial institutions that fail to certify their FATCA status and (ii) investment funds and non-financial foreign entities if certain disclosure requirements related to direct and indirect United States shareholders and/or United States account holders are not satisfied.

Under applicable Treasury regulations, the FATCA withholding tax of 30% will generally be imposed, subject to certain exceptions, on payments of (i) interest on Series A Bonds and (ii) gross proceeds from the sale or other disposition of Series A Bonds on or after January 1, 2019, where such payments are made to persons described in the immediately preceding paragraph.

In the case of payments made to a "foreign financial institution" (generally including an investment fund), as a beneficial owner or as an intermediary, the FATCA withholding tax generally will be imposed, subject to certain exceptions, unless such institution (i) enters into (or is otherwise subject to) and complies with an agreement with the U.S. government (a "FATCA Agreement") or (ii) is required by and complies with applicable foreign law enacted in connection with an intergovernmental agreement between the United States and a foreign jurisdiction (an "IGA"), in either case to, among other things, collect and provide to the U.S. or other relevant tax authorities certain information regarding U.S. account holders of such institution. In the case of payments made to a foreign entity that is not a financial institution (as a beneficial owner), the FATCA withholding tax generally will be imposed, subject to certain exceptions, unless such entity either provides the withholding agent with a certification that it does not have any "substantial" U.S. owner (generally, any specified U.S. person that directly or indirectly owns more than a specified percentage of such entity) or identifies its "substantial" U.S. owners.

If Series A Bonds are held through a foreign financial institution that enters into (or is otherwise subject to) a FATCA Agreement, such foreign financial institution (or, in certain cases, a person paying amounts to such foreign financial institution) generally will be required, subject to certain exceptions, to withhold the 30% FATCA tax on payments of dividends or the items described above made to (i) a person (including an individual) that fails to comply with certain information requests or (ii) a foreign financial institution that has not entered into (and is not otherwise subject to) a FATCA Agreement and that is not required to comply with FATCA pursuant to applicable foreign law enacted in connection with an IGA. Coordinating rules may limit duplicative withholding in cases where the withholding described above in "Non-U.S. Holders" or "Information Reporting and Backup Withholding" also applies.

If any amount of, or in respect of, U.S. withholding tax were to be deducted or withheld from payments on Series A Bonds as a result of a failure by an investor (or by an institution through which an investor holds the Series A Bonds) to comply with FATCA, none of the City, any paying agent or any other person would, pursuant to the terms of the Series A Bonds, be required to pay additional amounts with respect to any Series A Bond as a result of the deduction or withholding of such tax. *Non-U.S. owners should consult their tax advisers regarding the application of FATCA to the ownership and disposition of Series A Bonds*.

The foregoing summary is included herein for general information only and does not discuss all aspects of U.S. federal income taxation that may be relevant to a particular Beneficial Owner of Series A Bonds in light of the Beneficial Owner's particular circumstances and income tax situation. Prospective investors are urged to consult their own tax advisors as to any tax consequences to them from the purchase, ownership and disposition of Series A Bonds, including the application and effect of state, local, foreign and other tax laws.

### DOCUMENTS ACCOMPANYING DELIVERY OF THE BONDS

#### **Absence of Litigation**

Upon delivery of the Bonds, the State will furnish an opinion of the Department of the Attorney General, dated the date of delivery of the Bonds, to the effect that there is no litigation of any nature pending or threatened to restrain or enjoin the issuance or delivery of the Bonds or in any way contesting or affecting the validity of the Bonds or any of the proceedings taken with respect to the issuance and sale thereof or the levy or collection of any taxes to pay principal of or interest on the Bonds. In addition, such opinion will state that, based on consultations with certain officers of the State, there is no litigation of any nature now pending or threatened by or against the State wherein an adverse judgment or ruling could have a material adverse effect on the financial condition of the State or adversely affect the power of the State to levy, collect or enforce the collection of taxes or other revenues for the payment of its Bonds which has not been disclosed in this Official Statement.

#### **Treasurer's Certificate**

Upon delivery of the Bonds, the State will furnish a certificate of the Treasurer of State, dated the date of delivery of the Bonds, to the effect that to the best of her knowledge this Official Statement does not contain any untrue statement of a material fact or omit to state any

material fact necessary to make the statements made herein, in light of the circumstances under which they were made, not misleading.

## **Legal Opinions**

The opinions of Locke Lord LLP with respect to the validity and tax status of the Bonds will be delivered at the time of delivery of the Bonds in substantially the forms set forth in Appendix G to this Official Statement.

Except as to matters expressly set forth in their opinion, the scope of engagement of Bond Counsel does not extend to passing upon or assuming responsibility for the accuracy or adequacy of any statement made in this Official Statement, and they make no representation that they have independently verified the same other than matters expressly set forth as their opinion.

## **Secondary Market Disclosure**

In connection with the issuance of the Bonds, the State will undertake in the Bonds to provide annual financial information and notices of certain events pursuant to Municipal Securities Disclosure Rule, 17 CFR §240.15c2-12 (the "Rule"), promulgated by the Securities and Exchange Commission. Such undertakings of the State are summarized in Appendix H hereto.

The following information describes the instances in the previous five years of non-compliance known to the State with the terms of certain of its previous undertakings entered into pursuant to the Rule.

The State has provided continuing disclosure undertakings with respect to its general obligation bonds issued from time to time and with respect to certain bonds issued from time to time by the Maine Governmental Facilities Authority ("MGFA") and agreed therein to provide audited financial statements and annual financial information and operating data within one year after the June 30 end of each of its fiscal years. In order to fulfill such continuing disclosure undertakings, it has been the State's practice to post its official statements with respect to such bonds on EMMA and to associate such official statements with CUSIP numbers to which such continuing disclosure undertakings apply. On June 5, 2012, the State's official statement dated May 31, 2012, which included annual financial information and operating data for the fiscal year ended June 30, 2011 ("FY2011 Annual Financial Information"), was posted on EMMA. However, that filing did not specifically associate such official statement with CUSIP numbers to which continuing disclosure undertakings apply. On August 16, 2013 a corrective filing was made with respect to the FY 2011 Annual Financial Information. In addition, the State has determined that while its annual financial information and audited financial statements were filed with EMMA in a timely manner each year, such filings did not specifically associate such filings with the MGFA bonds CUSIP numbers to which its continuing disclosure undertakings apply. On August 19, 2013, the State made a corrective filing with respect to its annual financial information and audited financial statements for the years ended June 30, 2008 through 2012. On June 18, 2014, the State's official statement dated June 12, 2014, which included annual financial information and operating data for the fiscal year ended June 30, 2013 ("FY2013 Annual Financial Information"), was posted on EMMA. However, that filing did not specifically associate such official statement with CUSIP numbers to which the State's continuing disclosure undertakings apply. On July 14, 2014, a corrective filing was posted on EMMA with respect to the FY2013 Annual Financial Information.

As described above, the Maine Municipal Bond Bank (the "Bank") has issued its Grant Anticipation Bonds (Maine Department of Transportation) (the "GARVEE Bonds") and, in connection with such bonds, entered into substantially similar continuing disclosure agreements with the trustee for such bonds and the State, acting by and through the Treasurer of State and MaineDOT. On or about July, 2012, it was determined that MaineDOT had not complied in a timely fashion with its continuing disclosure undertaking to post on EMMA within three months after the end of each federal fiscal year annual financial information and operating data with respect to federal highway apportionments, obligation authority and reimbursement receipts available for GARVEE Bond payments. Such information for the federal fiscal years ended September 30, 2011 and 2012 was filed on EMMA on July 9, 2012 and January 8, 2013, respectively.

The Bank has issued its Transportation Infrastructure Revenue Bonds (the "TransCap Bonds"), Series 2008A, Series 2009A, Series 2009B and Series 2011A and, in connection with such bonds, entered into substantially similar continuing disclosure agreements with the trustee for such bonds and MaineDOT. Before the issuance of the TransCap Bonds, Series 2011A, it was determined that MaineDOT had not complied in a timely fashion with its continuing disclosure agreements pertaining to the TransCap Bonds with respect to certain annual financial information. On November 3, 2011, MaineDOT made filings that fulfilled all previously unmet continuing disclosure undertakings related to such TransCap Bonds and MaineDOT advised the Bank that it had implemented procedures that MaineDOT believed to be adequate to assure timely filing of information sufficient to comply with its continuing disclosure undertakings with respect to the TransCap Bonds. With respect to the December 30, 2012 filing deadline, certain financial information was filed on EMMA April 1, 2013. Audited financial statements of the State required to be filed by June 30 of each fiscal year for each fiscal year ended the prior June 30, were filed with EMMA in a timely manner; however, certain filings did not specifically associate such filings with TransCap Bonds CUSIP numbers to which continuing disclosure undertakings apply. On August 16, 2013, the State made a corrective filing with respect to those financial statements for the years ended June 30, 2009 through 2012.

### THE DEPOSITORY TRUST COMPANY

DTC will act as securities depository for the Bonds. The Bonds will be issued as fully-registered securities registered in the name of Cede & Co. (DTC's partnership nominee) or such other name as may be requested by an authorized representative of DTC. One fully-registered Series A Bond certificate will be issued in the aggregate principal amount of each maturity thereof and will be deposited with DTC. One fully-registered Series B Bond certificate will be issued in the aggregate principal amount of each maturity thereof and will be deposited with DTC.

DTC, the world's largest securities depository, is a limited-purpose trust company organized under the New York Banking Law, a "banking organization" within the meaning of the New York Banking Law, a member of the Federal Reserve System, a "clearing corporation" within the meaning of the New York Uniform Commercial Code, and a "clearing agency" registered pursuant to the provisions of Section 17A of the Securities Exchange Act of 1934, as amended. DTC holds and provides asset servicing for over 3.5 million issues of U.S. and non-

U.S. equity issues, corporate and municipal debt issues, and money market instruments (from over 100 countries) that DTC's participants ("Direct Participants") deposit with DTC. DTC also facilitates the post-trade settlement among Direct Participants of sales and other securities transactions in deposited securities through electronic computerized book-entry transfers and pledges between Direct Participants' accounts. This eliminates the need for physical movement of securities certificates. Direct Participants include both U.S. and non-U.S. securities brokers and dealers, banks, trust companies, clearing corporations, and certain other organizations. DTC is a wholly-owned subsidiary of The Depository Trust & Clearing Corporation ("DTCC"). DTCC is the holding company for DTC, National Securities Clearing Corporation and Fixed Income Clearing Corporation, all of which are registered clearing agencies. DTCC is owned by the users of its regulated subsidiaries. Access to the DTC system is also available to others such as both U.S. and non-U.S. securities brokers and dealers, banks, trust companies, and clearing corporations that clear through or maintain a custodial relationship with a Direct Participant, either directly or indirectly ("Indirect Participants"). DTC has a Standard & Poor's rating of AA+. The DTC Rules applicable to its Participants are on file with the Securities and Exchange Commission. More information about DTC can be found at www.dtcc.com and www.dtc.org.

Purchases of the Bonds under the DTC system must be made by or through Direct Participants, which will receive a credit for the Bonds on DTC's records. The ownership interest of each actual purchaser of each Bond ("Beneficial Owner") is in turn to be recorded on the Direct and Indirect Participants' records. Beneficial Owners will not receive written confirmation from DTC of their purchase. Beneficial Owners are, however, expected to receive written confirmations providing details of the transaction, as well as periodic statements of their holdings, from the Direct or Indirect Participant through which the Beneficial Owner entered into the transaction. Transfers of ownership interests in the Bonds are to be accomplished by entries made on the books of Direct and Indirect Participants acting on behalf of Beneficial Owners. Beneficial Owners will not receive certificates representing their ownership interests in Bonds, except in the event that use of the book-entry system for the Bonds is discontinued.

To facilitate subsequent transfers, all Bonds deposited by Direct Participants with DTC are registered in the name of DTC's partnership nominee, Cede & Co., or such other name as may be requested by an authorized representative of DTC. The deposit of Bonds with DTC and their registration in the name of Cede & Co. or such other DTC nominee do not effect any change in beneficial ownership. DTC has no knowledge of the actual Beneficial Owners of the Bonds; DTC's records reflect only the identity of the Direct Participants to whose accounts such Bonds are credited, which may or may not be the Beneficial Owners. The Direct and Indirect Participants will remain responsible for keeping account of their holdings on behalf of their customers.

Conveyance of notices and other communications by DTC to Direct Participants, by Direct Participants to Indirect Participants, and by Direct Participants and Indirect Participants to Beneficial Owners will be governed by arrangements among them, subject to any statutory or regulatory requirements as may be in effect from time to time. Beneficial Owners of the Bonds may wish to take certain steps to augment the transmission to them of notices of significant events with respect to the Bonds, such as redemptions and defaults. For example, Beneficial Owners of the Bonds may wish to ascertain that the nominee holding the Bonds for their benefit has agreed to obtain and transmit notices to Beneficial Owners. In the alternative, Beneficial Owners may wish to provide their names and addresses to the State and request that copies of notices be provided directly to them.

Neither DTC nor Cede & Co. (nor any other DTC nominee) will consent or vote with respect to the Bonds unless authorized by a Direct Participant in accordance with DTC's MMI Procedures. Under its usual procedures, DTC mails an omnibus proxy to the State as soon as possible after the record date. The omnibus proxy assigns Cede & Co.'s consenting or voting rights to those Direct Participants to whose accounts the Bonds are credited on the record date (identified in a listing attached to the omnibus proxy).

Principal and interest on the Bonds will be made to Cede & Co., or such other nominee as may be requested by an authorized representative of DTC. DTC's practice is to credit Direct Participants' accounts, upon DTC's receipt of funds and corresponding detail information from the State on payable date in accordance with their respective holdings shown on DTC's records. Payments by Participants to Beneficial Owners will be governed by standing instructions and customary practices, as is the case with securities held for the accounts of customers in bearer form or registered in "street name," and will be the responsibility of such Participant and not of DTC, or the State, subject to any statutory or regulatory requirements as may be in effect from time to time. Payment of principal, interest and redemption proceeds, if any, to Cede & Co. (or such other nominee as may be requested by an authorized representative of DTC) is the responsibility of the State, and disbursement of such payments to Direct Participants will be the responsibility of DTC, and disbursement of such payments to the Beneficial Owners will be the responsibility of Direct and Indirect Participants.

DTC may discontinue providing its services as securities depository with respect to the Bonds at any time by giving reasonable notice to the State. Under such circumstances, in the event that a successor securities depository is not obtained, Bond certificates are required to be printed and delivered.

The State may decide to discontinue use of the system of book-entry transfers through DTC (or a successor securities depository). In that event, Bond certificates will be printed and delivered to DTC.

The information concerning DTC and DTC's book-entry system has been obtained from sources that the State believes to be reliable, but the State takes no responsibility for the accuracy thereof.

THE STATE WILL NOT HAVE ANY RESPONSIBILITY OR OBLIGATION TO PARTICIPANTS, OR THE PERSONS FOR WHOM THEY ACT AS NOMINEES WITH RESPECT TO THE PAYMENTS TO OR THE PROVIDING OF NOTICE FOR THE DIRECT PARTICIPANTS, THE INDIRECT PARTICIPANTS, OR THE BENEFICIAL OWNERS OF THE BONDS. NO ASSURANCES CAN BE PROVIDED THAT IN THE EVENT OF BANKRUPTCY OR INSOLVENCY OF DTC OR A DIRECT PARTICIPANT OR INDIRECT PARTICIPANT THROUGH WHICH A BENEFICIAL OWNER HOLDS INTERESTS IN THE BONDS, PAYMENT WILL BE MADE BY DTC, THE DIRECT PARTICIPANT OR THE INDIRECT PARTICIPANT ON A TIMELY BASIS.

SO LONG AS CEDE & CO., AS NOMINEE OF DTC, IS THE HOLDER OF ALL OF THE BONDS, REFERENCES HEREIN TO THE OWNERS OR HOLDERS OF THE BONDS SHALL MEAN CEDE & CO. AND SHALL NOT MEAN THE BENEFICIAL OWNERS. THEREFORE, ANY STATEMENTS IN THE OFFICIAL STATEMENT SUMMARIZING THE TERMS OF PAYMENT AND REDEMPTION OF THE BONDS, ANY

REQUIREMENTS OF NOTICE TO HOLDERS OF THE BONDS AND ANY RIGHTS OF CONSENT OF THE HOLDERS OF THE BONDS SHALL APPLY TO CEDE & CO., AS HOLDER OF THE BONDS, AND NO REPRESENTATIONS ARE MADE IN RESPECT OF THE FOREGOING TO THE BENEFICIAL OWNERS OF THE BONDS.

#### **RATINGS**

Moody's Investors Service, Inc. and Standard & Poor's Ratings Services, a division of The McGraw-Hill Companies, Inc., have assigned their municipal bond ratings of "Aa2" with a "Stable" outlook and "AA" with a "Stable" outlook, respectively, to the Bonds. The State has furnished such rating agencies with certain information and materials concerning the Bonds and the State, some of which is not included in this Official Statement. Generally, each such rating agency bases its ratings on such information and materials and also on such investigations, studies and assumptions as each may undertake or establish independently.

The ratings are not a recommendation to buy, sell or hold the Bonds and each such rating should be evaluated independently and should not be relied on in making any investment decision. Such ratings reflect only the respective views of each rating agency, and an explanation of the significance of such ratings may be obtained from the rating agency furnishing the same. There is no assurance that a rating will continue for any given period of time or that a rating will not be revised or withdrawn entirely by any or all of such rating agencies if, in its or their judgment, circumstances so warrant. Any downward revision or withdrawal of a rating could have an adverse effect on the market prices of the Bonds.

#### **COMPETITIVE SALE OF BONDS**

The Bonds were offered for sale at competitive bidding on June 7, 2016, in accordance with the Notice of Sale dated May 31, 2016 (attached as Appendix I). J.P. Morgan Securities LLC (the "Series A Purchaser") was the successful bidder for the Series A Bonds. Information provided by the Series A Purchaser regarding the interest rates and reoffering yields of the Bonds is set forth on the inside cover of this Official Statement. The Series A Bonds are being purchased from the State by the Series A Purchaser at an aggregate price of \$38,168,988.29 reflecting the principal amount of \$38,030,000, plus aggregate original issue premium of \$163,719.20, less underwriter's discount of \$24,730.91. Raymond James & Associates, Inc. (the "Series B Purchaser") was the successful bidder for the Series B Bonds. Information provided by the Series B Purchaser regarding the interest rates and reoffering yields of the Bonds is set forth on the inside cover of this Official Statement. The Series B Bonds are being purchased from the State by the Series B Purchaser at an aggregate price of \$74,049,376.40 reflecting the principal amount of \$59,675,000, plus aggregate original issue premium of \$14,537,289.15, less underwriter's discount of \$162,912.75.

### FINANCIAL ADVISOR

The State has retained FirstSouthwest, a Division of Hilltop Securities Inc. (the "Financial Advisor") to serve as its financial advisor in connection with the issuance of the Bonds. The Financial Advisor has not independently verified any of the information contained in this Official Statement and makes no guarantee as to its completeness or accuracy. The Financial Advisor's fee for services rendered with respect to the sale of the Bonds is contingent upon the issuance and delivery of the Bonds, and receipt by the State of payment therefor. The

State may engage the Financial Advisor to perform other services, including without limitation, providing certain investment services with regard to the investment of Bond proceeds.

### **MISCELLANEOUS**

Any provisions of the constitution of the State, of all laws and of other documents set forth or referred to in this Official Statement are only summarized, and such summaries do not purport to be complete statements of any of such provisions. Only the actual text of such provisions can be relied upon for completeness and accuracy.

This Official Statement, including all appendices hereto, contains certain forward-looking statements that are subject to a variety of risks and uncertainties that could cause actual results to differ from the projected results, including without limitation general economic and business conditions, conditions in the financial markets, the financial condition of the State and various State agencies and authorities, receipt of federal grants, litigation, arbitration, force majeure events and various other factors that are beyond the control of the State and its various agencies and authorities. Because of the inability to predict all factors that may affect future decisions, actions, events or financial circumstances, what actually happens may be different from what is set forth in such forward-looking statements. Forward-looking statements are indicated by use of such words as "may," "should," "intends," "expects," "believes," "anticipates," "estimates" and others.

All estimates and assumptions in this Official Statement have been made on the best information available and are believed to be reliable, but no representations whatsoever are made that such estimates and assumptions are correct. So far as any statements in this Official Statement involve any matters of opinion, whether or not expressly so stated, they are intended merely as such and not as representations of fact. The various tables may not add due to rounding of figures.

Neither the Office of the State Auditor, nor any other independent accountants, have compiled, examined or performed any procedures with respect to any financial information contained herein, nor have they expressed any opinion or any other form of assurance on such information.

The information, estimates and assumptions and expressions of opinion in this Official Statement are subject to change without notice. Neither the delivery of this Official Statement nor any sale made pursuant to this Official Statement shall, under any circumstances, create any implication that there has been no change in the affairs of the State or its agencies, authorities or political subdivisions since the date of this Official Statement, except as expressly stated.

Questions regarding this Official Statement or requests for additional information concerning the State should be directed to Terry Hayes, Treasurer of State, 39 State House Station, Augusta, Maine 04333, telephone: 207-624-7477; facsimile: 207-287-2367.

STATE OF MAINE

By: /s/ Terry Hayes

Dated: June 7, 2016 Treasurer of State

# STATE OF MAINE INFORMATION STATEMENT

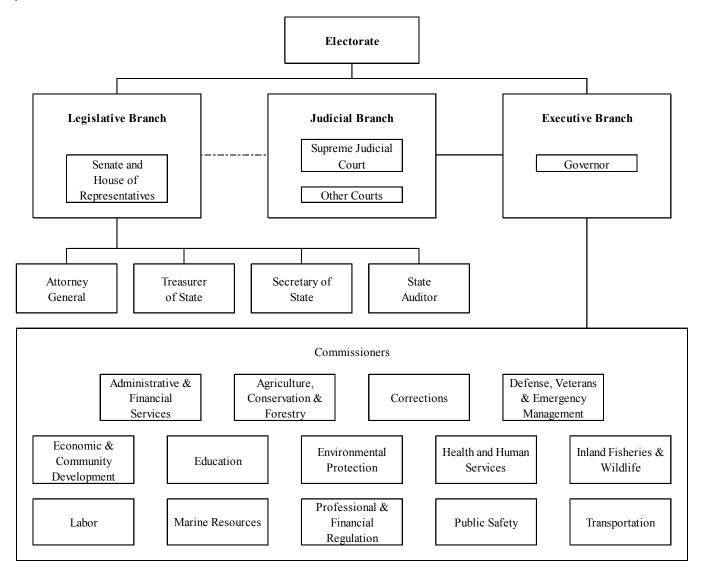
# APPENDIX A

# **TABLE OF CONTENTS**

GOVERNMENTAL ORGANIZATION	A-2	Debts of the State	A-38
Executive Branch	A-2	Lease Financing Agreements	A-39
Governor	A-2	Defined Benefit Retirement Programs	A-39
Governor's Cabinet	A-3	Other Available Information	
Secretary of State	A-3	Funding Policy and Status	A-41
Treasurer of State	A-3	Post-Employment Health Care Benefits	
Attorney General	A-4	Employee Relations	
Office of the State Auditor	A-4	Interfund Transactions	
The Legislature	A-5	REVENUES OF THE STATE	A-54
The Judiciary	A-6	General	A-54
Independent Authorities and Agencies	A-7	Certain State Taxes	A-55
County and Municipal Government		Individual Income Tax	A-55
FISCAL MANAGEMENT	A-7	Sales and Use Taxes	A-56
Department of Administrative and Financia	al	Corporate Income Tax	A-56
Services	A-7	Certain Motor Fuel Taxes	A-56
Constitutional Debt Limit	A-8	Estate Tax	A-56
Overview of the Budget Process	A-8	Tobacco Master Settlement Agreement	A-57
Revenue Forecasting	A-10	State Investment Pool	A-58
Statutory Responsibilities		CERTAIN PUBLIC INSTRUMENTALITIES	A-58
Fiscal Year 2016 and 2017 Reports	A-11	Maine Governmental Facilities Authority	A-58
General Fund Appropriation Limit	A-13	Finance Authority of Maine	A-58
Citizen Initiative Petitions		Maine State Housing Authority	A-59
The Accounting System	A-18	Maine Municipal Bond Bank	A-60
Accounting Reports and Practices	A-20	Maine Health and Higher Educational Facilities	
Audit Reports	A-20	Authority	A-60
STATE BUDGETS		Loring Development Authority	A-61
CERTAIN EXPENDITURES AND		University of Maine System	A-61
OBLIGATIONS	A-32	Maine Turnpike Authority	A-61
General Fund Expenditures	A-32	Maine Public Utility Financing Bank	A-61
Education Funding	A-33	Maine Port Authority	
Health and Human Services Funding	A-35	LITIGATION	A-61

#### GOVERNMENTAL ORGANIZATION

The State of Maine (the "State" or "Maine") became the twenty-third state of the United States in 1820. The government of the State is divided into three distinct branches, the legislative, executive and judicial, as outlined in the chart below.



#### **Executive Branch**

The Offices of Governor, Secretary of State, Treasurer of State and Attorney General are created by the Constitution of the State. The Governor is elected quadrennially at a general election and is limited to two consecutive four-year terms of office. The second term of the present Governor began in January 2015. The Secretary of State, Treasurer of State and Attorney General are each elected biennially by a joint ballot of the state Senators and Representatives in convention. A person may not serve more than four consecutive terms as either Secretary of State, Treasurer of State or Attorney General.

**Governor**. The executive power of the State, including the power to recommend measures to the Legislature, and the power to appoint, with the advice and consent of the Senate, certain officers of State government, is vested in the Governor. The Governor is responsible for the enforcement of the laws of the State.

**Governor's Cabinet**. The Governor's cabinet, which assists the Governor in administration and policymaking, includes the commissioners who head the 14 executive departments and who serve at the pleasure of the Governor.

**Secretary of State**. The Secretary of State, a constitutional officer, serves as executive head of the Department of the Secretary of State, and is authorized to keep his office at the seat of government, have the custody of the state seal and preserve all records in such office at the expense of the State; to keep and preserve the records of all the official acts and proceedings of the Governor. Senate and House of Representatives, and, when required, lay the same before either branch of the Legislature, and perform such other duties as are enjoined by the Constitution or required by law. The Secretary of State attends to the Governor, Senate and House of Representatives as they shall respectively require; appoints and renews all notaries public commissions; prepares commissions for appointees, and certificates of election to office for presentation to the Governor under the seal of the State; distributes printed information and instructions, ballots and blanks for all election returns required by law to clerks of the several towns; files articles of incorporation; files notices of certain security interests and performs other receiving, filing and recording functions for which fees may be collected; files rules adopted pursuant to the Administrative Procedure Act; annually registers motor vehicles and issues licenses for operators thereof; issues certificates of title, licenses new and used car dealers; maintains official state records considered to be permanently valuable; administers the State's address confidentiality program and the Office of the Small Business Advocate; and supervises the Department's subdivisions as required by statute and recommends to the Legislature such changes as may be required to modernize and improve the functions and services rendered by the Department.

Treasurer of State. The Treasurer of State, a constitutional officer, is authorized to receive and keep records of all items of income accruing to the State; to deposit such items in banks, reconcile said balances and temporarily invest idle funds; to sell bonds and notes of the State as approved by law and keep records pertaining to such debt; to maintain monthly exhibits concerning these moneys; to enter into contracts or agreements with banks for custodial care and servicing of negotiable securities belonging to the State; and to establish accounts with such banks for servicing State agencies. The Treasurer of State also administers the Unclaimed Property Program. The Treasurer of State is an ex officio member of the boards of a number of authorities and bodies established by the State, including the Maine Municipal Bond Bank, the Maine Public Employees Retirement System, the Maine Health and Higher Educational Facilities Authority, the Maine Governmental Facilities Authority, the Maine State Housing Authority, the Finance Authority of Maine, the Maine Public Utility Financing Bank, the Adaptive Equipment Loan Board, the Board of Emergency Municipal Finance, the Indian Housing Mortgage Insurance Committee, the Dirigo Health Agency Board of Trustees, and the Maine Vaccine Board, and is Chair of the College Savings Advisory Committee.

The Treasurer of State is responsible daily for the investment of those funds not required to meet current expenditures. Daily deposits are placed in local depositories statewide, wired daily to a central working account and invested fully. All check disbursements are made by the Treasurer of State on warrants issued by the State Controller. Funds are disbursed on bank accounts established under competitive bidding. Funds are transferred from receipt accounts to disbursement accounts by wire as needed to meet balance requirements.

The Treasurer of State maintains a record of all receipts, disbursements and transfer activity and balances to the State Controller monthly. The Treasurer of State maintains the records of the investments of the State through the State investment pool. The investment pool comprises the entire cash availability of the State (all funds) as well as component units that elect to participate. Monthly transfers of earnings are made by the Treasurer of State to participating funds. The Treasurer of State compiles a listing of State investments held monthly.

When there is money in the State Treasury that is not needed to meet current obligations, the Treasurer of State may invest, with the concurrence of the State Controller or the Commissioner of Administrative and Financial Services and with the consent of the Governor, those amounts in bonds, notes, certificates of indebtedness or other obligations of the United States and its agencies and instrumentalities that mature not more than 36 months from the date of investment, or in repurchase agreements that mature within the succeeding 12 months that are secured by obligations of the United States and its agencies and instrumentalities, prime commercial paper, tax-exempt obligations and corporate bonds rated "AAA" that mature not more than 36 months from the date of investment, or banker's acceptances or so-called "no-load" shares of any investment company registered under applicable Federal law that complies with certain Federal guidelines and maintains a constant share price.

**Attorney General**. The Attorney General's primary responsibility is to protect public rights and preserve order through serving as the State's chief law officer and legal representative of the State. In this capacity, the Attorney General ensures enforcement of Maine laws through instituting, conducting, and maintaining such actions and proceedings as the public interest may require. No State agency may appear and advocate positions before a court without the approval of the Attorney General.

The Department of the Attorney General is authorized to (a) appear for the State, or any State agency or official, in all civil actions and proceedings in which the State is a party or interested, or in which the official acts of such officers are questioned in State or Federal courts or Federal agencies; (b) control and direct the investigation and prosecution of homicides and other major crimes, including frauds against the State; (c) render all legal services required by State officers, boards and commissions in matters relating to their official duties; (d) issue written opinions upon questions of law submitted by the Governor, the head of any State department or agency, or by either branch of the Legislature or any member of the Legislature on legislative matters; (e) enforce due application of funds given or appropriated to public trusts and charities within the State and prevent breaches of trust in the administration thereof; (f) consult with and advise the District Attorneys in matters relating to their duties, and, in the discretion of the Attorney General, act in place of or with them in instituting and conducting prosecutions for crime; and (g) administer and enforce the State unfair trade practices and antitrust laws.

Beyond the general purposes discussed above, the Attorney General has a wide range of duties which the office is specifically directed to perform. Those duties include a review and approval as to form and legality of all regulations of State agencies subject to the Administrative Procedure Act. Among other specific statutory functions, the Attorney General must also review and approve write-offs of debts owed to the State, enforce standards of conduct of the legal profession and participate in making investment decisions regarding the State trust funds.

#### Office of the State Auditor

The Office of the State Auditor is headed by the State Auditor, who is elected by the Legislature by a joint ballot of the Senators and Representatives in convention to hold office for a term of four years. A person may not serve more than two consecutive terms as State Auditor. The Office of the State Auditor is authorized to audit all accounts and other financial records of State government, including the Judiciary and the Executive Department of the Governor, except the Governor's expense account, and to report annually on this audit, and at such other times as the Legislature may require; to review and study departmental budgets and capital programs for better and efficient management of State government; to serve as a staff agency to the Legislature or to the Governor in making investigations of any phase of the State's finances; and to perform audits of all accounts and financial records of any organization, institution or other entity receiving or requesting an appropriation or grant from the State; to issue reports on such audits and investigations; and to conduct financial and

compliance audits of financial transactions and accounts kept by or for State agencies subject to federal single audit requirements.

### The Legislature

The legislative power of the State is vested in a Senate and a House of Representatives (collectively, the "Legislature"), each of which has a negative on the other. The Senate consists of 35 members and the House of Representatives consists of 151 members, all of whom are elected for two-year terms from single-member districts. A person may not serve more than four consecutive terms as either a senator or a representative.

The Legislature is organized into 17 Joint Standing Committees, each comprised of 3 Senators and 10 Representatives. Current Joint Standing Committees are: Agriculture, Conservation and Forestry; Appropriations and Financial Affairs; Labor, Commerce, Research and Economic Development; Criminal Justice and Public Safety; Education and Cultural Affairs; Health and Human Services; Inland Fisheries and Wildlife; Insurance and Financial Services; Judiciary; Veterans and Legal Affairs; Marine Resources; Environment and Natural Resources; State and Local Government; Taxation; Transportation; Energy Utilities and Technology; and Government Oversight. From time to time, the Legislature has established joint select committees on such matters as Maine's workforce and economic future, property tax reform, health care reform, research and development, corrections, Indian affairs and rules.

The Legislature of the State convenes in even-numbered years on the first Wednesday of December following the general election in what is designated the first regular session of the Legislature and also convenes on the first Wednesday after the first Tuesday of January in the subsequent even-numbered year in what is designated the second regular session of the Legislature. The business of the second regular session of the Legislature is limited to budgetary matters, legislation in the Governor's call, legislation of an emergency nature admitted by the Legislature, legislation referred to committees for study and report by the Legislature in the first regular session and legislation presented to the Legislature by written petition of the voters pursuant to the Constitution of the State. The Legislature may convene at such other times in special session on the call of the President of the Senate and the Speaker of the House, with the consent of the majority of the members of the Legislature of each political party, all members of the Legislature having first been polled. The Governor may, on extraordinary occasions, also convene special sessions of the Legislature.

The Constitution requires the Legislature to enact appropriate statutory limits on the length of the first and second regular sessions. Under the statute currently in effect, the first regular session of the Legislature adjourns no later than the third Wednesday in June and the second regular session of the Legislature adjourns no later than the third Wednesday in April. The Legislature, in the case of emergency, may by a vote of two-thirds of the members of each of the Senate and House of Representatives present and voting, extend the date for adjournment by no more than five legislative days, and, in the case of further emergency, further extend the date for adjournment by five additional legislative days. The times for adjournment for the first and second regular sessions may also be extended for one additional legislative day for the purpose of considering any veto by the Governor of any bill or resolution passed by the Legislature. The 127<sup>th</sup> Legislature is currently meeting in its first regular session.

The Legislature, with certain exceptions, is authorized to make and establish all reasonable laws and regulations for the defense and benefit of the people of the State, not repugnant to the Constitution of the State, nor to that of the United States. Legislation enacted by the Legislature may be vetoed by the Governor. The Governor's veto may be overridden by the subsequent vote of at least two-thirds of each of the House of Representatives and the Senate. The Governor also has "line-item" veto power to

decrease appropriations or allocations and to increase deappropriations or deallocations within one day after the Governor receives legislation for approval. The Governor's "line-item" veto may be overridden by the subsequent vote of at least a majority of each of the House of Representatives and the Senate. Legislation does not become effective until 90 days after the recess of the session of the Legislature in which it was passed, unless in case of emergency the Legislature shall, by a vote of two-thirds of all the members elected to each of the House of Representatives and the Senate, otherwise direct.

The Constitution of the State provides that, upon written petition by voters equal to not less than 10% of the total vote cast in the last gubernatorial election preceding such petition and filed on or before the ninetieth day after recess of the Legislature requesting that legislation passed by the Legislature but not then in effect be submitted to referendum for ratification by a majority of those voting thereon, such legislation does not take effect, if at all, until thirty days after the Governor has announced that such legislation has been ratified by the voters. Any such ratification vote would take place at the next statewide or general election, not less than 60 days after the Governor has proclaimed that sufficient signatures have been submitted.

The Constitution of the State provides that, by written petition, voters equal to not less than 10% of the total vote cast in the last gubernatorial election preceding such petition and filed before a regular session of the Legislature may propose legislation to the Legislature for its consideration. The legislation, unless adopted by the Legislature without change, must be submitted to referendum in the next November after the Legislature recesses.

Pursuant to the Constitution of the State, legislative enactments, including bills, orders or resolutions, may originate in either the Senate or the House of Representatives, and may be altered, amended, or rejected in the other, but all bills for raising a revenue shall originate in the House of Representatives, but the Senate may propose amendments as in other cases, provided that the Senate shall not, under color of amendment, introduce any new matter which does not relate to raising a revenue.

### The Judiciary

The judicial power of the State is vested in the Supreme Judicial Court and such other courts as the Legislature may establish. The Legislature has established the Superior Court and the District Court. The courts are administered by the Administrative Office of the Courts under the direction of the State Court Administrator, who is appointed by and serves at the pleasure of the Chief Justice. In addition, the Constitution of the State provides for probate courts in each of the 16 counties of the State.

The Supreme Judicial Court is the highest court in Maine, and as the Law Court is the court of final appeal. It consists of the Chief Justice and six Associate Justices, each of whom is appointed by the Governor with the consent of the Legislature for a seven-year term.

The Superior Court and the District Court are both trial courts of limited, complimentary jurisdiction. The Superior Court offers jury trials and the District Court does not. The Superior Court consists of a Chief Justice and 16 justices, who are appointed by the Governor with the consent of the Legislature for a seven-year term. The Superior Court holds sessions in each of the 16 counties.

The District Court consists of a Chief Judge, a Deputy Chief Judge and 34 judges, each of whom is appointed by the Governor with the consent of the Legislature for a seven-year term. There are 13 districts and several divisions of the court.

# **Independent Authorities and Agencies**

The State has established several independent authorities and agencies, the budgets of which are not included in the annual budget of the State. Certain of these authorities and agencies receive appropriations from the State from time-to-time. Certain of these authorities and agencies are authorized by the statutes creating such authorities and agencies to issue bonds and to undertake financial obligations, payment of which are secured in part by special reserve funds ("Capital Reserves") to which the State may appropriate funds in order to maintain the Capital Reserves at amounts determined by such statutes or by such authorities and agencies (a "Capital Reserve Provision"). While the bonds and obligations of such authorities and agencies and the Capital Reserve Provisions do not constitute legally enforceable obligations of the State or create any debt on behalf of the State, the Constitution of the State does not prohibit future Legislatures from appropriating sums requested by any such authority or agency in compliance with its Capital Reserve Provision. Certain of these authorities and agencies have been authorized by statute to insure or guarantee repayment of certain loans and bonds. See "Fiscal Management - Constitutional Debt Limit" and "Certain Public Instrumentalities" herein.

## **County and Municipal Government**

The State is divided into 16 county governments responsible for various functions, including the operation of county jails and registries of probate and deeds. Each county government assesses the costs of its operations upon the cities, towns and Unorganized Territories located within the county.

The State is further divided into 22 cities, 433 towns, 34 plantations, and 4 Indian nations or territories which exercise the functions of municipal government, including the provision of elementary and secondary education. There are also a number of unorganized townships and coastal and inland islands and three Indian Reservations. Cities are governed by several variations of the mayor and council form of government. In most towns, executive power has been placed in a board of three, five, or seven selectmen, elected to terms of from one to three years and legislative power has been retained by the voters themselves, who assemble in periodic open town meetings. There are various regional districts for school, water supply, solid waste, wastewater disposal and other purposes.

Municipal revenues consist of property taxes, local aid (including State subsidies for education and revenue sharing), local receipts (including motor vehicle and watercraft excise taxes, fines, license and permit fees, charges for local services and investment income) and other sources.

#### FISCAL MANAGEMENT

#### **Department of Administrative and Financial Services**

The Department of Administrative and Financial Services, under the supervision and control of the Commissioner of Administrative and Financial Services, is the principal fiscal department of State government. The Commissioner of Administrative and Financial Services has certain duties and authorities, including serving as the Governor's principal fiscal aide, coordinating financial planning and programming activities of the State government for review and action by the Governor, preparing and reporting to the Governor and the Legislature such financial data or statistics as may be required or requested by them, planning with respect to the fiscal needs of State government and ensuring that all publications stating the salary of a State employee also state the value of the employee's fringe benefits. The Department of Administrative and Financial Services includes the Bureau of the Budget, headed by the State Budget Officer, the Office of the State Controller and the Bureau of Maine Revenue Services, headed by the State tax assessor and the Associate Commissioner for Tax Policy.

#### **Constitutional Debt Limit**

Article IX, Section 14, of the Constitution of the State provides that the Legislature shall not at any time create any debt or debts, liability or liabilities, on behalf of the State, which shall singly, or in the aggregate, with previous debts and liabilities incurred, exceed \$2,000,000, (i) except to suppress insurrection, to repel invasion, or for purposes of war; (ii) except for temporary loans to be paid out of money raised by taxation during the fiscal year in which they are made; and (iii) excepting also that whenever two-thirds of both the Senate and the House of Representatives shall deem it necessary, by proper enactment ratified by a majority of the electors voting thereon at a general or special election, the Legislature may authorize the issuance of bonds on behalf of the State at such times and in such amounts and for such purposes as may be approved by such action. See Exhibit D, "Selected Information Regarding Authorized and Outstanding Debt of the State - Authorized Expenditures," herein sets forth information regarding bonds currently authorized pursuant to certain enactments which have been ratified by a majority of the voters at various elections. Temporary loans to be paid out of moneys raised by taxation during any fiscal year shall not exceed in the aggregate during the fiscal year in question an amount greater than ten percent of all the moneys appropriated, authorized and allocated by the Legislature from undedicated revenues to the General Fund and dedicated revenues to the Highway Fund for that fiscal year, exclusive of proceeds or expenditures from the sale of bonds, or greater than one percent of the total valuation of the State, whichever is the lesser.

The Constitution also allows the Legislature to authorize the issuance of bonds (i) in the amount of up to \$4,000,000 to guarantee student loans; (ii) to insure payments on up to \$4,000,000 of mortgage loans for war veterans; and (iii) to insure payments on up to \$90,000,000 of mortgage loans for industrial, manufacturing, fishing agricultural and recreational enterprises. The Finance Authority of Maine is authorized to guarantee student loans and to insure payments on certain mortgage loans. See "Certain Public Instrumentalities – Finance Authority of Maine." The Constitution also allows the Legislature to authorize the issuance of bonds to insure payments on up to \$1,000,000 of mortgage loans for Indian housing. See "Certain Public Instrumentalities – Maine State Housing Authority" herein. Although the Constitution also allows the Legislature to authorize the issuance of bonds to insure the payment of revenue bonds of the Maine School Building Authority on school projects not exceeding \$6,000,000, the statutory authorization for insurance of Maine School Building Authority revenue bonds has been repealed. No bonds are outstanding pursuant to any of the authorizations described in this paragraph.

#### **Overview of the Budget Process**

The budget of the State government must present a complete financial plan for each fiscal year of the ensuing period of two fiscal years, commencing July 1 in odd-numbered years. The budget must set forth all proposed expenditures for the administration, operation and maintenance of the departments and agencies of State government, all interest and debt redemption charges during each fiscal year and all expenditures for capital projects to be undertaken and executed during each fiscal year of such two-year period. In addition, the budget must set forth the anticipated revenues of the State government and any other means of financing expenditures proposed for each fiscal year of such two-year period.

The State budget consists of a budget message by the Governor (or the Governor-elect) that outlines the financial policy of the State government for the ensuing period of four fiscal years, describing in connection therewith the important features of the financial plan. The Governor's budget overview must also lay out a vision for the State's long-range financial plan and describe how the proposed budget complements that longer vision, which includes the current biennium and the two succeeding biennia.

The budget document includes a general budget summary setting forth the aggregate figures of the budget showing the balance between total proposed expenditures and total anticipated revenues, together with other means of financing the budget for each fiscal year of the ensuing two fiscal years, contrasted with the corresponding figures for the last completed fiscal year and the fiscal year in progress. For information regarding the revenue projection process, see "Fiscal Management – Revenue Forecasting" below. The budget document specifically describes the estimated loss in revenue during the last completed fiscal year and the fiscal year in progress and the anticipated loss in revenue for each fiscal year of such two-year period caused by tax expenditures provided by law. The general budget summary must be supported by explanatory schedules or statements, classifying the expenditures contained therein by organization units, objects and funds, and the income by organization units, sources and funds. The budget document also includes statements of the bonded indebtedness of the State government showing the debt redemption requirements, the debt authorized and unissued, and the condition of the sinking funds.

Pursuant to Public Laws of Maine 2005, chapter 2 ("2005 Chapter 2"), the total General Fund appropriation for each of the two fiscal years in the biennial budget may not exceed the General Fund appropriation limit established by law, except as otherwise provided by law. See "Fiscal Management – General Fund Appropriation Limit." 2005 Chapter 2 became effective for fiscal biennia of the State beginning July 1, 2005, amended pursuant to Public Laws of Maine 2005, chapters, 621, 636, 683 and Public Laws of Maine 2015, chapter 267 ("2015 Chapter 267") and is subject to modification or repeal at any time by the Legislature.

On or before September 1 of even-numbered years, all departments and other agencies of the State government and corporations and associations receiving or desiring to receive State funds must prepare and submit to the State Budget Officer estimates of their expenditure and appropriation requirements for each fiscal year of the ensuing two-year fiscal period contrasted with the corresponding figures of the last completed fiscal year and the estimated figures for the fiscal year in progress. The growth in the State's General Fund appropriations pursuant to 2005 Chapter 2, as amended by Public Laws of Maine 2005, chapters 621, 636, 638 and 2015 Chapter 267, is limited by law to the average personal income growth for the prior ten calendar years, ending with the most recent calendar year for which data is available, in this state as estimated by the Department of Commerce, Bureau of Economic Analysis. State general purpose aid for kindergarten to grade 12 education ("GPA") is excluded from the General Fund appropriation limit until such time as the State's share of education funding reaches 55% of total state and local education funding. See "Fiscal Management – General Fund Appropriation Limit" and "State Budgets" below.

The Governor (or the Governor-elect), with the assistance of the State Budget Officer, reviews the budget estimates and may alter, revise, increase or decrease the items of the estimates as may be deemed necessary in view of the needs of the various departments and agencies and the total anticipated income of the State government during the ensuing two-year fiscal period. The State Budget Officer, at the direction of the Governor (or the Governor-elect), then prepares a State budget document in the form required by law. The Governor must transmit the budget to the Legislature not later than the Friday following the first Monday in January of odd-numbered years. A Governor-elect to his first term of office must transmit the State budget to the Legislature not later than the Friday following the first Monday in February in odd-numbered years.

Not later than June 1 of each year, the head of each department and agency of State government must submit to the State Bureau of the Budget a work program for the ensuing fiscal year. Such work program must include all appropriations, revenues, transfers and other funds made available to that department or agency for its operation and maintenance and for the acquisition of property, and must show the requested allotments of said sums by quarters for the entire fiscal year, classified to show allotments requested for specific amounts for personal services, capital expenditures and amounts for all

other departmental expenses. The Governor, with the assistance of the State Budget Officer, reviews the requested allotments with respect to the work program of each department or agency and may revise, alter or change its allotments before approving the same. The aggregate of such allotments may not exceed the total sums made available to each department or agency for the fiscal year in question. The State Budget Officer transmits a copy of the allotments as approved by the Governor to the head of the department or agency concerned and also a copy to the State Controller. The State Controller authorizes all expenditures to be made from the sums available on the basis of such allotments and not otherwise. Thereafter, the head of any department or agency of the State government may request, and the Governor may approve, revisions of the allotments for the remaining quarters of a fiscal year.

Whenever it appears to the Commissioner of Administrative and Financial Services that the anticipated revenue and other available funds of the State will not be sufficient to meet the expenditures authorized by the Legislature, the Commissioner so reports in writing to the Governor and to certain officers of the Legislature. After receiving the report, the Governor may temporarily curtail allotments equitably so that expenditures will not exceed the anticipated income and other available funds. The Governor, upon the curtailment of any allotment, notifies certain officers of the Legislature of the specific allotments curtailed, the extent of curtailment of each allotment and the effect of each curtailment on the objects and purposes of the program so affected.

No State department or agency may make expenditures of any Federal funds or expenditures in anticipation of receipt of Federal funds for any new or expanded programs, unless such Federal funds are approved by the Legislature. The Governor may authorize the expenditure of such Federal funds for a period not to exceed twelve calendar months and shall notify the Office of Fiscal and Program Review of the Legislature of such action.

### **Revenue Forecasting**

**Statutory Responsibilities.** A Revenue Forecasting Committee ("RFC") is responsible for providing the Governor, the Legislature and the State Budget Officer with analyses, findings and recommendations relating to the projection of revenues for the General Fund and the Highway Fund based on economic assumptions recommended by the Consensus Economic Forecasting Commission ("CEFC"). The RFC includes the State Budget Officer, the Associate Commissioner for Tax Policy, the State Economist, an economist on the faculty of the University Maine System selected by the chancellor, the Director of the Office of Fiscal and Program Review of the Legislature and another member of the Legislature's nonpartisan staff familiar with revenue estimating issues appointed by the Legislative Council. The RFC meets at least four times a year.

The RFC develops current fiscal biennium and two ensuing fiscal biennia revenue projections using the economic assumptions recommended by the CEFC. The RFC submits recommendations for State revenue projections for the next two fiscal biennia and analyzes revenue projections for the current fiscal biennium. No later than December 1 of each even-numbered year, the RFC submits to the Governor, certain members of the Legislature and the State Budget Officer analyses, findings and recommendations for General Fund and Highway Fund revenue projections for the next two fiscal biennia. No later than May 1 and December 1 of each odd-numbered year and no later than March 1 and December 1 of each even-numbered year, the RFC submits to the Governor, certain members of the Legislature and the State Budget Officer analyses, findings and recommendations for adjustments to General Fund and Highway Fund revenue for the current and ensuing fiscal biennia.

The RFC makes all determinations necessary to calculate the General Fund appropriation limit established by law. See "Fiscal Management – General Fund Appropriation Limit."

The State Budget Officer uses the revenue projections of the RFC in setting revenue estimates for inclusion in the State budget and in preparing General Fund and Highway Fund revenue and expenditure forecasts for the budget.

The CEFC is responsible for providing the Governor, the Legislature and the RFC with analyses, findings and recommendations representing State economic assumptions relevant to revenue forecasting. The CEFC consists of five members appointed by the Governor as provided by law. Each CEFC member must have professional credentials and demonstrated expertise in economic forecasting. The CEFC meets at least four times a year.

The CEFC develops five-year and ten-year macroeconomic secular trend forecasts and one-year, two-year and four-year economic forecasts. The CEFC submits recommendations for State economic assumptions for the next fiscal biennium and analyzes economic assumptions for the current fiscal biennium. No later than November 1 of each even-numbered year, the CEFC submits to the Governor, the RFC and certain members of the Legislature analyses, findings and recommendations for economic assumptions related to revenue forecasting for the next fiscal biennium. No later than April 1 and November 1 of each odd-numbered year and no later than February 1 and November 1 of each even-numbered year, the CEFC submits to the Governor, the RFC and certain members of the Legislature the Commission's findings and recommendations for adjustments to the economic assumptions for the current fiscal biennium.

**Fiscal Year 2016 and 2017 Reports.** The Maine CEFC convened on January 29, 2016, to review and revise its November 2015 forecast. In connection with this review, the CEFC noted the following:

The Maine and U.S. economies generally continued to improve since the Consensus Economic Forecasting Commission last met in October 2015, although the decline in oil prices and global turmoil caused some weakness in national consumer and business confidence.

Maine's real GDP increased 1.0% in the second quarter of calendar year 2015. While this follows a weak first quarter, the last three quarters of 2014 all saw increases in real GDP. Personal income in Maine grew 3.5% from the first three quarters of 2014 to the first three quarters of 2015, while wage and salary income, which is the largest component of total personal income, grew 3.3% over the same period. This is stronger growth than the CEFC had forecast in November 2015. The debt-to-income level for Maine businesses and households continued to rise to new levels in the third quarter of 2015. The Consumer Price Index was up just 0.7% in December 2015 from a year ago, weighed down by declines in energy prices.

The price of crude oil decreased 12.8% in the fourth quarter of 2015 to just under \$45 per barrel. As a result of continued declines in crude oil prices, heating oil prices and gasoline prices have seen substantial declines as well. Heating oil dropped below \$2 per gallon in December and gasoline is currently averaging \$2.33 per gallon.

Existing single-family home sales in Maine were up 15.6% in December 2015 compared to December 2014 and housing permits for the December 2014-November 2015 year were 3.3% higher than the previous 12-month period. The median home price in the Portland-South Portland-Biddeford Metropolitan Statistical Area (which encompasses all of York, Cumberland, and Sagadahoc counties) increased 4.2% year-over-year in the third quarter of 2015. Mortgage delinquency rates in Maine have been declining but at a slower pace than nationally. The foreclosure rate in Maine was 0.41% in the third quarter of 2015 and has been above the national rate for twelve of the past thirteen quarters.

There was limited new data available since the CEFC met three months earlier. The CEFC largely decided to leave the forecast unchanged, opting to make minor adjustment to the forecast in the near term to account for current actual trends. The employment forecast relies on an alternative scenario ("LowPop") created by the Office of Policy and Management, which provides staff support to the CEFC. This alternative scenario is based on the Moody's Analytics baseline with adjustments that lowered the population and employment growth forecasts. These adjustments are a result of the consensus that the national level forecasts are based on overly optimistic population projections for the state of Maine, causing employment forecasts, among other things, to grow at an unattainable rate. However, this forecast does assume an increase in migration into Maine in the next few years.

In addition to the ongoing concerns about the demographic situation, the CEFC considered some additional macroeconomic conditions, including the continuation of low oil prices, the continued strength of the U.S. dollar, and the global economic situation. Without compelling evidence of a major change in economic conditions, the CEFC made only minor changes to the forecast.

The forecast for wage and salary employment was left mostly unchanged, with calendar years 2015 and 2019 adjusted downward by 0.1 percentage points. The 2019 employment level is just shy of the 2007 pre-recession peak. CPI was adjusted upward by 0.1 percentage points in 2015 and down the same amount in 2016. Total personal income was revised downward by 0.1 percentage points in 2015 and left unchanged in the rest of the forecast years. The forecast for wage and salary income was left unchanged for all years.

The economic variables in the CEFC forecast play an important role in the revenue forecast. The Office of Tax Policy's (OTP) tax models use the CEFC economic variables to help project revenue from the State's major taxes. Data related to non-tax revenue lines were provided by a number of different state agencies and reviewed by staff in the Office of Fiscal and Program Review and the Bureau of the Budget to come up with consensus recommendations. The RFC reviewed OTP's and other staff recommendations at its meeting on February 22, 2016 and agreed to those recommendations.

General Fund revenue estimates were revised upward by \$67.3 million for fiscal year 2016 and by \$5.4 million for fiscal year 2017, for a net upward adjustment of \$72.7 million for the 2016-2017 biennium. For the 2018-2019 biennium, General Fund revenue estimates were revised upward by a total of \$4.4 million, including an increase of \$1.7 million for fiscal year 2018 and \$2.7 million for fiscal year 2019.

The updated economic forecast from the CEFC resulted in the revenue forecasting model used by the OTP to project significantly lower sales and use and service provider tax revenue for all the fiscal years in the current budget window. The latest forecast for automobile sales was particularly impactful on the sales tax forecast in the fiscal year 2017-2019 period. Based on combined tax receipts through January 2016, and preliminary data through late February, there is no indication that the December 1, 2015 forecast beyond fiscal year 2016 should be adjusted at this time. Taxable sales have increased at a moderate pace consistent with the December 1, 2015 forecast as energy prices, while volatile, have remained relatively low. The combined Maine sales and use and service provider tax forecast remains close to budget and is expected to continue to track the December 1, 2015 forecast through the remainder of the fiscal year. With expectations that energy prices will continue to be relatively low and the economic recovery will continue, the RFC decided to accept the OTP recommendation that the combined sales and use and service provider tax forecast from December be increased by a net \$4 million in fiscal year 2016. This minor adjustment to the previous forecast reflects a \$5 million overage on the sales and use portion of the forecast through January and a million dollar negative variance on the service provider tax. These changes for fiscal year 2016 only reflect

taxable sales through December. A number of tax changes affecting both sales related revenue lines became effective on January 1, 2016 and the RFC would like to have a quarter or two of data on the performance of taxable sales before making longer term adjustments to both revenue lines during the next forecasting exercise.

The RFC recommends an increase in individual income tax revenue of \$64.5 million in fiscal year 2016, \$5 million in fiscal year 2017, and no change to the fiscal year 2018/2019 biennial forecast. It's important to note that the while the RFC did not change the individual income tax forecast for the fiscal year 2018/2019 biennium, it did adjust both years upward in the December forecast by \$37.5 and \$52 million, respectively.

The increase in the fiscal year 2016 projection is the result of stronger withholding and estimated payments for the 2015 tax year. Withholding ended calendar year 2015 up 5.9% over 2014, and the growth in the four estimated payments for 2015 was 14.6%. Robust growth in these two key indicators of 2015 tax liability together with flat refund growth through mid-February gives the RFC confidence that the 2015 tax year was much stronger than previously thought.

At this time there is a disconnect between the growth in income tax revenue and underlying economic data from federal and state agencies. Until the OTP has all the 2015 state tax returns available and preliminary federal data for Maine filers for the 2015 tax year it is difficult to reconcile the current income and revenue data. The RFC believes the potential for this revenue to be one-time is high and that the prudent approach at this time is to recognize that 2015 was a very good year for the Maine economy and to maintain its December forecast for tax years 2016-19. In addition, this decision is consistent with the findings of the CEFC in their February 1st report.

### **General Fund Appropriation Limit**

Pursuant to 2005 Chapter 2 as amended by Public Laws of Maine 2005, chapters 621, 636, 683 and 2015 Chapter 267, the rate of growth of General Fund appropriations in a fiscal year is limited to the average personal income growth (the "Growth Limit Factor").

"Average personal income growth" means the average for the prior ten calendar years, ending with the most recent calendar year for which data is available, of the percent change in personal income in the State as estimated by the United States Department of Commerce Bureau of Economic Analysis.

As of December 1 of each even-numbered year, a General Fund appropriation limit is established for the ensuing two fiscal years. For the first fiscal year, the General Fund appropriation limit is equal to the "biennial base year appropriation" multiplied by one plus the Growth Limit Factor. For the second fiscal year, the General Fund appropriation limit is the General Fund appropriation limit of the first year multiplied by one plus the Growth Limit Factor. As amended in 2015 Chapter 267, "biennial base year appropriation" means the General Fund appropriation enacted for fiscal year 2016-17 as of December 1, 2016 and for subsequent fiscal years, the amount of the General Fund appropriation limit for the current year as of December 1 of even-numbered years.

The General Fund appropriation limit applies to all General Fund appropriations, except certain education costs described in the following paragraph. The General Fund appropriation limit was approximately \$3.4 billion for fiscal year 2011, \$3.5 billion for fiscal year 2012, \$3.5 billion for fiscal year 2013, \$3.6 billion for fiscal year 2014, \$3.6 billion for fiscal year 2015, and \$3.5 billion for both fiscal years 2016 and 2017. The Growth Limit Factor for fiscal year 2011 was 2.76%. The Growth Limit Factor for the 2012-2013 biennium was 2.05%. The Growth Limit Factor for the 2014-2015 biennium was 1.37%. The Growth Limit Factor for the 2016-2017 biennium is 1.08%.

2005 Chapter 2 provides that the additional cost for certain essential educational programs and services ("Essential Programs and Services") for kindergarten to grade 12 education ("K-12 Education") over the fiscal year 2004-05 appropriation for general purpose aid for local schools is excluded from the General Fund appropriation limit until the State share of that cost reaches 55% of the total State and local cost (the "EPS Costs"). Current law provides that the State will pay 55% of the total State and local cost of K-12 Education for fiscal year 2018 and that the General Fund appropriation limit will include the State share of the cost of K-12 Education beginning with fiscal year 2018. See "Certain Expenditures and Obligations - Education Funding" herein.

The General Fund appropriation limit may be exceeded for certain extraordinary circumstances which must be outside the control of the Legislature, including (a) catastrophic events, such as natural disaster, terrorism, fire, war and riot, (b) unfunded or underfunded State or Federal mandates, (c) citizens' initiatives or other referendum, (d) court orders or decrees or (e) loss of Federal funding. Extraordinary circumstances do not include changes in economic conditions, revenue shortfalls, increases in salaries or benefits, new programs or program expansions that go beyond existing program criteria and operation. The General Fund appropriation limit may be temporarily increased for such other purposes only by a vote of both Houses of the Legislature in a separate measure that identifies the intent of the Legislature to exceed the General Fund appropriation limit. 2005 Chapter 2 is also subject to modification or repeal at any time by the Legislature.

"Baseline General Fund revenue" and other available budgeted General Fund resources that exceed the General Fund appropriation limit plus the EPS Costs must be transferred to the Maine Budget Stabilization Fund (the "Stabilization Fund"). If the Stabilization Fund is at its limit of 18% of General Fund revenue of the immediately preceding fiscal year, then amounts that would otherwise have been transferred to the Stabilization Fund must be transferred to the Tax Relief Fund for Maine residents. "Baseline General Fund revenue" means the recommended General Fund revenue forecast reported by the Revenue Forecasting Committee in its December 1 report in even-numbered years, increased by the estimated amount of net General Fund revenue decrease, if any, for all enacted changes reducing the state and local tax burden included in that forecast.

Public Laws of Maine 2005, chapter 519 ("2005 Chapter 519") changed the priority order of distributions from the unappropriated surplus of the General Fund. It directs transfers to the State Contingent Account as the first priority (until the balance therein equals a maximum amount of \$350,000) and permits transfers to the Loan Insurance Reserve as the second priority in amounts up to \$1,000,000 per year. After these transfers are made, the then available balance of unappropriated surplus is distributed as follows: 35% to the Stabilization Fund; 20% to the Retirement Allowance Fund; 20% to the Reserve for General Fund Operating Capital; 15% to the Retiree Health Insurance Internal Service Fund; and the final 10% to the Capital Construction and Improvements Reserve Fund.

Public Laws of Maine 2011, chapter 1 ("2011 Chapter 1") required the transfer of \$3,188,702 from the fiscal year 2011 unappropriated surplus of the General Fund to the Stabilization Fund no later than June 30, 2011. Public Laws of Maine 2011, chapter 28 ("2011 Chapter 28") changed the priority order of distribution for fiscal year 2011 and directed the transfer of up to \$25 million to the Stabilization Fund as the first priority following the transfers to the State Contingent Account and the Loan Insurance Reserve and before the 35% transfer to the Stabilization Fund. The State closed fiscal year 2011 with approximately \$82 million available in General Fund unappropriated surplus before the year end transfers. The total transfer to the Stabilization Fund, including the \$25 million authorized in 2011 Chapter 28, was \$35.3 million and the Reserve for General Fund Operating Capital received \$5.9 million. The remainder of the year end balance was distributed as follows: \$5.9 million to the Retirement Allowance Fund, \$4.4 million to the Retiree Health Fund, \$2.9 million to the Capital Construction and Improvement Reserve Fund, \$1 million to Loan Insurance Reserve Fund and \$350 thousand to the State Contingent Account. Additionally, \$5 million was transferred to the Department of

Health and Human Services Bureau of Medical Services account and \$2,500,488 was transferred to the Department of Administrative and Financial Services, Accident, Sickness and Health Insurance Internal Service Fund.

Public Laws of Maine 2011, chapter 380 ("2011 Chapter 380") further changed the priority order of distribution. Prior to the percentage distributions ordered in 2005 Chapter 519, 2011 Chapter 380 provides for two transfers from the unappropriated surplus, if any: a transfer of \$15,000,000 to a retirement reserve account to provide a non-cumulative COLA payment to retirees for fiscal years 2012, 2013 and 2014 and a transfer of \$25,000,000 for hospital settlements in fiscal year 2012 (this language was extended to fiscal year 2013 in Public Laws of Maine 2011, chapter 657 ("2011 Chapter 657")). After the transfer of \$15,000,000 to the retirement reserve account, the remaining unappropriated surplus balance of \$9,688,205 was transferred for hospital settlements. Public Laws of Maine 2011, chapter 692 ("2011 Chapter 692"), "An Act to Provide Tax Relief for Maine's Citizens by Reducing Income Taxes," amends the Tax Relief Fund for Maine Residents, and provides that amounts, if any, credited to this fund in the future will be used to allow for potential future incremental reductions in the individual income tax rates to 4%. The bill provides for the State Tax Assessor to calculate annually the amount by which income tax rates may be reduced in subsequent years using the amount available from the Tax Relief Fund for Maine Residents to offset the lower tax revenue expected to be received in the following year. 2011 Chapter 692 provides for an initial minimum reduction of 0.2 percentage points. 2011 Chapter 692 only provides for reductions in tax rates and does not provide for any increases.

2011 Chapter 692 also changes the distribution of the unappropriated surplus of the General Fund to: 35% Stabilization Fund; 13% Retirement Allowance Fund; 13% Reserve for General Fund Operating Capital; 9% Retiree Health Insurance Internal Service Fund; 10% Capital Construction and Improvements Reserve Fund and 20% to the Tax Relief Fund for Maine Residents. If the General Fund has an unappropriated surplus and the Tax Relief Fund for Maine Residents is fully funded, this legislation further provides for an individual income tax rate reduction until the individual income tax rate from its current top rate of 7.95% to 4% would decrease annual State revenues by approximately \$600 million. Maine Revenue Services has also estimated that in order to provide the initial minimum reduction of 0.2 percentage points, the balance in the Tax Relief Fund for Maine Residents would need to be approximately \$40 million and that aggregate unappropriated General Fund surpluses of over \$200 million would be needed to generate such a balance in the fund.

Public Laws of Maine 2013, chapter 1 ("2013 Chapter 1") further changed the priority order of distribution after transfers to the State Contingent account, Loan Insurance Reserve account, and Reserve for Retirement Benefits account to 48% to the Stabilization Fund, 13% to the Reserve for General Fund Operating Capital account, 9% to the Retiree Health Insurance Internal Service Fund and 10% to the Capital Construction and Improvements Reserve Fund. An exception to the transfers of the statutory year-end reserves was included in 2013 Chapter 1 that authorizes 80% of the year – end reserves to be transferred to the Budget Stabilization Fund, with the remaining 20%, allocated as follows: to the Reserve for General Fund Operating Capital, 25%, Retiree Health Insurance Internal Service Fund, 17.5%, Capital Construction and Improvements Reserve Fund, 19% and the Tax Relief Fund for Maine Residents, 38.5% for fiscal year 2013 only. This law further authorizes a transfer of \$40 million from the Budget Stabilization Fund and \$17.1 million from the Reserve for General Fund Operating Capital fund to unappropriated surplus in fiscal year 2013.

The Retirement Allowance Fund is used to make supplemental payments, if any, to reduce the State's unfunded pension liability and, therefore, does not carry a balance forward from year to year. As of June 30, 2015, the balances in the Retiree Health Insurance Internal Service Fund and the Capital Construction and Improvements Reserve Fund were \$69.0 million and \$2.8 million, respectively.

The fiscal year 2013 year-end balance in the Budget Stabilization Fund was \$59.7 million. The increase in the Budget Stabilization Fund, as compared to the prior year balance, is primarily related to the transfers of \$13 million from unappropriated surplus as authorized in 2011 Chapter 657, and of \$42.1 million which represents the one-time transfer of 80% of the year-end reserves as authorized in 2013 Chapter 1. Public Laws of Maine 2013, chapter 451 authorized the transfer of \$21 million from the Budget Stabilization Fund to the unappropriated surplus of the General Fund no later than June 30, 2015. Public Laws of Maine 2013, chapter 487 repealed this transfer, leaving the balance in the Budget Stabilization Fund as of June 30, 2013 at \$59.7 million.

Public Laws of Maine, chapter 595 ("2013 Chapter 595") further changed the priority of distribution for fiscal year 2014 only, after the transfers to the State Contingent account, Loan Insurance Reserve and Reserve for Retirement Costs, adding a one-time fixed transfer up to \$20 million for the Reserve for Future Funding Needs. The Reserve for Future Funding Needs included a provision to transfer up to \$1.3 million, directed to the Department of Health and Human Services Developmental Services Waiver program, by financial order, in fiscal year 2015 pursuant to 2013 Chapter 595, part X, sections 3 and 4. The remaining authorized one-time transfer of the unappropriated General Fund surplus of \$18.7 million was available and placed in an undesignated status in the Reserve for Future Funding Needs. The remainder of the year-end balance was distributed as follows: Budget Stabilization Fund, 48%, a transfer of \$8.5 million, Reserve for General Fund Operating Capital, 13%, a transfer of \$2.3 million, Retiree Health Internal Service Fund, 9.0%, a transfer of \$1.6 million, Capital Construction and Improvements Reserve Fund, 10%, a transfer of \$1.8 million and the Tax Relief Fund for Maine Residents, 20%, a transfer of \$3.5 million. The fiscal year 2014 year-end balance in the Budget Stabilization Fund was \$68.2 million. The increase in the Budget Stabilization Fund, as compared to the prior year balance, is primarily related to the transfer of 48% of the year-end reserves as authorized in 2013 Chapter 1.

2015 Chapter 267 further changed the priority order of distribution beginning fiscal year ending June 30, 2015. In addition to fixed transfers to the State Contingent account, Loan Insurance Reserve, and Reserve for Retirement Costs (provided for this reserve account specifically in fiscal years 2012, 2013 and 2014), the Reserve for General Fund Operating Capital of \$2.5 million and Retiree Health Insurance Internal Service Fund of \$2.0 million that would have previously received a percentage transfer of the remaining year-end General Fund unappropriated surplus, were added to the fixed transfers. The Capital Construction and Improvements Reserve Fund transfer, previously included as a percentage transfer of remaining year-end surplus after fixed dollar transfers at 10%, was recommended by the Governor and enacted by the Legislature in 2015 Chapter 267 as a direct ongoing general fund appropriation for capital construction of \$3 million in each fiscal year. The remaining year-end was surplus was distributed as follows: Budget Stabilization fund, 80%, and the Tax Relief Fund for Maine Residents, 20%. Public Laws of Maine, 2015, chapter 16 ("2015 Chapter 16") directed a transfer from the Reserve for Future Funding Needs of \$4.3 million back to the general fund unappropriated surplus to fund the fiscal year 2015 appropriations in that bill. The fiscal year 2015 year-end balance in the Budget Stabilization Fund was a total of \$111.1 million, \$14.3 million of this total, the remaining balance from the Reserve for Future Funding Needs, transferred to the Budget Stabilization Fund as directed in 2013 Chapter 595. The fiscal 2015 year-end cumulative balance in the General Fund Reserve for Operating Capital is \$7.4 million and the Tax Relief Fund for Maine Residents, \$9.5 million. Finally, Maine Revenue Services has estimated that in order to provide the initial minimum reduction of 0.2 percentage points, the balance in the Tax Relief Fund for Maine Residents would need to be approximately \$48.6

million and that aggregate unappropriated General Fund surpluses of over \$200 million would be needed to generate such a balance in the fund.

#### **Citizen Initiative Petitions**

On March 5<sup>th</sup>, 2014, a citizens initiative seeking to prohibit the use of dogs, bait or traps when hunting bears except under certain circumstances was certified to go forward by the Secretary of State. This initiative was defeated by the voters of the State at the statewide election on November 4<sup>th</sup>, 2014.

On November 4<sup>th</sup>, 2014 An Act To Strengthen the Maine Clean Election Act, Improve Disclosure and Make Other Changes to the Campaign Finance Laws, was approved by voters of the State at the November 2015 statewide election. This bill provides optional supplemental funding from the Maine Clean Election Fund ("MCEF") within the Commission on Governmental Ethics and Election Practices for certain legislative and gubernatorial candidates upon collection of additional qualifying contributions. It also increases initial distribution amounts for most qualifying candidates and increases by \$1 million, from \$2 million to \$3 million, the annual transfer from the General Fund to the MCEF. Other revenue to the Commission would also increase by additional qualifying contributions as well.

In October of 2014, An Act to Establish Ranked-choice Voting and An Act to Repeal and Amend Sections of the Expedited Wind Energy Act to Change the Permitting Criteria for Wind Energy Development were approved for circulation by the Secretary of State. An Act to Establish Ranked-choice Voting for the offices of United States Senator, United States Representative to Congress, Governor and legislative candidates for general elections and primaries would take effect on or after January 1, 2018. The Department of the Secretary of State would require a general fund appropriation of \$.8 million in fiscal year 2018 and \$.6 million in fiscal year 2019. The Department of Public Safety would also require both General and Highway funds for overtime and fuel to retrieve, secure and return election ballots. The Secretary of State determined that valid signatures have been filed, and the initiative was transmitted to the Legislature. As the initiative was not enacted by the Legislature, this initiative will appear on the November 2016 ballot. The petition for An Act to Repeal and Amend Sections of the Expedited Wind Energy Act expired at the end of April 2016 and valid signatures for this initiative were not submitted to the Secretary of State.

In June of 2015 "An Act to Raise the Minimum Wage" was approved by the Secretary of State for circulation. This initiative would raise the minimum hourly wage of \$7.50 to \$9.00 in 2017, and in \$1.00 increments up to \$12.00 in 2020; and to raise it for service workers who receive tips from the current rate of \$3.75 to \$5.00 in 2017, in \$1.00 increments up to \$12.00 in 2024. In January of 2016 this initiative was submitted to the Secretary of State who determined that valid signatures had been filed. The initiative was transmitted to the Legislature. As the initiative was not enacted by the Legislature, this initiative will appear on the November 2016 ballot.

In mid to late October of 2015, three additional citizen initiatives were approved by the Secretary for circulation, an Act to Require Background Checks for Gun Sales, and an Act to Establish the Fund to Advance Public Kindergarten to Grade 12 Education and An Act to Allow for the Receipt of Public Funds for Tuition by Religious Private Schools. An Act to Establish the Fund to Advance Public Kindergarten to Grade 12 Education would impose a 3% additional tax, referred to as a surcharge, on Maine taxable income in excess of \$200 thousand for tax years beginning on or after January 1, 2017. Beginning January 1, 2018, 1/12<sup>th</sup> of each year's estimated collections from the 3% surcharge would be transferred monthly to the Fund to Advance Public Kindergarten to Grade 12 Education. Money in the fund would be used to supplement but not supplant General Fund appropriations by the General Purpose Aid to Local schools program. It is estimated that amounts generated by the surcharge would be approximately \$157 million annually, increasing by an additional \$12 million or more each subsequent year. This initiative was submitted to the Secretary of State who determined that valid signatures had

been filed. The initiative was transmitted to the Legislature. As the initiative was not enacted by the Legislature, this initiative will appear on the November 2016 ballot. An Act to Require Background Checks for Guns Sales requires a background check before a firearm sale or transfer between individuals not licensed as firearm dealers, with certain exceptions. Violations for failing to comply are Class D crimes for the first conviction and Class C crimes for a 2<sup>nd</sup> or subsequent conviction. The number of new cases from this initiative becoming law is expected to be small. This initiative was submitted to the Secretary of State who determined that valid signatures had been filed. The initiative was transmitted to the Legislature. As the initiative was not enacted by the Legislature, this initiative will appear on the Finally, an Act to Allow for the Receipt of Public Funds for Tuition by November 2016 ballot. Religious Private Schools removes the requirement that a private school be nonsectarian in order to receive public funds for tuition purposes. Of the approximately 3,000 students who attend private sectarian elementary and/or secondary schools in Maine each year, only those in a specific category would be eligible and the number is not large. For those students affected, costs to the State and local units would increase. Any additional costs would be shared by the State and the sending administrative units in accordance with the cost sharing formula in place in a given year. The petition is still circulating at this time and could be filed for the November 2017 ballot.

The petition for the citizen intiative entitled An Act to Tax and Regulate Marijuana has been combined with an the citizen initiative entitled An Act to Legalize Marijuana and has been approved by the Secretary of State. An Act to Legalize Marijuana proposes to legalize recreational marijuana and includes the assessment of a sales tax of 10%. Assuming a January 1, 2017 effective date, State General Fund gross revenues are estimated to increase by approximately \$4 million in fiscal year 2017 from the sales tax. An Act to Tax and Regulate Marijuana regulates and taxes the cultivation and distribution of marijuana and marijuana products for persons 21 years of age or older. It places a sales tax of 10% on marijuana and marijuana products in addition to the ordinary sales tax. The tax generated by the bill is estimated to increase gross revenues to the General Fund by \$9 million annually. If this initiative is successful, losses of fine revenues and increases in revenues for license fees are expected. Additional costs for personnel and other costs related to the new tax and program, in addition to revenues being dedicated for certain purposes are also expected. The Secretary of State had determined that petitioners had not submitted enough valid signatures. The petitioners appealed the Secretary of State's decision to Superior Court and the judge did not rule in favor of the State. Upon remand, the Secretary of State determined that valid signatures had been filed. The initiative was transmitted to the Legislature. As the initiative was not enacted by the Legislature, this initiative will appear on the November 2016 ballot.

At the end calendar year 2015, An Act to Amend the Laws Governing Welfare, to Lower Individual the Income Tax Rate to 4 Percent and to Dedicate Funds to Further Reduce the Income Tax Until It Is Eliminated citizen was approved for circulation by the Secretary of State. The petition is still circulating at this time and could be filed for the November 2017 ballot. In addition, An Act to Allow Slot Machines or a Casino in York County was filed and signatures have been submitted to the Secretary of State. The Secretary of State determined that there were not enough valid signatures submitted. The petitioners appealed the decision to the Maine Superior Court and decision was upheld by the court. The petitioners could continue to circulate petitions and file at a later date, but this will not appear on the November 2016 ballot. Finally, An Act to Remove Protections Based on Sexual Orientation from the Maine Human Rights Act petition has issued and approved to circulate by the Secretary of State.

### The Accounting System

The Department of Administrative and Financial Services, through the Office of the State Controller, is authorized to maintain an official system of general accounts (unless otherwise provided by law) embracing all the financial transactions of the State; to examine and approve all contracts, orders and other documents to ascertain that moneys have been duly appropriated and allotted to meet such obligations and will be available when such obligations will become due and payable; to audit and

approve bills, invoices, accounts, payrolls and all other evidence of claims, demands or charges against the State government (State government is defined to include the Judiciary and the Executive Department of the Governor); to implement internal control standards applicable to State agencies and departments; and to exercise certain other rights, powers and duties as more fully prescribed by law.

The principal Funds established by the State for budgetary accounting purposes are the Governmental Funds (which include the General Fund, the Special Revenue Funds and the Capital Projects Funds), the Proprietary Funds (which include the Enterprise Funds and the Internal Service Funds) and the Fiduciary Funds (which include the Trust and Agency Funds). The Funds are used as follows:

The Governmental Funds account for the general governmental activities of the State. The **General Fund** is used to account for all governmental transactions that are not accounted for in another fund. Sales tax, individual and corporate income taxes and other business taxes provide most of the funds available for appropriation by the Legislature for general governmental operations, such as education, human services, corrections, the judiciary and the Legislature. The General Fund is the State's major operating fund.

The **Special Revenue Funds** account for specific revenue sources, other than expendable trusts or major capital projects that are legally restricted to expenditures for specified purposes. The Special Revenue Funds include the following:

The **Highway Fund** is used to account for revenues derived from registration of motor vehicles, operators' licenses, gasoline tax and other dedicated revenues, except for Federal matching funds and bond proceeds used for capital projects. The Legislature allocates this Fund for the operation of various Department of Transportation programs, including construction and maintenance of highways and bridges, for a portion of the State Police administration and for other State programs.

The **Other Special Revenue Funds** are used to account for various special purpose funds which have been established on a self-supporting basis. Revenues are generated by taxes, licenses, fees and Federal matching funds and grants.

**Capital Projects Funds** account for financial resources used to acquire or construct major capital assets other than those financed by proprietary funds. These resources are derived primarily from proceeds of general obligation bonds. The State also includes in this Fund the proceeds from bond issues for uses other than major capital facilities.

The Proprietary Funds account for the State's ongoing activities that are similar to those found in the private sector. The **Enterprise Funds** account for transactions related to resources received and used to finance self-supporting activities of the State. The costs of providing goods and services to the general public on a continuing basis, including depreciation, are financed or recovered primarily through user charges.

The **Internal Service Funds** account for the financing and sale of goods or services between agencies of the State or other governmental units on a user charge basis.

The Fiduciary Funds account for assets held by the State acting as either a trustee or an agent for individuals, private organizations and other governmental units or other Funds. The **Expendable Trust Funds** account for assets held in a trustee capacity where principal and income may be expended for the funds' designated operations. The **Nonexpendable Trust Funds** account for assets held in a trustee capacity where only income may be expended for the funds' designated operations. **Agency Funds** account for assets which the State, as custodian, holds for others.

In addition, the State has established the **General Long-Term Obligations Account Group** to establish control and accountability for long-term obligations of the State, including those related to general obligation bonds, capital leases, certificates of participation and compensated absences, not accounted for in Proprietary Funds or Nonexpendable Trust Funds. The State has also established the **General Fixed Assets Account Group** to establish control and accountability for all capital assets of the State not accounted for in Proprietary Funds. The State records its general long-term obligations and capital assets in the government-wide statement of net assets.

The accounting system is designed to assure that expenditures do not exceed amounts authorized by legislative appropriation and to conform, to the extent possible, to standards of the Governmental Accounting Standards Board ("GASB") and its predecessor, the National Council on Governmental Accounting. Financial transactions are recorded in the General Fund, the Highway Fund and certain other funds as described above and in Appendix B hereof.

## **Accounting Reports and Practices**

The State Controller prepares a Comprehensive Annual Financial Report ("CAFR") in accordance with standards established by GASB. This report is the official financial report of the State government.

The State Controller's annual financial report for the fiscal year ended June 30, 2015 is set forth in two separate publications. The first publication consists of the Basic Financial Statements of the State of Maine for the year ended June 30, 2015 which are set forth in Section I of Appendix B. Certain information which is included in the second publication and certain information which has been derived from provisions of the State Controller's annual financial reports for certain prior fiscal years comparable to the second publication is included in Section II of Appendix B. The information set forth in Section II of Appendix B is based on budgetary and legal requirements.

The Basic Financial Statements of the State of Maine for the year ended June 30, 2015 which are set forth in Section I of Appendix B have been prepared by the State Controller and have been audited by the Department of Audit in accordance with auditing standards generally accepted in the United States of America. The Department of Audit has issued an unqualified opinion on the Basic Financial Statements.

Because of the variety of activities and programs run by the State, the State Controller has established several specialized accounting conventions, which are consistently applied within the fund accounting system. For more information on the basis of accounting used by the State, see Appendix B, Section I, "Notes to the Financial Statements, June 30, 2015."

Annual financial reports prepared by the State Controller for the fiscal year ending June 30, 2015 and for prior fiscal years are available upon request directed to Kristi Carlow, Deputy State Treasurer, 39 State House Station, Augusta, Maine 04333, telephone: 207-624-7477; facsimile: 207-287-2367. The CAFR for the fiscal year ended June 30, 2015 and for prior fiscal years are also available at http://www.maine.gov/osc/finanrept/cafr.shtml.

The CAFR for the fiscal year ended June 30, 2015 has also been filed with the Municipal Securities Rulemaking Board (the "MSRB") through its Electronic Municipal Market Access ("EMMA") system and may be accessed at http://emma.msrb.org/ES751309-ES589259-ES985054.pdf

#### **Audit Reports**

The State Auditor is required by law to audit the Basic Financial Statements included within the Comprehensive Annual Financial Report prepared by the State Controller for each fiscal year. The State

Auditor's Independent Audit Opinion dated December 31, 2015 with respect to the fiscal year ending June 30, 2015 is set forth in Appendix B hereto. Single audit reports prepared by the Office of the State Auditor for the fiscal year ending June 30, 2015 and for certain prior fiscal years are available upon request directed to the Deputy State Treasurer. See "Miscellaneous" herein.

All information in this Official Statement for any period ending after June 30, 2015 is unaudited and therefore is subject to change.

#### **STATE BUDGETS**

Laws authorizing General Fund and Highway Fund expenditures for fiscal years 2010 through 2015 have been enacted and provide for such expenditures in the amounts set forth in the table below. Amounts listed for fiscal years 2016 and 2017 include legislation enacted through the end of the second regular session of the 127<sup>th</sup> Legislature.

Fiscal Year Ending June 30	General Fund Expenditures Authorized	Highway Fund Expenditures Authorized
2010	\$ 2,849,227,923	\$ 316,706,397
2011	2,872,754,172	304,310,083
2012	3,130,209,894	318,920,211
2013	3,081,951,199	317,272,450
2014	3,199,811,630	311,621,111
2015	3,216,129,636	321,687,608
2016	3,331,298,722	323,541,587
2017	3,373,180,222	319,183,840

For information regarding fiscal years 2010 through 2017 expenditures, see "Certain Expenditures and Obligations – General Fund Expenditures" below.

On December 1, 2010, the Revenue Forecasting Committee issued a scheduled updated forecast. The December report reflected an upward adjustment of revenues of \$111.6 million in fiscal year 2011, \$170.5 million in fiscal year 2012 and \$195.1 million in fiscal year 2013. The December report also projected revenues of \$3.3 billion in fiscal year 2014 and \$3.4 billion in fiscal year 2015.

Prior to the December 2010 upward revenue projection, the Bureau of the Budget updated its four year revenue and expenditure forecast in September 2010 for the fiscal year ending June 30, 2013. As required by State law, the forecast assumed the continuation of current laws and included reasonable and predictable estimates of growth in revenues and expenditures based on national and local trends and program operations. At the time of the forecast the structural gap was projected to be \$1.2 billion for the 2012-2013 biennium.

The gap assumed increases in General Purpose Aid for Local Schools (GPA) of \$216.5 million in fiscal year 2012 and \$238.4 million in fiscal year 2013 over fiscal year 2011 levels. The preliminary amounts would increase GPA \$423.9 million over the previous 2010-2011 biennium and achieve the commitment made in 2005 Chapter 2, as amended, for a 55% State share of education costs. The structural gap also reflected significant increases in future State contributions to address the increased unfunded pension liability for state employees and teachers. See "Defined Benefit Retirement Programs" below.

On January 12, 2011, the Governor released his supplemental budget recommendations to provide \$248 million in State and federal funds for hospital settlements dating back to fiscal year 2006. The budget recommendations also addressed projected growth in the MaineCare programs and a phased reduction in the Federal Medical Assistance Percentage from 6.2 to 1.2 percentage points by June 30, 2011.

A second supplemental budget was released by the Governor on March 28, 2011 to restore a deappropriation included in Public Laws of Maine 2009, chapter 571 ("2009 Chapter 571") related to the disallowance of federal financial participation for targeted case management claims in fiscal years 2002 and 2003. The funds were proposed to be restored to the Medical Care – Payments to Providers program to address shortfalls that resulted from the deappropriation with the expectation that the Federal government would be reimbursed in fiscal year 2012. The budget recommendations further addressed growth in the MaineCare program and provided funds for Child Development Services to address a projected shortfall for the program.

On February 8, 2011, the Legislature enacted the first supplemental budget based on the Governor's recommendations; the Governor signed that budget into law the same day. The law, 2011 Chapter 1, amended the 2010-2011 biennial budget enacted in the spring of 2009, Public Laws of Maine 2009, chapter 213 and the 2010-2011 supplemental budget enacted in the spring of 2010, 2009 Chapter 571. On April 14, 2011, the Legislature enacted the second supplemental budget for fiscal year 2011 based on the Governor's recommendations; the Governor signed that budget into law on the same day. The law, 2011 Chapter 28, further amended the budgets previously mentioned.

Also on January 12, 2011, the Governor released the fiscal year 2012-2013 biennial budget recommendation. In order to address the projected structural gap, the Governor's recommended budget for the 2012-2013 biennium included proposals to delay the attainment of 55% for GPA until the 2014-2015 biennium and to make several changes to pension benefits in order to reduce the unfunded pension liability for state employees and teachers. 2011 Chapter 380 was signed by the Governor on June 20, 2011. In addition to delaying the attainment of 55% for GPA until the 2014-2015 biennium, it amended the requirement to include the cost of teacher retirement, retired teachers' health insurance and retired teachers' life insurance in the calculation. See "Certain Expenditures and Obligations – Education Funding" below. It increased the retirement age of state employee and teacher members of the Retirement System having less than 5 years of service to 65 years of age, froze cost-of-living increases for retirees for 3 years and capped them at 3% for the first \$20,000 beginning in fiscal year 2014. The pension changes resulted in savings to the General Fund of \$123.1 million in fiscal year 2012 and \$126.2 million in fiscal year 2013 and eliminated \$1.7 billion, or 41%, of the then estimated unfunded pension liability. See "CERTAIN EXPENDITURES AND OBLIGATIONS – Defined Benefit Retirement Programs – Litigation" below.

The Governor's budget amended statutory provisions pertaining to retired teachers' health insurance to include 10 year vesting periods, require retirees to pay 100% of the cost of their health insurance if they retire before reaching their normal retirement age and cap the State's cost for premiums at fiscal year 2011 totals. These changes resulted in savings to the General Fund of \$5.5 million in fiscal year 2012 and \$9.2 million in fiscal year 2013. The State's cost of health insurance premiums for active employees for the 2012-2013 biennium was also capped at fiscal year 2011 totals resulting in savings to the General Fund of \$4.6 million in fiscal year 2012 and \$9.5 million in fiscal year 2013. In addition to freezing merit increases for State employees for the biennium and eliminating longevity payments for certain individuals not eligible on June 30, 2011, the approved budget offered a retirement incentive to employees who were eligible to retire. These three initiatives resulted in estimated savings to the General Fund of \$7.7 million in fiscal year 2012 and \$12.6 million in fiscal year 2013.

The December 2010 upward projection of revenue allowed the Governor to propose tax cuts intended to stimulate economic growth in his biennial budget for 2012-2013. 2011 Chapter 380 reformed the income tax provisions by flattening the rate structure and reducing the top rate from 8.50% to 7.95%. It conformed to the federal income tax code Section 179 expensing provisions for small business investment and to the federal standard deduction for joint filers (marriage penalty relief) and personal exemption amount. These changes resulted in the reduction of undedicated revenue to the General Fund of \$17.3 million in fiscal year 2012 and \$81.0 million in fiscal year 2013. The approved budget adopted the new Maine Capital Investment Credit to provide a credit equal to 10% of the federal bonus depreciation on certain qualified property place in service in Maine resulting in an estimated reduction of General Fund revenues of \$24.7 million in fiscal year 2012 and \$7.0 million in fiscal year 2013. It eliminated the requirement that out-of-state residents pay income taxes after 10 days and exempted meals provided at retirement facilities from the sales tax. These initiatives resulted in an estimated reduction of General Fund revenues of \$4.5 million in fiscal year 2012 and \$3.1 million in fiscal year 2013.

2011 Chapter 380 has amended the Maine Residents Property Tax and Rent Refund, or "Circuit Breaker" program to permanently fund the program at 80%. This increased General Fund revenues by \$11 million in fiscal year 2012 and \$11.3 million in fiscal year 2013. The budget authorized the transfer of the 5% local government fund share of certain taxes that increased from current levels as a result of revised revenue projects and other tax initiatives to the General Fund resulting in an increase of undedicated revenue of \$42.4 million in fiscal year 2012 and \$48.6 million in fiscal year 2013.

In December 2011, the Governor proposed a budget to address a projected shortfall in the MaineCare program of approximately \$120.9 million in fiscal year 2012 and \$101.0 million in fiscal year 2013. At that time the Legislature also received a budget that reflected the recommendations of the Streamline and Prioritize Core Government Services Task Force to reduce spending by approximately \$25 million by fiscal year 2013. In its December 2011 report, the Revenue Forecasting Committee revised its May 2011 forecast for the General Fund and increased projections for fiscal year 2012 by \$10.6 million and decreased projections for fiscal year 2013 by \$9.6 million. The Legislature chose to address the fiscal year 2012 portion of the shortfall first and combined the proposals into the streamlining budget. The result was 2011 Chapter 477, which was approved by the Governor on February 23, 2012. In addition to implementing the recommendations of the Streamline and Prioritize Core Government Services Task Force, it provided General Fund appropriations totaling \$107.3 million in fiscal year 2012 to address the MaineCare shortfall. It recognized savings in fiscal year 2013 intended to reduce the overall cost of the MaineCare program by reducing rates paid to agency per diem homes by 5% (\$3.7 million), reducing funding for contracts (\$2 million), limiting access to certain combination drugs (\$0.6 million), and increasing compliance with statutes mandating the use of generic drugs (\$5.8 million). It extended the freeze on new enrollment in the MaineCare childless adult waiver program, saving \$11 million in fiscal year 2013 and provides one-time savings of \$10 million from the Dirigo Health program to fund a portion of the fiscal year 2012 cost of the childless adult waiver program. 2011 Chapter 477 also authorized a one-time assessment on hospitals equal to 0.39% of hospital net operating revenue resulting in \$14.2 million in revenue in fiscal year 2013 to the General Fund.

On May 16, 2012, the Governor signed into law 2011 Chapter 657, which addressed a net fiscal year 2013 shortfall in the MaineCare program of \$78.6 million. In addition to resolving the revised fiscal year 2013 MaineCare shortfall, it provided \$4.3 million for the municipal general assistance program to fund an increase in demand for services and \$3.8 million for operation of the E-911 program. It transferred \$13 million to the Budget Stabilization Fund in fiscal year 2013 and included authority to transfer up to \$7.4 million from the fund, if necessary, to add to \$3.2 million appropriated for the State's psychiatric hospitals for the cost of forensic patients determined ineligible for federal reimbursement, and an additional transfer of \$3.8 million, if necessary, to reimburse the federal government for funds

drawn for ineligible MaineCare recipients. It generated savings from eliminating of some MaineCare optional coverage and services, resulting in fiscal year 2013 savings to the General Fund of \$13.8 million. It reallocated Fund for a Healthy Maine resources to the MaineCare program, providing savings of \$9.9 million, and directed the Department of Health and Human Services to develop a Medicaid stabilization plan to achieve savings of \$5.3 million. It eliminated \$2 million from the Head Start program and reduced funding by requiring hospital based primary care practices that also provide mental health services to participate in the Maine Health Access Foundation's integrated care initiative for outpatient mental health and primary care service, saving \$1.5 million in fiscal year 2013. It raised the loan reserve cap for the Finance Authority of Maine from \$35 million to \$40 million and transferred \$2 million to the General Fund, implemented a use tax compliance and education program to generate \$5.3 million in one-time revenue, and authorized the use of overtime to enhance the collection of tax receivables, resulting in net savings of \$1.7 million. In fiscal year 2013, it required revenues in excess of \$10.6 million from the Oxford casino that would otherwise go to the Department of Education for essential programs and services to be transferred to the Department of Health and Human Services to be used for hospital settlements.

2011 Chapter 657 amended the pension income tax subtraction modification for certain retirement benefits to raise the \$6,000 limit to \$10,000, it provided an income tax exemption to active duty military service men and women for pay received while in service outside of Maine and provided a sales tax exemption for purchase of depreciable machinery and equipment related to commercial wood harvesting and commercial greenhouse and nursery products. These changes resulted in a revenue loss of \$8.7 million in fiscal year 2014 and \$23.5 million in fiscal year 2015.

Prior to the December 2012 downward revenue projection the Bureau of the Budget updated its four year revenue and expenditure forecast in September 2012 for the fiscal year ending June 30, 2015. As required by State law, the forecast assumed the continuation of current laws and included reasonable and predictable estimates of growth in revenues and expenditures based on national and local trends and program operations. At the time of the forecast the structural gap was projected to be \$755.5 million for the 2014-2015 biennium.

The gap assumed increases in General Purpose Aid for Local Schools (GPA) of \$119.4 million in fiscal year 2014 and \$135.1 million in fiscal year 2015 over the fiscal year 2013 level. The preliminary amounts would increase GPA \$274.1 million over the previous 2012-2013 biennium and achieve the commitment made in 2005 Chapter 2, as amended by 2007 Chapters 240 and 539, for a 55% State share of education costs. The structural gap assumed Health and Human Services increases totaling \$298.6 million for the biennium, which reflects increases for program growth and utilization in MaineCare over the 2014-2015 biennium in the amount of \$148.1 million.

On December 1, 2012, the Revenue Forecasting Committee issued a regularly scheduled update to the forecast. The December report reflected a downward adjustment of General Fund revenues of \$35.5 million in fiscal year 2013, \$58.3 million in fiscal year 2014 and \$66.9 million in fiscal year 2015. The December report also projected revenues of \$3.1 billion in fiscal year 2016 and \$3.2 billion in fiscal year 2017.

On January 11, 2013, the Governor released the final recommended supplemental budget for the fiscal year 2012-2013 biennium, which addressed the revenue shortfall and funded a projected Medicaid shortfall; offsets for the revenue shortfall were initially implemented by the Governor's temporary curtailment of allotments. 2013 Chapter 1 was enacted into law, without the Governor's signature, on March 6, 2013. This supplemental budget for fiscal year 2013 provided \$2 million to address unmet needs in the consent decree for Bates vs. DHHS, \$3.6 million for foster care/adoption assistance and \$85.1 million for the State's Medicaid program. These appropriations were offset with savings initiatives originally included in the temporary curtailment, revenue enhancements, transfers from other

funds, as well as targeted reductions in the Medicaid program. The Department of Health and Human Services was directed to reduce rates by 5% for services provided by licensed clinical professional counselors and licensed marriage and family therapists, limit hospital and therapeutic leave days from nursing facilities, and implement targeted care management for the top 20% of high-cost members in the Medicaid program. On June 14, 2013, the Governor signed an additional supplemental budget bill, 2013 Chapter 248, providing \$35 million more in appropriation to the MaineCare program for fiscal year 2013.

Also on January 11, 2013, the Governor released the fiscal year 204-2015 biennial budget recommendation. In order to address the projected shortfall in fiscal years 2014 and 2015, the Governor's recommended budget, Legislative Document ("LD") 1509, for the 2014-2015 biennium included proposals to delay the attainment of 55% for GPA until the 2016-2017 biennium. In addition to this delay, the Governor's 2014-2015 Biennial Budget recommendation shifted the responsibility for funding the normal cost component of teacher retirement from being 100% borne by the State to a 50/50 state and local funding responsibility. This proposal would reduce funding to the Teacher Retirement program by \$28.9 million in fiscal year 2014 and by \$29.9 million in fiscal year 2015 representing the total cost of the normal cost component for teacher retirement and appropriates \$14.4 million and \$14.96 million in fiscal year 2014 and 2015, respectively, to the General Purpose Aid for Local Schools program for the State's share of normal cost. The Governor's budget recommended increasing appropriations to MaineCare in the amount of \$318 million over the 2014-2015 biennium, offset by deappropriations totaling \$148.8 million over the 2014-2015 biennium. The Governor's recommended budget suspended revenue sharing transfers of 5% of the Sales, Income, Corporate and Service Provider taxes to municipalities in the amount of \$281.5 million during the 2014-2015 biennium. recommended budget also contained initiatives which continued the freeze on employee merit increases and longevity pay, as well as froze the amount of funding available for employee and retiree health insurance for both 2014 and 2015. Finally, tax proposals included restructuring the Maine Residents Property Tax Program, sunset of the BETR program, coupled with movement of equipment in the BETR program to the BETE program, the inflation adjustment pertaining to the income tax and the repeal of the sales tax exemption for publications issued at average intervals.

On May 1, 2013, the Revenue Forecasting Committee issued a regularly scheduled update to the forecast. The May report reflected an increase to revenues of \$43.5 million in fiscal year 2013, and a downward adjustment of \$33.8 million in fiscal year 2014 and \$24.3 million in fiscal year 2015. The May report also projected revenues of \$3.1 billion in fiscal year 2016 and \$3.2 billion in fiscal year 2017.

On May 8, 2013, the Governor released the recommended changes to the fiscal year 2014-2015 budget proposal, LD 1509, which included additional recommended changes for fiscal year 2013. This change package addressed the revenue shortfall forecasted on the May 1, 2013 report for the next biennium and utilized the additional revenue forecasted in fiscal year 2013 of \$45.3 million to fund a projected MaineCare shortfall of \$33.4 million, a \$1.9 million initiative added by the legislature in PL 2013, Chapter 1 to delay MaineCare payments until 2014, \$1.0 million for the Maine Commission on Indigent Legal Services and \$3.0 million in additional assistance for Maine's dairy farmers. This change package provides additional savings in 2014-2015 through initiatives that adjust the savings for retired teacher and retired state employee health insurance for the most recent actuarial valuation, merit and debt service savings. This change package also provides savings from the transfer of available balances in Maine Revenue Services, and statewide initiatives for the installation of natural gas and reduction in rates for risk management. Finally, the Department of Health and Human Services was able to reduce their requests for the biennium by further refining savings proposals, recognizing a lesser reduction to federal funding than originally included and requesting additional staff to perform disability determinations in a timely manner thereby avoiding temporary Medicaid authorizations at a 100% state only cost.

The final version of LD 1509 was passed by the Legislature and vetoed by the Governor. The Legislature overrode the Governor's veto and Public Laws of Maine 2013, chapter 368 ("2013 Chapter 368") was enacted on June 26, 2013. The law included several of the Governor's proposals including the transition of 100% of the responsibility for the normal cost of Teacher Retirement to local schools. One-half of the normal cost is appropriated in the 2014-2015 biennium into the General Purpose Aid for Local Schools program. The Governor's proposal capped the State's cost of health insurance premiums for active employees for the 2014-2015 biennium at fiscal year 2011 levels resulting in savings to the General Fund of \$3.8 million in fiscal year 2014 and \$8.0 million in fiscal year 2015. In the final version of the bill, the Legislature authorized a 1.5% increase in spending for the State's health insurance program; however, because the bill was enacted after the deadline for the State's Health Plan design in April, 2013, the increased amount will not be spent in fiscal year 2014. In addition, the approved budget froze merit increases for State employees in 2015 and froze longevity payments for the biennium resulting in savings of \$4.6 million over the biennium. Finally, the approved budget adjusts funding for the State Police to 65% General Fund and 35% Highway Fund at a total cost to the General Fund of \$6.5 million in fiscal year 2014 and \$6.7 million in fiscal year 2015.

The enacted 2014-2015 biennial budget restored a portion of the revenue sharing by approving the Governor's proposal for a statewide study to reduce the cost of government through analysis of the structures and functions designed to save a total of \$33.75 million in both structural and operational savings over the biennium, establishing a task force to review tax expenditures saving \$40 million and authorizing an increase in the Sales tax, from 5% to 5.5% and Meals and Lodging tax from 7% to 8%. Both the Sales and Meals and lodging tax increases have a sunset provision of June 30, 2015. The 2014-2015 enacted biennial budget included the repayment of a deferral of a portion of the June 2013 subsidy payment for General Purpose Aid to Local Schools in the amount of \$18.5 million, funding for the MaineCare program, elimination of benefits under the Maine Residents Property Tax program that resulted in an estimated savings of \$50.7 million over the biennium, establishment of the Property Tax Fairness Program at a General Fund cost of \$65.5 million and reorganization the Business Equipment Tax Reimbursement (BETR) and Business Equipment Tax Exemption (BETE) programs for a savings of \$11.7 million over the biennium. Finally, the Governor's proposal was approved to suspend the inflation adjustment for tax years beginning in 2014 and amending the inflation adjustment calculation for tax years beginning after 2015 based on the Chained Consumer Price Index (C-CPI) instead of the Consumer Price Index (CPI). This tax change resulted in estimated savings to the General Fund of \$8.7 million over the biennium.

On January 15, 2014, the Governor presented a request to the Appropriations and Financial Affairs Committee for net additional General Fund needs of \$119.5 million for the 2014-2015 biennium. The request comprised of six departments and agencies offset by the increase in General Fund revenues in the December 1, 2013 Revenue Forecasting Committee update of \$20.6 million and a revenue decrease from the reinstatement of the sales tax exemption for free newspapers of \$3.1 million over the biennium. The Department of Health and Human services, MaineCare program comprised the majority of the request in the amount of \$108 million. The remaining Health and Human Services requests of \$14.7 million, primarily address the action plan to ensure staff and patient safety and comply with federal certification requirements at Riverview Psychiatric Center. On January 24, 2014, the Department of Health and Human Services presented an update of its forecast for MaineCare which resulted in a reduction in the net request over the biennium of \$30 million. The final requested additional supplemental General Fund need over the 2014-2015 biennium by the Governor totaled to \$89.5 million. On February 12, 2014 Health and Human Services further reduced the request for Riverview Psychiatric Center of \$8.6M based on the Department's position of Riverview's status as an Institute for Mental Disease, in which the hospital decertification does not affect the continuance to draw disproportionate share funding. If the Centers for Medicare and Medicaid Services (CMS) ultimately disagrees with this opinion, the potential future findings may include an estimated \$8.6 million for the

period of January 1, 2014-June 30, 2014 and \$6.35 million already drawn for the period of September 2, 2013 through December 30, 2013.

On April 3, 2014, Public Laws of Maine 2013, chapter 503 ("2013 Chapter 502") became law without the Governor's signature which primarily provided funding for the fiscal year 2014 portion of the Governor's request. The MaineCare shortfall was funded at less than the Governor's final request. at a net increase of \$31M, due to the actual trending of current MaineCare cycle payments. Both savings initiatives and one-time resources were included to fill the gap, including elimination of the Income Tax Super Credit for substantially increased research and development for tax years beginning on or after January 1, 2014. Transfers to fund balance included \$10.1 million from the forecasted December 1<sup>st</sup> increase in casino revenues over the biennium, \$6.2 million in transfers resulting from the dissolution of the Dirigo Health Fund and other balances in the Fund for a Healthy Maine, \$5.1 million, and lapsing personal services balances in the Education Unorganized Territory account of \$1.8 million. On May 1, 2014 the Legislature voted to override the Governor's veto of LD 1858 (2013 Chapter 595), funding primarily the remaining fiscal year 2015 portion of the Governor's request and enacting the remaining structures and operations savings initiatives (Part F of 2013 Chapter 368). Both savings initiatives and one-time transfers to fund balance were included to offset a reduced request primarily for MaineCare in fiscal year 2015. Timing of MaineCare payments from the current approximate timing of 7 to 12 days was extended permanently to one weekly payment cycle before required federal deadlines to yield one-time booked savings in the MaineCare program of \$20 million. This language also provides the Department discretion in the application to those providers considered to have the financial ability to withstand the change in payments. Other savings initiatives included a proposal by Maine Revenue Services to continue to automate tax collection functions, for \$1.9 million in fiscal year 2015 and increased recoveries and savings from enhanced MaineCare program integrity activities. Transfers to fund balance consisted of \$1 million from the Finance Authority of Maine's loan insurance reserve, \$1 million from Maine State Housing Authority's Housing Opportunities for Maine fund and a reduction of the transfer from Professional and Financial Regulation of \$1 million that was included in 2013 Chapter 502.

Prior to the December 2014 revenue projection, the Bureau of the Budget updated its four year revenue and expenditure forecast in September 2014 through the fiscal year ending June 30, 2017. As required by State law, the four year revenue and expenditure forecast assumes the continuation of current laws and includes reasonable and predictable estimates of growth in revenues and expenditures based on national and local trends and program operations. At the time of the forecast the structural gap was projected to be \$461.1 million for the 2016-2017 biennium.

The gap assumes increases in General Purpose Aid for Local Schools (GPA) of \$296.7 million in the 2016-2017 biennium to achieve the commitment made in 2005 Chapter 2, as amended by 2007 Chapters 240 and 539, for a 55% state share of education costs. The structural gap assumed restoration of state-municipal revenue sharing which reflects an increase over the 2014-2015 biennium of \$85 million.

On December 1, 2014, the Revenue Forecasting Committee issued a regularly scheduled update to the forecast. The December report reflected an adjustment upward of General Fund revenues of \$45.5 million in fiscal year 2015, \$28.4 million in fiscal year 2016 and \$39.2 million in 2017. The December report also projected General Fund revenues of \$3.4 billion in fiscal year 2018 and \$3.5 billion in fiscal year 2019.

On January 9, 2015, the Governor's 2016-2017 Biennial Budget (LD 1019) recommendation was released. The Governor's proposal included significant changes to Maine's tax policies intended to bring relief to Maine families by transitioning from a tax code dependent on earnings to a more modern tax code dependent on consumption. The proposed changes included reductions to Maine's

income tax rates, modernization of the sales tax base and increase in the general sales tax rate, the elimination of the estate tax, increases to the amount of pension income exempt from income tax and an exemption for military pension income. The Governor's recommendation also included increased funding for key priorities in the Department of Health and Human Services. The budget proposal provided \$52 million in funding over the biennium to assist thousands of people waiting for services The Governor recommended an increase of \$22 million over the through MaineCare waivers. biennium to support Nursing Facilities based on the 2013 Chapter 594. An Act to Implement the Recommendations of the Commission to Study Long-term Care Facilities. Recognizing the importance of primary care and preventative services, the budget included requests to continue funding so the State can continue to pay the enhanced rates for Health Homes and primary care physicians that were expired or set to expire through the federal Patient Protection and Affordable Care Act ("Affordable Care Act"). Thirty-eight positions and over \$3 million in General Fund resources are included each year for the Riverview Psychiatric Center, in order to assist the hospital in meeting the requirement for re-certification by the federal Centers for Medicare and Medicaid Services. Approximately \$50 million of the savings made available for funding the Department of Health and Human Services key priorities were based on a plan to transition the funding structure of the General Assistance program in order to gain better control of the expenditures and changing eligibility criteria to the federal mimimums in the Medicare Savings Program. The proposal also continued to delay the attainment of 55% State funding of education until the fiscal year 2018-2019 biennium and satisfied the remaining structural gap projected in December of 2014.

Throughout January of 2015, additional Governor's Bills were released to address a variety of 2015 Department funding requests. The Governor's proposals included \$20 million for the Department of Health and Human Services to replace the reduction included in 2013 Chapter 595 which was booked in anticipation of savings associated with extending the timing of MaineCare payments from the current 7 to 12 days. The savings provision in 2013 Chapter 595 included language requiring the Department to mitigate the effects of this timing change at the request of providers. Based on provider feedback, the Department could not implement this policy and therefore requested additional appropriations. An additional funding request for unmet needs in the Augusta Mental Health Institute ("AMHI") Consent Decree to assist in meeting the requirements set forth in the settlement agreement was also put forward. As the State continues to work towards federal recertification of the Riverview Psychiatric Center, the Governor recommended 29 new positions and an additional \$1.1 million in General Funds to support the hospital, as recommended by an independent review. The Governor included funding requests for the Judicial Branch to accommodate increases in the cost of guardian ad litem services, psychological exam costs and increased facility costs at both the Bangor courthouse and the new Judicial Center. During review of the Governor's Bills, the Legislature combined most of the requests into one bill, LD 236. The amended version of LD 236 funded continued efforts toward recertification of Riverview Psychiatric Hospital, with 27 new permanent positions and an additional \$1.1 million in funding, and provided funding of \$20 million for Health and Human Services to offset one-time savings that could not be achieved in changes to cash management extending the timing of payments. Funding to the Department of Health and Human Services of \$1.5 million to replace expiring federal funds to support enhanced levels of reimbursement for physicians and \$4.0 million to repay the federal government for a portion of an audit finding. In addition, \$1.7 million in funding for the Maine Commission on Indigent Legal Services and \$2.5 million for the State Board of Corrections was provided to address anticipated shortfalls in these programs in fiscal year 2014-15. This LD was passed by the Legislature on March 31, 2015 and became law without the Governor's signature. Requests related to the Department of Education and the cultural agencies remained separate and became law, signed by the Governor, as 2015 Chapter 7. Finally, the State also conformed state tax laws to changes in federal tax law resulting in an estimated cost to the General Fund of \$16 million in fiscal year 2015 (LD 138, Public Laws of Maine 2015, chapter 1). Resources to fund fiscal year 2015 initiatives in the bills discussed in this section comprised of a \$45 million increase in fiscal year 2015 current law General Fund revenues per the

December 1, 2014 Revenue Forecasting Committee report, approximately \$2.2 million from a balance of prior year funds in the Fund for a Healthy Maine, \$4.3 million in funding from the Reserve for Future Funding Needs enacted in PL 2013, chapter 595, part X for the 2014-2015 biennium and \$3.3 million in one-time transfers from other funds to the General Fund.

On May 5, 2015 a public hearing was held for LD 1367, a resolution proposing an amendment to the Constitution of Maine to eliminate the income tax. This resolution proposed by the Governor would amend the Constitution of Maine to prohibit the Legislature, beginning January 1, 2020, from enacting or imposing a tax upon income of persons in this State and to prohibit the State from levying or collecting such a tax for any period beginning on or after January 1, 2020. On May 13<sup>th</sup> a work session was held in the Joint Standing Committee on Taxation which resulted in a majority of the Committee voting against the measure, with a divided committee report. As of June 30, 2015, this bill died between houses.

On May 1, 2015, the Revenue Forecasting Committee issued a regularly scheduled update to the forecast. The May report reflected an upward adjustment of General Fund revenues of \$22.1 million in fiscal year 2015, downward \$32.3 million in fiscal year 2016 and upward \$3.1 million in fiscal year 2017. The May report also projected revenues of \$3.4 billion in fiscal year 2018 and \$3.5 billion in fiscal year 2019.

On May 7, 2015, the Governor presented a change package to LD 1019 primarily consisting of revisions resulting from the May 1 Revenue Forecasting Committee's report and updated initiatives associated with the Governor's original 2016-2017 Biennial Budget recommendation. The Department of Health and Human Services no longer required additional funding over baseline funding for the State's MaineCare program's projected increase in health costs and an additional fiscal year 2016 cycle payment, based on the most recent MaineCare forecasts for the 2016-2017 biennium. The removal of the \$14 million request for MaineCare over the biennium funded new initiative sincluding \$7 million for two 7-bed secure residential facilities to house forensic patients that do not require a hospital level of care, building upon the Governor's recommendation to continue to move forward towards the recertification of Riverview Psychiatric Hospital. In addition, a one-time four percent rate increase, approximately \$4 million over the biennium, is proposed to be applied to the assisted living reimbursement rate at Private Non-Medical Institutions beginning July 1, 2015 and a one-time eighteen month pilot project, just over \$500 thousand for the biennium, for individuals with opioid or alcohol dependency who were recently incarcerated or have been referred by the Department of Corrections or the Drug Court were also included. Other new initiatives such as the transfer of the Department of Health and Human Services drinking water, subsurface waste and radiation control activities to the Department of Environmental Protection, wage parity in the Department of Corrections, between state correctional and county jail employees who perform similar direct supervision, language to limit the salaries of positions which are currently funded by one hundred percent federal funds in the Department of Defense to the thresholds allowed by the federal authority and the separation of the land and water quality program in the Department of Environmental Protection to establish separate programs for both land and water in the Department. Finally, the Governor's change package included funding and/or language for several bills proposed in the 127<sup>th</sup> Legislature, LD 13, An Act To Provide an Exemption from Sales Tax and Service Provider Tax to Nonprofit Collaboratives of Libraries, LD 48, An Act To Reduce Registration Fees and Excise Taxes for For-hire Vehicles with Adaptive Equipment Enabling Access by Persons with Disabilities and LD 1343, An Act To Increase Access to Postsecondary Education for Maine National Guard Members.

From February 2015 and well into March the legislature invited public comment on the Governor's tax recommendations. The joint standing policy committees of the Legislature developed their own prioritized report-backs of the two year budget proposal, which were presented to the

Appropriations and Financial Affairs Committee throughout the month of April. On June 30, 2015, the 127th Legislature enacted the 2016-2017 (2015 Chapter 267) gross unified budget bill, overriding the 2015 Chapter 267 included a compromise version of the tax reform package Governor's veto. presented by the Governor in January, 2015. The compromise version includes a reduction to the State's top marginal individual income tax rate from the current law 7.95% to 7.15% effective January 1, 2016. The Governor's budget proposal would have phased down the top marginal tax rate to 5.75% by tax year 2019. The individual income tax cuts are offset through the adoption of the current sales and use tax rate of 5.5%, previously scheduled to revert back to 5% on July 1, 2015, expansion of the sales tax base to include taxes on certain foods and drinks at 5.5% (effective January 1, 2016), continuation of the current meals and lodging tax rate of 8%, a subsequent increase in the lodging tax rate to 9% effective January 1, 2016, and an increase in the service provider tax rate from the current 5% to 6% on January 1, 2016, including an expansion of the service provider tax on cable and radio services. In addition, the compromise version included an adjustment to the transfer of certain major general fund revenue line for the State-municipal revenue sharing program, currently set at 5% to 2% for fiscal years 2016-2019 only. Finally, 2015 Chapter 267 includes increases to the exemption and reimbursement in the Homestead property tax program.

On December 1, 2015, the Revenue Forecasting Committee issued a regularly scheduled update to the forecast. The December report reflected an adjustment downward of General Fund revenues of \$2.2 million in fiscal year 2016, upward in the amount of \$4.9 million in fiscal year 2017. The December report also projected upward revenue revisions of \$24.5 million in fiscal year 2018 and \$35.5 million in fiscal year 2019.

On March 1, 2016, the Revenue Forecasting Committee issued a regularly scheduled update to the forecast. The March report reflected an adjustment downward of General Fund revenues of \$67.3 million in fiscal year 2016, upward in the amount of \$5.4 million in fiscal year 2017. The March report also projected revenues upward in the amount of \$1.7 million in fiscal year 2018 and \$2.7 million in fiscal year 2019.

Beginning in early January of 2016, Public Laws of Maine, chapter 378 was signed by the Governor that included a comprehensive approach to Maine's drug abuse challenge that embraces initiatives for law enforcement, prevention, treatment and recovery. 2015 Chapter 378 provides \$.7 million in fiscal year 2016 and ongoing funding of \$3 million in fiscal year 2017. The appropriations are funded in the 2016-2017 biennium through one-time transfers back to the General Fund from the Gambling Control Board and Medical Use of Marijuana Other Special Revenue Funds. Later in the 127<sup>th</sup> 2<sup>nd</sup> Regular Session, Public Laws of Maine, chapters 485 ("2015 Chapter 485") and 488 ("2015 Chapter 488"), were signed by the Governor and provided the State additional tools to utilize in approaching Maine's drug abuse challenges. 2015 Chapter 485, increases the penalities for the illegal importation of scheduled drugs by one scheduled crime and creates a new crime of aggravated illegal importation. 2015 Chapter 488 establishes limits on the prescription of opiods, requiring those licensed and whose capability of prescribing is electronic to implement this law by July 1, 2017.

In mid January 2016, the Governor submitted an emergency bill updating references to the United States Internal Revenue Code of 1986 contained in the Maine Revised Statutes, Title 36 to refer to the United States Internal Revenue Code of 1986 as amended through December 31, 2015, for tax years beginning on or after January 1, 2015 and for any prior tax years as specifically provided by the United States Internal Revenue Code of 1986, as amended. The bill repealed, for taxable years beginning on or after January 1, 2016, the addition modification that decouples Maine's individual income tax law from the federal deduction for qualified tuition and related expenses and also decoupled the Maine individual and corporate income taxes from the federal bonus depreciation deductions for tax years beginning on or after January 1, 2015. In addition, the Governor's proposal provided the Maine

capital investment credit for tax years beginning on or after January 1, 2015 with respect to depreciable property placed in service in Maine. This bill was voted out of the Committee and several amendments were subsequently attached. At the same time, the Governor, Legislative Leaders and the Appropriations Committee, agreed to a compromise that included additional funding for education as well as tax conformity, resulting in Public Laws of Maine 388 ("2015 Chapter 388") and 389 ("2015 Chapter 389"). 2015 Chapter 388 provided for the conformity as proposed by the Governor to certain federal tax laws for tax year 2015 and beyond. 2015 Chapter 389 provided supplemental funding for the Department of Education, General Purpose Aid to Local Schools program, an additional \$15 million in fiscal year 2017 and sets the State's contribution towards the total cost of education. See "CERTAIN EXPENDITURES AND OBLIGATIONS – Education Funding" below.

Public Laws of Maine, chapters 468 and 472, authorizes additional the issuance of additional securities from the Maine Government Facilities Authority for the Judicial Branch and the Department of Corrections. For the Judicial Branch, additional securities issuance up to \$95.6 million were authorized for the costs associated with court facilities in Oxford, Waldo and York County. The Department of Corrections was authorized to issue up to \$149.7 million for capital repairs and improvements to the Maine Correctional Center in South Windham and a facility owned by the Department in Washington County. Public Laws of Maine, chapters 478 ("2015 Chapter 478") and 479 ("2015 Chapter 479"), authorize General Obligation bond issuances contingent on the approval by 2015 Chapter 478, authorizes a general obligation bond of \$100 million to be presented to voters. voters in November 2016, \$80 million for Highways and Bridges, \$20 million to ports, harbor, aviation, freight and rail. 2015 Chapter 479, authorizes a general obligation bond of \$50 million to be presented to voters in June 2017, \$45 million to the Maine Technology Institute targeted to Maine's seven technology sectors (biotechnology, composites and advanced materials, environmental, forest products and agriculture, information technology, marine technology and aquaculture and precision manufacturing), \$5 million to the Small Enterprise Growth Fund for lending or investing in small business.

In April of 2016, 2015 Public Laws of Maine, chapter 465, An Act to Improve the Delivery of Services and Benefits to Maine's Veterans and Provide Tuition Assistance to Members of the National Guard was signed by the Governor. This bill included the work of the Commission to Strengthen and Align Services Provided to Maine's Veterans in Resolve 2015, chapter 48. This bill directs the Department of Defense, Veterans and Emergency Management to serve as the primary source of information for veterans in the State and establishes a Maine National Guard Post Secondary Fund to provide tuition benefits to eligible Maine National Guard Members. The bill is funded through a onetime deappropriation of \$2.5 million from the delay in issuance of a \$21 million revenue bond for the University of Maine and a one-time transfer of \$.6 million from the Gambling Control Board, Other Special Revenue funds. 2015 Public Laws of Maine, chapter 481 ("2015 Chapter 481"), signed by the Governor transfers funding awarded as a result of the State of Maine v. McGraw-Hill Companies, Inc. and Standard & Poor's Financial Services, LLC, of just over \$21 million to provide \$10 million in additional funding to the Maine Budget Stabilization Fund and the remaining funds for the 2016-2017 biennial cost of a sales tax exemption on fuel used in agriculture, wood harvesting and fishing, cost of living increase for Private Non-medical Homes in the Department of Health and Human Services, additional funds for a substance abuse pilot program in the Department of Public Safety and additional funds for education in the Jobs for Maine's Graduate program and scholarships through the Maine State Grant Program in the Finance Authority of Maine. Finally, 2015 Public Laws of Maine 483 ("2015 Chapter 483"), signed by the Governor provided one-time funding for the procurement of biomass resources through a transfer of \$13.4 million contingent on available funds at the close of fiscal year 2016. 2015 Chapter 483 authorizes one or more 2-year contracts for up to 80 megawatts of biomass resources.

#### CERTAIN EXPENDITURES AND OBLIGATIONS

## **General Fund Expenditures**

The following table sets forth, by certain major categories, General Fund expenditures set forth in 2009 Chapter 213, the budget for fiscal years 2010 and 2011, as amended by the supplemental General Fund budget, 2009 Chapter 571, 2011 Chapter 1 and 2011 Chapter 28.

	2010	2011
Governmental Support and Operations	\$251,862,046	\$236,824,102
Economic Development & Workforce Training	35,707,478	34,588,383
Education	1,412,297,179	1,398,741,990
Arts, Heritage & Cultural Enrichment	7,461,189	7,189,756
Natural Resources Development & Protection	68,419,220	66,225,967
Health & Human Services	795,586,471	850,852,097
Justice & Protection	277,894,340	271,331,877
Business Licensing & Regulation		7,000,000
Total	\$2,849,227,923	\$2,872,754,172

The following table sets forth, by certain major categories, General Fund expenditures set forth in 2011 Chapter 380, the budget for fiscal years 2012 and 2013, as amended by the supplemental General Fund budgets, 2011 Chapter 477, 2011 Chapter 655, 2011 Chapter 657, 2013 Chapter 1, 2013 Chapter 248, 2013 Chapter 368, 2013 Chapter 377 and other miscellaneous laws.

	2012	2013
Governmental Support and Operations	\$255,174,711	\$259,012,199
Economic Development & Workforce Training	33,738,745	32,351,279
Education	1,373,401,473	1,358,129,798
Arts, Heritage & Cultural Enrichment	7,422,644	7,036,620
Natural Resources Development & Protection	67,994,914	65,000,840
Health & Human Services	1,116,567,462	1,082,063,410
Justice & Protection	275,909,945	274,709,069
Business Licensing & Regulation		3,647,984
Total	\$3,130,209,894	\$3,081,951,199

The following table sets forth, by certain major categories, General Fund expenditures set forth in 2013 Chapter 368, the budget for fiscal years 2014 and 2015, as amended by 2013 Chapter 487, 2013 Chapter 502, 2013 Chapter 595, 2015 Chapters 7 and 16 and miscellaneous laws.

2014	2015
\$240,632,732	241,752,641
31,261,438	32,643,008
1,430,575,788	1,422,067,932
7,450,637	7,350,161
67,823,951	69,963,005
1,123,503,952	1,129,996,638
297,423,132	312,356,251
1,140,000	
\$3,199,811,630	\$3,216,129,636
	\$240,632,732 31,261,438 1,430,575,788 7,450,637 67,823,951 1,123,503,952 297,423,132 1,140,000

The following table sets forth, by certain major categories, General Fund expenditures set forth in 2015 Chapter 267, the budget for fiscal years 2016 and 2017 and miscellaneous laws through the 2<sup>nd</sup> Regular Session of the 127<sup>th</sup> Legislature.

	20	16	2017
Governmental Support and Operations	\$ 255,750,510	\$ 275,535,313	
Economic Development & Workforce Training	42,417,329	44,632,867	
Education	1,440,492,012	1,457,871,755	
Arts, Heritage & Cultural Enrichment	8,315,529	7,975,592	
Natural Resources Development & Protection	75,855,077	74,989,745	
Health & Human Services	1,172,637,382	1,171,860,120	
Justice & Protection	335,830,883	340,332,830	
Total	\$3,331,298,722	\$3,373,180,222	_

Total General Fund spending for fiscal years 2016 and 2017 is 3.62% and 5.57%, respectively, over fiscal year 2015. Total General Fund spending over the 2016 - 2017 biennium is approximately \$6.72 billion. Of the \$6.72 billion, 43.09% is attributable to education, 34.81% to health and human services, and 22.10% to other purposes of State government. For additional information regarding General Fund expenditures during fiscal years 2010 through 2017, and for information regarding Highway Fund expenditures during fiscal years 2010 through 2017, see Exhibits B and C hereto. See also "Certain Public Instrumentalities" herein.

#### **Education Funding**

At the initiative of certain citizens of the State, pursuant to the Constitution of the State, the voters of the State voted to enact legislation known as the School Finance Act of 2003 (the "Initiated School Finance Act") at a statewide election held June 8, 2004. The Initiated School Finance Act required that the Legislature each year provide at least 55% of the cost of the total allocation for K-12 Education from General Fund revenue sources, and 100% of the State and local cost of providing all special education services mandated under federal or State law. The Initiated School Finance Act was amended by 2005 Chapter 2 to provide that, beginning in fiscal year 2009, the Legislature each year will provide, as a target, (a) 55% of the statewide adjusted total cost of the components of Essential Programs and Services, and (b) 100% of a school administrative unit's special education costs calculated pursuant to applicable State law.

Public Laws of Maine 2007, Chapter 539 which took effect on March 31, 2008 ("2007 Chapter 539") provided that, as a target, (a) the State would provide 53.51% and 54.01%, respectively, of the statewide adjusted total cost of the components of Essential Programs and Services, and (b) the State would provide 100% of a school administrative unit's special education costs calculated pursuant to applicable State law for fiscal years 2008 and 2009. The budget for fiscal years 2008 and 2009, as amended by 2007 Chapter 539, included approximately \$1,966,000,000 to fund the State's share of K-12 Education costs attributable to the Initiated School Finance Act. 2007 Chapter 539 also amended applicable law to provide that the State's payment of 55% of the total State and local cost of K-12 Education would be delayed until fiscal year 2010, and that inclusion of the State share of the cost of K-12 Education in the General Fund appropriation limit would be delayed until fiscal year 2011.

The Governor's Executive Order issued in November 2009 included curtailment of State spending for K-12 Education in the amount of approximately \$38.1 million. The supplemental General Fund budget, 2009 Chapter 571, includes a reduction in baseline funding for GPA in fiscal year 2010 in an amount equal to this curtailment, and it also includes a reduction in GPA funding for fiscal year 2011

of approximately \$9 million. These reductions do not violate the "maintenance of effort" requirements of the American Recovery and Reinvestment Act of 2009 ("ARRA").

With the enactment of the supplemental budget, 2009 Chapter 571, GPA was approximately 48.93% of the total State and local cost of K-12 education in fiscal year 2010 and 45.84% in fiscal year 2011 as amended by 2011 Chapter 1. The State General Fund contribution was approximately \$909.2 million in fiscal year 2010 and approximately \$872.6 million in fiscal year 2011, totaling approximately \$1,781,800,000 for the 2010-2011 biennium. The balance of the government payments are derived from ARRA monies awarded to the State for K-12 Education and added approximately \$116 million over the course of the 2010-2011 biennium. Total payments by the State to local school districts (including ARRA monies) comprised 49.78% of the total cost of Essential Program and Services in fiscal year 2010 and comprised of 47.83% in fiscal year 2011.

The biennial budget enacted in 2011 Chapter 380, as amended by 2011 Chapter 477, 2011 Chapter 655 and 2013 Chapter 1 for fiscal years 2012 and 2013 included a State General Fund commitment to the cost of K-12 education of \$888,752,379 in fiscal year 2012 and \$895,071,007 in fiscal year 2013. Those General Fund appropriations resulted in a 45.05% State share of the total cost of education in fiscal year 2012 and 44.91% in fiscal year 2013. Maine public schools also received federal jobs funds of \$36,214,417 for the 2012-13 biennium to help retain or hire critical staff. The enacted budget also includes the State share of teacher retirement, retired teacher's health insurance, and retired teacher's life insurance of \$172,592,848 in 2012 and \$174,932,892 in 2013 when considering the State's contribution for Essential Programs and Services. Including the State contribution to teacher retirement, retired teacher's health insurance, and retired teacher's life insurance the State's contribution towards the total cost of education was 49.47% in fiscal year 2012 and 49.35% in fiscal year 2013.

For fiscal year 2014 the biennial budget enacted in 2013 Chapter 368 and amended in 2013 Chapters 487 and 502 contained a State commitment to the cost of K-12 education of \$1,111,006,225 which was made up of General Fund appropriation and Education's portion of funding received from casino revenues. The State's contribution towards the total cost of education including teacher retirement, retired teacher's health insurance and retired teacher's life insurance was 50.44% in fiscal year 2014.

For fiscal year 2015 the budget enacted in 2013 Chapter 368, amended by 2013 Chapter 487 and further amended by 2013 Chapter 502, which appropriated \$9.6 million to offset the savings recommendation in the 2013 Chapter 368, Part F structure and operations review findings to the General Purpose Aid to Local Schools program. Further actions to amend funding in fiscal year 2015 were taken in 2013 chapters 581 and 595 which included additional funding of \$300,000 for the Jobs for Maine's graduates program and one-time funding of \$650,000 for the 2<sup>nd</sup> year of the comprehensive early college program resulting in State contribution to the costs of K-12 education of \$1,120,789,831. The State's contribution towards the total cost of education including teacher retirement, retired teacher's health insurance and retired teacher's life insurance is 50.13% in fiscal year 2015.

In LD 1019, which is pending action by the Legislature, the State's contribution for fiscal year 2016 is \$1,111,985,349 which if enacted, would equate to the State's contribution towards the total cost of education including teacher retirement, retired teacher's health insurance and retired teacher's life insurance of 49.10% in fiscal year 2016. This LD also includes one-time transfers of \$5,000,000 in both fiscal year 2016 and fiscal year 2017 from the General Fund to support the consolidation of school administrative units. 2015, Chapter 267 sets the State's contribution to the costs of K-12 education for fiscal year 2016 in the amount of \$1,131,485,349, the total cost including teacher retirement, retired teacher's health insurance and retired teacher's life insurance at a percentage share of 50.08%. The one-time transfer proposed by the Governor in both fiscal years 2016 and 2017 of \$5,000,000 each to

support consolidation of school administrative units was reduced to a one-time transfer of \$750,000 in each fiscal year, of which due to the significantly reduced funding as enacted was subsequently proposed by the Governor as a resource in support of tax conformity, 2015 Chapter 388.

Public Laws of Maine 2015, chapter 389 ("2015 Chapter 389") established the State's cost of K-12 Education fiscal year 2017 contribution at \$1,157,947,004. The State's contribution towards the total cost of education including teacher retirement, retired teacher's health insurance and retired teacher's life insurance is 50.79% in fiscal year 2017. 2015 Chapter 389 directs the Commissioner of Education to submit by January 10, 2017 and January 10, 2018 to the Governor and the joint standing committee of the Legislature having jurisdiction over education matters, a report of the commission that includes findings and recommendations for action to reform public education funding and improve student performance in Maine. 2015 Chapter 389 continues to delay to fiscal year 2018 when the State must begin increasing the state share percentage of the funding for the cost of essential programs and services by at least one percentage point per year over the percentage of the previous year until the state share percentage of the total cost of funding public education from kindergarten to grade 12 reaches 55% as enacted in 2015 Chapter 267. 2015 Chapter 389, beginning in fiscal year 2016-17, adds charter schools to the list of essential programs and services components to be reviewed. Public Laws of Maine, chapter 463, authorizes a regional school unit to include an article in the warrant for its annual budget meeting providing that, in the event that the regional school unit receives more state education subsidy than the amount included in its budget, the regional school unit board is authorized to increase expenditures for school purposes in cost center categories approved by the regional school unit board, without a special budget meeting and budget validation referendum. The law also allows a regional school unit to include such articles for the purposes of increasing the allocation of finances in a reserve fund and decreasing the local cost share expectation for local property taxpayers for funding public education. Finally, the Department of Education provided additional one-time funding for municipalities due to a sudden and severe loss in the municipal valuation.

## **Health and Human Services Funding**

After education, proposed spending for health and human services and programs comprise the second most significant area of expenditure, at approximately 34.97% of General Fund appropriations Furthermore, General Fund expenditures for the State's Medicaid for the 2016-2017 biennium. program, MaineCare, are the largest, comprising \$1.54 billion or 67.2%, of all health and human services spending. The State continues to make significant efforts to hold down the rate of increase in the growth of MaineCare expenditures. While remaining committed to provide access to care for the State's most vulnerable residents, the State is employing even more aggressive care management techniques, continues to standardize provider reimbursement rates and has developed more capacity in the area of third party recovery. Regardless of these efforts, additional General Fund resources were needed for fiscal year 2011 totaling \$46 million, and funding amounting to approximately \$118 million was provided for the 2012-2013 biennium. The first 2012-2013 supplemental budget, 2011 Chapter 477, proposed more changes to the MaineCare program in the areas of generic drug utilization, opioid prescribing policies, rate reform, service limitations and enhanced efforts in the area of collection of overpayments, legal settlements and through increased cost avoidance, yet provided funding to address an estimated shortfall of \$108 million. A second 2012-2013 supplemental budget, 2011 Chapter 657, included structural changes to the MaineCare program by eliminating some Medicaid optional services and coverage options; despite these initiatives, additional 2012-2013 General Fund resources of approximately \$66.8 million were required. Several of the changes proposed in 2011 Chapter 657 required the approval of CMS. The Department of Health and Human Services was notified that some of the proposals would violate the Maintenance of Effort provisions of the Affordable Care Act and therefore could not be implemented. The Department's budget was reduced in 2011 Chapter 657 and without approval from CMS, the Department would require additional General Fund monies in fiscal

year 2013. The Governor's supplemental budget addressed this issue, as well as an overall shortfall in the program. 2013 Chapter 1 was enacted on March 6, 2013 and provided \$85 million for the Medicaid program to continue providing payments in fiscal year 2013. An additional \$35.3 million was appropriated to the Medicaid program in 2013 Chapter 248, which was signed by the Governor on June 14, 2013. This final appropriation enabled the Department to fully fund Medicaid cycle payments in fiscal year 2013.

During fiscal year 2008-09 and the 2010-2011 biennium, the American Recovery and Reinvestment Act provided a substantial infusion of federal funds into the MaineCare program which was primarily in the form of enhanced federal matching dollars. This funding assisted the State in meeting the increases in demand for MaineCare services occurring as a result of the economic downturn and in redeploying some General Fund resources to provide more timely payment of MaineCare settlements to Maine hospitals, helping to ensure those facilities are able to retain employees, avoid further job losses and maintain the spectrum of services required by residents, particularly in rural areas of the State. However, the extension passed by Congress phased down the federal match rate and required Maine to provide additional General Fund support of \$33 million in fiscal year 2011. The 2012-2013 baseline appropriation for the Medicaid program provided approximately \$360 million in General Fund resources necessary to replace reduced federal funds.

The 2012-2013 budget continued funding for the patient-centered medical home initiative to encourage Maine health care providers to provide better access to primary care physician services to MaineCare members. Funding was also provided to address shortfalls in the municipal General Assistance program resulting from the economic downturn, to pay for the cost of forensic patients at the State's psychiatric hospitals, to provide sufficient resources for the foster care and adoption assistance programs, to service individuals with intellectual disabilities and autism who are current waiting for services, to increase funding available for mental health services to those not Medicaid eligible and for housing services for individuals with mental illness.

The 2012-2013 budget supported Maine's efforts to pay its obligations to hospitals on a timely basis. General Fund resources of approximately \$63 million were designated to transition payments to Maine's noncritical access hospitals from a prospective interim payment system to methodologies based on diagnosis related groupings and ambulatory payment classifications in order to pay hospitals on a real-time basis and reduce the use of paying hospital settlements several years after hospitals have incurred costs. The budget also continued the effort to pay outstanding hospital settlements through an initiative which provided over \$9 million General Fund resources from 2012 year end balances.

Prior to fiscal year 2014, the State had accrued a liability to hospitals for Medicaid services provided by such hospitals with the use of a Prospective Interim Payment methodology. In the 2012-2013 budget, Maine transitioned from the Prospective Interim Payment system to methodologies based on Diagnosed Related Groupings and Ambulatory Payment Classifications, which pays Maine's noncritical access hospitals on a real-time basis, based on claims. As of June 30, 2012, the aggregate liability totaled approximately \$484.4 million, of which \$186.3 million was the State share, with the balance expected to be paid on or after October 1, 2013 by the federal government as its federal match. On June 14, 2013, the Governor signed into law Public Laws of Maine 2013, chapter 269, An Act to Strengthen Maine's Hospitals and to Provide for a New Spirits Contract. This law authorized the Maine Municipal Bond Bank to issue up to \$187.0 million of revenue bonds, the proceeds of which were used, together with federal moneys, to satisfy this obligation to the hospitals. The bonds are payable from moneys to be received in connection with an agreement for certain wholesale liquor activities. Payments to settle the debts owed to hospitals were made in September of calendar year 2013.

The 2014-2015 budget, 2013 Chapter 368, continued funding the priorities identified in previous budgets. The Department requested additional resources in both fiscal year 2014 and 2015 to address

needs in the Medicaid program. In addition to the request for increases to the baseline budgets, the Department received the funding necessary to fill waiver slots on two of the State's largest Medicaid waivers serving those with developmental or intellectual disabilities. Funding was also provided for the General Assistance program while coupled with structural changes to the program that mitigated a larger request. The budget included funding to provide additional mental health services to those not Medicaid eligible in fiscal year 2014 and to fund adequately the foster care/adoption assistance programs based on the increasing number of children in care in both years of the biennium. In an effort to reduce expenditures and restructure the services offered by the Department of Health and Human Services, there are several proposals in the budget which would restructure some benefits for dually eligible members and implement two new waivers to better serve those with brain injury and other conditions. The Department also proposed to save funds based on the implementation of care management for high-cost users in the Medicaid program. An additional \$31 million in Medicaid funding was provided for fiscal year 2014 in a supplemental budget prepared by the Legislature and enacted in 2013 Chapter 502.

The supplemental budget enacted as 2013 Chapter 502 also provided additional funding for the state's two psychiatric hospitals. In September of 2013, the Department of Health and Human Services was notified that the Riverview Psychiatric Center would no longer receive CMS hospital certification. This de-certification called into question the ability of the hospital to continue receiving Medicaid Disproportionate Share Hospital funding which accounts for more than half of its budget. The Department requested additional General Fund support to enact several changes at the hospital while they pursue re-certification. The Department also maintains that they are eligible to continue receiving Disproportionate Share Hospital funding as they are an Institute of Mental Disease and do not need Medicare hospital certification to receive this funding. Several items in 2013 Chapter 502 were intended to increase recruitment and retention at both Riverview Psychiatric Center and the Dorothea Dix Psychiatric Center in Bangor.

Public Laws of Maine 2015, chapter 16 ("2015 Chapter 16") passed into law without the Governor's signature contains adjustments to the fiscal year 2015 budget. This includes funding to address both the physical environment at Riverview Psychiatric Center and personnel needs by establishing 29 new positions. The Department requested this funding to assist in regaining certification from the Centers for Medicare and Medicaid Services. This bill also contains funding to replace expiring federal funds that support enhanced payments for primary care physicians, as implemented by the Affordable Care Act. Public Law 2013, Chapter 595 modified the timing of MaineCare payments to providers resulting in a reduction in General Fund appropriation of \$20 million. As set forth in the language enacting the reduction in Chapter 595, the department reported to the Appropriations Committee in September of 2014 the potential negative impact on certain provider groups. As a result, Chapter 16 restores the \$20 million and does not require the modification of the timing of MaineCare payments. Additionally, funding is requested to repay the federal government for a portion of an audit finding included in the federal Department of Health and Human Services, Office of Inspector General report.

The Governor's 2016-2017 biennial budget recommendation, LD 1019, outlines the key priorities of the Department for that biennium. The Department requested funding to eliminate waitlists for home and community based services and for nursing home facilities. The Department has also requested funding for Health Homes for individuals with Stage A and Stage B conditions as well as reimbursement for primary care physicians due to a loss in federal funding under the Affordable Care Act. Additionally, the Department requested funding for core services under the Consent Decree including funding the Bridging Rental Assistance Program (BRAP) specifically for Consent Decree clients. The Governor's recommendation included offsets that proposed to align the current Federal Poverty Level standard to the federal minimum standard in the Medicare Savings Program for projected savings of \$20 million in each fiscal year and standardize rates between hospital and non-hospital compensated physicians of \$5 million in each fiscal year. The recommendation also includes

rate adjustments for medication management, to provide consistency with other sections of policy and outpatient services, a total savings of \$7 million in each fiscal year. Finally, the Governor's recommendation includes initiatives to reform payments to municipalities for the General Assistance program, of \$5 million in each fiscal year and the elimination of 100 vacant positions in the Department of Health and Human Services, of \$2 million in General Fund savings in each fiscal year.

2015. Chapter 267 includes compromise funding of key priorities of the Department of Health and Human Services. The enacted bill continues to provide an additional \$2.9 million per fiscal year for the ongoing reimbursement of primary care physicians replacing expiring federal funds under the Affordable Care Act. Ongoing funding is provided to reduce waitlists for home and community based services for members with intellectual disabilities or autistic disorder, adults with brain injuries and other related conditions. Additional funds are included for cost of living adjustments for nursing homes, \$8 million per fiscal year and private non-medical facilities, \$3.2 million in each fiscal year as well. The Governor's recommendations were accepted to offset a reduction in disproportionate share payments based on the amount of available funding utilizing the historic levels of uncompensated care and the hospital specific limit of \$1.9 million per fiscal year and to provide General Fund support for Riverview Psychiatric Hospital's recertification efforts for forensic consumers who the courts determine to be not criminally responsible, who may no longer meet the clinical level of care for residential treatment, but are in the care and custody of the Commissioner of Health and Human Services, of \$1.4 million per fiscal year. Additional funding for the Riverview also includes funds for additional staffing, as passed in 2015 Chapter 16 and other planned costs as set forth in both a formal external assessment of hospital operations and preliminary long range planning documents from the Department. Funding totaling 7 million per fiscal year for core services under the Consent Decree for the Bridging Rental Assistance Program (BRAP) specifically for Consent Decree clients is also provided in the bill as requested by the Governor. Finally, funding for key provisions of welfare reform legislation that proposed additional assistance intended to reward work by families receiving public assistance and promote financial literacy and healthy savings habits of those families is also included. Material offsets include savings to the Department's baseline budget from the projected increase in both the regular (current rate of 61.88% to new rate of 62.67%) and federal CHIP enhanced (current rate of 73.32% to new rate of 96.87%) FMAP for Federal Fiscal Year 2016, continuation of a Department-wide general fund savings requirement, elimination of positions, and savings from changes in reimbursement of nonemergency use of emergency services to an office rate.

Public Laws of Maine, chapter 484 ("2015 Chapter 484"), An Act to Improve the Integrity of Maine's Welfare Programs was signed by the Governor prevents receipients from Temporary Assistance for Needy Families recipients from expending funds on such items as tobacco, gambling, liquor, lotteries, bail and others. As put forward the Department will convene a working group to discuss technology requirements that includes retailers in the state.

### **Debts of the State**

As of April 30, 2016, there were outstanding general obligation bonds of the State in the principal amount of \$420,800,000, including \$343,880,000 to be paid from the General Fund and \$76,920,000 to be paid from the Highway Fund. As of April 30, 2016, there are no outstanding bond anticipation notes of the State. Debt service requirements to maturity for the outstanding general obligation bonds are set forth in Exhibit D herein.

As of April 30, 2016, there are no outstanding tax anticipation notes of the State. As of April 30, 2016, in lieu of bond anticipation notes, the State is using interfund borrowings from the State investment pool in the amount of \$37,185,000 to satisfy its fiscal year 2016 cash flow needs. The State also plans to continue to use internal cash flow borrowing to meet cash flow needs in fiscal year 2017, if

necessary. The State has budget authority to accommodate up to\$150,000,000 of external borrowing in fiscal year 2017, if borrowing is deemed necessary.. If external borrowing is required, a combination of tax anticipation notes and a proposed line of credit could be used. The timing and amount of any such borrowings will depend upon the actual cash flow needs of the State.

As of April 30, 2016, there is indebtedness authorized by the voters of the State for certain purposes, but unissued as either bonds or notes, in the aggregate principal amount of \$161,847,197. As of April 30, 2016, the aggregate principal amount of bonds of the State authorized by the Constitution and implementing legislation for certain purposes, but unissued, is \$99,000,000. See "Fiscal Management – Constitutional Debt Limit" and "Certain Public Instrumentalities – Finance Authority of Maine" and "– Maine State Housing Authority" herein.

For additional information concerning long-term debts of the State, see Exhibit D hereto.

### **Lease Financing Agreements**

From time to time, the State enters into lease agreements for the purpose of acquiring or financing capital equipment and buildings. A lease agreement is secured solely by the equipment or building which is the subject of such agreement and is not a pledge of the full faith and credit of the State. Lease payment obligations are subject to appropriation by the Legislature. In certain instances, the State has issued certificates of participation in the lease payments to be made pursuant to certain lease agreements. As of April 30, 2016, the aggregate principal amount of such lease obligations outstanding was \$71,414,334. For additional information regarding such lease agreements, see Appendix D hereto. For information regarding rental payments to be made by the State, subject to appropriation, to the Maine Governmental Facilities Authority, see "CERTAIN PUBLIC INSTRUMENTALITIES - Maine Governmental Facilities Authority."

# **Defined Benefit Retirement Programs**

Overview. The Maine Public Employees Retirement System ("MainePERS" or "System") administers three defined benefit pension plans (often referred to as "Programs") on behalf of the State with approximately the following membership as of June 30, 2015: the State Employee and Teacher Retirement Program, with 40,016 active, 36,810 inactive non-vested, 7,511 terminated vested and 33,260 retired members and surviving beneficiaries; the Judicial Retirement Program, with 56 active, 1 inactive non-vested, 3 terminated vested and 71 retired members and surviving beneficiaries; and the Legislative Retirement Program, with 180 active, 115 inactive non-vested, 127 terminated vested and 170 retired members and surviving beneficiaries (collectively "State Plans"). In addition, MainePERS administers the Participating Local District Consolidated Plan on behalf of 289 participating state and local public entities ("PLDs"). The System also administers a group life insurance plan which provides or makes available life insurance benefits for active and retired System members and employees of certain PLDs. As of June 30, 2015, the System's group life insurance plan, for actuarial purposes, was comprised of approximately 31,194 active members and 17,715 retirees, which includes 5,486 PLD active members and 2,673 PLD retirees and surviving beneficiaries. A full actuarial valuation of the group life insurance program is done on a biennial basis, the most recent as of June 30, 2014. Therefore, the June 30, 2014 participation counts were carried forward into the June 30, 2015 valuation that was completed for disclosure purposes. The next full valuation will be completed as of June 30, 2016. The State has no retirement or group life insurance obligations to the PLDs or to their covered employees. The trust fund balances associated with each plan administered by MainePERS are segregated. The funds are commingled only for investment purposes. The administrative operating expenses of the System are charged against each trust fund balance as directed by statute and in accordance with generally accepted accounting standards. The budgeted administrative operating expenses of the System for fiscal year 2016 are \$12,362,820, as compared to \$11,950,000 for fiscal year 2015.

The System's retirement programs provide defined retirement benefits based on members' threeyear average final compensation and service credit earned as of retirement. Vesting (i.e., eligibility for benefits upon reaching qualification) occurs upon the earning of five years of service credit (effective October 1, 1999, the prior ten-year requirement was reduced by legislative action to five years for state employees and teachers; separate legislation enacted the same reduced requirement for judges, legislators, and employees of PLDs). Vesting also occurs upon the earning of one year of service credit immediately preceding retirement at or after normal retirement age. Normal retirement age for "regular service retirement plan" State employees and teachers, judges and legislative members is age 60, 62 or 65<sup>1</sup>. The normal retirement age is determined based upon the amount of service to which a member is credited as of a specific date. For "regular service retirement plan" PLD members, normal retirement age is 60 or 65, depending upon when plan membership commenced. The monthly benefit of members who retire before normal retirement age by virtue of having at least 25 years of service credit is reduced by a statutorily prescribed factor for each year of age that a member is below her/his normal retirement age at retirement. The System also provides disability and death benefits which are established by statute for State employees and teacher members and by contract with other participating employers under applicable statutory provisions.

Upon termination of membership, members' accumulated employee contributions are refundable with interest, credited in accordance with statute. Withdrawal of accumulated contributions results in forfeiture of all benefits and membership rights. The annual rate of interest credited to members' accounts is set by the System's Board of Trustees and is currently 5.0%. Employer contributions for terminated members are not refunded and remain assets of the applicable plan.

#### **Other Available Information**

The following documents related to the System and the Programs are incorporated herein by reference:

- Comprehensive Annual Financial Report of the System for the fiscal year ended June 30, 2015 available at http://www.mainepers.org/PDFs/CAFRS/CAFR15.pdf.
- Actuarial Valuation Report for each of the retirement programs administered by the System as of June 30, 2015 available at <a href="http://www.mainepers.org/bonds.htm">http://www.mainepers.org/bonds.htm</a>.
- Final Report of the State Employee and Teacher Retirement Program experience study, dated December 22, 2011 available at <a href="http://www.mainepers.org/PDFs/Bonds/Maine%20Assumption%20Changes\_12222011\_vf.pdf">http://www.mainepers.org/PDFs/Bonds/Maine%20Assumption%20Changes\_12222011\_vf.pdf</a>.
- "New Pension Plan Design and Implementation Plan" dated March 2012 prepared by the New Pension Plan Working Group available at <a href="http://www.mainepers.org/Pensions/NPP\_Report\_3-5-2012.pdf">http://www.mainepers.org/Pensions/NPP\_Report\_3-5-2012.pdf</a>.
- New Pension Plan proposed legislation and plan document submitted to the Joint Standing Committee on Appropriations and Financial Affairs on January 15, 2013 available at <a href="http://www.mainepers.org/Pensions/NPPI%20Package%2001172013.pdf">http://www.mainepers.org/Pensions/NPPI%20Package%2001172013.pdf</a>.
- New State/Teacher Retirement Plan Report to the Legislature, "New State/Teacher Plan 2 Proposed Legislation and Implementation Plan" submitted to the Joint Standing Committee on Appropriations and Financial Affairs on May 6, 2013 available at <a href="http://www.mainepers.org/Pensions/NPP%20Report%20Final%2005072013.pdf">http://www.mainepers.org/Pensions/NPP%20Report%20Final%2005072013.pdf</a>.

<sup>&</sup>lt;sup>1</sup> Because of the nature of their jobs, certain employees, typically those in law enforcement positions, are members of a "special service retirement plan," rather than the "regular service retirement plan" which covers most employees. Special plans typically differ from regular plans in the areas of retirement eligibility requirements, benefit determination, and contribution rates. Special plans are typically more expensive than regular plans.

For additional information about the System contained in this Information Statement, see also Note 9 and Required Supplementary Information in the State's financial statements on pages B-60 – B-65 and B-101 – B-103 herein and "Exhibit E – Maine Public Employees Retirement System Actuarial Balance Sheet, June 30, 2015".

## **Funding Policy and Status**

The costs of the State Plans, including those of the State Employee and Teacher Retirement Program, generally consist of two elements:

**Normal Costs** - the present value of future pension benefits earned by employees in the current year. Normal costs are based on each year's projected annual collective employee earnings. The State's share of the normal cost for fiscal years 2014 and 2015 is 3.67%. The State's share of normal cost for fiscal years 2016 and 2017 is 3.96%. Most State employees and teachers are required by statute to contribute 7.65% of their earnings. As previously noted, some State employees may pay a higher rate as a result of participation in a so-called "special plan", which typically permit a member to retire younger or with fewer years of service. Other State employees may pay a lesser rate as a result of a collective bargaining agreement or other arrangement with the State.

**Unfunded Actuarial Accrued Liability (UAAL)** - the amount by which the actuarial liability for current and former employees is greater than pension assets. The actuarial liability is the present value of prospective pensions owed to members when they retire based on service as of the calculation date.

State Employee and Teacher Retirement Program annual and/or biennial costs are defined as those normal and UAAL costs required by State law and the Maine Constitution to fund the plan. The State's employer normal cost contributions, along with current member contributions, support benefits currently being earned by active members. The State's unfunded actuarial accrued liability (UAAL) contribution is a payment on the amortized debt that represents the liability for benefits in excess of the amount supported by assets of the System. The Maine Constitution requires that the June 30, 1996 UAAL be fully funded in not more than 31 years from July 1, 1997. In addition, the Maine Constitution requires that unfunded liabilities resulting from experience losses must be retired over a period not exceeding 10 years.

Maine is one of 14 states that do not participate in Social Security for State employees, judges, legislators or teachers while they are active members of the State Plans. Neither the State nor covered plan members contribute any amounts to Social Security. This means that covered members do not earn Social Security credits.

The State appropriates funding for pension costs associated with the State Plans, covering all State employees and teachers, legislators and judges. Retirement, disability and death benefits provided by the System are funded by employee contributions as set by statute and by employer contributions determined on an actuarial basis. An actuarial valuation is prepared annually and the valuation completed in the even year for each of the state's three defined benefit plans is used to determine the State's employer contribution requirements for the ensuing biennium. For example, the valuation as of June 30, 2012 was used to set contributions for the 2014-2015 biennium, and the valuation dated as of June 30, 2014 was used to establish the contributions to be made in the 2016-2017 biennium.

For State employees and teachers, the State's actuarially determined contribution (the "ADC"), previously referred to as the annual required contribution (the "ARC"), is comprised of the normal cost contribution plus the payment required to amortize the State Employee and Teacher Retirement Program's UAAL. As of June 30, 2015, the actuarial value of assets of the State Employee and Teacher

Retirement Program (which does not include members of the judicial and legislative programs) was \$10,375,552,498 and the actuarial accrued liability was \$12,616,287,054 resulting in a UAAL of \$2,240,734,556 and a funded ratio of 82.2%. The State is obligated under an amendment to the Maine Constitution adopted in 1995 to amortize the UAAL of the State Employee and Teacher Retirement Program as of June 30, 1996 by no later than the end of fiscal year 2028. As of June 30, 2015, 13 years remained in the current, constitutionally mandated amortization period for the unfunded liability of the State Employee and Teacher Retirement Program. The Maine Constitution also prohibits the creation of new unfunded liabilities other than those arising from experience losses. Any such liabilities are required to be amortized within 10 years. The constitutional requirement does not apply to the Legislative Retirement Program or the Judicial Retirement Program. MainePERS monitors all relevant proposed bills to ensure continued compliance with the constitutional requirement.

The judicial retirement plan had an actuarial liabilty of \$1,836,666 at June 30, 2015. The legislative retirement plan had an actuarial surplus of \$3,661,587 at June 30, 2015.

The ADC originally determined for the 2014-2015 biennial budget was based upon an estimate of the assets and liabilities as of June 30, 2012. The estimated assets included the June 30, 2012 assets (at market value), except that the private market values were based on the March 31, 2012 value, with a projection of total cash flows for the year. The liabilities included the June 30, 2011 liabilities, rolled forward based on projected actuarial assumptions for fiscal year 2012. This new process, as compared to the prior process of waiting for all values at June 30 to become available, was recommended by Cheiron, the System's actuary, and approved by the System's Board of Trustees, and was implemented in order to provide employer contribution rates to the State as early as possible in the biennial budget process. The completion of the actuarial valuation as of June 30, 2012 by the System's actuary, using all values as of June 30, 2012, demonstrated no material difference between the estimated results, used to establish the employer contribution, and the results of the actual valuation. This same methodology was used to determine the ADC for the 2016-2017 biennial budget.

The amount paid by the State in fiscal year 2015 was \$264,812,000. The amounts projected to be paid by the State, using the rate-setting process as described above, in fiscal years 2016 and 2017 are \$250,176,000 and \$258,266,000, respectively. Following the close of fiscal year 2016, the System will establish the State's required contributions for fiscal years 2018 and 2019. As discussed below, any actuarial assumption changes will be reflected in those required contributions. Market returns are also a factor in the determination of the required contributions. The current and ongoing flat market is highly likely to result in increased pension costs for the State. Actual pension costs for the upcoming biennium cannot be determined until the completion of the experience study and the close of the fiscal year. The System continues to look for ways to mitigate any cost increases.

The State has generally funded its actuarially determined contribution for State employees, teachers, judges and legislators as shown in the table below. Differences between the ADC and the actual contribution may be the result of the differences between projected and actual salary amounts for any given year. Differences may also be the result of additional contributions paid by the State, as previously required by statute, from general fund surplus money available at the close of a given fiscal year. In 2013, the statute was amended by the 126<sup>th</sup> Legislature such that general fund surplus money is no longer allocated to MainePERS.

Valuation Date 6/30/YY	Actuarially Determined Contribution	Actual Contribution	Percent Contributed
2015	\$264,812,000	\$264,812,000	100.0%
2014	264,275,000	264,275,000	100.0
2013	264,381,000	264,381,000	100.0
2012	252,830,000	252,830,000	100.0
2011	328,075,000	333,944,000	101.8
2010	317,992,000	329,207,000	103.5
2009	320,112,000	320,112,000	100.0
2008	305,361,000	305,361,000	100.0
2007	303,076,000	303,075,774	100.0
2006	286,439,000	303,438,610	106.0
2005	261,698,000	274,697,901	105.0
2004	251,483,000	273,482,848	108.8
2003	252,709,000	263,209,148	104.2
2002	242,486,000	242,486,089	100.0

As of June 30, 2015, the State reported a net pension liability ("NPL") of \$1,864,805,000 for the State Employee and Teacher Plan for its proportionate share of the NPL of the Plan as a whole. The NPL is calculated as the difference between the total pension liability ("TPL") and the market value of assets held by the Plan. GASB Statement No. 68 replaced Statement No. 27 and now requires the NPL to be reported rather than the Net Pension Obligation ("NPO") required by Statement No. 27. The NPO was the cumulative difference between the annual pension cost and the employer's contributions to the plan, adjusted for interest and the effect of the actuarial amortization of past under- or overcontributions.

The following table sets forth a projection of the contributions expected to be made by the State to pay both the normal cost and to amortize the UAAL of the State Employee and Teacher Retirement Program for the period from fiscal year 2014 through fiscal year 2028. The dollar amounts (expressed as millions) are shown both as future year dollars and current year dollars (discounted at a 3.5% rate). The amounts shown in the table below include the results of the actuarial valuation as of June 30, 2014.

#### **Projected Contributions**

Fiscal Year	Normal Cost future dollars*	Normal Cost current dollars*	UAL Cost future dollars*	UAL Cost current dollars*	Total Cost future dollars*	Total Cost current dollars*
2015	\$68	\$68	\$252	\$252	\$319	\$319
2016	70	68	223	215	293	283
2017	73	68	230	215	303	283
	75 75			-		
2018	, -	68	191	173	266	241
2019	78	68	198	173	276	241
2020	80	68	185	156	265	224
2021	83	68	192	156	275	224
2022	86	68	189	149	275	217
2023	89	68	185	141	274	209
2024	92	68	188	138	280	206
2025	96	68	245	174	341	242
2026	99	68	279	191	378	259
2027	102	68	308	204	410	272
2028	106	68	335	214	441	282

<sup>\*</sup>All costs in millions.

The amounts in the preceding table are based on projections derived from the 2014 actuarial assumptions and other information then known to the State and the System. The actual amounts required to be contributed by the State in the future will likely differ from these amounts and, depending upon actual circumstances, such differences may be substantial. The actual contributions to be made by the State for any future fiscal year, including the amount required to amortize the then UAAL, will be based upon actual investment results and other factors as they occur in the future and the applicable actuarial valuation used to certify the contribution rates for such year and will reflect all actuarial assumptions and circumstances then in effect. The State cannot predict with certainty what the actual dollar amount of required contributions to the System will be for fiscal years beyond fiscal year 2017.

Pursuant to 2013 Chapter 368, beginning in fiscal year 2013-14, the employer normal cost for teacher members must be paid by local school administrative units. Those costs were previously paid by the State. The amount paid by the local school administrative units was \$38,168,400 in fiscal year 2015, and is projected to be \$39,269,778 in fiscal year 2016 and \$40,644,220 in fiscal year 2017. The State continues to pay the employer unfunded liability costs for teacher members.

Actuarial Assumption Changes. State law provides that at least once in each six-year period, the System's actuary is to make an investigation into account program demographics and changes in program demographics, employment patterns and projections, relevant economic measures and expectations and other factors that the Board or actuary considers significant. The actuary must also make recommendations for certain modifications of the actuarial assumptions, as needed. The final report of the most recent experience study, which was conducted in 2010, is available at <a href="http://www.mainepers.org/bonds.htm">http://www.mainepers.org/bonds.htm</a>. At its July 10, 2014 meeting, the Board adopted a rate of investment return assumption of 7.125%, a change from the previous rate of investment return assumption of 7.25%, which change increased the UAAL by approximately \$168 million. In addition to the assumption change, the Board voted to recognize an additional 37.5% of past investment gains in the asset smoothing method used in the completion of the 2014 valuation report, which had the effect of reducing the UAAL by approximately \$192 million. An updated experience study is currently being completed. Any recommended assumption changes will be used in the June 30, 2016 valuation, which will be used to establish pension costs to be included in the 2018-2019 biennial budget.

Actuarial Valuation. By State law, the System's assets and liabilities are calculated annually by the System's actuaries. Each even year's valuation serves as the basis for the State's ADC in the biennium that begins two years from the date of the valuation. This report is delivered to the State in late October and contains an actuarial valuation of the plans administered by the System as of the end of the most recent fiscal year and sets out the ADC for the upcoming biennium. The report also includes, for each plan, a description of the actuarial assumptions and methods used, a brief summary of the principal plan provisions and a summary of member data. The actuarial reports for the fiscal year ending June 30, 2015 the "2015 Valuations" (the most recently completed actuarial report) are incorporated by reference herein and are available at http://www.mainepers.org/bonds.htm.

The actuarial valuation calculates the actuarial accrued liability for each of the defined benefit plans, which represents the present value of benefits the System will pay to its retired members and active members upon retirement, based on certain demographic and economic assumptions. Some examples of these assumptions include an expected rate of return on assets, age of retirement of active members, future salary increases for current employees and assumed mortality rates for retirees and beneficiaries. If the actual experience of a plan differs from these assumptions, the UAAL of the plan may increase or decrease to the extent of any such variance. This could have a resulting impact on the ADC, which may increase or decrease the amount of the State's contribution to the plans.

The actuarial valuation also compares the actuarial accrued liability with the actuarial value of assets and any excess of that liability over the assets forms the UAAL of the system. The actuarial

valuation will express the percentage that a plan is funded through a "funded ratio," which represents the actuarial value of assets of the plan divided by the actuarial accrued liability of such plan. The actuarial valuation will also state an actuarially determined contribution ("ADC"), which is a recommended amount that the State and other sponsoring employers contribute to the applicable plan. The ADC consists of two components: (1) normal cost, which represents the portion of the present value of retirement benefits that are allocable to active members' current year service, and (2) an amortized portion of the UAAL.

With respect to the expected rate of return of assets, the actual rate of return on investments depends on the performance of its investment portfolio. The value of the securities and other investments in the investment portfolio changes from one fiscal year to the next, which, in turn, causes increases or decreases in the funded ratio of each plan and in the UAAL. Currently, the assumed rate of return is 7.125%. For fiscal year 2015, the actuarial rate of return of the assets was 6.45% as compared to a market rate of return of 2.0%. Information about the System's Investment Program is available at www. mainepers.org/Investments/Investments.htm.

The 2015 Valuation includes an analysis of the impact of both higher and lower actual rates of return, as compared to the current assumed rate of return of 7.125%. If the Programs were to earn 8.125% annual returns, the State's contribution rate would decline from the projected rate in the 2015 Valuation of 16.06% and the unfunded actuarial liability would be paid in full by 2026 rather than 2028. If, however, the Programs were to earn 6.125% annual returns, the contribution rate would rise to about 24% of payroll in order to meet the Constitutional requirement. If the discount rate used was one percentage point lower or one percentage point higher that the current rate of 7.125%, the collective net pension liability of the State Employee and Teacher Plan, measured as of June 30, 2014 for fiscal year 2015, would be \$3.463 billion and \$738.7 million, respectively. Again, as noted above, the actual future circumstances will likely vary from those assumed in the 2015 Valuation and thereby result in potentially significantly different required contribution amounts.

The following table sets out the actual rate of investment return as compared to the actuarial assumed rate of return (taking into account the three-year smoothing method described below) for the calendar years 2015 through 1991, inclusive.

Calendar Year	Actual Rate of Investment Return	Actuarial Assumed Rate of Return*
2015	2.00%	7.125%
2014	16.70	7.125
2013	11.20	7.25
2012	12.86	7.25
2011	0.22	7.25
2010	12.20	7.75
2009	21.50	7.75
2008	-27.60	7.75
2007	9.10	7.75
2006	11.30	7.75
2005	7.70	8.00
2004	13.10	8.00
2003	25.60	8.00
2002	-10.30	8.00
2001	-5.00	8.00
2000	-3.80	8.00
1999	15.30	8.00
1998	15.30	8.00
1997	18.50	8.00
1996	13.50	8.00
1995	25.70	8.00
1994	-0.10	8.00
1993	13.90	8.00
1992	7.20	8.00
1991	23.90	8.50

<sup>\*</sup>Changes effective July 1 of stated year

In addition to the above-described assumptions, the actuarial valuations of the plans use the entry age normal ("EAN") method to calculate the actuarial value of assets and actuarial accrued liability. The System believes that the EAN method is a more accurate indicator of actuarial funding progress and it is now, in fact, the predominant method used by public retirement systems throughout the United States.

An additional actuarial method used in arriving at the actuarial valuation is so-called "smoothing," whereby the difference between the market value of assets and the actuarial value of assets is smoothed over a period of three years to offset the effects of volatility of market values in any single year. The following chart presents, for each program, the actuarial accrued liability, the actuarial value of assets, the unfunded actuarial liability, the funded ratio of the plan based on the actuarial value of assets, the market value of assets and the ratio of the actuarial value of assets over the market value of assets.

State & Te	achers						
Valuation date 6/30/YY	Actuarial Accrued Liability	Actuarial Assets	Unfunded Actuarial Liability	Funded Ratio (AVA)	Market Assets	Funded Ratio (MVA)	Actuarial Assets Over Market
2015	\$12,616,287,054	\$10,375,552,498	\$2,240,734,556	82.20%	\$10,242,097,022	81.20%	101.30%
2014	12,320,158,783	10,017,512,006	2,302,646,777	81.31	10,337,615,927	83.90	96.90
2013	11,830,649,882	9,177,749,627	2,652,900,255	77.58	9,091,347,964	76.85	101.00
2012	11,553,306,281	8,880,730,120	2,672,576,161	76.87	8,453,862,754	73.20	105.10
2011	11,281,665,186	8,736,885,121	2,544,780,065	77.44	8,677,947,874	76.90	100.70
2010	12,617,144,005	8,313,459,810	4,303,684,195	65.90	7,239,332,094	57.40	114.80
2009	12,321,219,332	8,325,951,236	3,995,268,096	67.60	6,620,849,642	53.70	125.80
2008	11,668,032,511	8,631,557,629	3,036,474,882	74.00	8,311,970,624	71.20	103.80
2007	11,157,770,138	8,245,520,019	2,912,250,119	73.90	8,668,381,195	77.70	95.10
2006	10,547,299,194	7,504,219,546	3,043,079,648	71.10	7,503,201,781	71.10	100.00
2005	9,999,250,038	6,964,597,457	3,034,652,581	69.70	6,997,802,832	70.00	99.50
2004	9,442,389,399	6,452,570,244	2,989,819,155	68.30	6,280,951,942	66.50	102.70
2003	9,442,389,399	6,452,570,244	2,989,819,155	68.30	6,280,951,942	66.50	102.70

Judicial							
Valuation date 6/30/YY	Actuarial Accrued Liability	Actuarial Assets	Unfunded Actuarial Liability	Funded Ratio (AVA)	Market Assets	Funded Ratio (MVA)	Actuarial Assets Over Market
2015	\$58,911,617	\$57,074,951	\$1,836,666	96.90%	\$56,340,825	95.60%	101.30%
2014	54,560,642	55,419,017	-858,375	101.57	57,189,900	104.80	96.90
2013	52,374,785	51,055,251	1,319,534	97.50	50,574,604	96.60	101.00
2012	46,340,678	49,735,004	-3,394,326	107.32	47,344,407	102.20	105.10
2011	47,868,297	49,324,784	-1,456,487	103.00	48,992,049	102.40	100.70
2010	53,149,699	47,677,635	5,472,064	89.70	41,517,520	78.10	114.80
2009	50,543,320	48,478,344	2,064,976	95.90	38,550,289	76.30	125.80
2008	47,634,452	50,418,942	-2,784,490	105.80	48,552,160	101.90	103.80
2007	46,842,351	48,225,053	-1,382,702	103.00	50,698,214	108.20	95.10
2006	43,102,409	44,350,649	-1,248,240	102.90	44,344,633	102.90	100.00
2005	41,804,673	41,842,216	-37,543	100.10	42,041,709	100.60	99.50
2004	36,388,731	39,210,995	-2,822,264	107.80	38,168,105	104.90	102.70
2003	41,931,130	41,842,216	88,914	99.80	42,041,709	100.30	99.50

Valuation date	Actuarial Accrued	Actuarial	Unfunded Actuarial	Funded Ratio	Market	Funded Ratio	Actuarial Assets Over
6/30/YY	Liability	Assets	Liability	(AVA)	Assets	(MVA)	Market
2015	\$7,558,293	\$11,219,880	\$-3,661,587	148.40%	\$11,075,564	146.50%	101.30%
2014	7,505,193	10,775,701	-3,270,508	143.31	11,120,032	148.20	96.90
2013	6,872,614	9,771,955	-2,899,341	142.20	9,679,959	140.90	101.00
2012	6,243,939	9,322,419	-3,078,780	149.31	8,874,321	142.10	105.10
2011	5,725,193	9,040,180	-3,314,987	157.90	8,979,197	156.80	100.70
2010	6,073,364	8,634,635	-2,561,271	142.20	7,519,010	123.80	114.80
2009	5,499,809	8,717,885	-3,218,076	158.50	6,932,518	126.10	125.80
2008	5,605,005	9,099,133	-3,494,128	162.30	8,762,234	156.30	103.80
2007	5,095,638	8,721,571	-3,625,933	171.20	9,168,846	179.90	95.10
2006	7,944,468	7,944,468	0	100.00	7,943,390	100.00	100.00
2005	7,406,475	7,406,475	0	100.00	7,441,788	100.50	99.50
2004	6,827,478	6,827,478	0	100.00	6,645,888	97.30	102.70
2003	7,406,475	7,406,475	0	100.00	7,441,788	100.50	99.50
2002	6,246,247	6,246,247	0	100.00	5,411,908	86.60	115.40

ALL STAT	E PLANS						
Valuation date 6/30/YY	Actuarial Accrued Liability	Actuarial Assets	Unfunded Actuarial Liability	Funded Ratio (AVA)	Market Assets	Funded Ratio (MVA)	Actuarial Assets Over Market
2015	\$12,682,756,964	\$10,443,847,329	\$2,238,909,635	82.35%	\$10,309,513,411	81.30%	101.30%
2014	12,382,224,618	10,083,706,724	2,298,517,894	81.40	10,405,925,859	84.00	96.90
2013	11,889,897,281	9,238,576,833	2,651,320,448	77.70	9,151,602,527	77.00	101.00
2012	11,605,890,598	8,939,787,543	2,666,103,055	77.00	8,510,081,482	73.30	105.10
2011	11,335,258,676	8,795,250,085	2,540,008,591	77.60	8,735,919,120	77.10	100.70
2010	12,676,367,069	8,369,772,080	4,306,594,989	66.00	7,288,368,624	57.50	114.80
2009	12,377,262,461	8,383,147,465	3,994,114,996	67.70	6,666,332,449	53.90	125.80
2008	11,721,271,967	8,691,075,704	3,030,196,263	74.10	8,369,285,018	71.40	103.80
2007	11,209,708,127	8,302,466,643	2,907,241,484	74.10	8,728,248,255	77.90	95.10
2006	10,598,346,071	7,556,514,663	3,041,831,408	71.30	7,555,489,804	71.30	100.00
2005	10,048,461,186	7,013,846,148	3,034,615,038	69.80	7,047,286,328	70.10	99.50
2004	9,485,605,608	6,498,608,717	2,986,996,891	68.50	6,325,765,935	66.70	102.70
2003	9,491,727,004	6,501,818,935	2,989,908,069	68.50	6,330,435,439	66.70	102.70
2002	8,511,834,626	5,920,475,637	2,591,358,989	69.60	5,129,650,969	60.30	115.40

For further information regarding the actuarial method and significant assumptions used to determine the ADC, see Note 6 to the System's Comprehensive Annual Financial Report for the year ended June 30, 2015, which is available at www.mainepers.org/Publications/Publications.htm, and also "Actuarial Assumption Changes" above. The estimated market value of All State Plans as of April 30, 2016 was \$9,937,386,878.

Legislative Changes. The Legislature has in the past adopted laws that have had the effect of both increasing and decreasing future retirement benefits payable under one or more of the State Plans. Any increases in retirement benefits have the effect of increasing the actuarial accrued liability of the plan, which also has the effect of increasing the ADC with respect to the State Plans. Any decreases in benefits have the effect of limiting the future growth of the actuarial accrued liability of the plan, which also has the effect of limiting the growth of the ADC for the State for the plan in future years.

In June 2011, the 125<sup>th</sup> Legislature passed 2011 Chapter 380, the biennial budget for fiscal years 2012 and 2013. Part U of the budget established a working group to develop an implementation plan designed to close the current State Employee and Teacher Retirement Program and replace it with a retirement benefit plan that is supplemental to Social Security. The new plan would apply to all state employees and teachers first hired after June 30, 2015. In March, 2012, the Working Group issued its report entitled "New Pension Plan Design and Implementation Plan" which is available at www.mainepers.org. The Legislature considered the report and enacted additional legislation that required MainePERS to submit, no later than January 15, 2013, proposed legislation to implement the new plan as described in the report. The proposed legislation and accompanying documents, submitted MainePERS on January 15, 2013. can be found http://www.mainepers.org/Pensions/NPPI%20Package%2001172013.pdf. On May 6. 2013. MainePERS submitted a report for plan implementation to supplement the legislation submitted on 2013. The report be found http://www.mainepers.org/Pensions/NPP%20Report%20Final%2005072013.pdf. This new plan was considered by the 127<sup>th</sup> Legislature in the form of L.D. 1032, which was not enacted into law.

Pursuant to other provisions of 2011 Chapter 380, several changes were made to the State Plans. The changes include: changes to the retiree cost-of-living provisions, including a three-year freeze on cost-of-living adjustments, a reduction in the cost-of-living cap from 4% to 3%, and the establishment of a \$20,000 limit on the amount of benefit subject to the cost-of-living adjustment; an increase in the normal retirement age from age 62 to age 65 for non-vested members of the regular plan component of

the State Employee and Teacher Retirement Program (the non-special plan tiers); and a change that ties eligibility for subsidized health insurance coverage (health insurance benefits are funded directly by the State) to normal retirement age.

Group Life Insurance Program. MainePERS also administers a group life insurance program which is available to eligible participants. As of June 30, 2015, the program had an unfunded actuarial accrued liability (UAAL) of \$98.9 million. The actuarially determined contribution for fiscal year 2015 was \$8.9 million and the annual contribution paid was \$8.25 million, representing 92.7% of the actuarially determined contribution. As the result of a group life insurance premium study in 2012, the actuary recommended an increase in premiums to be more consistent with actual and projected program costs. The Board of Trustees adopted increased rates, which were implemented beginning in fiscal year 2014. Differences between the actuarially determined contribution and the actual premium may also be the result of the differences between projected and actual coverage amounts for the year. An updated group life insurance premium study is currently being completed. Any recommended changes to premium levels will apply commencing in the 2018-2019 biennial budget.

**Litigation.** The System is involved in a small number of administrative appeals brought by members whose requests have been denied by the System. Most often, those cases are appeals from adverse decisions in connection with applications for disability retirement benefits. Less often, there are administrative appeals involving or relating to group life insurance matters or retirement eligibility matters. In each case, the relief requested by appellants is to have the System's determination in their case reversed and the sought-after benefit granted. The System has been sued in federal court by a member whose application for disability benefits was denied. In *Sandra Bastille v. Maine Public Employees Retirement System*, the plaintiff claims that in denying her application, the System and her employer violated the Family Medical Leave Act and Fair Labor Standards Act, breached a contract with her, and were unjustly enriched. The plaintiff seeks unspecified damages and legal fees. Both defendants have moved to dismiss the complaint.

#### **Post-Employment Health Care Benefits**

GASB has promulgated its Statement 45 ("GASB 45") which requires the State, for fiscal years beginning on and after July 1, 2007, to account for retiree health care benefits and other postemployment benefits in a manner similar to that required for pension benefits. GASB 45 does not require that such benefits be funded in advance. If the State continues to pay such benefits as they come due, however, it is expected that annual cost and liability accruals will increase due to GASB 45.

The State funds post-employment health care benefits for most retired State employees and legislators and a portion of the health insurance premiums for retired teachers. The State pays 100 percent of post-employment health insurance premiums for eligible retirees who were first employed on or before July 1, 1991. A pro rata portion, ranging from zero percent for eligible retirees with less than five years participation to 100 percent for eligible retirees with ten or more years of participation, is paid for eligible retirees first employed after July 1, 1991. Retirees who are not eligible for Medicare retain coverage in the same group health plan as active employees. An eligible retiree must pay for Medicare Part B coverage to be eligible to participate in the State-funded companion plan. Coverage for retirees who are not eligible for Medicare includes basic hospitalization, supplemental major medical and prescription drugs, and costs for treatment of mental health, alcoholism, and substance abuse. The State contribution to the health insurance premiums for retired teachers is currently 45 percent. County and municipal law enforcement officers and municipal firefighters began coverage in fiscal year 2008 with the State contributing 45 percent of the retiree-only premium of their respective plans.

Title 5 MRSA §286-B authorizes an Irrevocable Trust Fund for Other Post-employment Benefits to meet the State's unfunded liability obligations for retiree health benefits for eligible participants in the

State Employee Plan who are the beneficiaries of the irrevocable trust fund. Annually, beginning with the fiscal year starting July 1, 2007, the Legislature shall appropriate funds to meet the State's obligations under any group health plan, policy or contract purchased by the State Employee Health Commission. Unfunded liabilities may not be created except those resulting from experience losses. Unfunded liability resulting from experience losses must be retired over a period not to exceed 10 years. The unfunded liability for retiree health benefits for eligible participants must be retired in 30 years or less from July 1, 2007. Public Law 2007 Chapter 240 amended Title 5 MRSA Chapter 421 by establishing the Irrevocable Trust for Other Post-employment Benefits. The Maine Public Employees Retirement System holds and invests long-term funds in the irrevocable trust fund. Its fiduciary responsibilities include setting investment policy in order to fund the plan in accordance with a projected disbursement schedule that does not begin before the year 2027. Public Law 2011, Chapter 380, Pt. Y §2 established separate Irrevocable Trust Funds for Other Post-employment Benefits to meet the State's unfunded liability obligations for retiree health benefits for eligible participants in the Teachers Plan and the First Responders Plan who are the beneficiaries of their irrevocable trust funds. Annually, beginning with the fiscal year starting July 1, 2011 for eligible first responders and July 1, 2015 (as amended by Public Law 2013, Chapter 368 Pt. H §2) for eligible teachers, the Legislature shall appropriate funds to meet the State's obligations to retire the unfunded liability in 30 years or less from July 1, 2007.

Contribution requirements are set forth in State law. The annual other post-employment benefit ("OPEB") cost (expense) for each plan is calculated based on the annual required contribution of the employer (ARC), an amount actuarially determined in accordance with the parameters of GASB Statement 45. The ARC represents a level of funding that, if paid on an ongoing basis, is projected to cover normal cost each year and to amortize any unfunded actuarial liabilities (or funding excess) over a period not to exceed thirty years. The State's annual OPEB cost for fiscal year 2015 and the related information for each plan are as follows:

(Expressed in Thousands)

						First
	State	Employees	T	eachers	Res	ponders
Annual required contribution	\$	84,000	\$	46,000	\$	1,976
Interest on net OPEB obligation		8,000		8,000		226
Adjustment to annual required contribution		(17,000)		(16,000)		(420)
Annual OPEB cost		75,000		38,000		1,782
Contributions made		67,000		26,000		756
Increase (decrease) in net healthcare obligation		8,000		12,000		1,026
Net healthcare obligation beginning of year		140,000		199,000		5,662
Net healthcare obligation end of year	\$	148,000	\$	211,000	\$	6,688

As of June 30, 2015, there were 11,056 retired eligible State employees, 9,933 retired teachers, and 87 retired first responders. In fiscal year 2015, the State made contributions for other post-employment healthcare benefits of \$67 million for retired employees, \$26 million for retired teachers and \$756 thousand for first responders. The actuarial determined budgeted amounts for fiscal years 2016 and 2017 are \$56 million and \$60 million, for the state employee plan and \$32 million and \$37 million, respectively, for the teacher plan.

The funded status of the plans as of June 30, 2015 was as follows:

		(a)	(b)	(b-a)	(a/b)	(c)	(b-a)/c)
Plan	Actuarial Valuation Date	Actuarial Value of Assets	Actuarial Accrued Liability (AAL)	Unfunded AAL (UAAL)	Funded Ratio	Annual Covered Payroll	UAAL (as a percentage of covered payroll)
	June 30, 2014	167	1,224	1,057	13.64%	543	194.66%
State Employees	June 30, 2013	150	1,166	1,016	12.86%	518	196.14%
(in millions)	June 30, 2012	136	1,316	1,180	10.33%	502	235.06%
Teachers	June 30, 2014	0	684	684	0.00%	1,106	61.84%
(in millions)	June 30, 2013	0	685	685	0.00%	1,194	57.37%
	June 30, 2012	0	665	665	0.00%	1,156	57.53%
	June 30, 2014	0	24,055	24,055	0.00%	54,967	43.76%
First Responders	June 30, 2013	0	22,369	22,369	0.00%	53,366	41.92%
(in thousands)	June 30, 2012	0	23,442	23,442	0.00%	43,510	53.88%

Actuarial valuations involve estimates of the value of reported amounts and assumptions about the probability of events far into the future, and that actuarially determined amounts are subject to continual revision as actual results are compared to past expectations and new estimates are made about the future. The required schedules of funding progress presented as required supplementary information in the State's audited financial statements (see Appendix B herein) present multiyear trend information about whether the actuarial value of plan assets is increasing or decreasing over time relative to the actuarial accrued liability for benefits.

## **Employee Relations**

As of September 30, 2015, the State had approximately 11,211 Executive Branch employees.

The State Employees Labor Relations Act allows State employees in the Executive Branch to engage in collective bargaining. As of September 30, 2015, approximately 11,211 employees were covered by the law. There are seven bargaining units within the Executive Branch. The Maine State Employees Association (MSEA-SEIU) is the bargaining agent for four bargaining units which include approximately 7,627 employees. The American Federation of State, County, and Municipal Employees (AFSCME) represents the employees in State institutions; the Maine State Law Enforcement Association (MSLEA) represents those in law enforcement activities excluding State Police; and the Maine State Troopers Association (MSTA) represents the State Police. The Commissioner of Administrative and Financial Services, acting through the Office of Employee Relations within the Bureau of Human Resources, is the Governor's designee for collective bargaining and is responsible for the negotiations and all other employee relations functions. In July 2015, AFSCME ratified a two year agreement that includes a 1% general salary increase on September 1, 2015 and July 1, 2016. In addition, this agreement authorizes a wage adjustment of \$2.00 to the base salary for employees in the Department of Corrections after the general salary increase as set forth and funded in Part DDDD of the 2016-2017 biennial budget, 2015 Chapter 267. Also in July 2015, MSLEA and the MSTA ratified two year agreements which include both a 3% general salary increases on September 1, 2015 and July 1, 2016, and allow an employee represented by these two bargaining agents to progress up to two merit steps in salary in fiscal year 2016 only. On September 29, 2015, the Administrative Services, Professional and Technical Services, and Supervisory Services bargaining agreements under MSEA-SEIU ratified. They provide for 1% general salary increases on October 1, 2015 and July 1, 2016. The legislature approved funding for all these negotiated salary increases on July 16, 2015. Negotiations with MSEA-SEIU's Operations, Maintenance and Support Services (OMS) bargaining unit continue, as the tentative agreement for this unit did not ratify. The agreements that were ratified by September 30, 2015 were funded in Public Laws of Maine, chapter 376 ("2015 Chapter 376"), enacted by the Legislature on July 17, 2015, which includes language that authorizes similar and equitable treatment for those employees not covered by this agreement, to allow the provisions to across the Executive Branch. The increases are funded through a transfer of balances of salaries from personal services that lapse at the end of each fiscal year to the General Fund salary plan program. On May 3, 2016, the Governor signed Public Laws of Maine, chapter 512 ("2015 Chapter 512") to implement and fund the remaining agreement, that previously was not ratified by the September 30, 2015 deadline provided in 2015 Chapter 376 for MSEA-SEIU's Operations, Maintenance and Support Services (OMS) bargaining unit, expected to be ratified on May 31, 2016.

Collective bargaining has also been extended to employees of the Judicial Department, Legislative Branch, the University of Maine System, the Maine Community College System, the Maine Maritime Academy, and to employees of counties, municipalities and special districts, including public school teachers. The Judicial Department has reached an agreement, that includes a 1% cost of living adjustment in September of calendar year 2015 and July of calendar year 2016. The agreement also allows the addition of a top merit step as a one-time adjustment in fiscal year 2016. This agreement was funded in Public Laws of Maine, chapter 333 ("2015 Chapter 333"), enacted by the Legislature on June 30, 2015, which includes language that authorizes similar and equitable treatment for those employees not covered by this agreement, to allow the provisions to across the Judicial Branch. The increases are funded through a transfer of balances of salaries from personal services that lapse at the end of each fiscal year to the General Fund salary plan program. On April 7, 2016, the Governor signed Public Laws of Maine, chapter 439 ("2015 Chapter 439") that provided funding for the increase in hours form a 37.5-hour workweek to a 40-hour workweek for the administrative bargaining unit, remaining employees in the professional and supervisory bargaining units and confidential non-management employees in the Judicial Branch.

### **Interfund Transactions**

Due to Other Funds are amounts owed by one State fund to another for goods sold or services rendered. Due from Other Funds are amounts to be received from one State fund by another for goods sold or services rendered. The following is a summary of amounts due from other funds and due to other funds as of June 30, 2015:

#### **Interfund Receivables**

(Expressed in Thousands)

Dua	t a	Othar	Funde

	Due to Other Funds									
Due from Other Funds		General	H	lighway	F	ederal	S	Other Special evenue	Gov	Other ernmental
General	\$	-	\$	-	\$	1,467	\$	-	\$	-
Highw ay		10		2		12,859		1		-
Federal		36		1		82		5		-
Other Special Revenue		9,777		181		401		425		1,324
Other Governmental		-		-		-		-		-
Employment Security		-		-		106		-		-
Non-Major Enterprise		17		22		2		1		-
Internal Service		14,641		4,529		4,934		6,524		-
Fiduciary		28,265		-		-		-		-
Total	\$	52,746	\$	4,735	\$	19,851	\$	6,956	\$	1,324
	Em	ployment	No	on-Major	Iı	nternal				
Due from Other Funds	s	ecurity	En	iterprise	S	ervice	Fi	duciary		Total
General	\$	-	\$	10,054	\$	5,075	\$	3,837	\$	20,433
Highw ay		-		-		5		-		12,877
Federal		-		-		-		-		124
Other Special Revenue		-		5,811		97		-		18,016
Other Governmental		-		-		-		-		-
Employment Security		-		-		-		-		106
Non-Major Enterprise		-		1		-		-		43
Internal Service		-		475		2,379		21		33,503
Fiduciary		-		-		-		-		28,265
Total	\$		\$	16,341	\$	7,556	\$	3,858	\$	113,367

Advances to or from other funds are for long-term loans made by one fund to another. Advances from the General Fund are for inventory of the Postal, Printing and Supply Fund. The following is a summary of interfund advances as of June 30, 2015:

### Schedule of Advances to or from Other Funds June 30, 2015

(Dollars in Thousands)

Fund Type	<u>Working Capital</u> <u>Receivable</u>	Working Capital Payable
General Other Special Revenue Internal Service	\$ 111 	\$ - - 111
Total All Funds	<u>\$ 111</u>	<u>\$ 111</u>

#### REVENUES OF THE STATE

#### General

In order to fund its programs and services, the State collects a variety of taxes and receives revenues from other non-tax sources, including the federal government and various fees, fines, reimbursements, interest earnings and transfers from non-budgetary sources. For additional information concerning revenues of the State, see Exhibits B and C.

The following table for fiscal year 2015, reflects the updated budgeted revenue re-projections after the December 2010 Revenue Forecasting Committee Meeting and the May 2015 Revenue Forecasting Committee Meeting and the budget through the 126<sup>th</sup> second regular session. The table for 2016 reflects the updated budgeted revenue reprojections after the December 2012 Revenue Forecasting Committee Meeting, the budget through the 127<sup>th</sup> first regular session, and the updated budgeted revenue reprojections after the March 2016 Revenue Forecasting Committee Meeting. The table for 2017 reflects the updated budgeted revenue reprojections after the December 2012 Revenue Forecasting Committee Meeting, the budget through the 127<sup>th</sup> first regular session, and the updated budgeted revenue reprojections after the March 2016 Revenue Forecasting Committee. See "State Budgets" above.

CATEGORY	Fiscal year 2015 baseline budget December 2010 RFC	Fiscal year 2015 budget through the 126 <sup>th</sup> 2 <sup>nd</sup> Regular Session	Fiscal year 2015 as Revised by the May 2015 RFC
Sales and Use Tax	\$1,070,820,228	\$1,187,737,653	\$1,194,004,518
Service Provider Tax	66,947,869	50,303,776	50,303,776
Individual Income Tax	1,754,681,000	1,455,836,200	1,500,252,088
Corporate Income Tax	267,054,252	177,651,225	167,655,640
Cigarette and Tobacco Tax	136,200,611	133,590,000	134,890,000
Insurance Companies Tax	76,015,000	80,715,000	82,250,000
Estate Tax	56,950,563	26,957,040	35,377,288
Fines, Forfeits and Penalties	30,772,049	23,421,666	22,665,758
Income from Investments	205,585	93,858	519,546
Transfer from Lottery Commission	52,034,250	57,350,462	53,800,000
Transfer for Tax Relief Programs	(115,281,994)	(58,183,362)	(59,183,362)
Transfer to Municipal Revenue Sharing	(160,928,111)	(61,066,238)	(59,183,362
Other Taxes and Fees	140,272,961	132,978,084	134,347,436
Other Revenues	42,850,998	39,939,411	45,846,694
<b>Total Undedicated Revenues</b>	<u>\$3,418,595,261</u>	<u>\$3,247,324,775</u>	<u>\$3,298,922,590</u>

CATEGORY	Fiscal year 2016 baseline budget December 2012 RFC	Fiscal year 2016 budget through the 127 <sup>th</sup> 1 <sup>st</sup> Regular Session	Fiscal year 2016 as Revised by the March 2016 RFC
Sales and Use Tax	\$1,136,763,189	\$1,252,140,713	\$1,260,137,966
Service Provider Tax	60,487,623	59,073,214	55,073,214
Individual Income Tax	1,507,450,000	1,486,487,128	1,561,486,595
Corporate Income Tax	209,574,314	150,084,270	142,584,603
Cigarette and Tobacco Tax	131,374,000	133,441,000	136,641,000
Insurance Companies Tax	80,715,000	82,700,000	82,700,000
Estate Tax	25,456,198	30,675,326	26,598,740
Fines, Forfeits and Penalties	24,397,754	22,614,508	22,411,725
Income from Investments	216,840	439,232	1,076,328
Transfer from Lottery Commission	54,400,000	54,900,000	54,900,000
Transfer for Tax Relief Programs	(126,935,063)	(66,771,938)	(66,771,938)
Transfer to Municipal Revenue Sharing	(148,884,039)	(63,974,827)	(67,647,163)
Other Taxes and Fees	129,215,875	138,168,428	140,329,152
Other Revenues	34,859,576	31,329,748	23,840,435
<b>Total Undedicated Revenues</b>	<u>\$3,119,091,267</u>	<u>\$3,311,306,802</u>	<u>\$3,375,360,657</u>

CATEGORY	Fiscal year 2017 baseline budget December 2012 RFC	Fiscal year 2017 budget through the 127 <sup>th</sup> 1st Regular Session	Fiscal year 2017 as Revised by the March 2016 RFC
Sales and Use Tax	\$1,187,937,856	\$1,321,358,655	\$1,321,353,711
Service Provider Tax	62,604,690	66,149,448	66,149,448
Individual Income Tax	1,574,810,000	1,461,195,075	1,480,195,176
Corporate Income Tax	201,191,341	165,649,158	156,100,471
Cigarette and Tobacco Tax	129,198,000	132,079,000	135,279,000
Insurance Companies Tax	80,715,000	82,700,000	82,700,000
Estate Tax	27,246,584	19,170,709	18,378,323
Fines, Forfeits and Penalties	24,397,754	22,605,058	22,527,275
Income from Investments	260,770	863,111	1,744,002
Transfer from Lottery Commission	55,400,000	54,900,000	54,900,000
Transfer for Tax Relief Programs	(132,256,656)	(68,948,340)	(65,948,340)
Transfer to Municipal Revenue Sharing	(154,515,089)	(61,577,367)	(64,820,722)
Other Taxes and Fees	130,223,024	137,514,725	140,091,830
Other Revenues	35,331,496	33,538,681	27,809,526
<b>Total Undedicated Revenues</b>	<u>\$3,222,544,770</u>	<u>\$3,367,197,913</u>	<u>\$3,376,459,700</u>

#### **Certain State Taxes**

**Individual Income Tax.** The State assesses individual income taxes at progressive rates from 5.8% to 7.15% (for tax years beginning on or after January 1, 2016), based on classifications or brackets of taxable income, depending upon filing status and after specified deductions and exemptions. Taxable income of resident individuals is derived from federal adjusted gross income. The dollar amounts of the tax rate tables are indexed for inflation. For tax year 2016, the maximum rate applies to Maine taxable income of \$75,000 or greater for married persons filing joint returns

(\$37,500 for single individuals and married persons filing separate returns and \$56,250 for individuals filing as heads of households). A resident individual is allowed \$4,050 (same as federal) for each exemption to which the individual is entitled for the tax year for federal income tax purposes. For resident taxpayers not itemizing deductions, the standard deduction is \$11,600 in tax year 2016 (indexed for inflation) for single filers, \$23,200 for joint filers and \$17,400 for head of household filers. Nonresident Maine taxpayers are taxed in a similar fashion, but they are allowed a credit for their non-Maine sourced income.

**Sales and Use Taxes.** A sales tax is imposed on the value of all tangible personal property and taxable services sold at retail in the State. The rate of tax is 8% on the value of liquor sold in licensed establishments, 9% on the value of rental of living quarters in any hotel, rooming house, tourist or trailer camp, 10% on the value of rental for a period of less than one year of an automobile, 8% on the value of prepared food, and 5.5% on the value of all other tangible personal property and taxable services. The 9% rate on rental of living quarters was increased from 8% effective January 1, 2016. A use tax is imposed at the rates provided for sales taxes, on the storage, use or other consumption in the State of tangible personal property or a service, the sale of which would be subject to sales tax.

No sales or use tax is imposed on sales, storage or use of certain tangible personal property. Some of the major exemptions are grocery staples (which do not include liquor, and prepared food); prescription medicines; certain products used in agricultural and aqua cultural production; certain motor fuels; coal, oil, wood and all other fuels, except electricity, when bought for cooking and heating in residential units; the first 750 kilowatt hours of residential electricity per month; fuel oil or coal, the by-products from the burning of which become an ingredient or component part of tangible personal property for later sale; packaging materials; certain periodicals; sales to incorporated hospitals, licensed and incorporated non-profit nursing homes, licensed and incorporated non-profit boarding care facilities, medical research facilities, schools, regularly organized churches and similar institutions; water pollution and air pollution control facilities certified by the State Commissioner of Environmental Protection; and ninety-five percent (95%) of the sale price of all fuel and electricity purchased for use at a manufacturing facility.

**Corporate Income Tax.** An income tax is imposed upon the Maine net income of taxable corporations at progressive rates from 3.5% on Maine net income not over \$25,000 to 8.93% on Maine net income in excess of \$250,000. The tax computed using Maine net income is then apportioned to Maine. Maine net income is derived from taxable income of the taxpayer under the laws of the United States, adjusted by certain modifications, including additions for certain tax deductions, certain net operating losses and certain depreciation deductions, and subtractions for income exempt by law from taxation by the State, certain apportionable dividend income and certain net operating losses.

Certain Motor Fuel Taxes. An excise tax is imposed at the rate of \$0.300 per gallon on internal combustion engine fuel (gasoline) sold or used within the State. An excise tax is imposed on all suppliers of special fuel sold and on all users of special fuel used in the State at the rate of \$0.312 per gallon of distillate. Low-energy fuel such as liquefied natural gas, propane, methane and butane is taxed at a rate based on the energy content of each fuel as compared to gasoline. Special fuels include all combustible gases and liquids used in an internal combustion engine, except fuel subject to the gasoline tax. Indexing of motor fuel excise tax rates was repealed effective July 1, 2013.

**Estate Tax.** 2015 Chapter 267 reformed the estate tax with respect to decedents dying after December 31, 2015. The exclusion amount increases from \$2,000,000 to \$5,450,000 (the federal exemption amount which is indexed for inflation). A progressive rate structure applies: 8% on estate value of more than \$5,450,000 but less than or equal to \$8,450,000; 10% on estate value of more than \$8,450,000 but less than or equal to \$11,450,000; 12% on estate value of more than \$11,450,000.

Pursuant to the Constitution of the State, all revenues derived from fees, excises and license taxes relating to registration, operation and use of vehicles on public highways, and to fuels used for propulsion of such vehicles shall be expended solely for the cost of administration, state enforcement of traffic laws, statutory refunds and adjustments, and the cost of construction, reconstruction, maintenance and repair of public highways and bridges and for the payment of interest and principal on bonds issued for, and the payment of obligations incurred in, the construction and reconstruction of highways and bridges. Such funds may not be diverted for any other purpose.

#### **Tobacco Master Settlement Agreement**

The State entered into the tobacco master settlement agreement (the "Settlement Agreement") on November 23, 1998 with certain tobacco manufacturers to settle a suit the State brought against those tobacco manufacturers. The State is one of forty-six states and five U.S. territories (the "Settling States") that executed the Settlement Agreement with the manufacturers. The lawsuit included a variety of claims, including claims to recover smoking related Medicaid costs (the "Claims"). Pursuant to the Settlement Agreement, the manufacturers who have joined the Settlement Agreement ("Participating Manufacturers") have agreed to make certain annual payments that are allocated among all the Settling States.

Certain initial and annual payments by the Participating Manufacturers that were allocated to the State pursuant to the Settlement Agreement commenced December 1999. The initial payments ended in 2003 and the annual payments are expected to continue in perpetuity.

The State expects to expend the annual payments received from the Participating Manufacturers for smoking prevention, cessation and control activities, prenatal and young children's care, child care for children up to 15 years of age, health care for children and adults, prescription drugs for adults who are elderly or disabled, dental and oral health care to low-income persons who lack adequate dental coverage, substance abuse prevention and treatment and comprehensive school health programs, pursuant to 22 MRSA §1511(6).

In addition, certain payments (the "Strategic Contribution Payments") to be made by the Participating Manufacturers and allocated among certain Settling States in recognition of strategic contributions made by specific Settling States, including Maine, to the negotiation of the Settlement Agreement were established pursuant to the Settlement Agreement. The Strategic Contribution Payments began in 2008 and will be made annually ending in 2017.

Annual payments received by the State pursuant to the Settlement Agreement have ranged from approximately \$63,000,000 in fiscal year 2000 to approximately \$45,000,000 in fiscal year 2006. The State received \$51,789,594.63 in fiscal year 2016 pursuant to the Settlement Agreement.

Pursuant to the Settlement Agreement, Participating Manufacturers may dispute annual payment amounts. Participating Manufacturers have disputed certain amounts of each year's payment since 2003. The predominant dispute, though not the only dispute, is that certain Participating Manufacturers have claimed that they are entitled to a downward adjustment in the amount they owe because of loss of market share to non-participating manufacturers. If the Participating Manufacturers prevail on this claim against the State, the amount the State is entitled to for each disputed year would decrease. The State is involved in arbitration, pursuant to the Settlement Agreement, to obtain a determination that it diligently enforced its "qualifying statute," in keeping with the terms of the Settlement Agreement, and that accordingly Maine is entitled to the full amount of its annual payment without a reduction for the market share loss to non-participating manufacturers. Other Settling States are involved in similar arbitration proceedings seeking a determination of the amount to which they are entitled for previous years' tobacco settlement payments to their states.

Maine prevailed in the arbitration proceeding that determined it had diligently enforced its qualifying statute as the issue related to Maine's 2003 payment. As a result of that favorable decision, the State determined that it was entitled to an additional payment of \$5,569,152.87, which amount was paid to the State in April 2014. The State has received its 2014 payment, which may have included additional funds as a result of a miscalculation by the Independent Auditor, PwC. PwC is continuing to modify its calculations, and the State's payment may be subject to subsequent adjustments.

#### **State Investment Pool**

As described above under the heading "Governmental Organization – Executive Branch – Treasurer of State," when there is money in the State Treasury that is not needed to meet current obligations, the Treasurer of State may, with the concurrence of the State Controller or the Commissioner of Administrative and Financial Services and with the consent of the Governor, invest those amounts in certain instruments authorized by State law. The Treasurer of State maintains the records of the investments of the State through the State investment pool. The average daily balance of the State investment pool was \$706,492,471.60 in fiscal year 2015. The balance of the State investment pool as of April 30, 2016 was approximately \$953,000,000.

Collateralized bank accounts, repurchase agreements and certificates of deposit collateralized by U.S. Treasuries and Agencies and direct holdings in U.S. Treasuries make up the cash pool portfolio. On April 30, 2016, the weighted average final maturity of the pool was 243 days.

#### **CERTAIN PUBLIC INSTRUMENTALITIES**

#### **Maine Governmental Facilities Authority**

The Maine Governmental Facilities Authority ("MGFA") is authorized to assist in financing the acquisition, construction, improvement, reconstruction or equipping of, or construction of an addition or additions to, structures designed for use as court facilities or state offices and the acquisition, construction, improvement, reconstruction or repair of equipment or other personal property, all of which are rented to agencies of the State. MGFA was created in 1987 and was known as the Maine Court Facilities Authority until 1997 when its name was changed and its purposes were broadened. No securities may be issued without the prior approval of the Legislature. Neither the full faith and credit nor the taxing power of the State or of any political subdivision of the State is pledged to the payment of the principal of, redemption premium, if any, or interest on MGFA's bonds. MGFA has no taxing power. As of March 31, 2016, the aggregate principal amount of MGFA's bonds outstanding was \$170,850,000. The State has agreed, subject to appropriation, to make rental payments to be applied to payment of MGFA's bonds. Debt service on MGFA's bonds for the State fiscal year ending June 30, 2016 is \$26,763,434.

#### **Finance Authority of Maine**

The Finance Authority of Maine ("FAME") was created in 1983 to undertake various economic development finance programs and to assume the responsibilities of several smaller state authorities. FAME is currently authorized to insure repayment of commercial loans and to require the State to fund its insurance obligations, from proceeds of bonds of the State or from other sources, provided that insurance obligations and bonds of the State issued to fund insurance obligations shall not exceed in the aggregate at any one time outstanding the principal amount of \$90,000,000 plus an additional \$4,000,000 with respect to loans for eligible veterans. As of March 31, 2016, amounts outstanding pursuant to these authorizations were \$85,185,000 and \$169,000 respectively. See "Fiscal Management - Constitutional Debt Limit" herein. Since the creation of FAME in 1983, the Treasurer of State has not

been asked to issue bonds of the State to pay off defaulted loans insured by FAME pursuant to these authorizations.

In 1990, FAME was authorized to provide certain student financial assistance services, including continuation of a student loan insurance program meeting certain federal requirements in order to secure loans to students attending institutions of higher education under the Federal Family Education Loan Program ("FFELP"). Pursuant to this authorization, FAME has entered into agreements with the United States Secretary of Education relating to federal programs of low-interest insured loans to students in institutions of higher education. The Constitution allows the Legislature to authorize the issuance of bonds in the amount of up to \$4,000,000 to secure funds for loans to Maine students attending institutions of higher education. As of March 31, 2016, the student loan insurance obligations of FAME under the FFELP program were \$456,008,000. See "Fiscal Management - Constitutional Debt Limit" herein. Since 1977, the Treasurer of State has not been asked to issue bonds of the State to pay off defaulted loans insured pursuant to the bond issuance authorization set forth in the Constitution.

FAME may also issue bonds and other obligations which shall not be a debt or liability of any municipality, the State or any political subdivision thereof. The statutes governing FAME include Capital Reserve Provisions. As of March 31, 2016, the aggregate principal amount outstanding of FAME's obligations undertaken pursuant to its Capital Reserve Provisions was \$10,320,000 for waste motor oil disposal site remediation projects, \$5,500,000 for major business expansion projects, and \$29,917,000 for other commercial projects.

The Maine Educational Loan Authority ("MELA") was established in 1988 to carry out programs making financial and other assistance available to students and their parents to finance costs of attendance at institutions of higher education. In October 2015, FAME merged with the MELA. FAME assumed all obligations and assets of MELA. Educational loans are made with the proceeds of tax exempt bonds. Bonds issued under this program do not constitute or create any debt or debts, liability or liabilities, on behalf of the State or of any political subdivision of the State, or a loan of the credit of the State or a pledge of the faith and credit of the State or of any political subdivision. As of March 31, 2016, the aggregate principal amount of MELA's bonds outstanding was \$107,815,000.

The State has not been asked to restore either FAME's or MELA's Capital Reserve since the inception of their Capital Reserve Provisions. See "Governmental Organization - Independent Authorities and Agencies" herein.

#### **Maine State Housing Authority**

The Maine State Housing Authority ("MSHA") was created in 1969 to undertake various programs related to housing. The bonds and other obligations of MSHA shall not be a debt of any municipality, the State or any political subdivision thereof and neither the State nor any municipality nor any political subdivision thereof shall be liable thereon. As of March 31, 2016, MSHA had \$1,280,620,000 of housing bonds outstanding which require a capital reserve. The statutes governing MSHA include Capital Reserve Provisions. The State has not been asked to restore MSHA's Capital Reserves since the inception of its Capital Reserve Provisions. See "Governmental Organization - Independent Authorities and Agencies" herein. MSHA also has \$38,425,000 of Maine Energy, Housing and Economic Recovery Bonds for a grand total of \$1,319,045,000 outstanding.

MHSA is also authorized to insure repayment of mortgage loans on Indian housing and to require the State to fund these insurance obligations, from proceeds of bonds of the State or from other sources, provided that insurance obligations shall not exceed in the aggregate at any one time outstanding the principal amount of \$1,000,000. As of March 31, 2016, MSHA's Indian housing

mortgage insurance obligations were approximately \$145,000. See "Fiscal Management – Constitutional Debt Limit" herein.

#### Maine Municipal Bond Bank

The Maine Municipal Bond Bank ("MMBB") was created in 1972 to lend money to counties, cities, towns, school administrative districts, community school districts, and quasi-municipal corporations to finance certain capital expenditures (the "Original Program"). Bonds and notes issued by the MMBB shall not be in any way a debt or liability of the State and shall not create any debt or debts, liability or liabilities, on behalf of the State or be or constitute a pledge of the full faith and credit of the State. As of March 31, 2016, the aggregate principal amount of the MMBB's bonds outstanding was \$928,315,000 of which (a) \$17,600,000 is attributable to loans to certain municipalities to assist in financing certain wastewater and drinking water treatment facilities pursuant to a revolving loan fund program, (b) \$98,560,000 is attributable to certain grant anticipation bonds payable solely from annual federal highway grants to the State, (c) \$172,370,000 is attributable to certain transportation revenue bonds payable solely from certain State revenues, (d) \$32,846,380 is for Qualified School Construction Bonds (e) \$201,000,000 is attributable to certain liquor revenue bonds payable solely from certain State revenues and (f) substantially all of the balance is attributable to the Original Program. The MMBB is expected to close its \$38,636,081 2016 Series A Bonds on May 26, 2016. Such bonds will be attributable to loans to certain municipalities. The statutes governing the MMBB include Capital Reserve Provisions. The State has not been asked to restore the MMBB's Capital Reserves since the inception of its Capital Reserve Provisions. See "Governmental Organization – Independent Authorities and Agencies" herein.

#### Maine Health and Higher Educational Facilities Authority

The Maine Health and Higher Educational Facilities Authority ("MHHEFA") was created in 1971 to provide the means to expand, enlarge and establish health care, hospital, nursing home and other related facilities and to assist institutions of higher education in the State to provide facilities and structures. Bonds and notes issued by MHHEFA do not constitute or create any debt or debts, liability or liabilities, on behalf of the State or any political subdivision thereof other than MHHEFA or a loan of credit of the State or a pledge of the faith and credit of the State or of any political subdivision other than MHHEFA. As of March 31, 2016, the aggregate principal amount of MHHEFA's bonds outstanding secured by the Capital Reserve was \$750,610,000. The statutes governing MHHEFA include a Capital Reserve Provision. The State has not been asked to restore MHHEFA's Capital Reserve since the inception of its Capital Reserve Provision. See "Governmental Organization - Independent Authorities and Agencies" herein.

#### **Loring Development Authority**

Loring Development Authority ("LDA") was established in 1993 to acquire and manage the former Loring Air Force Base in northern Maine. LDA may issue bonds that pledge the full faith and credit of the State, provided that such bonds are authorized by the Legislature and ratified by the electors in accordance with the Constitution of Maine, Article IX, Section 14. Otherwise, bonds of LDA are payable solely from the income, proceeds, revenues and funds of LDA ("Revenue Bonds") and do not constitute an indebtedness within the meaning of any constitutional or statutory debt limitation or restriction. The statutes governing LDA include a Capital Reserve Provision. See "Governmental Organization - Independent Authorities and Agencies" herein. As of March 31, 2016, the aggregate principal amount of outstanding LDA Revenue Bonds was \$612,604.73; these bonds are not a debt of the State and the State is not liable for debt service owed on these bonds.

#### **University of Maine System**

The University of Maine System (the "University System") includes the University of Maine, established in 1865, and all other public institutions of higher education in Maine, except the Maine Maritime Academy and the seven colleges of the Maine Community College System. Money borrowed by the University System and evidences of indebtedness issued by the University System do not constitute any debt or liability of the State or of any municipality or political subdivision of the State, but shall be payable solely from the revenues of the University System or any project for which they are issued. As of March 31, 2016, the aggregate principal amount of the University System's bonds outstanding was \$147,845,000.

#### **Maine Turnpike Authority**

The Maine Turnpike Authority ("MTA") was created in 1941 and has constructed and operates and maintains a turnpike approximately 109 miles long between Kittery and Augusta. Bonds issued by MTA shall not be deemed to be a debt of the State, but such bonds shall be payable exclusively from tolls. The bonds shall not directly or indirectly or contingently obligate the State to levy or pledge any form of taxation whatever therefor or to make any appropriation for the payment thereof. As of March 31, 2016, the aggregate principal amount of MTA's bonds outstanding was \$404,155,000.

#### **Maine Public Utility Financing Bank**

The Maine Public Utility Financing Bank ("MPUFB") was created in 1981 to lend money to public utilities in the State. Bonds and notes issued by MPUFB do not constitute a debt or liability of the State or of any municipality therein or any political subdivision thereof, or a pledge of the faith and credit of the State or of any such municipality or political subdivision. As of March 31, 2016, there were no outstanding bonds of MPUFB.

#### **Maine Port Authority**

The Maine Port Authority ("MPA") was established in 1945 and is authorized to acquire, construct and operate any kind of port terminal facility within the State and to acquire and construct any railroad facility within the State. Bonds of MPA do not constitute a debt of the State, or of any agency or political subdivision thereof, but are payable solely from the revenues of MPA, and neither the faith nor credit nor taxing power of the State, or any political subdivision thereof, is pledged to the payment of MPA's bonds. As of March 31, 2016, there were no outstanding bonds of MPA.

#### LITIGATION

The State is a party to numerous lawsuits. Such lawsuits include actions to recover monetary damages from the State, disputes over individual or corporate income taxes, disputes over sales or use taxes, and actions to alter the regulations or administrative practices of the State in such manner as to cause additional costs to the State. The State is not aware of any pending or threatened litigation or claim against the State, the outcome of which will have a material adverse effect on the financial condition of the State. The matters set forth under the heading "Primary Government – Litigation" in Note 15 Commitments and Contingencies to the Financial Statements attached as Exhibit B hereto should be noted.

The Maine Association of Retirees, now joined by the Maine State Employees Association, the Maine Education Association and the Maine State Troopers Association, sued the Board of Trustees of the Maine Public Employees Retirement System in federal court challenging the constitutionality of legislation that changes the cost of living adjustments ("COLA") for retirees. The Plaintiffs seek to have that portion of the legislation that reduces the COLA, determined null and void. No damages are sought,

but attorney fees and costs are requested. If the Plaintiffs prevail on all counts, the State will have to make provision to retroactively reinstate COLA payments to the prior level. Such provision may have an impact on the System's unfunded actuarial liability. To avoid an appearance of conflict, the Office of the Attorney General has contracted outside counsel to defend the Board. Current federal case law is such that predicting the outcome of this case cannot be done with any degree of accuracy. More details regarding the challenged legislation and the pending lawsuit can be found in the section "Recent Legislative Changes Affecting Benefits Levels". The U. S. District Court granted MainePERS motion for summary judgment and motion to dismiss. The Plaintiffs filed an appeal with the U. S. Appeals Court. The State prevailed on the appeal.

In fiscal year 2011, the Legislature enacted certain changes to the State's retirement plan and related benefits. One of the changes requires State employees who retire prior to their normal retirement age to pay 100% of their retiree health insurance premiums until they reach normal retirement age. A claimant has alleged that the requirement to pay 100% of the retiree health insurance premium discriminates on the basis of age. The EEOC rejected the allegations and found in favor of the State.

There is pending arbitration regarding the "diligent enforcement" of the 1998 Tobacco Settlement Agreement, by which 46 states and territories settled their claims against major tobacco companies in return for annual payments of funds in perpetuity. This matter does not contemplate a "liability" of the State, but it may result in substantial loss of revenue. The Agreement required the states to "diligently enforce" certain tobacco laws against tobacco companies that did not enter into the Agreement. If the states or some of them did not "diligently enforce" those laws, the settling tobacco companies could seek to decrease the amounts they paid through binding arbitration. The settling companies filed such an arbitration for the year 2003, but the case was resolved in favor of the State. The companies and the states are now in the preliminary stages of preparing for an arbitration for the year 2004. If Maine loses the arbitration, the future payments to Maine would be diminished by as much as \$47,824,637.78 (the amount Maine received in 2004). It is unlikely that any decision would issue within the next 18 months. For more details regarding the Settlement Agreement and this dispute, see the section "Tobacco Master Settlement Agreement".

Another matter may result in reduction of future payments to Maine. The dispute involves whether Maine, as part of its Temporary Assistance for Needy Families Program (TANF), met its two-parent work participation rate for the federal fiscal year 2007. The U.S. Department of Health and Human Services has assessed a penalty against Maine of just over \$1 million. The State entered into and has been proceeding under a corrective action plan that required compliance with federal requirements by the end of fiscal year 2012. The State has met this compliance date. There is yet no indication that the U. S. Department of Health and Human Services will abate or eliminate the penalty.

The U. S. Department of Agriculture, Food and Nutrition Service ("FNS") sought to recoup overpayments by the Maine Department of Health and Human Services ("DHHS") to recipients of food supplement benefits in the amount of \$2.8 million. FNS asserted that DHHS may not recoup these overpayments from recipients. The State agreed to invest \$2.8 million in activities to improve SNAP (Supplemental Nutrition Assistance Program) recipient integrity in the State.

John F. Murphy Homes v. State of Maine. John F. Murphy Homes, a provider of Maine Care services, is claiming that the State failed to pay it \$7.5 million for services it provided between 2001 and 2011. It also claims that the State has improperly received \$15.7 million in federal payment for these services. The Maine Superior Court granted the State's motion for summary judgment and the case is now on appeal to the Maine Law Court.

Boland v. Rodnet Bouffard and Michael Tausek. This cases arises out of the death of Maine State Prison inmate Michael Boland. Another inmate is being prosecuted in connection with this

incident. The defendants, respectively the warden and deputy warden at the Maine State Prison, are being sued in their individual capacity. Plaintiff alleges that the defendants violated the 8<sup>th</sup> Amendment proscription against cruel and unusual punishment by placing him in a prison unit with the other inmate known to defendants to have a history of violent behavior. The probability that this case will result in future losses to the State in excess of \$1.0 million is undetermined at this time.

Billings v. Department of Public Safety. The State has received a Notice of Claim in this case that arises out of fatal motorcycle accident allegedly caused by an attempt to stop the decedent for a traffic violation. The probability that this case will result in future losses to the State in excess of \$1.0 million is undetermined at this time.

Shannon Jordan v. Department of Public Safety. A Notice of Claim has been filed alleging the wrongful death of Kevin Tozier, who was murdered by Anthony Lord. The probability that this case will result in future losses to the State in excess of \$1.0 million is undetermined at this time.

Kittredge v. Department of Corrections. A Notice of Claim in which claimant, while an inmate at the Downeast Correctional Facility, sustained injuries when he was assaulted by a corrections officer. Claimant alleges defendant was negligent in the hiring and supervision of corrections officer involved in the assault and in the subsequent treatment of his injuries.

Peaslee v. Department of Health and Human Services. The Mother of a child that was removed from her home has filed a Notice of Claim alleging that the child was placed in an inappropriate setting, resulting in the child being subjected to physical and emotional abuse. The probability that this case will result in future losses to the State in excess of \$1.0 million is undetermined at this time.

Estate of Jeffrey Phillips v. Department of Corrections. In this case, the Estate of Jeffrey Phillips is seeking damages alleging wrongful death and inadequate medical treatment. Jeffrey Phillips was an inmate at the Maine State Prison. The probability that this case will result in future losses to the State in excess of \$1.0 million is undetermined at this time.

Michelle Simpson v. Department of Health and Human Services. A notice of claim has been filed alleging negligence on the part of the Department when an infant in the care of the Department died while in a bathtub. The probability that this case will result in future losses to the State in excess of \$1.0 million is undetermined at this time.

Adle v. Maine State Police, Maine Warden Service and unnamed governmental employees. The notice of claim relates to the death of Shad Gerken. The claim alleges that officers of the Maine State Police, wardens of the Maine Warden Service and law enforcement officers of the Penobscot County Sheriff's Department illegally confronted Gerken and used excessive force, causing his death. The notice of claim alleges \$7.5 million dollars in compensatory and punitive damages.

Aldrich v. LePage, is a class action suit filed on behalf of developmentally disabled adults on the waiting list for certain home- and community-based services waiver programs has seeking an expansion of services. This case has been settled. The Settlement Agreement provides for State funding from the following sources: An appropriation, seeded in June 2015, of an additional \$1 million (\$1,000,000) per year in state funds for the Section 21 Waiver and an additional \$4 million per year in state funding for the Section 29 Waiver, as set forth in P.L. 2014, ch. 595, § B-1. The transfer of up to \$1.3 million (\$1,300,000) of the anticipated surplus from the State Fiscal Year 2014 to the Section 21 Waiver Program to reduce the Priority 1 waitlist, as set forth in P.L. 2014 ch. 595, § X-3. The transfer of \$1 million (\$1,000,000) from the Office of the Maine Attorney General to DHHS for the sole purpose of extending services to individuals on the Priority 1 waitlist and/or Section 29 waitlist.

All state funding is expected to be matched by federal funding at the then-applicable Federal Medical Assistance Percentage ("FMAP") rate. Nothing in the Settlement Agreement limits the state from using alternate sources of funding to meet their obligations under the Agreement.

In Edson v. State of Maine, Department of Health and Human Services, the plaintiff has filed a notice of claim with regard to an incident that occurred at the Riverview Psychiatric Center on December 2, 2013. The plaintiff alleges that she was assaulted and pepper-sprayed and claims to have damages at a minimum of \$1.0 million.

In *Dobson v. State of Maine, Department of Health and Human Services*, the plaintiff has filed a notice of claim with regard to the death on December 26, 2014 of the plaintiff's twin son that was placed in foster care. The plaintiff alleges that a foster parent fell asleep after consuming alcohol and prescription medication resulting in the suffocation of the child who was on the foster parent's chest. For himself, plaintiff seeks damages in the amount of \$2.0 million.

Plaintiff has filed a second notice of claim on behalf the estate of his son for wrongful death and on behalf of his twin daughter who was placed in foster care in the same home. The plaintiff alleges that the Department was negligent in placing his daughter with the foster parents. Plaintiff claims damages of \$1.0 million for the wrongful death of his son and \$1.0 million for his daughter.

Eves v. Lepage. The Speaker of the Maine House has filed a lawsuit in federal court alleging First Amendment retaliation based upon the claim that Governor Lepage threatened to withhold funds from a private school unless the school terminated its employment agreement with the Speaker and alleging intentional interference with employment agreement. The probability that this case will result in future losses to the State in excess of \$1.0 million is undetermined at this time.

Filler v. Hancock County et al. In this case Plaintiff alleges that he was wrongfully arrested, prosecuted and convicted of gross sexual assault. He has filed a multi-count civil rights and tort complaint against multiple defendants, including an assistant district attorney and two prior district attorneys. The claimed damages are in excess of \$1.0 million. The probability that this case will result in future losses to the State in excess of \$1.0 million is undetermined at this time.

## STATE OF MAINE GENERAL OBLIGATION BONDS

#### APPENDIX B

#### Selected Financial Information Pertaining to the State of Maine for Fiscal Years 2011 through 2015

#### INDEX TO FINANCIAL INFORMATION

<b>Section I</b> - General Purpose Financial Statements of the State of Maine for the Year Ended June 30, 2015	Page
Independent Auditor's Report dated December 31, 2015	B-3
Management's Discussion and Analysis	B-6
Government-wide Financial Statements Statement of Net Position Statement of Activities	
Governmental Fund Financial Statements Balance Sheet	B-22
Reconciliation of the Balance Sheet – Governmental Funds to the Statement of Net Position  Statement of Revenues, Expenditures and Changes in Fund Balances – Governmental Funds	B-23
Reconciliation of the Statement of Revenues, Expenditures and Changes in Fund Balances – Governmental Funds to the Statement of Activities	B-25
Proprietary Fund Financial Statements Statement of Net Position – Proprietary Funds Statement of Revenues, Expenses and Changes in Net Position – Proprietary Funds Statement of Cash Flows – Proprietary Funds	B-28
Fiduciary Fund Financial Statements Statement of Fiduciary Net Position – Fiduciary Funds Statement of Changes in Fiduciary Net Position – Fiduciary Funds	B-30 B-31
Component Unit Financial Statements Statement of Net Position – Component Units Statement of Activities – Component Units	
Notes to the Financial Statements	B-36
Required Supplementary Information:  Rudgatory Comparison Schedule Major Governmental Funds	D 104
Budgetary Comparison Schedule – Major Governmental Funds Budgetary Comparison Schedule – Budget to GAAP Reconciliation	
Notes to Required Supplementary Information – Budgetary Reporting	
Required Supplementary Information – State Retirement Plan	
Required Supplementary Information – Other Post-Employment Benefit Plans	
Information About Infrastructure Assets Reported Using the Modified Approach	B-121

#### INDEX TO FINANCIAL INFORMATION

Section II - Certain Information from the State Controller's Budgetary and Legal Requirements Reports for Fiscal Years 2011 through 2015 (Unaudited)	Page
Governmental Funds, Combined Statement of Resources, Expenditures and Changes in Fund Equity	B-124
General Fund, Statement of Resources, Expenditures and Changes in Fund Equity	B-125
Highway Fund, Statement of Resources, Expenditures and Changes in Fund Equity	B-126
Other Special Revenue Funds, Statement of Resources, Expenditures and Changes in Fund Equity	B-127
Combined Balance Sheets, June 30, 2015	B-128
General Fund Unappropriated Surplus	B-129

No representation is made hereby that the information set forth in Section II of Appendix B has been prepared in full conformity with generally accepted accounting principles.



## STATE OF MAINE OFFICE OF THE STATE AUDITOR

66 STATE HOUSE STATION AUGUSTA, MAINE 04333-0066

POLA A. BUCKLEY, CPA, CISA STATE AUDITOR TEL: (207) 624-6250 FAX: (207) 624-6273

MARY GINGROW-SHAW, CPA
DEPUTY STATE AUDITOR

#### INDEPENDENT AUDITOR'S REPORT

To the Honorable Michael D. Thibodeau, President of the Senate, and The Honorable Mark W. Eves, Speaker of the House of Representatives

We have audited the accompanying financial statements of the governmental activities, the business-type activities, each major fund, and the aggregate remaining fund information of the State of Maine, as of and for the year ended June 30, 2015, and the related notes to the financial statements. We did not audit the financial statements of the aggregate discretely presented component units. These financial statements collectively comprise the State's basic financial statements as listed in the table of contents.

#### Management's Responsibility for the Financial Statements

Management is responsible for the preparation and fair presentation of these financial statements in accordance with accounting principles generally accepted in the United States of America; this includes the design, implementation, and maintenance of internal control relevant to the preparation and fair presentation of financial statements that are free from material misstatement, whether due to fraud or error.

#### **Auditor's Responsibility**

Our responsibility is to express opinions on these financial statements based on our audit. We did not audit the financial statements of the following component units: Child Development Services, Connect ME Authority, Efficiency Maine Trust, Finance Authority of Maine, Loring Development Authority, Maine Community College System, Maine Educational Center for the Deaf and Hard of Hearing, Maine Educational Loan Authority, Maine Governmental Facilities Authority, Maine Health and Higher Educational Facilities Authority, Maine Maritime Academy, Maine Municipal Bond Bank, Maine Port Authority, Maine Public Employees Retirement System, Maine State Housing Authority, Maine Technology Institute, Maine Turnpike Authority, Midcoast Regional Redevelopment Authority, Northern New England Passenger Rail Authority, Small Enterprise Growth Fund, and the University of Maine System. These financial statements represent 100 percent of the assets, revenue and net position of the aggregate discretely presented component units, 94 percent of assets and 97 percent of fund balance/net position of the aggregate remaining fund information (Maine Public Employees Retirement System) and 4% of the liabilities of the governmental activities (Maine Governmental Facilities Authority). These statements were audited by other auditors whose reports have been furnished to us, and our opinion, insofar as it relates to the amounts included for these entities, is based solely on the report of the other auditors. We conducted our audit in accordance with auditing standards generally accepted in the United States of America and the standards applicable to financial audits contained in Government Auditing Standards, issued by the Comptroller General of the United States. Those standards require that we plan and perform

the audit to obtain reasonable assurance about whether the financial statements are free from material misstatement. The financial statements of the Maine Educational Loan Authority, the Maine Port Authority, the Maine Technology Institute and the Small Enterprise Growth Fund were not audited in accordance with *Government Auditing Standards*.

An audit involves performing procedures to obtain audit evidence about the amounts and disclosures in the financial statements. The procedures selected depend on the auditor's judgment, including the assessment of the risks of material misstatement of the financial statements, whether due to fraud or error. In making those risk assessments, the auditor considers internal control relevant to the entity's preparation and fair presentation of the financial statements in order to design audit procedures that are appropriate in the circumstances, but not for the purpose of expressing an opinion on the effectiveness of the entity's internal control. Accordingly, we express no such opinion. An audit also includes evaluating the appropriateness of accounting policies used and the reasonableness of significant accounting estimates made by management, as well as evaluating the overall presentation of the financial statements.

We believe that the audit evidence we have obtained is sufficient and appropriate to provide a basis for our audit opinions.

#### **Opinions**

In our opinion, based on our audit and the reports of other auditors, the financial statements referred to above present fairly, in all material respects, the respective financial position of the governmental activities, the business-type activities, the aggregate discretely presented component units, each major fund, and the aggregate remaining fund information of the State of Maine, as of June 30, 2015, and the respective changes in financial position and, where applicable, cash flows thereof for the year then ended in accordance with accounting principles generally accepted in the United States of America.

#### **Emphasis of a Matter**

Change in Accounting Principle

The State of Maine's basic financial statements for the year ended June 30, 2015, adopted the provisions of the Governmental Accounting Standards Board's (GASB) Statement No. 68, Accounting and Financial Reporting for Pension - an Amendment of GASB Statement No. 27 and GASB Statement No. 71, Pension Transition for Contributions Made Subsequent to the Measurement Date - an Amendment of GASB Statement No. 68. The State of Maine implemented the requirements of GASB Statements No. 68 and 71 in accordance with their required effective date. See Notes 3 and 9 in the accompanying financial statements for the impact of the standards' implementation. Our opinion is not modified with respect to this matter.

#### **Other Matters**

Required Supplementary Information

Accounting principles generally accepted in the United States of America require that the Management's Discussion and Analysis on pages 5-16, and Budgetary Comparison Information, State Retirement Plans, Other Post-employment Benefit Plans, and Information about Infrastructure Assets Reported Using the Modified Approach on pages 114-135, be presented to supplement the basic financial statements. Such information, although not a part of the basic financial statements, is required by the Governmental Accounting Standards Board, who considers it to be an essential part of financial reporting for placing the basic financial statements in an appropriate operational, economic, or historical context. We and other auditors have applied certain limited procedures to the

required supplementary information in accordance with auditing standards generally accepted in the United States of America, which consisted of inquiries of management about the methods of preparing the information and comparing the information for consistency with management's responses to our inquiries, the basic financial statements, and other knowledge we obtained during our audit of the basic financial statements. We do not express an opinion or provide any assurance on the information because the limited procedures do not provide us with sufficient evidence to express an opinion or provide any assurance.

#### Other Information

Our audit was conducted for the purpose of forming opinions on the financial statements that collectively comprise the State of Maine's financial statements. The introductory section, combining and individual non-major fund statements, and the statistical section are presented for purposes of additional analysis and are not a required part of the basic financial statements.

The combining and individual non-major fund financial statements on pages 138-191 are the responsibility of management and were derived from and related directly to the underlying accounting and other records used to prepare the basic financial statements. Such information has been subjected to the auditing procedures applied in the audit of the basic financial statements and certain additional procedures, including comparing and reconciling such information directly to the basic financial statements themselves, and other additional procedures in accordance with auditing standards generally accepted in the United States of America by us and other auditors. In our opinion, based on our audit, the procedures performed as described above, and the report of the other auditors, the combining and individual non-major fund financial statements are fairly stated, in all material respects, in relation to the basic financial statements as a whole.

The introductory and statistical sections have not been subjected to the auditing procedures applied in the audit of the basic financial statements and, accordingly, we do not express an opinion or provide any assurance on them.

#### Other Reporting Required by Government Auditing Standards

In accordance with *Government Auditing Standards*, our report on our consideration of the State of Maine's internal control over financial reporting and on our tests of its compliance with certain provisions of laws, regulations, contracts, and grant agreements and other matters will be issued under separate cover. The purpose of that report is to describe the scope of our testing on internal control over financial reporting and compliance and the results of that testing, and not to provide an opinion on internal control over financial reporting or on compliance. That report is an integral part of an audit performed in accordance with *Government Auditing Standards* in considering the State of Maine's internal control over financial reporting and compliance.

Pola A. Buckley, CPA, CISA

Pola Buckley

State Auditor

Office of the State Auditor

December 31, 2015

Mary Gingrow-Shaw, CPA Deputy State Auditor

May M. Smyrw S

Office of the State Auditor

#### MANAGEMENT'S DISCUSSION AND ANALYSIS

This section of the State of Maine's annual financial report presents the State's discussion and analysis of financial performance during the year ended June 30, 2015. Please read it in conjunction with the transmittal letter at the front of this report and with the State's financial statements, which follow this section.

#### FINANCIAL HIGHLIGHTS

#### **Government-wide:**

• The State's net position increased by 39.7 percent from the previous fiscal year. Net position of Governmental Activities increased by \$466.4 million, while net position of Business-Type Activities increased by \$22.4 million. The State's assets and deferred outflows exceeded its liabilities and deferred inflows by \$1.7 billion at the close of fiscal year 2015. Component units reported net position of \$2.9 billion, an increase of \$58.7 million (2.1 percent) from the previous year.

#### **Fund level:**

- At the end of the fiscal year, the State's governmental funds reported combined ending fund balances of \$640.0 million, an increase of \$219.2 million from the previous year. The General Fund's total fund balance was a negative \$73.8 million, an improvement of \$141.6 million from the previous year. The Highway Fund total fund balance was \$40.0 million, an improvement of \$2.3 million from the prior year.
- The proprietary funds reported net position at year end of \$548.2 million, an increase of \$70.3 million from the previous year, as restated. This increase is primarily the result of an increase in the Alcoholic Beverages Fund balance of \$183.4 million due to the restatement of the Liquor Operations Revenue Bond and an offset due to recording a pension liability of approximately \$107 million.

#### **Long-term Debt:**

• The State's liability for general obligation bonds increased by \$31.7 million during the fiscal year, which represents the difference between new issuances and payments of outstanding debt. During the year, the State issued \$113.8 million in bonds and made principal payments of \$82.1 million.

Additional information regarding the government-wide, fund level, and long-term debt activities can be found beginning on page 9.

#### **OVERVIEW OF THE FINANCIAL STATEMENTS**

This discussion and analysis is an introduction to the State of Maine's basic financial statements, which are comprised of three components: 1) government-wide financial statements, 2) fund financial statements, and 3) notes to the financial statements. This report also contains other supplementary information in addition to the basic financial statements.

#### **Government-wide Statements**

The government-wide statements report information about the State as a whole using accounting methods similar to those used by private-sector companies. The Statement of Net Position presents all of the State's assets, deferred outflows, liabilities and deferred inflows with the difference between the two reported as *net position*. Over time, increases and decreases in net position are an indicator of whether the financial position is improving or deteriorating.

The Statement of Activities presents information showing how the State's net position changed during the most recent fiscal year. All changes in net position are reported as soon as the underlying events giving rise to the change occur, regardless of the timing of related cash flows. Therefore, revenues and expenses are reported in these statements for some items that will only result in cash flows in future fiscal periods (e.g., uncollected taxes and earned but unused leave).

Both government-wide statements report three activities:

Governmental activities - Most basic services, such as health and human services, education, governmental support and operations, justice and protection, and transportation are included in this category. The Legislature, Judiciary and the general operations of the Executive departments fall within the Governmental Activities. Income taxes, sales and use taxes, and State and federal grants finance most of these activities.

Business-type activities - The State charges fees to customers to help cover all or most of the costs of certain services it provides. Operating costs not covered by customer fees are subsidized by the General Fund. Lottery tickets, ferry services, and the State's unemployment compensation services are examples of business-type activities.

Component units - Although legally separate, component units are important because the State is financially accountable for these entities. The State has one "blended" component unit, the Maine Governmental Facilities Authority (MGFA) with Governmental Activities as described above. Maine reports 18 other component units (7 major and 12 non-major) as discretely presented component units of the State, and one component unit is reported with the State's fiduciary funds. Complete financial statements of the individual component units may be obtained directly from their respective administrative offices as shown in Note 1 A to the financial statements.

Government-wide statements are reported utilizing an economic resources measurement focus and full accrual basis of accounting. The following summarizes the impact of the transition from modified accrual to full accrual accounting:

- Capital assets used in governmental activities are not reported on governmental fund statements but are included on government-wide statements.
- Certain tax revenues that are earned, but not available, are reported as revenues in the Governmental Activities, but are reported as deferred inflows on the governmental fund statements.
- Other long-term assets that are not available to pay for current period expenditures are recorded as deferred outflows in governmental fund statements, but not deferred on the government-wide statements.
- Internal service funds are reported as Governmental Activities in the government-wide statements, but reported as proprietary funds in the fund financial statements.
- Governmental fund long-term liabilities, such as certificates of participation, net pension liabilities, compensated absences, bonds and notes payable, and others appear as liabilities only in the government-wide statements.
- Capital outlay spending results in capital assets on the government-wide statements, but is recorded as expenditures on the governmental fund statements.

- Proceeds from bonds, notes and other long-term financing arrangements result in liabilities on the government-wide statements, but are recorded as other financing sources on the governmental fund statements.
- Net position balances are allocated as follows:
  - Net Investment in Capital Assets are capital assets, net of accumulated depreciation, and reduced by outstanding balances for bonds, notes, and other debt attributed to the acquisition, construction or improvement of those assets.
  - Restricted Net Position are those with constraints placed on the use by external sources (creditors, grantors, contributors, or laws or regulations of governments) or imposed by law through constitutional provisions or enabling legislation.
  - Unrestricted Net Position is the net amount of the assets, deferred outflows of resources, liabilities, and deferred inflows of resources that do not meet any of the above restrictions.

#### **Fund Financial Statements**

The fund financial statements provide more detailed information about the State's most significant funds. Funds are fiscal and accounting entities with self-balancing sets of accounts that the State uses to keep track of specific revenue sources and spending for particular purposes. The State's funds are divided into three categories – governmental, proprietary, and fiduciary – and use different measurement focuses and bases of accounting.

Governmental funds: Most of the basic services are included in governmental funds, which generally focus on how money flows into and out of those funds and the balances left at year-end that are available for future spending. The governmental fund statements provide a detailed short-term view that helps determine whether there are more or fewer financial resources that can be spent in the near future to finance the programs of the State. The governmental fund statements focus primarily on the sources, uses, and balance of current financial resources and often have a budgetary orientation. These funds are reported using a flow of current financial resources measurement focus and the modified accrual basis of accounting. Because this information does not encompass the additional long-term focus of the government-wide statements, a separate reconciliation provides additional information that explains the relationship (or differences) between them. The governmental funds consist of the General Fund, special revenue, capital projects, and permanent funds.

Proprietary funds: When the State charges customers for the services it provides, whether to outside customers or to other agencies within the State, these services are generally reported in proprietary funds. Proprietary funds (enterprise and internal service) apply the accrual basis of accounting utilized by private sector businesses. Enterprise funds report activities that provide supplies and services to the general public. An example is the State Lottery Fund. Internal service funds report activities that provide supplies and services to the State's other programs and activities – such as the State's Postal, Printing and Supply Fund. Internal service funds are reported as Governmental Activities on the government-wide statements.

Fiduciary funds: The State is the trustee or fiduciary for assets that belong to others. The State is responsible for ensuring that the assets reported in these funds are used only for their intended purposes and by those to whom the assets belong. These funds include pension and other employee benefit trusts administered by the Maine Public Employees Retirement System, a component unit, private-purpose trusts, and agency funds. Fiduciary funds are reported using the accrual basis of accounting. The State

excludes these activities from the government-wide financial statements because these assets are restricted in purpose and do not represent discretionary assets of the State to finance its operations.

#### **Notes to the Financial Statements**

The notes to the financial statements provide additional information that is essential to a full understanding of the data provided in both the government-wide and fund financial statements.

#### **Required Supplementary Information**

The required supplementary information includes budgetary comparison schedules for the General Fund and major special revenue funds. Also included are notes and a reconciliation of fund balance from the budgetary basis to fund balance determined according to generally accepted accounting principles. This section also includes schedules of funding progress for certain pension and other post-employment benefit trust funds and condition and maintenance data regarding certain portions of the State's infrastructure.

#### **Other Supplementary Information**

Other supplementary information includes combining financial statements for non-major governmental, proprietary, and fiduciary funds. These funds are added together, by fund type, and presented in single columns in the basic financial statements. Budgetary comparison schedules by agency are also included for the general fund, the highway fund, federal funds, and other special revenue fund.

#### FINANCIAL ANALYSIS OF THE STATE AS A WHOLE

The State's net position increased by 39.7 percent to \$1.7 billion at June 30, 2015, as detailed in Tables A-1 and A-2. The increase is primarily due to the restatement of 2014 for net pension liability.

**Table A-1:** Condensed Statement of Net Position (Expressed in Thousands)

	Govern	mental	Busines	s-Type	Total					
	Activ	ities	Activ	ities	Primary G	overnment				
	2015	2014 *	2015	2014 *	2015	2014				
Current and other										
noncurrent assets	\$ 1,965,233	\$ 1,674,658	\$ 403,707	\$ 372,222	\$ 2,368,940	\$ 2,046,880				
Capital assets	4,083,965	4,003,858	42,658	44,462	4,126,623	4,048,320				
<b>Total Assets</b>	6,049,198	5,678,516	446,365	416,684	6,495,563	6,095,200				
<b>Deferred Outflows of Resources</b>	369,143	251,323	3,258	4,295	372,401	255,618				
Current liabilities	1,043,654	1,032,173	29,862	23,577	1,073,516	1,055,750				
Long-term liabilities	3,339,673	4,018,965	40,431	46,289	3,380,104	4,065,254				
<b>Total Liabilities</b>	4,383,327	5,051,138	70,293	69,866	4,453,620	5,121,004				
Deferred Inflows of Resources	689,903		5,848		695,751					
Net position (deficit):										
Net investment in										
capital assets	3,362,340	3,326,722	42,658	44,462	3,404,998	3,371,184				
Restricted	215,520	168,085	366,766	331,799	582,286	499,884				
Unrestricted (deficit)	(2,232,749)	(2,616,106)	(35,942)	(25,148)	(2,268,691)	(2,641,254)				
<b>Total Net Position</b>	\$ 1,345,111	\$ 878,701	\$ 373,482	\$ 351,113	\$ 1,718,593	\$ 1,229,814				
* As restated										

#### **Changes in Net Position**

The State's fiscal year 2015 revenues totaled \$7.9 billion. (See Table A-2) Taxes and operating grants and contributions accounted for most of the State's revenue by contributing 48.0 percent and 35.8 percent, respectively, of every dollar raised. The remainder came from charges for services and other miscellaneous sources.

The total cost of all programs and services totaled \$7.4 billion for the year 2015. (See Table A-2) These expenses are predominantly (69.1 percent) related to health & human services and education activities. The State's governmental support & operations activities accounted for 4.8 percent of total costs. Total net position increased by \$488.8 million, primarily due to an increase in tax revenue and charges for service.

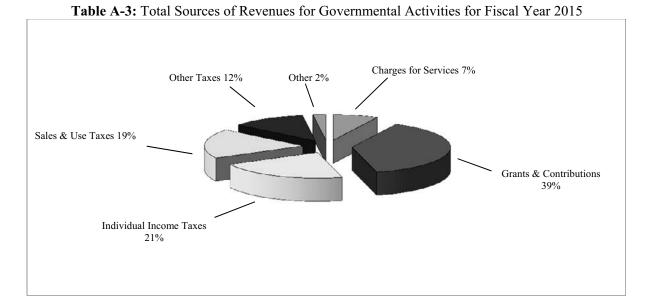
**Table A-2 -** Changes in Net Position (Expressed in Thousands)

	Govern	mental	Busine	ss-Type	Total			
	Activ	rities	Activ	vities	Primary G	overnment		
	2015	2014*	2015	2014*	2015	2014		
Revenues								
Program Revenues:								
Charges for Services	\$ 539,457	\$ 528,673	\$ 587,545	\$ 457,147	\$1,127,002	\$ 985,820		
Operating Grants/Contributions	2,817,929	2,831,956	7,383	7,036	2,825,312	2,838,992		
Capital Grants/Contributions	-	-	_	-	_	_		
General Revenues:								
Taxes	3,793,488	3,523,533	-	-	3,793,488	3,523,533		
Other	152,463	195,689	-	-	152,463	195,689		
Total Revenues	7,303,337	7,079,851	594,928	464,183	7,898,265	7,544,034		
Expenses								
Governmental Activities:								
Governmental Support	357,029	377,269			357,029	377,269		
Education	1,543,947	1,676,908			1,543,947	1,676,908		
Health & Human Services	3,595,418	3,669,552			3,595,418	3,669,552		
Justice & Protection	412,718	410,641			412,718	410,64		
Transportation Safety	553,321	524,024			553,321	524,024		
Other	453,331	468,725			453,331	468,72		
Interest	50,639	47,271			50,639	47,27		
Business-Type Activities:								
Employment Security			129,697	159,058	129,697	159,058		
Lottery			200,457	180,087	200,457	180,087		
Military Equip. Maint.			9,342	11,466	9,342	11,460		
Dirigo Health			1,137	26,863	1,137	26,863		
Other			131,299	19,408	131,299	19,408		
Total Expenses	6,966,403	7,174,390	471,932	396,882	7,438,335	7,571,272		
Excess (Deficiency) before Special Items								
and Transfers	336,934	(94,539)	122,996	67,301	459,930	(27,238		
Special Items	28,849	9,710	* -	(9,710)	28,849	-		
Transfers	100,627	48,861	(100,627)	(48,861)				
Increase (Decrease) in Net Position	466,410	(35,968)	22,369	8,730	488,779	(27,23		
Net Position, beginning of year (As Restated)	878,701	914,669	351,113	342,383	1,229,814	1,257,052		
Ending Net Position *As Restated	\$1,345,111	\$ 878,701	\$ 373,482	\$ 351,113	\$ 1,718,593	\$1,229,814		

#### **Governmental Activities**

Revenues for the State's Governmental Activities totaled \$7.3 billion while total expenses equaled \$7.0 billion. The increase in net position for Governmental Activities was \$466.4 million in 2015, much of which was the result of an increase in individual income tax and sales and use tax revenue of \$247.9 million, a decrease in expenses of approximately \$208.0 million and an increase in Transfers of \$51.8 million. Net expenses supported by tax revenue decreased by approximately \$208.0 million, primarily in the Health and Human Services and Education areas. Additionally, the State's Business-Type Activities transferred \$100.6 million (net) to the Governmental Activities, which included statutorily required profit transfers, capital contributions, and the pledged profit of the Alcoholic Beverages Fund to finance the payment of the Liquor Operations Revenue Bonds. These transfers are discussed futher on page 12.

The users of the State's programs financed \$539.5 million of the cost. The federal and State governments subsidized certain programs with grants and contributions of \$2.8 billion. \$3.9 billion of the State's net costs were financed by taxes and other miscellaneous revenue.



Interest 1% Governmental Support Transportation Safety Arts, Heritage & Culture Natural Resources 39 Business Lic & Reg 1% **Economic Development** Justice & Protection 6% & Workforce Training 2% Education 22% Health & Human Services 52%

**Table A-4**: Total Expenses for Governmental Activities for Fiscal Year 2015

#### **Business-Type Activities**

Revenues for the State's Business-Type Activities totaled \$594.9 million while expenses totaled \$471.9 million. The increase in net position for Business-Type Activities was \$22.4 million in 2015, due primarily to an increase in lottery revenue.

Table A-5 presents the cost of State Business-Type Activities: employment security, alcoholic beverages, lottery, military equipment maintenance, Dirigo Health and other. The table also shows each activity's net cost (total cost less fees generated by the activities and intergovernmental aid provided for specific programs). The net cost shows the financial burden placed on the State's taxpayers by each of these functions.

**Table A-5:** Net Cost of Business-Type Activities (Expressed in Thousands)

	Total	Cost		Net (Cost	) Reven	ıue
Category	 2015		2014	 2015		2014
Employment Security	\$ 129,697	\$	159,058	\$ 35,309	\$	11,330
Alcoholic Beverages	111,265		19	46,104		12,520
Lottery	200,457		180,087	54,426		52,333
Military Equip. Maint.	9,342		11,466	(4,027)		(1,364)
Dirigo Health	1,137		26,863	(1,133)		(1,061)
Other	20,034		19,389	(7,683)		(6,457)
Total	\$ 471,932	\$	396,882	\$ 122,996	\$	67,301

The cost of all Business-Type Activities this year was \$471.9 million. The users of the State's programs financed most of the cost. The State's net revenue from Business-Type Activities was \$123.0 million, with Alcoholic Beverages and Lottery making up \$46.1 and \$54.4 million of the total. The State's Business-Type Activities transferred \$100.6 million (net) to the Governmental Activities, which included statutorily required profit transfers and the pledged profit of the Alcoholic Beverages Fund to finance the payment of the Liquor Operations Revenue Bonds. Additionally, the Governmental Activities contributed \$1.7 million to purchase capital assets that are recorded in the Business-Type activities.

#### FINANCIAL ANALYSIS OF THE STATE'S FUNDS

**Table A-6**: Governmental Fund Balances (Expressed in Thousands)

Fund	2015	2	2014	-	(	Change
General	\$ (73,799)	\$ (	215,436)		\$	141,637
Highway	40,049		37,790			2,259
Federal	23,254		9,291			13,963
Other Special Revenue	488,803		421,028	*		67,775
Other Governmental	161,679		168,085	*		(6,406)
Total	\$ 639,986	\$	420,758	-	\$	219,228

As of the end of the current fiscal year, the State's governmental funds reported combined ending fund balances of \$640.0 million, an increase of \$219.2 million in comparison with the prior year. Of this total amount, \$28.2 million (4.4 percent) is classified as non-spendable, either due to its form or legal constraints, and \$629.4 million (98.4 percent) is restricted for specific programs by external constraints, constitutional provisions, or contractual obligations. Unspent bond proceeds, revenue restricted for transportation, natural resources or other programs are included in restricted fund balance. At the end of the current fiscal year, the unassigned fund balance of the General Fund was a deficit of \$80.4 million, an improvement of \$140.9 million.

General Fund revenues and other sources surpassed General Fund expenditures and other uses resulting in an increase in the fund balance by \$141.6 million. Revenues and other sources of the General Fund increased by approximately \$162.3 million (4.8 percent) which is mainly attributed to an increase in individual income tax and sales and use tax revenue of \$241.0 million and a decrease in other sources of \$39.8 million. General Fund expenditures and other financing uses decreased by \$50.4 million (1.4 percent). This is due, primarily, to a decrease in expense for health and human services of \$39.8 million.

The fund balance of the Highway Fund increased \$2.3 million from fiscal year 2014, due mainly to the increase in the Highway Fund's tax revenue receipts of \$10.2 million.

#### **Budgetary Highlights**

For the 2015 fiscal year, the final legally adopted budgeted expenditures for the General Fund amounted to \$3.3 billion, an increase of about \$62.1 million from the original legally adopted budget of approximately \$3.2 billion. Actual expenditures on a budgetary basis amounted to approximately \$96.7 million less than those authorized in the final budget. After deducting the encumbered obligations and other commitments that will come due in fiscal year 2015, including the budgeted starting balance for Fiscal Year 2015, there were funds remaining of \$33.5 million to distribute in Fiscal Year 2015. Actual revenues exceeded final budget forecasts by \$38.5 million. In addition, the year-end cascade transferred \$23.9 million to the Budget Stabilization Fund. Interest earnings along with the legislatively and statutorily approved transfers increased the balance in the Fund to \$111.1 million as of June 30, 2015. This item is further explained in Note 2 of Notes to the Financial Statements.

#### CAPITAL ASSET AND DEBT ADMINISTRATION

#### **Capital Assets**

By the end of fiscal year 2015, the State had roughly \$4.1 billion in a broad range of capital assets, including land, infrastructure, improvements, buildings, equipment, vehicles and intangibles. During fiscal year 2015, the State acquired or constructed more than \$164.0 million of capital assets. The most significant impact on capital assets during the year resulted from continued construction and rehabilitation of roads and bridges, and major construction and renovation of State-owned facilities. More detailed information about the State's capital assets and significant construction commitments is presented in Notes 8 and 15 to the financial statements.

**Table A-7 -** Capital Assets (Expressed in Thousands)

	Governi Activ	 ıl			Busine Activ	•	pe	To Primary G	 nment
	 2015	 2014	-	2	2015	2	2014	 2015	 2014
Land	\$ 591,764	\$ 575,382		\$	2,387	\$	2,255	\$ 594,151	\$ 577,637
Buildings	692,889	666,425			4,655		4,395	697,544	670,820
Equipment	272,774	266,906	*		32,572		32,268	305,346	299,174
Improvements	80,725	71,780	*		41,124		41,124	121,849	112,904
Software	74,621	74,621	*		-		-	74,621	74,621
Infrastructure	2,788,032	2,761,257			-		-	2,788,032	2,761,257
Construction in Progress	130,856	109,989			2,838		1,869	133,694	111,858
Total Capital Assets	 4,631,661	 4,526,360	-		83,576		81,911	4,715,237	4,608,271
Accumulated Depreciation	547,696	522,501	*		40,918		37,449	588,614	559,950
Capital Assets, net	\$ 4,083,965	\$ 4,003,859		\$	42,658	\$	44,462	\$ 4,126,623	\$ 4,048,321

#### \* As restated

#### **Modified Approach for Infrastructure**

As allowed by GASB Statement No. 34, the State has adopted an alternative process for recording depreciation expense on selected infrastructure assets – highways and bridges. Under this alternative method, referred to as the modified approach, the State expenses certain maintenance and preservation costs and does not report depreciation expense. Utilization of this approach requires the State to: 1) maintain an asset management system that includes an up-to-date inventory of infrastructure assets; 2) perform condition assessments that use a measurement scale and document that the infrastructure assets are being preserved at or above the condition level established; and 3) estimate the annual amounts that must be expended to preserve and maintain the infrastructure at the condition level established by the State. As long as the State meets these requirements, any additions or improvements to infrastructure are capitalized and all other maintenance and preservation costs are expensed.

Highways and bridges are included in the State's infrastructure. There are 8,828 highway miles or 17,953 lane miles within the State. Bridges have a deck area of 11.7 million square feet among 2,957 total bridges. The State has established a policy to maintain its highways at an average condition assessment of 60. At June 30, 2015, the actual average condition was 75.5. Its policy for bridges is an average sufficiency rating condition assessment of 60. The actual average condition for bridges was 78 at June 30, 2015. Preservation costs for fiscal year 2015 totaled \$115.7 million compared to estimated preservation costs of \$75.8 million.

Transportation bonds, approved by referendum, are issued to fund improvements to highways and bridges. Of the amount authorized by Chapter 697, PL 2011, \$15 million in General fund bonds were spent during FY2015. Of the amount authorized by Chapter 429, PL 2013, \$50 million in General fund bonds were spent during FY2015.

Additional information on infrastructure assets can be found in Required Supplementary Information (RSI).

#### **Long-Term Debt**

The State Constitution authorizes general obligation long-term borrowing, with 2/3 approval of the Legislature and ratification by a majority of the voters, and general obligation short-term notes, of which the principal may not exceed an amount greater than 10 percent of all moneys appropriated, authorized and allocated by the Legislature from undedicated revenues to the General Fund and dedicated revenues to the Highway Fund for that fiscal year, or greater than 1 percent of the total valuation of the State of Maine, whichever is the lesser.

At year-end, the State had \$1.7 billion in general obligation and other long-term debt outstanding. More detailed information about the State's long-term liabilities is presented in Note 11 to the financial statements.

**Table A-8 -** Outstanding Long-Term Debt (Expressed in Thousands)

	Govern Activ		Busines Activ	• •	To Primary G	
	2015	2014	2015	2014	2015	2014
General Obligation						
Bonds	\$ 420,800	\$ 399,190	\$ -	\$ -	\$ 420,800	\$ 399,190
Unmatured Premiums	10,147	-	-	-	10,147	-
Other Long-Term						
Obligations	1,286,841	1,283,216 *	5,685	5,522	1,292,526	1,288,738
Total	\$ 1,717,788	\$ 1,682,406	\$ 5,685	\$ 5,522	\$ 1,723,473	\$ 1,687,928

During the year, the State reduced outstanding long-term obligations by \$82.1 million for outstanding general obligation bonds and \$383.8 million for other long-term debt. Also during fiscal year 2015, the State incurred \$501.4 million of additional long-term obligations.

#### **Credit Ratings**

The State's credit was rated during fiscal year 2015 by Moody's Investors Service as Aa2 with a stable outlook and by Standard & Poor's as AA with a stable outlook.

#### FACTORS BEARING ON THE FUTURE OF STATE AND NEXT YEAR'S BUDGETS

The Maine and U.S. economies showed continued signs of gradual improvement since the Consensus Economic Forecasting Commission (CEFC) met in March 2015. Maine's real GDP increased from 2013-2014, the second year in a row of GDP growth. Personal income in Maine grew 2.7 percent from 2014 to 2015, while wage and salary income, which is the largest component of total personal income, grew 1.8 percent over the same period. The Consumer Price Index was unchanged in September 2015 from a year ago, driven by declines in energy prices.

The price of crude oil decreased 50.4 percent from the third quarter of 2014 to the third quarter of 2015 to around \$51 per barrel. As a result of the continued declines in crude oil prices, heating oil prices declined throughout most of last year's heating season and have started this year's heating season considerably lower than the past five years while gasoline prices are also much lower. The number of new automobile titles issued by the Maine Bureau of Motor Vehicles increased 5.9 percent in fiscal year 2015 compared to fiscal year 2014, while the number of used auto titles increased 2 percent. Existing single-family home sales in Maine were up 6.7 percent in August 2015 compared to August 2014 and housing permits for the

October 2014-September 2015 year were 0.7 percent higher than the previous 12-month period. The median home price in the Portland-South Portland-Biddeford Metropolitan Statistical Area (which encompasses all of York, Cumberland, and Sagadahoc counties) increased 5.5 percent year-overyear in the second quarter of 2015. Mortgage delinquency rates in Maine have been declining but at a slower pace than nationally. The foreclosure rate in Maine was 0.52 percent in the second quarter of 2015 and has been above the national rate for eleven of the past twelve quarters.

Overall, the primary source of concern for the Commission continues to be Maine's demographic situation, with an aging population and little to no population growth. Both the low oil prices and revisions to 2014 income data played a role in the revisions made to this forecast.

The forecast for wage and salary employment was left unchanged, although starting from a slightly higher 2014 base level. The employment level is forecasted to reach nearly the 2007 pre-recession peak in 2019. The Consumer Price Index (CPI) was adjusted only for 2015 and 2016; both years were revised downward as a result of the continued low oil prices. Total personal income was revised upward in 2015 and slightly downward in the rest of the forecast years. The forecast for wage and salary income was changed only for 2016, which was revised downward.

General Fund revenue estimates were revised downward by \$2.2 million for fiscal year 2016 and upward by \$4.9 million for fiscal year 2017, for a net upward adjustment of \$2.6 million for the 2016-2017 biennium. For the 2018-2019 biennium, General Fund revenue estimates were revised upward by a total of \$59.9 million, including an increase of \$24.5 million for FY18 and \$35.4 for FY19.

At June 30, 2015, the deficit in the State of Maine's Unassigned Fund Balance Account in the General Fund has decreased to \$80.4 million (from a deficit unassigned balance of \$215.4 for fiscal year 2014). This decrease is primarily due to an increase in tax revenue as described on page 13.

There are factors that adversely affect our General Fund Balance Sheet that we should continue to strive to improve over the next several years. The primary factors that have a significant impact on the State's Financial Statements compiled and issued in accordance with Generally Accepted Accounting Principles as applicable to governments include such items as accruing tax revenues for budgetary purposes and for financial statement purposes without accruing the offsetting liabilities for budgetary purposes and the increase in the demand for appropriations whose balances carry from year to year which results in a lack of funds accruing to the Unassigned Fund Balance of the General Fund. This combined with the lack of significant reserves weakens the General Fund equity position.

These items together cause the State of Maine's General Fund to be subjected to limited liquidity each year and an inability to adequately manage its Balance Sheet within existing resources.

#### CONTACTING THE STATE'S FINANCIAL MANAGEMENT

This financial report is designed to provide citizens, taxpayers, customers, investors and creditors with a general overview of the finances of the State and to demonstrate the State's accountability for the money it receives. If you have any questions about this report or need additional financial information, please contact:

State of Maine
Office of the State Controller
14 State House Station
Augusta, ME 04333-0014
(207)-626-8420
financialreporting@maine.gov

### STATE OF MAINE STATEMENT OF NET POSITION

June 30, 2015 (Expressed in Thousands)

		Primary Governme	nt	
	Governmental Activities	Business-Type Activities	Total	Component Units
Assets				
Current Assets:				
Equity in Treasurer's Cash Pool	\$ 473,487	\$ 12,622	\$ 486,109	\$ 50,210
Cash and Cash Equivalents	266	2,163	2,429	117,786
Cash with Fiscal Agent	74,091	-	74,091	_
Investments	97,413	-	97,413	599,797
Restricted Assets:				,
Restricted Equity in Treasurer's Cash Pool	57,552	_	57,552	_
Restricted Deposits and Investments	3,499	331,912	335,411	414,859
Inventories	6.343	3,759	10.102	3.143
Receivables. Net of Allowance for Uncollectibles:	0,343	3,739	10,102	3,143
	407.040		407.040	
Taxes Receivable	407,312	-	407,312	-
Loans Receivable	4,320	-	4,320	87,615
Notes Receivable	-	-	-	13,421
Other Receivables	244,059	64,499	308,558	62,817
Internal Balances	15,864	(15,864)	-	-
Due from Other Governments	252,605	-	252,605	159,351
Due from Primary Government	-	-	-	22,293
Loans receivable from primary government	-	-	-	49,369
Due from Component Units	53,590	_	53,590	_
Other Current Assets	5,382	316	5,698	57,553
Total Current Assets	1,695,783	399,407	2,095,190	1,638,214
Noncurrent Assets:				
Equity in Treasurer's Cash Pool	161,325	4,300	165,625	17,106
Restricted Assets:	101,020	4,000	100,020	17,100
Restricted Assets.  Restricted Equity in Treasurer's Cash Pool	19,608		19.608	
Restricted Deposits and Investments	19,000	-	19,000	326,380
•		-	- 0.044	320,300
Pension Assets	6,244	-	6,244	504.004
Investments	-	-	-	504,664
Receivables, Net of Current Portion:				
Taxes Receivable	76,270	-	76,270	-
Loans Receivable	-	-	-	1,960,787
Notes Receivable	-	-	-	67,729
Other Receivables	1,371	-	1,371	5,946
Due from Other Governments	3,976	-	3,976	1,279,453
Loans receivable from primary government	-	-	-	427,819
Due From Primary Government	-	-	-	6,203
Post-Employment Benefit Asset	656	_	656	12.613
Other Noncurrent Assets	-	_	-	17,012
Capital Assets:				,
Land, Infrastructure and Other Non-Depreciable Assets	3,510,652	5,225	3,515,877	585,937
Buildings, Equipment and Other Depreciable Assets, Net	573,313	37,433	610,746	1,046,604
Total Noncurrent Assets	4,353,415	46,958	4,400,373	6,258,253
Total Assets	6,049,198	446,365	6,495,563	7,896,467
Deferred Outflows of Resources	\$ 369,143	\$ 3,258	\$ 372,401	\$ 83,165

		P	rimary Governme	nt			
	Government: Activities	al	Business-Type Activities		Total	С	omponent Units
Liabilities		_		_			
Current Liabilities:							
Accounts Payable	\$ 454,30	15	\$ 9,742	\$	464,047	\$	71,305
Accrued Payroll	52,60	19	1,070		53,679		3,968
Tax Refunds Payable	206,89	13	-		206,893		-
Due to Component Units	22,29	13	-		22,293		-
Due to Primary Government		-	-		-		53,590
Current Portion of Long-Term Obligations:							
Compensated Absences	5,90		126		6,035		2,997
Due to Other Governments	74,95	2	-		74,952		3,124
Amounts Held under State & Federal Loan Programs		-	-		-		33,205
Claims Payable	30,44		-		30,444		-
Bonds and Notes Payable	77,03		-		77,036		223,611
Revenue Bonds Payable	19,27		-		19,270		41,972
Obligations under Capital Leases	5,63		-		5,631		974
Certificates of Participation and Other Financing Arrangements	35,81		-		35,816		-
Loans Payable to Component Unit	49,36		-		49,369		-
Accrued Interest Payable	4,87		-		4,878		36,446
Unearned Revenue	68		159		842		63,681
Other Current Liabilities	3,56	_	18,765		22,331		87,238
Total Current Liabilities	1,043,65	4_	29,862		1,073,516	_	622,111
Long-Term Liabilities:							
Compensated Absences	38,10	7	928		39,035		_
Due to Component Units	6,20	13	-		6,203		-
Due to Other Governments		_	-		_		3,828
Amounts Held under State & Federal Loan Programs		-	-		-		39,279
Claims Payable	43,52	2	-		43,522		_
Bonds and Notes Payable	353,91		-		353,911		3,407,909
Revenue Bonds Payable	151,60	0	-		151,600		805,853
Obligations under Capital Leases	34,90	2	-		34,902		7,038
Certificates of Participation and Other Financing Arrangements	52,88	0	-		52,880		-
Loans Payable to Component Unit	427,81	9	-		427,819		-
Unearned Revenue	9,22	1	-		9,221		-
Net Pension Liability	1,829,93	6	34,872		1,864,808		67,399
Other Post-Employment Benefit Obligation	361,05	7	4,631		365,688		2,378
Pollution Remediation and Landfill Obligations	30,51	5	-		30,515		-
Other Noncurrent Liabilities		-	-		-		139,363
Total Long-Term Liabilities	3,339,67	'3	40,431		3,380,104		4,473,047
Total Liabilities	4,383,32	27	70,293		4,453,620		5,095,158
Deferred Inflows of Resources	\$ 689,90	13	\$ 5,848	\$	695,751	\$	26,357
Not Position							
Net Position	3,362,34	n	42,658		3.404.998		1,040,027
Net Investment in Capital Assets Restricted:	3,302,34	·U	42,008		3,404,330		1,040,027
	22.00				33,693		
Transportation Purposes	33,69		-				-
Business Licensing & Regulation  Justice and Protection	32,72		-		32,721		-
	5,57		-		5,573		-
Natural Resources	3,95		-		3,955		-
Government Support & Operations	21,12	.U	200 700		21,120		-
Employment Security	00.00	-	366,766		366,766		1 011 010
Other Purposes	20,96	5	-		20,965		1,211,018
Funds Held as Permanent Investments:	<b>-</b>				74.00		
Expendable	74,33		-		74,331		-
Nonexpendable	23,16		- (05.045)		23,162		235,979
Unrestricted	(2,232,74	9)	(35,942)	_	(2,268,691)		371,093
Total Net Position	\$ 1,345,11	1	\$ 373,482	\$	1,718,593	\$	2,858,117

## STATE OF MAINE STATEMENT OF ACTIVITIES

Fiscal Year Ended June 30, 2015 (Expressed in Thousands)

		Program Revenues				
	Expenses	Charges for Services	Operating Grants and Contributions	Capital Grants and Contributions		
Primary government:						
Governmental activities:						
Governmental Support & Operations	\$ 357,029	\$ 99,959	\$ 2,618	\$ -		
Arts, Heritage & Cultural Enrichment	11,457	955	2,955	-		
Business Licensing & Regulation	67,348	69,790	59	-		
Economic Development & Workforce Training	169,192	7,863	84,034	-		
Education	1,543,947	37,016	202,264	-		
Health & Human Services	3,595,418	15,988	2,208,511	-		
Justice & Protection	412,718	80,028	45,103	-		
Natural Resources Development & Protection	205,334	95,922	46,822	-		
Transportation Safety & Development	553,321	131,936	225,563	-		
Interest Expense	50,639	-	-	-		
Total Governmental Activities	6,966,403	539,457	2,817,929			
Business-Type Activities:						
Employment Security	129,697	157,623	7,383	_		
Alcoholic Beverages	111,265	157,369	_	_		
Lottery	200,457	254,883	_	_		
Ferry Services	12,338	4,831	_	_		
Military Equipment Maintenance	9,342	5,315	_	_		
Dirigo Health	1,137	4	_	_		
Other	7,696	7,520	_	_		
Total Business-Type Activities	471,932	587,545	7,383			
Total Primary Government	\$ 7,438,335	\$ 1,127,002	\$ 2,825,312	\$ -		
Component Units:						
Finance Authority of Maine	34,507	18,369	20,200	_		
Maine Community College System	140,271	17,821	62,375	10,482		
Maine Health & Higher Educational Facilities Authority	39,950	36,783	3,801	_		
Maine Municipal Bond Bank	71,158	60,109	6,241	23,638		
Maine State Housing Authority	220,341	68,817	163,416	<u>-</u>		
Maine Turnpike Authority	101,350	123,607	-	-		
University of Maine System	685,347	290,295	167,853	4,555		
All Other Non-Major Component Units	203,764	50,393	113,868	12,832		
Total Component Units	\$ 1,496,688	\$ 666,194	\$ 537,754	\$ 51,507		

General Revenues:

Taxes:

Corporate

Individual Income

Fuel

Property

Sales & Use

Other

Unrestricted Investment Earnings

Non-Program Specific Grants, Contributions & Appropriations

Miscellaneous Income

Gain (Loss) on Sale of Assets

Tobacco Settlement

Special Items

Transfers - Internal Activities

Total General Revenues and Transfers

Change in Net Position

Net Position - Beginning (As Restated)

Net Position - Ending

Changes in Net Position										
Governmental Activities	rimary Governme  Business- Type  Activities	Total	Component Units							
\$ (254,452) (7,547) 2,501 (77,295) (1,304,667) (1,370,919) (287,587) (62,590) (195,822) (50,639) (3,609,017)	\$ -	\$ (254,452) (7,547) 2,501 (77,295) (1,304,667) (1,370,919) (287,587) (62,590) (195,822) (50,639) (3,609,017)	\$							
- - - - - - - - - - - - - - - - - - -	35,309 46,104 54,426 (7,507) (4,027) (1,133) (176) 122,996 \$ 122,996	35,309 46,104 54,426 (7,507) (4,027) (1,133) (176) 122,996 \$ (3,486,021)								
- - - - - - - - - - - - -			4,062 (49,593) 634 18,830 11,892 22,257 (222,644) (26,671) \$ (241,233)							
196,586 1,553,043 247,900 54,276 1,351,498 390,185 7,826 - 96,578 48,059 28,849 100,627 4,075,427	- - - - - - - (100,627)	196,586 1,553,043 247,900 54,276 1,351,498 390,185 7,826 - 96,578 48,059 28,849	- - - - 422 288,625 10,121 742 - - - 299,910							
466,410 878,701 \$ 1,345,111	22,369 351,113 \$ 373,482	488,779 1,229,814 \$ 1,718,593	58,677 2,799,440 \$ 2,858,117							

Net (Expenses) Revenues and

#### STATE OF MAINE BALANCE SHEET GOVERNMENTAL FUNDS

June 30, 2015 (Expressed in Thousands)

	General		н	lighway	Federal		Other Special Revenue		Other Governmental Funds		Total Governmental Funds		
Assets				<del></del>	-								
Equity in Treasurer's Cash Pool	\$	53,135	\$	47,428	\$	29,502	\$	328,711	\$	80	\$	458,856	
Cash and Short-Term Investments		106		117		-		41		-		264	
Cash with Fiscal Agent		496		262		-		66,364		-		67,122	
Investments		-		-		-		-		97,413		97,413	
Restricted Assets:													
Restricted Equity in Treasurer's Cash Pool		-		-		-		-		77,160		77,160	
Inventories		2,353		-		355		-		-		2,708	
Receivables, Net of Allowance for Uncollectibles:													
Taxes Receivable		449,630		22,520		-		11,432		-		483,582	
Loans Receivable		1		-		-		4,319		-		4,320	
Other Receivable		89,152		2,465		66,225		79,845		-		237,687	
Due from Other Funds		20,433		12,877		124		18,016		-		51,450	
Due from Other Governments		-		-		251,999		-		-	251,999		
Due from Component Units		-		-		-		53,483		107	53,590		
Other Assets		2,129		-		368		234		-	2,731		
Working Capital Advances Receivable		111								<u>-</u>		111	
Total Assets		617,546		85,669		348,573	_	562,445		174,760		1,788,993	
Deferred Outflows of Resources				_									
Total Assets and Deferred Outflows	\$	617,546	\$	85,669	\$	348,573	\$	562,445	\$	174,760	\$	1,788,993	
Liabilities													
Accounts Payable	\$	151,570	\$	25,902	\$	217,070	\$	22,228	\$	1,424	\$	418,194	
Accrued Payroll		22,844		8,289		6,258		10,640		_		48,031	
Tax Refunds Payable		206,886		7		-		-		-		206,893	
Due to Other Governments		3,792		-		71,063		-		-		74,855	
Due to Other Funds		52,746		4,735		19,851		6,956		1,324		85,612	
Due to Component Units		1,497		1,192		8,904		2,196		10,330		24,119	
Unearned Revenue		-		4,825		355		3,978		3		9,161	
Other Accrued Liabilities		1,851				1,721		1,686				5,258	
Total Liabilities		441,186		44,950		325,222		47,684		13,081		872,123	
Deferred Inflows of Resources		250,159		670		97		25,958				276,884	
Fund Balances													
Nonspendable:													
Permanent Fund Principal		-		-		-		-		23,162		23,162	
Inventories and Prepaid Items		4,154		-		726		206		-		5,086	
Restricted		2,425		40,049		22,528		425,909		138,517		629,428	
Committed		-		-		-		51,951		-		51,951	
Assigned		-		-		-		10,737		-		10,737	
Unassigned		(80,378)						<u> </u>				(80,378)	
Total Fund Balances		(73,799)		40,049		23,254		488,803		161,679		639,986	
Total Liabilities, Deferred Inflows and Fund Balances	\$	617,546	\$	85,669	\$	348,573	\$	562,445	\$	174,760	\$	1,788,993	

## STATE OF MAINE RECONCILIATION OF THE BALANCE SHEET - GOVERNMENTAL FUNDS TO THE STATEMENT OF NET POSITION

June 30, 2015 Expressed in Thousands

Total fund balances for governmental funds		\$ 639,986
Amounts reported for governmental activities in the Statement of Net Position are different because:		
Capital assets used in governmental activities are not financial resources and therefore are not reported in the governmental funds.	4,229,956	
Less: Accumulated depreciation	348,238	3,881,718
Pension assets		6,244
Pension related deferred outflows		356,968
Other post-employment benefit assets are not financial resources		656
Pollution remediation receivable		1,486
Long-term liabilities are not due and payable in the current period. Therefore, long-term liabilities are not reported in the governmental fund statements. However, these amounts are included in the Statement of Net Position. This is the net effect of these balances on the statement:  Bonds payable Interest payable related to long-term financing Certificates of participation and other financing arrangements Capital leases Loans payable to component unit Compensated absences Net pension liability Pension related deferred inflows Other post-employment benefit obligation Pollution remediation and landfill obligations	(601,817) (3,075) (50,895) (3,176) (477,188) (40,286) (1,758,472) (671,411) (361,057) (30,515)	(3,997,892)
Certain revenues are earned but not available and therefore are not reported in the governmental fund statements.		281,254
Internal service funds are used by management to charge the costs of certain activities to individual funds. The assets and liabilities of the internal service funds are included in governmental activities in the Statement of Net Position.		174,691
Net position of governmental activities		\$ 1,345,111

# STATE OF MAINE STATEMENT OF REVENUES, EXPENDITURES AND CHANGES IN FUND BALANCES GOVERNMENTAL FUNDS

Fiscal Year Ended June 30, 2015 (Expressed in Thousands)

	General		Highway		Federal	Other Special Revenue	Other Governmental Funds	Total Governmental Funds	
		General		ligiiway	reuerai	Revenue	Fullus	- runu	<del>-</del>
Revenues:									
Taxes	\$	3,237,598	\$	224,269	\$ -	\$ 294,755	\$ -	\$ 3,756	6,622
Assessments and Other Revenue	•	104,795	-	90,733	_	157,620	_	353	3,148
Federal Grants and Reimbursements		2,064		· -	2,805,259	8,901	=	2,816	6,224
Service Charges		46,466		4,364	379	121,841	=	173	3,050
Investment Income		1,170		159	7	1,431	4,438	-	7,205
Miscellaneous Revenue		11,736		617	2	130,020			2,375
Total Revenues		3,403,829		320,142	2,805,647	714,568	4,438	7,248	8,624
Expenditures									
Current:									
Governmental Support & Operations		218,279		3,294	3,288	107,169	207	332	2,237
Economic Development & Workforce Training		31,501		-	85,334	38,777	14,337	169	9,949
Education		1,401,594		-	201,779	44,678	20,358	1,668	8,409
Health and Human Services		1,119,182		-	2,196,179	321,305	1,700	3,638	8,366
Business Licensing & Regulation		-		-	19	70,258	-	70	0,277
Natural Resources Development & Protection		68,870		34	45,923	94,058	408	209	9,293
Justice and Protection		302,133		25,660	47,867	67,243	1,986	444	4,889
Arts, Heritage & Cultural Enrichment		7,358		-	2,971	1,546	16	11	1,891
Transportation Safety & Development		-		284,332	178,064	61,627	16,195	540	0,218
Debt Service:									
Principal Payments		84,875		15,275	12,930	31,150	-	144	4,230
Interest Payments		19,167		3,643	3,992	15,815	-	42	2,617
Capital Outlay				-			66,903	66	6,903
Total Expenditures		3,252,959		332,238	2,778,346	853,626	122,110	7,339	9,279
Revenue over (under) Expenditures		150,870		(12,096)	27,301	(139,058)	(117,672)	(90	0,655)
Other Financing Sources (Uses):									
Transfer from Other Funds		171,771		23,870	13,858	231,335	1,373	442	2,207
Transfer to Other Funds		(183,793)		(10,250)	(27,196)	(115,094)	(3,950)	(340	0,283)
COP's and Other		2,789		735	-	7,692	-	` 1 <i>'</i>	1,216
Loan Proceeds from Component Units		· <u>-</u>		_	-	50,000	=	50	0,000
Bonds Issued		_		_	-	2,900	102,555	108	5,455
Premiums on Bond Issuance		_		_	-	-	11,288	1	1,288
Net Other Finance Sources (Uses)		(9,233)		14,355	(13,338)	176,833	111,266	279	9,883
Special Item						30,000		30	0,000
Net Change in Fund Balances		141,637	_	2,259	13,963	67,775	(6,406)	219	9,228
Fund Balances at Beginning of Year (As Restated)		(215,436)		37,790	9,291	421,028	168,085	420	0,758
Fund Balances at End of Year	\$	(73,799)	\$	40,049	\$ 23,254	\$ 488,803	\$ 161,679	\$ 639	9,986

#### **STATE OF MAINE**

## RECONCILIATION OF THE STATEMENT OF REVENUES, EXPENDITURES, AND CHANGES IN FUND BALANCES - GOVERNMENTAL FUNDS TO THE STATEMENT OF ACTIVITIES

June 30, 2015 (Expressed in Thousands)

(Exproced in medicality)			
		•	040.000
Net change in fund balances - total governmental funds		\$	219,228
Amounts reported for governmental activities in the Statement of Activities are different because:			
Governmental funds report capital outlay as expenditures. However, in the Statement of Activities, the cost of those assets is allocated over their estimated useful lives as depreciation expense.  In the current period the amounts are:  Capital outlay	88,727		
Depreciation expense	(32,295)		56,432
The net effect of various transactions involving capital assets (i.e. sales, trade-ins and contributions) is to increase net position.			(313)
Pension assets Pension related deferred outflows			3,437 115,190
			,
Post-employment benefit asset funding, net			(654)
Pollution Remediation Receivable			(1,428)
The issuance of long-term debt provides current financial resources to governmental funds which increases long-term debt in the Statement of Net Position. Repayment of the principal of long-term debt consumes the current financial resources of governmental funds, but repayment reduces long-term debt in the Statement of Net Position. This is the amount that proceeds exceed repayments:  Bond proceeds Premium on bonds Proceeds from other financing arrangements Loan proceeds from component unit Repayment of bond principal Repayment of other financing debt Repayment of pledged revenue principal Repayment of capitalized lease principal Accrued interest Amortization of bond premiums	(105,455) (11,288) (11,207) (50,005) 100,150 24,343 45,793 529 360 1,141		(5.639)
Certain expenditures are reported in the funds. However, they either increase or decrease long-term liabilities reported as expenditures on the Statement of Net Position and have been eliminated from the Statement of Position as follows:  Compensated absences Net pension liability Pension related deferred inflows Other post-employment benefit obligation Pollution remediation and landfill obligations	(835) 693,698 (671,411) (20,859) (2,830)		(2,237)
Certain revenues are earned but not available and therefore are not reported in the governmental fund statements.			35,665
Special Item - reduction in capital assets, sale of highway to Maine Turnpike Authority			(1,151)
Internal service funds are used by management to charge the costs of certain activities to individual funds. The net revenue (expense) of the internal service funds is included in governmental activities in the Statement of Activities.			47,880
Changes in net position of governmental activities		\$	466,410



#### STATE OF MAINE STATEMENT OF NET POSITION PROPRIETARY FUNDS

June 30, 2015 (Expressed in Thousands)

	Business-Type Activities Enterprise Funds						Governmental Activities	
		Maia-			<u> </u>		,	Activities Internal
	_	Major	- ING	on-Major				
		nployment	Е.	Other		Total		Service Funds
Access		Security		nterprise		Total		runas
Assets Current Assets:								
Equity in Treasurer's Cash Pool	\$		\$	12,622	\$	12,622	\$	131,240
. ,	Ф	1 407	φ		Ф		φ	131,240
Cash and Short-Term Investments		1,407		756		2,163		
Cash with Fiscal Agent		-		-		-		6,969
Restricted Assets:								
Restricted Deposits and Investments		331,912		<del>-</del>		331,912		3,499
Inventories		-		3,759		3,759		3,635
Receivables, Net of Allowance for Uncollectibles:								
Other Receivable		35,718		28,781		64,499		2,514
Due from Other Funds		106		43		149		33,503
Other Current Assets		-		316		316		2,651
Total Current Assets		369,143		46,277		415,420		184,013
							-	· · · · · · · · · · · · · · · · · · ·
Noncurrent Assets:								
Equity in Treasurer's Cash Pool		_		4,300		4,300		44,716
Capital Assets - Net of Depreciation		_		42,658		42,658		202,247
Total Noncurrent Assets				46,958		46,958		246,963
Total Noticulient Assets			_	40,936	_	40,936		240,903
Total Assets		260 142		02.225		462 270		420.076
Total Assets		369,143		93,235		462,378		430,976
Deferred Outflows of Resources	\$	-	\$	3,258	\$	3,258	\$	12,175
Liabilities								
Current Liabilities:								
Accounts Payable	\$	2,377	\$	7,365	\$	9.742	\$	7,846
Accrued Payroll		-		1,070		1,070		4,578
Due to Other Funds		_		16,341		16,341		7,556
Due to Component Units		_		10,541		10,541		4,377
•		-		-		-		4,577
Current Portion of Long-Term Obligations:								44.000
Certificates of Participation and Other Financing Arrangements		-		-		-		11,809
Obligations Under Capital Leases		-		-		-		5,102
Claims Payable		-		-		-		30,444
Compensated Absences		-		126		126		449
Unearned Revenue		-		159		159		328
Accrued Interest Payable		-		-		-		86
Other Accrued Liabilities		-		18,765		18,765		25
Total Current Liabilities		2,377		43,826		46,203		72,600
		,				.,		
Long-Term Liabilities:								
Working Capital Advances Payable		_		_		_		111
Unearned Revenue								415
		-		-		-		
Certificates of Participation and Other Financing Arrangements		-		-		-		25,992
Obligations Under Capital Leases		-		-		-		32,255
Claims Payable		-		-		-		43,522
Compensated Absences		-		928		928		3,281
Net Pension Liability		-		34,872		34,872		71,464
Other Post-Employment Benefit Obligation		-		4,631		4,631		-
Total Long-Term Liabilities		_		40,431		40,431		177,040
Total Liabilities		2,377		84,257	_	86,634		249,640
Deferred Inflows of Resources	\$		\$	5,848	\$	5,848	\$	18,492
Net Position								
Net Investment in Capital Assets		_		42,658		42,658		135,615
Restricted for:				42,000		42,000		100,010
		366,766				366,766		
Unemployment Compensation		300,700		-		300,700		- 670
Other Purposes		-		(20.070)		(20.070)		672
Unrestricted				(36,270)		(36,270)		38,732
Total Net Position	\$	366,766	\$	6,388	\$	373,154	\$	175,019
Amounts reported for business-type activities in the government-wide Sta	tement	of Activities						
are different due to elimination of the State's internal business-types ac					_	328		
Not Desition of Business Type Activities					٠	272 400		
Net Position of Business-Type Activities					\$	373,482		

### STATE OF MAINE STATEMENT OF REVENUES, EXPENSES AND CHANGES IN NET POSITION PROPRIETARY FUNDS

Fiscal Year Ended June 30, 2015 (Expressed in Thousands)

	Bu	Business-Type Activities Enterprise Funds				
	Major	Non-Major		Internal		
	Employment Security	Other Enterprise	Total	Service Funds		
Operating Revenues						
Charges for Services	\$ -	\$ 429,902	\$ 429,902	\$ 432,498		
Assessments	157,540	-	157,540	-		
Miscellaneous Revenues	83		83	4,099		
Total Operating Revenues	157,623	429,902	587,525	436,597		
Operating Expenses						
General Operations	-	338,998	338,998	351,489		
Depreciation	-	3,481	3,481	16,755		
Claims/Fees Expense	129,697	-	129,697	14,226		
Other Operating Expenses	<u> </u>			49		
Total Operating Expenses	129,697	342,479	472,176	382,519		
Operating Income (Loss)	27,926	87,423	115,349	54,078		
Nonoperating Revenues (Expenses)						
Investment Revenue (Expense) - net	7,383	-	7,383	621		
Interest Expense	· -	-	-	(11,218)		
Other Nonoperating Revenues (Expenses) - net		20	20	(1,511)		
Total Nonoperating Revenues (Expenses)	7,383	20	7,403	(12,108)		
Income (Loss) Before Capital Contributions,						
Transfers and Special Items	35,309	87,443	122,752	41,970		
Capital Contributions and Transfers						
Capital Contributions from (to) Other Funds	-	1,666	1,666	370		
Transfers from Other Funds	115	4,916	5,031	7,465		
Transfers to Other Funds	(457)	(106,867)	(107,324)	(1,681)		
Total Capital Contributions and Transfers In (Out)	(342)	(100,285)	(100,627)	6,154		
Change in Net Position	34,967	(12,842)	22,125	48,124		
Net Position - Beginning of Year (Restated)	331,799	19,230	351,029	126,895		
Net Position - End of Year	\$ 366,766	\$ 6,388		\$ 175,019		
Amounts reported for business-type activities in the government-winer are different due to elimination of the State's internal business-type.			244			
Changes in Business-Type Net Assets			\$ 22,369			

#### STATE OF MAINE STATEMENT OF CASH FLOWS PROPRIETARY FUNDS

June 30, 2015 (Expressed in Thousands)

Internal   Employment   Emplo			Business-Type Activities Enterprise Funds						vernmental
Employment Security			Major		•				
Receipts from Customers and Users		Em	ployment		Other		Totals		Service
Receipts from Customers and Users									
Payments of Benefits	· ·	•	450.455	•	400 440	•	504.004	•	400.057
Payments to Prize Winners		\$		\$	428,449	\$	,	\$	430,957
Payments to Employees			(130,250)		(166 665)				-
Payments to Employees			-						(308 708)
Net Cash Provided (Used) by Operating Activities   25,905   98,170   124,075   51,602			_						
Cash Flows from Noncapital Financing Activities   115   4,916   5,031   7,465   7,465   7,465   7,465   7,465   7,465   7,465   7,465   7,465   7,465   7,465   7,465   7,465   7,465   7,465   7,465   7,465   7,465   7,465   7,465   7,465   7,465   7,465   7,465   7,465   7,465   7,465   7,465   7,465   7,465   7,465   7,465   7,465   7,465   7,465   7,465   7,465   7,465   7,465   7,465   7,465   7,465   7,465   7,465   7,465   7,465   7,465   7,465   7,465   7,465   7,465   7,465   7,465   7,465   7,465   7,465   7,465   7,465   7,465   7,465   7,465   7,465   7,465   7,465   7,465   7,465   7,465   7,465   7,465   7,465   7,465   7,465   7,465   7,465   7,465   7,465   7,465   7,465   7,465   7,465   7,465   7,465   7,465   7,465   7,465   7,465   7,465   7,465   7,465   7,465   7,465   7,465   7,465   7,465   7,465   7,465   7,465   7,465   7,465   7,465   7,465   7,465   7,465   7,465   7,465   7,465   7,465   7,465   7,465   7,465   7,465   7,465   7,465   7,465   7,465   7,465   7,465   7,465   7,465   7,465   7,465   7,465   7,465   7,465   7,465   7,465   7,465   7,465   7,465   7,465   7,465   7,465   7,465   7,465   7,465   7,465   7,465   7,465   7,465   7,465   7,465   7,465   7,465   7,465   7,465   7,465   7,465   7,465   7,465   7,465   7,465   7,465   7,465   7,465   7,465   7,465   7,465   7,465   7,465   7,465   7,465   7,465   7,465   7,465   7,465   7,465   7,465   7,465   7,465   7,465   7,465   7,465   7,465   7,465   7,465   7,465   7,465   7,465   7,465   7,465   7,465   7,465   7,465   7,465   7,465   7,465   7,465   7,465   7,465   7,465   7,465   7,465   7,465   7,465   7,465   7,465   7,465   7,465   7,465   7,465   7,465   7,465   7,465   7,465   7,465   7,465   7,465   7,465   7,465   7,465   7,465   7,465   7,465   7,465   7,465   7,465   7,465   7,465   7,465   7,465   7,465   7,465   7,465   7,465   7,465   7,465   7,465   7,465   7,465   7,465   7,465   7,465   7,465   7,465   7,465   7,465   7,465   7,465   7,465   7,465   7,465   7,465   7,465   7,465   7,465   7,465   7,46	rayments to Employees				(17,027)		(17,027)		(70,047)
Transfers from Other Funds	Net Cash Provided (Used) by Operating Activities		25,905		98,170		124,075		51,602
Transfers to Other Funds  Net Cash Provided (Used) by Noncapital Financing Activities  Cash Flows from Capital and Related Financing Activities  Payments for Acquisition of Capital Assets  Payments for Acquisition of Capital Assets  Proceeds from Financing Arrangements  Proceeds from Financing Arrangements  Proceeds from Financing Arrangements  Proceeds from Sale of Capital Assets  Activities  Net Cash Provided (Used) by Capital Financing Activities  Research  Net Cash Provided (Used) by Capital Financing Activities  Net Cash Provided (Used) by Investing Activities  Net Cash Provided (Used) by Investing Activities  Net Cash Provided (Used) by Investing Activities  Net Increase (Decrease) in Cash/Cash Equivalents  22,946  Author Cash Provided (Used) by Investing Activities  Reconciliation of Operating Income (Loss) to Net Cash Provided (Used) by Operating Activities  Reconciliation of Operating Income (Loss) to Net Cash Provided (Used) by Operating Activities  Provided by Operating Activities  Operating Income (Loss) to Net Cash Provided (Used) by Operating Activities  Depreciation Expense  Depreciation Ex	Cash Flows from Noncapital Financing Activities								
Net Cash Provided (Used) by Noncapital Financing Activities			115		4,916		5,031		7,465
Payments for Acquisition of Capital Assets	Transfers to Other Funds		(457)		(101,693)		(102,150)		(1,681)
Payments for Acquisition of Capital Assets									
Payments for Acquisition of Capital Assets	Net Cash Provided (Used) by Noncapital Financing Activities		(342)		(96,777)	_	(97,119)		5,784
Proceeds from Financing Arrangements	Cash Flows from Capital and Related Financing Activities								
Principal and Interest Paid on Financing Arrangements   -   -       1   1   1   1979     Net Cash Provided (Used) by Capital Financing Activities   -	Payments for Acquisition of Capital Assets		-		(13)		(13)		(33,166)
Proceeds from Sale of Capital Assets	Proceeds from Financing Arrangements		-		-		-		11,500
Net Cash Provided (Used) by Capital Financing Activities			-		-		-		(31,811)
Cash Flows from Investing Activities   7,383   21   7,404   621     Net Cash Provided (Used) by Investing Activities   7,383   21   7,404   621     Net Increase (Decrease) in Cash/Cash Equivalents   32,946   1,402   34,348   4,727     Cash/Cash Equivalents - Beginning of Year   300,373   16,276   316,649   181,699     Cash/Cash Equivalents - End of Year   \$333,319   \$17,678   \$350,997   \$186,426     Reconciliation of Operating Income (Loss) to Net Cash Provided (Used) by Operating Activities   7,926   \$87,423   \$115,349   \$54,078     Adjustments to Reconcile Operating Income to Net Cash Provided Operating Income (Loss)   7,926   7,926   7,926   7,926   7,926   7,926   7,926   7,926   7,926   7,926   7,926   7,926   7,926   7,926   7,926   7,926   7,926   7,926   7,926   7,926   7,926   7,926   7,926   7,926   7,926   7,926   7,926   7,926   7,926   7,926   7,926   7,926   7,926   7,926   7,926   7,926   7,926   7,926   7,926   7,926   7,926   7,926   7,926   7,926   7,926   7,926   7,926   7,926   7,926   7,926   7,926   7,926   7,926   7,926   7,926   7,926   7,926   7,926   7,926   7,926   7,926   7,926   7,926   7,926   7,926   7,926   7,926   7,926   7,926   7,926   7,926   7,926   7,926   7,926   7,926   7,926   7,926   7,926   7,926   7,926   7,926   7,926   7,926   7,926   7,926   7,926   7,926   7,926   7,926   7,926   7,926   7,926   7,926   7,926   7,926   7,926   7,926   7,926   7,926   7,926   7,926   7,926   7,926   7,926   7,926   7,926   7,926   7,926   7,926   7,926   7,926   7,926   7,926   7,926   7,926   7,926   7,926   7,926   7,926   7,926   7,926   7,926   7,926   7,926   7,926   7,926   7,926   7,926   7,926   7,926   7,926   7,926   7,926   7,926   7,926   7,926   7,926   7,926   7,926   7,926   7,926   7,926   7,926   7,926   7,926   7,926   7,926   7,926   7,926   7,926   7,926   7,926   7,926   7,926   7,926   7,926   7,926   7,926   7,926   7,926   7,926   7,926   7,926   7,926   7,926   7,926   7,926   7,926   7,926   7,926   7,926   7,926   7,926   7,926   7,926   7,926   7,926	Proceeds from Sale of Capital Assets		-		1		1_		197
Interest Revenue	Net Cash Provided (Used) by Capital Financing Activities				(12)		(12)		(53,280)
Interest Revenue	Oct Floor Control of Advantage								
Net Cash Provided (Used) by Investing Activities   7,383   21   7,404   621     Net Increase (Decrease) in Cash/Cash Equivalents   32,946   1,402   34,348   4,727     Cash/Cash Equivalents - Beginning of Year   300,373   16,276   316,649   181,695     Cash/Cash Equivalents - End of Year   \$333,319   \$17,678   \$350,997   \$186,426     Reconciliation of Operating Income (Loss) to Net Cash Provided (Used) by Operating Activities   70,000   70,000     Operating Income (Loss) to Net Cash Provided (Used) by Operating Activities   70,000   70,000     Operating Income (Loss) to Net Cash Provided by Operating Income to Net Cash Provided by Operating Activities   70,000   70,000     Depreciation Expense   7,000   7,000   7,000   7,000   7,000     Depreciation Expense   7,000   7,000   7,000   7,000   7,000     Depreciation Expense   7,000   7,000   7,000   7,000   7,000     Inventories   7,000   7,000   7,000   7,000   7,000     Inventories   7,000   7,000   7,000   7,000   7,000     Deferred Outflow   7,000   7,000   7,000   7,000   7,000     Deferred Outflow   7,000   7,000   7,000   7,000     Account Payable   435   5,994   6,429   15,966     Accound Payroll Expenses   7,000   7,000   7,000   7,000     Account Payable   435   5,994   6,429   15,966     Accound Payroll Expenses   7,000   7,000   7,000   7,000     Account Payable   435   5,994   6,429   15,966     Accound Payroll Expenses   7,000   7,000   7,000   7,000     Account Payable   435   5,994   6,429   15,966     Accound Payroll Expenses   7,000   7,000   7,000   7,000     Account Payable   435   5,994   6,429   15,966     Accound Payroll Expenses   7,000   7,000   7,000   7,000     Account Payable   435   5,994   6,429   15,966     Account Payroll Expenses   7,000   7,000   7,000   7,000     Account Payable   435   5,994   5,848   15,849   15,460     Account Payable   435   5,994   5,848   15,849   15,460     Account Payable   4,000   7,000   7,000   7,000     Account Payable   7,000   7,000   7,000   7,000   7,000   7,000     Account Payable   7,000   7,00			7 383		21		7.404		621
Net Increase (Decrease) in Cash/Cash Equivalents         32,946         1,402         34,348         4,727           Cash/Cash Equivalents - Beginning of Year         300,373         16,276         316,649         181,698           Cash/Cash Equivalents - End of Year         \$ 333,319         \$ 17,678         \$ 350,997         \$ 186,426           Reconciliation of Operating Income (Loss) to Net Cash Provided (Used) by Operating Income (Loss) to Net Cash Provided (Used) by Operating Income (Loss)         \$ 27,926         \$ 87,423         \$ 115,349         \$ 54,078           Adjustments to Reconcile Operating Income to Net Cash Provided by Operating Activities         \$ 27,926         \$ 87,423         \$ 115,349         \$ 54,078           Adjustments to Reconcile Operating Income to Net Cash Provided by Operating Activities         \$ 3,481         3,481         16,755           Depreciation Expense         \$ 3,481         3,481         16,755           Decrease (Increase) in Assets         \$ 3,481         3,481         16,755           Accounts Receivable         \$ (1,384)         \$ (1,453)         \$ (2,837)         4,578           Interfund Balances         \$ (84)         1,869         1,785         \$ (3,000)           Inventories         \$ (84)         1,869         1,785         \$ (3,000)           Increase (Decrease) in Liabilities	interest revenue	-	7,505				7,404		021
Cash/Cash Equivalents - Beginning of Year         300,373         16,276         316,649         181,699           Cash/Cash Equivalents - End of Year         \$ 333,319         \$ 17,678         \$ 350,997         \$ 186,426           Reconciliation of Operating Income (Loss) to Net Cash Provided (Used) by Operating Activities           Operating Income (Loss)         \$ 27,926         \$ 87,423         \$ 115,349         \$ 54,078           Adjustments to Reconcile Operating Income to Net Cash Provided by Operating Activities           Depreciation Expense         \$ 3,481         3,481         16,755           Decrease (Increase) in Assets         \$ 3,481         3,481         16,755           Accounts Receivable         (1,384)         (1,453)         (2,837)         4,578           Interfund Balances         (84)         1,869         1,785         (8,000           Inventories         \$ 2         6,933         (893)         (8,000           Inventories         \$ 2         1,037         1,037         2,671           Increase (Decrease) in Liabilities         \$ 2         5,994         6,429         (15,966           Accounts Payable         435         5,994         6,429         (15,966           Accured Payroll Expenses         \$ 61         61	Net Cash Provided (Used) by Investing Activities		7,383		21		7,404		621
Cash/Cash Equivalents - End of Year   \$ 333,319   \$ 17,678   \$ 350,997   \$ 186,426	Net Increase (Decrease) in Cash/Cash Equivalents		32,946		1,402		34,348		4,727
Reconciliation of Operating Income (Loss) to Net Cash Provided (Used) by Operating Activities	Cash/Cash Equivalents - Beginning of Year		300,373		16,276		316,649		181,699
Clused by Operating Activities	Cash/Cash Equivalents - End of Year	\$	333,319	\$	17,678	\$	350,997	\$	186,426
Adjustments to Reconcile Operating Income to Net Cash   Provided by Operating Activities   Property Leased, Accounts Receivable   Provided by Operating Activities   Property Leased, Accrued Payolide (Used) by Operating Activities   Property Leased, Accrued or Acquired   Property Leased, Accrued Payolide and Financing Activities   Property Leased, Accrued Payolide of Page 1	Reconciliation of Operating Income (Loss) to Net Cash Provided								
Adjustments to Reconcile Operating Income to Net Cash Provided by Operating Activities  Depreciation Expense - 3,481 3,481 16,755  Decrease (Increase) in Assets  Accounts Receivable (1,384) 1,869 1,785 (8,000 19,000 19,000 19,000 19,000 19,000 19,000 19,000 19,000 19,000 19,000 19,000 19,000 19,000 19,000 19,000 19,000 19,000 19,000 19,000 19,000 19,000 19,000 19,000 19,000 19,000 19,000 19,000 19,000 19,000 19,000 19,000 19,000 19,000 19,000 19,000 19,000 19,000 19,000 19,000 19,000 19,000 19,000 19,000 19,000 19,000 19,000 19,000 19,000 19,000 19,000 19,000 19,000 19,000 19,000 19,000 19,000 19,000 19,000 19,000 19,000 19,000 19,000 19,000 19,000 19,000 19,000 19,000 19,000 19,000 19,000 19,000 19,000 19,000 19,000 19,000 19,000 19,000 19,000 19,000 19,000 19,000 19,000 19,000 19,000 19,000 19,000 19,000 19,000 19,000 19,000 19,000 19,000 19,000 19,000 19,000 19,000 19,000 19,000 19,000 19,000 19,000 19,000 19,000 19,000 19,000 19,000 19,000 19,000 19,000 19,000 19,000 19,000 19,000 19,000 19,000 19,000 19,000 19,000 19,000 19,000 19,000 19,000 19,000 19,000 19,000 19,000 19,000 19,000 19,000 19,000 19,000 19,000 19,000 19,000 19,000 19,000 19,000 19,000 19,000 19,000 19,000 19,000 19,000 19,000 19,000 19,000 19,000 19,000 19,000 19,000 19,000 19,000 19,000 19,000 19,000 19,000 19,000 19,000 19,000 19,000 19,000 19,000 19,000 19,000 19,000 19,000 19,000 19,000 19,000 19,000 19,000 19,000 19,000 19,000 19,000 19,000 19,000 19,000 19,000 19,000 19,000 19,000 19,000 19,000 19,000 19,000 19,000 19,000 19,000 19,000 19,000 19,000 19,000 19,000 19,000 19,000 19,000 19,000 19,000 19,000 19,000 19,000 19,000 19,000 19,000 19,000 19,000 19,000 19,000 19,000 19,000 19,000 19,000 19,000 19,000 19,000 19,000 19,000 19,000 19,000 19,000 19,000 19,000 19,000 19,000 19,000 19,000 19,000 19,000 19,000 19,000 19,000 19,000 19,000 19,000 19,000 19,000 19,000 19,000 19,000 19,000 19,000 19,000 19,000 19,000 19,000 19,000 19,000 19,000 19,000 19,000 19,000 19,000 19,000 19,000 19,000 19,000 19,000 19,000 19,000 19,000 19,000 19,	(Used) by Operating Activities								
Provided by Operating Activities   Depreciation Expense   - 3,481   3,481   16,755     Decrease (Increase) in Assets   - 3,481   16,755     Accounts Receivable   (1,384)   (1,453)   (2,837)   4,578     Interfund Balances   (84)   1,869   1,785   (8,000     Inventories   - (893)   (893)   (1,323     Other Assets   (144     Deferred Outflows   - 1,037   1,037   (2,671     Increase (Decrease) in Liabilities   61   61   384     Change in Compensated Absences   - 61   61   384     Change in Compensated Absences   - 61   61   384     Change in Compensated Absences   - 5,848   5,848   18,492     Net Pension Liability   - (6,023)   (6,023)   (19,056     Other Accruals   (988)   830   (158)   (158)     Total Adjustments   (2,021)   10,747   8,726   (2,476     Net Cash Provided (Used) by Operating Activities   \$25,905   98,170   \$124,075   \$51,602     Non Cash Investing, Capital and Financing Activities   Property Leased, Accrual or Acquired     - 10,066     Decrease (Increase) in Liability       Non Cash Investing, Capital and Financing Activities       Property Leased, Accrual or Acquired	Operating Income (Loss)	\$	27,926	\$	87,423	\$	115,349	\$	54,078
Provided by Operating Activities   Depreciation Expense   - 3,481   3,481   16,755     Decrease (Increase) in Assets	Adjustments to Reconcile Operating Income to Net Cash								
Decrease (Increase) in Assets	Provided by Operating Activities								
Accounts Receivable			-		3,481		3,481		16,755
Interfund Balances   (84)   1,869   1,785   (8,000   1,785   1,785   1,785   1,785   1,785   1,785   1,785   1,785   1,785   1,785   1,785   1,785   1,785   1,785   1,785   1,785   1,785   1,785   1,785   1,785   1,785   1,785   1,785   1,785   1,785   1,785   1,785   1,785   1,785   1,785   1,785   1,785   1,785   1,785   1,785   1,785   1,785   1,785   1,785   1,785   1,785   1,785   1,785   1,785   1,785   1,785   1,785   1,785   1,785   1,785   1,785   1,785   1,785   1,785   1,785   1,785   1,785   1,785   1,785   1,785   1,785   1,785   1,785   1,785   1,785   1,785   1,785   1,785   1,785   1,785   1,785   1,785   1,785   1,785   1,785   1,785   1,785   1,785   1,785   1,785   1,785   1,785   1,785   1,785   1,785   1,785   1,785   1,785   1,785   1,785   1,785   1,785   1,785   1,785   1,785   1,785   1,785   1,785   1,785   1,785   1,785   1,785   1,785   1,785   1,785   1,785   1,785   1,785   1,785   1,785   1,785   1,785   1,785   1,785   1,785   1,785   1,785   1,785   1,785   1,785   1,785   1,785   1,785   1,785   1,785   1,785   1,785   1,785   1,785   1,785   1,785   1,785   1,785   1,785   1,785   1,785   1,785   1,785   1,785   1,785   1,785   1,785   1,785   1,785   1,785   1,785   1,785   1,785   1,785   1,785   1,785   1,785   1,785   1,785   1,785   1,785   1,785   1,785   1,785   1,785   1,785   1,785   1,785   1,785   1,785   1,785   1,785   1,785   1,785   1,785   1,785   1,785   1,785   1,785   1,785   1,785   1,785   1,785   1,785   1,785   1,785   1,785   1,785   1,785   1,785   1,785   1,785   1,785   1,785   1,785   1,785   1,785   1,785   1,785   1,785   1,785   1,785   1,785   1,785   1,785   1,785   1,785   1,785   1,785   1,785   1,785   1,785   1,785   1,785   1,785   1,785   1,785   1,785   1,785   1,785   1,785   1,785   1,785   1,785   1,785   1,785   1,785   1,785   1,785   1,785   1,785   1,785   1,785   1,785   1,785   1,785   1,785   1,785   1,785   1,785   1,785   1,785   1,785   1,785   1,785   1,785   1,785   1,785   1,785   1,785   1,785   1,785   1,785   1,785									
Inventories							,		4,578
Other Assets         -         -         -         -         -         (14           Deferred Outflows         -         1,037         1,037         (2,671           Increase (Decrease) in Liabilities         -         1,037         1,037         (2,671           Accounts Payable         435         5,994         6,429         (15,966           Accrued Payroll Expenses         -         61         61         384           Change in Compensated Absences         -         (4)         (4)         114           Deferred Inflows         -         5,848         5,848         18,492           Net Pension Liability         -         (6,023)         (6,023)         (19,050           Other Accruals         (988)         830         (158)         4,225           Total Adjustments         (2,021)         10,747         8,726         (2,476           Net Cash Provided (Used) by Operating Activities         \$ 25,905         98,170         \$ 124,075         \$ 51,602           Non Cash Investing, Capital and Financing Activities           Property Leased, Accrued or Acquired         -         -         -         -         -         -         -         -         -         -         -<			(84)						(8,000)
Deferred Outflows			-		(893)		(893)		(1,323)
Increase (Decrease) in Liabilities			-		-		-		(14)
Accounts Payable         435         5,994         6,429         (15,966)           Accrued Payroll Expenses         -         61         61         384           Change in Compensated Absences         -         (4)         (4)         114           Deferred Inflows         -         5,848         5,848         18,492           Net Pension Liability         -         (6,023)         (6,023)         (19,050)           Other Accruals         (988)         830         (158)         4,225           Total Adjustments         (2,021)         10,747         8,726         (2,476)           Net Cash Provided (Used) by Operating Activities         \$ 25,905         98,170         \$ 124,075         \$ 51,602           Non Cash Investing, Capital and Financing Activities         -         -         -         -         -         -         10,066			-		1,037		1,037		(2,671)
Accrued Payroll Expenses - 61 61 384 Change in Compensated Absences - (4) (4) 114 Deferred Inflows - 5,848 5,848 18,492 Net Pension Liability - (6,023) (6,023) (19,050 Other Accruals (988) 830 (158) 4,225  Total Adjustments (2,021) 10,747 8,726 (2,476) Net Cash Provided (Used) by Operating Activities \$25,905 \$98,170 \$124,075 \$51,602  Non Cash Investing, Capital and Financing Activities Property Leased, Accrued or Acquired 10,066									
Change in Compensated Absences         -         (4)         (4)         114           Deferred Inflows         -         5,848         5,848         18,492           Net Pension Liability         -         (6,023)         (6,023)         (19,050           Other Accruals         (988)         830         (158)         4,225           Total Adjustments         (2,021)         10,747         8,726         (2,476           Net Cash Provided (Used) by Operating Activities         \$ 25,905         \$ 98,170         \$ 124,075         \$ 51,602           Non Cash Investing, Capital and Financing Activities         -         -         -         -         -         10,066			435						(15,966)
Deferred Inflows   -   5,848   5,848   18,492     Net Pension Liability   -   (6,023)   (6,023)   (19,050     Other Accruals   (988)   830   (158)   4,225     Total Adjustments   (2,021)   10,747   8,726   (2,476     Net Cash Provided (Used) by Operating Activities   \$ 25,905   \$ 98,170   \$ 124,075   \$ 51,602     Non Cash Investing, Capital and Financing Activities   Froperty Leased, Accrued or Acquired   -   -   -   10,066     Other Accruals   18,492   18,492   19,050   19,050     Other Accruals   10,066   19,050   19,050     Other Accruals   10,066   19,050   19,050     Other Accruals   10,066   19,050     Other Accruals   10,066   19,050     Other Accruals   10,066     Other Accruals   10,050     Other Accruals   10			-						384
Net Pension Liability Other Accruals         -         (6,023) (8,023) (19,050)         (19,050) (158) (158)         (19,050) (158) (158)         (19,050) (158) (158)         (2,021) (158) (158)         (1,021) (158) (158) (158)         (2,476) (158) (158) (158)         (2,476) (158) (158) (158) (158)         (2,476) (158) (158) (158) (158) (158) (158) (158) (158) (158) (158) (158) (158) (158) (158) (158) (158) (158) (158) (158) (158) (158) (158) (158) (158) (158) (158) (158) (158) (158) (158) (158) (158) (158) (158) (158) (158) (158) (158) (158) (158) (158) (158) (158) (158) (158) (158) (158) (158) (158) (158) (158) (158) (158) (158) (158) (158) (158) (158) (158) (158) (158) (158) (158) (158) (158) (158) (158) (158) (158) (158) (158) (158) (158) (158) (158) (158) (158) (158) (158) (158) (158) (158) (158) (158) (158) (158) (158) (158) (158) (158) (158) (158) (158) (158) (158) (158) (158) (158) (158) (158) (158) (158) (158) (158) (158) (158) (158) (158) (158) (158) (158) (158) (158) (158) (158) (158) (158) (158) (158) (158) (158) (158) (158) (158) (158) (158) (158) (158) (158) (158) (158) (158) (158) (158) (158) (158) (158) (158) (158) (158) (158) (158) (158) (158) (158) (158) (158) (158) (158) (158) (158) (158) (158) (158) (158) (158) (158) (158) (158) (158) (158) (158) (158) (158) (158) (158) (158) (158) (158) (158) (158) (158) (158) (158) (158) (158) (158) (158) (158) (158) (158) (158) (158) (158) (158) (158) (158) (158) (158) (158) (158) (158) (158) (158) (158) (158) (158) (158) (158) (158) (158) (158) (158) (158) (158) (158) (158) (158) (158) (158) (158) (158) (158) (158) (158) (158) (158) (158) (158) (158) (158) (158) (158) (158) (158) (158) (158) (158) (158) (158) (158) (158) (158) (158) (158) (158) (158) (158) (158) (158) (158) (158) (158) (158) (158) (158) (158) (158) (158) (158) (158) (158) (158) (158) (158) (158) (158) (158) (158) (158) (158) (158) (158) (158) (158) (158) (158) (158) (158)			-				, ,		
Other Accruals         (988)         830         (158)         4,225           Total Adjustments         (2,021)         10,747         8,726         (2,476)           Net Cash Provided (Used) by Operating Activities         \$ 25,905         98,170         \$ 124,075         \$ 51,602           Non Cash Investing, Capital and Financing Activities         Property Leased, Accrued or Acquired         -         -         -         -         10,066			-						
Total Adjustments         (2,021)         10,747         8,726         (2,476)           Net Cash Provided (Used) by Operating Activities         \$ 25,905         \$ 98,170         \$ 124,075         \$ 51,602           Non Cash Investing, Capital and Financing Activities         Property Leased, Accrued or Acquired         10,066         - 10,066			(988)						(19,050) 4,225
Net Cash Provided (Used) by Operating Activities \$ 25,905 \$ 98,170 \$ 124,075 \$ 51,602  Non Cash Investing, Capital and Financing Activities  Property Leased, Accrued or Acquired 10,066									
Non Cash Investing, Capital and Financing Activities  Property Leased, Accrued or Acquired 10,066	·	•		\$		\$		\$	
Property Leased, Accrued or Acquired 10,066	Het Cash i Tovided (Casa) by Operating Activities	φ	20,500	Ÿ	50,170	φ	127,013	Ψ	51,002
Contributed Capital Assets - 1,666 370			-		-		-		10,066
	Contributed Capital Assets		-		1,666		1,666		370

# STATE OF MAINE STATEMENT OF FIDUCIARY NET POSITION FIDUCIARY FUNDS

June 30, 2015 (Expressed in Thousands)

	Pension (and Other Employee Benefit) Trusts	Private Purpose Trusts	Agency Funds	
Assets				
Equity in Treasurer's Cash Pool	\$ -	\$ 535	\$ 18,169	
Cash and Short-Term Investments	73,030	-	27	
Receivables, Net of Allowance for Uncollectibles:				
Interest and Dividends	5,449	-	-	
Due from Brokers for Securities Sold	773	-	-	
Other	30,294	-	-	
Investments at Fair Value:				
Equity Securities	3,092,985	-	-	
Common/Collective Trusts	9,937,851	-	-	
Other	-	16,782	-	
Restricted Deposits and Investments	-	-	167	
Securities Lending Collateral	148,125	-	-	
Due from Other Funds	-	28,265	-	
Investments Held on Behalf of Others	-	-	56,139	
Capital Assets - Net of Depreciation	9,133	-	-	
Other Assets		5,853	5,491	
Total Assets	13,297,640	51,435	79,993	
Liabilities				
Accounts Payable	47,298	98	1,128	
Due to Other Funds	-	9	3,849	
Due to Brokers for Securities Purchased	620	-	-	
Agency Liabilities	-	-	74,972	
Obligations Under Securities Lending	148,125	-	-	
Other Accrued Liabilities	26,063	-	44	
Total Liabilities	222,106	107	79,993	
Net Position				
Held in Trust for Pension, Disability, Death,				
Group Life Insurance Benefits and Other Purposes	13,075,534	51,328		
Total Net Position	\$ 13,075,534	\$ 51,328	\$ -	

## STATE OF MAINE STATEMENT OF CHANGES IN FIDUCIARY NET POSITION FIDUCIARY FUNDS

Fiscal Year Ended June 30, 2015 (Expressed in Thousands)

	Pension (and Other Employee Benefit) Trusts	Private Purpose Trusts
Additions:		
Contributions:		
Members	\$ 169,551	\$ -
State and Local Agencies	290,509	-
Other Contributing Entity	147,283	-
Investment Income (Loss):		
Net Increase (Decrease) in the Fair Value of Investments	168,510	475
Interest and Dividends	133,172	137
Securities Lending Income	600	-
Less Investment Expense:		
Investment Activity Expense	54,915	-
Securities Lending Expense	(1,561)	-
Net Investment Income (Loss)	248,928	612
Miscellaneous Revenues	-	10,992
Transfers In	<del>_</del>	589
Total Additions	856,271	12,193
Deductions:		
Benefits Paid to Participants or Beneficiaries	913,568	89
Refunds and Withdrawals	70,200	-
Administrative Expenses	12,198	190
Claims Processing Expense	819	-
Transfers Out	<del>_</del>	6,004
Total Deductions	996,785	6,283
Net Increase (Decrease)	(140,514)	5,910
Net Position:		
Held in Trust for Pension, Disability, Death, Group		
Life Insurance Benefits and Other Purposes:	10.010.010	45.440
Beginning of Year	13,216,048	45,418
End of Year	\$ 13,075,534	\$ 51,328

### STATE OF MAINE STATEMENT OF NET POSITION COMPONENT UNITS

June 30, 2015 (Expressed in Thousands)

	Finance Authority of Maine	Maine Community College System	Maine Health and Higher Educational Facilities Authority	Maine Municipal Bond Bank
Assets				
Current Assets:				
Equity in Treasurer's Cash Pool	\$ 29,650	\$ 6,428	\$ 3,790	\$ -
Cash and Cash Equivalents	5,100	18,642	3,417	567
Investments Restricted Assets:	46,209	44,847	37,116	22,030
Restricted Deposits and Investments	_	_	28,020	230,890
Inventories	_	1,321	-	-
Receivables, Net of Allowance for Uncollectibles:		-,		
Loans Receivable	-	-	40,525	-
Notes Receivable	-	-	-	-
Other Receivables	244	8,342	254	1,246
Due from Other Governments	83	-	-	133,380
Due from Primary Government	-	1,550	-	-
Loans Receivable from Primary Government	-			49,369
Other Current Assets	1,039	1,904	778	45,161
Total Current Assets	82,325	83,034	113,900	482,643
Noncurrent Assets:				
Equity in Treasurer's Cash Pool	10,102	2,190	1,291	-
Restricted Assets:	.,	,	,	
Restricted Deposits and Investments	-	1,645	94,439	168,532
Investments	-	14,037	-	-
Receivables, Net of Current Portion:				
Loans Receivable	-	-	715,927	-
Notes Receivable	23,404	-	-	-
Other Receivables	-	-	-	-
Due from Other Governments	-	-	-	1,279,453
Due from Primary Government	-	-	-	-
Loans Receivable from Primary Government	-	12.613	-	427,819
Post-Employment Benefit Asset Capital Assets - Net of Depreciation	1,460	175,525	-	483
Other Noncurrent Assets	1,460	175,525	-	403
Total Noncurrent Assets	34,966	206,010	811,657	1,876,287
Total Notice No. 7 Cooks	01,000			1,010,201
Total Assets	117,291	289,044	925,557	2,358,930
Deferred Outflows of Resources	\$ -	\$ 14,053	\$ -	\$ 31,169
Liabilities				
Current Liabilities:				
Accounts Payable	\$ 3,938	\$ 7,343	\$ 64	\$ 292
Accrued Payroll	-	-	-	-
Compensated Absences	-	2,259	-	-
Due to Other Governments	-	-	257	475
Due to Primary Government Amounts Held Under State & Federal Loan Programs	-	-	-	52,577 33,205
Bonds and Notes Payable	808	735	41,935	150,801
Obligations Under Capital Leases	-	36	- 1,555	150,001
Accrued Interest Payable	_	-	18,678	12,381
Unearned Revenue	1,164	2.285	1,918	3,929
Other Current Liabilities	31,364	9,339	-	-
Total Current Liabilities	37,274	21,997	62,852	253,660
Long-Term Liabilities:			200	404
Due to Other Governments	20.070	-	306	461
Amounts Held Under State & Federal Loan Programs	39,279 535	20.454	805,710	1 466 610
Bonds and Notes Payable Obligations Under Capital Leases	-	22,151 2,237	003,710	1,466,610
Net Pension Liability		59,711		672
Other Post-Employment Benefits Obligation	_	-	-	-
Other Noncurrent Liabilities	-	-	-	-
Total Long-Term Liabilities	39,814	84,099	806,016	1,467,743
Total Liabilities	77,088	106,096	868,868	1,721,403
Deferred Inflows of Resources	\$ -	\$ 16,122	\$ -	\$ 325
Net Position				
Net Investment in Capital Assets	1,460	152,011		483
Restricted	17,641	37,274	-	596,165
Unrestricted	21,102	(8,406)	56,689	71,723
	21,102	(0,700)	30,000	. 1,720

Maine State Housing Authority	Maine Turnpike Authority	University of Maine System	Non-Major Component Units	Total
\$ -	\$ -	\$ 8,114	\$ 2,228	\$ 50,210
1,057	17,681	6,349	64,973	117,786
218,214	-	222,699	8,682	599,797
-	125,027	-	30,922	414,859
-	825	-	997	3,143
30,230	-	-	16,860	87,615
10	-	63	13,348	13,421
15,895	4,372	26,881	5,583	62,817
5,733	-	11,241	8,914	159,351
944	-	6,563	13,236	22,293
-	-	-	-	49,369
272,083	1,037 148,942	5,953 287,863	1,681 167,424	57,553 1,638,214
-	-	2,764	759	17,106
-	33,452	12,744	15,568	326,380
113,815	-	353,413	23,399	504,664
1,147,826	-	-	97,034	1,960,787
83	-	41,451	2,791	67,729
1,086	70	3,207	1,583	5,946
-	-	6 202	-	1,279,453
-	-	6,203	-	6,203
-	-	-	-	427,819 12,613
922	514,025	702,936	237,190	1,632,541
5,776	10,095	702,550	1,141	17,012
1,269,508	557,642	1,122,718	379,465	6,258,253
1,541,591	706,584	1,410,581	546,889	7,896,467
\$ 20,616	\$ 7,373	\$ 7,728	\$ 2,226	\$ 83,165
<u> </u>	7,5.0	Ψ 1,120	Ψ 2,220	Ψ 30,100
\$ 12,300	\$ 7,330	\$ 18,185	\$ 21,853	\$ 71,305
-	2,503	-	1,465	3,968
-	-	-	738	2,997
314	-	-	2,078	3,124
-	-	-	1,013	53,590
25.045	47.755	40.570	7.050	33,205
35,015	17,755	10,576 908	7,958 30	265,583 974
4,865	-	906	522	36,446
279	8,235	11,069	34,802	63,681
213	10,483	33,508	2,544	87,238
52,773	46,306	74,246	73,003	622,111
-	-	-	3,061	3,828 39,279
1,186,593	440,642	160,569	130,952	4,213,762
-		4,735	66	7,038
-	_	-	7,016	67,399
-	-	-	2,378	2,378
14,435	18,133	106,609	186	139,363
1,201,028	458,775	271,913	143,659	4,473,047
1,253,801	505,081	346,159	216,662	5,095,158
\$ 3,476	\$ -	\$ 1,609	\$ 4,825	\$ 26,357
922	124,930	540,593	219,628	1,040,027
277,700	72,904	366,252	79,061	1,446,997
26,308	11,042	163,696	28,939	371,093
\$ 304,930	\$ 208,876	\$1,070,541	\$ 327,628	\$ 2,858,117

# STATE OF MAINE STATEMENT OF ACTIVITIES COMPONENT UNITS

Fiscal Year Ended June 30, 2015 (Expressed in Thousands)

	Finance Authority of Maine		Authority of		Authority of		Authority of		Authority of		Authority of		Authority o		Authority of Maine		Authority of Maine		Authority of Maine		Authority of Maine		Authority of		(	Maine ommunity College System	and Edu Fa	ne Health I Higher cational cilities uthority	М	Maine unicipal and Bank																				
Expenses	\$	34,507	\$	140,271	\$	39,950	\$	71,158																																										
Program Revenues																																																		
Charges for Services		18,369		17,821		36,783		60,109																																										
Program Investment Income		149		99		-		5,923																																										
Operating Grants and Contributions		20,051		62,276		3,801		318																																										
Capital Grants and Contributions				10,482				23,638																																										
Net Revenue (Expense)		4,062		(49,593)		634		18,830																																										
General Revenues																																																		
Unrestricted Investment Earnings		335		(425)		76		113																																										
Non-program Specific Grants,																																																		
Contributions and Appropriations		-		57,831		-		-																																										
Miscellaneous Income		-		1,445		124		1,776																																										
Gain (Loss) on Assets Held for Sale		-		-		-		-																																										
Total General Revenues		335		58,851		200		1,889																																										
Change in Net Position		4,397		9,258		834		20,719																																										
Net Position, Beginning of the Year (as restated)		35,806		171,621		55,855		647,652																																										
rear (as restated)		55,000		11 1,021		33,033		071,002																																										
Net Position, End of Year	\$	40,203	\$	180,879	\$	56,689	\$	668,371																																										

Maine State Housing Authority	Maine Turnpike Authority	University of Maine System	Non-Major Component Units	Total
\$ 220,341	\$ 101,350	\$ 685,347	\$ 203,764	\$1,496,688
68,817	123,607	290,295	50,393	666,194
16,102	-	1,822	61	24,156
147,314	-	166,031	113,807	513,598
		4,555	12,832	51,507
11,892	22,257	(222,644)	(26,671)	(241,233)
10	252	(499)	560	422
		,		
-	-	211,749	19,045	288,625
-	5,402	-	1,374	10,121
-	(32)	(841)	1,615	742
10	5,622	210,409	22,594	299,910
11,902	27,879	(12,235)	(4,077)	58,677
293,028	180,997	1,082,776	331,705	2,799,440
\$ 304,930	\$ 208,876	\$1,070,541	\$ 327,628	\$2,858,117

#### **NOTE 1 - SUMMARY OF SIGNIFICANT ACCOUNTING POLICIES**

The accompanying financial statements of the State of Maine (the State) have been prepared under guidelines established by generally accepted accounting principles (GAAP) as mandated by the Governmental Accounting Standards Board (GASB).

Preparation of the financial statements in conformity with GAAP requires management to make estimates and assumptions that affect the reported amounts and disclosures in the financial statements.

#### A. REPORTING ENTITY

For financial reporting purposes, the State of Maine's reporting entity includes the "primary government" and its "component units." The primary government includes all funds, organizations, agencies, boards, commissions and authorities. Component units are legally separate organizations for which the State is financially accountable. Component units can also be legally separate, tax exempt entities that raise and hold economic resources for the direct benefit of a governmental unit.

Financial accountability is defined in GASB Statement No. 14, *The Financial Reporting Entity*, as amended by GASB Statement No. 61, *The Financial Reporting Entity: Omnibus – an amendment of GASB Statements No. 14 and No. 34*. The State is financially accountable for those entities for which it appoints a voting majority of the governing board and either is able to impose its will on that entity or the entity may provide specific financial benefits to, or impose specific financial burdens on, the primary government. Entities for which the State does not appoint a voting majority of the governing board may be included if the organization is fiscally dependent on the primary government and there exists a financial benefit or burden relationship with the State. Entities that do not meet the specific criteria for inclusion may still be included if the nature and significance of its relationship with the primary government is such that exclusion would cause the reporting entity's financial statements to be misleading or incomplete.

Under GASB Statement No. 39, *Determining Whether Certain Organizations are Component Units, an Amendment of GASB Statement No. 14*, individually significant legally separate, tax-exempt entities that should be reported as component units if their resources are for the direct benefit of the State and the State can access those resources. Although the State has not identified any organizations that would qualify as direct component units of the State by meeting all of the criteria of GASB Statement No. 39, a few of the component units described later in this note have significant foundations that meet the criteria of GASB Statement No. 39.

#### **Blended Component Units**

Blended component units are entities that are legally separate from the State, but provide services entirely, or almost entirely to the State or otherwise exclusively, or almost exclusively, benefits the primary government even though they do not provide services directly to it. The State reports one blended component unit.

The Maine Governmental Facilities Authority (MGFA) is a legally separate organization that has its board appointed by the primary government and provides services entirely, or almost entirely, to the State. Its purpose includes assisting in the financing, acquisition, construction, improvement, reconstruction, and equipping of additions to structures designed for use as a court facility, State office or State activity space. In their separately issued financial statements, MGFA records a lease receivable from the State and a liability for bonds issued. However, in accordance with GASB, capital leases that exist between the State and MGFA are not recorded as leases in this report. The assets associated with these leases are reported in the government-wide statements along with the related debt. The corresponding debt service activity is recorded in the Governmental Funds. MGFA financial activity associated with servicing the debt is reported in an internal service fund. Therefore, the State reports MGFA's balances and transactions as though they were part of the primary government, using the blending method.

**Discrete Component Units** - Discrete component units are entities that are legally separate from the State but are either accountable to the State or related so closely to the State that exclusion would cause the State's financial statements to be misleading or incomplete. Component units that are not material to the State's financial statements have been excluded. The column labeled "Component Units" emphasizes these organizations' separateness from the State's primary government.

The State is able to impose its will upon these discretely presented component units whose boards of directors or boards of trustees are appointed by the Governor:

The Maine Community College System is Maine's comprehensive two-year college system and offers certificate, diploma and associate degree programs. The combined financial statements of the System include the activity of seven colleges, the central administrative office and the Center for Career Development (including the Maine Career Advantage and Maine Quality Centers programs), and its component unit, Maine Community College Educational Foundations.

The Maine Turnpike Authority (MTA) constructs, maintains and operates a turnpike at such a location approved by the State Highway Commission and to issue turnpike revenue bonds payable solely from revenues of the Authority's fiscal year ends December 31.

The University of Maine System is the State University governed by a single Board of Trustees. The combined financial statements of the System include the activity of seven universities, eight centers, the central administrative office, and its component units, which include several foundations and alumni associations that raise funds on the System's behalf.

There is a financial burden/benefit relationship between these entities and the State:

The Finance Authority of Maine provides commercial financing and loan guarantees to Maine businesses and educational financing to Maine students and their parents. The Authority also provides financial and other services for the NextGen College Investing Plan, Potato Marketing Improvement Fund Board, the Nutrient Management Fund Board, the Northern Maine Transmission Corporation, the Adaptive Equipment Loan Program Fund Board, the Fund Insurance Review Board, the Agricultural Marketing Loan Fund Board, and the Occupational Safety Program Fund Board. The Governor appoints the fifteen voting members of the Authority.

Maine Health & Higher Educational Facilities Authority (MHHEFA) – MHHEFA assists Maine health care institutions and institutions of higher education in undertaking projects involving the acquisition, construction, improvement, reconstruction and equipping of their facilities and the refinancing of existing indebtedness. The Authority, pursuant to the Student Loan Corporations Act of 1983, may also finance student loan programs of institutions of higher education. MHHEFA consists of twelve members, four of whom serve ex officio and must be the Superintendent of Financial Institutions, the Commissioner of Health and Human Services, the Commissioner of Education, and the Treasurer of State. The remaining eight members must be residents of the State appointed by the Governor.

The Maine Municipal Bond Bank issues bonds on behalf of counties, cities, towns, school administrative districts, community school districts, or other quasi-municipal corporations or eligible borrowers as designated by the Legislature (the "governmental units") within the State. The Governor appoints three residents of the State to the five-member Board of Commissioners. The remaining two members include the Treasurer of State and Superintendent of Financial Institutions who serve as commissioners, ex officio.

Maine State Housing Authority issues bonds to purchase notes and mortgages on residential units, both single and multi-family, for the purpose of providing housing for persons and families of low income in the State. The Authority also acts as an agent for the State in administering federal weatherization, energy conservation, fuel assistance and homeless grant programs and collecting and disbursing federal rent subsidies for low income housing. The Governor appoints five of the Authority's seven commissioners. The remaining two commissioners are the Treasurer of State and the Director of the Maine State Housing Authority, both of whom serve ex officio. The Authority's fiscal year ends on December 31.

The State's financial statements also include a fiduciary component unit:

Maine Public Employees Retirement System administers a public employee retirement system. It provides pension, death, and disability benefits to its members, which include employees of the State, some public school employees, employees of approximately 300 local municipalities and other public entities in Maine. The Governor appoints four of the Board's eight voting trustees. A fifth trustee is either the Treasurer of State or the Deputy Treasurer of State.

Complete financial statements of the major component units can be obtained directly from their respective administrative offices by writing to:

Finance Authority of Maine	Maine Health and Higher	Maine Public Employees	Maine Turnpike Authority
5 Community Dr.	Ed. Facilities Authority	Retirement System	2360 Congress Street
PO Box 949	PO Box 2268	46 State House Station	Portland, ME 04102
Augusta, ME 04332	Augusta, ME 04338	Augusta, ME 04333	·
Maine Community College	Maine Municipal Bond	Maine State Housing	University of Maine System
System	Bank	Authority	16 Central Street
323 State Street	PO Box 2268	89 State House Station	Bangor, ME 04401
Augusta, ME 04330	Augusta, ME 04338	353 Water Street	
-	-	Augusta, ME 04330	

#### **Related Organizations**

Officials of the State's primary government appoint a voting majority of the governing board of the Maine Veteran's Home. The primary government has no material accountability for this organization beyond making board appointments.

#### **B.** GOVERNMENT-WIDE AND FUND FINANCIAL STATEMENTS

#### **Government-Wide Financial Statements**

The Statement of Net Position and Statement of Activities report information on all non-fiduciary activities of the primary government and its component units. Primary government activities are distinguished between governmental and business-type activities. Governmental activities generally are financed through taxes, intergovernmental revenues, and other non-exchange revenues. Business-type activities are financed in whole or in part by fees charged to external parties for goods or services.

The *Statement of Net Position* presents the reporting entity's non-fiduciary assets, deferred outflows of resources, liabilities, deferred inflows of resources, and net position. Net position is reported in three components:

**Net investment in capital assets** component consists of capital assets, net of accumulated depreciation, reduced by the outstanding balances of bonds, mortgages, notes, or other borrowings that are attributable to the acquisition, construction, or improvement of those assets.

Restricted component of net position consists of restricted assets reduced by liabilities and deferred inflows of resources related to those assets. Generally, a liability relates to restricted assets if the asset results from a resource flow that also results in the recognition of a liability or if the liability will be liquidated with the restricted assets reported. Constraints placed on restricted components of net position are either externally imposed by creditors, grantors, contributors, and the like, or imposed by law through constitutional provisions or enabling legislation. The government-wide statement of net position reports \$582.3 million of restricted net position, of which \$42.8 million is restricted by enabling legislation.

**Unrestricted component of net position** consists of the net amount of assets, deferred outflows of resources, liabilities, and deferred inflows of resources that do not meet the definition of the two preceding categories. The unrestricted component of net position often is designated, to indicate that management does not consider it to be available for general operations and often have constraints on resources that are imposed by management, but can be removed or modified.

The *Statement of Activities* demonstrates the degree to which the direct expenses of a given function or segment is offset by program revenues. Direct expenses are those that are clearly identifiable within a specific function. Program revenues include 1) charges to customers or applicants who purchase, use, or directly benefit from goods, services, or privileges provided by a given function, and 2) grants and contributions that are restricted to meeting the operational or capital requirements of a particular function. Taxes and other items not meeting the definition of program revenues are instead reported as general revenues.

#### **Fund Financial Statements**

Separate financial statements are provided for governmental funds, proprietary funds, and fiduciary funds, even though the latter are excluded from the government-wide statements. Major individual governmental funds and major individual proprietary funds are reported as separate columns in the fund financial statements, with non-major funds being combined into a single column.

#### C. MEASUREMENT FOCUS, BASIS OF ACCOUNTING AND FINANCIAL STATEMENT PRESENTATION

#### **Measurement Focus and Basis of Accounting**

The government-wide statements are reported using the economic resources measurement focus and the accrual basis of accounting, as are the proprietary and fiduciary fund financial statements. Revenues are recorded when earned and expenses are recorded when a liability is incurred, regardless of the timing of cash flows. Property taxes are recognized as revenues in the year for which they are levied. Grants and similar items are recognized as revenues as soon as all eligibility requirements imposed by the provider have been met.

Proprietary funds distinguish operating revenues and expenses from nonoperating items. Operating revenues and expenses generally result from providing services and producing and delivering goods in connection with a proprietary fund's principal ongoing operations. All revenues and expenses not meeting this definition are reported as non-operating revenues and expenses.

Governmental fund statements are reported using the current financial resources measurement focus and the modified accrual basis of accounting. Revenues are recognized in the governmental funds when they become susceptible to accrual, generally when they become both measurable and available. "Available" means earned and collected or expected to be collected within the current period or soon enough thereafter to pay liabilities of the current period. For this purpose, the State generally considers revenues available if they are collected within 60 days of the end of the fiscal year.

Significant revenues susceptible to accrual include: income taxes, sales and use taxes, and other taxes; federal grants; federal reimbursements; and other reimbursements for use of materials and services. Revenues from other sources are recognized when received because they are generally not measurable until received in cash. Property taxes are recognized as revenue in the year for which they are levied, provided the "available" criterion is met.

The State Tax Assessor levies taxes on properties located in the unorganized territory of Maine by August 1 of each year, and on telecommunications personal properties statewide by March 30 of each year. Unorganized territory property taxes are due on October 1 and telecommunications personal property taxes are due on August 15. Formal collection procedures begin on November 1, and unpaid property taxes become a lien no later than March 15 of the fiscal year for which they are levied.

Expenditures are generally recorded when a liability is incurred. However, expenditures related to claims and judgments, debt service and compensated absences are recorded only when payment is due and payable.

#### **Financial Statement Presentation**

The State reports the following major governmental funds:

The *General Fund* is the State's primary operating fund. It accounts for all financial resources except those required to be accounted for in another fund.

The *Highway Fund* accounts for the regulation, construction and maintenance of State highways and bridges and is funded by motor fuel taxes, motor vehicle license and registration fees, special State appropriations, and other charges.

The Federal Fund accounts for grants and other financial assistance received from the federal government, including federal block grants, that are legally restricted to expenditures for purposes specified in the grant awards or agreements.

The *Other Special Revenue Fund* accounts for specific revenue sources that are legally required to be expended for specified purposes, and the related current liabilities, including some major capital projects that are not accounted for in the Highway and Federal Funds. Examples of the most significant types of revenue sources include: Fund for a Healthy Maine (tobacco settlement revenue), State municipal revenue sharing, hospital and service provider taxes, and oil transfer fees.

The State reports the following major enterprise fund:

The *Maine Employment Security Fund* receives contributions from employers and provides unemployment compensation benefits to eligible unemployed workers.

Additionally, the State reports the following fund types:

#### **Governmental Fund Types:**

Special Revenue Funds include operating fund activities financed by specific revenue sources that are legally restricted for specified purposes. An example is funds for acquisition of public reserved lands.

Capital Projects Funds account for the acquisition or construction of major capital assets and other programs financed by bond proceeds.

*Permanent Trust Funds* report resources that are legally restricted to the extent that only earnings, and not principal, may be used for purposes that benefit the government or its citizenry. An example is the Baxter State Park Fund.

#### **Proprietary Fund Types:**

*Enterprise Funds* report the activities for which fees are charged to external users for goods or services, such as the unemployment compensation program, lottery operations and transportation services.

*Internal Service Funds* provide goods or services primarily to other agencies or funds of the State, rather than to the general public. These goods and services include printing and mailing services, supplies warehousing, information technology, fleet management, risk management, health-related benefits, and financing for acquisition and construction of governmental facilities.

#### **Fiduciary Fund Types:**

Pension (and Other Employee Benefit) Trust Funds report resources that are required to be held in trust for members and beneficiaries of the State's pension, death and disability benefit plans. These resources are managed by the Maine Public Employees Retirement System (MPERS). The fund also reports resources that are required to be held in trust for members and beneficiaries of the State and for MPERS' retiree healthcare benefits. The investment trusts, managed by the Maine Public Employees Retirement System, hold the long-term investments. The trustees of the Healthcare Other Employee Benefit Trust Fund are the State Controller and State Treasurer.

*Private Purpose Trust Funds* report resources of all other trust arrangements in which principal and income benefit individuals, private organizations, or other governments. Examples include Abandoned Property, Public Reserved Lands and the Permanent School funds.

Agency Funds report assets and liabilities for deposits and investments entrusted to the State as an agent for others. Examples include amounts held for payroll withholdings, inmate and student guardianship accounts.

#### D. FISCAL YEAR-ENDS

All funds and discretely presented major component units are reported using fiscal years which end on June 30, except for the Maine Educational Loan Authority, Maine State Housing Authority and Maine Turnpike Authority, which utilize December 31 year-ends.

### E. ASSETS, DEFERRED OUTFLOWS OF RESOURCES, LIABILITIES, DEFERRED INFLOWS OF RESOURCES AND NET POSITION/FUND BALANCE

#### **Equity in Treasurer's Cash Pool**

The State pools cash and cash equivalents for a variety of State agencies and public sector entities. The pooled balances are reported at fair value. Interest earned on pooled cash is allocated to the various funds, generally based on their average equity balances. The Treasurer's Cash Pool has the general characteristics of a demand deposit account and is comprised primarily of prime commercial paper, repurchase agreements, U.S. Treasury Bills, U.S. Treasury Notes, and other U.S. Agency Obligations, certificates of deposit, and corporate bonds.

For component units that participate in the cash pool, equity is shown at fair value.

#### **Cash and Cash Equivalents**

Cash equivalents consist of short-term, highly liquid investments that are both readily convertible to known amounts of cash and are near maturity. On the Statement of Cash Flows, the amount reported as "Cash and Cash Equivalents" is equal to the total of the amounts reported on the Statement of Net Position as "Equity in Treasurer's Cash Pool," "Cash and Cash Equivalents," "Cash with Fiscal Agent," "Restricted Equity in Treasurer's Cash Pool," and "Restricted Deposits and Investments."

#### **Cash with Fiscal Agent**

Cash with Fiscal Agent in Governmental Funds represents cash that will be used for debt service on bonds and unspent proceeds of bonds and Certificates of Participation.

Cash with Fiscal Agent in Proprietary Funds represents proceeds of Certificates of Participation and other financing arrangements that have not been spent.

Other investments of the State are carried at fair value. Donated investments are stated at fair value at the date of donation.

#### **Investments Held on Behalf of Others**

These assets include amounts held by the State in a fiduciary capacity, acting as either a trustee or an agent for individuals, organizations or other funds. Generally, these investments are reported at fair value or at amortized cost which approximates fair value. The State also holds \$106 million of Workers' Compensation, \$53.7 million of Bureau of Insurance, and \$33 million of Maine Department of Labor surety bonds and letters of credit that are not reflected on the financial statements.

#### **Restricted Deposits and Investments**

Restricted deposits and investments include: unemployment tax receipts deposited with the United States Treasury that are drawn down to pay unemployment benefits; cash and investments of the Maine Governmental Facilities Authority, a blended component unit that has been independently audited; unspent bond proceeds, and funds invested in Certificates of Deposit and other investments at various financial institutions within the State. The financial institutions lend these deposits and investments to local commercial and agricultural enterprises to foster economic growth in Maine.

#### **Inventories**

The costs of materials and supplies of the Governmental Funds are reported as expenditures when purchased. Undistributed vaccines and food commodities are reported as inventory and unearned revenue in the Federal Fund. Revenues and corresponding expenditures are recognized when food stamps are used (EBT cards), and when vaccines and food commodities are issued. Inventories of materials and supplies in the Proprietary Funds are determined by physical counts and by perpetual inventory systems. Proprietary Fund inventories are stated at cost or average cost.

Inventories included in the component unit column are stated at the lower of cost or market (using the first-in, first-out method).

#### Receivables

Receivables consist primarily of amounts due to the State from taxpayers and service providers. Also included in receivables are amounts due but not yet remitted to the State from lottery sales by agents. Loans receivable for the primary government represent low interest financing arrangements to construct and modernize agricultural storage facilities and local commercial enterprises, as well as Department of Transportation loans to local governments. Receivables in the component units' column arise in the normal course of business. Receivables are stated net of estimated allowances for uncollectible amounts that are determined based upon past collection experience and aging of the accounts.

#### **Interfund Transactions and Balances**

Numerous transactions are made between funds to finance operations, provide services, and acquire or construct assets. To the extent that transactions between funds were not completed as of June 30, interfund receivables and payables have been recorded in the fund financial statements. Interfund receivables and payables have been eliminated from the Statement of Net Position.

Long-term loans made by one fund to another are classified as "Working Capital Advances Receivable" and "Working Capital Advances Payable." In the fund financial statements, advances receivable are offset by nonspendable fund balance designations indicating that the long-term loans do not constitute expendable financial resources.

#### **Due from/to Primary Government/Component Units**

Numerous transactions are made between the primary government and component units to finance operations, provide services, acquire or construct assets, or repay bonds. To the extent that transactions between funds were not completed as of June 30, "Due from Primary Government" and "Due to Component Unit" receivables and payables have been recorded. Three component units have December 31 year ends, therefore the "due to" and "due from" amounts may differ.

#### **Due from/to Other Governments**

Due from/to Other Governments represents amounts receivable from or payable to municipalities or the federal government. Due from Other Governments represents primarily federal grants receivable for Medicaid claims, other health and human services programs, and federal grants receivable for transportation-related expenditures. Due from Other Governments in the component units' column represents amounts receivable for grants, bond repayment and retirement benefits. Due to Other Governments primarily consist of amounts owed to municipalities for Municipal Revenue Sharing and the federal government for Medicaid cost recoveries from providers.

#### **Capital Assets**

Capital assets, which include land, buildings, equipment and infrastructure assets (e.g., roads, bridges, ramps and similar items), are reported in the government-wide statements and applicable fund financial statements. Capital assets that are used for governmental activities are only reported in the government-wide statements. The State capitalizes governmental fund buildings valued at \$1 million or more and proprietary fund buildings valued at \$100 thousand or more. Governmental fund equipment is capitalized at \$10 thousand or more and proprietary fund equipment is capitalized \$5 thousand or more. Governmental and proprietary fund software is capitalized at \$1 million or more. All land, regardless of value, is capitalized. Capital assets are recorded at cost or, if donated, at estimated fair market value at date of acquisition. In some instances, capital assets historical cost were not available. The costs of these assets at the date of acquisitions have been estimated.

In the government-wide statements, most capital assets are depreciated on a straight-line basis over the assets' estimated useful lives, which are 10-40 years for software, buildings and improvements, and 2-25 years for equipment. The State uses the modified approach for reporting its significant infrastructure assets. As long as the State maintains and preserves its infrastructure assets at pre-determined condition levels, maintenance costs are expensed and depreciation is not reported. This approach is discussed further in the Required Supplementary Information.

Capital assets of component units are capitalized upon purchase and depreciated over their estimated useful lives. Interest incurred during construction is capitalized. The estimated useful lives of fixed assets are 5–60 years for non-road structures and improvements and 3–15 years for equipment, furniture, fixtures and vehicles. Component units reflect infrastructure in improvements other than buildings and record depreciation expense on them. The Maine Turnpike Authority (MTA) uses the modified approach for reporting its significant infrastructure assets. As long as MTA maintains and preserves its infrastructure assets at pre-determined condition levels, maintenance costs are expensed and depreciation is not reported.

#### **Deferred Outflows of Resources**

Deferred outflows of resources are defined as a consumption of net assets by the government applicable to a future period; they increase net position, similar to assets. Note 15 provides further detail on the components of deferred outflows or resources.

#### **Accounts Payable**

Accounts payable represent the gross amount of expenditures or expenses incurred as a result of normal operations, but for which no actual payment has yet been issued to vendors/providers. Incurred but not paid (IBNP) Medicaid claims settlements are actuarially estimated. The IBNP estimate recorded at June 30, 2015 is \$205 million.

#### **Tax Refunds Payable**

The amount of collected or accrued tax revenues that will be refunded is estimated and accrued as a General Fund liability.

#### **Claims Payable**

Claims payable represent workers' compensation, retiree health, employee health, and other claims payable, including actual claims submitted and actuarially determined claims incurred but not reported. The actuarially determined claims liability is discounted and presented at net present value.

#### **Compensated Employee Absences**

In the government-wide statements and proprietary fund financial statements, compensated absences are recorded as a long-term liability as required by GASB. In the governmental fund financial statements, vested or accumulated leave is reported as an expenditure and fund liability when incurred upon retirement, termination or death. Sick and vacation payments to terminated employees as of June 30, 2015 but paid after the fiscal year end is also reported in the funds. In the discretely presented component units, employees' accumulated compensated absences are recorded as an expense and liability as the benefits accrue.

#### **Net Pension Liability**

For purposes of measuring the net pension liability and deferred outflows/inflows of resources related to pensions, and pension expense, information about the fiduciary net position of the Maine Public Employees Retirement System (MPERS) and additions/deductions from MPERS' fiduciary net position have been determined on the same basis as they are reported by MPERS. For this purpose, benefit payments (including refunds of employee contributions) are recognized when due and payable in accordance with the benefit terms. The primary government's proportionate share of pension amounts were further allocated to proprietary funds based on the salaries paid by each proprietary fund. Pension investments are reported at fair value. Note 9 provides further detail on the net pension liability.

#### **Deferred Inflows of Resources**

Deferred inflows of resources are defined as an acquisition of net assets by the government applicable to a future period; they decrease net position, similar to liabilities. Note 15 provides further detail on the components of deferred inflows.

#### **Loans Payable to Component Unit**

In the Statement of Net Position, the amount of bond proceeds received by a component unit for unmatured GARVEE, TransCap and Liquor Revenue bond proceeds is called "Loans Payable to Component Unit." The offsetting receivables are classified as "Loans Receivable from Primary Government."

#### **Long-Term Obligations**

In the government-wide statements and proprietary fund financial statements, long-term debt and other long-term obligations are recorded as liabilities.

In the fund financial statements, governmental fund types recognize the face amount of debt issued as other financing sources.

#### **Net Position/Fund Balances**

The difference between assets, deferred outflows of resources, liabilities and deferred inflows of resources is "Net Position" on the government-wide, proprietary, and fiduciary fund statements and "Fund Balances" on governmental fund statements.

#### **Fund Balance Restrictions**

Fund balances for governmental funds have been classified in accordance with GASB Statement No. 54.

The State reported the following fund balance restrictions:

Nonspendable Fund Balance - indicates items that cannot be spent. This includes activity that is not in a spendable form (inventories, prepaid amounts, long-term portion of loans/notes receivable, or property held for resale unless those proceeds are restricted, committed or assigned) and activity that is legally or contractually required to remain intact, such as a principal balance in a permanent fund.

Restricted Fund Balances – include balances that are legally restricted for specific purposes due to constraints that are either externally imposed by creditors, grantors, contributors, or imposed by law through a constitutional provision or enabling legislation.

Committed Fund Balances – indicates assets can be used only for specific purposes pursuant to constraints imposed by a formal action of the Maine Legislature through Legislation passed into law.

Assigned Fund Balances – include amounts that are constrained by the State's intent to be used for a specific purpose, but are neither restricted nor committed. Legislative assignments include formal actions passed into law that lapse. Maine statute also set forth powers and duties of management. Assignments also include decisions made by management, including encumbrances. For governmental funds, other than the General Fund, this is the residual amount within the fund that is not restricted or committed.

*Unassigned Fund Balance* – is the residual amount of the General Fund not included in the four categories described above. Also, any deficit fund balances within the other governmental fund types are reported as unassigned.

#### F. REVENUES AND EXPENDITURES/EXPENSES

In the government-wide Statement of Activities, revenues and expenses are segregated by activity (governmental or business-type), then further by function (e.g., governmental support & operations, education, health & human services, etc.). Additionally, revenues are classified between program and general revenues. Program revenues include: charges to customers or applicants for goods, services, or privileges provided; operating grants and contributions; and capital grants and contributions. Internally dedicated resources are reported as general revenues, rather than as program revenue. General revenues include all taxes. Certain indirect costs are included in the program expenses reported for individual functions.

The State's policy is that restricted amounts are spent first when an expenditure is incurred for purposes for which both restricted and unrestricted (committed, assigned, or unassigned) amounts are available. Within unrestricted fund balance, the State's policy is that committed amounts are reduced first, followed by assigned amounts, and then unassigned amounts when expenditures are incurred for purposes for which amounts in any of those unrestricted fund balance classifications could be used.

In the governmental fund financial statements, expenditures are reported by function. Capital outlay expenditures for real property or infrastructure (e.g. highways) are included with expenditures by function.

Revenues and expenses of proprietary funds are classified as operating or nonoperating and are subclassified by object (e.g. general operations and depreciation). Operating revenues and expenses generally result from providing services and producing and delivering goods. All other revenues and expenses are reported as nonoperating, capital contributions, transfers or special items.

#### NOTE 2 – BUDGETING AND BUDGETARY CONTROL, AND LEGAL COMPLIANCE

#### **Appropriation Limits**

The total General Fund appropriation for each fiscal year of the biennium in the Governor's budget submission to the Legislature may not exceed the General Fund appropriation of the previous fiscal year multiplied by one plus the average real personal income growth rate, as defined in Title 5 Maine Revised Statutes Annotated (MRSA) § 1665, subsection 1, plus the average forecasted inflation rate. "Average forecasted inflation rate" means the average forecasted change in the Consumer Price Index underlying the revenue projections developed by the Revenue Forecasting Committee.

This appropriation limitation may be exceeded only by the amount of the additional costs or the lost federal revenue from the following exceptional circumstances: unfunded or under-funded new federal mandates; losses in federal revenues or other revenue sources; citizens' initiatives or referenda that require increased State spending; court orders or decrees that require additional State resources to comply with the orders or decrees; and sudden or significant increases in demand for existing State services that are not the result of legislative changes that increased eligibility or increased benefits.

The Governor may designate exceptional circumstances that are not explicitly defined, but meet the intent of, this statute. "Exceptional circumstances" means an unforeseen condition or conditions over which the Governor and the Legislature have little or no control. Exceptional circumstances do not apply to new programs or program expansions that go beyond existing program criteria and operation.

#### **Budget Stabilization Fund**

The Maine Budget Stabilization Fund, a fund designation established under Title 5 MRSA C. 142, is included in the negative \$80.4 million unassigned General Fund fund balance. Amounts in the stabilization fund may be expended only to offset a General Fund revenue shortfall. The Governor may also allocate funds for payment of death benefits for law enforcement officers, firefighters and emergency medical services personnel.

Balances in the fund do not lapse, but carry forward each year. Money in the fund may be invested with any earnings credited to the fund except when the fund is at its statutory cap. As the fourth priority before any other transfer, the State Controller is required to transfer 80 percent of the unappropriated surplus of the General Fund when the fund is not at its statutory cap. In accordance with the statute, the State Controller made the required transfer for fiscal year 2015. The State Controller transferred \$14.4 million from the General Fund reserve account in accordance with Public Law 2013, Chapter 595, Section X-2. Per Public Law 2013, Chapter 368, Section Z-1, \$4.0 million was transferred to the Budget Stabilization Fund from the General Fund unappropriated surplus.

The statutory cap for the fund is 12 percent of the total General Fund revenue received in the immediately preceding fiscal year. At the close of the fiscal year, the cap is based on the revenue received in the fiscal year being closed. Based on fiscal year 2015 actual General Fund revenue, the statutory cap at the close of fiscal year 2015 and during fiscal year 2015 was \$399.5 million. At the close of fiscal year 2015, the balance of the Maine Budget Stabilization Fund was \$111.1 million. No reductions to the Maine Budget Stabilization Fund balance are required when it exceeds the balance of the statutory cap as a result of a decline of General Fund revenue.

#### **Budget Stabilization Fund Activity**

(Expressed in Thousands)

Balance, beginning of year	\$ 68,271
Increase in fund balance	42,812
Balance, end of year	\$ 111,083

#### **Budget and Budgetary Expenditures**

The gross unified budget bills and budget document encompass resources from the General Fund, Highway Fund, Federal Expenditures Fund, Federal Block Grant Fund, Other Special Revenue Fund, internal service funds and enterprise funds. Separate gross unified budget bills must be submitted for the General Fund and the Highway Fund. All funds except trust and agency funds, bond funds and costs of goods sold expenditures in internal service funds and enterprise funds are subject to legislative allocation. The biennial budget sets forth proposed expenditures for the administration, operation and maintenance of the departments and agencies of the State Government; all interest and debt redemption charges during each fiscal year and all expenditures for capital projects to be undertaken and executed during each fiscal year. Within this structure, budgetary control by agency is maintained at the program and line category level. The State Budget Officer and the Governor must approve budget revisions during the year, reflecting program changes or intradepartmental administrative transfers.

Except in specific instances, only the Legislature may transfer appropriations between departments. Changes in appropriation, allocation, or funding for new programs are presented to the Legislature as a supplemental budgets or separate pieces of legislation. For the year ended June 30, 2015, the Legislature increased appropriations to the General Fund by \$45 million.

Actual expenditures did not exceed legislatively authorized appropriations at the Department level; therefore, the State complied with all related budget laws at the legal level.

#### Governmental Fund Balances - Restricted, Committed and Assigned

The State's fund balances represent: (1) restricted purposes, which include balances legally restricted for specific purposes due to constraints that are externally imposed by creditors, grantors, contributors, or laws or regulations of other governments; (2) committed purposes, which include balances that can only be used for specific purposes pursuant to constraints imposed by formal action of the Legislature; (3) assigned purposes, which includes balances that are constrained by government's intent to be used for specific purposes, but are neither restricted or committed. A summary of the nature and purpose of these fund balance types at June 30, 2015 are detailed on the following page.

#### **Governmental Fund Balances**

(Expressed in Thousands)

	N:	SIF	Re	estricted	Coı	nmitted	<u>A</u> :	ssigned
General Fund:								
Public Safety	\$	-	\$	496	\$	-	\$	-
All Other		4,154		1,929		-		-
Total	\$ -	4,154	\$	2,425	\$	-	\$	-
Highway Fund:	_				_			
Light Highway & Bridge Capital	\$	-	\$	23,944	\$	-	\$	-
All Other		-		16,105		-		-
Total	\$		\$	40,049	\$		\$	
Federal Fund:								
HHS Office of Family Independence	\$		\$	6,319	\$		\$	
HHS Office of Child and Family Services	Ф	-	Ф	2,229	Ф	-	Ф	-
HHS Substance & Mental Health		-		2,223		-		-
		-				-		-
Other General Support and Operations		-		1,483		-		-
Other Justice and Protection		-		1,331		-		-
Marine Resources		-		1,258		-		-
Highway and Bridge Construction		-		7,705		-		-
All Other	<u> </u>	726	<u> </u>	- 22.529	-		Ф.	
Total	\$	726	\$	22,528	\$		\$	
Other Special Revenue Fund:								
Agriculture & Conservation	\$	_	\$	21,618	\$	5,397	\$	1,393
Bonds for Highway & Bridge Construction	Ψ	_		118,903	Ψ	-	Ψ	-
Liquor Operation Revenue Fund Bonds				7,440		_		_
Environmental Protection		_		20,888		_		_
Fund for a Healthy Maine		_		-		8,448		_
GSO Other		-		71,346		7,849		-
HHS Centers for Disease Control		-		71,340				-
		-		-		7,418 3,441		-
HHS MaineCare (Medicaid Program)		-		-		5,441		5 976
HHS Others		-				-		5,876
HHS Other		-		13,485				3,468
Highway & Bridge Construction		-		32,433		-		-
Light Highway & Bridge Capital		-		12,000		2 470		-
Other Justice and Protection				-		3,470		-
Multimodal Transportation		-		-		11,353		-
Natural Resources Other		-		17,731		-		-
Professional & Financial Regulation		-		52,562		-		-
Public Safety		-		13,074		-		-
Workers Compensation Board		-		15,525		-		-
All Other	\$	206	- c	28,904	-	4,575	Ф.	10.727
Total	3	206	\$ 4	425,909	2	31,931	2	10,737
Other Governmental Funds:	N:	SIF	Re	estricted	Per	manent		
Permanent Funds - Baxter Park	\$			-	\$	6,927		
Permanent Funds - All Others		_	-	_	-	16,235		
Capital Projects - Highway & Bridge Construction		_		25,145		-		
Capital Projects - Multimodal Transportation		_		8,548		_		
Capital Projects - Higher Education		_		11,083		_		
Capital Projects - Public Safety		_		5,573				
Capital Projects - Agriculture & Conservation		_		2,228		_		
Capital Projects - Community & Economic Develop	1	_		9,882		_		
Capital Projects - Environmental Protection	•	_		1,727		_		
Special Revenue Funds - Baxter Park		_		74,238		_		
Special Revenue Funds - All Other		_		93		_		
Total	\$		\$	138,517	\$	23,162		
					_			

#### **NOTE 3 - ACCOUNTING CHANGES AND RESTATEMENTS**

#### **Accounting Changes**

During fiscal year ended June 30, 2015, the State implemented the following accounting standards:

GASB Statement No. 68, Accounting and Financial Reporting for Pensions; an amendment of GASB Statement No. 27. This Statement establishes standards for measuring and recognizing liabilities, assets, deferred outflows of resources and deferred inflows of resources, and expense/expenditures for pensions provided to employees of the primary government and its component units. It requires the State to record the State's proportionate share of the net pension liability in the government-wide financial statements and in the proprietary funds and component unit financial statements.

GASB Statement No. 68 was implemented simultaneously with the provisions of GASB Statement No. 71, *Pension Transition for Contributions Made Subsequent to the Measurement Date; an amendment of GASB* Statement No. 68. This standard allowed governments to record all beginning deferred inflows and deferred outflows associated with the pension. If all beginning balances could not identified practically, governments should only report deferred outflows for its pension contributions, if any, made subsequent to the measurement date of the beginning net pension liability but before the start of the government's fiscal year. The State of Maine implemented the Standard by recognizing only the employer contributions made between the measurement date and before the start of the government's fiscal year.

As a result of implementing these new standards, numerous changes were made to beginning balances as shown in the table below. Also see Note 9 for further information on pension reporting.

				(Expresse	d in mil	lions)		
		Gover	nment	al Activiti	es			ness-Type tivities
	Go	vernmental	In	ternal				
	Funds		Service		T	otal	Enterr	orise Funds
Net Pension Asset - Governmental Funds	\$	2.8	\$	-	\$	2.8	\$	-
Deferred Outflows - Employer Contributions		241.8		9.5		251.3		4.3
Net Pension Liability		(2,450.2)		(90.5)	(2	,540.7)		(40.9)
Net Position	\$	(2,205.6)	\$	(81.0)	\$ (2	,286.6)	\$	(36.6)

#### **Restatements – Primary Government**

Child Development Services (CDS) was previously reported as a blended component unit. After further investigation, the State determined that it did not meet the requirements to be blended. As a result, CDS is now reported as a non-major discrete component unit. Beginning net position for Governmental Activities in the Statement of Net Position decreased \$248 thousand and the governmental fund level fund balance decreased \$9 thousand.

In 2014 the State of Maine pledged the profits of the Alcoholic Beverage Enterprise fund to secure \$220.6 million of bonds issued by the Maine Municipal Bond Bank. As a result the State recorded a Due to Other Special Revenue (OSR) fund from the Alcoholic Beverages fund for \$183.5 million (the OSR fund also recorded a Deferred Inflow of Resources of \$183.5 million). After further review, the State has determined the Due to/Due from should not have been recorded. Additionally another \$4.8 million was determined to have been applicable to the 2014 transaction for the OSR fund. As a result, the beginning Net Position for the Alcoholic Beverages fund and Business Type Activities decrease by \$183.5 million and the beginning Net Position for the OSR fund and the Government Activities increased by \$4.8 million and \$183.5 million, respectively.

#### **Restatements - Component Units**

GASB Statements No. 68 and No. 71 were implemented for all component units with June 30 year-ends. Implementation for component units with December 31 year ends occurs in State fiscal year 2016. The cumulative effect of implementing GASB Statements No. 68 and No. 71 reduced beginning net position of discretely presented component units for a total of \$78.9 million. The net position reductions result primarily from the change in accounting of deferred bond issuance costs and certain deferred loan costs and fees that are no longer reported as assets. The net position of the Maine Community College System, Maine Municipal Bond Bank, and the University of Maine decreased by: \$61.8 million, \$.5 million and \$7.6 million. Three non-major discretely presented component units reduced their beginning net position as a result of implementing GASB Statements No. 68 and No. 71. Maine Educational Center for the Deaf and Hard of Hearing reduced its beginning net position \$4.6 million, Maine Maritime Academy reduced its net position by \$3.7 million, and Northern New England Passenger Rail Authority reduced its beginning net position \$.7 million.

As a result of the primary government restatement noted above, Child Development Services is reported as a discrete non-major component unit. The beginning net position of discrete component units increased by \$248 thousand.

#### NOTE 4 - DEFICIT FUND BALANCES/NET POSITION

Five internal service funds showed deficits for the fiscal year ended June 30, 2015. The Workers' Compensation Fund reported a deficit of \$26.4 million, which reflects accruals for actuarially determined claims payable. The Leased Space Fund had a deficit of \$4.2 million because rates charged were insufficient to cover expenses incurred. The Postal, Printing & Supply fund reported a deficit of \$4.7 million because expenses are recognized when incurred; however, related revenue is not earned until jobs are satisfactorily completed. All of the deficits mentioned above are expected to be funded by future service charges. The remaining two internal service funds, Financial and Personnel Services and Information Services, reported deficits of \$18.9 million and \$14.6 million, respectively. The deficit for those funds is the result of the restatement of beginning net position due to the implementation of GASB Statement No. 68.

Four enterprise funds showed deficits for the fiscal year ended June 30, 2015. Lottery, Maine Military Authority, Dirigo Health and Consolidated Emergency Communication Fund reported deficits of \$1.8 million, \$23.5 million, \$337 thousand and \$4.3 million, respectively. The deficit for those funds is the result of the restatement of beginning net position due to the implementation of GASB Statement No. 68.

The General Fund shows a deficit fund balance of \$73.8 million at June 30, 2015. This deficit is primarily due to the full recognition of the State's share of Medicaid liabilities at fiscal year end. The federal portion of these liabilities is also fully accrued, with an offsetting receivable from the federal government as allowed under Governmental Accounting Standards Board (GASB) Statement No. 33. Per GASB Statement No. 33, revenue associated with government mandated non-exchange transactions should be recognized when applicable eligibility requirements have been met and the resources are available. Medicaid is an entitlement program. Therefore, the funds are available when the payments for these liabilities are processed.

#### **NOTE 5 - DEPOSITS AND INVESTMENTS**

Title 5 MRSA § 135 governs the deposit and investment policies of the State of Maine Office of the Treasurer. The Treasurer may deposit State funds, including trust funds of the State, in any of the banking institutions (including trust companies, State or federal savings and loan associations, and mutual savings banks) organized under the laws of this State and any national bank or federal savings and loan association located in the State.

The State follows the practice of pooling cash and cash equivalents for a variety of State agencies and public sector entities. The Treasurer may invest funds that exceed current obligations, with the concurrence of the State Controller or the Commissioner of Administrative and Financial Services and the consent of the Governor.

Approved investments include bonds, notes, certificates of indebtedness, other obligations of the United States that mature not more than 36 months from the date of investment; repurchase agreements secured by obligations of the United States that mature within the succeeding 12 months; prime commercial paper; tax-exempt obligations that mature not more than 36 months from the date of investment and have a long-term rating of no less that "AA" or the equivalent; corporate bonds rated "AAA" that mature within 36 months from the date of investment; banker's acceptances with an original maturity not exceeding 180 days and rated in the highest short-term category by at least one nationally recognized securities rating organization (NRSRO); and "no-load" shares of an investment company registered under the Federal Investment Company Act of 1940, which are rated "AAAm" or "AAAm-G" by Standard & Poor's, or the equivalent by another NRSRO. Although authorized to do so, the Treasurer does not participate in the securities loan market.

Investment policies of the permanent trusts are governed by Title 5 MRSA § 138. The Treasurer, with the approval of the Commissioner of Administrative and Financial Services, the Superintendent of Financial Institutions and the Attorney General, shall invest the funds in securities that are legal investments in accordance with Title 9-B MRSA. The investments need not be segregated to the separate trusts, but the identity of each trust must be maintained. The Treasurer may enter into custodial care and servicing contracts or agreements negotiated in accordance with the laws of this State for the handling of funds held in trust.

No amounts exceeding 25 percent of the capital, surplus, and undivided profits of any trust company or national bank or 25 percent of the reserve fund and undivided profits of a mutual savings bank or State or federal savings and loan association, shall be on deposit in any one institution at any one time. This restriction does not apply to deposits subject to immediate withdrawal to meet the payment of any bonded debt or interest or to pay current bills or expenses of the State. Also exempt are deposits secured by the pledge of certain securities as collateral or fully covered by insurance.

With assistance from the Finance Authority of Maine, the Treasurer participates in a restricted deposit program to encourage banks to provide loans at two percent below market rate. The Treasurer may invest up to \$8 million in lending institutions at a two percent lower-than-market rate provided the lenders pass the rate reduction on to the borrowers. This program earmarks \$4 million for loans to agricultural enterprises and the other \$4 million are designated for commercial entities.

The Primary Government's Deposits and Investments excluding component units that are fiduciary in nature at June 30, 2015:

#### **Primary Government Deposits and Investments**

(Expressed in Thousands)

	ernmental ctivities	usiness- Type ctivities	P	Private urpose Frusts	Agency Funds		Total
Equity in Treasurer's Cash							
Pool	\$ 634,812	\$ 16,922	\$	535	\$18,169	\$	670,438
Cash and Cash Equivalents	266	2,163		-	27		2,456
Cash with Fiscal Agent	74,091	-		-	-		74,091
Investments	97,413	-		16,782	-		114,195
Restricted Equity in							
Treasurer's Cash Pool	77,160	-		-	-		77,160
Restricted Deposits and							
Investments	3,499	331,912		-	167		335,578
Investments Held on							
Behalf of Others	-	-		-	56,139		56,139
Other Assets	-	-		-	-		-
Total Primary Government	\$ 887,241	\$ 350,997	\$	17,317	\$74,502	\$ 1	1,330,057

*Interest Rate Risk* – Interest rate risk is the risk that changes in interest rates of debt investments will adversely affect the fair value of an investment. In general, the State holds securities to maturity. All debt securities are reported at full-term.

The following table provides the segmented time distribution of the Primary Government's investments at June 30, 2015:

			M	laturities in Y	ears		
			(Ex	pressed in Tho	usands)		
	Less				More	No	Fair
	than 1	1 - 5	6 - 10	11 - 20	than 20	Maturity	Value
Governmental and Business-T	ype Activities, ex	ccluding Non-M	ajor Special Re	venue and Peri	manent Funds		
US Instrumentalities	\$ 13,141	\$ 77,090	\$ -	\$ -	\$ -	\$ -	\$ 90,231
US Treasury Notes	-	109,435	-	_	_	_	109,435
Repurchase Agreements	-	-	-	_	_	_	-
Corporate Notes and Bonds	-	_	-	_	_	_	-
Commercial Paper	65,504	_	-	-	-	_	65,504
Certificates of Deposit	3,278	1,872	-	-	-	_	5,150
Money Market	-	-	-	_	_	_	-
Cash and Cash Equivalents	1,494	_	-	-	-	463,006	464,500
Unemployment Fund	-	_	-	-	-	331,912	331,912
Deposits with US Treasury	-	_	-	-	-	_	-
Private-Purpose Trusts, Agence US Instrumentalities	337	2,026	362	3	756	0	3,486
US Treasury Notes	1,462	13,424	3,239	3,518	85	151	21,878
Repurchase Agreements	-	-	-	-	_	_	-
Corporate Notes and Bonds	60	938	692	8,255	397	40,440	50,782
Other Fixed Income							· -
Securities	12,948	12	8,199	35	-	17,426	38,620
Commercial Paper	1,681	-	-	-	-	-	1,681
Certificates of Deposit	8,049	154	-	-	-	3,028	11,231
Money Market	-	_	-	-	-	2,552	2,552
Cash and Cash Equivalents	-	_	-	-	-	24,319	24,319
Equities	-	-	-	-	-	31,142	31,142
Other	-	-	-	-	-	3,540	3,540
	\$107,955	\$204,952	\$12,492	\$11,811	\$ 1,238	\$ 917,517	\$1,255,966
Other Assets							
Cash with Fiscal Agent							74,091
Total Primary Government							\$1,330,057

Credit Risk – Credit risk is the risk that an issuer or other counterparty to an investment will not fulfill its obligations. This credit risk is measured by the credit quality ratings of investments as described by nationally recognized statistical rating organizations. The State's investment policy limits its investments to those with high credit quality made by or with the advice and upon the due diligence of the State's independent investment advisor. The State limits credit risk in its trusts by ensuring that the fixed income credit quality at the time of purchase is a minimum bond rating of "A" by either Standard & Poor's or Moody's rating service. Fixed income holdings thereafter shall maintain a minimum bond rating of "BBB".

The Primary Government's total investments by credit quality rating as of June 30, 2015 are presented below:

Standard & Poor's Credit Rating (Expressed in Thousands)

	A1	A	AA	AAA	ВВ	BBB	Not Rated	Total
Governmental and B	usiness-Type A	ctivities, exclud	ling Non-Major Sp	pecial Revenue a	and Permanent I	Funds		
US Instrumentalities	\$ -	\$ -	\$ 88,226	\$ -	\$ -	\$ -	\$ 2,005	\$ 90,231
US Treasury Notes	-	-	109,435	-	-	-	-	109,435
Corporate Notes and Bonds	-	-	-	-	-	-	-	-
Commercial Paper	65,504	-	-	-	-	-	-	65,504
Money Market	-	-	-	-	-	-	-	-
Private-Purpose Trus  US Instrumentalities	ts, Agency Fun -	ds, and Non-M	Major Special Reve	enue and Perma	nent Funds -	-	1,222	3,486
US Treasury Notes	-	-	3,674	-	-	-	18,205	21,878
Corporate Notes and Bonds	-	862	384	23	-	583	48,930	50,782
Commercial Paper	1,681	-	-	-	-	-	-	1,681
Money Market	-	-	-	-	-	-	2,552	2,552
Other Fixed Income Securities Total Primary							3,540	3,540
Government	\$ 67,185	\$ 862	\$ 203,984	\$ 23	\$ -	\$ 583	\$ 76,453	\$ 349,090

Concentration of Credit Risk – Concentration of credit risk is the risk of loss attributed to the magnitude of a government's investment in a single issuer. The State limits concentration of credit risk in its trusts by requiring that no single stock represent more than seven percent of the total portfolio. There is no concentration of credit risk policy for the Treasurer's Cash Pool. At June 30, 2015, there were no investments that exceeded five percent of the Treasurer's Cash Pool.

Custodial Credit Risk - For investments, custodial credit risk is the risk that, in the event of a failure of the counterparty to a transaction, the State will not be able to recover the value of its investment or collateral securities that are in the possession of an outside party. The State limits its custodial credit risk for the Treasurer's Cash Pool by maintaining a file of the most recent credit rating analysis reports performed for each approved financial institution. The State also requires that all securities be perfected in the name of the State and held in third party safekeeping by a state approved custodian. Of the cash pool's \$5.9 million invested in non-negotiable certificates of deposit, none exceeded the FDIC insured amounts for the institutions at which they were held. The State does not have a policy regarding custodial credit risk for its trusts. The Percival P. Baxter Trust is held by the counterparty's trust department, but not in the State's name.

The fair value of the trust's investments as of June 30, 2015 was \$74.1 million and was comprised of the following (expressed in thousands):

U.S. Instrumentalities	\$ 1,122
US Treasury Notes	866
Corporate Notes and Bonds	1,932
Other Fixed Income Securities	12,995
Equities	54,606
Cash and Equivalents	714
Other	1,943
Total	\$ 74,178

The State and certain vendors contract with a fiscal intermediary, Clareon, for electronic disbursements from the State to its vendors. During fiscal year 2015 these disbursements, on average, exceeded \$155 million per month. The funds in transit are not collateralized and are not held by the State Treasurer. Until the vendor receives payment, the State retains some liability.

#### MAINE PUBLIC EMPLOYEES RETIREMENT SYSTEM

The Maine Public Employees Retirement System (the System) makes investments in a combination of equities, fixed income securities, infrastructure, private equity, real estate, mutual funds, commingled mutual and index funds, derivative financial instruments, and other investment securities established by the Trustee's investment policy.

Derivative Securities – Derivative financial instruments are financial contracts whose value depends on the value of one or more underlying assets, reference rates or financial indices. They include futures, forwards, options, and swap contracts. The System's investments in derivative securities only have nominal exposure to custodial credit risk. Credit risk is managed, in the case of exchange-traded derivatives, by the execution of trades through a clearinghouse and, in the case of over-the-counter transactions, by managers' due diligence assessment and approval of counterparties. Market risk is managed by imposing strict limits as to the types, amounts and degree of risk that investment managers may undertake. These limits are approved by the Board of Trustees and are monitored by the Chief Investment Officer.

Foreign currency forward contracts are used to hedge against the currency risk in the System's foreign equity and fixed income security portfolios. The System's fixed income managers invest in Collateralized Mortgage Obligations (CMOs) and Asset-Backed Securities to improve the yield or adjust the duration of the fixed income portfolio. At June 30, 2015, the System held no material positions in CMOs or Asset-Backed Securities. The System also invests in swaps. Interest rate swaps are used to adjust interest rate and yield curve exposures and substitute for physical securities.

Securities Lending - The System has also entered into agreements for securities lending transactions, which are collateralized in an amount generally valued at 102 percent (105 percent for international securities) of the market value of the securities loaned. All securities and loans can be terminated on demand by either the lender or the borrower.

Cash open collateral is invested in a short-term investment pool, the Core Limited Collateral Section. Cash collateral may also be invested separately in "term loans." At June 30, 2015 all of the collateral for securities lending is subject to custodial credit risk. The System believes that there is no credit risk as defined in GASB Statement No. 28 and GASB Statement No. 40. The collateral held and the market value of securities on loan for the System as of June 30, 2015 was \$301.5 million and \$294.4 million, respectively.

The following table details the System's derivative investments at June 30, 2015:

(Expressed in Thousands)

	20	015					
	Char	iges in				June 3	30, 2015
	Fair	Value	Fair Value at J	Notional			
			Classification	An	nount	An	nount
Futures:							
Equity Index Futures Contracts	\$	(95)	Investments	\$	-	\$	-

#### **COMPONENT UNITS**

Generally, component unit investment policies authorize investments in obligations of U.S. Treasury and Agency Securities, repurchase agreements, corporate bonds, certificates of deposit and money market funds. Some component units may invest in stocks, bonds, fixed income securities, mutual funds, commingled mutual funds and index funds, guaranteed investment contracts, real estate and other investment securities.

Certain component units also invest in the Treasurer's Cash Pool and comprise approximately 10 percent of pool assets. The component units reported their participation as either Cash and Cash Equivalents or Investments on their financial statements. The State reclassified \$67.3 million of the component units' participation to "Equity in Treasurer's Cash Pool" on the State's financial statements. In addition to the amounts reported, the State Treasurer's Cash Pool includes \$11 million, consisting of Finance Authority of Maine component unit fiduciary funds that, because of GASB Statement No. 34 reporting criteria, are not shown in the accompanying financial statements as invested in the Treasurer's Cash Pool.

#### **NOTE 6 - RECEIVABLES**

Receivable balances are segregated by type, and presented in the fund financial statements net of allowance for uncollectibles. The following tables disaggregate amounts considered to be uncollectible by fund and type of receivable as of the close of the fiscal year:

#### **Primary Government – Receivables**

(Expressed in Thousands)

							A	llowance		
	Taxes		<b>A</b> (	counts	T.	oans	Une	for collectibles	Dog	Net eivables
Governmental Funds:	Taxes	<u> </u>	A	Counts		Jans	Onc	offectibles	Rec	ervables
General	\$ 594	,302	\$	160,925	\$	1	\$	(216,445)	\$	538,783
		,693	Ф	2,498	Ф	1	Ф	(216,443)	Ф	24,985
Highway	22	,093		,		-		` ′		· ·
Federal		-		101,571		-		(35,346)		66,225
Other Special Revenue	11	,931		94,904		4,370		(15,609)		95,596
Other Governmental Funds						-				-
Total Governmental Funds	628	,926		359,898		4,371		(267,606)		725,589
Allowance for Uncollectibles	(145,	344)	(	(122,211)		(51)				
Net Receivables	\$ 483	,582	\$	237,687	\$	4,320			\$	725,589
Proprietary Funds:										
Employment Security	\$	-	\$	60,573	\$	-	\$	(24,855)	\$	35,718
Nonmajor Enterprise		-		29,454		-		(673)		28,781
Internal Service		-		2,514		-		-		2,514
Total Proprietary Funds		-		92,541		-		(25,528)		67,013
Allowance for Uncollectibles		-		(25,528)		-				
Net Receivables	\$		\$	67,013	\$	_			\$	67,013

#### **Component Units - Receivables**

(Expressed in Thousands)

							Al	lowance		
								For		Net
	Acc	ounts	Loan	S	1	Notes	Unco	ollectibles	Rec	eivables
Finance Authority of Maine	\$	244	\$	-	\$	28,901	\$	(5,497)	\$	23,648
Maine Community College System		9,403		-		-		(1,061)		8,342
Maine Health and Educational										
Facilities Authority		370	756	,452		-		(116)		756,706
Maine Municipal Bond Bank		1,246		-		-		-		1,246
Maine State Housing Authority		16,981	1,189	,476		120		(11,447)	1	,195,130
Maine Turnpike Authority		4,442		-		-		-		4,442
University of Maine System		35,375		-		42,939		(6,712)		71,602

#### **NOTE 7 - INTERFUND TRANSACTIONS**

Interfund receivables and payables represent amounts owed to one State fund by another, for goods sold or services received, or for borrowings to eliminate negative balances in the Treasurer's Cash Pool.

Balances due within one year are recorded as Due to/Due from Other Funds. The balances of current interfund receivables and payables as of June 30, 2015 were:

#### Interfund Receivables

(Expressed in Thousands)

				I	Oue to	Other Fu	nds			
Due from Other Funds		General	Highway Federal			S	Other Special Revenue		Other ernmental	
General	\$	-	\$	-	\$	1,467	\$	-	\$	-
Highway		10		2		12,859		1		-
Federal		36		1		82		5		-
Other Special Revenue		9,777		181		401		425		1,324
Other Governmental		-		-		-		-		-
Employment Security		-		-		106		-		-
Non-Major Enterprise		17		22		2		1		-
Internal Service		14,641		4,529		4,934		6,524		-
Fiduciary		28,265		-		-		-		-
Total	\$	52,746	\$	4,735	\$	19,851	\$	6,956	\$	1,324
	Em	ployment	No	n-Major	Ir	iternal				
Due from Other Funds	S	ecurity	En	terprise	S	ervice	Fic	duciary		Total
General	\$	-	\$	10,054	\$	5,075	\$	3,837	\$	20,433
Highway		-		-		5		-		12,877
Federal		-		-		-		-		124
Other Special Revenue		-		5,811		97		-		18,016
Other Governmental		-		-		-		-		-
Employment Security		-		-		-		-		106
Non-Major Enterprise		-		1		-		-		43
Internal Service		-		475		2,379		21		33,503
Fiduciary		-		-		-		-		28,265
Total	\$	-	\$	16,341	\$	7,556	\$	3,858	\$	113,367
					_					

Not included in the table above are interfund loans/advances, which are not expected to be repaid within one year. Postal, Printing & Supply (an internal service fund) owes \$111 thousand to the General Fund for operating capital.

Transfers are made in accordance with statutory authority. Significant transfers are used to 1) move revenues from the fund that statute requires to collect them to the fund that statute requires to expend them, 2) move receipts restricted to debt service from the funds collecting the receipts to the funds required to pay debt service as principal and interest payments come due, 3) use unrestricted revenues collected in the General Fund to finance various programs accounted for in other funds in accordance with budgetary authorizations, 4) move profits from the Lottery Fund, 5) transfer accumulated surpluses from other funds to the General Fund when

During fiscal year 2015, the State of Maine, in accordance with the legislatively authorized budget, recorded the following non-routine, nonrecurring transfers.

The Other Special Revenue Fund and the Dirigo Health Non-Major Enterprise Fund transferred \$6.8 and \$8.1 million, respectively, to the unappropriated surplus of the General Fund.

Interfund transfers for the year ended June 30, 2015, consisted of the following:

authorized by statute and 6) move profits from the Alcoholic Beverages Fund.

### Interfund Transfers (Expressed in Thousands)

	Transferred From											
Transferred To	(	General	н	Highway Federal			S	Other Special evenue	Other Governmental			
General	\$	-	\$	-	\$	7,475	\$	96,555	\$	-		
Highway		2,010		-		16,815		5,045		-		
Federal		78		-		-		13,494		-		
Other Special Revenue		175,671		5,334		2,791		-		1,988		
Other Governmental Funds		-		-		-		-		1,373		
Employment Security		-		-		115		-		-		
Non-Major Enterprise		-		4,916		-		-		-		
Internal Service		6,034		-		-		-		-		
Fiduciary		-		-		-		-		589		
Total	\$	183,793	\$	10,250	\$	27,196	\$	115,094	\$	3,950		

	iransterred from											
Transferred To	Employment Security		Non-Major Enterprise		Internal Service		Fic	Fiduciary		Total		
General	\$	-	\$	62,134	\$	250	\$	5,357	\$	171,771		
Highway		-		-		-		-		23,870		
Federal		286		-		-		-		13,858		
Other Special Revenue		171		44,733		-		647		231,335		
Other Governmental Funds		-		-		-		-		1,373		
Employment Security		-		-		-		-		115		
Non-Major Enterprise		-		-		-		-		4,916		
Internal Service		-		-		1,431		-		7,465		
Fiduciary		-		_		-		-		589		
Total	\$	457	\$	106,867	\$	1,681	\$	6,004	\$	455,292		

Transformed From

#### **NOTE 8 - CAPITAL ASSETS**

The following schedule details changes in capital assets for the governmental activities and business-type activities of the primary government for the fiscal year ended June 30, 2015:

#### Primary Government - Capital Assets

(Expressed in Thousands)

Beginning Increases and Deci	reases and	Ending	
Balance Other Additions De	eletions	Balance	
Governmental Activities:			
Capital assets not being depreciated:			
Land \$ 575,382 \$ 17,028 \$	646	\$ 591,764	
Construction in progress 109,989 46,928	26,061	130,856	
Infrastructure 2,761,257 27,926	1,151	2,788,032	
Total capital assets not being depreciated 3,446,628 91,882	27,858	3,510,652	
Capital assets being depreciated:			
Buildings 666,425 37,186	10,722	692,889	
Equipment 266,906 * 23,839	17,971	272,774	
Improvements other than buildings 71,780 * 8,945	-	80,725	
Software 74,621 * -	-	74,621	
Total capital assets being depreciated 1,079,732 69,970	28,693	1,121,009	
Less accumulated depreciation for:	_		
Buildings 277,778 * 19,263	6,999	290,042	
Equipment 179,686 * 18,872	16,945	181,613	
Improvements other than buildings 43,835 * 2,502	-	46,337	
Software 21,202 * 8,502	-	29,704	
Total accumulated depreciation 522,501 49,139	23,944	547,696	
Total capital assets being depreciated, net 557,231 20,831	4,749	573,313	
Governmental Activities Capital Assets, net \$ 4,003,859 \$ 112,713 \$	32,607	\$ 4,083,965	
Beginning		Ending	
	Deletions	Balance	
Business-Type Activities:			
Capital assets not being depreciated:			
Land \$ 2,255 \$ 132 \$	_	\$ 2,387	
Construction in progress 1,869 1,413	444	2,838	
Total capital assets not being depreciated 4,124 1,545	444	5,225	
Capital assets being depreciated:			
Buildings 4,395 260	_	4,655	
Equipment 32,268 318	14	32,572	
Improvements other than buildings 41,124 -	-	41,124	
Total capital assets being depreciated 77,787 578	14	78,351	
· — — — — — — — — — — — — — — — — — — —			
Less accumulated depreciation for:  Buildings 2,308 193		2,501	
Buildings 2,308 193 Equipment 9,986 1,561	12	11,535	
Improvements other than buildings 25,155 1,727	-	26,882	
Total accumulated depreciation 37,449 3,481	12	40,918	
		-	
Total capital assets being depreciated, net 40,338 (2,903)	2	\$ 42,658	
Business-Type Activities Capital Assets, net \$ 44,462 \$ (1,358) \$	446	× 47.658	

<sup>\*</sup> As restated

During the fiscal year, depreciation expense was charged to the following functions in the governmental activities column of the Statement of Activities for the primary government:

#### **Governmental Activities – Depreciation Expense**

(Expressed in Thousands)

	Amount	
Governmental Activities:		
Arts, Heritage and Cultural Enrichment	\$	24
Business Licensing and Regulation		389
Economic Development and Workforce Training		1,646
Education		344
Governmental Support and Operations		8,399
Health and Human Services		8,603
Justice and Protection		14,129
Natural Resources Development and Protection		3,345
Transportation Safety and Development		12,171
Total Depreciation Expense - Governmental Activities	\$	49,050

#### NOTE 9 - MAINE PUBLIC EMPLOYEES RETIREMENT SYSTEM

#### **OVERVIEW OF THE SYSTEM**

The Maine Public Employees Retirement System, formerly named the Maine State Retirement System (the System) is a component unit of the State of Maine. Title 5 MRSA C. 421, 423, and 425 authorized the establishment and administration of the defined benefit plans. The System administers two cost sharing multiple employer defined benefit plans, two single employer defined benefit plans and one closed agent multiple-employer defined benefit plan. All of these plans provide pension, disability, and death benefits to their members.

The State Employees and Teachers Plan (SETP) is a multiple-employer cost sharing plan with a special funding situation. The plan covers employees of the State and public school employees (defined by Maine law as teachers). The State of Maine is also a nonemployer contributing entity in that the State pays the unfunded actuarial liability on behalf of non-grant funded teachers. School districts contribute the normal cost, calculated actuarially, for their teacher members and directly pay the unfunded actuarial liability on behalf of grant funded teachers. The Participating Local Districts Plan (Consolidated PLD) covers employees of approximately 300 local municipalities and other public entities (Participating Local Districts, or PLDs) in Maine, each of which contracts for participation in the System under provisions of the relevant statutes.

The System also provides single employer defined benefit plans to cover State legislators and State Judicial employees and administers a closed agent, multiple-employer defined benefit plan (Agent PLD) which covers those employers for whom the System administered single employer plans at the time the PLD Consolidated Plan was implemented who opted not to join the Consolidated Plan.

In addition to administrating pension plans, the System invests funds accumulated for two OPEB Trusts. The Retiree Health Insurance Trust Fund accumulates assets to provide funding for the State's unfunded obligations for retiree health benefits. Trustees of the System were named Trustees of the Investment Trust Fund. The System also invests funds for the MainePERS OPEB Trust. The trust accumulates assets to provide funding for retiree health benefits and life insurance in retirement for qualified individuals who retire from the System. The Trustees of the System were named Trustees of the MainePERS OPEB Trust.

The System administers three defined contribution plans for employees of PLD's that elect to participate. At June 30, 2015, there were 67 employers participating in these plans. The 987 participants individually direct the \$27.2 million covered by the plans.

The System issues a publicly available comprehensive annual financial report that includes financial statements and required supplementary information (RSI) for the plan. The June 30, 2015 report may be obtained from the Maine Public Employees Retirement System, 46 State House Station, Augusta, ME 04333 or on-line at www.mainepers.org.

Total pension funds managed by the System are constitutionally restricted and held in trust for the payment of pension and related benefits to its members. OPEB funds are statutorily restricted for the payment of retiree healthcare. The System's Board of Trustees, in its fiduciary capacity, establishes the System's investment policies and their overall implementation. With respect to the SETP, the actuary prepares valuations for the State's portion of the SETP, including the segregation of teachers from employees.

The System also provides group life insurance under a plan administered by a third party insurance company and invests long-term assets for two Retiree Health Insurance Post-Employment Benefits Investment Trust Funds. Note 10 provides for further disclosure.

#### SUMMARY OF SIGNIFICANT ACCOUNTING POLICIES

The System's financial statements are prepared on the accrual basis of accounting. Pension contributions are recognized as additions in the period when they become due pursuant to formal commitments or statutory or contractual requirements. Investment income is recognized when earned. Contributions to defined contribution plans are recognized in the period they are contributed. Pension benefits and contributions and premium refunds are recognized as deductions when due and payable in accordance with Statutes. Benefits payable incurred but not reported are reflected as other liabilities. Distributions from defined contribution plans are recognized in the period the disbursement is made.

#### **PENSIONS**

For purposes of measuring the net pension liability, deferred outflows of resources and deferred inflows of resources related to pensions, and pension expense, information about the fiduciary net position of the defined benefit retirement plans and additions to or deductions from each plans' fiduciary net position have been determined on the same basis as they are reported by the System. The measurement period used is June 30, 2014. For this purpose, benefit payments (including refunds of employee contributions) are recognized when due and payable in accordance with the benefit terms. Investments are reported at fair value.

#### EMPLOYER ALLOCATIONS FOR COST-SHARING DEFINED BENEFIT RETIREMENT PROGRAMS

Schedules of Employer Allocations for the SETP are displayed separately for the two groups within the Plan, state employees being one group and teachers the second. This is to reflect the unique funding arrangement that currently exists within the Plan for teachers. Total employer contributions for the state employees group, adjusted for employer-specific liability contributions, were used as the basis for allocation. For the teacher group, total employer and non-employer contributions were the basis for the allocation, adjusted to remove the normal cost contributions paid by local school districts on behalf of their employees. This leaves contributions toward the unfunded liability of the Plan as the basis of allocation. This method of allocation properly distributes the collective net pension liability between the State of Maine as the non-employer contributing entity and those districts contributing towards the unfunded liability of the plan using grant funding.

The Schedules of Employer Allocations for the PLD Consolidated Plan reflect current year employer contributions, adjusted to remove contributions related to employer specific liabilities to the Plans. For the PLD Plan, certain employers have individual un-pooled pension assets resulting from the closure of individual single employer plans upon joining the PLD Consolidated Plan. For these employers, current year contributions are adjusted to reflect the gross contributions due for service prior to applying an offset from these assets, if applicable. An offset occurs when an employer with un-pooled pension assets held by the System chooses to use a portion of these assets to cover the cost of current contributions due.

#### MEMBERSHIP

State employees and teachers are covered under the Maine Public Employees Retirement System's State Employee and Teacher Retirement Program (SETP). State employees and public school teachers are required by law to become members of SETP when hired. Membership is optional for elected, appointed officials and substitute teachers. SETP also covers eligible employees of three non-major discretely presented State component units: Maine Community College System, Maine Educational Center for the Deaf and Hard of Hearing, and the Northern New England Passenger Rail Authority. At June 30, 2014 there were 229 employers, including the State of Maine, participating in the plan.

PLD employees become members of the Consolidated PLD plan when they are hired if their employer participates as a PLD in MainePERS at that time and if they meet the membership eligibility requirements in effect when they are hired. For some PLD employees, membership is optional. These employees include those employed by their PLD before the PLD joined MainePERS, those whose employers provide Social Security under a federal law, elected and appointed officials, and chief administrative officers. The Consolidated PLD plan includes employees of three component units of the State that have defined benefit plans: Maine Municipal Bond Bank, Maine Maritime Academy, and the Maine Public Employees Retirement System.

The System also administers two single employer retirement programs for specific State employees. The Legislative Retirement Program was established to provide a retirement program for those serving in the Maine Legislature. Except as provided otherwise by statute, membership in the Maine Legislative Retirement Program is mandatory for legislators entering service on or after December 3, 1986. The Judicial Retirement Program was established to provide a retirement program for Maine's judges. Membership in the Judicial Retirement Program is a condition of employment for all judges serving on or after December 1, 1984.

Membership in each single employer defined benefit plan consisted of the following at the measurement date of June 30, 2014:

## Employees of single employer covered by benefit terms

	Judicial	Legislative
Inactive employees or beneficiaries currently receiving benefits	67	153
Terminated participants:		
Vested	2	122
Inactive employees due refunds	1	94
Active employees	60	181
Total participants	130	550

## STATE EMPLOYEES AND TEACHERS PENSION PLAN BENEFITS

The System's retirement programs provide retirement benefits based on members' average final compensation and creditable service. Vesting occurs upon the earning of five years of service credit or the earning of one year of service credit immediately preceding retirement at or after normal retirement age. Normal retirement age for State employees and teachers is age 60, 62 or 65. The normal retirement age is determined by whether a member had met certain creditable service requirements on specific dates, as established by statute. The monthly benefit of members who retire before normal retirement age by virtue of having at least 25 years of service credit is reduced by a statutorily prescribed factor for each year of age that a member is below her/his normal retirement age at retirement. The System also provides disability and survivor benefits, which are established by statute for State employee and teacher members, and by contract with other participating employers under applicable statutory provisions.

#### PARTICIPATING LOCAL DISTRICTS PLAN BENEFITS

In the event that a member of the Consolidated PLD Plan withdraws from the System, its individual employeemembers remain contributing members. The PLD remains liable for contributions sufficient to fund benefits for its already retired former employee-members; for its terminated vested members; and for those active employees, whether or not vested, who remain contributing System members.

#### **CONTRIBUTION INFORMATION**

Contributions from members, employers and non-employer contributors and earnings from investments fund the retirement benefits. Disability and death benefits are funded by employer normal cost contributions and investment earnings. Member and employer normal cost contributions are each a percentage of applicable member compensation. Member contribution rates are defined by law or Board rule and depend on the terms of the plan under which a member is covered. Employers' contribution rates are determined by actuarial valuations.

The Maine Constitution, Maine statutes and the System's funding policy provide for periodic employer contributions in addition to the normal cost contributions for the SETP. These are actuarially determined amounts that, based on certain actuarial assumptions are sufficient to fully fund, on an actuarial basis, the SETP by the year 2028 (Unfunded Actuarial Accrued Liability (UAAL) payments). Level percentage of payroll employer contribution rates are determined using the entry age normal actuarial funding method. The System also uses the level percentage of payroll method to amortize the unfunded liability of the State employee and Teacher Retirement Program. For participating employers in the PLD Agent Plan, the level percentage of payroll method is also used.

The UAAL rate as applied to State employee members' compensation is first established through the annual valuation process as an amount that will meet the required unfunded actuarial accrued liability payment amount; it is then adjusted in the State's budget process to take into account differences in salary growth projections of the State Budget Office. This adjusted rate, expressed as a percentage of payroll, is the actual rate paid by the State as payment of the required UAAL payment amount for State employees. For teachers, the actuarially determined UAAL amount is paid in 12 equal monthly installments. PLD employer contribution rates are actuarially determined rates.

On occasion, the State may agree to pay employee pension contributions as a part of the compensation and benefits that are negotiated with employees. The employer-paid contributions are treated as part of their pension compensation. In accordance with statute, the actuary treats these payments as employer contributions and accumulates them in the Retirement Allowance Fund. Upon termination of membership, members' accumulated employee contributions are refundable with interest, credited in accordance with statute. Withdrawal of accumulated contributions results in forfeiture of all benefits and membership rights. The annual rate of interest credited to terminated members' accounts is set by the System's Board of Trustees and is currently five percent.

#### CONTRIBUTION RATES – DEFINED BENEFIT PENSION PLANS

The Maine Constitution, Maine Statutes and the System's funding policy provide for periodic employer contributions at actuarially determined rates that, based upon certain assumptions, are expressed as percentages of annual covered payroll and are sufficient to accumulate adequate assets to pay benefits when due.

Significant actuarial assumptions used to compute the contribution requirements are the same as those used to compute the standardized measure of the net pension liability.

Contribution rates in effect for the fiscal years ended June 30, 2015 and June 30, 2014 are as follows:

		Measurement
		Date
	June 30, 2015	June 30, 2014
SETP - State Employees		
Employees <sup>2</sup>	7.65 - 8.65%	7.65 - 8.65%
Employer <sup>1</sup>	18.43 - 41.05%	18.14 <sup>3</sup> - 40.43%
SETP - Teachers		
Employees <sup>2</sup>	7.65%	7.65%
Employer <sup>1</sup>	2.65%	2.65%
Non-employer entity 1	13.03%	13.03%
Judicial Plan		
Employees <sup>2</sup>	7.65%	7.65%
Employer <sup>1</sup>	13.24%	13.25%
Legislative Plan		
Employees <sup>2</sup>	7.65%	7.65%
Employer <sup>1</sup>	0.00%	0.00%
Consolidated Participating Local Entities		
Employees <sup>2</sup>	3.5 - 8.5%	3.0 - 8.0%
Employer <sup>1</sup>	4.0 - 13.4%	3.4 - 12.8%

 $<sup>^{\</sup>rm l}$  Employer and non-employer contribution rates include normal cost and the UAAL required payment, expressed as a percentage of payroll.

For the year ended June 30, 2015, the contributions recognized as part of pension expense (grant expense for Teacher Members) for each plan were as follows:

## (Expressed in Thousands)

State Employee and Teacher Pension Plan:

State & Component Unit Members

Teacher Members (Non-employer contribution)

State Employees	\$112,386
3 Discrete Non-major Component Units	8,649
Subtotal State & Component Unit Members	121,035

\$174,256

 $<sup>^2</sup>$  Employer and employee contribution rates vary depending on specific terms of plan benefits for certain classes of employees.

<sup>&</sup>lt;sup>3</sup> Restated.

#### **NET PENSION LIABILITY - SINGLE EMPLOYER**

The State is the sole employer for two defined benefit pension plans. The State's net pension liability was measured as of June 30, 2014, and the total pension liability used to calculate the net pension liability was determined by an August 2015 actuarial valuation as of that date. The changes in net pension liabilities for these plans are as follows:

(Expressed in Thousands)

	Jud	icial Pension Pl	an	Legislative Pension Plan				
	In	crease (Decrease)		I	e)			
	Total	Plan	Net	Total	Plan			
	Pension	Fiduciary	Pension	Pension	Fiduciary	Net Pension		
	Liability	Net	Liability	Liability	Net	Liability		
	(Asset)	Position	(Asset)	(Asset)	Position	(Asset)		
	(a)	(b)	(a) - (b)	(a)	(b)	(a) - (b)		
Balances at June 30, 2014	\$ 52,375	\$ 50,575	\$ 1,800	\$ 6,873	\$ 9,680	\$ (2,807)		
Changes for the year:								
Schedule of Changes in Net Pension Liability	1,518		1,518	450		450		
Interest	3,736		3,736	503		503		
Changes in Benefit Terms	17		17	4		4		
Differences Between Expected								
and Actual Experience	(292)		(292)	(93)		(93)		
Changes in Benefit Terms	426		426	86		86		
Differences between Actual &								
Expected Economic &								
Demographic Experience			-			-		
Changes of Assumptions	(3,219)	(3,219)	-	(318)	(318)	-		
Employer Contributions		932	(932)		4	(4)		
Plan Fiduciary Net Position		528	(528)		140	(140)		
Net Investment Income		8,416	(8,416)		1,622	(1,622)		
Administrative Expense		(42)	42		(8)	8		
Net Changes	2,186	6,615	(4,429)	632	1,440	(808)		
Balances at June 30, 2015	\$ 54,561	\$ 57,190	\$ (2,629)	\$ 7,505	\$ 11,120	\$ (3,615)		
Plan Fiduciary Net Position as a Percentage								
of the Total Pension Liability			104.82%			148.16%		
Covered Employee Payroll			\$ 6,742			\$ 2,535		
Net Pension Liability as a Percentage								
of Covered Employee Payroll			-39.00%			-142.61%		

# COLLECTIVE NET PENSION LIABILITIES, PENSION EXPENSE AND DEFERRED OUTFLOWS OF RESOURCES AND DEFERRED INFLOWS OF RESOURCES RELATED TO PENSIONS – COST SHARING PLANS

The State's net pension liability was measured as of June 30, 2014, and the total pension liability used to calculate the net pension liability was determined by an August 2015 actuarial valuation as of that date. The State's net pension liability is measured as the proportionate share of the net pension liability. The State's proportion of the net pension liability was based on a projection of the State's long-term share of contributions to the pension plans relative to the projected contributions of all participating employers and non-employer contributors, actuarially determined. The State's proportionate share of the collective net pension liability for each plan at implementation and as of June 30, 2015 is as follows:

Pension Plan		Proportionate Share June 30, 2014 Proportionate Share June 30, 2015		Net Pensio June 30,		Net Pension Liability June 30, 2015		
SETP - State Employees	1	93.288524%	92.853946%	\$	-	\$	837,743	
SETP - Teachers	2	94.946756%	95.069591%		-		1,027,065	
Total Primary Government				\$	-	\$	1,864,808	
SETP - 3 Non-major Discrete Component Units	1	6.711476%	7.146054%	\$		\$	64,470	

<sup>1</sup> Percentage of State Employees in the SETP

 $<sup>2\</sup> Percentage\ of\ employer\ and\ non-employer\ contributors\ to\ the\ SETP$  - Teachers

The State's SETP – State Employee Plan is allocated to governmental and proprietary funds based on salaries as follows:

			Change
			Increase
Proportion	June 30, 2014	June 30, 2015	(Decrease)
Governmental Funds	87.71%	89.31%	1.60%
Internal Service Funds	8.44%	8.12%	-0.32%
Enterprise Funds	3.85%	2.57%	-1.28%

Detailed information about the pension plan's fiduciary net position is available in the separately issued Maine Public Employees Retirement System financial report.

For the cost-sharing defined benefit pension plans it shows:

		Combined		
		Totals for 3		
		Non-major	Total State	
	SETP	Discrete	of Maine	
	State of	Component	Employees	SETP
Schedule of Changes in Net Pension Liability	Maine	Units	SETP	Teachers
Total Pension Liability				
Service Cost	\$ 65,696	\$ 5,056	\$ 70,752	\$ 115,606
Interest	276,058	21,245	297,303	542,515
Changes in Benefit Terms	2,681	206	2,887	4,057
Differences Between Expected and Actual Experience	(13,098)	(1,008)	(14,106)	(8,103)
Changes of Assumptions	52,043	4,005	56,048	111,602
Differences Between Projected and Actual Investment Earnings	-	-	-	-
Benefit Payments, Including Refunds of Member Contributions	(253,707)	(19,525)	(273,232)	(415,820)
Net Change in Total Pension Liability	129,672	9,980	139,652	349,857
Beginning Total Pension Liability	3,918,304	281,895	4,200,199	7,630,451
Ending Total Pension Liability	4,047,976	291,875	4,339,851	7,980,308
Plan Fiduciary Net Position				
Employer Contributions	112,386	8,649	121,035	36,931
Non-employer Contributions	-	-	-	146,362
Member Contributions	32,026	2,465	34,491	86,542
Net Investment Income	470,874	36,239	507,113	1,010,313
Benefit Payments, Including Refunds of Member Contributions	(253,708)	(19,525)	(273,233)	(415,820)
Administrative Expense	(2,335)	(180)	(2,515)	(4,951)
Net Change in Plan Fiduciary Net Position	359,244	27,647	386,891	859,377
Beginning Plan Fiduciary Net Position	2,845,997	204,750	3,050,747	6,040,601
Ending Plan Fiduciary Net Position	3,205,240	232,398	3,437,638	6,899,978
Changes in Proportion and Differences Between Employer	(4.000)			
Contributions and Proportionate Share of Contributions	(4,993)	4,993		
Ending Net Pension Liability	\$ 837,743	\$ 64,470	\$ 902,213	\$1,080,330
Proportion				
June 30, 2014	93.288524%	6.711476%	100%	94.946756%
June 30, 2015	92.853946%	7.146054%	100%	95.069591%
Change - Increase (Decrease)	-0.434578%	0.434578%	0%	0.122835%

#### Actuarial assumptions used by the System's plans are as follows:

All Plans

Valuation dates June 30, 2014

Actuarially determined contribution rates are calculated based on a 2012 actuarial valuation developed as a roll-forward of the 2011 actuarial valuation, adjusted for expected experience and any assumption or methodology changes during fiscal year end 2012 using actual assets as of June 30, 2012.

Asset valuation method 3 - Year smoothed market

Cost-of-Living

Benefit changes. By law, the COLA is based on the Consumer Price Index for Urban Consumers (CPI-U) as of June 30th applied to the statutory COLA base. If the percentage is negative, then no adjustment is made in that year. In subsequent years the adjustment that would have been made will be adjusted downward to the extent necessary to recoup the full actuarial value of not having made the previous year's negative adjustment. This process of adjustment may occur over a multi-year period if needed to recoup the full actuarial value of the negative CPI-U. The MainePERS Board of Trustees set the 2014 COLA at 2.1% (the CPI-U at June 30, 2014) at their August meeting. Cost-of-living adjustments are effective September 1. Retirees are eligible to receive a cost-of-living adjustment after being retired for at least 12 months, except that retirees with less than 10 years of service on July 1, 1993 who retire prior to normal retirement age are not eligible to receive a cost-of-living adjustment until 12 months after reaching normal retirement age. The maximum annual limit is 3% of up to the first \$20,000 of annual benefit, indexed. This is a permanent increase in retiree's benefit. The \$20,000 COLA base is indexed each year going forward by the same percentage as the COLA that is paid.

Investment rate of return used for

contributions in 2012

7.25%

Salary increases 3.5% plus merit component based on employee's years of service

Mortality Sex distinct RP-2000 Combined Mortality projected to 2015 using Scale AA. For teachers, the same table uses a 2-year set back.

Most recent review of plan experience: 2011

Plan specific	SETP	PLD	<u>Judicial</u>	<b>Legislative</b>
Amortization method	Level percent of payroll,	Corridor method, amortize	Level percent of payroll, open	Level percent of payroll, open
	closed 16-year amortization of	liability outside of 90%	10-year amortization of the	10-year amortization of the
	the 2012 UAL	corrider over an open 15 year	2012 UAL	2012 UAL
		period with level percent of		
		payroll. Moving towards full		
		actuarial funding.		
Cost of living increases in benefits	2.55%	3.12%	2.55%	2.55%
Retirement age	Normal retirement age for	Normal retirement age for	100% retirement assumed to	100% retirement assumed to
	State employees and teachers	PLD members is age 60 or 65.	occur at age 60 for members with	occur at age 60 for members with
	is age 60, 62 or 65. The		at least 10 years of creditable	at least 10 years of creditable
	normal retirement age is		service on July 1, 1993. For	service on July 1, 1993. For
	determined by whether a		members with less than 5 years	members with less than 5 years
	member had met certain		of creditable service on July 1,	of creditable service on July 1,
	creditable service requirements		2001, 50% are assumed to retire	2001, 50% are assumed to retire
	on specific dates, as established		each year after reaching age 65.	each year after reaching age 65.
	by statute.			

Changes since the last valuation

Revised 2014 Investment rate of

return

7.125% N/A 7.125% 7.125%

Cost-of-Living - SETP, Judicial and Legislative Plans

Benefit changes. By law, the COLA is based on the Consumer Price Index for Urban Consumers (CPI-U) as of June 30th applied to the statutory COLA base. If the percentage is negative, then no adjustment is made in that year. In subsequent years the ajustment that would have been made will be adjusted downward to the extent necessary to recoup the full actuarial value of not having made the previous year's negative adjustment. This process of adjustment may occur over a multi-year period if needed to recoup the full actuarial value of the negative CPI-U. The MainePERS Board of Trustees set the 2014 COLA at 2.1% (the CPI-U at June 30, 2014) at their August meeting. Cost-of-living adjustments are effective September 1. Retirees are eligible to receive a cost-of-living adjustment after being retired for at least 12 months, except that retirees with less than 10 years of service on July 1, 1993 who retire prior to normal retirement age are not eligible to receive a cost-of-living adjustment until 12 months after reaching normal retirement age. The maximum annual limit is 3% of up to the first \$20,000 of annual benefit, indexed. This is a permanent increase in retiree's benefit. The \$20,000 COLA base is indexed each year going forward by the same percentage as the COLA that is paid.

#### ANNUAL PENSION COST AND NET PENSION LIABILITY

For the year ended June 30, 2015, the State recognized pension expense of \$126,287 which includes \$55,126 of teacher pensions recorded in grant expense. At June 30, 2015, the State reported \$372,401 of deferred outflows of resources and \$695,751 of deferred inflows of resources related to its pension plans. Deferred outflows of resources of \$265,138 relate to the State contributions that were made subsequent to the measurement date and will be recognized as a reduction of the net pension liability in the year ended June 30, 2016. Other amounts reported as deferred outflows of resources and deferred inflows of resources related to pensions will be recognized in pension expense over the next 4 years. Information by pension plan is as follows:

	(Expressed in Thousands)											
		ETP of Maine	Totals Non-Majo	bined s for 3 r Discrete ent Units	State o Empl	otal f Maine oyees EIP		EIP thers	Legi	slative	Jud	icial
	Deferred	Deferred	Deferred	Deferred	Deferred	Deferred	Deferred	Deferred	Deferred	Deferred	Deferred	Deferred
	Outflows of	Inflows of	Outflows of	Inflows of	Outflows of	Inflows of	Outflows of	Inflows of	Outflows of	Inflows of	Outflows of	Inflows of
	Resources	Resources	Resources	Resources	Resources	Resources	Resources	Resources	Resources	Resources	Resources	Resources
Differences between expected and actual experience demographic and economic	s -	\$ 8,731	s -	\$ 673	s -	\$ 9,404	s -	\$ 5,135	s -	\$ 46	S -	\$ 146
Changes of assumptions	34,693	,,	2,672		37,365	,	70,733	,	43		213	
Net difference between projected and actual earnings on pension plan investments Changes in proportion and differences between State contributions and	-	215,661	2,072	16,598	-	232,259	-	439,519	-	742	-	3,851
proportionate share of contributions State and component unit contributions	281	3,330	3,207	158	3,488	3,488	1,302	18,590	-	-	-	-
subsequent to the measurement date	117,137	-	-	-	117,137	-	147,048	-	-	-	951	-
Total	\$152,111	\$ 227,722	\$ 5,879	\$17,429	\$157,990	\$245,151	\$219,083	\$463,244	\$ 43	\$ 788	\$ 1,164	\$3,997
For the Year Ended												
2016	42,530		1,554		44,084		85,725		189		896	
2017	42,530		1,554		44,084		85,725		185		963	
2018	53,844		4,221		58,065		109,880		185		963	
2019	53,844		4,221		58,065		109,879		186		962	
2020	-		-		-		-		-		-	

The long-term expected rate of return on pension plan assets was determined using a building-block method in which best-estimate ranges of expected future real rates of return (expected returns, net of pension plan investment expense and inflation) are developed for each major class of assets. These ranges are combined to produce the long-term expected rate of return by weighting the expected future real rates of return by the target asset allocation percentage and by adding expected inflation. Best estimates of arithmetic real rates of return for each major asset class included in the pension plan's target asset allocation are summarized in the following table.

Target Allocation	Long-Term Expected Real Rate of Return
20%	2.5%
20%	5.5%
10%	7.6%
10%	3.7%
10%	4.0%
5%	4.8%
25%	0.0%
	20% 20% 10% 10% 5%

The discount rate used to measure the collective total pension liability was 7.125 percent for the 2014 actuarial valuation and 7.25 percent for 2013 actuarial valuation for the State Employee and Teacher Plan, and 7.25

percent for the PLD Plan. The projection of cash flows used to determine the discount rate assumed that plan member contributions will be made at the current contribution rate and that employer and non-employer entity contributions will be made at actuarially determined, contractually required rates. Based on these assumptions, the pension plan's fiduciary net position was projected to be available to make all projected future benefit payments to current plan members. Therefore, the long-term expected rate of return on pension plan investments was applied to all periods of projected benefit payments to determine the total pension liability.

The following table shows how the collective net pension liability would change if the discount rate used was one percentage point lower or one percentage point higher than the current rate. The current rates are 7.125 percent for the State Employee and Teacher, Judicial, and Legislative Plans and 7.25 percent for the PLD Consolidated Plan.

(Expressed in Thousands)

Defined Benefit Plans Administered through MPERS	1% Decrease (6.125%)	Current Discount Rate (7.125%)	1% Increase (8.125%)
State Employee and Teacher Pension Plan:			
State & Component Unit Members			
State Employees	1,294,383	837,740	451,186
Maine Community College System	92,259	59,711	32,159
Maine Educational Center for the Deaf and Hard of Hearing	6,349	4,109	2,213
Northern New England Passenger Rail Authority	1,008	653	351
Subtotal State & Component Unit Members	1,393,999	902,213	485,909
Teacher Members	2,069,278	1,080,330	252,806
Total State Employee and Teacher Pension Plan	3,463,277	1,982,543	738,715
Judicial Pension Plan	2,168	(2,629)	(6,810)
Legislative Pension Plan	(2,812)	(3,615)	(4,289)
		Current	
	1% Decrease (6.25%)	Discount Rate (7.25%)	1% Increase (8.25%)
Consolidated Participating Local Districts Plan	480,064	153,881	(118,767)

Changes in net pension liability are recognized in pension expense with the following exceptions:

Differences Between Expected and Actual Experience The difference between actual and expected experience with regard to economic or demographic factors were recognized in pension expense using a straight-line amortization method over a closed period equal to the average expected remaining service lives of active and inactive members in each plan. For 2014, this was two years for the Legislative and Judicial Plans, three years for the State Employee and Teacher Plan and four years for the PLD Consolidated Plan.

Differences Between Projected and Actual Investment Earnings Differences between projected and actual investment earnings were recognized in pension expense using a straight-line amortization method over a closed 5 year period.

Changes in Assumptions Differences due to changes in assumptions about future economic or demographic factors or other inputs were recognized in pension expense using a straight-line amortization method over a closed period equal to the average expected remaining service lives of active and inactive members in each plan. The only change in the Legislative, Judicial Plans and State Employee and Teacher Plans changed the discount rate from 7.25 percent to 7.125 percent. The PLD Plan had no changes in assumptions.

Changes in Proportion and Differences Between Employer Contributions and Proportionate Share of Contributions Differences resulting from a change in proportionate share of contributions and differences

between total employer contributions and the employer's proportionate share of contributions were recognized in pension expense using a straight-line amortization method over a closed period equal to the average expected remaining service lives of active and inactive members in each plan. Differences between total employer contributions and the employer's proportionate share of contributions may arise when an employer has a contribution requirement for an employer specific liability.

#### COMPONENT UNIT PARTICIPANTS

The Maine Municipal Bond Bank, Maine Maritime Academy, and the Maine Public Employees Retirement System have defined benefit pension plans. All are participating local entity participants in plans administered by the Maine Public Employees Retirement System.

#### **NOTE 10 - OTHER POSTEMPLOYMENT BENEFITS**

#### POST-RETIREMENT HEALTHCARE PLANS

The State sponsors and contributes to two defined benefit healthcare plans: a sole employer plan for its employees, and county and municipal law enforcement officers and firefighters (First Responders). Each plan provides medical benefits to eligible retired employees and beneficiaries. Statute prescribes what portion of health insurance costs are funded by the State.

The State of Maine funds postretirement health care benefits for most retired State employees and legislators, as authorized by Title 5 MRSA § 285, and for a portion of the premiums for teachers, as authorized by Title 20-A MRSA § 13451. Pursuant to Title 5 MRSA § 285 most retired employees of the Maine Turnpike Authority, Maine Community College System, Maine Maritime Academy, Maine Public Employees Retirement System, and Maine Educational Center for the Deaf and Hard of Hearing are eligible to participate in the health plan but are not funded by the State. Specifically excluded (Title 5 MRSA § 285 1-B) are members of the Maine Municipal Association, Maine Teachers Association and employees of counties and municipalities and their instrumentalities, except as provided in subsection 11-A. Title 5 MRSA § 286-M included retired county or municipal law enforcement officers and municipal firefighters, as defined in subsection 286-M, who participate in an employer-sponsored retirement plan and, prior to July 1, 2007 were enrolled in a self-insured health benefits plan offered by the employing county or municipality.

The State pays 100 percent of postretirement health insurance premiums for state employee retirees who were first employed on or before July 1, 1991. A pro rata portion, ranging from zero percent for retirees with less than five years participation to 100 percent for retirees with ten or more years of participation, is paid for eligible individuals first employed after July 1, 1991. Per Title 5 MRSA § 285 paragraphs 2 and 3, coverage depends upon terms and conditions contained in collective bargaining agreements with the State Health Commission. Retirees who are not eligible for Medicare retain coverage in the same group health plan as active employees. Retirees must pay for Medicare Part B coverage to be eligible to participate in the Statefunded Companion Plan. Coverage for retirees ineligible for Medicare includes basic hospitalization; supplemental major medical and prescription drugs; and costs for treatment of mental health, alcoholism, and substance abuse.

Effective January 1, 2006, the State contribution to retired teacher health premiums was increased to 45 percent of the retiree-only premium. The rate is based on a single rate for single and employee plus children coverage, or 50 percent of the two party rate for two party and family coverage.

For State employees and teachers, other options exist. Part-time employees are eligible for prorated benefits. Retirees who worked 50 percent or more of full-time hours receive 100 percent of the benefit. Surviving spouses and dependents may continue in the plan and pay 100 percent of the premium. Retirees ineligible for a State contribution are allowed to participate and pay the retiree premium.

County and municipal law enforcement officers and municipal firefighters began coverage in Fiscal Year 2008 with the State contributing 45 percent of the retiree-only premium of their respective plans. The State's premium subsidy is based on the Title 5 MRSA § 285 paragraph 11-A C cost of the retiree's share of the individual premium for the standard plan identified and offered under the group health insurance plan in which the retiree enrolls. The State subsidy ends after the retiree is eligible for Medicare. First Responders are eligible if they retire after age 50 with 25 or more years of service and receive a retirement benefit from either the MPERS or a defined contribution plan. If retirees have fewer than 25 years of service, the normal retirement benefit must be at least 50 percent of final average compensation. Retirees must also participate in their employer's health insurance plan or other fully insured health plan for at least five years. Retirees can elect to participate in the plan at their retirement date. If participation is waived at that time, the retiree is ineligible to participate at a later date.

The State also administers a fourth defined benefit healthcare plan, (Ancillary Group Plan), which covers two non-major discretely presented component units. Under the Ancillary Group Plan, the State acts as the plan administrator only.

Beginning in the fiscal year ending June 30, 2008, each participating employer was required by GASB Statement 45, *Accounting and Financial Reporting by Employer for Postemployment Benefits Other Than Pensions*, to disclose additional information with regard to funding policy, the employer's annual OPEB cost and contributions made, the funded status and funding progress of the employer's individual plan, and actuarial methods and assumptions used.

#### PLAN MEMBERSHIP

Membership in the four healthcare plans is as follows:

	State Employees	Teachers	First Responders	Ancillary Groups
Actives	12,416	27,733	902	77
Retirees	11,056	9,933	87	38
Total	23,472	<u>37,666</u>	989	<u>115</u>
Number of employers	1	229	63	2
Contributing entities	1	1	1	2

#### STATE EMPLOYEES PLAN FUNDING POLICY

Title 5 MRSA § 286-B authorized an Irrevocable Trust Fund for Other Post-employment Benefits to meet the State's unfunded liability obligations for retiree health benefits for eligible participants who are the beneficiaries of the irrevocable trust fund. Annually, beginning with the fiscal year starting July 1, 2007, the Legislature shall appropriate funds to meet the State's obligations under any group health plan, policy or contract purchased by the State Employee Health Commission. Unfunded liabilities may not be created except those resulting from experience losses. Unfunded liability resulting from experience losses must be retired over a period not to exceed 10 years. The unfunded liability for retiree health benefits for eligible participants must be retired in 30 years or less from July 1, 2007.

Public Law 2007, Chapter 240, amended Title 5 Chapter 421 by establishing the Irrevocable Trust for Other Post-employment Benefits. MPERS holds and invests long-term funds in the irrevocable trust fund. Its fiduciary responsibilities include setting investment policy in order to fund the plan in accordance with a projected disbursement schedule that does not begin before the year 2027.

## TEACHERS PLAN AND FIRST RESPONDERS PLAN FUNDING

A special funding situation exists for these plans. The State is statutorily responsible for contributions to the Teachers Plan and the First Responders Plan that cover the retirees of other governmental entities. The State is

the sole contributing entity for Teachers and the primary contributing entity for the First Responders, therefore, making the contribution on behalf of the employing jurisdictions at a 45 percent level for the current portion of the health plan costs and are not included in the Trust.

Public Law 2011, Chapter 380 Pt. Y § 2 established separate Irrevocable Trust Funds for Other Post-employment Benefits to meet the State's unfunded liability obligations for retiree health benefits for eligible participants who are the beneficiaries of the irrevocable trust funds. Annually, beginning with the fiscal year starting July 1, 2011, the Legislature shall appropriate funds to meet the State's obligations to retire the unfunded liability for eligible first responders in 30 years or less from July 1, 2007. Public Law 2013, Chapter 368 Pt. H §2 amended the starting date for funding teachers. As amended, annually, beginning with the fiscal year starting July 1, 2015, the Legislature shall appropriate funds to meet the State's obligations to retire the unfunded liability at June 30, 2006 for eligible teachers in 30 years or less from July 1, 2007.

No implied subsidy is calculated for either plan. The State does not pay for any of the costs of active employees. The State limited its contribution to 45 percent of the retiree-only premium.

#### **ANCILLARY GROUP PLAN**

The following plan, administered by the State, is financially independent and is not included in the State Retiree Health Internal Service Fund. This multiple-employer agent postemployment benefit plan covers 38 retirees of two non-major component units: Maine Educational Center for the Deaf and Hard of Hearing and the Northern New England Passenger Rail Authority. All active employees participate in the State Employee Group Health Insurance Plan. All eligible retired employees who elect coverage are included in this plan. The State Employee Health Commission establishes premiums annually.

## **ANNUAL OPEB COST**

Contribution requirements are set forth in statute. The annual other post-employment benefit (OPEB) cost (expense) for each plan is calculated based on the annual required contribution of the employer (ARC), an amount actuarially determined in accordance with the parameters of GASB Statement 45. The ARC represents a level of funding that, if paid on an ongoing basis, is projected to cover normal cost each year and to amortize any unfunded actuarial liabilities (or funding excess) over a period not to exceed thirty years. The State's annual OPEB cost for the current year and the related information for each plan are as follows:

					J	First
	State Employees		Te	eachers	Res	ponders
Annual required contribution	\$	84,000	\$	46,000	\$	1,976
Interest on net OPEB obligation		8,000		8,000		226
Adjustment to annual required contribution		(17,000)		(16,000)		(420)
Annual OPEB cost		75,000		38,000		1,782
Contributions made		67,000		26,000		756
Increase (decrease) in net healthcare obligation		8,000		12,000		1,026
Net healthcare obligation beginning of year		140,000		199,000		5,662
Net healthcare obligation end of year	\$	148,000	\$	211,000	\$	6,688

The annual OPEB cost for the current year, the percentage of annual OPEB cost contributed to the plan, and the net OPEB (asset) obligation for each plan are as follows:

## **Analysis of Funding Progress**

(Expressed in Thousands)

	Year	Annual OPEB	Percentage of OPEB Cost	Net O PEB
Plan	En de d	Cost	Contributed	Obligation
State Employees	6/30/2015	75,000	89.33%	148,000
	6/30/2014	92,000	68.73%	140,000
	6/30/2013	87,000	78.16%	111,228
Teachers	6/30/2015	38,000	68.42%	211,000
	6/30/2014	38,000	65.67%	199,000
	6/30/2013	37,000	67.57%	185,956
First Responders	6/30/2015	1,782	42.42%	6,688
	6/30/2014	1,611	36.81%	5,662
	6/30/2013	1,563	36.92%	4,644

#### **FUNDED STATUS AND FUNDING PROGRESS**

The funded status of the plans as of June 30, 2014 was as follows:

		(a)	<b>(b)</b>	(b-a)	(a/b)	(c)	(b-a)/c)
Plan	Actuarial Valuation Date	Actuarial Value of Assets	Actuarial Accrued Liability	Unfunded AAL (UAAL)	Funded Ratio	Annual Covered Payroll	UAAL (as a percentage of covered payroll)
State	June 30, 2014	167	1,224	1,057	13.64%	543	194.66%
Employees	June 30, 2013	150	1,166	1,016	12.86%	518	196.14%
(in millions)	June 30, 2012	136	1,316	1,180	10.33%	502	235.06%
Teachers	June 30, 2014	0	684	684	0.00%	1,106	61.84%
(in millions)	June 30, 2013	0	685	685	0.00%	1,194	57.37%
	June 30, 2012	0	665	665	0.00%	1,156	57.53%
First	June 30, 2014	0	24,055	24,055	0.00%	54,967	43.76%
Responders	June 30, 2013	0	22,369	22,369	0.00%	53,366	41.92%
(in thousands)	June 30, 2012	0	23,442	23,442	0.00%	43,510	53.88%

Actuarial valuations involve estimates of the value of reported amounts and assumptions about the probability of events far into the future, and that actuarially determined amounts are subject to continual revision as actual results are compared to past expectations and new estimates are made about the future. The required schedule of funding progress presented as required supplementary information presents multiyear trend information about whether the actuarial value of plan assets is increasing or decreasing over time relative to the actuarial accrued liability for benefits.

#### ACTUARIAL METHODS AND ASSUMPTIONS

Projection of benefits are based on the terms of the substantive plan at the time of each valuation and include types of benefits in force at the valuation date and the pattern of sharing of costs between the employer and plan members to that point. Actuarial calculations reflect a long-term perspective and employ methods and assumptions that are designed to reduce short-term volatility in actuarial accrued liabilities and the actuarial value of assets. Significant methods and assumptions were as follows:

	State Employees	Teachers	First Responders
Valuation date	June 30, 2014	June 30, 2014	June 30, 2014
Actuarial cost method	Entry age normal	Entry age normal	Entry age normal
Amortization method	Level percent	Level percent	Level percent
	closed	closed	closed
Remaining amortization period - UAAL	22	22	23
Plan changes	30-year fixed	30-year fixed	rolling 15-year period
Actuarial (gains) /losses	10-year fixed	15-year fixed	rolling 15-year period
Asset valuation method	investment gains and losses spread over a 5 - year period no less than 80% nor more than 120% of market value	n/a	n/a
Actuarial assumptions:			
Investment rate of return	4.00% 7.25% ultimate	4.00% 7.25% ultimate	4.00%
Projected salary increases	3.25%	3.25%	3.5% - 9.5%
Inflation rate	3.00%	3.00%	3.00%
Healthcare inflation rate	initial - actual premiums	initial - actual premiums	7.25% at 2015
	ultimate 5.00%	ultimate 5.00%	<sup>2</sup> ultimate 5.00% at 2024
Former actuarial assumptions:			
Healthcare inflation rate			8.5% in 2011
			ultimate 5.00% at 2019

<sup>&</sup>lt;sup>1</sup> Total premium increases for FY14 and FY15 are limited to no more than 1.5 percentage points per year. The total premium increase for fiscal years ending after 6/30/15 is limited to CPI plus 3%.

#### **SUMMARY OF SIGNIFICANT ACCOUNTING POLICIES**

The State's fiduciary financial statements are prepared on the accrual basis of accounting. Premiums are recognized when due and benefits are paid when incurred using the accrual basis of accounting. Premium refunds reduce premium revenue and claims recoveries reduce claims expense. Investment income is recognized when earned.

#### **CONTRIBUTIONS AND RESERVES**

The State Employees Health Insurance Committee establishes contributions to the plan by member employers and employees annually. Both active and retired members pay the same premium rate. Claims liabilities of the plan are periodically computed using statistical techniques to establish premium rates. Administrative costs of the plan are allocated to plan participants.

#### INVESTMENTS

Investments are reported at fair value. Investments that do not have an established market are reported at estimated fair value. Fair value of shares in managed investment pools is based on unit values reported by the

<sup>&</sup>lt;sup>2</sup> The State's total cost for retired teachers' health insurance premiums for FY14 and FY15 is budgeted at the FY11 funding level adjusted for projected membership growth. The increase in the State's total cost for fiscal years ending after June 30, 2015 is limited to CPI plus 3%.

funds. The fair value of other investments, including real estate holdings and mortgage participation agreements, are based on third-party appraisals and valuations provided by the sponsor of the agreement. Investment purchases and sales are recorded as of their trade date. Proceeds related to securities sold not yet purchased are carried as a liability and adjusted to the fair value of the securities.

## POST RETIREMENT GROUP LIFE INSURANCE BENEFIT PLAN

The Maine Public Employees Retirement System (the System) is a component unit of the State of Maine. For financial reporting purposes, the System administers an agent, multiple-employer, defined benefit Group Life Insurance Plan (GLIP) administered by a third party insurance company in accordance with Title 5 MRSA C. 423 and 425. Members include employees of the State, public school employees (defined by Maine law as teachers), members of the Judiciary and the Legislature, which are eligible for membership in the System. Group life insurance benefits are also provided to employees of approximately 400 local municipalities and other public entities (Participating Local Districts, or PLDs) in Maine that elect to participate under provisions of the relevant statutes. The System issues a publicly available comprehensive annual financial report that includes financial statements and required supplementary information (RSI) for the plan. The June 30, 2015 report may be obtained from the Maine Public Employees Retirement System, 46 State House Station, Augusta, ME 04333.

The Plan provides Basic group life insurance benefits during retirement to employees who participated in the group life insurance plan prior to retirement for a minimum of 10 years. The 10 year participation requirement does not apply to recipients of disability retirement benefits. The level of coverage in retirement is initially set to an amount equal to the retiree's average final compensation. The initial amount of Basic group life insurance benefit is then subsequently reduced at the rate of 15 percent per year to the greater of 40 percent of the initial amount or \$2,500.

Group life insurance funds managed by the System are constitutionally restricted and held in trust for the payment of benefits to participants or their beneficiaries. The System's Board of Trustees, in its fiduciary capacity, establishes the System's investment policies and their overall implementation. The System maintains separate reserves and accounts for each participating entity and performs a single actuarial valuation that provides separate data for each participating entity.

## **BASIS OF ACCOUNTING**

The System's financial statements are prepared on the accrual basis of accounting. Premiums paid, by or on behalf of those covered, are set and collected by the System. The insurance company makes benefit payments. The System remits payments to the insurance company for premiums collected plus additional payments representing administrative fees.

Group life insurance premiums are recognized as additions in the period when they become due. Investment income is recognized when earned. Employer contributions are recognized when due and the employer has made a formal commitment to provide the contributions. Group life insurance benefits and premium refunds are recognized as deductions when due and payable in accordance with Statutes. In addition, an estimate is made for group life insurance death benefits incurred before year end but not reported to the System until after year end. Group life insurance death benefits incurred but not reported are reflected as other liabilities.

#### INVESTMENTS

Investments are reported at fair value. Investments that do not have an established market are reported at estimated fair value. Fair value of shares in managed investment pools is based on unit values reported by the funds. The fair value of other investments, including real estate holdings and mortgage participation agreements, are based on third-party appraisals and valuations provided by the sponsor of the agreement. Investment purchases and sales are recorded as of their trade date. Proceeds related to securities sold not yet purchased are carried as a liability and adjusted to the fair value of the securities.

#### **FUNDING POLICY**

Premium rates are those determined by the System's Board of Trustees to be actuarially sufficient to pay anticipated claims and cover administrative costs. For State employee, legislative and judicial classes, the

premiums for retiree life insurance coverage are factored into the premiums paid for Basic coverage while participants are active members. The State remits premiums at a single rate that supports basic coverage for active and retired State employees. This rate is 63 cents per month for every \$1,000 of coverage. Premiums for retiree life insurance coverage for retired teachers are paid by the State based on a rate of 33 cents per \$1,000 of coverage per month during the post-employment retirement period.

#### ANNUAL OPEB COST

Contribution requirements are set forth in statute. The annual other post-employment benefit (OPEB) cost (expense) for each plan is calculated based on the annual required contribution of the employer (ARC), an amount actuarially determined in accordance with the parameters of GASB Statement 45. The ARC represents a level of funding that, if paid on an ongoing basis, is projected to cover normal cost each year and to amortize any unfunded actuarial liabilities (or funding excess) over a period not to exceed thirty years. The State's annual OPEB cost for the current year and the related information for each plan are as follows:

(Expressed in Thousands)

	_	State ployees	Tea	achers
Annual required contribution	\$	4,935	\$	3,660
Interest on net OPEB obligation	\$	(95)	\$	-
Adjustment to annual required contribution	\$	91	\$	
Annual OPEB cost	\$	4,931	\$	3,660
Contributions made	\$	4,277	\$	3,660
Increase (decrease) in net healthcare obligation	\$	654	\$	-
Net (asset) obligation beginning of year	\$	(1,310)	\$	-
Net (asset) obligation end of year	\$	(656)	\$	-

The State's OPEB cost, percentage of annual OPEB cost contributed to the plan, and the net OPEB obligation are as follows:

## **Analysis of Funding Progress**

		Annual	Percentage	Net
	Year	OPEB	of OPEB Cost	OPEB
<u>Plan</u>	Ended	Cost	Contributed	(Asset)
State Employees	6/30/2015	4,931	86.73%	(656)
	6/30/2014	4,760	88.21%	(1,310)
	6/30/2013	4,562	102.43%	(1,871)
Teachers	6/30/2015	3,660	100.00%	-
	6/30/2014	3,440	100.00%	-
	6/30/2013	3,099	100.00%	-

#### **FUNDED STATUS AND FUNDING PROGRESS**

The funded status of the plan as of June 30, 2015 was as follows:

(Expressed in Thousands)

Plan	_	(a)	<b>(b)</b>	(b-a)	(a/b)	(c)	(b-a)/c)
	Actuarial Valuation June 30,	Actuarial Value of Assets	Actuarial Accrued Liability (AAL) –	Unfunded AAL (UAAL)	Funded Ratio	Annual Covered Payroll	UAAL (as a percentage of covered payroll)
State							
Employees	2015	47,600	115,500	67,900	41.21%	556,900	12.19%
	2014	31,800	87,300	55,500	36.43%	556,900	9.97%
	2013	27,000	83,800	56,800	32.22%	572,800	9.92%
		(Expre	essed in Thou	sands)			
		(a)	<b>(b)</b>	(b-a)	(a/b)	(c)	(b-a)/c)
	Actuarial Valuation June 30,	Actuarial Value of Assets	Actuarial Accrued Liability (AAL) –	Unfunded AAL (UAAL)	Funded Ratio	Annual Covered Payroll	UAAL (as a percentage of covered payroll)
Teachers	2015	48,000	79,000	31,000	60.76%	666,200	4.65%
	2014	45,100	75,600	30,500	59.66%	666,200	4.58%
	2013	36,000	74,200	38,200	48.52%	652,800	5.85%

Actuarial valuations involve estimates of the value of reported amounts and assumptions about the probability of events far into the future, and that actuarially determined amounts are subject to continual revision as actual results are compared to past expectations and new estimates are made about the future. The required schedule of funding progress presented as required supplementary information presents multiyear trend information about whether the actuarial value of plan assets is increasing or decreasing over time relative to the actuarial accrued liability for benefits.

#### **ACTUARIAL METHODS AND ASSUMPTIONS**

The projection of benefits is based on the terms of the substantive plan at the time of each valuation and include types of benefits in force at the valuation date and the pattern of sharing of costs between the employer and plan members to that point. Actuarial calculations reflect a long-term perspective and employ methods and assumptions that are designed to reduce short-term volatility in actuarial accrued liabilities and the actuarial value of assets.

Significant methods and assumptions were as follows:

Valuation date	June 30, 2015
Actuarial cost method	Entry age normal
Amortization method	Level percent
Asset valuation method	open market
Actuarial assumptions:	
Investment rate of return	7.125%
Projected salary increases - State employe	3.5% - 10.50%
Projected salary increases - Teachers	3.5% - 13.50%
Inflation rate	3.50%
Cost of living increases in life benefits	N/A
Participation percent for future retirees	100.00%
Form of benefit payment	lump sum

Former actuarial assumptions:

Investment rate of return 7.25% for PLD plans

## **NOTE 11 - LONG-TERM OBLIGATIONS**

#### PRIMARY GOVERNMENT

The State records its liability for general obligation bonds in the Governmental Activities column on the Statement of Net Position. Other long-term obligations recognized by the State include: revenue bonds issued by the Maine Governmental Facilities Authority, a blended component unit; obligations under Certificates of Participation and other financing arrangements; loans payable to component unit for repayment of bonds issued by the Maine Municipal Bond Bank on behalf of the Maine Department of Transportation and the Healthcare Liability Retirement Fund; compensated employee absences; and the State's net pension liability; other post-employment benefits; and obligations for pollution remediation and landfill closure and post-closure care costs.

#### **GENERAL OBLIGATION BONDS**

Programs for which the State issues general obligation bonds include: adaptive equipment loan programs; environmental cleanup and protection; highway and transportation related projects; agricultural and small business job creation; and acquisition, construction, and renovation of major capital facilities including State parks and historic sites. General obligation bonds are secured by the full faith and credit of the State. Debt service requirements are provided by legislative appropriation from the State's general tax revenues and are repaid in annual installments beginning not more than one year after issuance.

Changes in general obligation bonds of the primary government during fiscal year 2015 were:

# Primary Government - Changes in General Obligation Bonds (Expressed in Thousands)

	В	alance					В	alance	Due	Within
	July	y 1, 2014	Ac	lditions	Red	uctions	June	30, 2015	On	e Year
General Obligation Debt:				_						
General Fund	\$	306,995	\$	102,555	\$	65,670	\$	343,880	\$	60,595
Special Revenue Fund		92,195		_		15,275		76,920		15,300
Unamortized Premiums:										
General Fund		-		11,288		1,141		10,147		1,141
Total	\$	399,190	\$	113,843	\$	82,086	\$	430,947	\$	77,036

Debt service requirements (principal and interest) for all outstanding general obligation bonds of the primary government, from June 30, 2015 until maturity, are summarized in the following table:

## **Future Debt Service on General Obligation Bonds**

Fiscal			
Year	Principal	Interest	Total
2016	\$ 75,895	\$ 17,235	\$ 93,130
2017	70,655	15,013	85,668
2018	64,545	12,311	76,856
2019	54,140	9,553	63,693
2020	40,810	7,084	47,894
2021-2025	114,755	12,644	127,399
Total	\$ 420,800	\$ 73,840	\$ 494,640
Unamortized Premiums	10,147		
Total Principal	\$ 430,947		

General fund, special revenue and other general obligation bonds issued and outstanding at June 30, 2015 are as follows:

# Primary Government – General Obligation Bonds Outstanding (Expressed in Thousands)

Fiscal Year Maturities Outstading **First Amounts** Last Interest Issued June 20, 2015 Year Year Rates General Fund: Series 2005 137,525 2006 2015 2.00% - 5.27% Series 2006 5,235 2016 4.00% - 5.51% 52,390 2007 Series 2007 33,975 6,790 2008 2017 4.00% - 5.50% Series 2008 46,525 13,950 2009 2018 3.00% - 5.13% Series 2009 96,035 2011 2019 2.50% - 5.00% 34,815 Series 2010 31,755 5,980 2011 2020 1.41% - 4.00% Series 2011 86,010 39,750 2012 2021 1.625% - 5.00% Series 2012 49,265 33,155 2013 2022 1.00% - 5.00% Series 2014 112,945 101,650 2015 2024 0.20% - 5.00% Series 2015 102,555 2016 2025 0.85% - 5.00% 102,555 343,880 Plus Unamortized Bond Premium 10,147 Tota General Fund 354,027 Special Revenue Fund: Series 2007 27,000 5,400 2008 2017 4.00% - 5.50% 3.00% - 5.13% Series 2008 57,550 2009 2018 17,265 Series 2009 37,310 18,515 2011 2019 2.50% - 5.00% Series 2010 25,080 22,475 2011 2020 1.41% - 4.00% Series 2011 22,125 13,265 2012 2021 1.625% - 5.00% Total Special Revenue 76,920

#### **AUTHORIZED UNISSUED BONDS**

Any bonds not issued within five years of the date of ratification may not be issued after that date. Within two years after expiration of the five-year period, the Legislature may extend, by a majority vote, the five-year period for an additional five years or may deauthorize the bonds. If the Legislature fails to take action within those two years, the bond issue shall be considered to be deauthorized and no further bonds may be issued. At June 30, 2015, general obligation bonds authorized and unissued totaled \$55.9 million.

## REVENUE BONDS OF THE MAINE GOVERNMENTAL FACILITIES AUTHORITY

The State included \$170.9 million in other financing arrangements to reflect revenue bonds issued by the Maine Governmental Facilities Authority (MGFA), a blended component unit. Payment of the bonds is subject to, and dependent upon, biennial appropriations being made by the State Legislature. Debt issued by MGFA is not debt of the State or any political subdivision within the State. The State is not obligated for such debt, nor is the full faith and credit of the State pledged for such debt. MGFA may not issue securities in excess of \$347.8 million outstanding, at any one time, except for the issuance of certain revenue refunding securities.

During the fiscal year ended June 30, 2015, MGFA issued Series 2014B Bonds, which totaled \$2.9 million at an interest rate of 2.10 percent. At June 30, 2015, there were no MGFA in-substance defeased bonds outstanding.

#### CERTIFICATES OF PARTICIPATION AND OTHER FINANCING ARRANGEMENTS

The State uses financing companies, Certificates of Participation (COP's), and lease/purchase agreements to finance construction of certain State buildings, to purchase or generate software, and to purchase equipment and vehicles, including school buses. COP's are issued through a trustee, and the State is responsible for payments to the trustee that approximate the interest and principal payments made to the certificate holders. The State and school districts maintain custody and use of the assets; however, the trustee holds a lien as security until such time as the certificates are fully paid.

Neither COP's nor the other financing arrangements constitute a legal debt, liability, or contractual obligation in excess of amounts appropriated. The State's obligation to make minimum payments or any other obligation under agreements is subject to, and dependent upon, appropriations being made by the Legislature. The Legislature has no obligation to appropriate the money for future minimum payments or other obligations under any agreement.

#### SHORT-TERM OBLIGATIONS

The State of Maine issued and retired \$38.1 million of Bond Anticipation Notes during fiscal year 2015. Short-term obligations are used to meet temporary operating cash flow needs. At June 30, 2015 there were no outstanding Tax Anticipation Notes or Bond Anticipation Notes.

#### **OTHER LONG-TERM OBLIGATIONS**

In general, expenditures and fund liabilities are not recorded in governmental funds for long-term obligations until amounts owed are "due and payable." Fund liabilities are recorded in the proprietary funds when obligations are incurred. In the Statement of Net Position, the State has recorded long-term obligations for its compensated employee absences, net pension liability, other post-employment benefit obligations, pollution remediation landfill closure and post-closure care costs.

Changes in other long-term obligations for governmental and business-type activities for the fiscal year ended June 30, 2015, are summarized as follows:

## ${\bf Primary\ Government\ -\ Changes\ in\ Other\ Long\ -Term\ Obligations}$

(Expressed in Thousands)

	]	Balance						]	Balance	Due	Within
	Ju	ly 1, 2014		Ac	lditions	Red	ductions	Jur	ne 30, 2015	Oı	ie Year
Governmental Activities:			-								
MGFA Revenue Bonds	\$	187,175		\$	2,900	\$	19,205	\$	170,870	\$	19,270
COP's and Other Financing		106,810			18,707		36,821		88,696		35,816
Compensated Absences		43,512			6,740		6,236		44,016		5,909
Claims Payable		69,749			180,242		176,025		73,966		30,444
Capital Leases		35,111	*		10,335		4,913		40,533		5,631
Loans Payable to Component											
Unit		472,976			50,005		45,793		477,188		49,369
Other Post-Employment											
Benefit Obligation		340,198			113,208		92,349		361,057		-
Pollution Remediation and Landfill		27,685			3,706		876		30,515		-
Total Governmental Activities	\$	1,283,216		\$	385,843	\$	382,218	\$	1,286,841	\$	146,439
Business-Type Activities:											
Compensated Absences	\$	1,058		\$	124	\$	128	\$	1,054	\$	126
Other Post-Employment											
Benefit Obligation		4,464			1,574		1,407		4,631		-
Total Business-Type Activities	\$	5,522		\$	1,698	\$	1,535	\$	5,685	\$	126

<sup>\*</sup> As restated

Debt service requirements (principal and interest) for COP's and other financing arrangements of the primary government, from June 30, 2015 until maturity, are summarized as follows:

# Future Debt Service on MGFA Revenue Bonds, COP's and Other Financing Arrangements (Expressed in Thousands)

	Gov	vernmental Fu	nds	Internal Service Funds				
Fiscal Year	Principal	Interest	Total	Principal	Interest	Total		
2016	\$ 24,008	\$ 93	\$ 24,101	\$ 31,078	\$ 7,290	\$ 38,368		
2017	23,187	51	23,238	29,176	6,308	35,484		
2018	3,696	13	3,709	24,624	5,392	30,016		
2019	5	-	5	22,809	4,545	27,354		
2020	-	-	-	19,018	3,742	22,760		
2021 - 2025	-	-	-	39,685	12,776	52,461		
2026 - 2030	-	-	-	29,450	5,782	35,232		
2031 - 2034	-	-	-	12,830	893	13,723		
Total	\$ 50,896	\$ 157	\$ 51,053	\$ 208,670	\$ 46,729	\$ 255,399		

#### LOANS PAYABLE TO COMPONENT UNIT

The State of Maine has pledged various revenue streams, as security for Grant Anticipation Bonds (GARVEE) and Transportation Infrastructure Revenue Bonds (TransCap) issued by the Maine Municipal Bond Bank (MMBB) on behalf of the Maine Department of Transportation to provide financing for qualified transportation projects.

In addition, the State of Maine has also pledged the profit from the Alcoholic Beverages Enterprise Fund as security for \$220.6 million (\$193.8 million net of the debt service reserve) of Liquor Operations Revenue Bonds issued by MMBB. The bonds are special, limited obligations of the MMBB.

Changes in GARVEE, TransCap and Liquor Operations revenue bonds during fiscal year 2015 were:

# **Primary Government - Changes in GARVEE, Trans Cap and Liquor Revenue Bond Payable** (Expressed in Thousands)

	Balance						В	alance	Due Within		
	July 1, 2014		Ad	ditions	Reductions		June 30, 2015		On	e Year	
Loans Payable to Components Unit:											
Federal Funds	\$	83,247	\$	50,005	\$	13,596	\$	119,656	\$	16,603	
Special Revenue Fund		389,729				32,197		357,532		32,766	
Total	\$	472,976	\$	50,005	\$	45,793	\$	477,188	\$	49,369	

Payment of principal and interest on the GARVEE bonds shall be subject to appropriation each year by the Legislature in an amount sufficient to cover the principal and interest requirements of MMBB's debt for these bonds. The State's receipt of these funds is subject to continuing federal appropriations. MMBB insured payments of principal and interest with a financial guaranty insurance policy. The bonds do not constitute a legal debt or obligation of the State.

Principal and interest on TransCap bonds are payable solely from pledged revenues, pledged rights, and pledged TransCap funds and accounts. Pledged revenues include certain motor vehicle registration and other fees, a portion of excise tax on gasoline and other special fuel, and certain amounts required to be transferred from the Highway Fund. All pledged revenues are required to be transferred to the TransCap Fund. The bonds do not constitute a legal debt or liability of the State.

Payment of principal and interest on the Liquor Operations Revenue bonds shall be made solely from the profit of the Alcoholic Beverages Enterprise Fund. The bonds do not constitute a legal debt or obligation of the State.

GARVEE, TransCap and Liquor Operations Revenue bonds issued and outstanding at June 30, 2015 are as follows:

## GARVEE, Trans Cap and Liquor Revenue Bonds Outstanding

(Expressed in Thousands)

					Fiscal Year	Maturities	
	A	mounts	Ou	ts tanding	First	Last	Interest
		Issued	June 30, 2015		Year	Year	Rates
Federal Funds:							
Series 2004	\$	48,395	\$	5,325	2005	2015	2.50% - 5.00%
Series 2008		50,000		27,645	2009	2020	3.25% - 4.00%
Series 2010A		25,915		12,375	2011	2017	2.00% - 5.00%
Series 2010B		24,085		24,085	2018	2022	4.52% - 5.32%
Series 2014A		5,195		44,810	2015	2026	2.00% - 5.00%
Total Federal Funds			\$	114,240			
Special Revenue Fund:							
Series 2008	\$	50,000	\$	34,240	2009	2023	3.00% - 5.50%
Series 2009A		105,000		74,240	2010	2023	2.50% - 5.00%
Series 2009B		30,000		25,755	2010	2024	2.00% - 5.00%
Series 2011A		55,000		52,135	2012	2026	2.00% - 5.00%
Series 2013		220,660		201,000	2015	2024	1.07% - 4.35%
Total Special Revenue Funds			\$	387,370			

Total principal and interest requirements over the life of the 2004 GARVEE bonds are \$60.2 million, with annual requirements of up to \$5.5 million; for the 2008 GARVEE bonds total principal and interest requirements are \$63.1 million, with annual requirements of up to \$5.2 million; for 2010 GARVEE bonds total principal and interest requirements are \$66.3 million, with annual requirements of up to \$5.6 million; for 2014 GARVEE bonds total principal and interest requirements are \$59.0 million, with annual requirements of up to \$5.0 million. Federal transportation funds received by the State for the federal fiscal year preceding the issuance of the 2004 GARVEE bonds totaled \$175 million. Total federal highway transportation funds received in federal fiscal year 2015 were \$196 million. Current year payments to MMBB for GARVEE bonds were \$16.4 million (8.4 percent of federal highway transportation funds received).

Total principal and interest requirements over the life of the 2008 TransCap Revenue bonds are \$71.9 million, with annual requirements up to \$4.8 million. Total principal and interest requirements over the life of the 2009A TransCap Revenue bond are \$144.3 million, with annual requirements up to \$10.2 million; for the 2009B TransCap Revenue bonds total principal and interest requirements are \$46.2 million, with annual requirements up to \$15.9 million. Total principal and interest requirements over the life of the 2011A TransCap Revenue bond are \$84.2 million, with annual requirements up to \$20.3 million. Total revenue received for revenue sources used as pledged revenues were \$38.4 million in fiscal year 2015.

Total principal and interest requirements over the life of the 2013 Liquor Operation Revenue bond are \$273.8 million, with annual requirements up to \$26.8 million. Current year payments to MMBB for the Liquor Operation bonds were \$23.3 million (which is net of \$2.9 million of capitalized interest). Total revenue received for revenue sources used as pledged revenue were \$38.9 million in fiscal year 2015.

#### **OBLIGATIONS UNDER CAPITAL LEASES**

The State leases various assets under non-cancelable leasing arrangements. Leases that constitute rental agreements are classified as operating leases; the resulting expenditures are recognized as incurred over the lease term. Leases that are comparable to purchases are classified as capital leases.

In the government-wide and proprietary fund statements, assets and liabilities resulting from capital leases are recorded at lease inception. The principal portion of lease payments reduces the liability; the interest portion is expensed.

Most leases have cancellation clauses in the event that funding is not available. For reporting purposes, such cancellation clauses are not considered because the likelihood that they will be exercised is considered remote. Some lease agreements include renewal or purchase options. The effect of such options is reflected in the minimum lease payments only if it is considered reasonably assured that an option will be exercised. Because the accounting treatment for installment purchase agreements is similar, such agreements are reported with capital leases.

Leases that exist between the State and the Maine Governmental Facilities Authority (MGFA), a blended component unit, are not recorded as leases in this report. In their separately issued financial statements, MGFA records a lease receivable from the State. Although payables and receivables technically exist between these parties, when combined for government-wide reporting, they are eliminated. A long-term liability exists on the government-wide statements for the bonds issued by MGFA to construct the assets associated with the leases. Future payments to MGFA are, therefore, not included in the schedule of lease commitments below.

At June 30, 2015 capital assets include capitalized buildings of \$78.3 million in Governmental Activities, net of related accumulated depreciation of \$41.2 million.

#### **OBLIGATIONS UNDER OPERATING LEASES**

The State is obligated under certain leases, accounted for as operating leases, in the proprietary funds. Operating leases do not give rise to property rights or lease obligations, and therefore assets and liabilities related to the lease agreements are not recorded in the State's financial statements. Rental expense incurred under operating leases totaled \$2.7 million during the year.

A summary of the operating and non-cancelable capital lease commitments to maturity follows:

## Future Minimum Lease Payments Capital and Operating Leases

	Capital	Operating		
Fiscal Year	Leases	Leases		
2016	\$ 5,631	\$ 2,499		
2017	5,273	1,940		
2018	5,188	1,681		
2019	4,313	1,504		
2020	3,820	1,305		
2021 - 2025	10,744	2,724		
2026 - 2030	5,156	792		
2031 - 2035	2,891	547		
2036 - 2040	1,636	561		
2041 - 2045	1,532	643		
2046- 2050	-	725		
2051 - 2055	_	299		
Total Minimum Payments	46,184	\$ 15,220		
Less: Amount Representing Interest	5,651			
Present Value of Future Minimum Payments	\$ 40,533			

#### MGFA REVENUE BONDS, COP'S AND OTHER FINANCING ARRANGEMENTS

MGFA revenue bonds will be liquidated by the MGFA Internal Service Fund, from revenues received through lease agreements with various governmental funds. The liability for loans payable to the component unit will be liquidated from the Federal Fund and Highway Fund. The vast majority of COP's and other financing arrangements will be liquidated by the internal service fund in which the leases are recorded; the General and Highway Funds will pay relatively small amounts.

#### **CLAIMS PAYABLE**

Claims payable that represent Medicaid claims will be paid from the General Fund and Federal Fund. Claims payable that represent workers' compensation and retiree/employee health will be liquidated by the applicable governmental and internal service funds that account for the salaries and wages of the related employees. Other claims and judgments attributable to governmental activities will be liquidated by the General Fund and related special revenue funds.

#### **COMPENSATED ABSENCES**

In the government-wide statements and proprietary fund financial statements, compensated absences are reported as long-term liabilities as required by GASB. In the governmental fund financial statements, vested or accumulated leave is reported as an expenditure and fund liability when incurred upon retirement, termination or death. Sick and vacation payments made to terminated employees as of June 30, 2015 but paid after the fiscal year end is also reported in the funds.

#### **COMPONENT UNITS**

Bonds payable of the discretely presented component units are legal obligations of the component units and are not general obligations of the State. The following table summarizes bonds outstanding for selected material balances of discretely presented component units, as reported in their separately issued financial statements, utilizing their respective fiscal year-ends:

## **Component Unit Bonds Outstanding**

(Expressed in Thousands)

Component Unit	Interest Rates	Amount	<b>Maturity Dates</b>
Finance Authority of Maine	1.00%	1,343	2015 - 2025
Maine Community College System	2.5 - 5.0%	22,886	2015 - 2037
Maine Health and Higher			
Educational Facilities Authority	1.25 - 6.0%	847,645	2015 - 2041
Maine Municipal Bond Bank	.5 - 6.12%	1,617,411	2015 - 2044
Maine State Housing Authority	0.11 - 5.55%	1,221,608	2015 - 2044
Maine Turnpike Authority	2.0 - 6.0%	458,397	2015 - 2042
University of Maine System	0.2 - 5.0%	171,145	2015 - 2037

In periods of declining interest rates, MHHEFA has refunded its bond obligations, reducing aggregate debt service. The proceeds of the refunding bonds were principally used to purchase U.S. Government securities that will provide for future payment on the debt. On July 14, 2014, MHHEFA issued \$43.2 million in series 2014A reserve resolution bonds with an average interest rate of 4.4 percent, all of which was used to defease \$47.6 million of outstanding reserve fund maturities within the 1997B, 1998C, 2003A, 2003D and 2004A bond series. The net proceeds of approximately \$48.0 million, including other sources of funds and after payment of underwriting fees, insurance and other issuance costs, were used to purchase U.S. Government securities which will provide for all future debt service payments on defeased bonds. The economic benefits associated with the refunding inure to the respective institutions. At June 30, 2015 there were approximately \$137.1 million of in-substance defeased bonds remaining outstanding with respect to all advance-refunding issues within the reserve fund resolution.

On April 8, 2015, UMS issued \$48.5 million of Series A Revenue Bonds to currently refund \$14.0 million in 2005 and 2004 Series A Revenue Bonds, to advance refund \$24.2 million of 2007 Series A Revenue Bonds, and to provide \$12.7 million for new projects. UMS completed the refunding to reduce its total debt service payments over the following 22 years by \$4.5 million and to obtain economic gain (difference between the present values of the old and new debt service payments) of \$3.4 million. The principal amount of debt refunded through in-substance defeasance was \$38.2 million. The amount still outstanding at June 30, 2015 was \$24.2 million. Refunding proceeds of \$40.2 million were placed in an escrow account to pay the interest due on the refunded bonds and to retire the bonds on their respective call dates which range from fiscal year 2015 through fiscal year 2017. The escrow is invested to yield enough earnings to pay required future payments, which are \$26.4 million as of June 30, 2015. The refunding resulted in a deferred amount of refunding of \$1.8 million which represents the difference between the reacquisition price and the carrying value of the refunded bonds. Amortization of the deferred amount on refunding is \$1.7 million at June 30, 2015. This amount is included in deferred outflows.

On October 23, 2014, MMBB issued \$92.3 million in General Tax-Exempt Series 2014C bonds with an average interest rate of 4.93 percent to in-substance defease \$95.0 million of various outstanding maturities of the 2004A, 2005C, 2007B, 2007C, 2007D, 2007E and 2008C bonds with an average interest rate of 5.11 percent. The net proceeds of approximately \$109.7 million, including a bond premium of approximately \$18.0 million and after payment of approximately \$0.6 million in underwriting fees, insurance and other costs, were used to purchase U.S. Government securities which will provide for all future debt service payments on the refunded bonds. Although the in-substance defeasance resulted in the recognition of a deferred accounting loss of approximately \$11.1 million in the year ended June 30, 2015, the MMBB in effect reduced its aggregate debt service payments by approximately \$8.0 million over the next twenty-four years and obtained an economic gain (difference between the present values of the old and new debt service payments) of approximately \$6.9 million. As a result of the in-substance defeasance, MMBB will reduce future debt service requirements of borrowers by approximately \$7.0 million over a period of fifteen years.

On May 28, 2015, MMBB issued \$27.1 million in General Tax-Exempt Series 2015B bonds with an average interest rate of 4.31 percent to in-substance defease \$27.6 million of various outstanding maturities of the 2006A, 2006C, 2007B, 2007E and 2008B bonds with an average interest rate of 4.67 percent. The net proceeds of approximately \$30.8 million, including a bond premium of approximately \$4.0 million and after payment of approximately \$0.2 million in underwriting fees, insurance and other costs, were used to purchase U.S. Government securities which will provide for all future debt service payments on the refunded bonds. Although the in-substance defeasance resulted in the recognition of a deferred accounting loss of approximately \$2.6 million in the year ended June 30, 2015, the MMBB in effect reduced its aggregate debt service payments by approximately \$2.0 million over the next twenty-four years and obtained an economic gain (difference between the present values of the old and new debt service payments) of approximately \$1.5 million. As a result of the in-substance defeasance, MMBB will reduce future debt service requirements of borrowers by approximately \$1.5 million over a period of twenty-four years.

In periods of declining interest rates, MMBB has refunded certain of its bond obligations, reducing aggregate debt service. Where allowed, the bank retires outstanding bonds prior to their contractual maturity. In other cases, the proceeds of the refunding bonds were principally used to purchase U.S. Government securities that will provide for future payment on the debt. The U.S. Treasury obligations are deposited with the trustees of the in-substance defeased bonds. At June 30, 2015 the remaining balances of the General Tax-Exempt Fund Group in-substance defeased bonds total approximately \$174.3 million.

For the period ended December 31, 2014, MSHA redeemed prior to maturity \$259.9 million of its Mortgage Purchase Fund Group bonds from recoveries of principal, surplus revenues and the proceeds of refunding bonds. Mortgage Purchase Fund losses of \$0.3 million were attributed to recognition of the bond discount and debt issuance expenses associated with the redeemed bonds.

For the year ended December 31, 2014, MTA issued \$39.7 million of Series 2014 Revenue Refunding Bonds. The proceeds from the bonds were used to advance refund \$43.8 million of principal amounts of the Series 2004 and Series 2007 bonds outstanding which mature between 2015 and 2024. The advance refunding took

advantage of a general reduction in interest rates to achieve an overall reduction in future debt service costs. The reacquisition price exceeded the carrying amount of the old debt by \$0.4 million. This amount is reported as a deferred outflow of resources and amortized over the life of the old debt. The transaction resulted in a reduction in future debt service payments of \$4.6 million and an economic gain of \$4.2 million.

For the year ended December 31, 2014, MTA issued \$27.6 million of Series 2014 Special Obligation Refunding Bonds to purchase a \$30 million section of Interstate 95 from the State of Maine. See Note 14 for further information on this transaction.

The following table summarizes debt service requirements for outstanding bonds of the discretely presented component units:

# Component Units Principal Maturities (Expressed in Thousands)

Fiscal Year Ending	F	AME	MMBB	MCCS		MSHA		IA MTA		MTA UMS		MHHEFA	
2016	\$	808	\$ 119,767	\$	735	\$	35,015	\$	17,755	\$	8,424	\$	41,935
2017		58	136,469		763		40,455		18,850		8,634		41,970
2018		59	133,560		797		52,000		19,985		9,642		41,970
2019		60	132,990		826		46,905		20,800		9,184		42,445
2020		60	124,490		783		50,805		15,115		9,950		43,160
2021 - 2025		298	546,215		4,529		247,100		90,530		43,094		209,785
2026 - 2030		-	271,741		5,680		271,745		116,015		41,172		193,875
2031 - 2035		-	65,300		6,720		248,240		77,830		26,500		143,030
2036 - 2040		-	9,100		1,467		197,050		39,690		875		86,000
2041 - 2045		-	3,050		-		32,345		12,250		-		3,475
2046 - 2050		-	-		-		-		-		-		-
Net Unamortized Premium													
or (Deferred Amount)		-	74,729		586		(52)		29,577		13,670		-
<b>Total Principal Payments</b>	\$	1,343	\$1,617,411	\$	22,886	\$1	,221,608	\$	458,397	\$	171,145	\$	847,645

#### **NOTE 12 - SELF-INSURANCE**

## A. RISK MANAGEMENT

The State maintains several types of insurance plans and accounts for them in two funds that are combined for financial statement purposes as the Risk Management Fund. The Risk Management Division provides insurance advice and services to State governmental agencies. The State-Administered Fund offers similar services to quasi-governmental entities. Statute requires the Self-Insurance Fund to be replenished by appropriation if the fund balance drops below \$1 million. The State-Administered Fund balance has no similar provision; however, statutes prevent it from being used for any purpose other than providing insurance services.

Insurance plans offered include property, vehicle, boat and aircraft, tort, civil rights, employee bonds, police professionals, and a variety of other insurance products. These plans have limits of liability of as much as \$2 million per occurrence.

In some cases the State purchases excess insurance to limit the State's liability for insured events. For example, coverage for property damage is \$400 million per occurrence. The State retains \$2 million of this risk per occurrence. A private insurance carrier covers the remaining risk (excess insurance). Settled claims have not exceeded insurance coverage in any of the past three fiscal years.

Coverage, risk retention, and excess insurance amounts for major types of insurance are listed below:

	Coverage	Risk Retention	Excess Insurance
Type of Insurance	Per Occurrence	Per Occurrence	Per Occurrence
Property *	\$400 million	\$ 2 million	\$400 million
Ocean Marine Boat Liability *1	10 million	10 thousand	10 million
Boiler and Machinery*	150 million	2 million	150 million
General Liability Including			
<b>Employment Practices</b>	400 thousand	400 thousand	none
Police Professionals	400 thousand	400 thousand	none
Vehicular Liability <sup>2</sup>	400 thousand	400 thousand	600 thousand
Bonding	500 thousand	500 thousand	none
Foster Parents	300 thousand	300 thousand	none
Inland Marine (various policies)	500 thousand	500 thousand	none
Aircraft Liability*3	3 million	none	3 million

The plan funds the cost of providing claims servicing and claims payment by charging a premium to each agency based on a review of past losses and estimated losses for the current period.

All risk-financing liabilities are reported when it is probable that a loss has occurred and the amount of the loss can be reasonably estimated. Claims liabilities represent the estimated cost of claims as of March 31, 2015. This cost of claims includes case reserves, the development of known claims, and the direct administrative expenses for settling specific claims.

Claims liabilities are determined on an actuarial basis. Biennial re-evaluation occurs to take into consideration recently settled claims, the frequency of claims, and other economic and social factors. Because actual claims liabilities depend on such complex factors as inflation, changes in legal doctrines, and damage awards, the process used in computing claims liability does not necessarily result in an exact amount.

At March 31, 2015 and 2014, the present value of the claims payable for the State's self-insurance plan was estimated at \$4.2 million and \$4.3 million, respectively. The actuary calculated this based on the State's rate on investments.

<sup>\*</sup> These lines of insurance have commercial excess insurance covering losses above the risk retention amount up to the per occurrence amount listed. All other insurance programs are wholly self-insured.

<sup>&</sup>lt;sup>1</sup>\$10 million is the maximum limit for per occurrence coverage. Some agencies have chosen \$400 thousand.

<sup>&</sup>lt;sup>2</sup>Excess insurance is only for out of state travel.

<sup>3\$3</sup> million is the maximum limit for per occurrence coverage. Some agencies have chosen \$500 thousand.

## Risk Management Fund Changes in Claims Payable

(Expressed in Thousands)

	2015		2	014	
Liability at Beginning of Year	\$ 4,294		\$	4,032	
Current Year Claims and					
Changes in Estimates		2,007		1,706	
Claims Payments		2,073		1,444	
Liability at End of Year	\$	4,228	\$	4,294	

As of June 30, 2015, fund assets of \$25.8 million exceeded fund liabilities of \$5 million by \$20.8 million. The portion of this amount that may be reserved for catastrophic losses has not been determined.

#### **B.** UNEMPLOYMENT INSURANCE

The State is self-insured for unemployment compensation. As a direct reimbursement employer, the State recognizes all costs for unemployment compensation as claims are paid. These costs totaled \$1 million for the fiscal year ended June 30, 2015.

#### C. WORKERS' COMPENSATION

Workers' Compensation is accounted for in an Internal Service Fund. Interfund premiums are treated as quasi-external transactions. Each State agency is charged a premium based on the number of employees to be covered plus an added amount to reduce the unfunded liability. The Legislature, Legislative Council, and Law Library employees are self-insured for workers' compensation purposes. The State assumes the full risk of all claims filed for workers' compensation.

Claims liabilities are actuarially determined based on estimates of the ultimate cost of claims, including future claim adjustment expenses that have been incurred but not reported and claims reported but not settled. Because actual claims liabilities depend on such complex factors as inflation, changes in legal doctrines, and damage awards, the process used in computing claims liability does not necessarily result in an exact amount. Claims liabilities are re-evaluated periodically to take into consideration recently settled claims, the frequency of claims, and other economic and social factors.

The balance of claims liabilities as of June 30, 2015:

## Workers' Compensation Fund Changes in Claims Payable

	2015	2014
Liability at Beginning of Year	\$ 44,749	\$ 43,847
Current Year Claims and		
Changes in Estimates	12,091	9,311
Claims Payments	9,795	8,409
Liability at End of Year	\$ 47,045	\$ 44,749

Based on the actuarial calculation as of June 30, 2015, the State is liable for unfunded claims, and incurred but not reported claims, of approximately \$56.8 million. The discounted amount is \$47 million and was calculated based on a 3.0 percent interest rate on investments.

#### D. EMPLOYEE HEALTH INSURANCE

The employee health and retiree health insurance programs are accounted for in two Internal Service Funds. The State became self-insured for employee and retiree health care coverage on July 1, 2003. A stop loss agreement with Aetna provides catastrophic coverage for individual claims exceeding \$500 thousand.

The State retained third-party administration (TPA) services for claims administration, utilization review, and case management services. Premium equivalents are paid to the TPA based upon rates established with the technical assistance of the plan's consulting actuary.

There are two primary health plans available. A Point-of-Service plan is available to all active employees and retirees not eligible for Medicare. A Medicare Advantage plan is available to Medicare eligible retirees. Total enrollment averaged approximately 37,200 covered individuals. This total includes 29,300 active employees and dependents and 7,900 Medicare retirees and dependents.

Claims expenses are recorded when premiums are paid to the claims servicing contractor. At the end of the period, the total of these premium payments are compared with the actual claims paid and claims expense is adjusted for any overage or shortage with an offsetting receivable or liability recorded. For the period ending June 30, 2015 the State recorded a receivable of \$592 thousand for an overpayment of health care premiums.

Expenses and liabilities for incurred but not reported claims, based on an actuarial analysis of claim lag pattern, have been recorded as liabilities in the amount of \$22.7 million. Changes in the Employee Health Insurance and Retiree Health Insurance claims liability for the fiscal year ending June 30, 2015 follows:

## (Expressed in Thousands)

		nployee lth Fund	 etiree lth Fund
Liability at Beginning of Year Current Year Claims and	\$	15,530	\$ 5,176
Changes in Estimates		133,408	32,736
Claims Payments		131,918	32,239
Liability at End of Year	\$ 17,020		\$ 5,673

The table above reflects actual activity of the employee health and retiree health insurance programs. In accordance with GASB Statement No. 45, certain costs reported above were reclassified for financial statement purposes. Retiree healthcare costs of \$48.9 million were reclassified from the internal service fund to the OPEB Trust Fund, a fiduciary fund. Additionally, \$14.0 million of active employee healthcare costs was reclassified from the internal service fund to the OPEB Trust Fund to reflect age-adjusted claims.

## **NOTE 13 – JOINT VENTURES**

Joint ventures are independently constituted entities generally created by two or more governments for a specific purpose. The State of Maine participates in two separate joint venture arrangements: the Tri-State Lotto Commission (Commission) and the Multi-State Lottery Association (MUSL).

#### **Tri-State Lotto Commission**

The Commission was established in 1985 pursuant to passage into law of the Tri-State Lotto Compact by the States of Maine, New Hampshire, and Vermont. The Commission is authorized and empowered to promulgate rules and regulations regarding the conduct of lottery games, including ticket prices, prizes, and the licensing of agents under Title 8 MRSA C. 16.

The Commission is composed of one member from each of the participating states. Each member State's commission appoints one of its members to serve on the Commission and each member holds office at the pleasure of his or her appointing authority. The Commission annually elects a chairman from among its members. The Commission designated that 50 percent of its sales revenue be reserved for prize awards and agent bonuses.

A prize award liability is established when the winning ticket number is selected. If no winning ticket is selected, the available jackpot is carried over to the following drawing. The Tri-State Lotto Compact requires that prizes not claimed within one year from the date of the drawing be forfeited. All expired unclaimed prizes are credited to future prize pools. The Commission funds its jackpots through annuity contracts purchased from insurance companies and U.S. Government Treasury Strips.

A proportional share of revenues and expenses are allocated to each State based on ticket sales made by each State. Exceptions are the facility's management fee, which is based on a contracted percentage of operating revenue that varies from State to State, per diem charges, advertising, and certain printing, travel, and miscellaneous costs, which are allocated based on actual charges generated by each state.

The Tri-State Lotto Commission financial report for fiscal year 2015, which may be obtained from the Bureau of Alcoholic Beverages and Lottery Operations, 8 State House Station, Augusta, ME 04333-0008, includes the following selected financial information:

# **Tri-State Lotto Commission** (Expressed in Thousands)

Current Assets Noncurrent Assets Total Assets	\$ 12,570 30,338 42,908
Current Liabilities Long-term Liabilities Total Liabilities	\$ 10,352 24,171 34,523
Designated Prize Reserves Reserve for Unrealized Gains Total Net Position Total Liabilities and Net Position	\$ 4,346 4,039 8,385 42,908
Total Revenue Total Expenses Allocation to Member States Change in Unrealized Gain on Investments Held for Resale Change in Net Position	\$  55,963 37,425 18,538 (984) (984)

## **Multi-State Lottery Association**

The Maine State Lottery became a member of the Multi-State Lottery Association (MUSL) in July 2004. The MUSL currently has 37 member State lotteries, including the District of Columbia and the United States Virgin Islands. The MUSL is managed by a board of directors, which is comprised of the lottery directors or their designee from each of the party States, and authorized to initiate, promulgate, administer and carry out one or more lottery product offerings that will enhance the participating parties' lottery revenue.

Participating lotteries sell Powerball tickets, collect all revenues, and remit prize funds to the MUSL, net of lower tier prize awards. The operating costs of the board are divided equally among all of the participating lotteries. Jackpot prizes payable in installments are satisfied through investments purchased by the MUSL. The MUSL purchases US government obligations which are held in irrevocable trusts established by the MUSL for the benefit of participating State lotteries. Each week the MUSL allocates 50 percent of sales to the prize pool. If no winning ticket is selected, the available jackpot is carried over to the following jackpot drawing.

The Multi-State Lottery Association's financial report for fiscal year 2015 which may be obtained from the Bureau of Alcoholic Beverages and Lottery Operations, 8 State House Station, Augusta, ME 04333-0008, includes the following selected information:

## **Multi-State Lottery Association**

Cash and Cash Equivalents	\$ 233,240
Investments in US Government Securities	53,648
US Government Securities Held for Prize Annuities	86,770
Due from Party Lotteries	18,247
Patent, net of accumulated amortization	8,364
Other Assets	 813
Total Assets	\$ 401,082
Amount Held for Future Prizes	\$ 297,607
Grand Prize Annuities Payable	91,579
Other Liabilities	3,436
	392,622
Net Position, Unrestricted	8,460
Total Liabilities and Net Position	\$ 401,082
Total Revenue	\$ 3,514
Total Expenses	5,257
Excess of revenue over expenses	(1,743)
Net Position, beginning	10,203
Net Position, ending	\$ 8,460

## **NOTE 14 - RELATED PARTY TRANSACTIONS**

#### PRIMARY GOVERNMENT

The State of Maine entered into memoranda of understanding with the Wells National Estuarine Research Reserve Management Authority, a jointly governed organization, through the Bureau of Parks and Lands. These agreements outline each entity's responsibilities in relation to the operation of the Reserve and the management of the property included within the boundaries of the Reserve. The Authority's responsibilities are generally to manage the Reserve consistent with the Wells National Estuarine Research Reserve Management Plan dated 2013 to 2018.

## **COMPONENT UNITS**

The State provided appropriations and grant monies to the following discretely presented component units: University of Maine System, \$223.5 million; Maine Community College System, \$72.0 million; Maine Municipal Bond Bank, \$39.0 million; Finance Authority of Maine, \$19.0 million; and Maine State Housing Authority, \$12.1 million.

FAME administers several revolving loan funds on behalf of the State of Maine. FAME recorded these funds, which total \$29.8 million at June 30, 2015, as a liability in Amounts Held Under State Revolving Loan Programs in their fiduciary financial statements. The state reports the asset as a receivable in the Special Revenue Fund. During fiscal year 2015, the State expended \$2.8 million to FAME for State revolving loan funds. During fiscal year 2015, the State expended \$12.0 million in bond proceeds in a voter approved referendum passed in November 2014. Of that, \$4.0 million recapitalized commercial loan insurance reserves and \$8.0 million provided to the Regional Economic Development Loan Program. The State also transferred \$1 million from its Loan Insurance Reserves to FAME.

Title 20-A MRSA Chapter 419-A established the Maine State Grant Program as a fund under the jurisdiction of the Finance Authority of Maine. All grant revenues under this fund must be distributed by FAME to students who meet the eligibility requirements for a grant under this chapter. During fiscal year 2007, the NextGen College Savings grant funds and the Maine State Grant funds were pooled into the new State of Maine Grant. FAME paid approximately \$6.9 million in grants to the University of Maine System (UMS) on behalf of eligible students. The UMS reflected these as grant revenues from the State.

The Maine Turnpike Authority (MTA) pays the State for services rendered by the Maine State Police (MSP). MSP has a separate troop responsible for patrolling the Maine Turnpike. MTA pays all costs associated with that troop. For fiscal year 2015, the amount billed totaled \$6.4 million. The State also received \$30.0 million for the sale of 1.9 miles of Interstate 95, including 7 bridges and 12 highway ramps.

## NOTE 15 – DEFERRED OUTFLOWS AND DEFERRED INFLOWS

The following table provides additional detail regarding deferred outflows of resources and deferred inflows of resources reported on the government-wide Statement of Net Position:

	(Expressed in Thousands)								
		P	rimary	Governme	ent				
	Government al Activities		Type Activities		Totals		Co	mponent Units	
Deferred Outflows of Resources:									
Accumulated Decrease in Fair Value of Hedging Derivatives	\$	-	\$	-	\$	-	\$	14,435	
Refunding of Debt		-		-		-		50,732	
Pension Related		369,143		3,258		372,401		17,998	
Total Deferred Outflows of Resouces	\$	369,143	\$	3,258	\$	372,401	\$	83,165	
Deferred Inflows of Resources:									
Grant Income	\$	-	\$	-	\$	-	\$	5,671	
Loan Origination Fees		-		-		-		59	
Pension Related		689,903		5,848		695,751		20,627	
Total Deferred Inflows of Resources	\$	689,903	\$	5,848	\$	695,751	\$	26,357	

#### **NOTE 16 - COMMITMENTS AND CONTINGENCIES**

## PRIMARY GOVERNMENT

#### LITIGATION

The State of Maine, its units, and its employees are parties to numerous legal proceedings, many of which are the result of normal governmental operations. In the opinion of the Attorney General and other legal counsel representing the State, in all of the cases listed, the State or its agencies or employees have valid defenses. Certain cases have the potential for liability in excess of \$1 million. Even if liability is found, the State should not expect to pay out the full amounts being sought against it in all of the cases. In any given case, however, the State could incur a large judgment.

Adle v. State of Maine, Department of Public Safety, Department of Inland Fisheries and Wildlife and unnamed state officials and employees. This lawsuit relates to a standoff involving State Police troopers during which Shad Gerken (who had the knife) was shot and killed. A state investigation into the incident found that the officers involved reasonably believed that unlawful deadly force was imminently threatened against them and other officers. The probability that this case will result in future losses to the State in excess of \$1 million is undetermined at this time.

City of Portland v. Maine Department of Health and Human Services. (Me. Superior Court). This lawsuit brought by the City of Portland relates to Portland's claim for reimbursement of the expenses of running Portland's homeless shelters. The probability that this case will result in future losses to the State in excess of \$1 million is undetermined at this time.

Edson v. Maine Department of Health and Human Services, Maine Department of Corrections and a number of state officials and employees. (Me. Superior Ct.). This lawsuit relates to an incident which occurred on December 2, 2013 in which she alleges that she was assaulted and pepper-sprayed with claimed damages in excess of one million dollars. The potential defendants are the Department of Health and Human Services, the Department of Corrections and a number of state officials and employees. The probability that this case will result in future losses to the State in excess of \$1 million is undetermined at this time.

Eves v. Lepage. (D. Me.). The Speaker of the House has filed a lawsuit in federal court alleging First Amendment retaliation based upon the claim that the Governor threatened to withhold funds from a private school unless the school terminated its employment agreement with the Speaker. The lawsuit was recently amended to include a state law claim of intentional interference with contract. Outside counsel has been authorized to represent the Governor. The probability that this case will result in future losses to the State in excess of \$1 million is undetermined at this time.

Filler v. Hancock County et al. Plaintiff alleges that he was wrongfully arrested, prosecuted and convicted of gross sexual assault. He has filed a multi-count civil rights and tort complaint against multiple defendants, including an assistant district attorney and two prior district attorneys. The claimed damages are in excess of \$1 million dollars. The probability that this case will result in future losses to the State in excess of \$1 million is undetermined at this time.

In the Matter of Maine Health & Environmental Testing Laboratory; Docket No. RCRA-01-2015-0024 (USDHHS Region I). The complaint was brought recently by the United States Environmental Protection Agency ("EPA") regarding the Resource Conservation and Recovery Act ("RCRA"). This case is about hazardous waste handling at Maine Department of Health and Environmental Testing Laboratory ("HETL") lab. EPA accompanied this complaint with a Compliance Order. The amount currently requested as a fine is \$202,571. Under RCRA, penalties that can accumulate by the day for repeated violations (up to \$25,000 per day) or for violations of the compliance order (up to \$32,000 per day). The likelihood that HETL will have liability in excess of 1 million dollars in fines and penalties is low.

John F Murphy Homes v. State of Maine (Me. Superior Court). The claim is in the amount of \$7+ million for payments allegedly due for educational services over the last dozen years. We have filed a motion for summary judgment. The probability that this case will result in future losses to the State in excess of \$1 million is undetermined at this time.

In various lawsuits, Plaintiffs seek damages in excess of \$1 million against the State or against State officials, and various notices of claim also specify damages in excess of \$1 million where no lawsuit has been filed. In none of these lawsuits, in the view of the Attorney General, is there any reasonable possibility that the State's liability could reach or exceed \$1 million. Therefore, these suits have not been individually identified.

Numerous workers' compensation claims are now pending against various State agencies. Since most claims involve the possibility for significant long-term damages, and since the test for demonstrating a causal relationship between the employment and the illness or injury is not as rigorous as in ordinary civil cases, these cases involve the possibility of significant liability for the State. Since possible damages include future medical costs and wage replacements for the employee (and in some cases spouse), it is difficult to estimate the total potential liability to the State.

All other legal proceedings are not, in the opinion of management after consultation with the Attorney General, likely to have a material adverse effect on the financial position of the State.

## **ENCUMBRANCES**

Encumbrances are reported in the restricted, committed, and assigned fund balances of the governmental funds. General fund, highway fund, federal fund, other special revenue fund and other governmental funds balances are \$40.2 million, \$4.0 million, \$159.3 million, \$24.5 million and \$0.3 million, respectively.

#### FEDERAL GRANTS

The State receives significant financial assistance from the federal government. The receipt of grants is generally dependent upon compliance with terms and conditions of the grant agreements and applicable federal regulations, including the expenditure of resources for allowable purposes. Grants are subject to the Federal Single Audit Act. Disallowances by federal officials as a result of these audits may become liabilities of the State. The amount of expenditures that may be disallowed by the grantor agencies cannot be determined at this time.

#### POLLUTION REMEDIATION

The Department of Environmental Protection (DEP) and Department of Transportation (DOT) have pollution remediation obligations as defined by Governmental Accounting Standards Board (GASB) Statement No. 49. The State's total amount of pollution remediation obligation as of June 30, 2015 is \$23 million. Superfund sites account for approximately \$8.8 million. Superfund is the federal government program to clean up hazardous waste sites.

The following are Superfund sites for which the State has recorded a liability for pollution remediation activities:

Eastland Woolen Mill – The State recorded a liability for pollution remediation activities of approximately \$1 million. Currently the State shares the costs with Environmental Protection Agency (EPA) in a cost-sharing ratio of 10 percent State, 90 percent EPA. Beginning in September of 2018, the State will assume 100 percent of the operation and maintenance and long-term monitoring costs.

Eastern Surplus – The State recorded a liability for pollution remediation activities of approximately \$1.1 million. Beginning in August of 2012, the State assumed 100 percent of the operation and maintenance and monitoring costs. As of June 30, 2015 the State has received \$2 million in recoveries from the Department of Defense. The State expects to recover additional costs of \$115 thousand.

Callahan Mine – The State recorded a liability for pollution remediation activities of approximately \$6.7 million. Currently the State shares the costs with EPA in a cost-sharing ratio of 10 percent State, 90 percent EPA. The State will assume 100 percent of the cost for the operation and maintenance of the site.

The State recorded a liability for pollution remediation activities of approximately \$14.3 million (net of unrealized recoveries of \$827 thousand) related to five uncontrolled hazardous substance sites. The State expects to recover \$1.4 million in costs. The Uncontrolled Hazardous Substance Sites Program was created in response to the threats and potential threats to human health and the environment posed primarily by abandoned hazardous waste sites. The Uncontrolled Hazardous Substance Sites program is the State's equivalent to the Federal Superfund Program.

The State has the knowledge and expertise to estimate the remediation obligation based on prior experience in identifying and funding similar remediation activities. The standard requires the liability to be measured using the expected cash flow technique. The remediation obligation estimates are subject to change over time. Cost may vary due to price fluctuations, changes in technology, changes in potential responsible parties, results of environmental studies, changes to statues or regulations and other factors that could result in revisions to these estimates. Prospective recoveries from responsible parties may reduce the State's obligation.

#### MUNICIPAL SOLID WASTE LANDFILLS

Dolby Landfills – On September 16, 2011 the State entered into an agreement with Katahdin Paper Company (KPC) to acquire the Dolby Landfill, a solid waste disposal facility, located in the Town of East Millinocket. The State, as a holder of the permits, is responsible for closure and post closure monitoring and maintenance activities and costs.

The State will recognize a portion of the estimated total current cost of closure and postclosure care as an expense and a liability on the Statement of Activities and Statement of Net Position, respectively, in each period that the landfill accepts solid waste. The \$7.4 million reported as landfill closure and postclosure care liability at June 30, 2015, represents the cumulative amount reported to date based on the use of 94 percent of the estimated capacity of the landfill. The State will recognize the remaining estimated cost of closure and postclosure care of \$465 thousand as the remaining estimated capacity is filled. Based on estimated annual disposal volumes of 500 cubic yard to 1,000 cubic yards per year, the estimated remaining landfill life would be 400 to 800 years. Actual costs may be higher due to inflation, changes in technology or changes in applicable laws or regulations.

Cost-Sharing Program — Title 38 M.R.S.A., §1310-F establishes within the Department of Environmental Protection (DEP) a cost-sharing program for the closure and remediation of municipal solid waste landfills that pose a potential hazard and that meet other qualifying criteria. The law provides for reimbursement of 75 percent of a municipality's closure expenses. If the initial closure fails to protect public health and the environment, DEP is obligated to reimburse up to 90 percent of a municipality's subsequent remediation expenses. However, these obligations are subject to the availability of funds approved for that purpose. In 2012, DEP through bonds, had paid all of the outstanding match requirements for closure, but had \$2.6 million in outstanding match obligation for remediation. Additionally, several municipalities needed to close their failing landfills early, but could not afford to do so without the state match for closure, which had expired. Therefore, the legislature reopened the program to match closure costs and enacted a fee on disposal of certain Construction and Demolition Debris (CDD) effective in 2013, to pay for the ongoing program. In FY2015 the DEP received \$891 thousand from the CDD fee, which was close to the \$906 thousand received in FY 2014. All of this money was used to reimburse municipalities for eligible expenses.

In addition to the backlog of reimbursements that DEP owes to municipalities, DEP continues to incur match obligations as additional qualifying landfills close and others undertake necessary remediation. The Legislature has extended the eligibility date for reimbursement of closure costs from 2015 to 2025; and there is no eligibility end date for reimbursement of remediation costs. At the beginning of FY15, DEP's total outstanding reimbursement obligation to municipalities was \$7.8 million. At the end of FY15 the outstanding match obligation was \$9.5 million. The growth in outstanding debt during the year, despite the ongoing reimbursements, stemmed primarily from additional landfill closures. DEP incurred the oldest outstanding match obligations in 2008.

## SAND AND SALT STORAGE PROGRAM

The State estimates the potential aggregate cost to comply with the environmental requirements associated with the Sand and Salt Storage program to be \$5.9 million. This consists of approximately \$2.1 million for State-owned facilities and approximately \$3.8 million for the State's share, under a cost sharing arrangement, for municipal facilities.

## POLLUTION ABATEMENT PROGRAM

Title 38 MRSA §411, §411-A, and §412 establish within DEP cost-sharing programs for pollution abatement projects. Subject to funding by the Legislature and the approval of the Commissioner, the State may contribute to the planning of municipal pollution abatement facilities; the design, engineering, and construction of private, commercial, and municipal pollution abatement facilities; and make payments to the Maine Municipal Bond Bank to supply the State's share of the revolving loan fund established by Title 30-A §6006-A. During the 2015 fiscal year, \$552 thousand of general obligation bond funds and \$3.5 million of Liquor Operation Revenue Funds were expended for pollution abatement projects. As of June 30, 2015 amounts encumbered for pollution abatement projects totaled \$343 thousand, and general obligation bonds authorized for these projects, but not yet encumbered, totaled \$2.74 million. As of June 30, 2015, DEP estimates the total cost (federal, State, and local) of future projects to be \$1 billion.

#### GROUND WATER OIL CLEAN-UP FUND

The Ground Water Oil Clean-up Fund is established in Title 38 MRSA § 569-A. Fund activities include, but are not limited to, providing insurance to public and private entities for cleanup of oil spills. The program is funded by a per barrel assessment on petroleum products imported into the State. Coverage is up to \$1 million per occurrence for both aboveground and underground storage tanks. Third party injury coverage may not exceed \$200 thousand per claimant.

A report to the legislature dated February 15, 2007, submitted by the Maine Department of Environmental Protection (DEP), identified 359 long-term remediation sites as of January 2007 that are covered by the insurance program. As of August 28, 2007 there were 377 sites on the long-term remediation priority list. Since it is not possible for the DEP to estimate the cost of remediation, the State has not accrued a liability in the financial statements.

#### **CONSTRUCTION COMMITMENTS**

A portion of the payment that is made to municipalities for General Purpose Aid to Local Schools is allocated for debt service. Although the outstanding indebtedness for school construction projects is debt of the municipalities, the State subsidizes 47.6 percent of the annual payments. As of June 30, 2015, outstanding commitments by municipalities for school bond issues that are eligible for State subsidy totaled \$843.4 million.

At June 30, 2015, the Department of Transportation had contractual commitments of approximately \$306.4 million for construction of various highway projects. The State's share of that amount is expected to be approximately \$59.63 million. Of these amounts, \$5.1 million has already been accrued. Federal and State funds plus bond proceeds are expected to fund these future expenditures.

#### **TOBACCO SETTLEMENTS**

On November 23, 1998, Maine along with 45 other states and six civil jurisdictions, collectively known under the Master Settlement Agreement (MSA) as the "Settling States", entered into the MSA with certain Participating Tobacco Manufacturers (PM's). The MSA is a settlement of lawsuits brought by many States against the four largest tobacco companies alleging multiple counts of misconduct and claiming punitive and compensatory damages, including a claim for all the State's Medicaid costs caused by or related to tobacco use. The MSA includes provisions to annually compensate the State for smoking-related Medicaid costs and to impose marketing and advertising restrictions on PM's to protect public health. In this settlement, the PM's agreed, among other things, to make annual payments to the states and jurisdictions based on their allocable share of the market. In return, the states agreed to relinquish claims to further damages resulting from, among other things, Medicaid costs. Annual payments fluctuate subject to various adjustments and are partially contingent on the passage and enforcement of a State statute imposing economic conditions related to the State's public health claims on the Nonparticipating manufacturers (NPM's) in the form of an annual escrow payment due from each NPM with in-state sales. The NPM Adjustment is set forth in the Master Settlement Agreement (MSA). If the PM's claim an NPM Adjustment for a given year and prove that they lost market share to the NPM's and it is determined that the MSA was a significant factor contributing to that lost market share then an NPM Adjustment 'shall apply' unless a Settling State passed a qualifying statute and 'diligently enforced' that statute. In effect this means that the Allocated Payment to a Settling State that diligently enforced will not be reduced, but a Settling State that did not diligently enforce its qualifying statute will be subject to a reduction in its payment due to the NPM Adjustment. NPM Adjustment Due to the provisions of the MSA, a State that is found not to have diligently enforced its qualifying statute may lose up to its entire annual payment amount due to the NPM Adjustment for a given year.

The NPM Adjustment may be claimed each year and has been claimed for each completed calendar year since 2003. Frequently PM's claim entitlement to the NPM Adjustment and either withhold the amount from their annual payments, or place the amount in what is known as a 'disputed payment account'. Each year beginning in 2003 Maine's annual payments have been lower than calculated because many of the PMs have claimed entitlement to the NPM Adjustment and either withheld money or routed it to the disputed payments account. For the year 2003, the Adjustment claimed by the PM's, and calculated as set forth in the MSA, was approximately 18 percent of the total amount paid by the PM's and distributed among the Settling States. However, the total amount related to the NPM Adjustment to which the PMs are entitled is dependent on the number of non-diligent states.

In addition, in the MSA, the PM's agreed to pay \$8.6 billion in Strategic Contribution Payments (SCP) to certain states and jurisdictions as compensation for their contribution to the overall settlement. Maine's share of this total amount is approximately \$114 million. Maine will receive this amount through ten annual SCP payments starting in 2008. In April 2015, Maine received a total of \$49.5 million including both the annual payment amount and the strategic contribution amount.

#### **ESCHEAT PROPERTY**

The State Abandoned Property Statute requires the deposit of certain defined and unclaimed assets into a state-managed Abandoned Property Fund (Private Purpose Trust Fund). The State Statute provides that whenever the cash balance of the fund exceeds \$500 thousand at fiscal year-end, the excess must be remitted to the

General Fund where it is reported as operating transfers from other funds. At June 30, 2015, the Fund included \$5.9 million of securities not yet liquidated that were not subject to transfer to the General Fund. Net collections from inception (1979) to June 30, 2015 of approximately \$211.5 million represent a contingent liability to the State since claims for refund may be filed by the owners of such property.

A liability representing the probable amount of escheat property that will be reclaimed and paid to claimants and other third parties is reported in the Fund. To the extent that the assets in the Fund are less than the claimant liability, a receivable (due from other funds) is reported in that Fund and an equal liability (due to other funds) is reported in the General Fund. At June 30, 2015, the amount reported in the Fund for claimant liability is \$34.6 million. The General Fund shows a \$28.2 million payable to the Escheat Fund.

#### **CONSTITUTIONAL OBLIGATIONS**

The State of Maine's constitutional obligations represent nonexchange financial guarantees, as defined by GASB Statement No. 70, *Accounting and Financial Reporting for Nonexchange Financial Guarantees*. The State acts as the guarantor for these ongoing insurance and loan programs operated by 2 discrete component units. The Finance Authority of Maine's mission covers commercial financing and loan insurance to Maine businesses and assistance to Maine students and their parents to finance costs of attendance at institutions of higher education. Maine State Housing Authority's mission encompasses loans to Maine veterans and members of Indian tribes or reservations. Details of the nonexchange financial guarantees are provided below.

Article 9, § 14-A, C, and D of the Maine State Constitution provides that the State may insure the payment of mortgage loans for industrial, manufacturing, fishing, agricultural and recreational enterprises; mortgage loans for the acquisition, construction, repair and remodeling of houses owned or to be owned by members of two tribes on several Indian reservations; and mortgage loans to resident Maine veterans of the Armed Forces of the United States, including loans to a business organization owned in whole or in part by resident Maine veterans. The aggregate of these obligations, at any one time, may not exceed \$90 million, \$1 million, and \$4 million, respectively. At June 30, 2015, loans outstanding pursuant to these authorizations are \$86.5 million, less than \$1 million, and less than \$1 million, respectively. The State has not paid, nor does it expect to pay, any amounts as a result of these authorizations as of June 30, 2015.

Article 8, § 2, of the Maine State Constitution provides that the State may secure funds, through the issuance of bonds authorized by the Governor, for loans to Maine students attending institutions of higher education. The amount of bonds issued and outstanding shall not at any one time exceed \$4 million in the aggregate. At June 30, 2015, no bonds were outstanding. The State has not paid, nor does it expect to pay, any amount as a result of this authorization as of June 30, 2015.

#### MORAL OBLIGATIONS

The State of Maine, through statute, enables certain Authorities to establish capital reserve funds. These funds may be used to secure a variety of financial undertakings including the issuance of bonds. The minimum amount of the capital reserve fund may be determined by statute or set by the Authority. The statutes may also limit the amount of debt that may be secured by the capital reserve funds, and allow the Authority to issue debt that is not secured by these funds.

On or before December first of each year, the Authority is required to certify to the Governor the amount, if any, necessary to restore any capital reserve fund to its required minimum. If there is a shortfall, the Governor is required to pay first from the "Contingent Account" the amounts necessary for restoration. The Governor shall certify any remaining unpaid amounts to the Legislature, which is then required to appropriate and pay the remaining amounts to the Authority during the then-current State fiscal year.

These moral obligations are not considered to be "full faith and credit" obligations of the State, and voter approval of the underlying bonds is not required. No capital reserve fund restorations have been made in the current or previous years.

The following summarizes information regarding outstanding moral obligations:

## Moral Obligation Bonds (Expressed in Thousands)

Issuer	0	Bonds utstanding	Required Debt Reserve	0	bligation Debt Limit	Legal Citation
Maine Health and Higher Educational						
Facilities Authority	\$	847,645	\$ 78,511		no limit	22 MRSA § 2075
Finance Authority of Maine		42,437	-	\$	642,000	10 MRSA §1032, 1053
		-	-		50,000	20-A MRSA §11449
		-	-		50,000	38 MRSA §2221
Loring Development Authority *		-	-		100,000	5 MRSA §13080-N
Maine Municipal Bond Bank		1,209,225	148,244		no limit	30-A MRSA §6006
Maine Educational Loan Authority *		122,845	12,913		225,000	20-A MRSA §11424
Maine State Housing Authority		1,180,345	96,313		2,150,000	30-A MRSA §4906
Total	\$	3,402,497	\$ 335,981			

<sup>\*</sup> Reported in combining non-major component unit financial statements.

#### **COMPONENT UNITS**

#### **CONSTRUCTION CONTRACTS**

At June 30, 2015, UMS had outstanding commitments on uncompleted construction contracts that totaled \$26.5 million.

At June 30, 2015, MCCS had \$9.9 million remaining in construction and renovation contracts.

At December 31, 2014, the Maine Turnpike Authority had \$19.1 million remaining in on outstanding construction projects for improvements and maintenance.

#### MORTGAGE COMMITMENTS

Mortgage commitments are agreements to lend provided there is no violation of any term or condition of the agreement. Generally, once exercised, the loans made under the terms of such commitments are secured by a lien on the related property and other collateral as deemed necessary. At December 31, 2014 Maine State Housing Authority (MSHA) had outstanding commitments to originate multi-family loans of approximately \$31.4 million.

MSHA, under its single-family program, enters into purchase agreements to lenders to purchase mortgage loans. At December 31, 2014, single-family loans being processed by lenders totaled \$17.6 million.

#### **INSURED LOAN COMMITMENTS**

The Finance Authority of Maine (FAME) insures loans made by financial institutions to qualifying businesses under various insurance programs. FAME is contingently liable for the insured portion of payments due on these loans. At June 30, 2015, FAME had insurance outstanding for commercial loans under the Loan Insurance Program totaling approximately \$111.4 million. At June 30, 2015, FAME was insuring loans with an aggregate outstanding principle balance approximating \$4.3 million which were 90 or more days delinquent. The aggregate insured balance of these loans was approximately \$2.0 million at June 30, 2015. In addition, FAME has entered into commitments to insure loans at some future date. At June 30, 2015, these commitments under the Loan Insurance Program were approximately \$11.9 million.

#### **NOTE 17 - SUBSEQUENT EVENTS**

#### **PRIMARY GOVERNMENT**

On July 16, 2015, the Maine Governmental Facilities Authority issued \$41.1 million of Series 2015A Lease Revenue Refunding Bonds. The bonds bear interest rates from 3.0 percent to 5.0 percent and maturities from 2015 to 2023, all of which will be used to refund \$42.5 million of outstanding maturities within the 2004A, 2004C and 2005A bond series. The bonds do not constitute a legal debt or obligation of the State.

On October 22, 2015, the Maine Municipal Bond Bank issued \$54.7 million of Series 2015A Transportation Infrastructure Revenue Refunding Bonds on behalf of the Maine Department of Transportation. The bonds bear interest rates from 4.0 percent to 5.0 percent and maturities from 2019 to 2024, all of which will be used to refund \$56.8 million of outstanding maturities within the 2008A, 2009A and 2009B bond series. The bonds do not constitute a legal debt or obligation of the State.

On November 19, 2015, the Maine Governmental Facilities Authority issued \$21.2 million of Series 2015B Lease Revenue Bonds to fund various State projects. The bonds bear interest rates from 2.0 percent to 5.0 percent and maturities from 2016 to 2025. The bonds do not constitute a legal debt or obligation of the State.

#### **COMPONENT UNITS**

Through March 31, 2015, Maine State Housing Authority (MSHA) redeemed at par \$66.8 million of bonds in the General Mortgage Purchase Bond Resolution. Through March 31, 2015, MSHA issued, at par \$141.0 million of bonds in the General Mortgage Purchase Bond Resolution.

On July 14, 2015, Maine Health and Higher Educational Facilities Authority (MHHEFA) issued \$27.4 million in series 2015A reserve resolution bonds with an average interest rate of 4.5 percent, all of which was used to defease \$31.2 million of outstanding reserve fund maturities within the 2004B and 2006A bond series. The net proceeds of approximately \$31.3 million, including other sources of funds and after payment of underwriting fees, insurance and other issuance costs, were used to purchase U.S. Government securities which will provide for all future debt service payments on defeased bonds. The economic benefits associated with the refunding inure to the respective institutions.

On July 8, 2015, MHHEFA issued \$27.8 million in series 2015 general resolution tax-exempt bonds with an average interest rate of 3.85 percent. A portion of the bonds was used to defease \$29.2 million of outstanding reserve fund resolution maturities within the 2006B bond series. The net proceeds of approximately \$30.6 million, including other sources of funds and after payment of underwriting fees, insurance and other issuance costs, were used to purchase U.S. Government securities which will provide for all future debt service payments on defeased bonds. The economic benefits associated with the refunding inure to the respective institution.

In 2015, the Maine Turnpike Authority (MTA) has plans to refinance approximately \$151.8 million of its existing revenue bonds with \$144.9 million of new revenue bonds with the same payment dates. This will reduce the outstanding bonds for MTA by approximately \$7.0 million. These new bonds will be issued at significantly lower interest rates. The net present value of the interest rate reduction is approximately \$24.6 million. MTA chose to take the interest savings over the life of the bonds, which will reduce interest payments by \$33.3 million. The reduction in debt service payments will increase the coverage ratios of MTA and will reduce the amount of the security deposit that MTA is required to maintain in its Debt Service Reserve Fund.

In June 2015, the State of Maine Legislature passed, and the Governor approved, S.P. 544-L.D. 1443, *An Act to Merge the Maine Educational Loan Authority with the Finance Authority of Maine* (the Act). The Act provides that the Finance Authority of Maine (FAME) will become the successor to the Maine Educational Loan Authority (MELA). The effective date of the merger is October 15, 2015. By law, FAME will succeed to MELA under all existing contracts and other agreements, and will thus gain the rights and benefits of, and

assume the obligations of MELA under all such agreements. The merger will not otherwise affect the parties' rights and obligations under existing contractual agreements. Pursuant to GASB 69, *Government Combinations and Disposals of Government Operations*, MELA's statement of net position and its revenues, expenses and changes in net position, will be reflected in the Authority's June 30, 2016 financial statements.

#### **NOTE 18 – SPECIAL ITEMS**

In 2015, the State Department of Transportation (Maine DOT) entered into an agreement to sell approximately 1.9 miles of Interstate 95 in Kittery, Maine to the Maine Turnpike Authority (Authority). The segment extends from the current southern end of the Turnpike to the abutment of the bridge over the Piscataqua River at the New Hampshire border. The Kittery section of the Interstate was maintained by the Authority under a contract with the MaineDOT which reimbursed the Authority for the costs associated with the upkeep of that section of the Interstate. The sale price for the transferred property was \$30 million. This sale is recorded as a Special Item in the Statement of Activities and the Governmental Funds Statement of Revenues, Expenditures and Changes in Fund Balances for \$28.8 million and \$30 million respectively.

#### Required Supplementary Information - Budgetary Reporting

## STATE OF MAINE BUDGETARY COMPARISON SCHEDULE MAJOR GOVERNMENTAL FUNDS

Fiscal Year Ended June 30, 2015 (Expressed in Thousands)

		Gene	ral Fund		Highway Fund					
	Original Budget	Final Budget	Actual	Variance with Final Budget	Original Budget	Final Budget	Actual	Variance with Final Budget		
Revenues										
Taxes	\$ 3,100,494	\$ 3,149,231	\$ 3,182,856	\$ 33,625	\$ 210,688	217,413	\$ 220,199	\$ 2,786		
Assessments and Other	96,546	99,898	104,053	4,155	88,743	89,326	93,187	3,861		
Federal Grants	1,645	1,895	2,064	169	- 0.70	- 0.047	- 0.74	-		
Service Charges Income from Investments	36,842 94	46,121 520	44,456 857	(1,665) 337	6,279 113	6,247 155	6,374 159	127 4		
Miscellaneous Revenue	4,817	6,272	7,964	1,692	2,754	3,480	3,987	507		
Total Revenues	3,240,438	3,303,937	3,342,250	38.313	308,577	316,621	323,906	7,285		
Total Revenues	3,240,436	3,303,937	3,342,230	30,313	306,377	310,021	323,900	1,200		
Expenditures										
Governmental Support and Operations	268,196	272,098	258,872	13,226	37,396	39,970	35,395	4,575		
Economic Development & Workforce Training	32,815	32,959	32,646	313	-	-	-	-		
Education	1,414,949	1,420,695	1,398,321	22,374	-	-	-	-		
Health and Human Services	1,119,585	1,156,250	1,115,609	40,641	-	-	-	-		
Business Licensing & Regulation	10	10	10	-	-	-	-	-		
Natural Resources Development & Protection	70,268	70,802	68,765	2,037	33	33	33	-		
Justice and Protection	310,807	325,775	307,640	18,135	26,275	26,379	24,311	2,068		
Arts, Heritage & Cultural Enrichment	7,301	7,446	7,300	146	-	-	-	-		
Transportation Safety & Development					242,693	290,859	262,357	28,502		
Total Expenditures	3,223,931	3,286,035	3,189,163	96,872	306,397	357,241	322,096	35,145		
Revenues Over (Under) Expenditures	16,507	17,902	153,087	135,185	2,180	(40,620)	1,810	42,430		
Other Financing Sources (Uses)										
Operating Transfers Net	(5,435)	(17,578)	14,071	31,649	_	_	13,156	13,156		
Other Budgeted Resources	(0,400)	(11,510)	14,071	01,040			10,100	10,100		
One Day Borrowing from Treasurer's Cash Pool	_	_	(98,500)	(98,500)	_	_	_	_		
Proceeds from Pledged Future Revenues			(,)	(,)						
Net Other Financing Sources (Uses)	(5,435)	(17,578)	(84,429)	(66,851)			13,156	13,156		
Excess of Revenues and Other Sources Over (Under) Expenditures and Other Uses	\$ 11,072	\$ 324	\$ 68,658	\$ 68,334	\$ 2,180	\$ (40,620)	\$ 14,966	\$ 55,586		
Fund Balances at Beginning of Year			246,199				48,233			
Fund Balances at End of Year			\$ 314,857				\$ 63,199			

		Federa	l Funds				o	ther Special	Rev	enue Fund		
	Original Budget	Final Budget	Actual	Variance with Final Budget	_	Original Budget	<u>Fi</u>	nal Budget		Actual		riance with nal Budget
\$	- 4	\$ - 4	\$ -	\$ - (4)	\$	295,733 171,722	\$	298,432 169,708	\$	294,904 158,243	\$	(3,528) (11,465)
	2,960,403	3,200,825	2,493,382	(707,443)		11,568		13,717		8,901		(4,816)
	435	435	379	(56)		245,058		265,288		251,571		(13,717)
	-	-	7	7		1,188		1,191		382		(809)
	11,516 2.972.358	3,212,688	4,047 2,497,815	(7,377)	_	271,380 996.649	_	300,194 1,048,530	_	233,778 947,779	_	(66,416)
_	2,912,336	3,212,000	2,497,613	(714,073)	_	990,049	_	1,046,530	_	947,779	_	(100,731)
	5,856	6,649	2,247	4,402		135,916		144,896		138,997		5,899
	118,488	132,423	84,996	47,427		43,465		52,122		37,217		14,905
	282,412	285,842	192,085	93,757		37,441		46,240		36,743		9,497
	2,247,252 114	2,370,833 152	1,887,589 21	483,244 131		464,926 79,343		497,263 82,024		448,570 69,478		48,693 12,546
	56.842	68.001	41.985	26.016		125.014		142.554		90.448		52.106
	130,752	169,802	47,419	122,383		44,515		50,454		41,445		9,009
	3,292	4,300	2,928	1,372		1,861		2,383		1,543		840
	227,875	254,455	209,205	45,250		174,603		182,964		53,741		129,223
	3,072,883	3,292,457	2,468,475	823,982	_	1,107,084	_	1,200,900	_	918,182	_	282,718
	(100,525)	(79,769)	29,340	109,109	_	(110,435)		(152,370)	_	29,597	_	181,967
	-	-	(16,814)	(16,814)		(13,754)		(9,989)		(14,128)		(4,139)
	-	-	-	-		-		-		98,500		98,500
					_	125,581	_	125,581	_	26,637	_	(98,944)
	<u> </u>		(16,814)	(16,814)	_	111,827		115,592	_	111,009		(4,583)
\$	(100,525)	\$ (79,769)	\$ 12,526	\$ 92,295	\$	1,392	\$	(36,778)	\$	140,606	\$	177,384
			16,707							189,713		
			\$ 29,233						\$	330,319		
			<del>+</del> 20,200						Ψ	000,010		

#### **Required Supplementary Information - Budgetary Reporting**

# STATE OF MAINE BUDGETARY COMPARISON SCHEDULE BUDGET TO GAAP RECONCILIATION

Fiscal Year Ended June 30, 2015 (Expressed in Thousands)

	Gei	neral Fund	High	nway Fund	Fed	eral Funds	Special enue Fund
Fund Balances - Non-GAAP Budgetary Basis	\$	314,857	\$	63,199	\$	29,233	\$ 330,319
Basis Differences							
Revenue Accruals/Adjustments:							
Taxes Receivable		254,888		1,270		-	9,832
Intergovernmental Receivables		-		-		251,785	-
Other Receivables		27,967		2,389		65,294	61,501
Inventories		2,344		-		355	-
Due from Component Units		-				-	53,777
Due from Other Funds		13,365		17,103		-	81,386
Other Assets		1,789		1		318	206
Unearned Revenues		-		(4,825)		(355)	21,536
Deferred Inflows - Taxes and Assessment Revenues		(250, 159)		(670)		(97)	(25,958)
Total Revenue Accruals/Adjustments		50,194		15,268		317,300	202,280
Expenditure Accruals/Adjustments:							
Accounts Payable		(150,708)		(23,750)		(216,761)	(21,357)
Due to Component Units		(747)		(1,165)		(7,629)	(2,406)
Accrued Liabilities		(22,845)		(8,289)		(7,975)	(10,640)
Taxes Payable		(206,886)		(7)		-	-
Intergovernmental Payables		(3,792)		-		(71,063)	-
Due to Other Funds		(53,872)		(5,207)		(19,851)	(9,393)
Total Expenditure Accruals/Adjustments		(438,850)		(38,418)		(323,279)	(43,796)
Fund Balances - GAAP Basis	\$	(73,799)	\$	40,049	\$	23,254	\$ 488,803

## NOTES TO REQUIRED SUPPLEMENTARY INFORMATION BUDGETARY REPORTING

#### **Statutory/Budgetary Presentation**

In accordance with statute, the Governor presents a biennial budget for the General Fund and special revenue funds to the Legislature for enactment or revision. Effective November 27, 1995, a State Constitutional Amendment provided the Governor a "line item" veto of dollar amounts, allowing a dollar substitution for those amounts disapproved, as long as an appropriation or allocation is not increased (or a deappropriation or deallocation decreased) either in the specified line or in any other line in the legislative document. Another Constitutional Amendment requires the State to fund at least 90 percent of the annual cost of future mandates imposed on local governments; any exception requires a two-thirds vote of the elected members of the House and Senate.

Once passed and signed, the budget becomes the financial plan for the next biennium. It includes proposed expenditures for all departments and agencies, interest and debt redemption charges, and expenditures for capital projects to be undertaken and executed during each fiscal year. The budget also includes anticipated revenues and any other means of financing expenditures. The State Budget Officer is required to use the revenue projections of the Revenue Forecasting Committee in preparing the General Fund and Highway Fund budgets.

Exceptional circumstances do not apply to new programs or program expansions that go beyond existing program criteria and operation.

Detailed budgetary control is maintained at the program and line category level at which appropriations and allocations are approved by the Legislature, principally through a quarterly allotment system. The State Budget Officer and the Governor must approve budget revisions during the year, reflecting program changes or intradepartmental administrative transfers. Except in specific instances, only the Legislature may transfer appropriations between departments. Increases in appropriation, allocation, or funding for new programs are presented to the Legislature as a supplemental budget or separate pieces of legislation. For the year ended June 30, 2015, the legislature increased appropriations to the General Fund by \$45 million.

Governmental funds use encumbrance accounting, under which purchase orders, contracts, and other commitments for the expenditure of funds are recorded to reserve a portion of the applicable appropriation or allocation. Unencumbered appropriations in the General Fund and Highway Fund lapse at June 30 unless, by law, they are carried forward to a subsequent year. For financial statement purposes, unless amounts would create deficits, fund balance is classified based on existing resources, if any, which will liquidate the encumbrances outstanding at June 30 (shown as restrictions, commitments or assignments of fund balance).

The State's budget is prepared primarily on a cash basis. Sales, income, corporate and fuel taxes include a modified accrual basis adjustment to recognize revenues that are expected to be collected within 60 days of the end of the fiscal year.

The Budgetary Comparison Schedule is presented as Required Supplementary Information (RSI) in this report. Actual amounts in this schedule are presented on a budgetary basis. Because this basis differs from accounting principles generally accepted in the United States of America (GAAP), a reconciliation between the budgetary and GAAP basis is presented in the RSI.

The various funds and programs within funds utilize a number of different budgetary control processes. Annual legislative appropriations and revenue estimates are provided for most "operating" funds.

The original executive budget and original legislative appropriations provide general purpose (unrestricted) revenue estimates in order to demonstrate compliance with constitutional provisions. Revenues restricted by law or outside grantors to a specific program are estimated at a level of detail consistent with controlling related expenditure accounts.

For programs financed from restricted revenues, spending authorization is generally contingent upon recognition of the related revenue. Reductions of spending authority occur if revenues fall short of estimates. If revenues exceed the estimate, supplemental appropriations are required before the additional resources can be spent.

The budgetary comparison schedule presented for the General Fund, the Highway Fund, the Federal Fund, and the Other Special Revenue Fund presents the original and final appropriated budgets for fiscal year 2014-2015, as well as the actual resource inflows, outflows and fund balances stated on the budgetary basis.

The original budget and related estimated revenues represent the spending authority enacted into law by the appropriation bills as of June 26, 2013, and includes encumbrances carried forward from the prior year.

Generally accepted accounting principles (GAAP) require that the final legal budget be reflected in the "final budget" column. Therefore updated revenue estimates available for appropriations as of June 30, 2015 rather than the amounts shown in the original budget, are reported.

The final appropriations budget represents original and supplemental appropriations, carry-forwards, approved transfers, and executive order reductions. Expenditures, transfers out, other financing uses, and encumbrances are combined and classified by policy area rather than being reported by character and function as shown in the GAAP statements. This policy area classification is used to better reflect organizational responsibility and to be more consistent with the budget process.

#### Compliance at the Legal Level of Budgetary Control

The Budgetary Comparison Schedules by Agency depict budgeted to actual expenditures at the Department level, which is the legal level of budgetary control for all governmental funds. The schedules provide further detail at the agency level within departments for transparency.

# STATE OF MAINE SCHEDULE OF NET PENSION LIABILITY (ASSET) SINGLE EMPLOYER PENSION PLANS

June 30, 2015 (Expressed in Thousands)

	Judio	cial Pension Plan	Legisl	ative Pension Plan
Total Pension Liability (Asset) Balances at June 30, 2014	\$	52,375	\$	6,873
Changes for the Year:				
Schedule of Changes in Net Pension Liability		1,518		450
Interest		3,736		503
Changes in Benefit Terms		17		4
Differences Between Expected and Actual Experience		(292)		(93)
Changes in Benefit Terms		426		86
Changes of Assumptions		(3,219)		(318)
Changes for the Year		2,186		632
Total Pension Liability (Asset) Balances at June 30, 2015	\$	54,561	\$	7,505
Plan Fiduciary Net Position at June 30, 2014	\$	50,575	\$	9,680
Changes for the Year:				
Changes of Assumptions		(3,219)		(318)
Employer Contributions		932		4
Plan Fiduciary Net Position		528		140
Net Investment Income		8,416		1,622
Administrative Expense		(42)		(8)
Changes for the Year		6,615		1,440
Plan Fiduciary Net Position at June 30, 2015	\$	57,190	\$	11,120
Net Pension Liability (Asset) June 30, 2015	\$	(2,629)	\$	(3,615)
Plan Fiduciary Net Position as a Percentage of the Total Pension Liability (Asset)		104.82%		148.16%
Covered-employee Payroll	\$	6,742	\$	2,535
Net Pension Liability (Asset) as a Percentage of Covered-employee Payroll		-39.00%		-142.61%

## STATE OF MAINE SCHEDULE OF STATE CONTRIBUTIONS

#### SINGLE EMPLOYER DEFINED BENEFIT PENSION PLANS - EMPLOYER CONTRIBUTIONS

Last Ten Fiscal Years (Expressed in Thousands)

	 2015	:	2014	2	2013	2	012
Judicial Pension Plan							
Actuarially Determined Contribution	\$ 951	\$	932	\$	-	\$	-
Contributions in Relation to the Contractually Required, Actuarially Determined							
Employer Contribution	 (951)		(932)		-		-
Contribution Deficiency (Excess)	\$ -	\$	-	\$	-	\$	-
Contributions as a percentage of covered-employee payroll	13.24%		13.83%				
Legislative Pension Plan							
Actuarially Determined Contribution	\$ -	\$	-	\$	-	\$	-
Contributions in Relation to the Contractually Required, Actuarially Determined							
Employer Contribution	-		(4)		-		-
Contribution Deficiency (Excess)	\$ -	\$	(4)	\$	-	\$	-
Contributions as a percentage of covered-employee payroll	0.00%		0.15%				

#### Notes to Schedule:

Valuation date June 30, 2012

June 30, 2015 actuarially determined contribution rates are calculated based on a 2012 actuarial valuation developed as a roll-forward of the 2011 actuarial valuation, adjusted for expected experience and any assumption or methodology changes during fiscal year end 2012 using actual assets as of June 30, 2012.

Actuarial cost method Entry age normal Asset valuation method 3 - Year smoothed market Amortization method Level percent of payroll, open 10-year amortization of the 2012 UAL Investment rate of return 7 25% Amortization growth rate 3.50% Price inflation 3.50% Salary increases 3.5% plus merit component based on employee's years of service 100% retirement assumed to occur at age 60 for members with at least Retirement age 10 years of creditable service on July 1, 1993. For members with less than 5 years of creditable service on July 1, 2001, 50% are assumed to retire each year after reaching age 65. Mortality Sex distinct RP-2000 Combined Mortality projected to 2015 using Scale AA

A complete description of the methods and assumptions used to determine contribution rates for the year ending June 30, 2015 can be found in the June 30, 2012 actuarial valuation report.

Revised actuarial assumption:

Most recent review of plan experience:

Investment rate of return 7.125%

Benefit changes. By law, the COLA is based on the Consumer Price Index for Urban Consumers (CPI-U) as of June 30th applied to the statutory COLA base. If the percentage is negative, then no adjustment is made in that year. In subsequent years the adjustment that would have been made will be adjusted downward to the extent necessary to recoup the full actuarial value of not having made the previous year's negative adjustment. This process of adjustment may occur over a multi-year period if needed to recoup the full actuarial value of the negative CPI-U. The MainePERS Board of Trustees set the 2014 COLA at 2.1% (the CPI-U at June 30, 2014) at their August meeting. Cost-of-living adjustments are effective September 1. Retirees are eligible to receive a cost-of-living adjustment after being retired for at least 12 months, except that retirees with less than 10 years of service on July 1, 1993 who retire prior to normal retirement age are not eligible to receive a cost-of-living adjustment until 12 months after reaching normal retirement age. The maximum annual limit is 3% of up to the first \$20,000 of annual benefit, indexed. This is a permanent increase in retiree's benefit. The \$20,000 COLA base is indexed each year going forward by the same percentage as the COLA that is paid.

20	011	2	010	2	009	2	008	2	007	2	006
\$	-	\$	-	\$	-	\$	-	\$	-	\$	-
\$	-	\$	-	\$	<u>-</u>	\$	-	\$	-	\$	-
\$	-	\$	-	\$	-	\$	-	\$	-	\$	-
\$	<u>-</u>	\$	-	\$	-	\$	-	\$	-	\$	<u>-</u>

## STATE OF MAINE SCHEDULE OF PROPORTIONATE SHARE OF THE NET PENSION LIABILITY STATE EMPLOYEES AND TEACHERS PLAN - STATE EMPLOYEES ONLY

Last Ten Fiscal Years (Expressed in Thousands)

		2015		2014		2013		2012
State Employees								
Proportion of the Collective Net Pension Liability	92.	853946%		N/A		N/A		N/A
Proportionate Share (Amount) of the Collective Net Pension Liability	\$	837,743	\$	-	\$	-	\$	-
Covered-employee Payroll	\$	525,765		N/A		N/A		N/A
Proportionate Share of the Net Pension Liability As a Percentage of Its								
Covered-Employee Payroll		159.34%		N/A		N/A		N/A
Plan Fiduciary Net Position As a Percentage of the Total Pension Liability		79.21%		N/A		N/A		N/A
Maine Community College System								
Proportion of the Collective Net Pension Liability	6.6	618303%		N/A		N/A		N/A
Proportionate Share (Amount) of the Collective Net Pension Liability	\$	59,710	\$	-	\$	-	\$	-
Covered-employee Payroll	\$	31,679		N/A		N/A		N/A
Proportionate Share of the Net Pension Liability As a Percentage of Its								
Covered-Employee Payroll	1	88.48%		N/A		N/A		N/A
Plan Fiduciary Net Position As a Percentage of the Total Pension Liability	7	79.21%		N/A		N/A		N/A
Maine Educational Center for the Deaf and Hard of Hearing								
Proportion of the Collective Net Pension Liability	0.4	155434%		N/A		N/A		N/A
Proportionate Share (Amount) of the Collective Net Pension Liability	\$	4,108	\$	-	\$	-	\$	-
Covered-employee Payroll	\$	3,359		N/A		N/A		N/A
Proportionate Share of the Net Pension Liability As a Percentage of Its Covered-Employee Payroll	1	22.30%		N/A		N/A		N/A
Plan Fiduciary Net Position As a Percentage of the Total Pension Liability	7	79.21%		N/A		N/A		N/A
Northern New England Passenger Rail Authority								
Proportion of the Collective Net Pension Liability	0.0	072317%		N/A		N/A		N/A
Proportionate Share (Amount) of the Collective Net Pension Liability	\$	652	\$	-	\$	-	\$	-
Covered-employee Payroll	\$	417	Ť	N/A	Ť	N/A	Ť	N/A
Proportionate Share of the Net Pension Liability As a Percentage of Its Covered-Employee Payroll	1	56.35%		N/A		N/A		N/A
Plan Fiduciary Net Position As a Percentage of the Total Pension Liability	•	79.21%		N/A		N/A		N/A
Total SETP - State of Maine Employees		00000000						<b>.</b>
Proportion of the Collective Net Pension Liability		.000000%	_	N/A	_	N/A	_	N/A
Proportionate Share (Amount) of the Collective Net Pension Liability Covered-employee Payroll	\$ \$	902,213 561,220	\$	N/A	\$	N/A	\$	N/A
Proportionate Share of the Net Pension Liability As a Percentage of Its Covered-Employee Payroll		160.76%		N/A		N/A		N/A
Plan Fiduciary Net Position As a Percentage of the Total Pension Liability		79.21%		N/A		N/A		N/A

#### Notes to Schedule:

The SETP includes the State and 3 of its non-major discretely presented component units in its definition of state employees.

	2011		2010	_	2009	_	2008	_	2007		2006
	N/A										
\$	- N/A										
	N/A										
	N/A										
\$	N/A	\$	N/A	\$	N/A -	\$	N/A	\$	N/A	\$	N/A
Φ	N/A	Φ	N/A	Φ	N/A	Ą	N/A	Ą	N/A	Ą	N/A
	N/A										
	N/A										
\$	N/A	\$	N/A	\$	N/A -	\$	N/A	\$	N/A	\$	N/A -
	N/A										
	N/A										
	N/A										
\$	N/A										
Ψ	N/A										
	N/A										
	N/A										
•	N/A	¢.	N/A	¢.	N/A	¢	N/A	¢	N/A	œ.	N/A
\$	N/A										
	N/A										
	N/A										

# STATE OF MAINE SCHEDULE OF PROPORTIONATE SHARE OF THE NET PENSION LIABILITY STATE EMPLOYEES AND TEACHERS PLAN - TEACHERS

Last Ten Fiscal Years (Expressed in Thousands)

	2015	2014	2	.013	2	012
Non-employer Contributing Entity's Proportion of:		 				
Percentage of the Collective Net Pension Liability	95.069591%	N/A	1	N/A	1	N/A
Amount of the Collective Net Pension Liability	\$ 1,027,065	\$ -	\$	-	\$	-
Plan's Fiduciary Net Position As a Percentage of the Total Pension						
Liability	86.46%					

2	011	2	010	2	009	2	800	2	007	2	2006
ı	N/A	1	N/A	١	N/A	١	N/A	١	I/A	ı	N/A
\$	-	\$	-	\$	-	\$	-	\$	-	\$	-

## STATE OF MAINE SCHEDULE OF STATE CONTRIBUTIONS

## COST-SHARING MULTIPLE EMPLOYER DEFINED BENEFIT PENSION PLANS - EMPLOYER CONTRIBUTIONS STATE EMPLOYEES AND TEACHERS PLAN - STATE EMPLOYEES ONLY

Last Ten Fiscal Years (Expressed in Thousands)

(Expressed in Ti	housar	nds)						
	-	2015	_	2014	2	.013	2	012
State Employees								
Actuarially Determined Contribution	\$	107,807	\$	117,380	\$	-	\$	-
Contributions in Relation to the Contractually Required, Actuarially Determined Employer Contribution	_	(107,807)		(117,380)		-		-
Contribution Deficiency (Excess)	\$		\$		\$		\$	-
Covered-Employee Payroll	\$	521,846	\$	525,765				
Contributions Recognized by the Pension Plan in Relation to the Contractually Required, Actuarially Determined Employer Contribution as a Percentage of Employer's Covered-Employee Payroll		20.66%		22.33%				
Maine Community College System Actuarially Determined Contribution	\$	8,135	\$	3,133	\$	-	\$	-
Contributions in Relation to the Contractually Required, Actuarially								
Determined Employer Contribution Contribution Deficiency (Excess)	\$	(8,135)	\$	(3,133)	\$	-	\$	-
Occupant Francisco Promiti		20.057	•	04.070				
Covered-Employee Payroll Contributions Recognized by the Pension Plan in Relation to the Contractually Required, Actuarially Determined Employer Contribution as a Percentage of Employer's Covered-Employee Payroll	\$	30,257 26.89%	\$	31,679 9.89%				
ercentage of Employer's Covered-Employee'r ayron		20.03 /0		3.03 /				
Maine Educational Center for the Deaf and Hard of Hearing Actuarially Determined Contribution	\$	554	\$	451	\$	-	\$	-
Contributions in Relation to the Contractually Required, Actuarially								
Determined Employer Contribution Contribution Deficiency (Excess)	\$	(554)	\$	(451) -	\$	-	\$	
Covered-Employee Payroll Contributions Recognized by the Pension Plan in Relation to the	\$	3,517	\$	3,359				
Contractually Required, Actuarially Determined Employer Contribution as a Percentage of Employer's Covered-Employee Payroll		15.75%		13.43%				
Northern New England Passenger Rail Authority								
Actuarially Determined Contribution	\$	81	\$	71	\$	-	\$	-
Contributions in Relation to the Contractually Required, Actuarially Determined Employer Contribution		(81)		(71)		_		_
Contribution Deficiency (Excess)	\$	-	\$	-	\$	-	\$	-
Covered-Employee Payroll	\$	430	\$	417				
Contributions Recognized by the Pension Plan in Relation to the Contractually Required, Actuarially Determined Employer Contribution as a Percentage of Employer's Covered-Employee Payroll		18.84%		17.03%				
Total SETP - State of Maine Employees Actuarially Determined Contribution	\$	116,577	\$	121,035	\$	-	\$	-
Contributions in Relation to the Contractually Required, Actuarially Determined Employer Contribution		(116,577)		(121,035)		_		_
Contribution Deficiency (Excess)	\$	-	\$	-	\$	-	\$	-
Covered-Employee Payroll Contributions Recognized by the Pension Plan in Relation to the	\$	556,050	\$	561,220	\$	-	\$	-
Contractually Required, Actuarially Determined Employer Contribution as a		00.5=0/		04				
Percentage of Employer's Covered-Employee Payroll		20.97%		21.57%				

2	011	2	010	2	009	2	800	2	007	2	006
\$	-	\$	-	\$	-	\$	-	\$	-	\$	-
\$	-	\$	-	\$	-	\$	-	\$	-	\$	<u>-</u>
\$	-	\$	-	\$	-	\$	-	\$	-	\$	-
\$	-	\$	<u>-</u>	\$		\$	<u> </u>	\$		\$	<u>-</u>
\$	-	\$	-	\$	-	\$	-	\$	-	\$	-
\$	<u>-</u>										
							_				
\$	-	\$	-	\$	-	\$	-	\$	-	\$	-
\$	<u>-</u>										
\$	-	\$	-	\$	-	\$	-	\$	-	\$	-
\$	-	\$	-	\$	-	\$	<u>-</u>	\$	<u>-</u>	\$	-
\$	-	\$	-	\$	-	\$	-	\$	-	\$	-

#### Notes to Schedule:

The SETP includes the State and 3 of its non-major discretely presented component units in its definition of state employees.

Valuation date June 30, 2012

June 30, 2015 actuarially determined contribution rates are calculated based on a 2012 actuarial valuation developed as a roll-forward of the 2011 actuarial valuation, adjusted for expected experience and any assumption or methodology changes during fiscal year end 2012 using actual assets as of June 30, 2012.

Actuarial cost method Entry age normal

Asset valuation method 3 - Year smoothed market

Amortization method Level percent of payroll, closed 16-year amortization of the 2012 UAL

 Investment rate of return
 7.25%

 Amortization growth rate
 3.50%

 Price inflation
 3.50%

Salary increases 3.5% plus merit component based on employee's years of service

Retirement age 100% retirement assumed to occur at age 60 for members with at least 10

years of creditable service on July 1, 1993. For members with less than 5 years of creditable service on July 1, 2001, 50% are assumed to retire each

year after reaching age 65.

Mortality Sex distinct RP-2000 Combined Mortality projected to 2015 using Scale AA

Most recent review of plan experience: 2011

A complete description of the methods and assumptions used to determine contribution rates for the year ending June 30, 2015 can be found in the June 30, 2012 actuarial valuation report.

Revised actuarial assumption:

Investment rate of return 7.125%

Benefit changes. By law, the COLA is based on the Consumer Price Index for Urban Consumers (CPI-U) as of June 30th applied to the statutory COLA base. If the percentage is negative, then no adjustment is made in that year. In subsequent years the adjustment that would have been made will be adjusted downward to the extent necessary to recoup the full actuarial value of not having made the previous year's negative adjustment. This process of adjustment may occur over a multi-year period if needed to recoup the full actuarial value of the negative CPI-U. The MainePERS Board of Trustees set the 2014 COLA at 2.1% (the CPI-U at June 30, 2014) at their August meeting. Cost-of-living adjustments are effective September 1. Retirees are eligible to receive a cost-of-living adjustment after being retired for at least 12 months, except that retirees with less than 10 years of service only 1, 1993 who retire prior to normal retirement age are not eligible to receive a cost-of-living adjustment until 12 months after reaching normal retirement age. The maximum annual limit is 3% of up to the first \$20,000 of annual benefit, indexed. This is a permanent increase in retiree's benefit. The \$20,000 COLA base is indexed each year going forward by the same percentage as the COLA that is paid.

#### **Required Supplementary Information – Other Post-employment Benefit Plans**

#### **Schedules of Funding Progress**

Heaten	icare rians	(a)	(b)	(b-a)	(a/b)	(c)	(b-a)/c)
Plan	Actuarial Valuation Date	Actuarial Value of Assets	Actuarial Accrued Liability (AAL)	Unfunded AAL (UAAL)	Funded Ratio	Annual Covered Payroll	UAAL (as a percentage of covered payroll)
	June 30, 2014	167	1,224	1,057	13.64%	543	194.66%
State Employees	June 30, 2013	150	1,166	1,016	12.86%	518	196.14%
(in millions)	June 30, 2012	136	1,316	1,180	10.33%	502	235.06%
Teachers	June 30, 2014	0	684	684	0.00%	1,106	61.84%
(in millions)	June 30, 2013	0	685	685	0.00%	1,194	57.37%
	June 30, 2012	0	665	665	0.00%	1,156	57.53%
	June 30, 2014	0	24,055	24,055	0.00%	54,967	43.76%
First Responders	June 30, 2013	0	22,369	22,369	0.00%	53,366	41.92%
(in thousands)	June 30, 2012	0	23,442	23,442	0.00%	43,510	53.88%

#### **Group Life Insurance Plans**

			nousanus)	(Expressed in Thousands)			
(b-a)/c)	(c)	(a/b)	(b-a)	(b)	(a)		
UAAL (as a							
percentage of				Actuarial			

Plan	Actuarial Valuation Date	Actuarial Value of Assets	Actuarial Accrued Liability (AAL)	Unfunded AAL (UAAL)	Funded Ratio	Annual Covered Payroll	percentage of covered payroll)
	June 30, 2015	47,600	115,500	67,900	41.21%	563,500	12.05%
State Employees	June 30, 2014	31,800	87,300	55,500	36.43%	563,500	9.85%
	June 30, 2013	27,000	83,800	56,800	32.22%	572,800	9.92%
	June 30, 2015	48,000	79,000	31,000	60.76%	666,200	4.65%
Teachers	June 30, 2014	45,100	75,600	30,500	59.66%	666,200	4.58%
	June 30, 2013	36 000	74 200	38 200	48 52%	652,800	5.85%

#### Required Supplementary Information – Other Post-employment Benefit Plans (continued)

#### **Schedule of Employer Contributions**

(Expressed in Thousands)

	State				Fir	·st
	Employees		Teac	hers	Responders	
Fiscal	Annual		Annual		Annual	
Year Ended	Required	Percentage	Required	Percentage	Required	Percentage
June 30,	Contribution	Contributed	Contribution	Contributed	Contribution	Contributed
Healthcare - 2015	\$84,000	79.76%	\$46,000	56.52%	\$1,976	38.26%
Healthcare - 2014	99,000	63.87%	45,000	55.46%	1,769	33.52%
Healthcare - 2013	94,000	72.34%	44,000	56.82%	1,689	34.16%
Healthcare - 2012	126,000	57.94%	55,000	40.00%	1,350	32.15%
Group Life - 2015	4,935	86.67%	3,660	100.00%	N/A	N/A
Group Life - 2014	4,768	88.07%	3,440	100.00%	N/A	N/A
Group Life - 2013	4,591	101.79%	3,099	100.00%	N/A	N/A
Group Life - 2012	3,250	144.13%	2,959	100.00%	N/A	N/A

#### Required Supplementary Information – Information about Infrastructure Assets Reported Using the Modified Approach

As allowed by GASB Statement No. 34, the State has adopted an alternative process for recording depreciation expense on selected infrastructure assets. Under this process, the State does not record depreciation expense nor are amounts capitalized in connection with improvements to these assets, unless the improvements expand the capacity or efficiency of an asset. Assets accounted for under the modified approach include 8,827 highway miles or 17,953 lane miles of roads and 2,957 bridges having a total deck area of 11.7 million square feet that the State is responsible to maintain.

In order to utilize the modified approach, the State is required to:

- Maintain an asset management system that includes an up-to-date inventory of eligible infrastructure.
- Perform condition assessments of eligible assets and summarize the results using a measurement scale.
- Estimate each year the annual amount to maintain and preserve the assets at the condition level established and disclosed by the State.
- Document that the assets are being preserved at, or above, the established condition level.

Roads and bridges maintained by the Department of Transportation are accounted for using the modified approach.

#### **Highways**

#### **Measurement Scale for Highways**

The Maine Department of Transportation (MDOT) uses six indicators to determine the condition of highway adequacy. The six indicators and their relative point weighting are listed in the table below.

Data Element	Point Rating (%)	Description
Pavement Condition Rating (PCR)	45	PCR is defined as the composite condition of the pavement on a roadway only, and is compiled from the severity and extent of pavement distresses such as cracking, rutting and patching. It is the key indicator used to determine the optimum time to treat a particular section of road. Points decrease as PCR decreases.
Safety	20	Statewide crash rates are used to allocate points. Locations with high rates get fewer points.
Backlog (Built vs. Unbuilt roadway)	15	A "Built" road is one that has been constructed to a modern standard, usually post 1950. This includes adequate drainage, base, and pavement to carry the traffic load, and adequate sight distance and width to meet current safety standards. "Unbuilt" (backlog) is defined as a roadway section that has not been built to modern standards. Yes or No (15 or 0).
Annual Average Daily Traffic divided by the hourly highway capacity (AADT/C)	10	This ratio measures how intensely a highway is utilized. As a highway facility's AADT/C ratio increases, the average speed of vehicles on that facility tends to decrease. This decrease in average speed is evidence of reduced mobility. As congestion increases, points decrease (0-10).
Posted Speed	5	Lower speeds equal fewer points.
Paved Shoulder	5	In general, roadways with paved shoulders perform at a higher level and last longer than those without shoulders or with only gravel shoulders. Yes or No (5 or 0).
	100	

#### **Bridges**

MDOT uses four separate factors to obtain a numerical value used to indicate the ability of bridges to remain in service at the current level of usage. The numeric value is a percentage ranging from 0% to represent an entirely insufficient or deficient bridge, and 100% to represent an entirely sufficient bridge. The four indicators and their relative point weighting are listed in the table below. The composite numeric value is based on the sufficiency rating formula in the Recording and Coding Guide for Structure Inventory and Appraisal of the Nation's Bridges.

Data Element	Point Rating (%)	Description
Structural Adequacy and Safety	55	This category considers inventory rating, superstructure, substructure and culverts.
Serviceability and Functional Obsolescence	30	Serviceability and functional obsolescence that addresses the number of lanes, average daily traffic, roadway width, bridge width, deck condition, under clearances, waterway adequacy, alignment, and defense highway designation.
Essentiality for Public Use	15	This considers detour length, average daily traffic, and defense highway designation.
Special Reductions	(13)	The sufficiency rating also includes consideration of special reductions for detour length, safety features, and type of structure.

#### **Assessed Conditions**

The following table shows adequacy ratings for maintenance levels from Excellent to Poor.

Adequacy Rating	Total
Excellent	80-100
Good	70-80
Fair	60-70
Poor	0-60

MDOT intends to maintain highways and bridges at an adequacy rating of 60 or higher. The following table shows adequacy ratings achieved by MDOT.

Fiscal Year	Highways	Bridges
2015	75.5	78.0
2014	75.5	78.0
2013	76.0	78.0

#### **Comparison of Estimated-to-Actual Preservation Costs**

The following table presents the State's preservation costs for the past five fiscal years. It also shows the estimate of spending necessary to preserve and maintain the roads and bridges at, or above, a sufficiency rating of 60 for both highways and bridges (in millions).

Actual Preservation Costs (Expressed in millions)

	2015	2014	2013	2012	2011
Highways	\$ 110.2	\$ 163.0	\$ 90.5	\$ 91.5	\$101.4
Bridges	5.5	71.0	14.7	13.2	9.3
Total	\$ 115.7	\$ 234.0	\$ 105.2	\$ 104.7	\$110.7

## Estimated Preservation Costs (Expressed in millions)

	2015	2014	2013	2012	2011
Highways	\$ 71.9	\$ 24.7	\$ 84.1	\$ 155.0	\$ 86.1
Bridges	3.9	3.1	13.7	30.0	7.9
Total	\$ 75.8	\$ 27.8	\$ 97.8	\$ 185.0	\$ 94.0

<sup>&</sup>lt;sup>1</sup> As restated

In 2014 it was determined that preservation costs were understated due to an incorrect process for determining the associated cost. The actual costs have been restated. The 2014 Estimated Preservation Costs are understated due to the incorrect process.

#### **Transportation Bonds**

Transportation bonds, approved by referendum, are issued to fund improvements to highways and bridges. Of the amount authorized by Chapter 697, PL 2011, \$15 million in General fund bonds were spent during FY2015. Of the amount authorized by Chapter 429, PL 2013, \$50 million in General fund bonds were spent during FY2015.

#### GOVERNMENTAL FUND

#### ${\bf COMBINED\ STATEMENT\ OF\ RESOURCES, EXPENDITURES\ AND\ CHANGES\ IN\ FUND\ EQUITY}$

#### For the Years Ended June 30

(thousands	\$000's)
2011	2012

	(thousands	\$000's)			
	2011	2012	2013	2014	2015
Revenues					
Taxes					
Sales, Use and Service Provider Tax	\$ 1,095,072 \$	1,154,480	\$ 1,164,216	\$ 1,227,734 \$	1,317,281
Individual Income Tax	1,490,879	1,513,710	1,607,831	1,414,110	1,533,130
Corporate Income Tax	251,345	271,943	217,338	211,854	206,198
Cigarette and Tobacco Tax	145,229	139,729	137,952	136,160	136,913
Inheritance and Estate Tax	49,323	44,866	79,083	23,962	31,196
Gasoline, Use Fuel and Motor Carrier Tax	239,184	242,123	236,763	239,988	243,001
Insurance Tax	93,029	112,291	103,549	110,909	102,031
Public Utilities Tax	49,555	39,418	40,301	39,888	41,590
Other Industry or Occupation Taxes	217,934	217,902	247,246	256,199	259,048
Real Estate Transfer Tax	19,621	18,644	22,449	24,777	26,678
Unorganized Territories Property Tax	26,700	26,309	26,692	27,031	27,528
Other Taxes	10,781	11,027	13,949	14,015	15,112
Total Taxes	 3,688,652	3,792,442	3,897,369	3,726,627	3,939,706
From Federal Government	3,064,954	2,705,040	2,616,027	2,763,077	2,492,007
From Cities, Towns and Counties	13,890	8,409	9,624	31,213	38,289
From Private Sources	207,509	231,132	230,134	235,794	227,512
Service Charge for Current Services	138,689	132,505	129,563	134,208	165,482
Fines, Forfeitures & Penalties	39,476	37,477	37,291	37,284	35,973
Vehicle Registration and Drivers Licenses	100,483	103,635	108,811	102,128	105,317
Hunting, Fishing and Related Licenses	17,934	18,235	18,464	18,380	18,998
Transferred from Bureau of Alcoholic Beverages	-	-	-	-	-
Transferred from Lottery Commission	49,548	53,786	52,909	51,845	54,002
Trans ferred from Other Funds	16,255	22,130	34,078	37,182	48,922
Transferred for Revenue Sharing	(131,302)	(137,228)	(140,241)	(139,369)	(149,550)
Trans ferred for Tax Relief (2)	(113,935)	(115,336)	(111,674)	(65,358)	(59,499)
Income from Investments	501	1,650	674	961	1,464
Other Revenues	483	21,611	412	5,539	14,406
	3,404,485	3,083,046	2,986,072	3,212,885	2,993,323
Other Financial Resources					
Proceeds of General Obligation Bonds	120,331	55,775	-	8	4
Other	121,312	94,433	103,447	514,882	312,849
Total Revenues and Resources	 7,334,780	7,025,696	6,986,888	7,454,402	7,245,882
Expenditures					
Governmental Support & Operations	388,285	410,477	448,340	431,538	435,511
Arts, Heritage & Cultural Enrichment	10,848	11,620	10,306	11,025	11,790
Business Licensing & Regulation	65,781	63,967	64,295	71,232	69,509
Economic Development & Workforce Training	412,673	339,837	241,055	170,785	172,271
Education	1,713,750	1,609,206	1,560,404	1,648,218	1,641,201
Health & Human Services	3,351,536	3,419,603	3,390,838	3,887,234	3,453,500
Justice & Protection	393,314	373,338	379,876	397,543	421,571
Natural Resources Development & Protection	207,649	203,326	207,717	194,333	202,445
Transportation Safety & Development	672,108	630,384	618,551	597,442	605,239
Total Expenditures	 7,215,944	7,061,758	6,921,382	7,409,350	7,013,037
Excess Resources Over (Under) Expenditures	118,836	(36,062)	65,506	45,052	232,845
Fund Equity July 1 of preceding calendar year	 390,479	509,315	473,253	538,760	583,812
Fund Equity June 30	\$ 509,315 \$	473,253	\$ 538,759	\$ 583,812 \$	816,657

## GENERAL FUND STATEMENT OF RESOURCES, EXPENDITURES AND FUND EQUITY

## For Years Ended June 30 (thousands \$000s)

	2011	2012	2013	2014	2015
Revenues					
Taxes					
Sales, Use and Service Provider Tax	\$ 976,359	\$ 1,029,513	\$ 1,036,888	\$ 1,156,332	\$ 1,243,586
Individual Income Tax	1,415,284	1,434,217	1,521,863	1,406,118	1,521,778
Corporate Income Tax	241,225	260,452	208,452	211,854	206,198
Cigarette and Tobacco Tax	145,229	139,729	137,952	136,160	136,913
Inheritance and Estate Tax	49,323	44,866	79,083	23,962	31,196
Insurance Tax	76,930	82,986	79,609	83,204	81,460
Public Utilities Tax	17,668	10,870	10,076	6,843	7,591
Other Industry or Occupation Taxes	52,270	50,783	60,661	50,055	46,408
Real Estate Transfer Tax	13,816	8,935	11,667	10,695	13,837
Unorganized Territories Property Tax	13,382	10,727	13,333	12,448	12,452
Other Taxes	6,449	6,419	5,514	5,186	5,426
Total Taxes	3,007,935	3,079,497	3,165,098	3,102,856	3,306,845
From Federal Government	10,379	1,904	414	416	428
From Cities, Towns and Counties	219	282	248	274	323
From Private Sources	8,923	9,650	10,175	11,688	5,551
Service Charge for Current Services	30,557	35,957	28,728	26,629	26,160
Fines, Forfeitures & Penalties	28,513	25,121	23,749	23,474	22,609
Vehicle Registration and Drivers Licenses	-	-	-	-	-
Hunting, Fishing and Related Licenses	15,864	15,875	16,079	15,988	16,491
Transferred from Bureau of Alcoholic Beverages	-	-	-	-	-
Transferred from Lottery Commission	49,548	53,786	52,909	51,845	54,002
Transferred from Other Funds	37,396	45,725	48,635	84,613	105,274
Transferred for Revenue Sharing	(131,302)	(137,228)	(140,241)	(139,369)	(149,550)
Transferred for Tax Relief	(113,935)	(115,336)	(111,674)	(65,358)	(59,533)
Income from Investments	278	156	148	301	603
Other Revenue	7,998	(4,932)	(6,196)	(10,866)	(2,511)
	(55,562)	(69,040)	(77,026)	(366)	19,847
Other Financial Resources					
Proceeds of General Obligation Bonds	_	_	_	_	_
Other	(32,959)	110,144	(61,588)	118,168	(68,871)
Total Revenues and Resources	2,919,414	3,120,601	3,026,484	3,220,658	3,257,821
Expenditures					
Governmental Support & Operations	234,222	259,280	266,830	253,172	258,872
Arts, Heritage & Cultural Enrichment	7,078	7,068	6,932	7,405	7,300
Business Licensing & Regulation	7,076	7,000	578	4,200	10
Economic Development & Workforce Training	34,495	33,529	31,728	31,656	32,646
Education	1,387,720	1,365,933	1,341,083	1,409,592	1,398,321
Health & Human Services	845,417				1,115,609
Justice & Protection	268,880	1,103,849	1,079,612	1,103,755	
Natural Resources Development & Protection		261,702	264,824	288,890	307,640
· ·	64,864	65,763	63,852	66,450	- 49 745
Transportation Safety & Development  Total Expenditures	7,000	2 007 124	2.055.420	2 165 120	68,765
Total Experiments	2,849,676	3,097,124	3,055,439	3,165,120	3,189,163
Excess Resources Over (Under) Expenditures	69,738	23,477	(28,955)	55,538	68,658
Fund Equity July 1 of preceding calendar year	126,401	196,139	219,616	190,661	246,199
Fund Equity June 30	\$ 196,139	\$ 219,616	\$ 190,661	\$ 246,199	\$ 314,857

# HIGHWAY FUND STATEMENT OF RESOURCES, EXPENDITURES AND CHANGES IN FUND EQUITY For the Years Ended June 30 (thousands \$000's)

		2011	2012	2013	2014	2015
Revenues						
Taxes						
Gasoline, Use Fuel and Motor Carrier Tax	\$	217,034 \$	219,728 \$	214,800 \$	217,757	220,482
Other Industry or Occupation Taxes		960	957	935	895	907
Other Taxes		331	73	3,394	3,459	3,589
Total Taxes		218,325	220,758	219,129	222,111	224,978
From Federal Government		_	_	_	_	_
Service Charges for Current Services		4,304	4,270	4,455	4,205	4,391
Fines, Forfeitures & Penalties		1,145	1,044	1,030	976	855
Vehicle Registration and Drivers Licenses		83,886	86,628	89,550	84,616	87,553
Transferred from Other Funds		-	-	4,402	4,880	5,380
Income from Investments		125	141	105	80	159
Other Revenue		3,458	4,120	1,509	272	165
	7	92,918	96,203	101,051	95,029	98,503
Other Financial Resources						
Proceeds of General Obligation Bonds		-	-	-	-	-
Other		2,173	17,804	5,215	18,510	13,581
<b>Total Revenues and Resources</b>		313,416	334,765	325,395	335,650	337,062
Expenditures						
Governmental Support & Operations (2)		3,227	3,639	2,614	34,760	35,395
Economic Development & Workforce Training		-	-	-	-	-
Justice & Protection		29,262	28,634	28,584	24,103	24,311
Natural Resources Development & Protection		33	33	33	33	33
Transportation Safety & Development (1)(2)		295,073	304,735	296,491	287,295	262,357
Total Expenditures		327,595	337,041	327,722	346,191	322,096
Excess Resources Over (Under) Expenditures		(14,179)	(2,276)	(2,327)	(10,541)	14,966
Fund Equity July 1 of preceding calendar year		77,556	63,377	61,101	58,774	48,233
Fund Equity June 30	\$	63,377 \$	61,101 \$	58,774 \$	48,233 \$	63,199

# OTHER SPECIAL REVENUE FUNDS STATEMENT OF RESOURCES, EXPENDITURES AND CHANGES IN FUND EQUITY For the Years Ended June 30

(thousands \$000's)

	2011	2012	2013	2014	2015
Revenues					
Taxes					
Sales, Use and Service Provider Tax	\$ 118,713 \$	124,967 \$	127,328 \$	71,402 \$	73,695
Individual Income Tax	75,595	79,493	85,968	7,992	11,352
Corporate Income Tax	10,120	11,491	8,885	-	-
Gasoline, Use Fuel and Motor Carrier Tax	22,150	22,395	21,963	22,231	22,519
Insurance Tax	16,099	29,305	23,939	27,705	20,571
Public Utilities Tax	31,886	28,548	30,225	33,046	33,999
Other Industry or Occupation Taxes	164,704	166,162	185,650	205,249	211,733
Real Estate Transfer Tax	5,805	9,709	10,782	14,081	12,841
Unorganized Territories Property Tax	13,319	15,582	13,359	14,583	15,075
Other Taxes	3,999	4,535	5,042	5,370	6,097
Total Taxes	462,390	492,187	513,141	401,659	407,882
From Federal Government	3,054,575	2,703,136	2,615,613	2,762,661	2,491,579
From Cities, Towns and Counties	13,657	8,127	9,376	30,937	37,967
From Private Sources	198,586	221,482	219,960	224,086	221,951
Service Charge for Current Services	103,828	92,278	96,380	103,374	134,932
Fines, Forfeitures & Penalties	9,818	11,312	12,512	12,834	12,510
Vehicle Registration and Drivers Licenses	16,598	17,007	19,261	17,512	17,764
Hunting, Fishing and Related Licenses	2,070	2,360	2,386	2,392	2,508
Transferred from Other Funds	(21,142)	(23,595)	(18,959)	(52,310)	(61,698)
Income from Investments	481	343	341	333	389
Other Revenues	(11,214)	22,334	5,036	16,137	20,059
	3,367,257	3,054,784	2,961,906	3,117,956	2,877,959
Other Financial Resources					
Proceeds of General Obligation Bonds	-	-	-	-	-
Other	152,098	(33,515)	159,820	251,084	253,948
Total Revenues and Resources	3,981,745	3,513,456	3,634,867	3,770,698	3,539,789
Expenditures					
Governmental Support & Operations	144,061	145,563	178,877	143,606	141,244
Arts, Heritage & Cultural Enrichment	3,546	4,466	3,275	3,564	4,471
Business Licensing & Regulation	65,781	63,967	63,717	67,032	69,499
Economic Development & Workforce Training	347,309	288,545	208,407	135,487	122,213
Education	321,605	233,603	215,969	231,970	228,828
Health & Human Services	2,502,719	2,315,489	2,311,226	2,775,794	2,336,159
Justice & Protection	94,928	83,002	86,168	84,479	88,864
Natural Resources Development & Protection	134,371	131,028	137,662	120,672	132,433
Transportation Safety & Development	302,170	300,593	317,090	272,190	262,946
Total Expenditures	3,916,490	3,566,256	3,522,391	3,834,794	3,386,657
Excess Resources Over (Under) Expenditures	65,255	(52,800)	112,476	(64,096)	153,132
Fund Equity July 1 of preceding calendar year	145,585	210,840	158,040	270,516	206,420
Fund Equity June 30	\$ 210,840 \$	158,040 \$	270,516 \$	206,420 \$	359,552

## GOVERNMENTAL FUNDS COMBINED BALANCE SHEETS

#### JUNE 30, 2015 (thousands \$000's)

Key Line         Memoration         General         Highway         Special         Capital         Post price         Designation           ASSETS           Equity in Treasurer's Cash Pool         \$ 537,659         \$ 533,059         \$ 53,000         \$ 143,912         \$ 360,039         \$ 77,160         \$ 3,102           Cash - Other         \$ 233,000         \$ 255,928         \$ 21,326         \$ 253,94         \$ 21,326         \$ 253,94         \$ 21,326         \$ 23,342         \$ 2 2,324         \$ 2,324         \$ 2,324         \$ 2,324         \$ 2,324         \$ 2,324         \$ 2,324         \$ 2,324         \$ 2,324         \$ 2,324         \$ 2,324         \$ 2,324         \$ 2,324         \$ 2,324         \$ 2,324         \$ 2,324         \$ 2,324         \$ 2,324         \$ 2,324         \$ 2,324         \$ 2,324         \$ 2,324         \$ 2,324         \$ 2,324         \$ 2,324         \$ 2,324         \$ 2,324         \$ 2,324         \$ 2,324         \$ 2,324         \$ 2,324         \$ 2,324         \$ 2,324         \$ 2,324         \$ 2,324         \$ 2,324         \$ 2,324         \$ 2,324         \$ 2,324         \$ 2,324         \$ 2,324         \$ 2,324         \$ 2,324         \$ 2,324         \$ 2,324         \$ 2,324         \$ 2,324         \$ 2,324         \$ 2,324         \$ 2,324         \$ 2,3		Total			Other		
Equity in Treasurer's Cash Pool \$ \$37,659 \$ \$33,04 \$ \$43,912 \$ 360,391 \$ 77,160 \$ 3,192 \$ 1.00 \$ 1.00 \$ 1.00 \$ 1.00 \$ 1.00 \$ 1.00 \$ 1.00 \$ 1.00 \$ 1.00 \$ 1.00 \$ 1.00 \$ 1.00 \$ 1.00 \$ 1.00 \$ 1.00 \$ 1.00 \$ 1.00 \$ 1.00 \$ 1.00 \$ 1.00 \$ 1.00 \$ 1.00 \$ 1.00 \$ 1.00 \$ 1.00 \$ 1.00 \$ 1.00 \$ 1.00 \$ 1.00 \$ 1.00 \$ 1.00 \$ 1.00 \$ 1.00 \$ 1.00 \$ 1.00 \$ 1.00 \$ 1.00 \$ 1.00 \$ 1.00 \$ 1.00 \$ 1.00 \$ 1.00 \$ 1.00 \$ 1.00 \$ 1.00 \$ 1.00 \$ 1.00 \$ 1.00 \$ 1.00 \$ 1.00 \$ 1.00 \$ 1.00 \$ 1.00 \$ 1.00 \$ 1.00 \$ 1.00 \$ 1.00 \$ 1.00 \$ 1.00 \$ 1.00 \$ 1.00 \$ 1.00 \$ 1.00 \$ 1.00 \$ 1.00 \$ 1.00 \$ 1.00 \$ 1.00 \$ 1.00 \$ 1.00 \$ 1.00 \$ 1.00 \$ 1.00 \$ 1.00 \$ 1.00 \$ 1.00 \$ 1.00 \$ 1.00 \$ 1.00 \$ 1.00 \$ 1.00 \$ 1.00 \$ 1.00 \$ 1.00 \$ 1.00 \$ 1.00 \$ 1.00 \$ 1.00 \$ 1.00 \$ 1.00 \$ 1.00 \$ 1.00 \$ 1.00 \$ 1.00 \$ 1.00 \$ 1.00 \$ 1.00 \$ 1.00 \$ 1.00 \$ 1.00 \$ 1.00 \$ 1.00 \$ 1.00 \$ 1.00 \$ 1.00 \$ 1.00 \$ 1.00 \$ 1.00 \$ 1.00 \$ 1.00 \$ 1.00 \$ 1.00 \$ 1.00 \$ 1.00 \$ 1.00 \$ 1.00 \$ 1.00 \$ 1.00 \$ 1.00 \$ 1.00 \$ 1.00 \$ 1.00 \$ 1.00 \$ 1.00 \$ 1.00 \$ 1.00 \$ 1.00 \$ 1.00 \$ 1.00 \$ 1.00 \$ 1.00 \$ 1.00 \$ 1.00 \$ 1.00 \$ 1.00 \$ 1.00 \$ 1.00 \$ 1.00 \$ 1.00 \$ 1.00 \$ 1.00 \$ 1.00 \$ 1.00 \$ 1.00 \$ 1.00 \$ 1.00 \$ 1.00 \$ 1.00 \$ 1.00 \$ 1.00 \$ 1.00 \$ 1.00 \$ 1.00 \$ 1.00 \$ 1.00 \$ 1.00 \$ 1.00 \$ 1.00 \$ 1.00 \$ 1.00 \$ 1.00 \$ 1.00 \$ 1.00 \$ 1.00 \$ 1.00 \$ 1.00 \$ 1.00 \$ 1.00 \$ 1.00 \$ 1.00 \$ 1.00 \$ 1.00 \$ 1.00 \$ 1.00 \$ 1.00 \$ 1.00 \$ 1.00 \$ 1.00 \$ 1.00 \$ 1.00 \$ 1.00 \$ 1.00 \$ 1.00 \$ 1.00 \$ 1.00 \$ 1.00 \$ 1.00 \$ 1.00 \$ 1.00 \$ 1.00 \$ 1.00 \$ 1.00 \$ 1.00 \$ 1.00 \$ 1.00 \$ 1.00 \$ 1.00 \$ 1.00 \$ 1.00 \$ 1.00 \$ 1.00 \$ 1.00 \$ 1.00 \$ 1.00 \$ 1.00 \$ 1.00 \$ 1.00 \$ 1.00 \$ 1.00 \$ 1.00 \$ 1.00 \$ 1.00 \$ 1.00 \$ 1.00 \$ 1.00 \$ 1.00 \$ 1.00 \$ 1.00 \$ 1.00 \$ 1.00 \$ 1.00 \$ 1.00 \$ 1.00 \$ 1.00 \$ 1.00 \$ 1.00 \$ 1.00 \$ 1.00 \$ 1.00 \$ 1.00 \$ 1.00 \$ 1.00 \$ 1.00 \$ 1.00 \$ 1.00 \$ 1.00 \$ 1.00 \$ 1.00 \$ 1.00 \$ 1.00 \$ 1.00 \$ 1.00 \$ 1.00 \$ 1.00 \$ 1.00 \$ 1.00 \$ 1.00 \$ 1.00 \$ 1.00 \$ 1.00 \$ 1.00 \$ 1.00 \$ 1.00 \$ 1.00 \$ 1.00 \$ 1.00 \$ 1.00 \$ 1.00 \$ 1.00 \$ 1.00 \$ 1.00 \$ 1.00 \$ 1.00 \$ 1.00 \$ 1.00 \$ 1.00 \$ 1.00 \$ 1.00 \$ 1.00 \$ 1.00 \$ 1.00 \$ 1.00 \$ 1.00 \$ 1.00 \$ 1.00 \$ 1.00 \$ 1.00 \$ 1.00 \$ 1.00 \$ 1.0		(Memorandum)	General	Highway	Special	Capital	Debt
Equity in Treasurer's Cash Pool         \$ 537,659         \$ 530,04         \$ 43,912         \$ 300,31         \$ 77,16         \$ 3,102           Cash - Other         523         106         117         300         77,16         \$ 7,16         \$ 7,16         \$ 7,16         \$ 7,16         \$ 7,16         \$ 7,16         \$ 7,16         \$ 7,16         \$ 7,16         \$ 7,16         \$ 7,16         \$ 7,16         \$ 7,16         \$ 7,16         \$ 7,16         \$ 7,16         \$ 7,16         \$ 7,16         \$ 7,16         \$ 7,16         \$ 7,16         \$ 7,16         \$ 7,16         \$ 7,16         \$ 7,16         \$ 7,16         \$ 7,16         \$ 7,16         \$ 7,16         \$ 7,16         \$ 7,16         \$ 7,16         \$ 7,16         \$ 7,16         \$ 7,16         \$ 7,16         \$ 7,16         \$ 7,16         \$ 7,16         \$ 7,16         \$ 7,16         \$ 7,16         \$ 7,16         \$ 7,16         \$ 7,16         \$ 7,16         \$ 7,16         \$ 7,16         \$ 7,16         \$ 7,16         \$ 7,16         \$ 7,16         \$ 7,16         \$ 7,16         \$ 7,16         \$ 7,16         \$ 7,16         \$ 7,16         \$ 7,16         \$ 7,16         \$ 7,16         \$ 7,16         \$ 7,16         \$ 7,16         \$ 7,16         \$ 7,16         \$ 7,16         \$ 7,16         \$ 7,16         \$ 7,16<		(only)	Fund	Fund	Revenues	Projects	Service
Cash - Other         523         106         117         300         -         -           Accounts, Notes and Grants Receivable         302,608         255,928         21,326         25,354         -         -           Due from Other Funds         12,017         8,821         24         3,172         -         -           Working Capital Advances to Other Funds         111         111         -         -         -         -           Prepaid Expenses and Other Assets         426         349         (1)         78         -         -           TOTAL ASSETS         853,344         318,319         65,378         389,295         77,160         3,192           LIABILITIES           Accounts Payable         6,328         1,611         2,179         2,538         -         -           Other Liabilities         30,359         1,851         -         27,205         1,303         -           TOTAL LIABILITIES           Experience Fundamenter         228,260         40,153         4,003         183,799         305         -           Experience Fundamenter         228,260         40,153         4,003         183,799         305         - <td>ASSETS</td> <td></td> <td></td> <td></td> <td></td> <td></td> <td></td>	ASSETS						
Accounts, Notes and Grants Receivable         302,608         255,928         21,326         25,354         2         2           Due from Other Funds         12,017         8,821         24         3,172         2         2           Working Capital Advances to Other Funds         111         111         0         2         2         2         2           Prepaid Expenses and Other Assets         426         349         (1)         78         2         2           TOTAL ASSETS         853,344         318,319         65,378         389,295         77,160         3,192           LABILITIES AND EQUITY           LABILITIES AND EQUITY           LA Cecounts Payable         6,328         1,611         2,179         2,538         2         7,160         3,102         2           TOTAL LABILITIES         30,359         1,851         2         2,7205         1,303         2           Experimental Expenditures         30,687         3,462         2,179         2,9743         1,303         2           Reserved for Encumbrances         228,200         40,153         4,003         183,799         305         2           Reserved for Au	Equity in Treasurer's Cash Pool	\$ 537,659	\$ 53,004	\$ 43,912	\$ 360,391	\$ 77,160	\$ 3,192
Net of Reserves for Uncollectible Accounts   302,608   255,928   21,326   25,354	Cash - Other	523	106	117	300	-	-
Due from Other Funds         12,017         8,821         24         3,172         -         -           Working Capital Advances to Other Funds         111         111         -         -         -         -           Prepaid Expenses and Other Assets         426         349         (1)         78         -         -           TOTAL ASSETS         853,344         318,319         65,378         389,295         77,160         3,192           LIABILITIES AND EQUITY           LIABILITIES AND EQUITY           LA counts Payable         6,328         1,611         2,179         2,538         -         -           Other Liabilities         30,359         1,851         -         27,205         1,303         -           FOUTY:           Reserved for Enumbrances         36,687         3,462         2,179         29,743         1,303         -           FOUTY:           Reserved for Enumbrances         228,260         40,153         4,003         183,799         305         -           Reserved for Lility Loans         -         -         -         -         -         -         -         -         -         -	Accounts, Notes and Grants Receivable						
Working Capital Advances to Other Funds         111         111         -         -         -         -         -         -         -         -         -         -         -         -         -         -         -         -         -         -         -         -         -         -         -         -         -         -         -         -         -         -         -         -         -         -         -         -         -         -         -         -         -         -         -         -         -         -         -         -         -         -         -         -         -         -         -         -         -         -         -         -         -         -         -         -         -         -         -         -         -         -         -         -         -         -         -         -         -         -         -         -         -         -         -         -         -         -         -         -         -         -         -         -         -         -         -         -         -         -         -         -         -         - <td>Net of Reserves for Uncollectible Accounts</td> <td>302,608</td> <td>255,928</td> <td>21,326</td> <td>25,354</td> <td>-</td> <td>-</td>	Net of Reserves for Uncollectible Accounts	302,608	255,928	21,326	25,354	-	-
Prepaid Expenses and Other Assets   426   349   (1)   78	Due from Other Funds	12,017	8,821	24	3,172	-	=
Name	Working Capital Advances to Other Funds	111	111	-	-	-	=
Company   Comp	Prepaid Expenses and Other Assets	426	349	(1)	78	-	=
Accounts Payable   6,328   1,611   2,179   2,538   -   -   -       Other Liabilities   30,359   1,851   -   27,205   1,303   -     TOTAL LIABILITIES   36,687   3,462   2,179   29,743   1,303   -     EQUITY:   Reserved for Encumbrances   228,260   40,153   4,003   183,799   305   -     Reserved for Authorized Expenditures   390,208   112,556   47,234   149,526   80,892   -     Reserved for Utility Loans   -   -   -   -   -     Working Capital Advances to Other Funds   111   111   -   -   -   -     Designated for Other Purposes   19,720   19,720   -   -   -   -     Budget Stabilization Fund   111,083   111,083   -   -   -   -     Unappropriated Surplus   67,275   31,234   11,962   26,227   (5,340)   3,192     TOTAL EQUITY   816,657   314,857   63,199   359,552   75,857   3,192	TOTAL ASSETS	853,344	318,319	65,378	389,295	77,160	3,192
Accounts Payable   6,328   1,611   2,179   2,538   -   -   -       Other Liabilities   30,359   1,851   -   27,205   1,303   -     TOTAL LIABILITIES   36,687   3,462   2,179   29,743   1,303   -     EQUITY:   Reserved for Encumbrances   228,260   40,153   4,003   183,799   305   -     Reserved for Authorized Expenditures   390,208   112,556   47,234   149,526   80,892   -     Reserved for Utility Loans   -   -   -   -   -     Working Capital Advances to Other Funds   111   111   -   -   -   -     Designated for Other Purposes   19,720   19,720   -   -   -   -     Budget Stabilization Fund   111,083   111,083   -   -   -   -     Unappropriated Surplus   67,275   31,234   11,962   26,227   (5,340)   3,192     TOTAL EQUITY   816,657   314,857   63,199   359,552   75,857   3,192							
Accounts Payable         6,328         1,611         2,179         2,538         -         -           Other Liabilities         30,359         1,851         -         27,205         1,303         -           TOTAL LIABILITIES         36,687         3,462         2,179         29,743         1,303         -           EQUITY:           Reserved for Encumbrances         228,260         40,153         4,003         183,799         305         -           Reserved for Authorized Expenditures         390,208         112,556         47,234         149,526         80,892         -           Reserved for Utility Loans         -         -         -         -         -         -         -         -         -         -         -         -         -         -         -         -         -         -         -         -         -         -         -         -         -         -         -         -         -         -         -         -         -         -         -         -         -         -         -         -         -         -         -         -         -         -         -         -         -         -	LIABILITIES AND EQUITY						
Other Liabilities         30,359         1,851         -         27,205         1,303         -           TOTAL LIABILITIES         36,687         3,462         2,179         29,743         1,303         -           EQUITY:           Reserved for Encumbrances         228,260         40,153         4,003         183,799         305         -           Reserved for Authorized Expenditures         390,208         112,556         47,234         149,526         80,892         -           Reserved for Utility Loans         -         -         -         -         -         -         -         -         -         -         -         -         -         -         -         -         -         -         -         -         -         -         -         -         -         -         -         -         -         -         -         -         -         -         -         -         -         -         -         -         -         -         -         -         -         -         -         -         -         -         -         -         -         -         -         -         -         -         -         -         - <td>LIABILITIES:</td> <td></td> <td></td> <td></td> <td></td> <td></td> <td></td>	LIABILITIES:						
EQUITY:         Served for Encumbrances         228,260         40,153         4,003         183,799         305         -           Reserved for Authorized Expenditures         390,208         112,556         47,234         149,526         80,892         -           Reserved for Utility Loans         -         -         -         -         -         -         -         -         -         -         -         -         -         -         -         -         -         -         -         -         -         -         -         -         -         -         -         -         -         -         -         -         -         -         -         -         -         -         -         -         -         -         -         -         -         -         -         -         -         -         -         -         -         -         -         -         -         -         -         -         -         -         -         -         -         -         -         -         -         -         -         -         -         -         -         -         -         -         -         -         -         - </td <td>Accounts Payable</td> <td>6,328</td> <td>1,611</td> <td>2,179</td> <td>2,538</td> <td>-</td> <td>=</td>	Accounts Payable	6,328	1,611	2,179	2,538	-	=
EQUITY:           Reserved for Encumbrances         228,260         40,153         4,003         183,799         305         -           Reserved for Authorized Expenditures         390,208         112,556         47,234         149,526         80,892         -           Reserved for Utility Loans         -         -         -         -         -         -         -         -         -         -         -         -         -         -         -         -         -         -         -         -         -         -         -         -         -         -         -         -         -         -         -         -         -         -         -         -         -         -         -         -         -         -         -         -         -         -         -         -         -         -         -         -         -         -         -         -         -         -         -         -         -         -         -         -         -         -         -         -         -         -         -         -         -         -         -         -         -         -         -         -	Other Liabilities	30,359	1,851	-	27,205	1,303	=
Reserved for Encumbrances         228,260         40,153         4,003         183,799         305         -           Reserved for Authorized Expenditures         390,208         112,556         47,234         149,526         80,892         -           Reserved for Utility Loans         -         -         -         -         -         -         -         -         -         -         -         -         -         -         -         -         -         -         -         -         -         -         -         -         -         -         -         -         -         -         -         -         -         -         -         -         -         -         -         -         -         -         -         -         -         -         -         -         -         -         -         -         -         -         -         -         -         -         -         -         -         -         -         -         -         -         -         -         -         -         -         -         -         -         -         -         -         -         -         -         -         -         -	TOTAL LIABILITIES	36,687	3,462	2,179	29,743	1,303	-
Reserved for Encumbrances         228,260         40,153         4,003         183,799         305         -           Reserved for Authorized Expenditures         390,208         112,556         47,234         149,526         80,892         -           Reserved for Utility Loans         -         -         -         -         -         -         -         -         -         -         -         -         -         -         -         -         -         -         -         -         -         -         -         -         -         -         -         -         -         -         -         -         -         -         -         -         -         -         -         -         -         -         -         -         -         -         -         -         -         -         -         -         -         -         -         -         -         -         -         -         -         -         -         -         -         -         -         -         -         -         -         -         -         -         -         -         -         -         -         -         -         -         -							
Reserved for Authorized Expenditures         390,208         112,556         47,234         149,526         80,892         -           Reserved for Utility Loans         -         -         -         -         -         -         -         -         -         -         -         -         -         -         -         -         -         -         -         -         -         -         -         -         -         -         -         -         -         -         -         -         -         -         -         -         -         -         -         -         -         -         -         -         -         -         -         -         -         -         -         -         -         -         -         -         -         -         -         -         -         -         -         -         -         -         -         -         -         -         -         -         -         -         -         -         -         -         -         -         -         -         -         -         -         -         -         -         -         -         -         -         -         <	EQUITY:						
Reserved for Utility Loans         -         -         -         -         -         -         -         -         -         -         -         -         -         -         -         -         -         -         -         -         -         -         -         -         -         -         -         -         -         -         -         -         -         -         -         -         -         -         -         -         -         -         -         -         -         -         -         -         -         -         -         -         -         -         -         -         -         -         -         -         -         -         -         -         -         -         -         -         -         -         -         -         -         -         -         -         -         -         -         -         -         -         -         -         -         -         -         -         -         -         -         -         -         -         -         -         -         -         -         -         -         -         -         -         - </td <td>Reserved for Encumbrances</td> <td>228,260</td> <td>40,153</td> <td>4,003</td> <td>183,799</td> <td>305</td> <td>=</td>	Reserved for Encumbrances	228,260	40,153	4,003	183,799	305	=
Working Capital Advances to Other Funds         111         111         -         -         -         -         -         -         -         -         -         -         -         -         -         -         -         -         -         -         -         -         -         -         -         -         -         -         -         -         -         -         -         -         -         -         -         -         -         -         -         -         -         -         -         -         -         -         -         -         -         -         -         -         -         -         -         -         -         -         -         -         -         -         -         -         -         -         -         -         -         -         -         -         -         -         -         -         -         -         -         -         -         -         -         -         -         -         -         -         -         -         -         -         -         -         -         -         -         -         -         -         -         - <td>Reserved for Authorized Expenditures</td> <td>390,208</td> <td>112,556</td> <td>47,234</td> <td>149,526</td> <td>80,892</td> <td>-</td>	Reserved for Authorized Expenditures	390,208	112,556	47,234	149,526	80,892	-
Designated for Other Purposes         19,720         19,720         -         -         -         -         -         -         -         -         -         -         -         -         -         -         -         -         -         -         -         -         -         -         -         -         -         -         -         -         -         -         -         -         -         -         -         -         -         -         -         -         -         -         -         -         -         -         -         -         -         -         -         -         -         -         -         -         -         -         -         -         -         -         -         -         -         -         -         -         -         -         -         -         -         -         -         -         -         -         -         -         -         -         -         -         -         -         -         -         -         -         -         -         -         -         -         -         -         -         -         -         -         -	Reserved for Utility Loans	-	-	-	-	-	-
Budget Stabilization Fund         111,083         111,083         -         -         -         -         -         -         -         -         -         -         -         -         -         -         -         -         -         -         -         -         -         -         -         -         -         -         -         -         -         -         -         -         -         -         -         -         -         -         -         -         -         -         -         -         -         -         -         -         -         -         -         -         -         -         -         -         -         -         -         -         -         -         -         -         -         -         -         -         -         -         -         -         -         -         -         -         -         -         -         -         -         -         -         -         -         -         -         -         -         -         -         -         -         -         -         -         -         -         -         -         -         -	Working Capital Advances to Other Funds	111	111	-	-	-	-
Unappropriated Surplus         67,275         31,234         11,962         26,227         (5,340)         3,192           TOTAL EQUITY         816,657         314,857         63,199         359,552         75,857         3,192	Designated for Other Purposes	19,720	19,720	-	-	-	-
TOTAL EQUITY 816,657 314,857 63,199 359,552 75,857 3,192	Budget Stabilization Fund	111,083	111,083	-	-	-	-
	Unappropriated Surplus	67,275	31,234	11,962	26,227	(5,340)	3,192
TOTAL LIABILITIES AND EQUITY \$ 853,344 \$ 318,319 \$ 65,378 \$ 389,295 \$ 77,160 \$ 3,192	TOTAL EQUITY	816,657	314,857	63,199	359,552	75,857	3,192
	TOTAL LIABILITIES AND EQUITY	\$ 853,344	\$ 318,319	\$ 65,378	\$ 389,295	\$ 77,160	\$ 3,192

#### GENERAL FUND UNAPPROPRIATED SURPLUS

#### For the Years Ended June 30

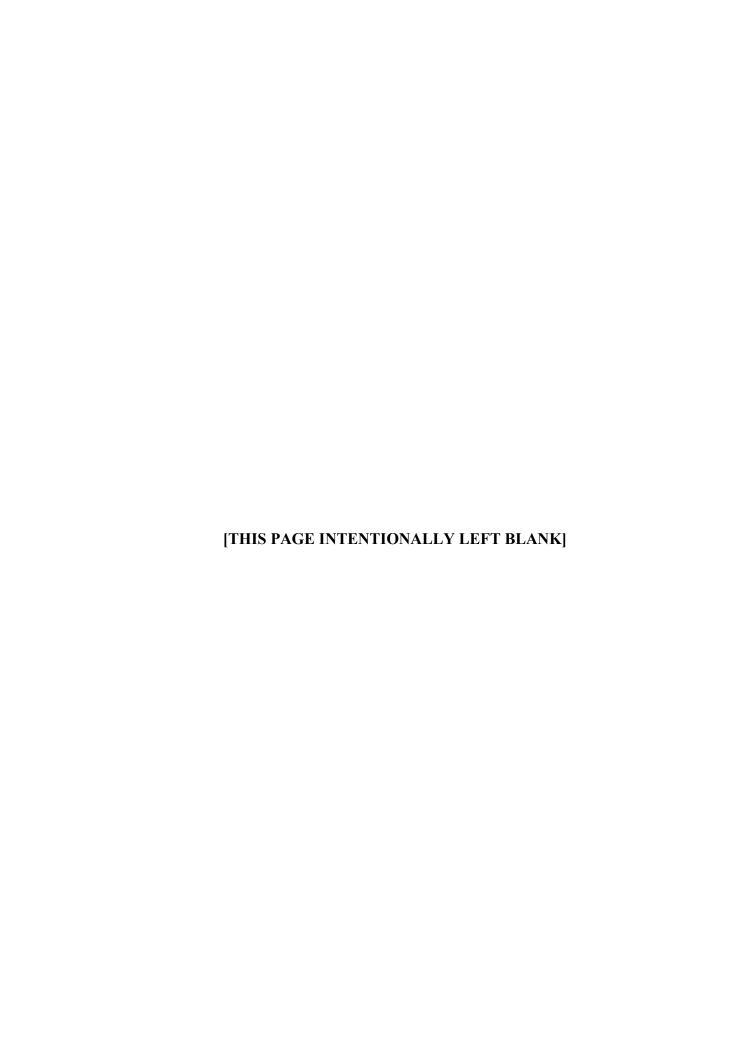
	General Fund		
	Unappropriated	General Fund	Surplus as
	Surplus	Revenues	Percentage
	(Million)	(Million)	of Revenues
2015	\$31.2	\$3,257.8	0.96%
2014	12.5	3,220.7	0.39%
2013	7.7	3,026.5	0.25%
2012	54.0	3,120.6	1.73%
2011	19.2	2,919.4	0.66%
2010	(13.0)	2,855.7	-0.46%
2009	12.9	2,819.0	0.46%
2008	26.5	3,109.4	0.85%
2007	17.6	3,022.6	0.58%
2006	14.5	2,931.8	0.50%
2005	33.7	2,790.8	1.21%
2004	14.9	2,683.5	0.55%
2003	28.9	2,394.7	1.21%
2002	0.0	2,331.7	0%
2001	38.8	2,390.6	1.62%
2000	300.9	2,500.9	12.03%
1999	229.2	2,336.1	9.81%
1998	98.3	2,111.9	4.65%
1997	21.1	1,863.1	1.13%
1996	25.8	1,766.4	1.46%
1995	4.4	1,671.7	0.26%

1994

3.8

1,623.8

0.23%



## STATE OF MAINE GENERAL OBLIGATION BONDS

#### APPENDIX C

#### **Certain Revenues of the State (Unaudited)**

	Page
Undedicated Revenues, General Fund, Fiscal Years Ended June 30, 2012 and June 30, 2013	C-2
Undedicated Revenues, General Fund, Fiscal Years Ended June 30, 2014 and June 30, 2015	C-3
Undedicated Revenues, General Fund, Ten Months Ended April 30, 2016	C-4
Highway Fund Revenues, Fiscal Years Ended June 30, 2012 and June 30, 2013	C-5
Highway Fund Revenues, Fiscal Years Ended June 30, 2014 and June 30, 2015	C-6
Highway Fund Revenues, Ten Months Ended April 30, 2016	C-7

#### STATE OF MAINE UNDEDICATED REVENUES GENERAL FUND

#### FISCAL YEARS ENDED JUNE 30, 2012 AND JUNE 30, 2013

			2012				2013				
				Variance	Percent			Variance	Percent		
		Actual	Budget	Over/	Over/	Actual	Budget	Over/	Over/		
				(Under)	(Under)			(Under)	(Under)		
	Sales and Use Tax	\$981,257,805	\$973,215,697	8,042,108	0.8%	\$ 986,747,637	\$ 984,910,746	\$ 1,836,891	0.2%		
	Service Provider Tax	48,255,501	50,366,313	(2,110,812)	(4.2%)	50,139,878	48,739,710	1,400,168	2.9%		
	Individual Income Tax	1,434,217,189	1,444,897,209	(10,680,020)	(0.7%)	1,521,862,756	1,495,000,000	26,862,756	1.8%		
$\bigcirc$	Corporate Income Tax	232,117,995	218,610,460	13,507,535	6.2%	171,987,073	171,021,732	965,341	0.6%		
-2	Cigarette and Tobacco Tax	139,729,147	142,123,350	(2,394,203)	(1.7%)	137,951,824	138,180,000	(228,176)	(0.2%)		
	Public Utilities Tax	-	-	-	-	-	-	-	-		
	Insurance Companies Tax	82,985,771	79,215,000	3,770,771	4.8%	79,609,419	80,715,000	(1,105,581)	(1.4%)		
	Inheritance & Estate Tax	44,865,567	38,260,185	6,605,382	17.3%	79,083,058	70,230,328	8,852,730	12.6%		
	Property Tax - Unorganized Territory	-	-	-	-	-	-	-	-		
	Fines, Forfeits and Penalties	25,120,959	25,754,504	(633,545)	(2.5%)	23,748,503	24,552,639	(804,136)	(3.3%)		
	Income from Investments	155,531	106,808	48,723	45.6%	148,434	83,883	64,551	77.0%		
	Transfer for Tax Relief Programs	(115,336,149)	(114,418,263)	(917,886)	0.8%	(111,674,333)	(112,086,562)	412,229	(0.4%)		
	Transfer to Municipal Revenue Sharing	(96,876,964)	(96,854,505)	(22,459)	0.0%	(95,974,153)	(95,086,810)	(887,343)	0.9%		
	Transfer from Lottery Commission	53,785,567	50,700,000	3,085,567	6.1%	52,908,602	52,550,000	358,602	0.7%		
	Other Taxes and Fees	131,943,407	132,077,778	(134,371)	(0.1%)	153,796,137	150,894,327	2,901,810	1.9%		
	Other Revenues	53,316,896	51,390,200	1,926,696	3.7%	44,049,007	38,637,097	5,411,910	14.0%		
	<b>Total Undedicated Revenue</b>	\$3,015,538,222	\$2,995,444,736	\$20,093,486	0.7%	\$3,094,383,842	\$3,048,342,090	\$46,041,752	1.5%		

#### STATE OF MAINE UNDEDICATED REVENUES GENERAL FUND

#### FISCAL YEARS ENDED JUNE 30, 2014 AND JUNE 30, 2015

		2014					2015				
				Variance	Percent			Variance	Percent		
		Actual	Budget	Over/	Over/	Actual	Budget	Over/	Over/		
				(Under)	(Under)			(Under)	(Under)		
Sales and Use Tax		\$ 1,106,158,236	\$ 1,107,378,483	\$ (1,220,247)	(0.1%)	\$ 1,195,031,298	\$ 1,193,994,893	\$ 1,036,405	0.1%		
Service Provider Tax		50,173,388	49,317,427	855,961	1.7%	48,554,451	50,303,776	(1,749,325)	(3.5%)		
Individual Income Tax		1,406,117,705	1,380,685,000	25,432,705	1.8%	1,521,778,409	1,500,252,088	21,526,321	1.4%		
Corporate Income Tax		182,928,181	169,706,958	13,221,223	7.8%	168,965,820	167,655,640	1,310,180	0.8%		
Cigarette and Tobacco Ta	X.	136,159,833	135,900,000	259,833	0.2%	136,913,357	134,890,000	2,023,357	1.5%		
Public Utilities Tax		-	-	-	-	-	-	-	-		
Insurance Companies Tax		83,203,879	80,715,000	2,488,879	3.1%	81,459,794	82,250,000	(790,206)	(1.0%)		
Inheritance & Estate Tax		23,961,911	27,553,982	(3,592,071)	(13.0%)	31,196,286	35,377,288	(4,181,002)	(11.8%)		
Property Tax – Unorganiz	ed Territory	-	-	-	-	-	-	-	-		
Fines, Forfeits and Penalt	ies	23,473,506	23,468,666	4,840	0.0%	22,608,527	22,665,758	(57,231)	(0.3%)		
Income from Investments		301,144	132,523	168,621	127.2%	602,838	519,546	83,292	16.0%		
Transfer for Tax Relief P	rograms	(65,357,986)	(62,258,370)	(3,099,616)	5.0%	54,002,444	53,800,000	202,444	0.4%		
Transfer to Municipal Rev	enue Sharing	(66,063,110)	(64,839,710)	(1,223,400)	1.9%	(59,532,694)	(59,183,362)	(349,332)	0.6%		
Transfer from Lottery Co	mmission	51,845,477	53,500,000	(1,654,523)	(3.1%)	(63,600,996)	(63,806,311)	205,315	(0.3%)		
Other Taxes and Fees		130,140,462	128,659,912	1,480,550	1.2%	139,437,659	134,347,436	5,090,223	3.8%		
Other Revenues		50,454,306	44,447,248	6,007,058	13.5%	51,909,354	45,846,694	6,062,660	13.2%		
Total Undedicated Revenu	ıe	3,113,496,933	\$3,074,367,119	\$39,129,814	1.3%	\$ 3,329,326,547	\$ 3,298,913,446	\$ 30,413,101	0.9%		

## C- 4

# STATE OF MAINE PRELIMINARY UNDEDICATED REVENUES GENERAL FUND TEN MONTHS ENDED APRIL 30, 2016

_		Mon	nth			Total Budgeted			
			Variance	Variance Percent				Percent	Fiscal Year
	Actual	Budget	Over/	Over/	Actual	Budget	Over/	Over/	Ending 6/30/16
			(Under)	(Under)			(Under)	(Under)	
Sales and Use Tax	97,878,790	93,667,427	\$ 4,211,363	4.5%	1,063,410,662	1,052,044,784	\$ 11,365,878	1.1%	\$ 1,260,137,966
Service Provider Tax	4,802,382	5,403,866	(601,484.34)	(11.1%)	40,000,012	42,400,563	(2,400,550.61)	(5.7%)	55,073,214
Individual Income Tax	235,314,700	231,591,000	3,723,699.78	1.6%	1,298,681,012	1,299,305,936	(624,923.55)	(0.0%)	1,546,329,595
Corporate Income Tax	25,501,991	24,148,000	1,353,990.98	5.6%	101,567,306	98,575,120	2,992,185.61	3.0%	138,354,603
Cigarette and Tobacco Tax	10,093,514	10,314,482	(220,968.30)	(2.1%)	115,869,607	113,470,786	2,398,820.57	2.1%	136,641,000
Public Utilities Tax	-	-	-	-	-	-	-	-	-
Insurance Companies Tax	12,578,535.13	14,013,277.00	(1,434,741.87)	(10.2%)	42,138,929.78	43041780	(902,850.22)	(2.1%)	82,700,000
Inheritance & Estate Tax	4,773,963	2,660,101.00	2,113,861.88	79.5%	21,846,347.10	21,288,739.00	557,608.10	2.6%	26,598,740
Property Tax – Unorganized Territory	-	-	-	-	-	-	-	-	-
Fines, Forfeits & Penalties	1,415,205	1,792,664	(377,458.96)	(21.1%)	16,823,208	18,324,983.00	(1,501,774.84)	(8.2%)	22,411,725
Income from Investments	96,384	19,548.00	76,836.09	393.1%	905,779.70	750651	155,128.70	20.7%	1,076,328
Transfer from Lottery Commission	3,744,107	4,327,196	(583,088.83)	(13.5%)	48,332,714	45,519,091	2,813,623.25	6.2%	54,900,000
Transfers for Tax Relief Programs	(1,659,843)	(102,023)	(1,557,819.78)	1526.9%	(64,373,037)	(64,676,501.00)	303,464.22	(0.5%)	(64,771,938
Transfer to Municipal Revenue Sharing	(3,370,497)	(3,432,231)	61,733.87	(1.8%)	(52,030,691)	(51,977,292)	(53,398.91)	0.1%	(67,259,423
Other Taxes and Fees	9,735,967	9,571,941	164,025.57	1.7%	116,029,510	113,625,778	2,403,731.87	2.1%	140,333,288
Other Revenues	1,984,484	1,878,512	105,972.07	5.6%	2,595,311	2,149,486	445,824.94	20.7%	23,840,435
Total Undedicated Revenue	\$ 402,889,682	\$ 395,853,760	\$ 7,035,922	1.8%	\$ 2,751,796,671	\$ 2,733,843,904	\$ 17,952,767	0.7%	\$ 3,356,365,533

STATE OF MAINE HIGHWAY FUND REVENUES

#### FISCAL YEARS ENDED JUNE 30, 2012 AND JUNE 30, 2013

	2012						2013						
						Variance	Percent					Variance	Percent
		Actual		Budget		Over/	Over/	Actual		Budget		Over/	Over/
_						(Under)	(Under)					(Under)	(Under)
Fuel Taxes	\$	219,463,118	\$	218,088,754	\$	1,374,364	0.6%	\$ 214,539,829	\$	213,301,215	\$	1,238,614	0.6%
Motor Vehicle Registration & Fee		83,563,402		82,738,186		825,216	1.0%	89,333,202		87,785,489		1,547,713	1.8%
Inspection Fees		2,997,951		2,982,500		15,451	0.5%	3,495,704		2,982,500		513,204	17.2%
Miscellaneous Taxes and Fees		1,361,888		1,313,165		48,723	3.7%	1,309,810		1,276,365		33,445	2.6%
Fines, Forfeits & Penalties		1,044,271		993,049		51,222	5.2%	1,030,267		1,039,868		(9,601)	(0.9%)
Earnings on Investments		141,082		121,761		19,321	15.9%	105,414		99,513		5,901	5.9%
All Other Revenues		8,630,697		8,734,112		(103,415)	(1.2%)	 9,011,474		8,920,662		90,812	1.0%
TOTAL	\$	317,202,409	\$	314,971,527	\$	2,230,882	0.7%	\$ 318,825,700	\$	315,405,612	\$	3,420,088	1.1%

#### STATE OF MAINE HIGHWAY FUND REVENUES

#### FISCAL YEARS ENDED JUNE 30, 2014 AND JUNE 30, 2015


			2014				 2015					
	_				Variance	Percent					Variance	Percent
		Actual	Budget		Over/	Over/	Actual		Budget		Over/	Over/
	_				(Under)	(Under)					(Under)	(Under)
	Fuel Taxes	\$217,494,739	\$211,814,977	\$	5,679,762	2.7%	\$ 220,217,205	\$	217,413,634	\$	2,803,571	1.3%
C	Motor Vehicle Registration & Fee	84,815,991	84,095,120		720,871	0.9%	87,704,502		84,167,472		3,537,030	4.2%
6	Inspection Fees	3,109,258	2,982,500		126,758	4.3%	3,294,996		2,982,500		312,496	10.5%
	Miscellaneous Taxes & Fees	1,307,949	1,298,729		9,220	0.7%	1,314,515		1,270,229		44,286	3.5%
	Fines, Forfeits & Penalties	976,084	1,007,998		(31,914)	(3.2%)	854,813		905,910		(51,097)	(5.6%)
	<b>Earnings on Investments</b>	80,299	52,553		27,746	52.8%	159,116		154,546		4,570	3.0%
	All Other Revenues	9,292,645	9,015,334		277,311	3.1%	 9,949,439		9,726,971		222,468	2.3%
	TOTAL	317,076,965	\$ 310,267,211	\$	6,809,754	2.2%	\$ 323,494,586	s	316,621,262	\$	6,873,324	2.2%

### C-7

# STATE OF MAINE PRELIMINARY HIGHWAY FUND REVENUES TEN MONTHS ENDED APRIL 30, 2016

			Mont	Year to Date						
	_			Variance	Percent			Variance	Percent	Total Budgeted
		Actual	Budget	Over/	Over/	Actual	Budget	Over/	Over/	Fiscal Year Ending
	_			(Under)	(Under)			(Under)	(Under)	6/30/2016
	Fuel Taxes	16,238,121	16,758,044	(519,923)	(3.1%)	185,505,736	185,651,402	(145,666)	(0.1%)	220,811,525
	Motor Vehicle Registration & Fees	9,091,349	8,121,439	969,910	11.9%	75,030,176	71,967,591	3,062,585	4.3%	86,695,042
)	<b>Motor Vehicle Inspection Fees</b>	162,448	141,402	21,046	14.9%	2,905,344	2,280,722	624,622	27.4%	2,982,500
1	Miscellaneous Taxes & Fees	114,970	104,360	10,610	10.2%	1,336,296	1,013,260	323,036	31.9%	1,293,729
	Fines, Forfeits & Penalties	62,121	71,768	(9,647)	(13.4%)	648,926	660,975	(12,049)	(1.8%)	739,039
	<b>Earnings on Investments</b>	24,855	15,902	8,953	56.3%	168,638	206,473	(37,835)	(18.3%)	244,945
	All Other	537,348	494,159	43,189	8.7%	8,386,517	8,824,343	(437,826)	(5.0%)	9,971,600
	_	26,231,210	25,707,074	524,136	2.0%	273,981,634	270,604,766	3,376,868	1.2%	\$ 322,738,380

**NOTE:** This report has been prepared from preliminary month end figures and is subject to change.



## STATE OF MAINE GENERAL OBLIGATION BONDS

#### APPENDIX D

#### Selected Information Regarding Authorized And Outstanding Debt of the State

	Page
Authorized Expenditures	D-2
General Fund Bonds, Debt Service Requirements to Maturity, Fiscal Year Ended June 30, 2015	D-3
Highway Fund Bonds, Debt Service Requirements to Maturity, Fiscal Year Ended June 30, 2015	D-3
Information Regarding Lease Financing Agreements	D-4
Debt Ratios	D-5
Debt Ratio Statistics	D-5
Debt Service Paid Over Past Ten Fiscal Years	D-6
Bonds Outstanding at June 30 of Certain Fiscal Years	D-6

#### **AUTHORIZED EXPENDITURES**

The purpose for which authorized expenditures may be made, the expending department or agency, the authorizing acts and the balances of authorized expenditures were as of the date hereof as follows:

Agency	Law	Description	Amount Auth/Uniss
1 DEP	2013 PL Ch 589	Stream crossing, culvert upgrades, or other public improvement projects	4,600,000
2 DEP	2013 PL Ch 589	Restoration of state wetlands	200,000
3 DEP	2013 PL Ch 589	Wastewater treatment facilities	2,208,697
4 DHHS	2013 PL Ch 589	Drinking water systems	1,800,000
5 DOC/LMF	2009 PL Ch 414 as amd by Ch 645	Land acquisitions for conservation, water access, outdoor recreation, wildlife, etc.	6,000,000
6 DOC/LMF	2009 PL Ch 414 as amd by Ch 645	Working farmland preservation	300,000
7 DOC/LMF	2009 PL Ch 414 as amd by Ch 645	Working waterfront preservation	170,000
8 DOC/LMF	2011 PL Ch 696	Land for Maine's Future Board	5,000,000
9 DOT	2011 PL Ch 697	Transit buses	200,000
10 DOT	2011 PL Ch 697	Port investment/development at Searsport, Mack Point, and Sears Island	2,800,000
11 DOT	2011 PL Ch 697	Aviation facilities	1,200,000
12 DOT	2013 PL Ch 429	Ports, harbors, marine transport, aviation, freight, and passenger rail and transit.	2,600,000
13 DOT	2015 PL Ch 305	Highway & Bridge	68,000,000
14 DOT	2015 PL Ch 305	Ports, harbors, marine transport, aviation, freight, and passenger rail, transit, pedestrian and bicycle trails.	17,000,000
15 DVEM	2013 PL Ch 432	Armory Upgrades	4,458,500
16 DVEM	2013 PL Ch 432	Land for Training Facility	3,000,000
17 MCCS	2013 PL Ch 431	Facility upgrades at MCCS campuses	1,500,000
18 MSHA	2015 PL Ch 337	Senior housing and weatherization	15,000,000
19 MTI	2013 PL Ch 568	Human Health research (through DECD)	2,825,000
20 MTI	2013 PL Ch 592	Marine business and commercial enterprise growth to create jobs and improve sustainability in the marine economy (through DECD)	7,000,000
21 UMS		Maine Marine Wind Energy Fund R&D	6,085,000
22 UMS	2013 PL Ch 430	Updating and improving lab and classroom facilities of UMS	2,350,000
23 UMS	2013 PL Ch 572	Animal/plant disease & insect control facility at UME Co-op Ext	7,550,000
		TOTAL	161,847,197

# GENERAL FUND BONDS DEBT SERVICE REQUIREMENTS TO MATURITY June 30, 2015

FISCAL YEAR	PRINCIPAL	INTEREST	TOTAL
2016	\$ 60,595,000.00	\$ 13,970,158.13	\$ 74,565,158.13
2017 2018	49,640,000.00 46,260,000.00	12,412,379.20 10,619,867.10	62,052,379.20 56,879,867.10
2019 2020	41,640,000.00 33,200,000.00	8,647,069.30 6,694,131.80	50,287,069.30 39,894,131.80
2021 2022	32,910,000.00 26,285,000.00	5,217,050.00 3,571,550.00	38,127,050.00 29,856,550.00
2023 2024	21,550,000.00 21,545,000.00	2,257,300.00 1,179,800.00	23,807,300.00 22,724,800.00
2025	10,255,000.00	307,650.00	10,562,650.00
	\$ 343,880,000.00	\$ 64,876,955.53	\$ 408,756,955.53

# HIGHWAY FUND BONDS DEBT SERVICE REQUIREMENTS TO MATURITY June 30, 2015

FISCAL YEAR	PRINCIPAL	INTEREST	TOTAL
2016	\$ 15,300,000.00	\$ 3,265,078.56	\$ 18,565,078.56
2017	21,015,000.00	2,600,578.56	23,615,578.56
2018	18,285,000.00	1,691,210.10	19,976,210.10
2019	12,500,000.00	905,540.30	13,405,540.30
2020	7,610,000.00	389,668.00	7,999,668.00
2021	2,210,000.00	110,500.00	2,320,500.00
	\$ 76,920,000.00	\$ 8,962,575.52	\$ 85,882,575.52

GF + HF \$ 420,800,000.00 \$ 73,839,531.05 \$ 494,639,531.05

#### INFORMATION REGARDING LEASE FINANCING AGREEMENTS

Issuance	Agency	Date of Agreement	Original Principal Amount	Principal Amount Outstanding 4/30/2016	Principal & Interest Due 5/1/2016 - 6/30/2016
		N. 1. 2012	ф. <b>4.2</b> 50.000	Ф. 1. <b>72</b> 0. 022	Φ.
BGS 13	Administrative & Financial Services	March, 2013	\$ 4,250,000	\$ 1,729,833	\$ -
BGS 14	Administrative & Financial Services	December, 2013	900,000	390,988	-
CFM 12	Administrative & Financial Services	May, 2012	4,600,000	1,159,393	1,165,711
CFM 13	Administrative & Financial Services	March, 2013	5,400,000	1,360,319	-
CFM 14	Administrative & Financial Services	April, 2014	4,800,000	2,413,044	-
CFM 15	Administrative & Financial Services	March, 2015	4,800,000	3,233,293	-
CFM 16	Administrative & Financial Services	April, 2016	5,400,000	5,400,000	693,569
Laptop 14-1	Department of Education	August, 2013	71,560,416	22,362,629	4,472,525
Laptop 14-2	Department of Education	September. 2013	891,324	278,537	55,707
Laptop 14-3	Department of Education	September. 2013	1,682,978	455,269	-
Laptop 14-4	Department of Education	September. 2013	67,646	18,306	-
Laptop 14-5	Department of Education	October, 2013	550,176	171,930	34,386
Laptop 15-1	Department of Education	February, 2015	146,642	74,782	-
Laptop 15-2	Department of Education	March, 2015	91,840	46,531	-
Laptop 15-3	Department of Education	April, 2015	22,850	11,651	-
Laptop 15-4	Department of Education	August, 2015	8,736,160	4,914,090	546,010
Laptop 15-5	Department of Education	October, 2015	109,600	65,760	7,307
Laptop 16-1	Department of Education	July, 2015	3,608,000	2,931,500	225,500
OIT 11	Administrative & Financial Services	July, 2010	10,000,000	1,521,148	-
OIT 11A	Administrative & Financial Services	October, 2010	5,000,000	1,133,618	387,655
OIT 11B	Administrative & Financial Services	May, 2011	5,000,000	524,142	-
OIT 13	Administrative & Financial Services	January, 2013	15,000,000	7,613,261	1,117,172
OIT 14	Administrative & Financial Services	December, 2013	11,500,000	7,479,111	-
OIT 15	Administrative & Financial Services	April, 2015	2,700,000	2,152,482	-
Postal 16	Administrative & Financial Services	November, 2015	412,705	388,549	-
PS 14 GF & HF	Public Safety	March, 2014	2,100,000	350,675	-
PS 15 GF & HF	Public Safety	March, 2015	2,100,000	1,133,492	-
PS 16 GF & HF	Public Safety	March, 2016	2,100,000	2,100,000	220,000
Totals			\$173,530,337	\$71,414,334	\$ 8,925,541

#### **Debt Ratios**

The following table sets forth the certain ratios relating to the State's general obligation debt as of June 30, 2015.

				Debt to	
				Estimated	Debt to
	Amount of			Full	Personal
	Debt (P&I)	<u>Per</u>	Capita (1)	Valuation (2)	Income (3)
General Fund	\$ 408,756,956	\$	307.49	0.25%	0.73%
Highways & Bridges	85,882,576		64.61	0.05%	0.15%
Total	\$ 494,639,531	\$	372.10	0.30%	0.88%

- (1) Based on population estimate of 1,329,328 for 2015 by the U.S. Department of Commerce, Bureau of the Census.
- (2) Based on assessed property valuation at full value by the Maine Revenue Services as of January 2016 of \$162,950,100,000.
- (3) Based on State of Maine total personal income reported by the U.S. Department of Commerce for 2015 of \$55,940,671,000.

#### **Debt Ratio Statistics**

June 30, 2015

-		_	T 11	<b>T</b> 7 1	•
1 )_	hŧ	ŧΛ	Full	V a	11 0
DE	υL	LU	I UII	v a	ıue

2013	0.27%
2014	0.29%
2015	0.30%

#### **Debt to Personal Income**

2013	0.78%
2014	0.83%
2015	0.88%

#### Per Capita Debt

2013	\$318.77
2014	\$349.83
2015	\$372.10

#### DEBT SERVICE PAID OVER THE PAST FISCAL YEARS ENDING JUNE 30

FY	GF Principal	GF Interest	HF Principal	HF Interest	Total Principal	Total Interest
2002	64,225,000	15,444,189	23,300,000	5,299,529	87,525,000	20,743,718
2003	63,880,000	12,941,300	21,215,000	4,003,828	85,095,000	16,945,128
2004	56,240,000	12,567,264	16,015,000	3,022,015	72,255,000	15,589,279
2005	53,440,000	12,525,813	13,280,000	2,477,535	66,720,000	15,003,348
2006	57,915,000	15,253,937	13,950,000	2,007,306	71,865,000	17,261,243
2007	69,280,000	17,364,513	10,415,000	1,387,084	79,695,000	18,751,597
2008	66,230,000	16,057,428	10,750,000	2,050,995	76,980,000	18,108,423
2009	65,685,000	15,179,120	13,505,000	3,848,227	79,190,000	19,027,347
2010	74,905,000	15,451,420	11,820,000	4,803,042	86,725,000	20,254,462
2011	72,905,000	13,609,228	15,100,000	5,312,205	88,005,000	18,921,433
2012	81,055,000	14,015,648	16,385,000	5,698,368	97,440,000	19,714,016
2013	85,595,000	12,924,559	16,735,000	5,151,841	102,330,000	18,076,400
2014	67,445,000	10,159,578	16,035,000	4,544,279	83,480,000	14,703,857
2015	65,670,000	11,674,238	15,275,000	3,914,654	80,945,000	15,588,891

#### BONDS OUTSTANDING AT JUNE 30 COMPARED TO TOTAL GOVERNMENTAL FUNDS REVENUE

Year Ended	General Fund	Highway Fund	Self- Liquidating	Total	Total Governmental Funds Revenue	Percent of State Revenues
1991	277,710,000	102,870,000	14,840,000	395,420,000	2,533,777,000	15.6%
1992	308,890,000	107,395,000	13,395,000	429,680,000	2,995,325,000	14.3%
1993	405,823,000	136,320,000	2,562,000	544,705,000	3,178,491,000	17.1%
1994	383,618,000	143,355,000	2,312,000	529,285,000	3,311,809,213	16.0%
1995	377,055,000	136,950,000	2,055,000	516,060,000	3,381,332,000	15.3%
1996	369,457,945	144,440,000	1,792,055	515,690,000	3,598,717,000	14.3%
1997	339,620,600	129,060,000	1,529,400	470,210,000	3,756,557,734	12.5%
1998	337,575,000	139,180,000	1,290,000	478,045,000	4,168,141,000	11.5%
1999	334,725,000	133,700,000	1,115,000	469,540,000	4,257,340,458	11.0%
2000	341,205,000	111,230,000	940,000	453,375,000	4,604,954,195	9.8%
2001	297,405,000	108,635,000	765,000	406,805,000	4,608,742,000	8.8%
2002	260,790,000	85,335,000	600,000	346,725,000	4,808,788,859	7.2%
2003	293,990,000	64,120,000	445,000	358,555,000	5,114,542,674	7.0%
2004	355,025,000	61,105,000	290,000	416,420,000	5,902,866,220	7.1%
2005	439,110,000	47,825,000	160,000	487,095,000	6,114,225,943	8.0%
2006	433,585,000	33,875,000	90,000	467,550,000	6,336,819,316	7.4%
2007	398,280,000	50,460,000	20,000	448,760,000	6,230,265,000	7.2%
2008	378,575,000	97,260,000	-	475,835,000	6,406,301,524	7.4%
2009	408,925,000	121,065,000	-	529,990,000	6,827,986,832	7.8%
2010	365,775,000	134,325,000	-	500,100,000	7,083,733,435	7.1%
2011	378,880,000	141,350,000	-	520,230,000	7,190,530,232	7.2%
2012	347,090,000	124,965,000	-	472,055,000	6,947,865,367	6.8%
2013	261,495,000	108,230,000	-	369,725,000	6,959,425,993	5.3%
2014	306,995,000	92,195,000	-	399,190,000	7,315,154,917	5.5%
2015	343,880,000	76,920,000	-	420,800,000	7,103,637,361	5.9%

#### **APPENDIX E**

The information contained in this Appendix E is derived from information contained in the actuarial valuation reports for the year ended June 30, 2015 for the State Employee and Teacher Retirement Program, the Legislative Retirement Program, the Judicial Retirement Program, and the Group Life Insurance Program. These actuarial valuation reports are available at www.mainepers.org/bonds.htm.

#### Maine Public Employees Retirement System State Employees and Public School Teachers Actuarial Balance Sheet, June 30, 2015

ASSET (Preser	TS nt Value of expected income)	State Employees	MTRA Teachers	All Employees
(1) Inv	ested Assets			
	<ul><li>(a) Members Contribution Fund</li><li>(b) Retirement Allowance Fund</li><li>(c) Total Invested Assets (a + b)*</li></ul>	\$ 805,579,042 2,621,985,930 \$3,427,564,972	\$1,533,559,002 <u>5,414,428,524</u> \$6,947,987,526	\$ 2,339,138,044 <u>8,036,414,454</u> \$10,375,552,498
(2) Fut	ure Contributions			
	<ul><li>(a) Member Contributions</li><li>(b) Actuarial Costs</li><li>(c) Total Contribution Income (a + b)</li></ul>	\$ 324,149,138 <u>1,157,067,462</u> \$1,481,216,600	\$ 569,472,546 1,469,570,425 \$2,039,042,971	\$ 893,621,684 2,626,637,887 \$ 3,520,259,571
(3)	Present Value of Total Income (1 + 2)	\$ 4,908,781,572	\$ 8,987,030,497	\$13,895,812,069
	LITIES nt Value of expected benefit payments)			
(1) Act	ive Employees			
	<ul><li>(a) Current Accrued Benefits</li><li>(b) Future Benefit Accruals</li><li>(c) Total Active Benefits (a + b)</li></ul>	\$1,205,549,262 <u>791,566,184</u> \$1,997,115,446	\$2,583,591,228 1,483,756,492 \$4,067,347,720	\$3,789,140,490 <u>2,275,322,676</u> \$6,064,463,166
(2) Ina	ctive Employees			
	(a) Total Inactive Benefits	\$2,911,666,126	\$4,919,682,777	\$7,831,348,903
(3) Pre	esent Value of Total Benefits (1 + 2)	\$4,908,781,572	\$8,987,030,497	\$13,895,812,069
*Actuar	ial Value			

## Maine Public Employees Retirement System Judicial Plan

#### **Actuarial Balance Sheet, June 30, 2015**

#### Assets

(Present Value of expected income)

(a) Members Contribution Fund	\$ 9,717,368
(b) Retirement Allowance Fund	47,357,584
(c) Total Invested Assets (a+b)*	\$57,074,952

#### (2) Future Contributions

(a) Member Contributions	\$ 2,079,717
(b) Actuarial Costs	4,708,914
(c) Total Contribution Income (a+b)	\$ 6,788,631

(3) Present Value of Total Income (1+2) \$63,863,583

#### Liabilities

(Present Value of Expected Benefit Payments)

(1) Active Employees

(a) Current Accrued Benefits	\$25,523,582
(b) Future Benefit Accruals	7,917,321
(c) Total Active Benefits (a+b)	\$33,440,903

(2) Inactive Employees

(a) Total Inactive Benefits \$30,422,680

(3) Present Value of Total Benefits (1+2) \$63,863,583

<sup>\*</sup>Actuarial Value

# Maine Public Employees Retirement System Legislative Plan

#### Actuarial Balance Sheet, June 30, 2015

#### Assets

(Present Value of expected income)

(a) Members Contribution Fund	\$ 2,444,638
(b) Retirement Allowance Fund	8,775,239
(c) Total Invested Assets (a+b)*	\$11,219,877

#### (2) Future Contributions

(a) Member Contributions	\$ 1,160,167
(b) Actuarial Costs	(2,308,619)
(c) Total Contribution Income (a+b)	(\$1,148,453)

(3) Present Value of Total Income (1+2) \$10,071,424

#### Liabilities

(Present Value of Expected Benefit Payments)

(1) Active Employees

(a) Current Accrued Benefits	\$ 1,947,906
(b) Future Benefit Accruals	2,541,947
(c) Total Active Benefits (a+b)	\$ 4,489,853

(2) Inactive Employees

(a) Total Inactive Benefits \$ 5,581,571

(3) Present Value of Total Benefits (1+2) \$10,071,424

<sup>\*</sup>Actuarial Value

# Maine Public Employees Retirement System State Employees and Public School Teachers Actuarial Balance Sheet for Group Life Insurance, June 30, 2015

ASSET (Preser	TS nt Value of expected income)	State Employees	MTRA Teachers	All Employees
(1) Inv	ested Assets			
	<ul><li>(a) Members Contribution Fund</li><li>(b) Retirement Allowance Fund</li><li>(c) Total Invested Assets (a + b)*</li></ul>	\$ 0 31,757,586 \$ 31,757,586	\$ 0 <u>47,971,582</u> \$ 47,971,582	\$ 0 \(\frac{79,729,168}{\$79,729,168}\)
(2) Fut	cure Contributions			
	<ul><li>(a) Member Contributions</li><li>(b) Actuarial Costs</li><li>(c) Total Contribution Income (a + b)</li></ul>	\$ 0 63,040,437 \$ 63,040,437	\$ 0 35,598,940 \$ 35,598,940	\$ 0 98,639,377 \$ 98,639,377
(3)	Present Value of Total Income (1 + 2)	\$ 94,798,023	\$ 83,570,522	\$178,368,545
	LITIES nt Value of expected benefit payments)			
(1) Act	ive Employees			
	<ul><li>(a) Current Accrued Benefits</li><li>(b) Future Benefit Accruals</li><li>(c) Total Active Benefits (a + b)</li></ul>	\$ 22,116,799 <u>14,046,524</u> \$ 36,163,323	\$ 23,227,214 11,219,502 \$ 34,446,716	\$ 45,344,013 25,266,026 \$ 70,610,039
(2) Ina	ctive Employees			
	(a) Total Inactive Benefits	\$ 58,634,700	\$ 49,123,806	\$107,758,506
(3) Pre	esent Value of Total Benefits (1 + 2)	\$ 94,798,023	\$ 83,570,522	\$178,368,545

<sup>\*</sup>Actuarial Value

### **Maine Public Employees Retirement System**

#### **Judicial Plan**

#### Actuarial Balance Sheet for Group Life Insurance, June 30, 2015

#### **Assets**

(Present Value of expected income)

(	(1)	Invested Assets
	\ I	

(a) Members Contribution Fund	\$ 0
(b) Retirement Allowance Fund	 530,461
(c) Total Invested Assets (a+b)*	\$ 530,461
(2) Future Contributions	

(a) Member Contributions	\$ 0
(b) Actuarial Costs	 1,072,816
(c) Total Contribution Income (a+b)	\$ 1,072,816

(3) Present Value of Total Income	(1+2)	\$	1,603,277
-----------------------------------	-------	----	-----------

#### Liabilities

(Present Value of Expected Benefit Payments)

(1) Active Employees

<ul><li>(a) Current Accrued Benefits</li><li>(b) Future Benefit Accruals</li></ul>	\$ 638,250 164,894
(c) Total Active Benefits (a+b)	\$ 803,144
(2) Inactive Employees	

(a) Total Inactive Benefits	\$	800,133
-----------------------------	----	---------

(3) Present Value of Total Benefits (1+2) 1,603,277

<sup>\*</sup>Actuarial Value

# Maine Public Employees Retirement System Legislative Plan

#### Actuarial Balance Sheet for Group Life Insurance, June 30, 2015

#### **Assets**

(Present Value of expected income)

(1) Invested Assets	
<ul><li>(a) Members Contribution Fund</li><li>(b) Retirement Allowance Fund</li></ul>	\$ 0 9,659
(c) Total Invested Assets (a+b)*	\$ 9,659
(2) Future Contributions	
<ul><li>(a) Member Contributions</li><li>(b) Actuarial Costs</li></ul>	\$ 0 17,338
(c) Total Contribution Income (a+b)	\$ 17,388
(3) Present Value of Total Income (1+2)	\$ 26,997
Liabilities (Present Value of Expected Benefit Payments)	
(1) Active Employees	
<ul><li>(a) Current Accrued Benefits</li><li>(b) Future Benefit Accruals</li></ul>	\$ 0
(c) Total Active Benefits (a+b)	\$ 0
(2) Inactive Employees	

(a) Total Inactive Benefits

(3) Present Value of Total Benefits (1+2)

26,997

26,997

\$

<sup>\*</sup>Actuarial Value

## STATE OF MAINE GENERAL OBLIGATION BONDS

#### APPENDIX F

## Selected Economic Information with Respect to the State

#### **Maine Population**

Year	Population	Rank U.S.	Percent Change	Per Square Mile
1920	768,000	35	-	24.9
1930	797,000	-	3.80%	25.8
1940	847,000	35	6.30%	27.5
1950	914,000	35	7.90%	29.6
1960	969,000	36	6.00%	31.4
1970	992,000	38	2.40%	32.2
1980	1,126,000	38	13.50%	36.5
1990	1,227,928	38	9.10%	39.8
2000	1,274,923	40	3.80%	41.3
2001	1,284,470	40	0.84%	41.7
2002	1,295,960	40	0.80%	42.0
2003	1,306,513	40	0.81%	42.3
2004	1,313,688	40	0.55%	42.6
2005	1,318,787	40	0.39%	42.7
2006	1,323,619	40	0.37%	42.9
2007	1,327,040	40	0.26%	43.0
2008	1,330,509	41	0.26%	43.1
2009	1,329,590	41	-0.07%	43.1
2010	1,328,361	41	-0.09%	43.0
2011	1,328,257	41	-0.01%	43.0
2012	1,328,888	41	0.05%	43.1
2013	1,328,778	41	-0.01%	43.1
2014	1,330,256	41	0.11%	43.1
2015	1,329,328	42	-0.07%	43.1

Source: U.S. Census Bureau

Personal Income and Earnings by Industry in Maine, 2011-2015

	2011	2012	2013	2014	2015
Personal Income (thousands of dollars)	51,254,592	52,597,944	52,565,709	54,195,046	55,940,671
Earnings by place of work	33,513,814	34,354,286	34,928,240	35,952,563	37,010,621
Farm earnings	143,420	191,449	217,204	226,041	217,030
Nonfarm earnings	33,370,394	34,162,837	34,711,036	35,726,522	36,793,591
Forestry, fishing, and related activities	378,645	confidential	415,218	444,057	514,774
Mining, quarrying, and oil and gas extraction	16,374	confidential	15,423	16,315	16,684
Utilities	189,952	185,664	197,991	205,948	212,148
Construction	2,104,788	2,166,100	2,138,510	2,260,422	2,311,987
Manufacturing	3,474,621	3,480,816	3,538,595	3,585,668	3,640,532
Wholesale trade	1,350,010	1,420,945	1,443,471	1,506,015	1,565,377
Retail trade	2,803,715	2,823,730	2,868,907	2,937,299	3,005,769
Transportation and warehousing	884,165	898,641	935,464	971,473	981,935
Information	524,536	519,796	530,169	523,309	545,499
Finance and insurance	1,940,807	1,979,183	2,036,284	1,991,218	2,061,154
Real estate and rental and leasing	568,444	665,151	626,407	634,463	667,505
Professional, scientific, and technical services	2,172,783	2,231,133	2,278,851	2,375,956	2,445,449
Management of companies and enterprises	615,238	680,595	686,836	807,510	827,170
Administrative and support and waste managemen	1,202,291	1,215,161	1,277,452	1,362,589	1,437,614
Educational services	626,381	671,555	690,608	734,677	774,562
Health care and social assistance	5,531,796	5,659,867	5,770,737	5,856,980	6,013,816
Arts, entertainment, and recreation	283,077	312,286	332,435	323,186	331,173
Accommodation and food services	1,229,029	1,302,615	1,356,053	1,430,404	1,505,626
Other services (except public administration)	1,170,518	1,206,626	1,224,362	1,284,787	1,328,688
Government and government enterprises	6,303,224	6,297,622	6,347,263	6,474,246	6,606,131

Source: U.S. Bureau of Economic Analysis

#### Per Capita Personal Income Maine, New England, and U.S.

	Per Capita Income		Maine as a percent of		Annual 1	<b>Annual Percent Increase</b>		
	<u>U.S.</u>	<u>N.E.</u>	Maine	<u>U.S.</u>	<u>N.E.</u>	<u>U.S.</u>	<u>N.E.</u>	<u>Maine</u>
2001	31,540	38,222	28,279	89.7%	74.0%			
2002	31,815	38,347	29,057	91.3%	75.8%	0.9%	0.3%	2.8%
2003	32,692	39,328	30,301	92.7%	77.0%	2.8%	2.6%	4.3%
2004	34,316	41,435	31,762	92.6%	76.7%	5.0%	5.4%	4.8%
2005	35,904	43,157	32,307	90.0%	74.9%	4.6%	4.2%	1.7%
2006	38,144	46,271	34,019	89.2%	73.5%	6.2%	7.2%	5.3%
2007	39,821	48,568	35,350	88.8%	72.8%	4.4%	5.0%	3.9%
2008	41,082	49,977	36,695	89.3%	73.4%	3.2%	2.9%	3.8%
2009	39,376	48,585	36,586	92.9%	75.3%	-4.2%	-2.8%	-0.3%
2010	40,277	49,994	37,102	92.1%	74.2%	2.3%	2.9%	1.4%
2011	42,453	52,463	38,597	90.9%	73.6%	5.4%	4.9%	4.0%
2012	44,266	54,796	39,589	89.4%	72.2%	4.3%	4.4%	2.6%
2013	44,438	54,582	39,562	89.0%	72.5%	0.4%	-0.4%	-0.1%
2014	46,049	56,798	40,745	88.5%	71.7%	3.6%	4.1%	3.0%
2015	47,669	58,863	42,077	88.3%	71.5%	3.5%	3.6%	3.3%

Source: U.S. Bureau of Economic Analysis

#### State Valuation of Taxable Real and Personal Property

January 1992	\$ 68,471,100,000
January 1993	67,751,400,000
January 1994	66,565,550,000
January 1995	66,425,500,000
January 1996	67,102,925.900
January 1997	68,286,600,000
January 1998	69,691,900,000
January 1999	71,779,350,000
January 2000	74,260,000,000
January 2001	78,389,400,000
January 2002	84,874,550,000
January 2003	94,034,050,000
January 2004	104,219,950,000
January 2005	118,038,020,000
January 2006	133,628,600,000
January 2007	148,946,200,000
January 2008	162,744,550,000
January 2009	168,006,150,000
January 2010	170,336,350,000
January 2011	166,990,700,000
January 2012	163,424,200,000
January 2013	160,011,900,000
January 2014	158,661,600,000
January 2015	159,770,050,000
January 2016	162,950,100,000

Source: State Revenue Services.
The State valuation of taxable property is equal to 100% of value.

The State valuation filed in January of each year is based on the value of property as of April 1, 21 months prior to the filing date.

#### **Selected Labor Market Information for Maine**

#### **Annual Average Not Seasonally Adjusted**

	<u>2010</u>	<u>2011</u>	<u>2012</u>	<u>2013</u>	<u> 2014</u>	<u>2015</u>
Nonfarm Wage and Salary Employment	593,000	594,700	598,100	601,700	605,200	609,800
Manufacturing Employment	50,800	50,700	50,800	50,400	50,200	50,600
Nonmanufacturing Employment	542,200	544,000	547,300	551,300	555,000	559,200
Average Weekly Hours of Manufacturing Production Workers	41.1	40.8	41.3	41.7	41.9	42.0
Average Hourly Earnings of Manufacturing Production Workers	\$20.18	\$20.21	\$20.50	\$20.86	\$20.55	\$20.89
Unemployment Rate	8.1%	7.9%	7.5%	6.6%	5.6%	4.4%
Number Unemployed	56,600	55,200	52,600	47,000	39,300	29,900

Source: Maine Department of Labor, Center for Workforce Research & Information.


#### Civilian Labor Force Employed and Unemployed by Labor Market Area, Not Seasonally Adjusted March, 2016

			Maine La	bor Force	e Estmates	s for Labo	r Market	Areas				
	Civilian Labor Force			Employment			Unemployment			Unemployment Rate		
LABOR MARKET AREA	Mar-16	Feb-16	Mar-15	Mar-16	Feb-16	Mar-15	Mar-16	Feb-16	Mar-15	Mar-16	Feb-16	Mar-15
Acton	4,260	4,219	4,313	4,077	4,023	4,060	183	196	253	4.3%	4.6%	5.9%
Augusta	39,617	39,529	40,263	38,150	37,976	38,276	1,467	1,553	1,987	3.7	3.9	4.9
Bangor	68,927	69,228	70,177	66,125	66,222	66,672	2,802	3,006	3,505	4.1	4.3	5.0
Belfast	13,701	13,598	13,905	13,022	12,875	12,969	679	723	936	5.0	5.3	6.7
Boothbay	2,901	2,861	2,966	2,721	2,659	2,692	180	202	274	6.2	7.1	9.2
Bridgton-Paris	13,832	13,842	14,076	13,160	13,124	13,128	672	718	948	4.9	5.2	6.7
Brunswick	32,884	32,774	33,104	31,823	31,598	31,663	1,061	1,176	1,441	3.2	3.6	4.4
Calais	5,169	5,131	5,307	4,784	4,726	4,803	385	405	504	7.4	7.9	9.5
Conway	3,713	3,710	3,767	3,572	3,558	3,584	141	152	183	3.8	4.1	4.9
Dover-Durham	11,514	11,492	11,523	11,132	11,070	11,008	382	422	515	3.3	3.7	4.5
Dover-Foxcroft	8,998	8,915	9,218	8,502	8,422	8,609	496	493	609	5.5	5.5	6.6
Ellsworth	26,560	26,122	27,160	24,897	24,322	24,779	1,663	1,800	2,381	6.3	6.9	8.8
Farmington	17,860	17,669	18,623	17,026	16,783	17,608	834	886	1,015	4.7	5.0	5.5
Houlton	7,411	7,292	7,603	6,944	6,844	7,079	467	448	524	6.3	6.1	6.9
Lewiston-Auburn	54,617	54,957	55,200	52,518	52,729	52,404	2,099	2,228	2,796	3.8	4.1	5.1
Lincoln	3,133	3,076	3,253	2,835	2,787	2,990	298	289	263	9.5	9.4	8.1
Machias	7,717	7,420	7,831	7,183	6,856	7,156	534	564	675	6.9	7.6	8.6
Madawaska	2,821	2,787	2,867	2,694	2,656	2,710	127	131	157	4.5	4.7	5.5
Millinocket	3,417	3,365	3,563	3,098	3,051	3,172	319	314	391	9.3	9.3	11.0
Pittsfield	7,164	7,126	7,389	6,661	6,586	6,755	503	540	634	7.0	7.6	8.6
Portland-South Portland	192,909	193,096	194,574	186,910	186,647	186,365	5,999	6,449	8,209	3.1	3.3	4.2
Portsmouth	16,514	16,396	16,079	16,057	15,910	15,469	457	486	610	2.8	3.0	3.8
Presque Isle	21,539	21,306	22,257	20,314	20,022	20,696	1,225	1,284	1,561	5.7	6.0	7.0
Rockland-Camden	19,981	19,673	20,273	19,108	18,727	19,124	873	946	1,149	4.4	4.8	5.7
Rumford	8,909	8,961	9,211	8,415	8,459	8,603	494	502	608	5.5	5.6	6.6
Sanford	11,319	11,318	11,518	10,731	10,682	10,739	588	636	779	5.2	5.6	6.8
Skowhegan	13,933	13,800	14,179	13,061	12,876	13,047	872	924	1,132	6.3	6.7	8.0
Waldoboro	8,647	8,478	8,694	8,277	8,084	8,210	370	394	484	4.3	4.6	5.6
Waterville	22,062	22,079	22,572	21,089	21,028	21,289	973	1,051	1,283	4.4	4.8	5.7
Wells	8,086	8,031	8,065	7,662	7,582	7,555	424	449	510	5.2	5.6	6.3
MAINE	665,192	663,317	674,654	637,429	633,748	638,063	27,763	29,569	36,591	4.2	4.5	5.4
UNITED STATES (000)	158,854	158,279	156,318	150,738	150,060	147,635	8,116	8,219	8,682	5.1	5.2	5.6

## STATE OF MAINE GENERAL OBLIGATION BONDS

#### APPENDIX G

#### PROPOSED FORMS OF APPROVING OPINIONS OF BOND COUNSEL





111 Huntington Avenue Boston, MA 02199 Telephone: 617-239-0100 Fax: 617-227-4420 www.lockelord.com

#### APPENDIX G

#### PROPOSED FORMS OF APPROVING OPINIONS OF BOND COUNSEL

[Date of Delivery]

The Honorable Terry Hayes Treasurer of State The State of Maine 39 State House Station Augusta, Maine 04333

> \$38,030,000 State of Maine General Obligation Bonds, 2016 Series A (Federally Taxable) Dated Date of Delivery

We have acted as bond counsel to the State of Maine (the "State") in connection with the issuance by the State of the above-referenced bonds (the "Bonds"). In such capacity, we have examined the law and such certified proceedings and other papers as we have deemed necessary to render this opinion.

As to questions of fact material to our opinion we have relied upon representations and covenants of the State contained in the certified proceedings and other certifications of public officials furnished to us, without undertaking to verify the same by independent investigation.

Based on our examination, we are of the opinion, under existing law, as follows:

- 1. The Bonds are valid and binding general obligations of the State and the full faith and credit of the State are pledged for the payment of the principal of and interest on the Bonds.
- 2. Interest on the Bonds is included in the gross income of the owners of the Bonds for federal income tax purposes. We express no opinion regarding any other federal tax consequences arising with respect to the Bonds.
- 3. Interest on the Bonds is excluded from gross income for State of Maine income tax purposes. We express no opinion regarding any other State of Maine tax consequences arising with respect to the Bonds or any tax consequences arising with respect to the Bonds under the laws of any state other than the State of Maine.

The Honorable Terry Hayes [Date of Delivery] Page 2

This opinion is not intended or written by Locke Lord LLP to be used and cannot be used by you for the purpose of avoiding penalties that may be imposed under federal tax law in connection with the Bonds.

This opinion is expressed as of the date hereof, and we neither assume nor undertake any obligation to update, revise, supplement or restate this opinion to reflect any action taken or omitted, or any facts or circumstances or changes in law or in the interpretation thereof, that may hereafter arise or occur, or for any other reason.

The rights of the holders of the Bonds and the enforceability of the Bonds may be subject to bankruptcy, insolvency, reorganization, moratorium and other similar laws affecting creditors' rights heretofore or hereafter enacted to the extent constitutionally applicable, and their enforcement may also be subject to the exercise of judicial discretion in appropriate cases.

LOCKE LORD LLP



111 Huntington Avenue Boston, MA 02199 Telephone: 617-239-0100 Fax: 617-227-4420 www.lockelord.com

[Date of Delivery]

The Honorable Terry Hayes Treasurer of State The State of Maine 39 State House Station Augusta, Maine 04333

> \$59,675,000 State of Maine General Obligation Bonds, 2016 Series B Dated Date of Delivery

We have acted as bond counsel to the State of Maine (the "State") in connection with the issuance by the State of the above-referenced bonds (the "Bonds"). In such capacity, we have examined the law and such certified proceedings and other papers as we have deemed necessary to render this opinion.

As to questions of fact material to our opinion we have relied upon representations and covenants of the State contained in the certified proceedings and other certifications of public officials furnished to us, without undertaking to verify the same by independent investigation.

Based on our examination, we are of the opinion, under existing law, as follows:

- 1. The Bonds are valid and binding general obligations of the State and the full faith and credit of the State are pledged for the payment of the principal of and interest on the Bonds.
- 2. Interest on the Bonds is excluded from the gross income of the owners of the Bonds for federal income tax purposes. In addition, interest on the Bonds is not a specific preference item for purposes of the federal individual or corporate alternative minimum taxes, although such interest is included in adjusted current earnings when calculating corporate alternative minimum taxable income. In rendering the opinions set forth in this paragraph, we have assumed compliance by the State with all requirements of the Internal Revenue Code of 1986, as amended, that must be satisfied subsequent to the issuance of the Bonds in order that interest thereon be, and continue to be, excluded from gross income for federal income tax purposes. The State has covenanted to comply with all such requirements. Failure by the State to comply with certain of such requirements may cause interest on the Bonds to become included in gross income for federal income tax purposes retroactive to the date of issuance of the Bonds.

The Honorable Terry Hayes [Date of Delivery] Page 2

3. Interest on the Bonds is excluded from gross income for State of Maine income tax purposes. We express no opinion regarding any other State of Maine tax consequences arising with respect to the Bonds or any tax consequences arising with respect to the Bonds under the laws of any state other than the State of Maine.

This opinion is expressed as of the date hereof, and we neither assume nor undertake any obligation to update, revise, supplement or restate this opinion to reflect any action taken or omitted, or any facts or circumstances or changes in law or in the interpretation thereof, that may hereafter arise or occur, or for any other reason.

The rights of the holders of the Bonds and the enforceability of the Bonds may be subject to bankruptcy, insolvency, reorganization, moratorium and other similar laws affecting creditors' rights heretofore or hereafter enacted to the extent constitutionally applicable, and their enforcement may also be subject to the exercise of judicial discretion in appropriate cases.

LOCKE LORD LLP

#### STATE OF MAINE GENERAL OBLIGATION BONDS

#### APPENDIX H

#### **Secondary Market Disclosure**

Pursuant to the Municipal Securities Disclosure Rule, 17 CFR §240.15c2-12 (the "Rule"), promulgated by the Securities and Exchange Commission (the "SEC"), the Underwriters shall not purchase or sell the Bonds unless the Underwriters have reasonably determined that the State, as issuer of the Bonds, has undertaken in a written agreement or contract for the benefit of the holders of the Bonds to provide certain information in the manner and to the locations described below. In order to assist the Underwriters in complying with the Rule, the State has covenanted in the Bonds for the benefit of the Beneficial Owners that:

- A. Within one year after the end of each fiscal year of the State, the State will provide to the Municipal Securities Rulemaking Board (the "MSRB") financial information and operating data, for the prior fiscal year, of the type set forth in Appendices A through F of this Official Statement;
- B. If not submitted as part of the annual financial information described in paragraph A above, then when and if available, the State will provide to the MSRB audited financial statements for the State prepared in accordance with generally accepted accounting principles in effect from time to time;
- C. The State will provide in a timely manner, not in excess of ten (10) business days after the occurrence of the event, to the MSRB notice of any of the following events with respect to the Bonds:
  - (i) principal and interest payment delinquencies;
  - (ii) non-payment related defaults, if material;
  - (iii) unscheduled draws on the debt service reserves reflecting financial difficulties;
  - (iv) unscheduled draws on the credit enhancements reflecting financial difficulties;
  - (v) substitution of the credit or liquidity providers or their failure to perform;
  - (vi) adverse tax opinions, the issuance by the Internal Revenue Service of proposed or final determination of taxability, Notices of Proposed Issue (IRS Form 5701-TEB) or other material notices or determinations with respect to the tax status of the Bonds, or other material events affecting the tax status of the Bonds;

- (vii) modifications to rights of bondholders, if material;
- (viii) Bond calls, if material, and tender offers;
- (ix) defeasances;
- (x) release, substitution or sale of property securing repayment of the Bonds, if material;
- (xi) rating changes;
- (xii) bankruptcy, insolvency, receivership or similar event of the State\*;
- (xiii) the consummation of a merger, consolidation, or acquisition involving the State or the sale of all or substantially all of the assets of the State, other than in the ordinary course of business, the entry into a definitive agreement to undertake such an action or the termination of a definitive agreement relating to any such actions, other than pursuant to its terms, if material; and
- (xiv) appointment of a successor or additional trustee or the change of name of a trustee, if material; and
- D. The State will provide, in a timely manner, to the MSRB, notice of any failure of the State to comply with paragraph A above.

The State expects to provide the information described in paragraph A above by providing an official statement or a preliminary official statement for its bonds, notes or other obligations that includes such information for the preceding fiscal year or, if no such official statement is available within one year after the end of such preceding fiscal year, by providing its controller's annual financial report within such one year.

The State may from time to time choose to provide notice of the occurrence of certain other events in addition to those listed above if, in the judgment of the State, such other events are material with respect to the Bonds, but the State does not undertake to provide any such notice of the occurrence of any material event except those events listed above.

The covenants described in this Appendix H (the "Covenants") are for the benefit of the Beneficial Owners and shall be enforceable by any Beneficial Owner. No Beneficial Owner may institute any suit, action or proceeding at law or in equity ("Proceeding") for the enforcement of

H-2


authority having supervision or jurisdiction over substantially all of the assets or business of the State.

<sup>\*</sup> As noted in the Rule, this event is considered to occur when any of the following occur: (i) the appointment of a receiver, fiscal agent or similar officer for the State in a proceeding under the U.S. Bankruptcy Code or in any proceeding under state or federal law in which a court or governmental authority has assumed jurisdiction over substantially all of the assets or business of the State, or if such jurisdiction has been assumed by leaving the existing governing body and officials or officers in possession but subject to the supervision and orders of a court or governmental authority, or (ii) the entry of an order confirming a plan of reorganization, arrangement or liquidation by a court or governmental

the Covenants, unless such Beneficial Owner shall have filed with the Treasurer of State and the Attorney General a written request to cure such breach, and the State shall have refused or failed to comply within a reasonable time. Any assertion of beneficial ownership must be included in such written request and must be supported by independent evidence or documents. All Proceedings shall be instituted only in a State court located in the City of Augusta, Maine for the equal benefit of all Beneficial Owners of the outstanding Bonds. If a court of competent jurisdiction finds that the State has breached any of the Covenants, then the sole remedy for any such breach shall be an order of specific performance of the Covenants and there shall be no right of acceleration of the Bonds. Moreover, Proceedings filed by Beneficial Owners against the State may be subject to the defense of sovereign immunity which may substantially limit the scope and nature of any legal action against the State or of any order of specific performance that may be granted against the State.

#### The Covenants may only be amended if:

- (i) the amendment is made in connection with a change in circumstances that arises from a change in legal requirements, change in law, or change in the identity, nature, or status of the State, or type of business conducted; the Covenants, as amended, would have complied with the Rule as of the date of issuance of the Bonds, after taking into account any amendments or changes in circumstances; and the amendment does not materially impair the interest of Beneficial Owners, as determined by parties unaffiliated with the State; or
- (ii) all or any part of the Rule, as interpreted by the staff of the SEC at the date of the adoption of such Rule, ceases to be in effect for any reason, and the State elects that the Covenants shall be deemed amended accordingly.



#### **APPENDIX I**

#### NOTICE OF SALE

of the

#### STATE OF MAINE

#### relating to

\$38,065,000\* General Obligation Bonds, 2016 Series A (Federally Taxable)

and

\$64,660,000\* General Obligation Bonds, 2016 Series B

Notice is hereby given that bids will be received until:

10:30 a.m., Eastern Daylight Savings Time, with respect to the Series A Bonds and Series B Bonds,

on Tuesday, June 7, 2016

via Parity®, subject to the terms and conditions hereof, for the purchase of \$38,065,000\* State of Maine General Obligation Bonds, 2016 Series A (Federally Taxable) (the "Series A Bonds") and \$64,660,000\* State of Maine General Obligation Bonds, 2016 Series B (the "Series B Bonds" and, together with the Series A Bonds, the "Bonds").

#### **Description of the Bonds**

The Bonds will bear interest from the date of their delivery payable semiannually on June 1 and December 1 of each year, commencing December 1, 2016, until payment of the principal of the Bonds. Interest on the Bonds will be paid on the interest payment dates, and principal of the Bonds will be paid at maturity, to The Depository Trust Company, New York, New York ("DTC") or its nominee as registered owner of the Bonds. Interest on the Bonds will be computed on the basis of a 30-day month and a 360-day year.

Principal of and interest on the Bonds are payable from the General Fund of the State of Maine (the "State"). Article V, Part Third, Section 5 of the Constitution of the State provides that if sufficient funds are not appropriated to pay the principal of and interest on the Bonds when due, then the Treasurer of State (the "Treasurer") is obligated to set apart from the first General Fund revenues received an amount sufficient to make payment of principal of and interest on the Bonds as such principal and interest become due.

-

<sup>\*</sup> Preliminary, subject to change.

The Bonds are being issued to finance certain capital expenditures of the State.

#### **Details of the Bonds**

The Series A Bonds will be dated their date of delivery and will mature on June 1 in each of the years 2017 to 2020, inclusive, in the principal amounts described in the table below, subject to any adjustments described in "Adjustment of Maturity Schedule" below:

<u>Year</u>	Principal Amount*			
2017	\$10,270,000			
2018	10,275,000			
2019	10,275,000			
2020	7,245,000			

The Series B Bonds will be dated their date of delivery and will mature on June 1 in each of the years 2020 to 2026, inclusive, in the principal amounts described in the table below, subject to any adjustments described in "Adjustment of Maturity Schedule" below:

<u>Year</u>	Principal Amount*
2020	\$ 3,030,000
2021	10,275,000
2022	10,275,000
2023	10,270,000
2024	10,270,000
2025	10,270,000
2026	10,270,000

#### **Authorization and Security**

The Bonds will be general obligations of the State and the full faith and credit of the State will be pledged for the punctual payment of the principal and interest on the Bonds.

#### Redemption

The Bonds are not subject to redemption prior to maturity.

#### **Adjustment of Maturity Schedule**

The State reserves the right to change the aggregate principal amount of either or both series of the Bonds and the maturity schedule for either series after the determination of the winning bid by increasing or decreasing the principal amount of each maturity by such amount as may be necessary to (i) produce sufficient funds for the purposes for which the Bonds are being issued after taking into account any premiums to be received by the State, and (ii) to produce substantially level annual payments of principal on the Bonds in the aggregate. In such event, the final aggregate principal amount of each series

<sup>\*</sup>Preliminary, subject to change as described herein.

of the Bonds will be increased or decreased by the net amount of such change or changes in principal amount of one or more maturities, which net change will not exceed fifteen percent (15%) of the original aggregate principal amount of each series of the Bonds. The State anticipates that the final maturity schedule will be communicated to the successful bidders by 3:00 p.m. Eastern Daylight Savings Time on the date of award provided the State has received the reoffering prices and yields for the Bonds from the successful bidders within one hour after being notified of the awards of the Bonds. The adjusted bid prices will reflect changes in the dollar amount of the underwriter's discounts and original issue premiums, but will not change the per-bond underwriter's discount as calculated from the bid and reoffering prices required to be delivered to the State as stated herein. The successful bidder for each series may not withdraw its bid or change the interest rates bid or initial reoffering prices as a result of any changes made to the principal amounts within these limits.

#### **Book-Entry Only**

The Bonds will be issued by means of a book-entry system with no physical distribution of Bonds made to the public. One Bond certificate for each maturity of each series will be issued to The Depository Trust Company, New York, New York ("DTC"), and immobilized in its custody. A book-entry system will be employed, evidencing ownership of the Bonds in principal amounts of \$5,000 or integral multiples thereof, with transfers of ownership effected on the records of DTC and its participants pursuant to rules and procedures established by DTC and its participants. The successful bidder of each series, as a condition to delivery of the Bonds, shall be required to deposit the Bond certificates with DTC, registered in the name of Cede & Co.

Interest on the Bonds will be payable semiannually on June 1 and December 1, beginning December 1, 2016. Principal of the Bonds will be paid annually on June 1, as set forth in the foregoing maturity schedules subject to adjustment as described above under "Adjustment of Maturity Schedule," to DTC or its nominee as registered owner of the Bonds. Transfer of principal and interest payments to participants of DTC will be the responsibility of DTC; transfer of principal and interest payments to beneficial owners by participants of DTC will be the responsibility of such participants and other nominees of beneficial owners. The record date for principal and interest payments will be the fifteenth day of the month next preceding the date on which interest is to be paid. The State will not be responsible or liable for maintaining, supervising or reviewing the records maintained by DTC, its participants or persons acting through such participants.

In the event that (a) DTC determines not to continue to act as securities depository for the Bonds or (b) the Treasurer determines that continuation of the book-entry system of evidence and transfer of ownership of the Bonds would adversely affect the interests of the beneficial owners of the Bonds, the State will discontinue the book-entry system with DTC. If the State fails to identify another qualified securities depository to replace DTC, the State will authenticate and deliver replacement Bonds in the form of fully registered certificates.

It is anticipated that CUSIP identification numbers will be printed on the Bonds, but neither the failure to print such numbers on any Bond nor any error with respect thereto shall constitute cause for failure or refusal by the purchaser thereof to accept delivery of and pay for the Bonds in accordance with the terms of its bid. No CUSIP identification numbers shall be deemed to be part of any Bond or a part of the contract evidenced thereby and no liability shall hereafter attach to the State or any of its officers or agents because of or on account of such numbers. The State shall pay all expenses in connection with the initial assignment and printing of CUSIP numbers. The underwriter for each series will be responsible for applying for and obtaining CUSIP identification numbers for the Bonds.

#### **Bid Specifications**

Bidders may bid on the Series A Bonds only, the Series B Bonds only or both series. Bidders should state the rate or rates of interest that the Series A Bonds and the Series B Bonds are to bear, in multiples of 1/8 or 1/20 of one percent, but shall not state (a) more than one interest rate for any Bonds of a series having a like maturity or (b) any interest rate greater than 5%. No bids for other than all of the Series A Bonds or the Series B Bonds will be accepted. No bid for less than 100% of the principal amount of the Series A Bonds or the Series B Bonds will be accepted (subject to adjustments as provided above.) Each bid for the Series A Bonds must be for the entire issue at a price not less than 100% plus a premium of at least \$100,000. Each bid for the Series B Bonds must be for the entire issue at a price not less than 100% plus a premium of at least \$10 million. All bids must be unconditional and submitted electronically via Parity® in accordance with this Notice of Sale.

#### **Receipt of Bids**

Sealed bids for the Series A Bonds and the Series B Bonds will be received electronically via Parity until 10:30 a.m., Eastern Daylight Savings Time, on Tuesday June 7, 2016 (or on such later date as may be established by the State and communicated through Thomson Municipal Market Monitor not less than twenty-four (24) hours prior to the time the bids are to be received). To the extent any instructions or directions set forth on Parity conflict with this Notice of Sale, the terms of this Notice of Sale shall control. For further information about Parity, potential bidders may contact I-Deal LLC at 1359 Broadway, 2nd Floor, New York, NY 10018, or telephone (212) 849-5021. The use of Parity shall be at the bidder's risk and expense, and the State shall have no liability with respect thereto. Only bids submitted through Parity will be considered. No telephone, facsimile, mail, courier delivery or personal delivery bids will be accepted. To participate, bidders must be a contracted customer of the BiDCOMP Competitive Bidding System (the "System"). If the prospective bidder(s) do not have a contract with the System, call (212) 849-5021 to become a customer and to obtain a list of the bidding rules and procedures.

#### **Basis of Award**

The Bonds will be awarded to the bidder(s) offering to purchase the Bonds, as applicable, at the lowest interest cost to the State. Separate awards will be made with respect to the Series A Bonds and the Series B Bonds. Such award shall be determined on a true interest cost (TIC) basis. True interest cost (expressed as an annual interest rate) shall be determined for each bid by doubling the semiannual interest rate, compounded semiannually, necessary to discount the debt service payments from the payment dates to the date of delivery and to the price bid. In the event there is more than one bid specifying the lowest such rate, each series of Bonds will be awarded to the bidder whose bid is selected by the Treasurer by lot from among all such bids. It is requested that each bid be accompanied by a statement of such interest cost, computed at the interest rate or rates stated in the bid in accordance with the above method of computation (computed to six decimal places), but such statement will not be considered as part of the bid.

Bids will be accepted or rejected promptly after receipt on the date of the sale.

The State reserves the right to reject any or all proposals and to reject any proposals not complying with this Notice of Sale. The State also reserves the right, so far as permitted by law, to waive any irregularity or informality with respect to any proposal.

#### **CUSIP Numbers**

It is anticipated that CUSIP identification numbers will be printed on the Bonds. All expenses in relation to the printing of CUSIP numbers on the Bonds shall be paid for by the State. However, the CUSIP Service Bureau charge for the assignment of such numbers shall be the responsibility of and be paid by the successful bidder.

#### **Expenses**

The State will pay: (i) the cost of the preparation of the Bonds; (ii) the fees and expenses of Bond Counsel; (iii) the fees of the rating agencies relating to the Bonds, and (iv) the cost of preparation and printing of the Official Statement.

#### **Undertakings of the Successful Bidder(s)**

The successful bidder(s) shall make a bona fide public offering of the Bonds. The successful bidder(s) must, by facsimile transmission or delivery received by the Deputy Treasurer within 24 hours after notification of the award, furnish the following information to Bond Counsel to complete the Official Statement in final form, as described below:

- A. Selling compensation (aggregate total anticipated compensation to the underwriters expressed in dollars, based on the expectation that all Bonds are sold at the prices or yields at which the successful bidder(s) advised the Treasurer that the Bonds were initially offered to the public).
- B. The identity of the underwriters if the successful bidder(s) is part of a group or syndicate.
- C. Any other material information the Treasurer determines is necessary to complete the Official Statement in final form.

On or prior to the date of delivery of the Series B Bonds, the successful bidder for the Series B Bonds shall furnish to the State a certificate acceptable to Bond Counsel to the State generally to the effect that (i) as of June 7, 2016 (the "Sale Date"), the successful bidder had offered or reasonably expected to offer all of the Series B Bonds to the general public (excluding bond houses, brokers, or similar persons acting in the capacity of underwriters or wholesalers) in a bona fide public offering at the prices set forth in such certificate, plus accrued interest, if any, (ii) such prices represent fair market prices of the Series B Bonds as of the Sale Date, and (iii) as of the date of such certificate, all of the Series B Bonds have been offered to the general public in a bona fide offering at the prices set forth in such certificate, and at least 10% of each maturity of the Series B Bonds actually has been sold to the general public at such prices. To the extent the certifications described in the preceding sentence are not factually accurate with respect to the reoffering of the Series B Bonds, Bond Counsel should be consulted by the bidder as to alternative certifications that will be suitable to establish the "issue price" of the Series B Bonds for federal tax law purposes. If a municipal bond insurance policy or similar credit enhancement is obtained with respect to the Series B Bonds by the successful bidder, such bidder will also be required to certify as to the net present value savings on the Series B Bonds resulting from payment of insurance premiums or other credit enhancement fees.

#### **Delivery of the Bonds**

The Bonds will be delivered on or about June 22, 2016 in New York, New York at DTC against payment of the purchase price therefor in Federal Funds.

#### **Documents to be Delivered at Closing**

It shall be a condition to the obligation of the successful bidder(s) to accept delivery of and pay for the Bonds that contemporaneously with or before accepting the Bonds and paying therefor, the successful bidder(s) shall be furnished, without cost, with (a) the approving opinions of the firm of Locke Lord LLP, Boston, Massachusetts, Bond Counsel to the State, as to the validity and tax status of the Bonds, substantially in the forms provided in Appendix G to the Final Official Statement, referred to below; (b) a certificate of the Treasurer to the effect that, to the best of her knowledge, the Final Official Statement referred to below does not contain any untrue statement of a material fact or omit to state a material fact necessary to make the statements made therein, in light of the circumstances under which they were made, not misleading; and (c) an opinion of the Department of the Attorney General of the State, dated as of the date of delivery of the Bonds, to the effect that there is no litigation of any nature pending or threatened to restrain or enjoin the issuance or delivery of the Bonds or in any way contesting or affecting the validity of the Bonds or any of the proceedings taken with respect to the issuance and sale thereof or the levy or collection of any taxes to pay principal of or interest on the Bonds. In addition, such opinion will state that, based on consultations with certain officers of the State, there is no litigation of any nature now pending or threatened by or against the State wherein an adverse judgment or ruling could have a material adverse effect on the financial condition of the State or adversely affect the power of the State to levy, collect or enforce the collection of taxes or other revenues for the payment of its Bonds which has not been disclosed in the Final Official Statement referred to below.

In connection with the issuance of the Bonds, the State will undertake in the Bonds to provide annual financial information and notices of certain events pursuant to Municipal Securities Disclosure Rule, 17 CFR §240.15c2-12 (the "Rule"), promulgated by the Securities and Exchange Commission.

#### **Official Statement**

The Preliminary Official Statement dated May 31, 2016 and the information contained therein have been deemed final by the State as of its date within the meaning of Rule 15c2-12 of the Securities and Exchange Commission ("Rule 15c2-12") with permitted omissions, but is subject to change without notice and to completion or amendment in the Official Statement in final form (the "Final Official Statement").

The State, at its expense, will make available to the successful bidder(s) up to 75 copies of the Final Official Statement, for delivery to each potential investor requesting a copy of the Final Official Statement and to each person to whom the bidder(s) and members of its bidding group initially sell the Bonds, within seven business days of the award of the Bonds, provided that the successful bidder(s) cooperate in providing the information required to complete the Final Official Statement.

The successful bidder(s) shall comply with the requirements of Rule 15c2-12 and the rules of the Municipal Securities Rulemaking Board, including an obligation, if any, to update the Final Official Statement.

#### **Continuing Disclosure**

In order to assist bidders in complying with Rule 15c2-12(b)(5) promulgated by the Securities and Exchange Commission, the State will undertake to provide annual financial information and notices of certain significant events. A description of this undertaking is set forth in the Preliminary Official Statement.

#### Right to Change the Notice of Sale and to Postpone Offering

The State reserves the right to make changes to this Notice of Sale and also reserves the right to postpone, from time to time, the date and time established for the receipt of bids. ANY SUCH POSTPONEMENT WILL BE ANNOUNCED NOT LATER THAN 1:00 P.M. (E.D.T.) ON THE LAST BUSINESS DAY PRIOR TO ANY ANNOUNCED DATE FOR RECEIPT OF BIDS. If any date and time fixed for the receipt of bids and the sale of the Bonds is postponed, an alternative sale date and time will be announced at least 48 hours prior to such alternative sale date. On any such alternative sale date and time, any bidder may submit a bid for the purchase of the Bonds in conformity in all respects with the provisions of this Notice of Sale, except for the date and time of sale and except for any changes announced at the time the sale date and time are announced.

#### **Good Faith Deposit**

The State is not requiring the submission of a good faith deposit prior to the date of award of the Bonds to the successful bidder. Rather, the successful bidder, as determined by the State in accordance with this Notice of Sale, must submit a good faith deposit in the amount of \$380,065 for a bid on the Series A Bonds, and in the amount of \$646,600 for a bid on the Series B Bonds. The good faith deposit will secure the State from any loss resulting from the failure of the successful bidder to comply with the terms of its bid. The successful bidder shall transfer the good faith deposit by wire transfer directly to the State upon notification, but in any case, no later than 3:00 p.m., Eastern Daylight Savings Time, on the date of award of the Bonds. The good faith deposit will be held by the State and applied toward a portion of the total purchase price of the Bonds. No interest on the good faith deposit will accrue to the successful bidder. Wire instructions will be provided to the successful bidder upon notification of the Preliminary Award.

#### **Additional Information**

For further information relating to the Bonds, reference is made to the Preliminary Official Statement dated May 31, 2016 prepared for and authorized by the Treasurer. The Preliminary Official Statement may be obtained by accessing the following website: <a href="http://www.imagemaster.com/">http://www.imagemaster.com/</a>. For further information, please contact Kristi Carlow, Deputy State Treasurer, 39 State House Station, Augusta, Maine 04333 (telephone: 207-624-7477; facsimile 207-287-2367).

THE STATE OF MAINE

By Terry Hayes Treasurer of State

Date: May 31, 2016

#### Attachment A

#### **INSTRUCTIONS TO SUBMIT A BID VIA Parity**

- You must be a contracted customer of Parity's Competitive Bidding System. If you do not have a contract with Parity, call (212) 849-5021 to become a customer.
- In Parity select the State of Maine sale among the list of current sales.
- Go to the bid form page. Keep notice of the time clock and be sure to read all bid specifications on bottom
- Once you have created and saved a bid in Parity, click the final bid button in Parity to submit the bid to Parity.
- Upon clicking the Final Bid button, the bidder will see a message box in Parity that states: "Do you want to submit this bid to Parity? By submitting the bid electronically via PARITY, you represent and warrant that this bid for the purchase of the Bonds is submitted by the representative who is duly authorized to bind the bidder to a legal, valid, enforceable contract for the purchase of the Bonds. The Official Notice of Sale is incorporated herein by this reference."
- If during bid calculation Parity warns you that your current bid violates the bid parameters, please change your bid to meet bid specifications. The Parity system will submit bids, which violate the bid parameters, but the State does not intend to consider any bids that do not meet its parameters.
- You may choose to proceed with submission of the bid or choose to cancel the submission.
- Contact Parity at (212) 849-5021 or with questions or problems.

