

HEALTH QUARTERLY STATEMENT

AS OF SEPTEMBER 30, 2021 OF THE CONDITION AND AFFAIRS OF THE

Empire HealthChoice HMO, Inc.

NA			code _95433_ Employer's ID	Number <u>13-3874803</u>
Organized under the Laws of	(Current) (Pr New Yo	ior) ork	, State of Domicile or Port of En	tryNY
Country of Domicile		United States		
Licensed as business type:		Health Maintenar	nce Organization	
Is HMO Federally Qualified?	Yes[] No[X]			
Incorporated/Organized	03/05/1996		Commenced Business	03/19/1996
Statutory Home Office	9 Pine Street, 14th	n Floor		New York, NY, US 10005
	(Street and Num			own, State, Country and Zip Code)
Main Administrative Office		9 Pine Street (Street and		
2	New York, NY, US 10005			212-563-5570
(City or	Town, State, Country and Zip Co	de)	(Are	a Code) (Telephone Number)
Mail Address	9 Pine Street, 14th Floo			New York, NY, US 10005
	(Street and Number or P.O	. Box)	(City or T	own, State, Country and Zip Code)
Primary Location of Books and	Records		ia Avenue	
	Indianapolis, IN, US 46204	(Street and		866-583-6182
(City or	Town, State, Country and Zip Co	de)	(Are	a Code) (Telephone Number)
Internet Website Address		www.empir	eblue.com	
Statutory Statement Contact	Leigh	Barrett		317-488-6816
·	,	lame)	a di sa	(Area Code) (Telephone Number)
-	leigh.barrett@anthem.com (E-mail Address)		-	317-488-6200 (FAX Number)
President, Chairperson and Chief Executive Officer _ Secretary _	Alan James M Jay Harry Wa		Assistant Secretary	Eric (Rick) Kenneth Noble Patrick James O'Keeffe
Vincent Edward Sche	er, Assistant Treasurer			
	es Murray	DIRECTORS O Lois Susar	n Freedman	Patrick James O'Keeffe
Smith, Rau	Guillermo #			
State of	Indiana	— SS:		
County of	Johnson	<u> </u>		
all of the herein described as statement, together with relate condition and affairs of the sai in accordance with the NAIC / rules or regulations require of respectively. Furthermore, the	sets were the absolute property of d exhibits, schedules and explan- d reporting entity as of the reporti Annual Statement Instructions an differences in reporting not relate scope of this attestation by the	of the said reporting entity ations therein contained, a ng period stated above, ar d Accounting Practices an ted to accounting practice described officers also inc	r, free and clear from any liens of nnexed or referred to, is a full and id of its income and deductions the d Procedures manual except to as and procedures, according to cludes the related corresponding	ting entity, and that on the reporting period stated above, r claims thereon, except as herein stated, and that this d true statement of all the assets and liabilities and of the herefrom for the period ended, and have been completed the extent that: (1) state law may differ; or, (2) that state to the best of their information, knowledge and belief, electronic filing with the NAIC, when required, that is an e requested by various regulators in lieu of or in addition DocuSigned by:
Alan James M	urray	Jay Harry	Wagner	Eric (Rick) Kenneth Noble
President	t	Secr	etary	Treasurer
Subscribed and sworn to before 2nd day of Adwaf Afwithy Rite F. Gentry Executive Assistant 1/17/2029 Rite F. Gentry	e me this November 2021		 a. Is this an original filing? b. If no, 1. State the amendment num 2. Date filed 3. Number of pages attached 	ber
Notary Public SEAL				

Johnson County, State of Indiana My Commission Expires January 17, 2029 Commission No: NP0641321

	ASSETS									
			Current Statement Date	4						
		1 Accesta	2 Nonodmitted Accests	3 Net Admitted Assets	December 31 Prior Year Net					
4	Danda	Assets 	Nonadmitted Assets	(Cols. 1 - 2) 	Admitted Assets					
1.					11,004,040 يا ال					
2.										
				0	0					
				0	0					
3.	Mortgage loans on real estate:									
	3.1 First liens			0	0					
	3.2 Other than first liens			0	0					
4.	Real estate:									
	4.1 Properties occupied by the company (less \$									
	encumbrances)			0	0					
	4.2 Properties held for the production of income (less									
	\$ encumbrances)			0	0					
	4.3 Properties held for sale (less \$									
	encumbrances)			0	0					
5	Cash (\$				_					
5.										
	(\$0) and short-term			10 101 701	00,400,700					
	investments (\$									
6.	Contract loans (including \$ premium notes)				0					
7.	Derivatives				0					
8.	Other invested assets				0					
9.	Receivables for securities			0	0					
10.	Securities lending reinvested collateral assets									
11.	Aggregate write-ins for invested assets	0	0	0	0					
12.	Subtotals, cash and invested assets (Lines 1 to 11)									
	Title plants less \$ charged off (for Title insurers									
	only)			0	0					
14.	Investment income due and accrued									
		2,700,009		2,755,009	2,303,071					
15.	Premiums and considerations:	0 505 057	1 700 070	0 700 001	F 000 704					
	15.1 Uncollected premiums and agents' balances in the course of collection	8,525,857	1,786,976	6,738,881	5,923,724					
	15.2 Deferred premiums, agents' balances and installments booked but									
	deferred and not yet due (including \$									
	earned but unbilled premiums)			0	0					
	15.3 Accrued retrospective premiums (\$1,939,652) and									
	contracts subject to redetermination (\$21,660,198)									
16.	Reinsurance:									
	16.1 Amounts recoverable from reinsurers			0	0					
	16.2 Funds held by or deposited with reinsured companies				0					
	16.3 Other amounts receivable under reinsurance contracts				0					
17.	Amounts receivable relating to uninsured plans				187,430					
	Current federal and foreign income tax recoverable and interest thereon									
	Net deferred tax asset				0					
19.	Guaranty funds receivable or on deposit				0					
20.	Electronic data processing equipment and software			0	0					
21.	Furniture and equipment, including health care delivery assets									
	(\$				0					
22.	Net adjustment in assets and liabilities due to foreign exchange rates				0					
23.	Receivables from parent, subsidiaries and affiliates				0					
24.	Health care (\$5,603,116) and other amounts receivable				6,790,234					
25.	Aggregate write-ins for other than invested assets		1,056,951							
26.	Total assets excluding Separate Accounts, Segregated Accounts and									
	Protected Cell Accounts (Lines 12 to 25)									
27.	From Separate Accounts, Segregated Accounts and Protected Cell			0	0					
	Accounts									
28.	Total (Lines 26 and 27)	439,060,649	21,428,817	417,631,832	425,392,401					
	DETAILS OF WRITE-INS									
1101.										
1102.										
1103.										
1198.	Summary of remaining write-ins for Line 11 from overflow page	0	0	0	0					
1199.	Totals (Lines 1101 through 1103 plus 1198)(Line 11 above)	0		0	0					
2501.	Medicare Receivables		-							
2502.	City Income Tax Recoverable									
2503.	Prepaid Expenses				1,248,377					
2598.	Summary of remaining write-ins for Line 25 from overflow page				5,776,359					
2599.	Totals (Lines 2501 through 2503 plus 2598)(Line 25 above)	19,154,259	1,056,951	18,097,308	27,342,305					

ASSETS

LIABILITIES, CAPITAL AND SURPLUS

1			Current Period	-	Prior Year
		1	2	3	4
		Covered	Uncovered	Total	Total
1.	Claims unpaid (less \$ reinsurance ceded)				
2.	Accrued medical incentive pool and bonus amounts				
3.	Unpaid claims adjustment expenses	1,968,466		1,968,466	2,674,150
4.	Aggregate health policy reserves, including the liability of				
	\$0 for medical loss ratio rebate per the Public				
	Health Service Act				
5.	Aggregate life policy reserves			0	0
6.	Property/casualty unearned premium reserve				
7.	Aggregate health claim reserves				
8.	Premiums received in advance				
9.	General expenses due or accrued				
10.1	Current federal and foreign income tax payable and interest thereon				
	(including \$ on realized gains (losses))				0
10.2	Net deferred tax liability				0
11.	Ceded reinsurance premiums payable				
12.	Amounts withheld or retained for the account of others	1,518,061		1,518,061	1, 145, 158
13.	Remittances and items not allocated	3,801,881			3,559,413
14.	Borrowed money (including \$ current) and				
	interest thereon \$ (including				
	\$			0	0
15.	Amounts due to parent, subsidiaries and affiliates				
16.	Derivatives			0	0
17.	Payable for securities				0
18.	Payable for securities lending				
19.	Funds held under reinsurance treaties (with \$				
	authorized reinsurers, \$ unauthorized				
	reinsurers and \$ certified reinsurers)			0	0
20.	Reinsurance in unauthorized and certified (\$				
	companies				0
21.	Net adjustments in assets and liabilities due to foreign exchange rates				0
22.	Liability for amounts held under uninsured plans				0
23.	Aggregate write-ins for other liabilities (including \$2,387,706				
	current)	3,284,517	0	3,284,517	.2,436,845
24.	Total liabilities (Lines 1 to 23)				
25.	Aggregate write-ins for special surplus funds				0
26.	Common capital stock				
27.	Preferred capital stock				
28.	Gross paid in and contributed surplus				
29.	Surplus notes				
30.	Aggregate write-ins for other than special surplus funds				
31.	Unassigned funds (surplus)				
32.	Less treasury stock, at cost:			(00,004,000)	
52.	32.1 shares common (value included in Line 26				
	\$	VVV	XXX		
	32.2 shares preferred (value included in Line 27				
	\$	VVV	~~~		
22	 Total capital and surplus (Lines 25 to 31 minus Line 32) 			130,345,690	
33.				417,631,832	425,392,401
34.	Total liabilities, capital and surplus (Lines 24 and 33)			417,001,002	423,392,401
	DETAILS OF WRITE-INS				0 /0 O/F
2301.	Miscellaneous Medicare Liabilities				
2302.	Escheat Liability				
2303.	Miscellaneous Liability	-			
2398.	Summary of remaining write-ins for Line 23 from overflow page		0		
2399.	Totals (Lines 2301 through 2303 plus 2398)(Line 23 above)	3,284,517	0	3,284,517	2,436,845
2501.					
2502.					
2503.		XXX	XXX		
2598.	Summary of remaining write-ins for Line 25 from overflow page			0	0
2599.	Totals (Lines 2501 through 2503 plus 2598)(Line 25 above)	XXX	XXX	0	0
3001.	Required Reserves				
3002.	· · ·				
3003.					
3098.	Summary of remaining write-ins for Line 30 from overflow page				.0
	, <u> </u>			118,700,549	118,700,549

STATEMENT OF REVENUE AND EXPENSES

		Current Year To Date		Prior Year To Date	Prior Year Ended December 31
	-	1 Uncovered	2 Total	3 Total	4 Total
1.	Member Months	XXX			
2.	Net premium income (including \$ non-health		,		
	premium income)	XXX	576,852,155	713,991,642	949,604,393
3.	Change in unearned premium reserves and reserve for rate credits				
4.	Fee-for-service (net of \$ medical expenses)				
5.	Risk revenue				
6.	Aggregate write-ins for other health care related revenues				0
7.	Aggregate write-ins for other non-health revenues			0	
8.	Total revenues (Lines 2 to 7)				
0.	Hospital and Medical:				
9.	Hospital/medical benefits		408 619 677		
10.	Other professional services				
10.	Outside referrals				
	Emergency room and out-of-area				
12.					
13.	Prescription drugs				61,632,989
14.	Aggregate write-ins for other hospital and medical				
15.	Incentive pool, withhold adjustments and bonus amounts				
16.	Subtotal (Lines 9 to 15)	0			
	Less:				
17.	Net reinsurance recoveries				
18.	Total hospital and medical (Lines 16 minus 17)	0			
19.	Non-health claims (net)				
20.	Claims adjustment expenses, including \$24,057,759 cost				
	containment expenses				
21.	General administrative expenses				
22.	Increase in reserves for life and accident and health contracts				
	(including \$ increase in reserves for life only)				
23.	Total underwriting deductions (Lines 18 through 22)				
24.	Net underwriting gain or (loss) (Lines 8 minus 23)				
25.	Net investment income earned				
26.	Net realized capital gains (losses) less capital gains tax of		,,	, , .	, ,
_0.	\$		522 207	2,011,991	2 479 770
27	Net investment gains (losses) (Lines 25 plus 26)				
28.	Net gain or (loss) from agents' or premium balances charged off [(amount				
20.	recovered \$				
	(amount charged off \$		(350,226)	(175, 386)	(210 585)
29.	Aggregate write-ins for other income or expenses				(188,464)
					(100,404)
30.	Net income or (loss) after capital gains tax and before all other federal income taxes (Lines 24 plus 27 plus 28 plus 29)	XXX			
31.	Federal and foreign income taxes incurred				(2,379,942)
32.	Net income (loss) (Lines 30 minus 31)	XXX	(41,581,447)	43,309,979	10, 156, 172
02.	DETAILS OF WRITE-INS	,,,,,,,,,,,,,,,,,,,,,,,,,,,,,,,,,,,,,,,	(,,	,,	,,
0601.		N/N/			
0602.					
0603.		XXX			
0698.	Summary of remaining write-ins for Line 6 from overflow page	XXX	0	0	0
0699.	Totals (Lines 0601 through 0603 plus 0698)(Line 6 above)	XXX	0	0	0
0701.					
0702.					
0703.		XXX			
0798.	Summary of remaining write-ins for Line 7 from overflow page			-	0
0799.		XXX	0	0	0
1401.	Pool Recoveries - Stop Loss				(301,376)
1402.					
1403					
1498.	Summary of remaining write-ins for Line 14 from overflow page	0	0	0	0
1499.	Totals (Lines 1401 through 1403 plus 1498)(Line 14 above)	0	0	(147,517)	(301,376)
2901.	Miscellaneous (expense) income			(215,501)	(188,464)
2902.	· · · · · · · · · · · · · · · · · · ·				
2002.					
				I	
2902. 2903 2998.	Summary of remaining write-ins for Line 29 from overflow page		0	n	n

STATEMENT OF REVENUE AND EXPENSES (Continued)

		Somme	
	Current Year to Date	2 Prior Year to Date	3 Prior Year Ended December 31
CAPITAL AND SURPLUS ACCOUNT			
33. Capital and surplus prior reporting year			
34. Net income or (loss) from Line 32			
35. Change in valuation basis of aggregate policy and claim reserves			
			(175,723)
37. Change in net unrealized foreign exchange capital gain or (loss)			
38. Change in net deferred income tax			(46.712)
39. Change in nonadmitted assets			
40 Change in unauthorized and certified reinsurance			
41. Change in treasury stock			
42. Change in surplus notes			
 Cumulative effect of changes in accounting principles. 			
44. Capital Changes:			
44.1 Paid in			0
44.2 Transferred from surplus (Stock Dividend)			
44.3 Transferred to surplus			
45. Surplus adjustments:			
45.1 Paid in	0	0	0
45.1 Faituin			0
45.3 Transferred from capital			
		0	0
 48. Net change in capital & surplus (Lines 34 to 47) 49. Capital and surplus end of reporting period (Line 33 plus 48) 	130,345,690	200,482,627	180,201,741
	130,343,030	200,402,027	100,201,741
DETAILS OF WRITE-INS			
4701.			
4702.			
4703.		_	
4798. Summary of remaining write-ins for Line 47 from overflow page		0	0
4799. Totals (Lines 4701 through 4703 plus 4798)(Line 47 above)	0	0	0

CASH FLOW

		1 Current Year To Date	2 Prior Year To Date	3 Prior Year Ended December 31
	Cash from Operations			
1.	Premiums collected net of reinsurance			
2.	Net investment income			
3.	Miscellaneous income	0	0	
4.	Total (Lines 1 to 3)	581,783,514	730,869,516	965,432,5
5.	Benefit and loss related payments			
6.	Net transfers to Separate Accounts, Segregated Accounts and Protected Cell Accounts			
7.	Commissions, expenses paid and aggregate write-ins for deductions			
8.	Dividends paid to policyholders			
9.	Federal and foreign income taxes paid (recovered) net of \$ 194,444 tax on capital			
	gains (losses)	(9,227,885)	7,505,334	3,756,1
10.	Total (Lines 5 through 9)	656,707,130	713,310,668	944,774,*
11.	Net cash from operations (Line 4 minus Line 10)	(74,923,616)	17,558,848	20,658,3
		(14,020,010)	11,000,010	20,000,0
	Cash from Investments			
2.	Proceeds from investments sold, matured or repaid:			
	12.1 Bonds			
	12.2 Stocks	0	0	
	12.3 Mortgage loans	0	0	
	12.4 Real estate			
	12.5 Other invested assets			
	12.6 Net gains or (losses) on cash, cash equivalents and short-term investments		(19,992)	
	12.7 Miscellaneous proceeds	780,456	1,683,031	
	12.8 Total investment proceeds (Lines 12.1 to 12.7)	.55.965.202		
3.	Cost of investments acquired (long-term only):	, ,	, , , , , , , , , , , , , , , , , , , ,	,,
	13.1 Bonds	64 812 532		93 190 1
	13.2 Stocks			
	13.3 Mortgage loans		_	
	13.4 Real estate	0	0	
			0	
	13.5 Other invested assets			с <i>Е</i> лс (
	13.6 Miscellaneous applications	10,019,491	438,646	6,546,2
	13.7 Total investments acquired (Lines 13.1 to 13.6)	74,832,023	75,751,089	99,737,
4.	Net increase (or decrease) in contract loans and premium notes	0	0	
5.	Net cash from investments (Line 12.8 minus Line 13.7 and Line 14)	(18,866,821)	1,287,243	(4,303,
	Cash from Financing and Miscellaneous Sources			
6.	Cash provided (applied):			
	16.1 Surplus notes, capital notes	0	0	
	16.2 Capital and paid in surplus, less treasury stock	0	0	
	16.3 Borrowed funds	0	0	
	16.4 Net deposits on deposit-type contracts and other insurance liabilities	0	0	
	16.5 Dividends to stockholders	0	0	
	16.6 Other cash provided (applied)	75,488,465	(6,435,286)	3,492,6
17.	Net cash from financing and miscellaneous sources (Line 16.1 through Line 16.4 minus Line 16.5			
	plus Line 16.6)	75,488,465	(6,435,286)	3,492,6
	RECONCILIATION OF CASH, CASH EQUIVALENTS AND SHORT-TERM INVESTMENTS			
8.	Net change in cash, cash equivalents and short-term investments (Line 11, plus Lines 15 and 17)	(18,301,972)		
9.	Cash, cash equivalents and short-term investments:			. ,
	19.1 Beginning of year	28.493.763	8.646.481	
		10,191,791	21,057,286	28,493,7

EXHIBIT OF PREMIUMS, ENROLLMENT AND UTILIZATION

	1	Comprel (Hospital 8	hensive Medical)	4	5	6	7	8	9	10
	Total	2 Individual	3 Group	Medicare Supplement	Vision Only	Dental Only	Federal Employees Health Benefit Plan	Title XVIII Medicare	Title XIX Medicaid	Other
Total Members at end of:	Total	Individual	Group	Supplement	Only	Only	Plan	Medicare	Medicald	Other
1. Prior Year		0		0	0	0	0		0	
2. First Quarter		0		0	0	0	0		0	
3. Second Quarter		0		0	0	0	0		0	
4. Third Quarter										
5. Current Year	0									
6. Current Year Member Months	540,022		17,577					522,445		
Total Member Ambulatory Encounters for Period:										
7 Physician										
8. Non-Physician	443,975		13,162					430,813		
9. Total	1,222,532	0	29,434	0	0	0	0	1,193,098	0	
10. Hospital Patient Days Incurred	82,023		723					81,300		
11. Number of Inpatient Admissions	10,302		120					10,182		
12. Health Premiums Written (a)										
13. Life Premiums Direct	0									
14. Property/Casualty Premiums Written	0									
15. Health Premiums Earned										
16. Property/Casualty Premiums Earned	0									
17. Amount Paid for Provision of Health Care Services		5,408,770	5,987,402							52
18. Amount Incurred for Provision of Health Care Services	552,848,560	1,100,706	10,714,833					541,034,500		(1,47

7

CLAIMS UNPAID AND INCENTIVE POOL, WITHHOLD AND BONUS (Reported and Unreported)

Aging Analysis of Unpaid Claims							
1	2	3	4	5	6	7	
Account	1 - 30 Days	31 - 60 Days	61 - 90 Days	91 - 120 Days	Over 120 Days	Total	
Claims Unpaid (Reported)							
0299999 Aggregate accounts not individually listed-uncovered						(
0399999 Aggregate accounts not individually listed-covered	23,167,640	1,344,148	181,139	119,070	107,494	24,919,49	
0499999 Subtotals	23, 167, 640	1,344,148	181,139			24,919,49	
0599999 Unreported claims and other claim reserves	,,	.,,	,		,	63,828,16	
0699999 Total amounts withheld						, , , , , , , , , , , , , , , , , ,	
0799999 Total claims unpaid						88,747,656	
0899999 Accrued medical incentive pool and bonus amounts						26,544,042	
						20,044,042	

UNDERWRITING AND INVESTMENT EXHIBIT

ANALYSIS OF CLAIMS UNPAID - PRIOR YEAR - NET OF REINSURANCE

	Claims Paid Liability			5	6	
		Year to Date End of Current Quarter				
	I	2	5	4		Estimated Claim
	On		On			Reserve and
	Claims Incurred Prior	On	Claims Unpaid	On	Claims Incurred in	Claim Liability
	to January 1 of	Claims Incurred	Dec. 31	Claims Incurred	Prior Years	December 31 of
Line of Business	Current Year	During the Year	of Prior Year	During the Year	(Columns 1 + 3)	Prior Year
1. Comprehensive (hospital and medical)						
2. Medicare Supplement					0	0
					0	0
3. Dental Only					0	0
4. Vision Only					0	0
5. Federal Employees Health Benefits Plan					0	0
6. Title XVIII - Medicare	.94,071,627	482.030.666	3,496,267	81,999,759	.97,567,894	
0. The AVIII - Wedicale				01,333,733		
7 Title XIX - Medicaid					0	0
8. Other health						
9. Health subtotal (Lines 1 to 8)	.97,908,743	499,425,094	4,262,394	84.485.262		
	0.700.004	10 010 741			0 700 004	0
10. Healthcare receivables (a)					3,798,664	0
11. Other non-health					0	0
12. Medical incentive pools and bonus amounts		4,219,373		1,862,518		
	. ,	, , , , , , , , , , , , , , , , , , , ,			. ,	, ,
13. Totals (Lines 9-10+11+12)	96,650,567	485,033,726	28,943,918	86,347,780	125,594,485	144,127,431
(a) Evolutions (Lillies 9-10+11+12)	30,000,007	400,000,720	20,340,910	00,047,700	120,004,400	144, 127,431

(a) Excludes \$ loans or advances to providers not yet expensed.

For the purposes of the quarterly interim financial information, it is presumed that the users of the interim financial information have read or have access to the Annual Statement as of December 31, 2020. This presentation addresses only significant events occurring since the last Annual Statement.

1. Summary of Significant Accounting Policies and Going Concern

A. Accounting Practices

The accompanying financial statements of Empire HealthChoice HMO, Inc. (the "Company") have been prepared in conformity with the National Association of Insurance Commissioners' ("NAIC") Annual Statement Instructions and in accordance with accounting practices prescribed or permitted by the New York State Department of Financial Services (the "Department"). The Department has adopted accounting policies found in NAIC SAP as a component of prescribed accounting practices. Additionally, the Department has adopted certain prescribed accounting practices that differ from those found in NAIC SAP, which impact the Company, specifically 1) overdue premiums (in excess of 90 days) from state and local governments or any of its instrumentalities shall be admitted assets; in NAIC SAP, premiums over 90 days due are non-admitted; 2) certain estimated market stabilization reinsurance/pooling recoverables, stop-loss recoverables, and reinsurance recoverables are admitted assets; in NAIC SAP, these recoverables are admitted only upon notification of the refund; and 3) prepaid broker commissions are admitted assets; in NAIC SAP, prepaid broker commissions are nonadmitted assets. The Department has the right to permit other specific practices that deviate from prescribed practices. The Company has employed no permitted practices in preparing the accompanying statutory-basis financial statements.

A reconciliation of the Company's net income and capital and surplus between NAIC SAP and practices prescribed and permitted by the Department is shown below:

		SSAP #	F/S Page	F/S Line #	September 30, 2021	December 31, 2020
Net	Income					
(1)	Empire HealthChoice HMO, Inc. state basis (Page 4, Line 32, Columns 2 & 4)	XXX	XXX	XXX	\$ (41,581,447)	\$ 10,156,172
(2)	State Prescribed Practices that is an increase/(decrease) from NAIC SAP:					
(3)	State Permitted Practices that is an increase/(decrease) from NAIC SAP:					
(4)	NAIC SAP (1-2-3=4)	XXX	XXX	XXX	\$ (41,581,447)	\$ 10,156,172
<u>Sur</u>	<u>plus</u>					
(5)	Empire HealthChoice HMO, Inc. state basis (Page 3, Line 33, Columns 3 & 4)	XXX	XXX	XXX	\$130,345,690	\$ 180,201,741
(6)	State Prescribed Practices that is an increase/(decrease) from NAIC SAP:					
	Pooling/Stop Loss recoverable	6	2	25	194,103	194,103
	Prepaid Brokers' Commissions	29	2	25	1,397,658	1,248,377
	Overdue local government premiums	6	2	15.1	339,682	424,689
(7)	State Permitted Practices that is an increase/(decrease) from NAIC SAP:					
(8)	NAIC SAP (5-6-7=8)	XXX	XXX	XXX	\$128,414,247	\$ 178,334,572

B. Use of Estimates in the Preparation of the Financial Statements

No significant change.

C. Accounting Policies

- (1) No significant change.
- (2) Investment grade bonds not backed by other loans are stated at amortized cost, with amortization calculated based on the modified scientific method, using lower of yield to call or yield to maturity. Non-investment grade bonds are stated at the lower of amortized cost or fair value as determined by various third-party pricing sources.
- (3) (5) No significant change.
- (6) Loan-backed securities are stated at amortized cost. Pre-payment assumptions for loanbacked securities and structured securities were obtained from broker-dealer survey values or internal estimates. These assumptions are consistent with the current interest rate and economic environment. The retrospective adjustment method is used to value all loan-backed securities. Non-investment grade loan-backed securities are stated at the lower of amortized cost or fair value.
- (7) (14) No significant change.

D. Going Concern

Not applicable.

2. Accounting Changes and Corrections of Errors

Not applicable.

3. Business Combinations and Goodwill

Not applicable.

4. Discontinued Operations

Not applicable.

5. Investments

A. - C.

Not applicable.

D. Loan-Backed Securities

- (1) Prepayment assumptions for single-class and multi-class mortgage-backed and assetbacked securities were obtained from broker-dealer survey values or internal estimates. The Company used various third-party pricing sources in determining the market value of its loan-backed securities.
- (2) The Company did not recognize other-than-temporary impairments ("OTTI") on its loan-backed securities during the nine months ended September 30, 2021.
- (3) The Company did not recognize OTTI on its loan-backed securities at September 30, 2021.

- (4) All impaired securities (fair value is less than cost or amortized cost) for which an OTTI has not been recognized in earnings as a realized loss (including securities with a recognized OTTI for non-interest related declines when a non-recognized interest related impairment remains):
 - a. The aggregate amount of unrealized losses:

aggregate amount of amounted losses.			
	1.	Less than 12 Months	\$ (135,055)
	2.	12 Months or Longer	\$
e aggregate related fair value of securities h unrealized losses:			
	1.	Less than 12 Months	\$ 21,718,275
	2.	12 Months or Longer	\$

(5) The Company's bond portfolio is sensitive to interest rate fluctuations, which impact the fair value of individual securities. Unrealized losses on bonds were primarily caused by the effects of the interest rate environment and the widening of credit spreads on certain securities. The Company currently has the ability and intent to hold these securities until their full cost can be recovered. Therefore, the Company does not believe the unrealized losses represent an OTTI at September 30, 2021.

E. Dollar Repurchase Agreements and/or Securities Lending Transactions

(1) Not applicable.

h

The with

- (2) No significant change.
- (3) Collateral Received
 - a. No significant change.
 - b. The fair value of that collateral and of the portion of that collateral that it has sold or repledged
 c. No significant change.

5 20,403,390

- (4) Not applicable.
- (5) No significant change.
- (6) Not applicable.
- (7) Not applicable.

F. Repurchase Agreements Transactions Accounted for as Secured Borrowing

The Company did not enter into repurchase agreement transactions accounted for as secured borrowing at September 30, 2021.

G. Reverse Repurchase Agreements Transactions Accounted for as Secured Borrowing

The Company did not enter into reverse repurchase agreement transactions accounted for as a secured borrowing at September 30, 2021.

H. Repurchase Agreements Transactions Accounted for as a Sale

The Company did not enter into repurchase agreement transactions accounted for as a sale at September 30 2021.

I. Reverse Repurchase Agreements Transactions Accounted for as a Sale

The Company did not enter into reverse repurchase agreement transactions accounted for as a sale at September 30, 2021.

J. Real Estate

No significant change.

K. Investments in Low-Income Housing Tax Credits

No significant change.

L. Restricted Assets

No significant change.

M. Working Capital Finance Investments

Not applicable.

N. Offsetting and Netting of Assets and Liabilities

The Company had no netted assets and liabilities at September 30, 2021.

O. 5GI Securities

The Company has no 5GI Securities as of September 30, 2021.

P. Short Sales

The Company did not have any short sales at September 30, 2021.

Q. Prepayment Penalty and Acceleration Fees

	General Account		
(1) Number of CUSIPs		3	
(2) Aggregate Amount of Investment Income	\$	212,192	

R. Reporting Entity's Share of Cash Pool by Asset Type

The Company did not participate in a cash pool at September 30, 2021.

6. Joint Ventures, Partnerships and Limited Liability Companies

Not applicable.

7. Investment Income

No significant change.

8. Derivative Instruments

Not applicable.

9. Income Taxes

No significant change.

10. Information Concerning Parent, Subsidiaries, Affiliates and Other Related Parties

A. Nature of the Relationship

No significant change.

B. Significant Transactions for the Period

There were no significant transactions at September 30, 2021.

C. Transactions with Related Parties who are not Reported on Schedule Y

No significant change.

D. Amounts Due to or from Related Parties

At September 30, 2021, the Company reported no amounts due from affiliates and \$110,162,603 due to affiliates. The payable balance represents intercompany transactions that will be settled in accordance with the settlement terms of the intercompany agreement.

E. - O.

No significant change.

11. Debt

Not applicable.

12. Retirement Plans, Deferred Compensation, Postemployment Benefits and Compensated Absences and Other Postretirement Benefit Plans

A. Defined Benefit Plan

Not applicable.

- **B.** Not applicable.
- **C.** Not applicable.
- **D.** Not applicable.

E. Defined Contribution Plans

Not applicable.

F. Multiemployer Plans

The Company does not participate in a multiemployer plan.

G. Consolidated/Holding Company Plans

No significant change.

H. Post Employment Benefits and Compensated Absences

Not applicable.

I. Impact of Medicare Modernization Act on Postretirement Benefits (INT 04-17)

Not applicable.

13. Capital and Surplus, Shareholders' Dividend Restrictions and Quasi-Reorganizations

No significant change.

14. Liabilities, Contingencies and Assessments

No significant change.

15. Leases

No significant change.

16. Information About Financial Instruments With Off-Balance Sheet Risk and Financial Instruments With Concentrations of Credit Risk

Not applicable.

17. Sale, Transfer and Servicing of Financial Assets and Extinguishments of Liabilities

A. Transfers of Receivables Reported as Sales

Not applicable.

B. Transfer and Servicing of Financial Assets

- (1) The Company participates in a securities lending program whereby marketable securities in its investment portfolio are transferred to independent brokers or dealers. At September 30, 2021 the fair value of securities loaned was \$19,963,443 and the carrying value of securities loaned was \$19,094,672.
- (2) (7) Not applicable.

C. Wash Sales

- (1) In the course of the Company's asset management, securities may be sold and reacquired within 30 days of the sale date to enhance the yield on the investments.
- (2) At September 30, 2021, there were no wash sales involving securities with an NAIC designation of 3 or below or unrated.

18. Gain or Loss to the Reporting Entity from Uninsured Plans and the Uninsured Portion of Partially Insured Plans

A. Administrative Services Only Plans

Not applicable.

B. Administrative Services Contract Plans

Not applicable.

C. Medicare or Other Similarly Structured Cost-Based Reimbursement Contract

No significant change.

19. Direct Premium Written/Produced by Managing General Agents/Third Party Administrators

Not applicable.

20. Fair Value Measurements

А.

(1) Fair Value Measurement at Reporting Date

Description for each class of asset or liability	(Level	1)	(Level 2)	(L	evel 3)	et Asset Value NAV)	Total
a. Assets at fair value							
Bonds							
U.S. special revenues	\$		\$ 97,221	\$		\$ — \$	97,221
Industrial and misc			\$ 1,213,394			— \$	1,213,394
Total bonds	\$		\$ 1,310,615	\$		\$ — \$	1,310,615
Total assets at fair value/NAV	\$		\$ 1,310,615	\$		\$ — \$	1,310,615

(2) Fair Value Measurement in (Level 3) of the Fair Value Hierarchy

There are no investments in Level 3 as of September 30, 2021.

- (3) The Company's policy is to recognize transfers between Levels, if any, as of the beginning of the reporting period.
- (4) Fair values of bonds are based on quoted market prices, where available. These fair values are obtained primarily from third party pricing services, which generally use Level 1 or Level 2 inputs, for the determination of fair value to facilitate fair value measurements and disclosures. Level 2 securities primarily include United States government securities, corporate securities, securities from states, municipalities and political subdivisions, mortgage-backed securities and certain other asset-backed securities. For securities not actively traded, the pricing services may use quoted market prices of comparable instruments or discounted cash flow analyses, incorporating inputs that are currently observable in the markets for similar securities. Inputs that are often used in the valuation methodologies include, but are not limited to, broker quotes, benchmark yields, credit spreads, default rates and prepayment speeds. The Company has controls in place to review the pricing services' qualifications and procedures used to determine fair values. In addition, the Company periodically reviews the pricing services' pricing methodologies, data sources and pricing inputs to ensure the fair values obtained are reasonable.

Certain bonds, primarily corporate debt securities, are designated Level 3. For these securities, the valuation methodologies may incorporate broker quotes or discounted cash flow analyses using assumptions for inputs such as expected cash flows, benchmark yields, credit spreads, default rates and prepayment speeds that are not observable in the markets.

There have been no significant changes in the valuation techniques during the current period.

B. Fair Value Measurements Under Other Accounting Pronouncements

Not applicable.

C. Financial Instruments

Type of Financial Instrument	Aggregate Fair Value	Admitted Assets	(Level 1)	(Level 2)	(Level 3)	Net Asset Value ("NAV")	Not Practicable (Carrying Value)
Bonds	\$332,879,285	\$319,400,328	\$	\$332,879,285	\$	\$	\$
Securities lending collateral asset	20,403,390	20,402,080		20,403,390	_		_

D. Not Practicable to Estimate Fair Value

There are no financial instruments that were not practicable to estimate at fair value.

E. Investments Measured at Net Asset Value

The Company has no investments measured at net asset value.

21. Other Items

No significant change.

22. Events Subsequent

Subsequent events have been considered through November 10, 2021 for the statutory statement issued on November 11, 2021. There were no events occurring subsequent to September 30, 2021 requiring recognition or disclosure.

23. Reinsurance

No significant change.

24. Retrospectively Rated Contracts & Contracts Subject to Redetermination

A. - D.

No significant change.

E. Risk Sharing Provisions of the Affordable Care Act ("ACA")

(1)	Did Aff	the reporting entity write accident and health insurance premium that is subject to the ordable Care Act risk sharing provisions (YES/NO)?	Yes
(2)	Imp Lia	act of Risk-Sharing Provisions of the Affordable Care Act on Admitted Assets, oilities and Revenue for the Current Year	
	a.	Permanent ACA Risk Adjustment Program Assets	
		Assets	
		1. Premium adjustments receivable due to ACA Risk Adjustment (including high risk pool payments)	\$ 290,004
		Liabilities	
		2. Risk adjustment user fees payable for ACA Risk Adjustment	\$ 9
		3. Premium adjustments payable due to ACA Risk Adjustment (including high risk pool premiums)	\$ —
		Operations (Revenue & Expense)	
		Reported as revenue in premium for accident and health contracts (written/ 4. collected) due to ACA Risk Adjustment	\$ 259,952
		5. Reported in expenses as ACA risk adjustment user fees (incurred/paid)	\$ (17)
	b.	Transitional ACA Reinsurance Program	
		Assets	
		1. Amounts recoverable for claims paid due to ACA Reinsurance	\$
		Amounts recoverable for claims unpaid due to ACA Reinsurance (contra 2. liability)	\$
		Amounts receivable relating to uninsured plans for contributions for ACA 3. Reinsurance	\$
		Liabilities	
		Liabilities for contributions payable due to ACA Reinsurance - not reported as 4. ceded premium	\$ —
		5. Ceded reinsurance premiums payable due to ACA Reinsurance	\$
		Liability for amounts held under uninsured plans contributions for ACA 6. Reinsurance	\$ —
		Operations (Revenue & Expense)	
		7. Ceded reinsurance premiums due to ACA Reinsurance	\$
		Reinsurance recoveries (income statement) due to ACA Reinsurance payments or 8. expected payments	\$
		9. ACA Reinsurance contributions - not reported as ceded premium	\$
	c.	Temporary ACA Risk Corridors Program	
		Assets	
		1. Accrued retrospective premium due to ACA Risk Corridors	\$
		Liabilities	
		Reserve for rate credits or policy experience rating refunds due to ACA Risk 2. Corridors	\$ —
		Operations (Revenue & Expense)	
		3. Effect of ACA Risk Corridors on net premium income (paid/received)	\$
		4. Effect of ACA Risk Corridors on change in reserves for rate credits	\$
	L	ine items where the amount is zero is due to no balance and/or no activity as of the	

reporting date.

(3) Roll-forward of prior year ACA risk-sharing provisions for the following asset (gross of any nonadmission) and liability balances, along with the reasons for adjustments to prior year balance.

			Ye	crued Durin ar on Busin	ess W	ritten	Curi	Received or Paid as of the Current Year on Business Written Before December			Dif	fferences			Adj	ustments			Unsettled Balances as of the Reporting Date			
				fore Decem or Year	ber 31	of the		f the Prior			Ac Pay	or Year crued Less yments ol 1 - 3)	Ac Pay	or Year crued Less /ments ol 2 - 4)		Prior Year ances	To Prior Year Balances		Bala Prio	nulative ince from r Years 1 - 3 + 7)	Cumulative Balance from Prior Years (Col 2 - 4 + 8)	
			1		2		3		4		5		6		7		8		9		10	
			Re	ceivable	(Pa	yable)	Reco	eivable	(Pa	iyable)	Ree	ceivable	(Pa	yable)	Rec	eivable	(Payable)	Ref	Reco	eivable	(Payable)	
a.	Pern Prog	nanent ACA Risk Adjustment gram																				
	1.	Premium adjustments receivable (including high risk pool payments)	\$	1,357,284	\$	_	\$	391,552	\$	_	\$	965,732	\$	_	\$	(680,839)	s —	А	\$	284,893	s —	
	2.	Premium adjustments (payable) (including high risk pool premiums)	\$	_	\$	848,309	\$	_	\$	549,857	\$	_	\$	298,452	\$	_	\$ (298,452)	в	\$	_	s —	
	3.	Subtotal ACA Permanent Risk Adjustment Program	\$	1,357,284	\$	848,309	\$	391,552	\$	549,857	\$	965,732	\$	298,452	\$	(680,839)	\$ (298,452)		\$	284,893	s —	
b.	Tran Prog	sitional ACA Reinsurance ram																				
	1.	Amounts recoverable for claims paid	\$	_	\$	_	\$	_	\$	_	\$	_	\$	_	\$	_	s —	с	\$	_	s —	
	2.	Amounts recoverable for claims unpaid (contra liability)	\$	_	\$	_	\$	_	\$	_	\$	_	\$	_	\$	_	s —	D	\$	_	s —	
	3.	Amounts receivable relating to uninsured plans	\$	_	\$	_	\$	_	\$	_	\$	_	\$	_	\$	_	s —	Е	\$	_	s —	
	4.	Liabilities for contributions payable due to ACA Reinsurance - not reported as ceded premium	\$	_	\$	_	\$	_	\$	_	\$	_	\$	_	s	_	s —	F	\$	_	s —	
	5.	Ceded reinsurance premiums payable	\$	_	\$	_	\$	_	\$	_	\$	_	\$	_	\$	_	s —	G	s	_	s —	
	6	Liability for amounts held under uninsured plans	\$	_	\$	_	\$	_	\$	_	\$	_	\$	_	\$	_	s —	Н	\$	_	s —	
	7.	Subtotal ACA Transitional Reinsurance Program	\$	_	\$	_	\$	_	\$	_	\$	_	\$	_	s	_	s _		\$	_	s —	
c.	Tem Prog	porary ACA Risk Corridors ram																				
	1.	Accrued retrospective premium	\$		\$	_	\$	_	\$	_	\$	_	\$	_	s	_	s —	I	\$	_	s —	
	2.	Reserve for rate credits or policy experience rating refunds	\$	_	\$	_	\$	_	\$	_	\$	_	\$	_	\$	_	s —	J	\$	_	s —	
	3.	Subtotal ACA Risk Corridors Program	\$	_	\$	_	\$	_	\$	_	\$	_	\$	_	\$	_	s		\$	_	s —	
d.		l for ACA Risk Sharing isions	\$	1,357,284	\$	848,309	\$	391,552	\$	549,857	\$	965,732	\$	298,452	\$	(680,839)	\$ (298,452)		\$	284,893	\$	

Explanations of adjustments

A Adjustments were made to reflect the ending balance in the Centers for Medicare & Medicaid Services "Summary Report on Permanent Risk Adjustment Transfers for the 2019 Benefit Year."

B Adjustments were made to reflect the ending balance in the Centers for Medicare & Medicaid Services "Summary Report on Permanent Risk Adjustment Transfers for the 2019 Benefit Year."

C Not applicable.

D Not applicable.

E Not applicable.

F Not applicable.

G Not applicable.

H Not applicable.

I Not applicable. J Not applicable.

(4) Roll-Forward of Risk Corridors Asset and Liability Balances by Program Benefit Year.

Risk	Corridors Program Year	Prio	crued E r Year o Written	on Busi	iness	the	eived o Currer usiness	it Yea	ir on		Diffe	ence	s		Adj	ustme	ents		U	Unsettled Balances as of the Reporting Date			
			ecember Prior	31 of		Befo	re Dece	ember	31 of	Ac I Pay	or Year crued Less ments 11 - 3)	A Pa	or Year ccrued Less yments ol 2 - 4)	Š	Prior Zear lances	Ý	Prior ear ances		Bal Pr	imulativ ance fre ior Yea l 1 - 3 +	om rs	Balar Prio	nulative nce from r Years 2 - 4 + 8)
			1	:	2		3		4		5		6		7		8			9			10
		Rece	eivable	(Paya	able)	Rece	ivable	(Pa	yable)	Rec	eivable	(P	ayable)	Rec	eivable	(Pay	/able)	Ref	R	eceivab	le	(Pa	yable)
a.	2014																						
1.	Accrued retrospective premium	\$	_	s	_	\$	_	\$	_	\$	_	\$	_	\$	_	\$	_	А	\$		_	\$	_
2.	Reserve for rate credits for policy experience rating refunds	S		s	_	\$	_	\$	_	\$	_	\$	_	\$	_	\$	_	В	\$		_	\$	_
b.	2015																						
1.	Accrued retrospective premium	\$		\$	_	\$	_	\$	_	\$	_	\$	_	\$	_	\$	_	С	\$		_	\$	_
2.	Reserve for rate credits for policy experience rating refunds	\$	_	\$	_	\$	_	\$	_	\$	_	\$	_	\$	_	\$	_	D	\$		_	\$	_
c.	2016																						
1.	Accrued retrospective premium	s	_	s	_	\$	_	\$	_	\$	_	\$	_	\$	_	\$	_	Е	\$		_	\$	_
2.	Reserve for rate credits for policy experience rating refunds	\$	_	s		\$	_	\$	_	\$	_	\$	_	\$	_	\$	_	F	\$		_	\$	_
d.	Total for Risk Corridors	\$	_	\$	_	\$	_	\$	_	\$	_	\$	_	\$	—	\$	_		\$		_	\$	_
Expla	nations of adjustments																						
А	Not applicable.																						
В	Not applicable.																						
С	Not applicable.																						
D	Not applicable.																						
E	Not applicable.																						
F	Not applicable.																						

24E(4)d (Columns 1 through 10) should equal 24E(3)c3 (Column 1 through 10 respectively)

(5) ACA Risk Corridors Receivable as of Reporting Date.

	Risk Corridors Program Year	be F	l ated Amount to Filed or Final unt Filed with CMS	2 Non-Accrued Amounts for pairment or Other Reasons	1	3 Amounts received from CMS	4 Asset Balance (Gross of Non-admissions) (1 - 2 - 3)	5 Non-admitted Amount	6 Net Admitted Asset (4 - 5)
a.	2014	\$	_	\$ —	\$	—	\$ _	s —	s —
b.	2015	\$	_	\$ —	\$	—	\$ _	\$	s —
c.	2016	\$	8,305,585	\$ 41,465	\$	8,264,120	\$ _	\$	\$
d.	Total (a + b + c)	\$	8,305,585	\$ 41,465	\$	8,264,120	\$ _	\$	\$

24E(5)d (Columns 4) should equal 24E(3)c1 (Column 9) 24E(5)d (Columns 6) should equal 24E(2)c1

25. Change in Incurred Claims and Claim Adjustment Expenses

- **A.** The estimated cost of claims and claim adjustment expense attributable to insured events of prior years decreased by \$15,487,053 during 2021. This is approximately 10.5% of unpaid claims and claim adjustment expenses of \$146,801,582 as of December 31, 2020. The redundancy reflects the decreases in estimated claims and claims adjustment expenses as a result of claims payment during the year, and as additional information is received regarding claims incurred prior to 2021. Recent claim development trends are also taken into account in evaluating the overall adequacy of unpaid claims and unpaid claim adjustment expense.
- **B.** There were no significant changes in methodologies and assumptions used in calculating the liability for unpaid losses and loss adjustment expenses.

26. Intercompany Pooling Arrangements

Not applicable.

27. Structured Settlements

Not applicable.

28. Health Care Receivables

No significant change.

29. Participating Policies

Not applicable.

30. Premium Deficiency Reserves

- 1. Liability carried for premium deficiency reserves
- 2. Date of the most recent evaluation of this liability
- 3. Was anticipated investment income utilized in the calculation?

31. Anticipated Salvage and Subrogation

No significant change.

\$	25,6	75,664
	September 3	0, 2021
Yes	No	Χ

GENERAL INTERROGATORIES

PART 1 - COMMON INTERROGATORIES

GENERAL

1.1	Did the reporting entity experience any material transactions requiring the filing of Disclosure of Material Domicile, as required by the Model Act?		
1.2	If yes, has the report been filed with the domiciliary state?		Yes [] No []
2.1	Has any change been made during the year of this statement in the charter, by-laws, articles of incorpora reporting entity?		
2.2	If yes, date of change:		······
3.1	Is the reporting entity a member of an Insurance Holding Company System consisting of two or more affi is an insurer? If yes, complete Schedule Y, Parts 1 and 1A.		
3.2	Have there been any substantial changes in the organizational chart since the prior quarter end?		Yes [] No [X]
3.3	If the response to 3.2 is yes, provide a brief description of those changes. N/A		
3.4	Is the reporting entity publicly traded or a member of a publicly traded group?		Yes [X] No []
3.5	If the response to 3.4 is yes, provide the CIK (Central Index Key) code issued by the SEC for the entity/g	roup.	
4.1	Has the reporting entity been a party to a merger or consolidation during the period covered by this state If yes, complete and file the merger history data file with the NAIC.	ment?	Yes [] No [X]
4.2	If yes, provide the name of the entity, NAIC Company Code, and state of domicile (use two letter state al ceased to exist as a result of the merger or consolidation.	has	
	1 2 Name of Entity NAIC Company C	3 Sode State of Domicile	
5.	If the reporting entity is subject to a management agreement, including third-party administrator(s), mana in-fact, or similar agreement, have there been any significant changes regarding the terms of the agreem If yes, attach an explanation.	aging general agent(s), attorne nent or principals involved?	ey- Yes [] No [X] N/A []
6.1	State as of what date the latest financial examination of the reporting entity was made or is being made.		
6.2	State the as of date that the latest financial examination report became available from either the state of date should be the date of the examined balance sheet and not the date the report was completed or rel		
6.3	State as of what date the latest financial examination report became available to other states or the publ the reporting entity. This is the release date or completion date of the examination report and not the dat date).	e of the examination (balance	sheet
6.4	By what department or departments?		
6.5	New York State Department of Financial Services Have all financial statement adjustments within the latest financial examination report been accounted for		Yes [] No [] N/A [X]
6.6	statement filed with Departments?		
			Yes [X] No [] N/A []
7.1		gistration, if applicable) susp	ended or
7.1 7.2	Have all of the recommendations within the latest financial examination report been complied with?	gistration, if applicable) susp	ended or
	Have all of the recommendations within the latest financial examination report been complied with? Has this reporting entity had any Certificates of Authority, licenses or registrations (including corporate re revoked by any governmental entity during the reporting period?	gistration, if applicable) suspe	ended or Yes [] No [X]
7.2	Have all of the recommendations within the latest financial examination report been complied with? Has this reporting entity had any Certificates of Authority, licenses or registrations (including corporate re revoked by any governmental entity during the reporting period?	gistration, if applicable) suspe	ended or Yes [] No [X]

8.4 If response to 8.3 is yes, please provide below the names and location (city and state of the main office) of any affiliates regulated by a federal regulatory services agency [i.e. the Federal Reserve Board (FRB), the Office of the Comptroller of the Currency (OCC), the Federal Deposit Insurance Corporation (FDIC) and the Securities Exchange Commission (SEC)] and identify the affiliate's primary federal regulator.

1	2	3	4	5	6
Affiliate Name	Location (City, State)	FRB	OCC	FDIC	SEC

GENERAL INTERROGATORIES

9.1 9.11	 Are the senior officers (principal executive officer, principal financial officer, principal accounting officer or controller, or persons performing similar functions) of the reporting entity subject to a code of ethics, which includes the following standards? (a) Honest and ethical conduct, including the ethical handling of actual or apparent conflicts of interest between personal and professional relationships; (b) Full, fair, accurate, timely and understandable disclosure in the periodic reports required to be filed by the reporting entity; (c) Compliance with applicable governmental laws, rules and regulations; (d) The prompt internal reporting of violations to an appropriate person or persons identified in the code; and (e) Accountability for adherence to the code. If the response to 9.1 is No, please explain: 	Yes [X] M	lo []
9.2	Has the code of ethics for senior managers been amended?	Yes [1 1	No [)	X I
9.21	If the response to 9.2 is Yes, provide information related to amendment(s).				
9.3 9.31	Have any provisions of the code of ethics been waived for any of the specified officers? If the response to 9.3 is Yes, provide the nature of any waiver(s).	Yes [] N	No [)	X]
	FINANCIAL				
10.1 10.2	Does the reporting entity report any amounts due from parent, subsidiaries or affiliates on Page 2 of this statement?	Yes [] N	lo [)	X] 0
	INVESTMENT				

Were any of the stocks, bonds, or other assets of the reporting entity loaned, placed under option agreement, or otherwise made available for use by another person? (Exclude securities under securities lending agreements.) 11.1 Yes [] No [X] 11.2 If yes, give full and complete information relating thereto: 12 Amount of real estate and mortgages held in other invested assets in Schedule BA: .0 13. Amount of real estate and mortgages held in short-term investments: \$.0 14.1 Does the reporting entity have any investments in parent, subsidiaries and affiliates? Yes [] No [X] 14.2 If yes, please complete the following: 2 Current Quarter 1 Prior Year-End Book/Adjusted Book/Adjusted Carrying Value Carrying Value 14 21 Bonds \$ 0 0 \$ 14.22 Preferred Stock .\$ 0 \$ 0 14.23 Common Stock .0 .0 \$ \$ 14.24 Short-Term Investments \$..0 .0 \$ 14.25 Mortgage Loans on Real Estate \$ ٥ \$ ٥ 14.26 All Other .. \$ 0 \$ 0 14.27 Total Investment in Parent, Subsidiaries and Affiliates (Subtotal Lines 14.21 to 14.26) .0 .0 \$ \$ 14.28 Total Investment in Parent included in Lines 14.21 to 14.26 above \$ \$ Has the reporting entity entered into any hedging transactions reported on Schedule DB? 15.1] No [X] Yes [15.2 If yes, has a comprehensive description of the hedging program been made available to the domiciliary state? ... Yes [] No [] N/A [] If no, attach a description with this statement. 16. For the reporting entity's security lending program, state the amount of the following as of the current statement date: 16.1 Total fair value of reinvested collateral assets reported on Schedule DL, Parts 1 and 2. .20,403,390 .\$ 16.2 Total book adjusted/carrying value of reinvested collateral assets reported on Schedule DL, Parts 1 and 2\$.20,402,080

.\$

.20,402,080

16.3 Total payable for securities lending reported on the liability page.

11.1

GENERAL INTERROGATORIES

17. 17.1	offices, vaults or safety deposit boxes, were all stocks, bonds and other securities, owned throughout the current year held pursuant to a custodial agreement with a qualified bank or trust company in accordance with Section 1, III - General Examination Considerations, F. Outsourcing of Critical Functions, Custodial or Safekeeping Agreements of the NAIC Financial Condition Examiners Handbook?									
		1 Name of Cust	odian(s)			2 Custodian Add	ress			
	JP Morgan Chase Bank	, N.A	odian(s)	. 383 Madisor	ı Ave, New Y	ork, NY 10179				
17.2	For all agreements tha location and a complet		ith the requirements of the NAIC	Financial Co	ndition Exam	niners Handbook, p	provide the name,			
	1	-)	2			3 Oceanalata Fuerla				
	Name(s	S)	Location(s)			Complete Expla	anation(s)			
17.3 17.4	Have there been any c If yes, give full informa		name changes, in the custodiar to:	n(s) identified i	n 17.1 durin	g the current quart	er?	Yes	[] No [X]
	1 Old Custo	dian	2 New Custodian	Dat	3 e of Change		4 Reason			
17.5	make investment decis	sions on behalf of ccess to the invest	vestment advisors, investment n the reporting entity. For assets ti ment accounts"; "handle secu	hat are manag irities"]	ged internally					
		1 Name of Firm	or Individual	Affil	2 iation					
	Loomis, Sayles & Com MacKay Shields LLC	pany, LP		U U						
			d in the table for Question 17.5, more than 10% of the reporting					Yes	[X] No	[]
	17.5098 For firms/indiv total assets u	viduals unaffiliated nder managemen	d with the reporting entity (i.e. dea t aggregate to more than 50% of	signated with f the reporting	a "U") listed entity's inve	in the table for Que	estion 17.5, does the	Yes	[X] No	[]
17.6	For those firms or indivitable below.	viduals listed in th	e table for 17.5 with an affiliation	code of "A" (a	affiliated) or '	'U" (unaffiliated), p	rovide the information for th	ne		
	1		2			3	4		5 Investment Managemer	nt
	Central Registration Depository Number		Name of Firm or Individual		Legal En	tity Identifier (LEI)			Agreement (IMA) Filed	
			Company, LP				Securities Exchange		NO	
		-	LC				Commission			
			urposes and Procedures Manual						[X] No [
19.	a. Documentation security is not a b. Issuer or obligo c. The insurer has	necessary to perr available. r is current on all o an actual expecta	eporting entity is certifying the foll nit a full credit analysis of the sec contracted interest and principal ation of ultimate payment of all co 5GI securities?	curity does no payments. ontracted inter	t exist or an est and prin	NAIC CRP credit r	ating for an FE or PL	Yes	[] No ([X]
20.	 a. The security was b. The reporting en c. The NAIC Desig on a current priv d. The reporting en 	s purchased prior tity is holding cap nation was derive ate letter rating he tity is not permitte	reporting entity is certifying the for to January 1, 2018. ital commensurate with the NAIC d from the credit rating assigned eld by the insurer and available for d to share this credit rating of the PLGI securities?	C Designation by an NAIC C or examination e PL security	reported for CRP in its leg by state ins with the SVC	the security. gal capacity as a N surance regulators.).	RSRO which is shown	Yes	[] No ([X]
21.	FE fund: a. The shares were b. The reporting en c. The security had January 1, 2019	e purchased prior tity is holding cap I a public credit ra	registered private fund, the repor to January 1, 2019. ital commensurate with the NAIC ting(s) with annual surveillance a	C Designation	reported for	the security.				
	e. The current repo	predominantly ho	olds bonds in its portfolio. Nation was derived from the publi	ic credit rating	(s) with annu		signed by an NAIC CRP			

GENERAL INTERROGATORIES

PART 2 - HEALTH

1. Operating Percentages:

	1.1 A&H loss percent	
	1.2 A&H cost containment percent	
	1.3 A&H expense percent excluding cost containment expenses	8.0 %
2.1	Do you act as a custodian for health savings accounts?	Yes [] No [X]
2.2	If yes, please provide the amount of custodial funds held as of the reporting date\$	
2.3	Do you act as an administrator for health savings accounts?	Yes [] No [X]
2.4	If yes, please provide the balance of the funds administered as of the reporting date	
3.	Is the reporting entity licensed or chartered, registered, qualified, eligible or writing business in at least two states?	Yes [X] No []
3.1	If no, does the reporting entity assume reinsurance business that covers risks residing in at least one state other than the state of domicile of the reporting entity?	Yes [] No []

SCHEDULE S - CEDED REINSURANCE

Showing All New Reinsurance Treaties - Current Year to Date

Showing All New Reinsurance Treaties - Current Year to Date											
1	2	3	4	5	6	7	8	9	10		
NAIC Company Code	ID Number	Effective Date	Name of Reinsurer	Domiciliary Jurisdiction	Type of Reinsurance Ceded	Type of Business Ceded	Type of Reinsurer	Certified Reinsurer Rating (1 through 6)	Effective Date of Certified Reinsurer Rating		
									+		
									[
									[
									+		
									f		
 +		t							[
									1		
									+		
									[
									[
								•••••			
				•••••	•••••				[
									[]		
									l		
									l		
									ŀ		
									t		
					-				1		
	•••••								[
									l		
									l		
									l		
									ł		
		+			-				ł		
					-				[
	•••••								[
									I		
									f		
									ł		
		+			•				¦		
					-				[
		1	1	I	1				·		

SCHEDULE T - PREMIUMS AND OTHER CONSIDERATIONS

Current Year to Date - Allocated by States and Territories

			Current Year to Date - Allocated by States and Territories 1 Direct Business Only									
				2	3	4	5	6 Fodorol	7	8	9	10
								Federal Employees	Life and			
			• •					Health	Annuity			
			Active Status	Accident and Health	Medicare	Medicaid	CHIP Title	Benefits Program	Premiums & Other	Property/ Casualty	Total Columns 2	Deposit-Type
	States, etc.		(a)	Premiums	Title XVIII	Title XIX	XXI	Premiums	Considerations	Premiums	Through 8	Contracts
1.	Alabama		N								0	
2.		AK .	N								0	
	Arizona		N								0	
4. 5.	Arkansas A California	AR .	N N								0	
5. 6.	Colorado	-	N								0	
7.		СТ	N								0	
8.		DE	Ν								0	
9.	District of Columbia.		N								0	
10.	Florida F	FL .	N								0	
	Georgia (N								0	
	Hawaii I		N								0	
13.	Idaho I		N								0	
	Illinois I Indiana I		N N					•••••			0	
15. 16.	lowa		N								0	
	Kansas		N								0	
	Kentucky	-	N								0	
	Louisiana L		N								0	
20.	Maine	ME	L		(95,884)						(95,884)	
		MD	N								0	
	Massachusetts		N								0	
	Michigan		N								0	
	Minnesota		N								0	
	Mississippi		N N								0	
	Missouri		N								0 0	
	Nebraska		N								0	
	Nevada		N								0	
	New Hampshire		N									
	New Jersey		N								0	
32.	New Mexico	NM .	N								0	
33.	New York New York	NY .	L	14,600,477								
	North Carolina N	-	N								0	
	North Dakota N		N								0	
	Ohio (-	N								0	
		OK .	N								0	
38.	Oregon (N								0	
	Pennsylvania F Rhode Island F		N N								0 0	
-	South Carolina	RI .	N								0	
		SD	N								0	
	Tennessee	-	N								0	
	Texas		Ν								0	
	Utah l		N								0	
	Vermont		N								0	
	Virginia V		N								0	
	Washington \		N								0	
	West Virginia		N								0	
	Wisconsin		N								0	
	Wyoming American Samoa A		N								0 0	
	Guam (N								0	
		PR	N								0	
	U.S. Virgin Islands \		N								0	
	Northern Mariana											
	Islands N		N								0	
	Canada (CAN	N								0	
58.	Aggregate Other Aliens	от	XXX	0	0	0	0	0	0	0	0	0
59.	Subtotal					0	0	0	0	0		0
60.	Reporting Entity											
	Contributions for Emp											
- /	Benefit Plans		XXX		FOR · · ·						0	
61.	Totals (Direct Busines		XXX	14,600,477	562,251,678	0	0	0	0	0	576,852,155	0
58001.	DETAILS OF WRITE-I		~~~									
58001. 58002.			XXX XXX					t				
58002. 58003.												
	Summary of remaining											
	write-ins for Line 58 fro		1001	~	_	~		_	_	_	_	
58000	overflow page Totals (Lines 58001 th		XXX	0	0	0	0	0	0	0	0	0
00999.	58003 plus 58998)(Lin											
	above)		XXX	0	0	0	0	0	0	0	0	0
	e Status Counts:											

.0 55

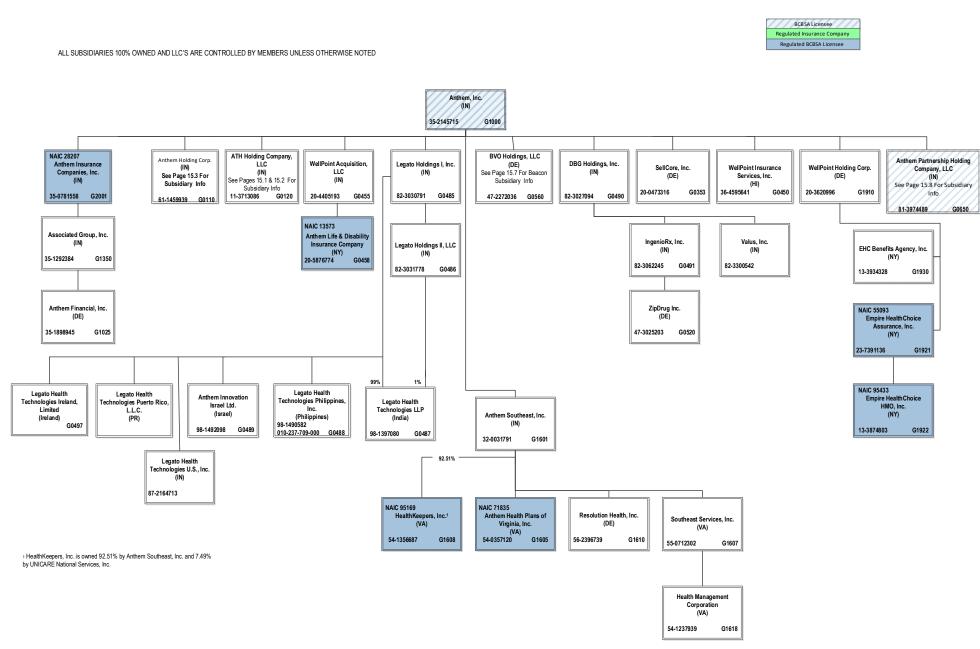
R - Registered - Non-domiciled RRGs.. .0 Q - Qualified - Qualified or accredited reinsurer.0

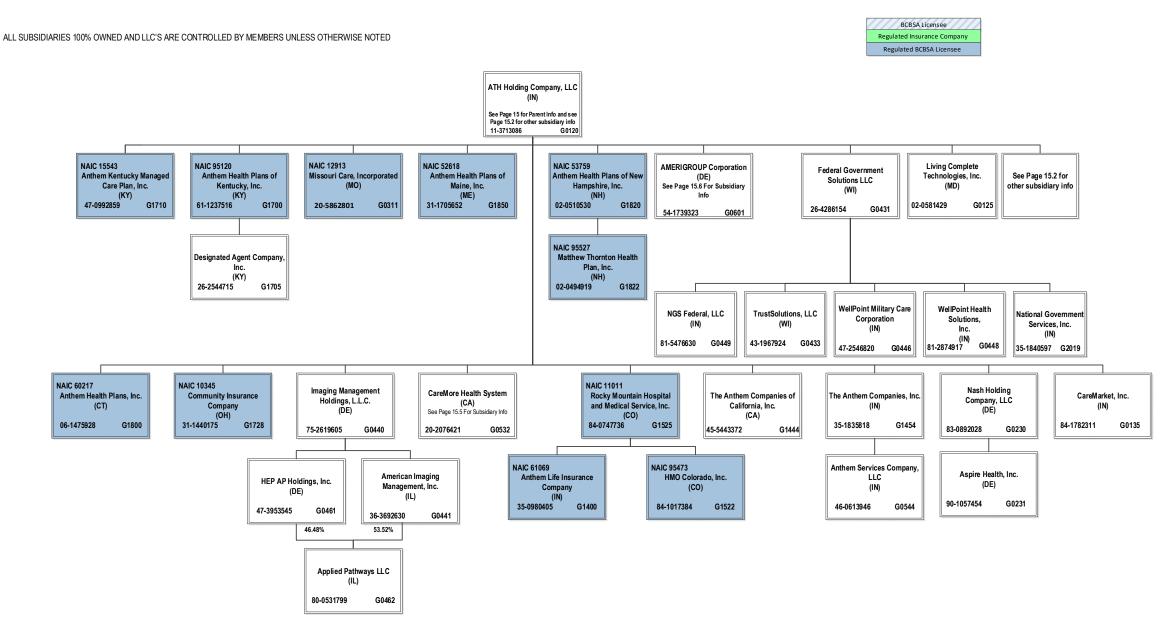
 above)
 XXX
 0
 0

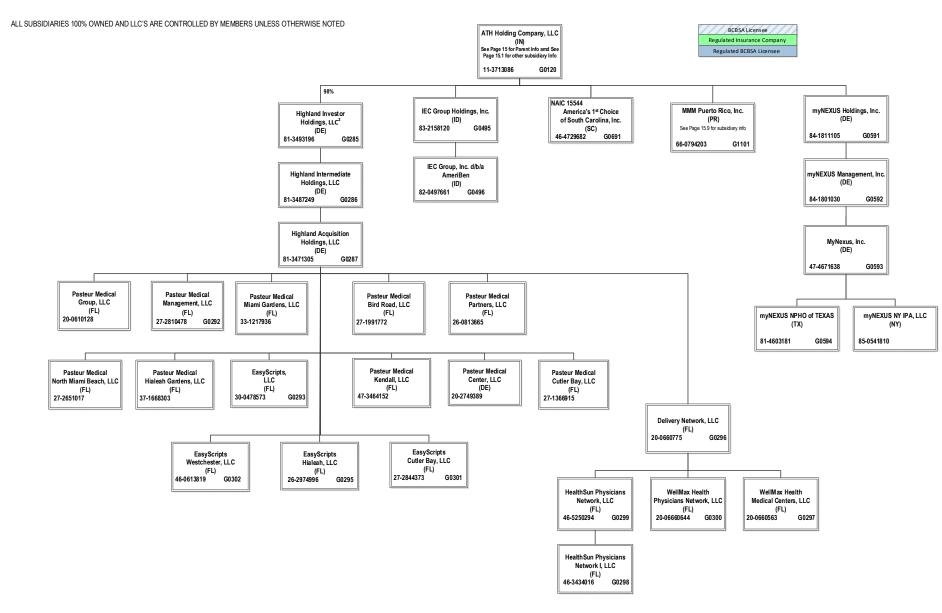
 (a) Active Status Counts:
 L
 L
 Licensed or Chartered - Licensed Insurance carrier or domiciled RRG.....

 E - Eligible - Reporting entities eligible or approved to write surplus lines in the state......
 N - None of the above - Not allowed to write business in the state.....

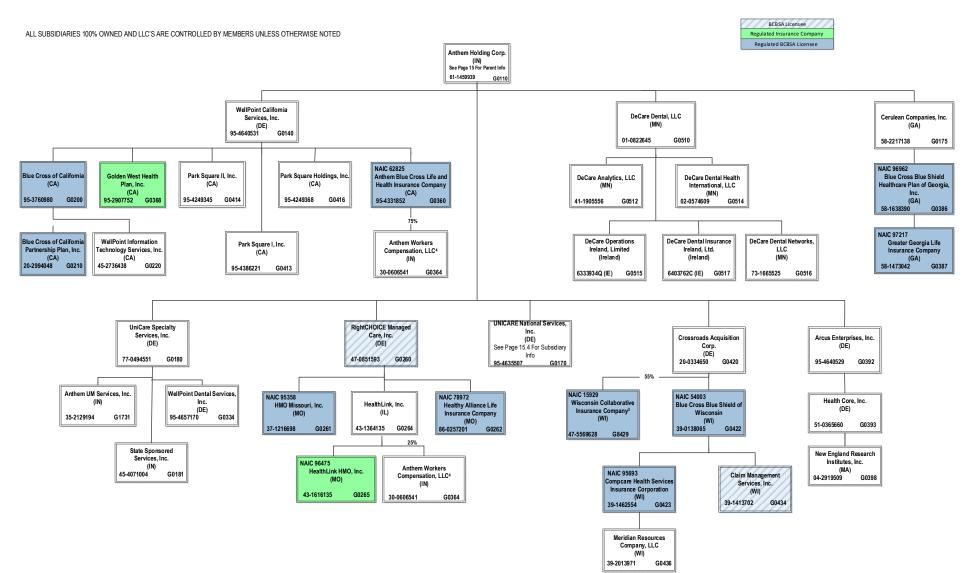
.2





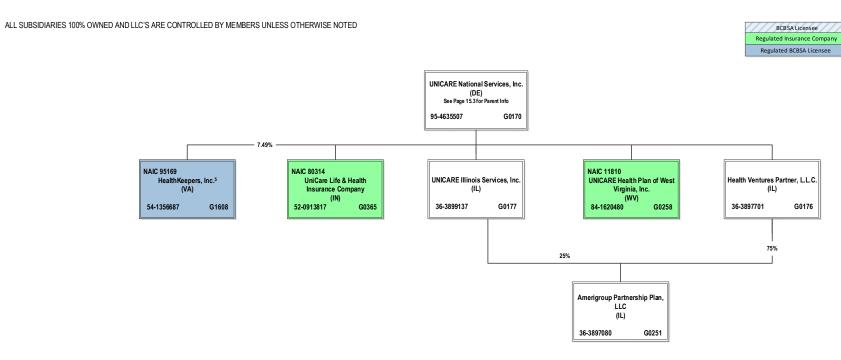


² ATH Holding Company, LLC holds a 98% interest in Highland Investor Holdings, LLC, and Amerigroup Corporation holds the remaining 2% interest.



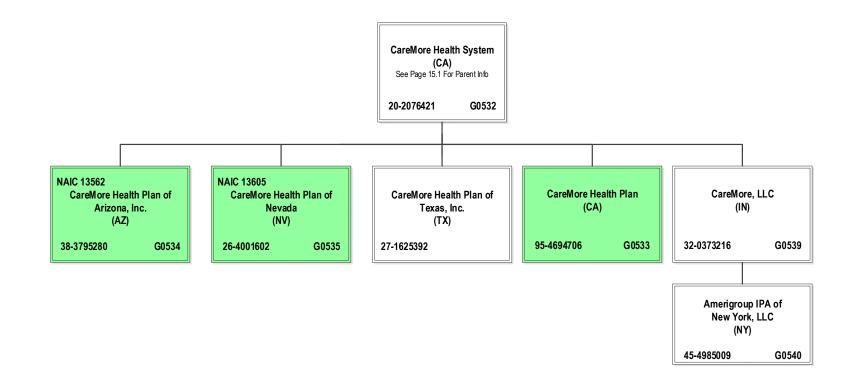
³Wisconsin Collaborative Insurance Company is a joint venture 55% owned by Crossroads Acquisition Corp. and 45% owned by Aurora Health Care, Inc. (non-affliate). Not consolidated for accounting purposes.

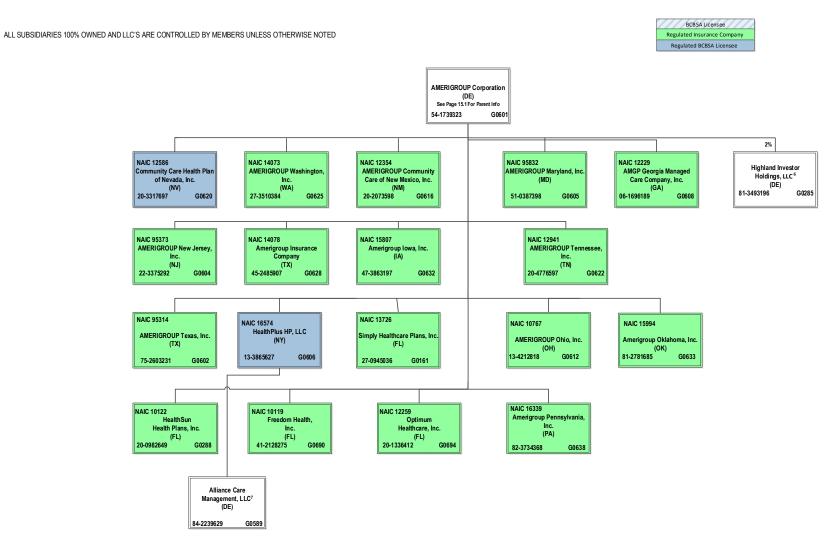
⁴ Anthem Workers' Compensation, LLC is owned 75% by Anthem Blue Cross Life and Health Insurance Company and 25% by HealthLink, Inc.



BCBSA Licensee
Regulated Insurance Company
Regulated BCBSA Licensee

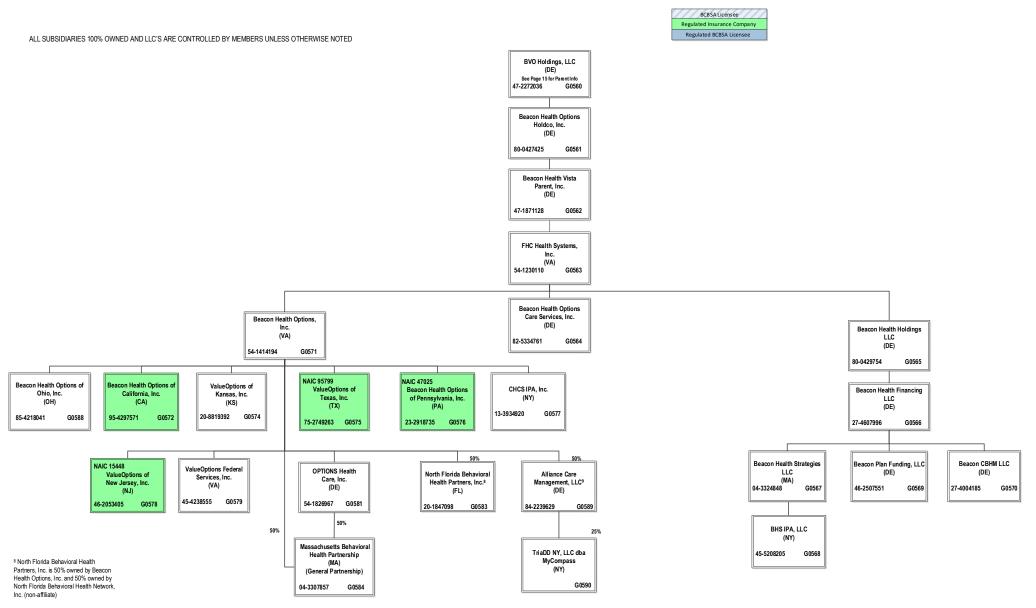
ALL SUBSIDIARIES 100% OWNED AND LLC'S ARE CONTROLLED BY MEMBERS UNLESS OTHERWISE NOTED



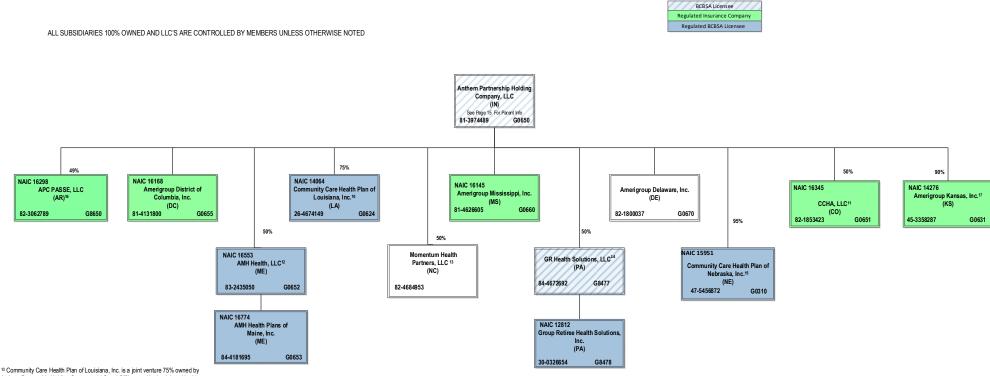


⁶ Amerigroup Corporation holds a 2% interest in Highland Investor Holdings, LLC, and ATH Holding Company, LLC holds the remaining 98% interest.

 7 Alliance Care Management, LLC is 50% owned by Beacon Health Options, Inc. and 50% owned by HealthPlus HP, LLC.



⁹ Alliance Care Management, LLC is 50% owned by Beacon Health Options, Inc. and 50% owned by HealthPlus HP, LLC.



5.8

¹⁰ Community Care Health Plan of Louisiana, Inc. is a joint venture 75% owned by Anthem Partnership Holding Company, LLC and 25% owned by Louisiana Health Service & Indemnity Company d/b/a Blue Cross and Blue Shield of Louisiana (nonaffliate)

¹¹ CCHA, LLC is a joint venture 50% owned by Anthem Partnership Holding Company, LLC and 50% owned by Colorado Community Health Alliance, LLC (non-affiliate)

 12 AMH Health, LLC is a joint venture 50% owned by MaineHealth (non-affiliate) and 50% owned by Anthem Partnership Holding Company, LLC

¹³ Momentum Health Partners, LLC is a joint venture 50% owned by Arthem Partnership Holding Company, LLC and 50% owned by Blue Cross and Blue Shield of North Carolina (non-affiliate)

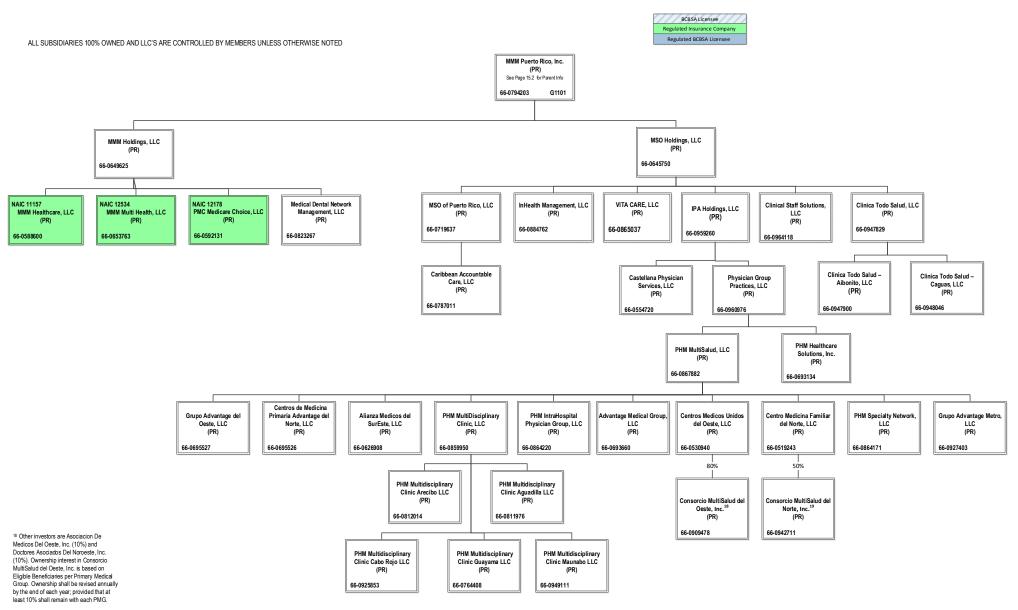
¹⁴ GR Health Solutions, LLC is a joint venture 50% owned by Anthem Partnership Holding Company, LLC and 50% owned by Independence Blue Cross, LLC (nonaffiliate)

¹⁵ Community Care Health Plan of Nebraska, Inc. is a joint venture 95% owned by Anthem Partnership Holding Company, LLC and 5% owned by Blue Cross and Blue Shield of Nebraska, Inc. (non-affiliate).

¹⁶ APC PASSE, LLC (regulated entity) is a joint venture 49% owned by Anthem Partnership Holding Company, LLC and 51% owned by Arkansas Provider Coalition, LLC (non-affiliate).

¹⁷ Amerigroup Kansas, Inc. (renamed Community Care Health Plan of Kansas, Inc. effective October 4, 2021) is a joint venture 90% owned by Anthem Partnership Holding Company, LLC, 5% owned by Blue Cross and Blue Shield of Kansas, Inc. (non-affiliate) and 5% owned by Blue Cross and Blue Shield of Kansas City (non-affiliate).

SCHEDULE Y – INFORMATION CONCERNING ACTIVITIES OF INSURER MEMBERS OF A HOLDING COMPANY GROUP PART 1 – ORGANIZATIONAL CHART



¹⁹ Other 50% owned by ACO del Norte, LLC (non-affiliate)

4	0	0			<u>^</u>	7	0	0	10	11	10	40	14	45	40
1	2	3	4	5	6	1	8	9	10	11	12	13	14	15	16
											Туре	lf			
											of Control	Control			
											(Ownership.	is		ls an	
											(-			
						Name of Securities			Relation-		Board,	Owner-		SCA	
						Exchange		Domi-	ship		Management,	ship		Filing	
		NAIC				if Publicly Traded	Names of	ciliary	to		Attorney-in-Fact,	Provide		Re-	
0		-	ID	Federal						Discoth: Constantial by			l Illian ata Carataallia a	-	2
Group		Company		Federal		(U.S. or	Parent, Subsidiaries	Loca-	Reporting	Directly Controlled by	Influence,	Percen-	Ultimate Controlling	quired?	
Code	Group Name	Code	Number	RSSD	CIK	International)	Or Affiliates	tion	Entity	(Name of Entity/Person)	Other)	tage	Entity(ies)/Person(s)	(Y/N)	*
. 0671	Anthem. Inc.		66-0693660		0001156039		Advantage Medical Group, LLC	PR	NIA	PHM MultiSalud, LLC	Ownership	100.000	Anthem, Inc.	N	
	Anthem, Inc.		66-0626908		0001156039		Alianza Medicos del SurEste, LLC	PR	NIA	PHM MultiSalud, LLC	Ownership	100.000	Anthem, Inc.	N	
0671	Anthem Inc		84-2239629		0001156039		Alliance Care Management, LLC	DE	NIA	Beacon Health Options. Inc.	Ownership		Anthem Inc	N	
	Anthem, Inc.		84-2239629		0001156039		Alliance Care Management, LLC		NIA	HealthPlus HP. LLC			Anthem, Inc.		
		••••••						DE			Owner ship			N	
0671	Anthem, Inc		36-3692630		0001156039		American Imaging Management, Inc	IL	NIA	Imaging Management Holdings, L.L.C.	Ownership		Anthem, Inc	N	
							America's 1st Choice of South Carolina, Inc.								
	Anthem, Inc.	15544	46-4729682		0001156039			SC	IA	ATH Holding Company, LLC	Ownership		Anthem, Inc.	N	
							AMERIGROUP Community Care of New Mexico, Inc.								
0671	Anthem. Inc.	12354	20-2073598		0001156039			NM	IA	AMERIGROUP Corporation	Ownership	100.000	Anthem. Inc.	Ν	
	Anthem, Inc.		54-1739323		0001156039		AMERIGROUP Corporation		NIA	ATH Holding Company, LLC	Owner ship	100.000	Anthem, Inc.	N	
	Anthem, Inc.		54-1759525 82-1800037		0001156039		AMERIGROUP Corporation	DE	NIA	Anthem Partnership Holding Company, LLC	Ownership	100.000	Anthem, Inc.	N	
		40.400													
0671	Anthem, Inc.		81-4131800		0001156039		Amerigroup District of Columbia, Inc	DC	IA	Anthem Partnership Holding Company, LLC	Ownership		Anthem, Inc.	N	
	Anthem, Inc	14078	45-2485907		0001156039		Amerigroup Insurance Company	TX	IA	AMERIGROUP Corporation	Ownership		Anthem, Inc	N	
0671	Anthem, Inc	15807	47-3863197		0001156039		AMERIGROUP lowa, Inc.	I A	IA	AMERIGROUP Corporation	Ownership		Anthem, Inc.	N	
0671	Anthem, Inc.		45-4985009		0001156039		Amerigroup IPA of New York, LLC	NY	NIA	CareMore. LLC	Ownership	100.000	Anthem Inc.	N	
	Anthem, Inc.	14276	45-3358287		0001156039		Amerigroup Kansas, Inc.	KS.	IA	Anthem Partnership Holding Company, LLC	Ownership	90.000	Anthem, Inc.	N	0118
	Anthem, Inc.		51-0387398		0001156039		AMERIGROUP Maryland, Inc.	MD	IA	AMERIGROUP Corporation	Owner ship		Anthem, Inc.	N	
0671	Anthem, Inc.		81-4626605		0001156039		Amerigroup Mississippi, Inc.	MS	IA	Anthem Partnership Holding Company, LLC	Ownership		Anthem, Inc.	N	
	Anthem, Inc		22-3375292		0001156039		AMERIGROUP New Jersey, Inc.	NJ	IA	AMERIGROUP Corporation	Ownership		Anthem, Inc	N	
	Anthem, Inc.	10767	13-4212818		0001156039		AMERIGROUP Ohio, Inc.	0H	IA	AMERIGROUP Corporation	Ownership		Anthem, Inc	N	
0671	Anthem, Inc.	15994	81-2781685		0001156039		AMERIGROUP Oklahoma, Inc.	OK	IA	AMERIGROUP Corporation	Ownership		Anthem, Inc.	N	
0671	Anthem, Inc.		36-3897080		0001156039		Amerigroup Partnership Plan, LLC	IL	NIA	Health Ventures Partner, L.L.C.	Ownership	75.000	Anthem Inc	N	
	Anthem, Inc.		36-3897080		0001156039		Amerigroup Partnership Plan, LLC	IL	NIA	UNICARE Illinois Services, Inc.	Owner ship	25.000	Anthem, Inc.	N	
	Anthem, Inc.	16339	82-3734368		0001156039			PA	IA		Ownership	100.000	Anthem, Inc.		
							Amerigroup Pennsylvania, Inc.			AMERIGROUP Corporation				N	
0671	Anthem, Inc	12941	20-4776597		0001156039		AMERIGROUP Tennessee, Inc	TN	IA	AMERIGROUP Corporation	Ownership	100.000	Anthem, Inc	N	
	Anthem, Inc	95314	75-2603231		0001156039		AMERIGROUP Texas, Inc.	TX	IA	AMERIGROUP Corporation	Ownership		Anthem, Inc	N	
0671	Anthem, Inc	14073	27-3510384		0001156039		AMERIGROUP Washington, Inc.	WA	IA	AMERIGROUP Corporation	Ownership		Anthem, Inc.	N	
0671	Anthem, Inc.	12229	06-1696189		0001156039		AMGP Georgia Managed Care Company, Inc	GA	IA	AMERIGROUP Corporation	Ownership	100.000	Anthem, Inc.	N	
	Anthem, Inc.	16553	83-2435050		0001156039		AMH Health. LLC	ME	IA.	Anthem Partnership Holding Company, LLC	Ownership.	50.000	Anthem, Inc.	N	
	Anthem, Inc.		84-4181695		0001156039		AMH Health Plans of Maine, Inc.	ME	IA.	AMH Health. LLC	Owner ship	100.000	Anthem, Inc.	N	
	Anthem, mc.	10//4	04-4101090		0001100039		Anthem Blue Cross Life and Health Insurance	WE		AWH Health, LLC	owner simp		Anthem, mc.	N	
		00005									a		Anthem, Inc.		
0671	Anthem, Inc	62825	95-4331852		0001156039		Company	CA	IA	WellPoint California Services, Inc	Ownership			N	
0671	Anthem, Inc		35-1898945		0001156039		Anthem Financial, Inc	DE	NIA	Associated Group, Inc.	Ownership		Anthem, Inc	N	
	Anthem, Inc.	95120	61-1237516		0001156039		Anthem Health Plans of Kentucky, Inc.	KY	IA	ATH Holding Company, LLC	Ownership		Anthem, Inc.	N	
0671	Anthem, Inc.		31-1705652		0001156039		Anthem Health Plans of Maine, Inc.	ME	IA	ATH Holding Company, LLC	Ownership.		Anthem, Inc.	N	
	Anthem. Inc.	53759	02-0510530		0001156039		Anthem Health Plans of New Hampshire, Inc	NH	IA	ATH Holding Company, LLC	Ownership	100.000	Anthem, Inc.	N	
	Anthem, Inc.		54-0357120	40003317	0001156039		Anthem Health Plans of Virginia, Inc.	VA	IA.	Anthem Southeast. Inc.	Ownership.	100.000	Anthem, Inc.	N	
0671	Anthem, Inc.	60217	06-1475928	10000017	0001156039		Anthem Health Plans, Inc.	CT	IA	ATH Holding Company, LLC	Ownership		Anthem, Inc.	N	
	Anthem, Inc.		61-14/5928		0001156039			UI IN			Ownership		Anthem, Inc.		
	Anthem, Inc.	••••••	61-1459939		0001156039		Anthem Holding Corp.	IN	NIA	Anthem, Inc.	Uwnersnip		Aninem, Inc.	N	
					1	New York Stock Exchange								1	
	Anthem, Inc.		35-2145715		0001156039	(NYSE)	Anthem, Inc.	IN	UIP				Anthem, Inc	N	
0671	Anthem, Inc		98-1492098		0001156039		Anthem Innovation Israel Ltd	ISR	NIA	Legato Holdings I, Inc	Ownership		Anthem, Inc.	N	
	Anthem. Inc.	28207	35-0781558		0001156039		Anthem Insurance Companies, Inc.	IN	IA	Anthem. Inc.	Ownership	100.000	Anthem. Inc.	N	
0671	Anthem. Inc.	15543	47-0992859		0001156039		Anthem Kentucky Managed Care Plan, Inc.	КҮ	IA	ATH Holding Company, LLC	Ownership		Anthem. Inc.	N	
	Anthem, Inc.	13573	20-5876774		0001156039		Anthem Life & Disability Insurance Company	NY	IA	WellPoint Acquisition, LLC	Owner ship	100.000	Anthem, Inc.	N	
	Antrioil, IIIC.		20-0010114				Anthon Life a bisability insulance company		······		omiol allip		Antrioit, IIIC.	·	
								l		Rocky Mountain Hospital and Medical		100.005		I	
	Anthem, Inc	61069	35-0980405		0001156039		Anthem Life Insurance Company	IN	IA	Service, Inc.	Ownership		Anthem, Inc.	N	
0671	Anthem, Inc		81-3974489		0001156039		Anthem Partnership Holding Company, LLC	DE	NIA	Anthem, Inc	Ownership		Anthem, Inc	N	
0671	Anthem, Inc		46-0613946		0001156039		Anthem Services Company, LLC	IN	NIA	The Anthem Companies, Inc.	Ownership		Anthem, Inc	N	
0671	Anthem. Inc.		32-0031791		0001156039		Anthem Southeast, Inc.	IN	NIA	Anthem. Inc.	Ownership.		Anthem. Inc	N	I
0671	Anthem, Inc.		35-2129194		0001156039		Anthem UM Services, Inc.	IN	NIA	UNICARE Specialty Services, Inc.	Ownership	100.000	Anthem, Inc.	N	
	rate of the second seco		55 E IEU IOT							Anthem Blue Cross Life and Health Insurance	•				
0671	And have the s		30-0606541		0001156039		Anthen Wentered Concernation 110	IN	NUA		O manaki i	75.000	Anthem, Inc.	N	0100
	Anthem, Inc.		30-0006541	I	0001106039	1	Anthem Workers' Compensation, LLC	LIN	NIA	Company	Ownership	/ 0.000	Antrem, INC.	N	0109
	Anthem, Inc.		30-0606541		0001156039		Anthem Workers' Compensation, LLC	IN	NIA	HealthLink, Inc.	Ownership	25.000	Anthem, Inc.	N	0109

1 2 3 4 5 6 7 8 9 10 11 12 bit March 10 bit March															-	
No. No. <td>1</td> <td>2</td> <td>3</td> <td>4</td> <td>5</td> <td>6</td> <td>7</td> <td>8</td> <td>9</td> <td>10</td> <td>11</td> <td>12</td> <td>13</td> <td>14</td> <td>15</td> <td>16</td>	1	2	3	4	5	6	7	8	9	10	11	12	13	14	15	16
Normal Process Normal												Type	If			
Number Numer Numer Numer <td></td>																
Normal Norma Norma <t< td=""><td></td><td></td><td></td><td></td><td></td><td></td><td></td><td></td><td></td><td></td><td></td><td></td><td>Control</td><td></td><td></td><td></td></t<>													Control			
b Deck Deck Deck Partial Difficult Pariad Diffic												(Ownership,	is		ls an	
b Deck Deck Particle from the partine partine particle from the partine particle from the particle f							Name of Securities			Relation-		Board	Owner-		SCA	
Number Number Number Partial State Paritin State Paritian State <									Dami							
Group Corpany Corpany Description Deckey Catchelice yes Deckey Catchelice yes <thdeckey catchelice="" th="" yes<=""> Deckey Catc</thdeckey>															0	
Conto Conto Marrier RSSD OK Intermentant Description Notice of Entrophysics Notice of E			NAIC				if Publicly Traded	Names of	ciliary	to		Attorney-in-Fact,	Provide		Re-	
Cont Cont American Cont American Cont	Group		Company	ID	Federal			Parent Subsidiaries	Loca-	Reporting	Directly Controlled by		Percen-	Ultimate Controlling	quired?	
Ser. Market is		Crown Nama				CIIC										*
60 10000 1000 1000			Code		8990		international)					•			· · /	
Monte Monte <th< td=""><td></td><td>Inc</td><td></td><td></td><td></td><td></td><td></td><td>Applied Pathways, LLC</td><td> IL</td><td></td><td></td><td>Ownership</td><td></td><td></td><td>N</td><td></td></th<>		Inc						Applied Pathways, LLC	IL			Ownership			N	
GP Main M	0671 Anthem.	Inc.		80-0531799		0001156039		Applied Pathways, LLC	IL	NIA	HEP AP Holdings, Inc.	Ownership		Anthem. Inc.	N	0108
001 001 mb 001 mb <td>0671 Anthem</td> <td>Inc</td> <td></td> <td>95-4640529</td> <td></td> <td>0001156039</td> <td></td> <td></td> <td></td> <td></td> <td></td> <td>Ownership</td> <td>100 000</td> <td>Anthem Inc</td> <td></td> <td></td>	0671 Anthem	Inc		95-4640529		0001156039						Ownership	100 000	Anthem Inc		
Internation																
IDE Norme inc. IDE Norme inc.																
MP MP<																
0010 Marker 002 Marker inc 9240000 Marker inc 002 Marker inc Marker				. 11-3713086												
Bit Control in a Control in a Control in a contr	0671 Anthem,	Inc		27-4004185		0001156039		Beacon CBHM LLC	DE	NIA	Beacon Health Financing LLC	Ownership		Anthem, Inc.	N	
Bit Control in a Control in a Control in a contr	0671 Anthem	Inc		27-4607996		0001156039		Beacon Health Financing LLC	DF	NIA	Beacon Health Holdings IIC	Ownership	100 000	Anthem Inc	N	
Optime Intern Control Status Control C									DE					Anthem Inc		
Bin Bind																[]
DPT Alter. is. PDD 2-31973 D0059839 Mache isth Spinse Pictor, is. N. A. L. Beach Reith Spinse, is. D0078 Alter. is. N. A. L. 007 Alter. is. - <t< td=""><td></td><td></td><td></td><td></td><td></td><td></td><td></td><td></td><td></td><td></td><td></td><td></td><td></td><td></td><td></td><td></td></t<>																
OPT Mather, Nr. Bit-JC250 OD119250 Hear Nath S (how Child) for the Control (how Child) for the Co																0101
0071 other, ic. 0071 0ther, ic. 0071 0								Beacon Health Options of Pennsylvania, Inc								
0071 other, ic. 0071 0ther, ic. 0071 0	0671 Anthem	Inc	I	80-0427425	l	0001156039		Beacon Health Options Holdco. Inc.	DE	NIA	BVO Holdings, LLC	Ownership		Anthem. Inc.	Ν	J I
Op/1 Atten, Inc. Hart, Inc. </td <td></td> <td></td> <td> </td> <td></td> <td> </td> <td></td>																
0077 Athen, for. 04/32048 000116000 Base Mell 5 Transfer [or Ling M. M. Base Mell 5 Transfer [or Ling M. J.																1
0877 Ather, Inc. 00119900 State Real N functor Flato, Inc. Description Discription Flato, Inc. Description Discription Flato, Inc. Number No. And Part No. Number No.																
BPT Ather, Inc. 44-25756 OD1156030 Bitcore Plan Financing LLC Oncertain Oncerain Oncertain																
defter Index 66 - 508800 00116809 Best (File N NIL Base meth 15 Strategies LD Owersite Outcome NL NL 0071 Alter, Inc. 5600 5000 Miles, Inc.	0671 Anthem,	Inc				0001156039		Beacon Health Vista Parent, Inc		NIA	Beacon Health Options Holdco, Inc.	Ownership	100.000	Anthem, Inc.	N	
Beff Adverts, Inc. 64000, 000 Adverts, Inc. Max Number of Statespice LCD Description Out of Statespice LCD Adverts, Inc.	0671 Anthem.	Inc.		46-2507551		0001156039		Beacon Plan Funding, LLC	DE	NIA	Beacon Health Financing LLC	Ownership	100.000	Anthem, Inc.	N	
Bit Cost State Bit Cost State Shield without State Sh		Inc				0001156039						Ownership	100 000	Anthem Inc		
0.071 childs, Inc. 94-0388 00015039		mc		40-0200200		0001130033					Deacon nearth Strategres LLC	owner simp		Anthem, mc.		
D071 Athman, Inc. 5900 39-0158005 00115003 Blue Grass Bile Steld of Histostain II. La Constraint Application Data Athman, Inc. Athman, Inc. <th< td=""><td></td><td></td><td></td><td></td><td></td><td></td><td></td><td></td><td></td><td></td><td></td><td></td><td></td><td></td><td></td><td></td></th<>																
Both Inc. Status Inc. Inc. Status Inc. Inc. Status Inc. <																
OpT Anthen, Inc. SF-TR280 OUT15509 Bite Cross of California attractub Plan, Bite Cross of California Services, Inc. Onership. No. Anthen, Inc. N OUT1 (and the plant) 0071 Anthen, Inc. 24-25203 000115509 Carelines, Inc. N 0011 0071 Anthen, Inc. 24-25203 000115509 Carelines, Inc. N 0011 0071 Anthen, Inc. 35-44076 000115509 Carelines, Inc. N	0671 Anthem,	Inc				0001156039		Blue Cross Blue Shield of Wisconsin	WI	IA	Crossroads Acquisition Corp.	Ownership	100.000	Anthem, Inc.	N	
ort Athen Inc. Observation Particle Cross of California Partnerphip Plan. All Alle Cross of California Onership 5000 Athen Inc. N Other 0671 Athen 47.22208 00015608 Biol Cross of California Onership 500.00 Athen N -001 0671 Athen 64.70211 00015608 Careback N N -001 0671 Athen 55.7020 00015608 Careback N N N -001 0671 Athen 55.7020 00015608 Careback N N A. -001 0671 Athen 55.40162 00015608 Careback N N A. -001 0671 Athen 71.65302 00015608 Careback N N A. -0000 Athen N -0000 0671 Athen 66.407011 0015608 Careback N N -00000 Athen N	0671 Anthem.			95-3760980		0001156039		Blue Cross of California	CA	IA	WellPoint California Services, Inc.	Ownership	100.000	Anthem, Inc.	N	0101
0671 Arther Inc. Query and participants Owner altip D0.000 Arther Inc. N 0011 0671 Arther Inc. 04742331 000155039 Carebox N N NA Arther Inc. 04742311 0000 Arther N												cinici cirip.				
1677 Anthen, Inc. 47-222036 001156398 D01156398 Cardler feat IA Inc. 100.00 Anthen, Inc. 100.00 Anthen, Inc. N 0671 Anthen, Inc. 55-494776 000155039 Cardler feat IA Filan O. I.A. Cardler feat IA System Oncertain 100.000 Anthen, Inc. N 0671 Anthen, Inc. 13565 26-001502 000155039 Cardler feat IA System Oncertain 0000 Anthen, Inc. N Anthen, Inc. N N Anthen, Inc. N	0071	las.		00.0004040		0001150000			~	1.4	Dive One of Onliferria	0	100,000	An Albert Line	N	0101
071 Anthem, Inc. 94-178211 000155038 Cardiantest, Inc. N. N.A. ATH Hubing Corpany, L/L Omership 100.00 Anthem, Inc. N. One 0671 Anthem, Inc. 15562 35-193280 000155038 Cardiante Hailt Pian of Arizona, Inc. A. A. Cardiante Hailt System Omership 100.00 Anthem, Inc. N.																
0671 Anthen, Inc. 95-648-706 000115039 Carelore feat In Prian CA. I.A. Gardlere feat In System Unmership 100.00 Inthen, Inc. N. 0.011 0671 Anthen, Inc. 3365 38-705820 000115039 Carelore feat In Prian of Feada N. I.A. Gardlere feat In System Unmership 100.00 Anthen, Inc. N. N. 0671 Anthen, Inc. 3365 38-700522 000115039 Carelore feat In System Unmership 100.00 Anthen, Inc. N. N. N. Carelore feat In System Unmership 100.00 Anthen, Inc. N. <																
0671 Anthen, Inc. 06.0015039 Carellore Health Plan OA. IA. Gardkore Health System Ommership 100.00. Anthen, Inc. N. 0.001 0671 Anthen, Inc. 3365 36-0015620 0001156039 Carellore Health Plan of Verda N. IA. Carellore Health System Ommership 100.00. Anthen, Inc. N. N. 0671 Anthen, Inc. 3365 36-0015620 0001156039 Carellore Health System Ommership 100.00. Anthen, Inc. N. N. N. Carellore Health System Ommership 100.00. Anthen, Inc. N. N. N. Carellore Health System Ommership 100.00. Anthen, Inc. N. N. N. Carellore Health System Ommership 100.00. Anthen, Inc. N. N. Carellore Health System Ommership 100.00. Anthen, Inc. N. N. Carellore Health System Ommership 100.00. Anthen, Inc. N. N. Carellore Health System Ommership 100.00. Anthen, Inc. <td></td> <td>Inc</td> <td></td> <td>84-1782311</td> <td></td> <td></td> <td></td> <td></td> <td></td> <td>NIA</td> <td>ATH Holding Company, LLC</td> <td>Ownership</td> <td> 100.000</td> <td>Anthem, Inc.</td> <td>N</td> <td></td>		Inc		84-1782311						NIA	ATH Holding Company, LLC	Ownership	100.000	Anthem, Inc.	N	
0671 Anthen, Inc. 3582 88-375260 000115039 Carallore Haith Fystem Oner ship. 00.000 Anthem, Inc. N. 0671 Anthem, Inc. 3562 38-375260 000115039 Carallore Haith Fystem Oner ship. 100.000 Anthem, Inc. N. 0671 Anthem, Inc. 22-375216 000115039 Carallore Haith Fystem Oner ship. 100.000 Anthem, Inc. N. 0671 Anthem, Inc. 22-375421 000115039 Carallore Haith Fystem Oner ship. 100.000 Anthem, Inc. N. 0671 Anthem, Inc. 66-0757011 000115039 Carallore Haith Fystem C.A. N.A. ATHHoling, LC Oner ship. 100.000 Anthem, Inc. N. 0671 Anthem, Inc. 66-055470 0001150039 Carallore Failt Pinari & Advantage ddi PR N.A. PR N.A. PA <	0671 Anthem.	Inc.		95-4694706		0001156039		CareMore Health Plan	CA	IA	CareMore Health System	Ownership	100.000	Anthem, Inc.	N	0101
0671 Anthen, Inc. 13805 22-400602 0001198039 Carefore healt h Plan of Paxala N. I.A. Carefore healt h System Ownership 100.000 Anthen, Inc. N. N. 0671 Anthen, Inc. 32-0373216 0001196039 Carefore healt h Plan of Paxala N. N.<	0671 Anthom	Inc	13562									Ownership		Anthom Inc		
0671 Ashtes, Inc. 27-1623392 0001156039 Carelfore Health Pjan of Faxs, Inc. TX, NiA. Carelfore Health System Ourership. 100.000 Anthem, Inc. N. 0677 Ashtes, Inc. 22-0373216 0001156039 Carelfore Health System Ourership. 100.000 Ashtes, Inc. N. N. 0677 Ashtes, Inc. 26-037421 0001156039 Carelfore Health System Ourership. 100.000 Ashtes, Inc. N. N. 0671 Ashtes, Inc. 66-055702 0001156039 Carelfore Previous Privices, LLC. PR. NiA. IPA Holding, Carelfore Previous Privices, LLC. Description 100.000 Ashtes, Inc. N. 0671 Ashtes, Inc. 66-05556 0001156039 Carelfore Real the origiting Privates, LLC. PR. NiA. IPA Holdings, LLC. Description 100.000 Ashtes, Inc. N. 0671 Ashtes, Inc. 66-055364 0001156039 Carelfore Real the origiting Privates, LLC. PR. NiA. PH MultiSalud, LC Descrptip. 100.000 Ashtes, Inc.																
D671 Anthem, Inc. D2-037216 000115039 Carellore Health System Ownership 100.000 Anthem, Inc. N. D671 Anthem, Inc. 20-037216 000115039 Carellore Health System Ownership 100.000 Anthem, Inc. N. D671 Anthem, Inc. 66-054720 000115039 Carellore Health System O.K. NIA. ATH Heid Information N. N. N. D671 Anthem, Inc. 66-054720 000115039 Carellore Health System O.K. NIA. MIA MID of Puerto Rico, LLC Demership 100.000 Anthem, Inc. N. D671 Anthem, Inc. 66-055243 000115039 Centros Medicina Faniliar del Norte, LLC PR. NIA. PM MiLiTSlud, LLC Demership 100.000 Anthem, Inc. N. D671 Anthem, Inc. 66-055243 000115039 Centros Medicina Faniliar del Norte, LLC PR. NIA. PM MiLiTSlud, LLC Demership 100.000 Anthem, Inc. N. D671 Anthem, Inc. 58-2217138 0000115039 Centr																
0671 Anthen, Inc. 20-2076421 0001156039 Carallos Peat In System CA. N.A. ATH Holding Company, LLC. Oncership. 100.000 Anthen, Inc. N.A. 0671 Anthen, Inc. 66-0554720 0001156039 Carallos Parto Rio, LLC. PR. N.A. IPA Holdings, LLC Oncership. 100.000 Anthen, Inc. N.A. 0671 Anthen, Inc. 66-0554720 0001156039 Centros de Medicina Prinaria Advantage del Parto Rio, LLC. Oncership. 100.000 Anthen, Inc. N.A. N.A. IPA Holdings, LLC Onership. 100.000 Anthen, Inc. N.A. 0671 Anthen, Inc. 66-0559243 0001156039 Centros Relicios Unidos el Oster, LLC. PR. N.A. PM Multi Stud, LLC Onership. 100.000 Anthen, Inc. N.A. 0671 Anthen, Inc. 58-621748 0001156039 Centros Relicios Unidos el Oster, LLC. PR. N.A. Anthen Holding Cara N.A.																
Jp571 Anthem, Inc. 66-0787011 0001156039 Caribbean Accountable Care, LLC. PR. NA. ISO of Plains, LLC. Ownership. 100.000 Anthem, Inc. NA Jp671 Anthem, Inc. 66-0695260 0001156039 Castel Jana Physician Services, LLC. PR. NA. IPA Holdings, LLC. Ownership. 100.000 Anthem, Inc. NA Jp671 Anthem, Inc. 66-0695260 0001156039 Centros Medicina Familiar de Norte, LLC. PR. NIA. PM MultiSlud, LLC Ownership. 100.000 Anthem, Inc. NA Jp671 Anthem, Inc. 66-059243 0001156039 Centros Medicina Familiar de Norte, LLC. PR. NIA. PM MultiSlud, LLC Ownership. 100.000 Anthem, Inc. N. Jp671 Anthem, Inc. 66-059243 0001156039 Centros Medicina Familiar de Norte, LLC. PR. NIA. PM MultiSlud, LLC Ownership. 100.000 Anthem, Inc. N. Jp671 Anthem, Inc. 5842 0001156039 Certios Medicina Familiar de Norte, LLC. PR. NIA. <																
Jorf I Anthen, Inc. 66-0787011 0001156039 Caribbean Accountable Care, LC PR NIA IKS of Puerto Rico, LLC Ownership. 100.000 Anthem, Inc. N JB671 Anthem, Inc. 66-0554720 0001156039 Caribbean Accountable Care, LC PR NA IPR bidlings, LLC Ownership. 100.000 Anthem, Inc. N JB671 Anthem, Inc. 66-0554720 0001156039 Caritos de dicina Prinizia Advantage del PR NA IPR bidlings, LLC Ownership. 100.000 Anthem, Inc. N JB671 Anthem, Inc. 66-055248 0001156039 Caritos ledicina Fanilia del Norte, LLC PR NIA. PHI MultiSalud, LLC Ownership. 100.000 Anthem, Inc. N	0671 Anthem.	Inc.		20-2076421		0001156039		CareMore Health System	CA	NIA	ATH Holding Company, LLC	Ownership		Anthem, Inc.	N	
JB671 Anthen, Inc. 66-0554720 0001156039 Castel ana Physician Services, LC PR NA. IPA Holdings, LC Onership 100.000 Anthen, Inc. N. 0671 Anthen, Inc. 66-055626 0001156039 Centros de Meloria Primaria Advantage del Morte, LLC PR NIA. Anthen, Inc. 000.00 Anthen, Inc. N. N. <td< td=""><td></td><td></td><td></td><td></td><td></td><td></td><td></td><td></td><td></td><td></td><td></td><td></td><td></td><td></td><td></td><td></td></td<>																
Op/1 Anthem, Inc. Ge-do65526 Opp1 (56039) Centros de Midicina Primaria Advantage del Norte, LLC PR NIA. PH MultiSalud, LLC Onership. 100.000 Anthem, Inc. Anthem, Inc. NIA. PH MultiSalud, LLC Onership. 100.000 Anthem, Inc. NIA. NIA. PH MultiSalud, LLC Onership. 100.000 Anthem, Inc. NIA. NIA. PH MultiSalud, LLC Onership. 100.000 Anthem, Inc. NIA. NIA. PH MultiSalud, LLC Onership. 100.000 Anthem, Inc. NIA. NIA. PH MultiSalud, LLC Onership. 100.000 Anthem, Inc. NIA.													100.000	Anthom Inc.		1
0671 Anthem, Inc. 66-059526 0001156039 Norte, LC PR NIA PH MultiSalud, LC Ownership, 100.000 Anthem, Inc. NIA 0671 Anthem, Inc. 66-059243 0001156039 Centros Nedicina Familiar del Norte, LC PR NIA PH MultiSalud, LC Ownership, 100.000 Anthem, Inc. NIA 0671 Anthem, Inc. 58-2217138 0001156039 Centros Nedicina Familiar del Norte, LC PR NIA Anthem, Inc. Ownership, 100.000 Anthem, Inc. NA 0671 Anthem, Inc. 39-1413702 0001156039 Claim Maagement Services, Inc. III NIA Anthem, Inc. Ownership, 100.000 Anthem, Inc. N 0671 Anthem, Inc. 16345 82-165423 0001156039 CCH4, LIC PR NIA Anthem, Inc. N										NIA	In A norunnya, LLU	omiol allip		Antrioit, IIIC.		
D671 Anthem, Inc. 66-0519243 0001156039 Centros Mediciona Familiar del Norte, LLC PR. NIA PH Multisalud, LLC Oumership. 100.000 Anthem, Inc. N .0671 Anthem, Inc. 66-0530940 0001156039 Centros Medicios Unidos del Oeste, LLC PR. NIA PH Multisalud, LLC Ownership. 100.000 Anthem, Inc. N N .0671 Anthem, Inc. 39-421732 0001156039 Certicos Miclos Shice Structures, Inc. A NIA PH Multisalud, LLC Ownership. 100.000 Anthem, Inc. N .N			1				1					I			1	1
John Anthem, Inc. Be-0530940 O001156039 Centros Medicos dul Oeste, LLC PR NIA. PHM Multi Histud, LLC Ownership 100.000 Anthem, Inc. N J671 Anthem, Inc. 33-H13702 0001156039 Carulean Companies, Inc. NI Anthem Holding Corp. 0wnership 100.000 Anthem, Inc. N																
John Anthem, Inc. Be-0530940 O001156039 Centros Medicos dul Oeste, LLC PR NIA. PHM Multi Histud, LLC Ownership 100.000 Anthem, Inc. N J671 Anthem, Inc. 33-H13702 0001156039 Carulean Companies, Inc. NI Anthem Holding Corp. 0wnership 100.000 Anthem, Inc. N	0671 Anthem.	Inc		66-0519243		0001156039		Centros Medicina Familiar del Norte, LLC	PR	NIA	PHM MultiSalud, LLC	Ownership		Anthem, Inc.	N	
Job 71 Anthem, Inc. SB-2217138 0001156039 Cerulean Companies, Inc. GA NIA Anthem Holding Corp. Ownership. 100.000 Anthem, Inc. N. 0671 Anthem, Inc. 39-1413702 0001150039 CCIA, LLC NIA Bauership. 100.000 Anthem, Inc. N. N. .0671 Anthem, Inc. .16345 82-1853423 0001156039 CCHA, LLC .N. N. .N.							1									1
Jobs Anthem, Inc. 39-1413702 0001156039 Claim Management Services, Inc. WI NIA Blue Cross Blue Shield of Wisconsin Ownership 100.000 Anthem, Inc. N. .0671 Anthem, Inc. .16345 82-1853423																1
.0671 Anthem, Inc. .16345 82–1853423 .0001156039																[]
.0671 Anthem, Inc.												•				
				82-1853423												0102
	0671 Anthem.	Inc				0001156039		CHCS IPA, Inc.	NY	NIA	Beacon Health Options, Inc.	Ownership		Anthem, Inc.	N	
	0671 Anthem	Inc.		66-0947900				Clinica Todo Salud-Aibonito IIC	PR			Ownership	100 000	Anthem. Inc.	N	1 1
																1
																{
	0671 Anthem,	Inc		66-0964118		0001156039			PR	NIA	MSU Holdings, LLC	Uwnership	100.000	Anthem, Inc.	N	
								Community Care Health Plan of Louisiana, Inc.							1	1 1
	0671 Anthem	Inc.	14064	26-4674149		0001156039			LA	I A	Anthem Partnership Holding Company, IIC	Ownership	75.000	Anthem. Inc.	N	0104
								Community Care Health Plan of Nebracks Inc.								
Compcare Health Services Insurance																
	0671 Anthem,	Inc	10345	31-1440175		0001156039			0H	IA	AIH Holding Company, LLC	Uwnership	100.000	Anthem, Inc.	N	·····
								Compcare Health Services Insurance							1	
	0671 Anthem	Inc.	95693	39-1462554		0001156039	1		WI	IA	Blue Cross Blue Shield of Wisconsin	Ownership	100.000	Anthem, Inc.	N	
								l k ,							1	1

1	2	3	4	5	6	7	8	9	10	11	12	13	14	15	16
	2	5	4	5	0	7	0	9	10	11		If	14	15	10
											Туре				
											of Control	Control			
											(Ownership,	is		ls an	
						Name of Securities			Relation-		Board,	Owner-		SCA	
						Exchange		Domi-	ship		Management,	ship		Filina	
		NAIC				if Publicly Traded	Names of	ciliary	to		Attorney-in-Fact,	Provide		Re-	
Group		Company	ID	Federal		(U.S. or	Parent, Subsidiaries	Loca-	Reporting	Directly Controlled by	Influence,	Percen-	Ultimate Controlling	quired?	,
Code	Group Name	Company	Number	RSSD	CIK	International)	Or Affiliates	tion	Entity	(Name of Entity/Person)	Other)	tage	Entity(ies)/Person(s)	(Y/N)	*
		Code		R99D		international)					÷			(1/N)	
0671	Anthem, Inc.		20-0334650		0001156039		Crossroads Acquisition Corp.	DE	NIA	Anthem Holding Corp.	Ownership		Anthem, Inc.	N	
0671	Anthem, Inc.		82-3027094		0001156039		DBG Holdings, Inc.	IN	NIA	Anthem, Inc.	Ownership		Anthem, Inc.	N	
	Anthem, Inc		41-1905556		0001156039		DeCare Analytics, LLC	MN	NIA	DeCare Dental, LLC	Ownership		Anthem, Inc.	N	
0671	Anthem, Inc		02-0574609		0001156039		DeCare Dental Health International, LLC	MN	NIA	DeCare Dental, LLC	Ownership	100.000	Anthem, Inc	N	
0671	Anthem, Inc				0001156039		DeCare Dental Insurance Ireland, Ltd	IRL	NIA	DeCare Dental, LLC	Ownership		Anthem, Inc	N	
0671	Anthem, Inc		73-1665525		0001156039		DeCare Dental Networks, LLC	MN	NIA	DeCare Dental, LLC	Ownership	100.000	Anthem, Inc	N	
0671	Anthem, Inc		01-0822645		0001156039		DeCare Dental, LLC	MN	NIA	Anthem Holding Corp	Ownership		Anthem, Inc	N	
0671	Anthem, Inc				0001156039		DeCare Operations Ireland, Limited	IRL	NIA	DeCare Dental, LLC	Ownership	100.000	Anthem, Inc.	N	
0671	Anthem, Inc		20-0660775		0001156039		Delivery Network, LLC	FL	NIA	Highland Acquisition Holdings, LLC	Ownership		Anthem, Inc.	N	
0671	Anthem, Inc		26-2544715		0001156039		Designated Agent Company, Inc.	KY	NIA	Anthem Health Plans of Kentucky, Inc	Ownership	100.000	Anthem, Inc.	N	
	Anthem, Inc.		27-2844373		0001156039		EasyScripts Cutler Bay, LLC	FL	NIA	Highland Acquisition Holdings, LLC	Ownership		Anthem, Inc.	N	
0671	Anthem, Inc		26-2974996		0001156039		EasyScripts Hialeah, LLC	FL	NIA	Highland Acquisition Holdings, LLC	Ownership		Anthem, Inc.	N	
0671	Anthem, Inc		30-0478573		0001156039		EasyScripts LLC	FL	NIA	Highland Acquisition Holdings, LLC	Ownership	100.000	Anthem, Inc.	N	
0671	Anthem, Inc		46-0613819		0001156039		EasyScripts Westchester, LLC	FL	NIA	Highland Acquisition Holdings, LLC	Ownership	100.000	Anthem, Inc.	N	
0671	Anthem, Inc		13-3934328		0001156039		EHC Benefits Agency, Inc.	NY	NIA	WellPoint Holding Corp	Ownership		Anthem, Inc.	N	
0671	Anthem, Inc.		23-7391136		0001156039		Empire HealthChoice Assurance, Inc.	NY	UDP	WellPoint Holding Corp	Ownership		Anthem, Inc.	N	
0671	Anthem, Inc.	95433	13-3874803		0001156039		Empire HealthChoice HMO, Inc.	NY	RE	Empire HealthChoice Assurance, Inc.	Ownership		Anthem, Inc.	N	
0671	Anthem. Inc.	16244	82-1454637		0001156039		Empower Healthcare Solutions, LLC	AR	IA	Beacon Health Options, Inc.	Ownership	16.600	Anthem, Inc.	N	0115
	Anthem, Inc.		26-4286154		0001156039		Federal Government Solutions, LLC		NIA	ATH Holding Company, LLC	Ownership	100.000	Anthem, Inc.	N	
0671	Anthem, Inc.		54-1230110		0001156039		FHC Health Systems, Inc.	VA	NIA	Beacon Health Vista Parent, Inc.	Ownership	100.000	Anthem, Inc.	N	
	Anthem, Inc.		41-2128275		0001156039		Freedom Health, Inc.	FL	ΙΑ	AMERIGROUP Corporation	Ownership	100.000	Anthem, Inc.	N	
.0671	Anthem, Inc.		95-2907752		0001156039		Golden West Health Plan. Inc.	CA	IA	WellPoint California Services, Inc.	Ownership	100.000	Anthem, Inc.	N	0101
0671	Anthem, Inc.		84-4672692		0001156039		GR Health Solutions LLC	PA	NIA	Anthem Partnership Holding Company, LLC	Ownership		Anthem, Inc.	N	
			01 10/2002							Blue Cross Blue Shield Healthcare Plan of	owner ownp		,,		
0671	Anthem. Inc.		58-1473042		0001156039		Greater Georgia Life Insurance Company	GA	ΙΑ	Georgia. Inc.	Ownership	100.000	Anthem, Inc.	N	
	Anthem, Inc.		30-0326654		0001156039		Group Retiree Health Solutions, Inc.	PA	IA.	GR Health Solutions LLC	Owner ship	100.000	Anthem, Inc.	N	0102
0671	Anthem, Inc.	12012	66-0695527		0001156039		Grupo Advantage del Oeste, LLC	PR	NIA	PHM MultiSalud. LLC	Ownership	100.000	Anthem, Inc.	N	
	Anthem, Inc.		66-0927403		0001156039		Grupo Advantage Metro, LLC	PR	NIA	PHM MultiSalud, LLC	Ownership	100.000	Anthem, Inc.	N.	
0671	Anthem Inc		51-0365660		0001156039		Health Core, Inc.	DE	NIA	Arcus Enterprises, Inc.	Ownership	100.000	Anthem Inc	N	
	Anthem, Inc.		54-1237939		0001156039		Health Management Corporation	VA	NIA	Southeast Services, Inc.	Ownership	100.000	Anthem, Inc.	N	
0671	Anthem, Inc.		36-3897701		0001156039		Health Ventures Partner, L.L.C.	IL	NIA	UNICARE National Services, Inc.	Ownership		Anthem, Inc.	N	
	Anthem, Inc.	95169	54-1356687		0001156039	•••••	HealthKeepers. Inc.	VA	IA	Anthem Southeast, Inc.	Ownership		Anthem, Inc.	N	
0671	Anthem, Inc.		54-1356687		0001156039		HealthKeepers, Inc.	VA	IA	UNICARE National Services. Inc.	Ownership		Anthem, Inc.	N	
	Anthem, Inc.	96475	43-1616135		0001156039	•••••	HealthLink HMO, Inc.	VA MO	IA	HealthLink. Inc.	Ownership	100.000	Anthem, Inc.		
		904/5												N	
0671 0671	Anthem, Inc Anthem, Inc.	16574	43-1364135 13-3865627		0001156039 0001156039		HealthLink, Inc HealthPlus HP. LLC	IL NY	NIA IA	RightCHOICE Managed Care, Inc.	Ownership Ownership	100.000 100.000	Anthem, Inc	N	0100
0671	Anthem, Inc. Anthem, Inc.		20-0982649		0001156039			NY FL	IA	AMERIGROUP Corporation	Ownership Ownership	100.000	Anthem, Inc.	N	
		10122					HealthSun Health Plans, Inc.			AMERIGROUP Corporation				N	
0671	Anthem, Inc.		46-5250294		0001156039		HealthSun Physicians Network, LLC	FL	NIA	Delivery Network, LLC	Ownership		Anthem, Inc.	N	
0671	Anthem, Inc.		46-3434016		0001156039		HealthSun Physicians Network I, LLC	FL	NIA	HealthSun Physicians Network, LLC	Ownership		Anthem, Inc.	N	
0671	Anthem, Inc.	78972	86-0257201		0001156039		Healthy Alliance Life Insurance Company	MO	IA	RightCHOICE Managed Care, Inc.	Ownership		Anthem, Inc.	N	
0671	Anthem, Inc.		47-3953545		0001156039		HEP AP Holdings, Inc.	DE	NIA	Imaging Management Holdings, L.L.C.	Ownership		Anthem, Inc.	N	
0671	Anthem, Inc		81-3471305		0001156039		Highland Acquisition Holdings, LLC	DE	NIA	Highland Intermediate Holdings, LLC	Ownership	100.000	Anthem, Inc	N	
0671	Anthem, Inc		81-3487249		0001156039		Highland Intermediate Holdings, LLC	DE	NIA	Highland Investor Holdings, LLC	Ownership	100.000	Anthem, Inc.	N	
0671	Anthem, Inc		81-3493196		0001156039		Highland Investor Holdings, LLC	DE	NIA	ATH Holding Company, LLC	Ownership		Anthem, Inc	N	0107
0671	Anthem, Inc		81-3493196		0001156039		Highland Investor Holdings, LLC	DE	NIA	AMERIGROUP Corporation	Ownership	2.000	Anthem, Inc.	N	0107
								1		Rocky Mountain Hospital and Medical	1			1	
0671	Anthem, Inc	95473	84-1017384		0001156039		HMO Colorado, Inc	C0	IA	Service, Inc	Ownership	100.000	Anthem, Inc.	N	
0671	Anthem, Inc	95358	37-1216698		0001156039		HMO Missouri, Inc	MO	IA	RightCHOICE Managed Care, Inc	Ownership	100.000	Anthem, Inc.	N	
0671	Anthem, Inc.		83-2158120		0001156039		IEC Group Holdings, Inc.	ID	NIA	ATH Holding Company, LLC	Ownership		Anthem, Inc.	N	
0671	Anthem, Inc.		82-0497661		0001156039		IEC Group, Inc. d/b/a AmeriBen	ID	NIA	IEC Group Holdings, Inc.	Ownership		Anthem, Inc.	N	
.0671	Anthem, Inc.		75-2619605		0001156039		Imaging Management Holdings, L.L.C.	DE	NIA	ATH Holding Company, LLC	Ownership		Anthem, Inc.	N	
0671	Anthem, Inc.		82-3062245		0001156039		IngenioRX, Inc.	IN	NIA	DBG Holdings, Inc.	Ownership		Anthem, Inc.	N.	
0671	Anthem. Inc.		66-0884762		0001156039		InHealth Management, LLC	PR	NIA	MSO Holdings, LLC	Ownership	100.000	Anthem, Inc.	N	
0671	Anthem, Inc.		66-0959260		0001156039		IPA Holdings. LLC	PR	NIA	MSO Holdings, LLC	Owner ship	100.000	Anthem, Inc.	N	
														<u></u>	1

1	2	3	4	5	6	7	8	9	10	11	12	13	14	15	16
											Туре	lf			
											of Control	Control			
											(Ownership,	is		ls an	
						Name of Securities			Relation-		Board,	Owner-		SCA	
						Exchange		Domi-	ship		Management,	ship		Filing	
		NAIC				if Publicly Traded	Names of	ciliary	to		Attorney-in-Fact,	Provide		Re-	
Grou		Company	ID	Federal		(U.S. or	Parent, Subsidiaries	Loca-	Reporting	Directly Controlled by	Influence,	Percen-	Ultimate Controlling	quired?	,
Code		Code	Number	RSSD	CIK	International)	Or Affiliates	tion	Entity	(Name of Entity/Person)	Other)	tage	Entity(ies)/Person(s)	(Y/N)	*
	Anthem. Inc.	Code	98-1397080	ROOD	0001156039	international)	Legato Health Technologies LLP	IN	NIA	Legato Holdings I. Inc.	Ownership	100.000	Anthem, Inc.	(1/N)	0105
0671	Anthem, Inc.		. 90-139/000		0001156039		Legato Health Technologies Ireland, Ltd	IRL	NIA	Legato Holdings I, Inc.	Ownership		Anthem, Inc.	N	
	Anthem, Inc.				0001100039		Legato Health Technologies Philippines, Inc.	IRL	NIA	Legato Hordings I, Inc.	owner snip		Anthem, Inc.		
0671	Anthem. Inc.		98-1490582		0001156039		Legato nearth recinorogres rinrippines, ne.	PHL	NIA	Legato Holdings I, Inc	Ownership.	100.000	Anthem, Inc.	N	
0671	Anthem, Inc.		. 50 1450502		0001156039		Legato Health Technologies Puerto Rico, LLC	PR	NIA	Legato Holdings I, Inc.	Ownership	100.000	Anthem, Inc.	N N	
0671	Anthem, Inc.		82-3030791		0001156039		Legato Holdings I, Inc.	IN	NIA	Anthem, Inc.	Owner ship.		Anthem, Inc.	N	
0671	Anthem. Inc.		82-3031178		0001156039		Legato Holdings II, LLC	IN	NIA	Legato Holdings I, Inc.	Ownership	100.000	Anthem, Inc.	N	
0671	Anthem. Inc.		87-2164713		0001156039		Legato Health Technologies, U.S., Inc	IN	NIA	Legato Holdings I, Inc.	Ownership.	100.000	Anthem, Inc.	N	
	Anthem, Inc.		02-0581429		0001156039		Living Complete Technologies, Inc.	MD	NIA	ATH Holding Company, LLC	Ownership		Anthem, Inc.	N	
0671	Anthem, Inc		. 04-3307857		0001156039		Massachusetts Behavioral Health Partnership .	MA	NIA	Beacon Health Options, Inc	Ownership		Anthem, Inc.	N	0111
0671	Anthem, Inc.		04-3307857		0001156039		Massachusetts Behavioral Health Partnership	MA	NIA	OPTIONS Health Care, Inc.	Ownership		Anthem, Inc.	N	0111
					1					Anthem Health Plans of New Hampshire, Inc.					
0671	Anthem, Inc		02-0494919		0001156039		Matthew Thornton Health Plan, Inc	NH	IA		Ownership		Anthem, Inc.	N	
0671	Anthem, Inc		. 66-0823267		0001156039		Medical Dental Network Management, LLC	PR	NIA	MMM Holdings, LLC	Ownership		Anthem, Inc.	N	
										Compcare Health Services Insurance					
0671	Anthem, Inc		. 39–2013971		0001156039		Meridian Resource Company, LLC	WI	NIA	Corporation	Ownership		Anthem, Inc.	N	
0671	Anthem, Inc		20-5862801		0001156039		Missouri Care, Incorporated	MO	IA	ATH Holding Company, LLC	Ownership		Anthem, Inc.	N	
0671	Anthem, Inc.		66-0588600		0001156039		MMM Healthcare, LLC	PR	IA	MMM Holdings, LLC	Ownership		Anthem, Inc.	N	
0671	Anthem, Inc.		. 66-0649625		0001156039		MMM Holdings, LLC	PR	NIA	MMM Puerto Rico, Inc	Ownership		Anthem, Inc.	N	
0671	Anthem, Inc.		66-0653763		0001156039		MMM Multi Health, LLC	PR	IA	MMM Holdings, LLC	Owner ship		Anthem, Inc.	N	
0671	Anthem, Inc.		. 66-0794203		0001156039		MMM Puerto Rico, Inc.	PR	NIA	ATH Holding Company, LLC	Owner ship		Anthem, Inc.	N	
0671	Anthem, Inc.		. 82-4684953		0001156039		Momentum Health Partners, LLC	NC	NIA	Anthem Partnership Holding Company, LLC	Ownership		Anthem, Inc.	N	0102
0671	Anthem, Inc		. 66-0645750		0001156039		MSO Holdings, LLC	PR	NIA	MMM Puerto Rico, Inc.	Ownership		Anthem, Inc.	N	
0671	Anthem, Inc.		. 66-0719637		0001156039		MSO of Puerto Rico, LLC	PR	NIA	MSO Holdings, LLC	Ownership		Anthem, Inc	N	
0671	Anthem, Inc. Anthem, Inc.		. 84-1811105 47-4671638		0001156039		myNEXUS Holdings, Inc. MyNexus, Inc.	DE DE	NIA NIA	ATH Holding Company, LLC mvNEXUS Management. Inc.	Ownership Ownership		Anthem, Inc.	N	
0671	Anthem, Inc. Anthem, Inc.		. 47-467 1638 . 84-1801030		0001156039		myNexus, Inc. myNEXUS Management. Inc.	DE	NIA	myNEXUS Management, Inc. myNEXUS Holdings, Inc.	Ownership		Anthem, Inc.	N	
0671	Anthem, Inc.		81-4603181		0001156039		myNEXUS NPHO of TEXAS	DE TX	NIA NIA	MyNexus. Inc.	Ownership	100.000	Anthem, Inc.	N	
0671	Anthem, Inc.		. 85-0541810		0001156039		myNEXUS NY IPA. LLC	NY	NIA	MyNexus, Inc.	Ownership		Anthem, Inc.	N	
0671	Anthem, Inc.		83-0892028		0001156039		Nash Holding Company, LLC	DE	NIA	ATH Holding Company, LLC	Owner ship	100.000	Anthem, Inc.		
0671	Anthem, Inc.		35-1840597		0001156039		National Government Services, Inc.	IN	NIA	Federal Government Solutions. LLC	Owner ship.	100.000	Anthem, Inc.	N	
	Anthem, Inc.		04-2919509		0001156039		New England Research Institute, Inc.	MA	NIA	Health Core. Inc.	Ownership	100.000	Anthem, Inc.	N	
0671	Anthem, Inc.		81-5476630		0001156039		NGS Federal. LLC	IN	NIA	Federal Government Solutions. LLC	Owner ship	100.000	Anthem, Inc.	N	
							North Florida Behavioral Health Partners,						,		
0671	Anthem, Inc.		. 20-1847098		0001156039		Inc.	FL	NIA	Beacon Health Options, Inc	Ownership		Anthem, Inc.	N	0113
0671	Anthem, Inc.		20-1336412		0001156039		Optimum Healthcare, Inc.	FL	IA	AMERIGROUP Corporation	Ownership		Anthem, Inc.	N	
0671	Anthem, Inc		. 54-1826967		0001156039		OPTIONS Health Care, Inc.	DE	NIA	Beacon Health Options, Inc	Ownership		Anthem, Inc.	N	
0671	Anthem, Inc.		95-4249368		0001156039		Park Square Holdings, Inc.	CA	NIA	WellPoint California Services, Inc	Ownership		Anthem, Inc.	N	
0671	Anthem, Inc		. 95-4386221		0001156039		Park Square I, Inc.	CA	NIA	WellPoint California Services, Inc	Ownership		Anthem, Inc.	N	
0671	Anthem, Inc		. 95-4249345		0001156039		Park Square II, Inc	CA	NIA	WellPoint California Services, Inc	Ownership		Anthem, Inc	N	
0671	Anthem, Inc		. 27-1991772		0001156039		Pasteur Medical Bird Road, LLC	FL	NIA	Highland Acquisition Holdings, LLC	Ownership		Anthem, Inc.	N	
0671	Anthem, Inc		. 20-2749389		0001156039		Pasteur Medical Center, LLC	DE	NIA	Highland Acquisition Holdings, LLC	Ownership		Anthem, Inc.	N	
0671	Anthem, Inc.		. 27-1366915		0001156039		Pasteur Medical Cutler Bay, LLC	FL	NIA	Highland Acquisition Holdings, LLC	Owner ship		Anthem, Inc.	N	
0671	Anthem, Inc.		. 20-0610128		0001156039		Pasteur Medical Group, LLC	FL	NIA	Highland Acquisition Holdings, LLC	Owner ship		Anthem, Inc.	N	
0671	Anthem, Inc.		. 37-1668303		0001156039		Pasteur Medical Hialeah Gardens, LLC	FL	NIA	Highland Acquisition Holdings, LLC	Ownership		Anthem, Inc.	N	
0671	Anthem, Inc.		. 47-3464152		0001156039		Pasteur Medical Kendall, LLC	FL	NIA	Highland Acquisition Holdings, LLC	Ownership		Anthem, Inc.	N	
0671	Anthem, Inc.		. 27-2810478		0001156039		Pasteur Medical Management, LLC	FL	NIA	Highland Acquisition Holdings, LLC	Ownership		Anthem, Inc.	N	
0671	Anthem, Inc.		. 33-1217936		0001156039		Pasteur Medical Miami Gardens, LLC	FL	NIA	Highland Acquisition Holdings, LLC	Ownership		Anthem, Inc.	N	
0671 0671	Anthem, Inc Anthem, Inc.		. 27-2651017 26-0813665		0001156039		Pasteur Medical North Miami Beach, LLC	FL	NIA	Highland Acquisition Holdings, LLC	Ownership		Anthem, Inc	N N	
0671	Anthem, Inc. Anthem. Inc.		. 26-0813665 66-0693134		0001156039		Pasteur Medical Partners, LLC PHM Healthcare Solutions, Inc.	FL	NIA	Highland Acquisition Holdings, LLC Physician Group Practices, LLC	Ownership Ownership		Anthem, Inc.		
0671	Anthem, Inc. Anthem. Inc.		. 66-0693134		0001156039		PHM Healthcare Solutions, Inc PHM IntraHospital Physician Group, LLC	PR PR	NIA NIA	Physician Group Practices, LLC PHM MultiSalud. LLC			Anthem, Inc.	N	
0671	Anthem, Inc. Anthem. Inc.		. 66-0864220		0001156039		PHM IntraHospital Physician Group, LLC PHM Multidisciplinary Clinic Arecibo LLC	PK PR	NIA NIA	PHM MultiSalud, LLC PHM MultiDisciplinary Clinic, LLC	Ownership Ownership		Anthem, Inc.	N N	
0671	Anthem, Inc.		66-0812014		0001156039		PHM Multidisciplinary Clinic Arecido LLC PHM Multidisciplinary Clinic Aquadilla LLC	PR PR	NIA NIA	PHM MultiDisciplinary Clinic, LLC PHM MultiDisciplinary Clinic, LLC	Ownership	100.000	Anthem, Inc.	N	
	Anthem, Inc.		. 00-00119/0		0001100039		Frim multiulsciplinary clinic Aguadilla LLC	rn	NIA	rnw wullivisciplinary ulinic, LLU	Uwiter Sillp		AITLINENI, ITIC.	N	

1	2	3	4	5	6	7	8	9	10	11	12	13	14	15	16
	-	°,	·	°	°	·	Ũ	Ŭ			Type	lf			
											of Control	Control			
											(Ownership.	is		ls an	
						Name of Securities			Relation-		(SCA	
								D			Board,	Owner-			
						Exchange		Domi-	ship		Management,	ship		Filing	
		NAIC				if Publicly Traded	Names of	ciliary	to		Attorney-in-Fact,	Provide		Re-	
Group		Company	ID	Federal		(U.S. or	Parent, Subsidiaries	Loca-	Reporting	Directly Controlled by	Influence,	Percen-	Ultimate Controlling	quired?	2
Code	Group Name	Code	Number	RSSD	CIK	International)	Or Affiliates	tion	Entity	(Name of Entity/Person)	Other)	tage	Entity(ies)/Person(s)	(Y/N)	*
0671 A	nthem, Inc.		66-0925853		0001156039		PHM Multidisciplinary Clinic Cabo Rojo LLC	PR	NIA	PHM MultiDisciplinary Clinic, LLC	Ownership	100.000	Anthem, Inc.	N	
0671 A	nthem, Inc.		66-0859950		0001156039		PHM MultiDisciplinary Clinic, LLC	PR	NIA	PHM MultiSalud, LLC	Ownership	100.000	Anthem, Inc.	N	
0671 A	nthem, Inc.		66-0764408		0001156039		PHM Multidisciplinary Clinic Guayama LLC	PR		PHM MultiDisciplinary Clinic, LLC	Ownership	100.000	Anthem, Inc.	N	
	nthem, Inc		66-0949111		0001156039		PHM Multidisciplinary Clinic Maunabo LLC	PR	NIA	PHM MultiDisciplinary Clinic, LLC	Ownership		Anthem, Inc.	N	
0671 A	nthem, Inc.		66-0867882		0001156039		PHM MultiSalud, LLC	PR	NIA	Physician Group Practices, LLC	Ownership	100.000	Anthem, Inc.	N	
	nthem, Inc.		66-0864171		0001156039		PHM Specialty Network, LLC	PR	NIA	PHM MultiSalud, LLC	Ownership		Anthem, Inc.	N	
	nthem, Inc		66-0960976		0001156039		Physician Group Practices, LLC	PR	NIA	IPA Holdings, LLC	Ownership	100.000	Anthem, Inc.	N	
0671 A	nthem, Inc.		66-0592131		0001156039		PMC Medicare Choice, LLC	PR	IA	MMM Holdings, LLC	Ownership		Anthem, Inc.	N	
0671 A	nthem, Inc		56-2396739		0001156039		Resolution Health, Inc.	DE	NIA	Anthem Southeast, Inc.	Ownership		Anthem, Inc.	N	
0671 A	nthem, Inc.		47-0851593		0001156039		RightCHOICE Managed Care, Inc.	DE	NIA	Anthem Holding Corp.	Ownership	100.000	Anthem, Inc.	N	
							Rocky Mountain Hospital and Medical Service,								
0671 A	nthem, Inc.		84-0747736		0001156039		Inc.	CO	IA	ATH Holding Company, LLC	Ownership	100.000	Anthem, Inc.	N	
	nthem, Inc		20-0473316		0001156039		SellCore, Inc.	DE	NIA	Anthem, Inc	Ownership		Anthem, Inc.	N	
0671 A	nthem, Inc		27-0945036		0001156039		Simply Healthcare Plans, Inc	FL	IA	AMERIGROUP Corporation	Ownership	100.000	Anthem, Inc.	N	
0671 A	nthem, Inc		55-0712302		0001156039		Southeast Services, Inc.	VA	NIA	Anthem Southeast, Inc.	Ownership	100.000	Anthem, Inc.	N	
	nthem, Inc		45-4071004		0001156039		State Sponsored Services, Inc.	IN		UNICARE Specialty Services, Inc.	Ownership	100.000	Anthem, Inc.	N	
	nthem, Inc		35-1835818		0001156039		The Anthem Companies, Inc.	IN	NIA	ATH Holding Company, LLC	Ownership		Anthem, Inc.	N	
0671 A	nthem, Inc		45-5443372		0001156039		The Anthem Companies of California, Inc	CA		ATH Holding Company, LLC	Ownership	100.000	Anthem, Inc.	N	
0671 A	nthem, Inc				0001156039		TriaDD NY, LLC dba MyCompass	NY	NIA	Alliance Care Management, LLC	Ownership		Anthem, Inc	N	0117
	nthem, Inc		43-1967924		0001156039		TrustSolutions, LLC	WI	NIA	Federal Government Solutions, LLC	Ownership	100.000	Anthem, Inc.	N	
0671 A	nthem, Inc	11810	84-1620480		0001156039		UNICARE Health Plan of West Virginia, Inc	WV	IA	UNICARE National Services, Inc	Ownership	100.000	Anthem, Inc	N	
	nthem, Inc		36-3899137		0001156039		UNICARE III inois Services, Inc.	IL	NIA	UNICARE National Services, Inc.	Ownership	100.000	Anthem, Inc.	N	
	nthem, Inc	80314	52-0913817		0001156039		UNICARE Life & Health Insurance Company	IN	IA	UNICARE National Services, Inc	Ownership	100.000	Anthem, Inc	N	
	nthem, Inc		95-4635507		0001156039		UNICARE National Services, Inc.	DE	NIA	Anthem Holding Corp	Ownership	100.000	Anthem, Inc	N	
	nthem, Inc		77-0494551		0001156039		UNICARE Specialty Services, Inc	DE	NIA	Anthem Holding Corp	Ownership	100.000	Anthem, Inc	N	
	nthem, Inc		45-4238555		0001156039		ValueOptions Federal Services, Inc	VA		Beacon Health Options, Inc	Ownership	100.000	Anthem, Inc	N	
	nthem, Inc		20-8819392		0001156039		ValueOptions of Kansas, Inc	KS	NIA	Beacon Health Options, Inc	Ownership	100.000	Anthem, Inc	N	
	nthem, Inc		46-2053405		0001156039		ValueOptions of New Jersey, Inc	NJ	IA	Beacon Health Options, Inc	Ownership	100.000	Anthem, Inc	N	
	nthem, Inc	95799	75-2749263		0001156039		ValueOptions of Texas, Inc	TX	IA	Beacon Health Options, Inc	Ownership	100.000	Anthem, Inc	N	
	nthem, Inc		82-3300542		0001156039		Valus, Inc	IN		DBG Holdings, Inc	Ownership	100.000	Anthem, Inc	N	
	nthem, Inc		66-0865037		0001156039		VITA CARE, LLC	PR		MSO Holdings, LLC	Ownership	100.000	Anthem, Inc	N	
	nthem, Inc		20-0660563		0001156039		WellMax Health Medical Centers, LLC	FL		Delivery Network, LLC	Ownership	100.000	Anthem, Inc	N	
	nthem, Inc		20-0660644		0001156039		WellMax Health Physicians Network, LLC	FL		Delivery Network, LLC	Ownership	100.000	Anthem, Inc.	N	
	nthem, Inc.		20-4405193		0001156039		WellPoint Acquisition, LLC	IN	NIA	Anthem, Inc.	Ownership	100.000	Anthem, Inc.	N	
	nthem, Inc		95-4640531		0001156039		WellPoint California Services, Inc	DE	NIA	Anthem Holding Corp.	Ownership	100.000	Anthem, Inc.	N	
	nthem, Inc		95-4657170		0001156039		WellPoint Dental Services, Inc.	DE	NIA	UNICARE Specialty Services, Inc	Ownership	100.000	Anthem, Inc.	N	
	nthem, Inc		81-2874917		0001156039		WellPoint Health Solutions, Inc	DE	NIA	Federal Government Solutions, LLC	Ownership	100.000	. Anthem, Inc	N	
0671 A	nthem, Inc		20-3620996		0001156039		WellPoint Holding Corp	DE	UIP	Anthem, Inc	Ownership	100.000	Anthem, Inc	N	
							WellPoint Information Technology Services,	1							
	nthem, Inc		45-2736438		0001156039		Inc	CA	NIA	Blue Cross of California	Ownership	100.000	Anthem, Inc	N	
	nthem, Inc		36-4595641		0001156039		WellPoint Insurance Services, Inc	HI	NIA	Anthem, Inc	Ownership	100.000	. Anthem, Inc	N	
	nthem, Inc		47-2546820		0001156039		WellPoint Military Care Corporation	IN		Federal Government Solutions, LLC	Ownership	100.000	Anthem, Inc	N	
	nthem, Inc	15929	47-5569628		0001156039		Wisconsin Collaborative Insurance Company	WI	IA	Crossroads Acquisition Corp	Ownership		Anthem, Inc	N	0110
0671 A	nthem, Inc		47-3025203		0001156039		ZipDrug Inc.	DE	NIA	IngenioRx, Inc	Ownership	100.000	Anthem, Inc	N	
								1				1		1	

Asterisk	Explanation
0100	Insurer is deemed to be an insurance affiliate in column 10 and has an NAIC Company Code in column 3. However, it does not file an NAIC statutory statement because it is regulated by the New York State Department of Health.
0101	Insurer is deemed to be an insurance affiliate in column 10, but does not have an NAIC Company Code in column 3 because it is regulated by the California Department of Managed Health Care.
0102	50% owned by unaffiliated investors
0103	30.09% owned by unaffiliated investors

Asterisk	Explanation
0104	25% owned by an unaffiliated investor
0105	. Legato Health Technologies LLP is a Limited Liability Partnership formed under the laws of India, and is 99% owned by Legato Holdings I, Inc. an Indiana corporation, and 1% owned by Legato Holdings II, LLC, an Indiana Limited Liability company.
0106	. Legato Health Technologies Philippines, Inc. was incorporated under with the Republic of the Philippines, and is 100% owned by Legato Holdings I, Inc. an Indiana corporation.
0107	Highland Investor Holding LLC is a Limited Liability Company formed under the laws of Delaware, and is 98% owned by ATH Holding Company, LLC. an Indiana limited liability company, and Amerigroup Corporation holds the remaining 2% interest.
0108	Applied Pathways, LLC is a Limited Liability Company formed under the laws of Illinois, and is 53.52% owned by American Imaging Management, Inc. an Illinois limited liability company, and 46.48% owned by HEP AP Holdings, Inc., a Delaware corporation.
0109	Anthem Worker's Compensation, LLC is owned 75% by Anthem Blue Cross Life and Health Insurance Company and 25% by HealthLink, Inc.
0110	45% of WCIC is owned by Aurora Health Care, Inc. (non-affiliate) and 55% by Crossroads Acquisition Corp
0111	Massachusetts Behavioral Health Partnership is a General Partnership formed under the laws of Massachusetts, and is 50% owned by Beacon Health Options, Inc., a Virginia corporation, and 50% owned by OPTIONS Health Care, Inc., a Delaware corporation.
0112	Florida Health Partners, Inc. is 50% owned by Beacon Health Options, Inc. and 50% owned by Florida Behavioral Health, Inc. (non-affiliate)
0113	North Florida Behavioral Health Partners, Inc. is 50% owned by Beacon Health Options, Inc. and 50% owned by North Florida Behavioral Health Network, Inc. (non-affiliate)
0114	75% owned by an unaffiliated investor
0115	83.4% owned by unaffiliated investors
0116	5% owned by an unaffiliated investor
0117	TriaDD NY, LLC dba MyCompass (NY) is owned 25% by Alliance Care Management, LLC and 75% by non-affiliates.
0118	.] Blue Cross and Blue Shield of Kansas, Inc. and Blue Cross and Blue Shield of Kansas City (non affiliates), each own 5% of Amerigroup Kansas, Inc., with the remaining 90% owned by Anthem Partnership Holding Company, LLC.

SUPPLEMENTAL EXHIBITS AND SCHEDULES INTERROGATORIES

The following supplemental reports are required to be filed as part of your statement filing. However, in the event that your company does not transact the type of business for which the special report must be filed, your response of NO to the specific interrogatory will be accepted in lieu of filing a "NONE" report and a bar code will be printed below. If the supplement is required of your company but is not being filed for whatever reason enter SEE EXPLANATION and provide an explanation following the interrogatory questions.

Response

1. Will the Medicare Part D Coverage Supplement be filed with the state of domicile and the NAIC with this statement? ...

NO

Explanation:

- 1.
- Bar Code:
- 1. Medicare Part D Coverage Supplement [Document Identifier 365]



STATEMENT AS OF SEPTEMBER 30, 2021 OF THE Empire HealthChoice HMO, Inc. **OVERFLOW PAGE FOR WRITE-INS**

			Current Statement Date	9	4
		1	2	3	
				Net Admitted Assets	Prior Year Net
		Assets	Nonadmitted Assets	(Cols. 1 - 2)	Admitted Assets
2504.	Premium Tax Recoverable			1,278,947	1,574,458
2505.	New York Assessment				
2506.	State Income Tax Recoverable				0
2507.	Stop Loss Receivables (NY Regulation 4321, 4322 & 4327)				
2508.	Miscellaneous Receivables				
2509.	Blue Card Program Receivables				
2597.	Summary of remaining write-ins for Line 25 from overflow page	2.605.637	103,663	2.501.974	5.776.359

Additional Write-ins for Liabilities Line 23

			Current Period		Prior Year
		1	2	3	4
		Covered	Uncovered	Total	Total
2304.	Other Premium Liability				
2305.	Out of Area Program Payable			0	
2397.	Summary of remaining write-ins for Line 23 from overflow page	141,592	0	141,592	460,510

SCHEDULE A - VERIFICATION

	Real Estate		
		1	2
			Prior Year Ended
		Year to Date	December 31
1.	Book/adjusted carrying value, December 31 of prior year		
2.	Cost of acquired:		
	2.1 Actual cost at time of acquisition		
	2.2 Additional investment made after acquisition		
3.	Current year change in encumbrances		
4.	Total gain (loss) on disposals		
5.	Deduct amounts received on disposals		
6.	Total foreign exchange change in book/adjusted erving		
7.	Deduct current year's other than temporary impairment red sized		
8.	Deduct current year's depreciation		
9.	Book/adjusted carrying value at the end of current period (Lines 1+2+3+4-5+6-7-8)		
10.	Deduct total nonadmitted amounts		
11.	Statement value at end of current period (Line 9 minus Line 10)		

SCHEDULE B - VERIFICATION

	<u> </u>	1	2
		Year to Date	Prior Year Ended December 31
1.	Book value/recorded investment excluding accrued interest, December 31 of prior year		
2.	Cost of acquired:		
	2.1 Actual cost at time of acquisition		
	2.2 Additional investment made after acquisition		
3.	Capitalized deferred interest and other		
4.	Accrual of discount		
5.	Unrealized valuation increase (decrease)		
6.	Total gain (loss) on disposals		
7.	Deduct amounts received on disposals		
8.	Deduct amortization of premium and mortgage in test premium and monitore uses and the miting and the second se		
9.	Total foreign exchange change in book value/recursed involument exchange accrued atterest manual manual manual and the second se		
10.	Deduct current year's other than temporary impairment recognized		
11.	Book value/recorded investment excluding accrued interest at end of current period (Lines 1+2+3+4+5+6-7-8+9-10)		
12.	Total valuation allowance		
13.	Subtotal (Line 11 plus Line 12)		
14.	Deduct total nonadmitted amounts		
15.	Statement value at end of current period (Line 13 minus Line 14)		

SCHEDULE BA - VERIFICATION

	Other Long-Term Invested Assets	1	2
			Prior Year Ended
		Year to Date	December 31
1.	Book/adjusted carrying value, December 31 of prior year		
2.	Cost of acquired:		
	2.1 Actual cost at time of acquisition		
	2.2 Additional investment made after acquisition		
3.	Capitalized deferred interest and other		
4.	Accrual of discount		
5.	Unrealized valuation increase (decrease)		
6.	Total gain (loss) on disposals		
7.	Deduct amounts received on disposals		
8.	Deduct amortization of premium and depreciation		
9.	Total foreign exchange change in book/adjusted carrying value		
10.	Deduct current year's other than temporary impairment recognized		
11.	Book/adjusted carrying value at end of current period (Lines 1+2+3+4+5+6-7-8+9-10)		
12.	Deduct total nonadmitted amounts		
13.	Statement value at end of current period (Line 11 minus Line 12)		

SCHEDULE D - VERIFICATION

Bonds and Stocks

		1	2
			Prior Year Ended
		Year to Date	December 31
1.	Book/adjusted carrying value of bonds and stocks, December 31 of prior year		
2.	Cost of bonds and stocks acquired		
3.	Accrual of discount		
4.	Unrealized valuation increase (decrease)		(222,435)
5.	Total gain (loss) on disposals		
6.	Deduct consideration for bonds and stocks disposed of		
7.	Deduct amortization of premium	2,352,500	2,843,424
8.	Total foreign exchange change in book/adjusted carrying value		
9.	Deduct current year's other than temporary impairment recognized		
10.	Total investment income recognized as a result of prepayment penalties and/or acceleration fees		
11.	Book/adjusted carrying value at end of current period (Lines 1+2+3+4+5-6-7+8-9+10)		
12.	Deduct total nonadmitted amounts		
13.	Statement value at end of current period (Line 11 minus Line 12)	319,400,328	311,064,048

SCHEDULE D - PART 1B

Showing the Acquisitions, Dispositions and Non-Trading Activity During the Current Quarter for all Bonds and Preferred Stock by NAIC Designation

Daning th		2 2 r all Bonds and Prete	3	4	5	6	7	8
	Book/Adjusted		-		Book/Adjusted	Book/Adjusted	Book/Adjusted	Book/Adjusted
	Carrying Value	Acquisitions During	Dispositions During	Non-Trading Activity During	Carrying Value End of	Carrying Value End of	Carrying Value End of	Carrying Value December 31
NAIC Designation	Beginning of Current Quarter	Current Quarter	Current Quarter	Current Quarter	First Quarter	Second Quarter	Third Quarter	Prior Year
BONDS								
1. NAIC 1 (a)	213,525,073	8,144,464		(191,335).				
2. NAIC 2 (a)		8,183,008		(542,095)				
3. NAIC 3 (a)								
4. NAIC 4 (a)	0	2,393,628		(4,489)	0	0		
5. NAIC 5 (a)		0						
6. NAIC 6 (a)	0				0	0	0	
7. Total Bonds	315,861,549	18,842,149	14,567,289	(736,081)	316,977,301	315,861,549	319,400,328	311,064,048
PREFERRED STOCK								
8. NAIC 1	0				0	0	0	0
9. NAIC 2	0				0	0	0	0
10. NAIC 3	0				0	0	0	0
11. NAIC 4	0				0	0	0	0
12. NAIC 5	0				0	0	0	0
13. NAIC 6	0				0	0	0	0
14. Total Preferred Stock	0	0	0	0	0	0	0	0
15. Total Bonds and Preferred Stock	315,861,549	18,842,149	14,567,289	(736,081)	316,977,301	315,861,549	319,400,328	311,064,048

(a) Book/Adjusted Carrying Value column for the end of the current reporting period includes the following amount of short-term and cash equivalent bonds by NAIC designation:

Schedule DA - Part 1 - Short-Term Investments

Schedule DA - Verification - Short-Term Investments

Schedule DB - Part A - Verification - Options, Caps, Floors, Collars, Swaps and Forwards **NONE**

Schedule DB - Part B - Verification - Futures Contracts

ΝΟΝΕ

Schedule DB - Part C - Section 1 - Replication (Synthetic Asset) Transactions (RSATs) Open **NONE**

Schedule DB-Part C-Section 2-Reconciliation of Replication (Synthetic Asset) Transactions Open **NONE**

Schedule DB - Verification - Book/Adjusted Carrying Value, Fair Value and Potential Exposure of Derivatives

NONE

SCHEDULE E - PART 2 - VERIFICATION (Cash Equivalents)

	(Cash Equivalents)	1	2
		Year To Date	Prior Year Ended December 31
1.	Book/adjusted carrying value, December 31 of prior year		
2.	Cost of cash equivalents acquired		
3.	Accrual of discount		
4.	Unrealized valuation increase (decrease)		
5.	Total gain (loss) on disposals		(19,992)
6.	Deduct consideration received on disposals	104,000,001	
7.	Deduct amortization of premium		
8.	Total foreign exchange change in book/adjusted carrying value		
9.	Deduct current year's other than temporary impairment recognized		
10.	Book/adjusted carrying value at end of current period (Lines 1+2+3+4+5-6-7+8-9)	0	
11.	Deduct total nonadmitted amounts		
12.	Statement value at end of current period (Line 10 minus Line 11)	0	15,000,000

Schedule A - Part 2 - Real Estate Acquired and Additions Made

ΝΟΝΕ

Schedule A - Part 3 - Real Estate Disposed **NONE**

Schedule B - Part 2 - Mortgage Loans Acquired and Additions Made **NONE**

Schedule B - Part 3 - Mortgage Loans Disposed, Transferred or Repaid **NONE**

Schedule BA - Part 2 - Other Long-Term Invested Assets Acquired and Additions Made **NONE**

Schedule BA - Part 3 - Other Long-Term Invested Assets Disposed, Transferred or Repaid

ΝΟΝΕ

SCHEDULE D - PART 3

Show All Long-Term Bonds and Stock Acquired During the Current Quarter

-				Long-Term Bonds and Stock Acquired During the Current Quarter					·
1	2	3	4	5	6	7	8	9	10
									NAIC
									Designation
									NAIC
									Designation
									Modifier
									and
									SVO
					Number of			Paid for Accrued	Admini-
CUSIP			Date		Shares of			Interest and	strative
Identification	Description	Foreign	Acauired	Name of Vendor	Stock	Actual Cost	Par Value	Dividends	Symbol
011842-US-8	ALASKA ST INTERNATIONAL ARPTSR SERIES C 5.000% 10/01/29	. or origin		RBC DOMINION SECURITIES	otoon	.651.565	.500.000		1.E FE
30711X-JX-3	FANNIE MAE CAS SERIES 2017-C03 CLASS 1M2 3.086% 10/25/29			J P Morgan		1.236.800	1.203.333	2.893	
30711X-NX-8	FANNIE MAE CAS SERIES 2017-C05 CLASS 1M2 2.286% 01/25/29		07/21/2021	Barclavs		339.218	332.363		1.D
35563W-AH-7	FREDDIE MAC STACR SERIES 2017-003 GLASS M2 2.200% 01/23/30	-	07/22/2021	NOMURA SEC INTERNATIONAL INC					4.B FM
35564A-AK-7	FREDDIE MAG STACH SERIES 2018-UNA3 GLASS M2 1444 2.186% 09/25/48 FREDDIE MAC STACH SERIES 2018-HRP2 CLASS M2 144A 1.336% 02/25/47	• ••••••	07/22/2021	NUMURA SEC INTERNATIONAL INC					4.B FM 1.G FE
35564T-AH-3	FREDDIE MAC STACH SERIES 2018-PHP2 CLASS M2 144A 1.336% 02/25/44 FREDDIE MAC STACH SERIES 2019-DNA3 CLASS M2 144A 2.136% 07/25/49	• •••••	07/21/2021						4.B FM
35565A-AH-3		· ·····	07/21/2021 07/22/2021	Wells Fargo					4.B FM 3.B FM
		· ·····		NOMURA SEC INTERNATIONAL INC					
35565A-AH-3	FREDDIE MAC STACR SERIES 2019-DNA4 CLASS M2 144A 2.039% 10/25/49	.	07/22/2021						3.B FM
35565K-AH-1	. FREDDIE MAC STACR SERIES 2020-DNA2 CLASS M2 144A 1.936% 02/25/50		07/21/2021	Wells Fargo			1,245,000	,	4.B FM
3199999. Sub	total - Bonds - U.S. Special Revenues					5,079,179	4,862,557	6,361	
025286-AD-7	AMERICAN CREDIT ACCEPTANCE RE SERIES 2021-3 CLASS D 144A 1.340% 11/15/27		07/19/2021	Wells Fargo					2.B FE
03882K-AU-6	ARBOR MULTIFAMILY MORTGAGE SE SERIES 2021-MF3 CLASS AS 144A 2.748% 10/15/54			J P Morgan					1.A FE
05377R-DL-5	AVIS BUDGET RENTAL CAR FUNDIN SERIES 2019-2A CLASS A 144A 3.340% 09/22/25			Bank of America					1.A FE
05609J-AA-0				Barclays				0	1.A FE
16412X-AK-1	CHENIERE CORP CHRISTI HD SERIES 144A 2.742% 12/31/39			Various		485,298		0	2.C FE
23331A-BQ-1	D R HORTON INC 1.300% 10/15/26		07/29/2021	THE BANK OF NEW YORK MELLON		1,813,530	1,815,000	0	2.B FE
262104-AF-9	DRIVE AUTO RECEIVABLES TRUST SERIES 2021-2 CLASS D 1.390% 03/15/29			Salomon Bros		719,907	720.000		2.C FE
262108-AF-0	DRIVE AUTO RECEIVABLES TRUST SERIES 2021-1 CLASS D 1.450% 01/16/29			RBC DOMINION SECURITIES					2.B FE
29365T-AL-8	ENTERGY TEXAS INC 1.500% 09/01/26		.08/11/2021	Carmona Motlev & Co. Inc			770.000		2.A FE
33767T-AC-4	FIRSTKEY HOMES 2020 SFR1 TRUST SERIES 2021-SFR2 CLASS B 144A 1.607% 09/17/26		08/11/2021	Norgan Stanley		895.000	895.000		1.D FE
33767W-AC-7	FIRSTKEY HOMES 2020 SFR1 TRUST SERIES 2021-SFR1 CLASS B 144A 2.085% 08/17/28		09/09/2021	Barclavs		121, 191	120,000		1.0 FE
36262C-AB-6	GS MORTGAGE BACKED SECURITIES SERIES 2021-PJ7 CLASS A2 144A 2.500% 01/25/52		07/20/2021	Goldman Sachs & Co			800.000		1.A FE
36263L-AG-4	GLS AUTO RECEIVABLES TRUST SERIES 2021-34 CLASS D 144A 2.300% 07/15/27			Wells Fargo		1,074,652	1.075.000		2.0 FE
44891A-BZ-9	HYUNDAT CAPITAL AMERICA SERIES 144A 1.650% 09/17/26			Carmona Motley & Co. Inc					2.4 FE
75951A-AQ-1	RELIANCE STAND LIFE II SERIES 144A 1.512% 09/28/26		09/21/2021	Wells Fargo			940.000	0 N	1.F FE
92343V-EU-4	VERIZON COMMUNICATIONS SERIES WI 4.016% 12/03/29	· ·····	09/15/2021	Various			525.000		2.A FE
380881-FC-1	GOLDEN CREDIT CARD TRUST SERIES 2021-1A CLASS B 144A 1.440% 08/15/28	۵		BC DOMINION SECURITIES					1.F FE
606822-BW-3	MITSUBISHI UFJ FIN GRP 0.953% 07/19/25	n		Carmona Motlev & Co. Inc		1.205.000	1.205.000		1.G FE
69832A-AB-2	PANASONIC CORP SERIES 144A 2.679% 07/19/24	n		Morgan Stanley		1,205,000	1,200,000		2.A FE
				moi gui o tui i o y			, ,		
	total - Bonds - Industrial and Miscellaneous (Unaffiliated)					13,762,970	13,580,000	13,035	
	al - Bonds - Part 3					18,842,149	18,442,557	19,396	
	al - Bonds - Part 5					XXX	XXX	XXX	XXX
8399999. Tota	al - Bonds					18,842,149	18,442,557	19,396	XXX
8999997, Tota	al - Preferred Stocks - Part 3					0	XXX	0	XXX
	al - Preferred Stocks - Part 5					XXX	XXX	XXX	XXX
	al - Preferred Stocks - Part 3					~~~~~	XXX	////	XXX
						0		0	
	al - Common Stocks - Part 3					0	XXX	0	XXX
	al - Common Stocks - Part 5					XXX	XXX	XXX	XXX
	al - Common Stocks					0	XXX	0	,
	al - Preferred and Common Stocks					0	XXX	0	XXX
9999999 - Tot	als					18,842,149	XXX	19,396	XXX
						, =1 :			

SCHEDULE D - PART 4

Show All Long-Term Bonds and Stock Sold, Redeemed or Otherwise Disposed of During the Current Quarter

	-	1 -				5		, .	1			uning the Curr			1				I	
1	2	3	4	5	6	7	8	9	10	Cł	nange In Book/A	Adjusted Carrying	Value	16	17	18	19	20	21	22
										11	12	13 14	15							NAIC
																				Desig-
																				nation,
																				NAIC
												T . (.	– – – – – –							
												Tota	Total							Desig-
											C	Current Change	in Foreign					Bond		nation
												Year's Book		Book/				Interest/		Modifier
															F				01.11.1	
									Prior Year		Current Oth	ner Than Adjust	ed Change in	Adjusted	Foreign			Stock	Stated	and
									Book/	Unrealized	Year's Ten	mporary Carryi	ng Book	Carrying	Exchange	Realized		Dividends	Con-	SVO
CUSIP					Number of									Value at		Gain	Total Gain	Received	tractual	Admini-
		_							Adjusted	Valuation		pairment Value			Gain					
Ident-		For-	Disposal	Name	Shares of	Consid-		Actual	Carrying	Increase/	tization)/ R	Recog- (11 + 1	2 - Carrying	Disposal	(Loss) on	(Loss) on	(Loss) on	During	Maturity	strative
ification	Description	eign	Date	of Purchaser	Stock	eration	Par Value	Cost	Value	(Decrease)	Accretion r	nized 13)		Date	Disposal	Disposal	Disposal	Year	Date	Symbol
modulori		0.g.i	5410		010011	oradion	. a. valao	0000	, and a	(100010000)	71001011011	111200 10)	Value	5410	Biopoodi	Diopoodi	Biopoodi	100.	2410	0,
	GOVERNMENT NATIONAL MORTGAGE SERIES 2021-77								_											
38382Q-4C-1			08/03/2021	J P Morgan					0	0		0	.920		0	2,798	2,798	1,039	07/20/2050 .	. 1.A
	GOVERNMENT NATIONAL MORTGAGE SERIES 2021-77																			
383820-40-	CLASS BA 1.000% 07/20/50		08/01/2021	Paydown		11,235	11,235	11, 155	0	0		0	.81		0	0	0		07/20/2050 .	. 1.A
	GOVERNMENT NATIONAL MORTGAGE SERIES 2021-78			-,		,	,	,						,						
383820-F7-0		1		Paydown					0	0		0	1960		0	0	0	59	05/20/2051 .	1 4
				Paydown					······	0						0				
	GOVERNMENT NATIONAL MORTGAGE SERIES 2021-83	1								-						1			05 /05	L. 1
38382Q-QL-7	CLASS CA 1.000% 05/20/51		09/01/2021	Paydown		65 , 596			۵	0		0	4360		0	0	0		05/20/2051 .	. 1.A
	GOVERNMENT NATIONAL MORTGAGE SERIES 2021-87	1								1									1	
38382T-HL-	CLASS EG 1.000% 05/20/51	1	08/04/2021	Cantor Fitzgerald & Co					0			0	.960		0	1,945	1,945	1,248	05/20/2051 .	. 1.A
1	GOVERNMENT NATIONAL MORTGAGE SERIES 2021-87																,			
38382T-HL-1		1	09/01/2021	Paydown		11,380		11 010	0	0		0	.700	11 200	0	0	0		05/20/2051	1.4
			08/01/2021	Paydown								v			1			24	05/20/2051 .	
	GOVERNMENT NATIONAL MORTGAGE SERIES 2021-91																			
38382T-NQ-3	CLASS MF 1.000% 05/20/51		09/01/2021	Paydown					0	0		0	1060		0	0	0		05/20/2051	. 1.A
0599999	Subtotal - Bonds - U.S. Governments					979.831	980.540	974.010	0	0	1.077	0 1	077 0	975.087	0	4.743	4,743	2.621	XXX	XXX
		D	00/00/0001	Margan Stanlay					Ŷ	0		0			-	.,				
	UNITED MEXICAN STATES 2.659% 05/24/31	U		Morgan Stanley							0				0		(9,460)		05/24/2031 .	. 2.B FE
1099999.	Subtotal - Bonds - All Other Governme	ents				681,540	691,000	691,000	691,000	0	0	0	0 0	691,000	0	(9,460)	(9,460)	15,209	XXX	XXX
	CENTRAL PLAINS ENERGY PROJ 5.000% 09/01/21																			
154871-BT-3				Maturity						0	(7,379)	0(7,	379) 0		0	0	0		09/01/2021 .	. 1.F FE
	COLORADO ST HSG & FIN AUTH SERIES H 4.250%									0	(1,010)		0/3)		0		0			
100170 511 0			00/04/0004	0 11 400 0000		40,000	40,000	40.077	10.014	0	(000)		000)	40,440	0	(0, 110)	(0.440)	4 075	44 (04 (00 40	4 5 55
196479-50-9				Call 100.0000					43,341	0	(223)		223)0		0	(3, 119)	(3, 119)	1,275	11/01/2049 .	. 1.E FE
	FANNIE MAE CAS SERIES 2017-C03 CLASS 1M2																			
30711X-JX-3	3.086% 10/25/29		09/27/2021	Paydown				12,591	0	0	(341)	0	341)0		0	0	0	66	10/25/2029 .	. 1.D
	FANNIE MAE CAS SERIES 2017-C05 CLASS 1M2			-																
30711X-NX-8	2.286% 01/25/30			Paydown					0	0	(70)	0	(70)0		0	0	0	14	01/25/2030 .	1 D
	FANNIE MAE SERIES 2019-58 CLASS LP 3.000%								·····y		(/0/		(10)							. 1.5
			00/04/0004	D 1		74 740	74 740	70 700	75 007	0	(1.004)		004)	74 740	0		0	4 500	40.05.00.40	
3136B6-HH-9			09/01/2021	Paydown		74,716			75,807	0	(1,091)			74,716	0	0	0	1,509	10/25/2049 .	. I.A
	FREDDIE MAC SERIES 4908 CLASS BD 3.000%																			
3137FN-BV-1	04/25/49			Paydown						0	(423)	0	423)0		0	0	0		04/25/2049 .	. 1.A
1	FREDDIE MAC STACR SERIES 15-DNA1 CLASS M3	1		1			1	1	1	1				1					1	
3137G0-EW-5		1		Paydown						0	(1,761)		761) 0		0	0	0		10/25/2027 .	1.D
	FREDDIE MAC STACR SERIES 15-DNA3 CLASS M3												,							
		1		Paydown					_	•	(4,709)	0 (4	709)0		•	^	0		04/25/2028 .	1.0
									E1 000	0					·····	0				· · · · · · · · · · · · · · · · · · ·
<u>3140FX-FR-8</u>		1	09/01/2021	Paydown						······	2,258		2580		······0				01/01/2057	
3140FX-GT-3				Paydown						0	(346)		346)0		0	0	0		02/01/2042 .	. 1.A
3140HJ-JS-1	FNMA POOL BK4772 4.000% 08/01/48		09/01/2021	Paydown					0	0	(4,231)	0(4,	231)0		0	0	0		08/01/2048 .	. 1.A
	FREDDIE MAC STACR SERIES 2019-DNA4 CLASS M2	1								1									1	
35565A-AH-3		1		Paydown					0	0	(58)	0	(58)0		0	0	0		10/25/2049	3.B FM
	FREDDIE MAC STACR SERIES 2019-DNA4 CLASS M2	1							······			·····*								
DEEDEN ALL		1	00/05/0004	Paudown		11 007	11 007	11 007	_		(00)	<u>_</u>	(60)	11 007	_	_	~	00	10/05/00/0	2 0 54
30005A-AH-3	144A 2.039% 10/25/49		08/25/2021	Paydown		11,907			D	0	(60)		(60)0		0	0		20	10/25/2049 .	. 3.B FM
	FREDDIE MAC STACR SERIES 2020-DNA2 CLASS M2	1							1	1										1
35565K-AH-1	144A 1.936% 02/25/50			Paydown		142,115			0	0	(977)	0	977)0		0	0	0		. 02/25/2050	. 4.B FM
3199999	Subtotal - Bonds - U.S. Special Reven	nues				1.643.184	1,643,184	1,749,446	1,273,834	0	(19,411)	0 (19.	411) 0	1.646.303	0	(3, 119)	(3, 119)	58.724	XXX	XXX
0100000.						1,010,104	1,010,104	1,140,440	1,270,004	- · · ·	(10, 411)	· (13,	, 0	1,010,000	ľ	(0, 110)	(0, 113)	00,724	,,,,,	,,,,,
050500 15	BANC OF AMERICA ALT LN TR SERIES 2006-5 CLASS	1	00/01/0001			05 005		10 500			(4.100)		700)	05 005	-	-	_	1 05-	00/05/00/15	C D D1
05950B-AG-9			09/01/2021	Paydown						717	(1,455)		738)0		0	0	0	1,050	06/25/2046 .	. 5.B FM
1	CF HIPPOLYTA ISSUER LLC SERIES 2020-1 CLASS	1		1			1	1	1	1				1					1	
12530M-AA-3	A1 144A 1.690% 07/15/60			Goldman Sachs & Co						0		0	767)0		0		2,846		07/15/2060	. 1.D FE
	CF HIPPOLYTA ISSUER LLC SERIES 2020-1 CLASS	1	1	1						1					1				1	
12530M-44-3	A1 144A 1.690% 07/15/60	1	08/16/2021	Paydown		6,486	6,486	6,561	5,332	0	(69)	0	(69)0	6,486	0	0	0	.60	07/15/2060 .	1 D FF
	CF HIPPOLYTA ISSUER LLC SERIES 2021-1A CLASS																0	00		
4050011 15 7		1	00 /45 /0001			4 500	4 500	4 000	_		(11)		(44)	4 500	_		_	~~	00/45/0001	4.0.55
12530M-AE-5	A1 144A 1.479% 03/15/61		08/15/2021	'			4,599	4,609	۹۹	·····.0	(11)		(11)0	4,599	0	0	0	23	03/15/2061 .	. 1.D FE
		1		Redemption 100.0000						1									1	
126650-BP-4	CVS/CAREMARK CORP 6.036% 12/10/28		09/10/2021			8,641	8,641		9,329	0	(45)	0	(45)0		0				12/10/2028 .	. 2.B

SCHEDULE D - PART 4

Show All Long-Term Bonds and Stock Sold, Redeemed or Otherwise Disposed of During the Current Quarter

					-	1					-								
1	2	3 4	5	6	7	8	9	10	Ch	ange In Boo	k/Adjusted	Carrying Value	16	17	18	19	20	21	22
									11	12	13	14 15							NAIC
																			Desig-
																			nation,
																			NAIC
												Total Total							Desig-
											• •						David		
											Current	Change in Foreign					Bond		nation
											Year's	Book/ Exchange	Book/				Interest/		Modifier
								Prior Year		Current	Other Thar			Foreign			Stock	Stated	and
									Lines allocat			, ,		•	Declined				
								Book/	Unrealized		Temporary	Carrying Book	Carrying	Exchange			Dividends	Con-	SVO
CUSIP				Number of				Adjusted	Valuation	(Amor-	Impairment	t Value /Adjusted	Value at	Gain	Gain	Total Gain	Received	tractual	Admini-
Ident-		For- Disposal	Name	Shares of	Consid-		Actual	Carrying	Increase/	tization)/	Recog-	(11 + 12 - Carrying	Disposal	(Loss) on	(Loss) on	(Loss) on	During	Maturity	strative
ification	Description	eign Date	of Purchaser	Stock	eration	Par Value	Cost	Value					Date	Disposal		Disposal	Year	Date	Symbol
IIICation	1	eigii Dale	OI FUICIIASEI	SLUCK	eration		COSI	value	(Decrease)	Accretion	nized	13) Value	Dale	Disposal	Disposal	Disposal	fear	Dale	Symbol
	CHASE MORTGAGE FINANCE CORP SERIES 2006-A1																		
16163C-AH-5	CLASS 2A3 2.817% 09/25/36		Paydown		63,027				0		0		63,027	0	0	0	1,419	09/25/2036	. 1.D FM
231021-AT-3	CUMMINS INC 1.500% 09/01/30		Bank of America		1, 193,040		1,220,468	1,220,616	0		0		1,220,841	0	(27,801)	(27,801)		09/01/2030	1.F FE
	DELTA AIR LINES SERIES 15-1 3.625% 01/30/29		Redemption 100.0000																
24736X-AA-6									0	0	0	0 0		0	0	0	663	.01/30/2029	1.F FE
	DUKE ENERGY OHIO INC 2.125% 06/01/30		Scotia Capital	····· ·					n		۰ ۱			0	10.443			06/01/2030	1.F FE
	EVERGY METRO SERIES 2020 2.250% 06/01/30		Wells Fargo						۰. ۱		0 ^			۰ ۱					1.F FE
				} }							0	······································							
0000411 1 1 5	GS MORTGAGE BACKED SECURITIES SERIES 2021-PJ5	00 10 1 100 - 1	R 1			E 0/2	0.001	-	-	(10-1	-	(407)		-	-	-		40 /05 /005 /	4.4.55
	CLASS A8 144A 2.500% 10/25/51		Paydown		5,943	5,943	6,081	0	0	(137) .	0		5,943	l0	0	0		10/25/2051	. I.A FE
	GS MORTGAGE BACKED SECURITIES SERIES 2021-PJ7		1												1				
36262C-AB-6	CLASS A2 144A 2.500% 01/25/52		Paydown		13,021			0	0	(232)	0			0	0	0	41	01/25/2052	1.A FE
	GB TRUST 2020 FLIX SERIES 2020-FLIX CLASS A		1			1			1					1	1			1	
368306-AA-4	144A 1.175% 08/25/37		Paydown						0	0	0	0 0		0	0	0		08/25/2037	1.D FM
	HAWAII HOTEL TRUST 2019 MAUI SERIES 2019-MAUI												,						
41975A-AA-0	CLASS A 144A 1.234% 05/15/38		J P Morgan						0		٥			0	1,620	1,620			1 D EM
			o i morgan								0			0		1,020			
400000 111 0	HERTZ VEHICLE FINANCING LLC SERIES 16-2A	00 (00 (000)			100.001	100.001	100.001	100.001					100.001				1 000	00 /05 /0000	
	CLASS A 144A 2.950% 03/25/22		Paydown	•••••					0		0			0	0	0	1,862		1.F FE
	INTERCONTINENTALEXCHANGE 1.850% 09/15/32		Morgan Stanley		1, 188, 441		1,229,554		0	222	0		1,229,924	0	(41,484)	(41,484)		09/15/2032	2.A FE
	JP MORGAN MORTGAGE TRUST SERIES 2021-7 CLASS																		
46592N-AF-3	A4 144A 2.500% 11/25/51		Paydown					Ο	0		0			0	0	0		11/25/2051	1.A FE
	JP MORGAN MORTGAGE TRUST SERIES 2021-6 CLASS		-																
46653P-AF-4	A4 144A 2.500% 10/25/51		Paydown					0	0	(595)	0			0	0	0		10/25/2051	1 A FF
	MVW OWNER TRUST SERIES 2021-1WA CLASS B 144A								••••••	(000)									
	1.440% 01/22/41		Paydawn				21 /20	0	0	7	0	7 0		0	0	0		01/22/2041	1 5 55
			Paydown					u	0		0			0	0	0			I.F FE
	MASTER ALTERNATIVE LOANS TRUST SERIES 2004-3															-	-		
576434-NU-4	CLASS 1A1 5.000% 01/01/22		Paydown		0	0	0	0	0	0	0	0	0	0	0	0	0	01/01/2022	1.D FM
	NAVIENT STUDENT LOAN TRUST SERIES 2020-FA																		
63941X-AA-5	CLASS A 144A 1.220% 07/15/69		Paydown					0	0	(232)	0			0	0	0	146	07/15/2069	1.A FE
			MarketAxess Corporation																
759509-AG-7	RELIANCE STEEL & ALUM 2.150% 08/15/30								0		0			0				08/15/2030	2.B FE
	SAN DIEGO G & E 3.000% 08/15/21		Maturity						0		0			0	0	0		08/15/2021	
	SEQUOIA MORTGAGE TRUST SERIES 2021-4 CLASS A1										0								
81748W-AA-4	144A 2.500% 06/25/51	07/00/0004	Wollo Eargo		1,207,147	1 170 040	1 100 001	^	^	(017)	•	(217)	1 100 014	•	0 100			06/25/2051	1 / 55
		07/20/2021	Wells Fargo		1,207,147	1, 178, 243	1, 199, 231	u	0	(217) .	0		1, 199,014	······	8 , 133		0,028	06/25/2051	FE
	SEQUOIA MORTGAGE TRUST SERIES 2021-4 CLASS A1	07/04/0000						_			-	(00)		1 -				00.005.0005.	4 4 55
<u>81748</u> W-AA-4	144A 2.500% 06/25/51		Paydown			3,515	3,578	0	0	(63) .	0		3,515	0	0	0	15	06/25/2051	1.A FE
1			Carmona Motley & Co. Inc			1			1					1	1			1	
817826-AE-0	7 ELEVEN INC SERIES 144A 1.800% 02/10/31							0	0		0			0		(26, 122)	6,460	02/10/2031	2.B FE
	SIERRA RECEIVABLES FUNDING CO SERIES 2020-2A		1												1				
826525-AA-5	CLASS A 144A 1.330% 07/20/37		Paydown						0	5	0	5 0		0	0	0		07/20/2037	1.A FE
	SPRINT SPECTRUM SPEC I SERIES A-1 3.360%		,	· · · · · · · · · · · · · · · · · · ·			20,001						20,000					[
85208N-AA-8	09/20/21				51,250				0	(44)	0			0		(9)	1, 148	09/20/2021	2 4 55
0020011-AA-8						250, الأ	ו 10, וע:		0	(44)	0		209, الن		(9)	(9)	1, 148		4.M FE
000040 44 7	UNITED AIR 2020 1 A PTT SERIES 20-1 5.875%	07/45/0004	Redemption 100.0000		00.010	00.010	00.101	•	_	(011)	•	(011)	00.010		(0.000)	(0.000)	700	04/45/0000	4 0 55
90931G-AA-7	04/15/29				23,812	23,812		0	0	(214) .	0			l0	(2,398)	(2,398)		04/15/2029	. 1.6 FE
1	MEXICHEM SAB DE CV SERIES 144A 4.000%		1			1			1					1	1			1	
59284B-AF-5		D	Barclays		1,039,300				0		0			0		92, 195		10/04/2027	2.C FE
	PANASONIC CORP SERIES 144A 2.536% 07/19/22		RBC DOMINION SECURITIES			1			1					1	1			1	
		D. 09/09/2021			1.218.982	1,200,000	1,200,000	1,200,000	0	0	0		1,200,000		18,986	18,986	34.997	07/19/2022	2.A FE
	Subtotal - Bonds - Industrial and Misce		liated)		, ,		11,209,704	9.030.797	717	17.298	^	18.015 0	11.254.900	0	,	59,613	194.382	XXX	XXX
			nateu)		11,314,511	11,246,195		., . , .			0		1 - 1-						
8399997. T	otal - Bonds - Part 4				14,619,066	14,560,919	14,624,160	10,995,631	717	(1,036)	0	(319) 0	14,567,290	0	51,777	51,777	270,936	XXX	XXX
8399998 T	otal - Bonds - Part 5	-			XXX	XXX	XXX	XXX	XXX	XXX	XXX	XXX XXX	XXX	XXX	XXX	XXX	XXX	XXX	XXX
																		XXX	XXX
	otal - Bonds				14,619,066	14,560,919	14,624,160	10,995,631	717	(1,036)	0	(319) 0	14,567,290	0	- 1	51,777	270,936		
8999997. T	otal - Preferred Stocks - Part 4				0	XXX	0	0	0	0	0	0 0	0	0	0	0	0	XXX	XXX

SCHEDULE D - PART 4

Show All Long-Term Bonds and Stock Sold, Redeemed or Otherwise Disposed of During the Current Quarter

												n Bannig a	le callent	0,000							
1	2	3	4	5	6	7	8	9	10	Ch	ange In Boo	ok/Adjusted	Carrying Va	lue	16	17	18	19	20	21	22
										11	12	13	14	15							NAIC
																					Desig-
																					nation,
																					NAIC
													Total	Total							Desiq-
												Current	Change in	Foreign					Bond		nation
												Year's	Book/	Exchange	Book/				Interest/		Modifier
									Prior Year		Current	Other Than		Change in	Adjusted	Foreign			Stock	Stated	and
									Book/	Unrealized	Year's	Temporary		Book	Carrying	Exchange	Realized		Dividends	Con-	SVO
CUSIP					Number of				Adjusted	Valuation	(Amor-	Impairment		/Adjusted	Value at	Gain	Gain	Total Gain	Received	tractual	Admini-
Ident-		For-	Disposal	Name	Shares of	Consid-		Actual	Carrying	Increase/	tization)/	Recog-	(11 + 12 -	Carrying	Disposal	(Loss) on	(Loss) on	(Loss) on	During	Maturity	strative
ification	Description	eign		of Purchaser	Stock	eration	Par Value	Cost	Value	(Decrease)	,	nized	13)	Value	Date	Disposal	Disposal	Disposal	Year	Date	Symbol
8999998, Tota	I - Preferred Stocks - Part 5	Ŭ	1			XXX	XXX	XXX	XXX	XXX	XXX	XXX	XXX	XXX	XXX	XXX	XXX	XXX	XXX	XXX	XXX
8999999, Tota	I - Preferred Stocks					0	XXX	0	0	0	0	0	0	0	0	0	0	0	0	XXX	XXX
	I - Common Stocks - Part 4					0	XXX	0	0	0	0	0	0	0	0	0	0	0	0	XXX	XXX
	I - Common Stocks - Part 5					XXX	XXX	XXX	XXX	XXX	XXX	XXX	XXX	XXX	XXX	XXX	XXX	XXX	XXX	XXX	XXX
9799999. Tota	I - Common Stocks					0	XXX	0	0	0	0	0	0	0	0	0	0	0	0	XXX	XXX
9899999. Tota	I - Preferred and Common Stocks	s				0	XXX	0	0	0	0	0	0	0	0	0	0	0	0	XXX	XXX
9999999 - Tota	als					14,619,066	XXX	14,624,160	10,995,631	717	(1,036)	0	(319)	0	14,567,290	0	51,777	51,777	270,936	XXX	XXX

Schedule DB - Part A - Section 1 - Options, Caps, Floors, Collars, Swaps and Forwards Open **NONE**

Schedule DB - Part B - Section 1 - Futures Contracts Open

Schedule DB - Part B - Section 1B - Brokers with whom cash deposits have been made **NONE**

Schedule DB - Part D - Section 1 - Counterparty Exposure for Derivative Instruments Open **NONE**

Schedule DB - Part D-Section 2 - Collateral for Derivative Instruments Open - Pledged By **NONE**

Schedule DB - Part D-Section 2 - Collateral for Derivative Instruments Open - Pledged To **NONE**

Schedule DB - Part E - Derivatives Hedging Variable Annuity Guarantees

NONE

SCHEDULE DL - PART 1

SECURITIES LENDING COLLATERAL ASSETS

Reinvested Collateral Assets Owned Current Statement Date (Securities lending collateral assets reported in aggregate on Line 10 of the Assets page and not included on Schedules A, B, BA, D, DB and E)

s lending collateral assets reported in aggregate on Line 10 o 2	3	4 NAIC Designation,	5	6	7
		NAIC			
		Designation			
		Modifier and SVO			
		Administrative		Book/Adjusted	
Description	Code	Symbol	Fair Value	Carrying Value	Maturity Date
U.S. Government Bonds			0	0	XXX
All Other Government Bonds			0	0	XXX
			-		XXX
					XXX
					XXX
			-		XXX XXX
					XXX
					XXX
			-		XXX
					XXX
Residential Mortgage-Backed Securities			0	0	XXX
Commercial Mortgage-Backed Securities			0	0	XXX
Other Loan-Backed and Structured Securities			0	0	XXX
SVO Identified Funds			0	0	XXX
			0	0	XXX
			0	0	XXX
Bonds			0	0	XXX
			-		XXX
					XXX
		1 F	0 251 512		XXX
NORGAN STANLEY		1.E			
NORGAN STANLEY		1.E			
					03/30/2022
			1,911,211 213 524	1,910,824	XXX 10/01/2021
					10/07/2021
SHINKIN CENTRAL BANK					
Witsubishi UFJ Trust & Bank Co					
					01/10/2022
SUMITOMO BK NY					
					03/15/2022
SUMITOMO BK NY					03/15/2022
TORONTO DOMINION NY					
					03/02/2022
BARCLAYS NEW YORK					
Cash (Schedule E Part 1 type)			8,513,761	8,512,688	XXX
ALLIANCE BERNSTEIN GOVT FD		1.A			
ING BANK NV, LONDON BRANCH		1.E			
ING BANK NV, LONDON BRANCH					
TD PRIME SVCS		1.E	1,006,076	1,006,076	
SANK OF MONTREAL, LONDON SOM USD					
NATIXIS FINANCIAL PRODUCIS LLC 		1.Е 1.Е			
INITED OF OMAHA LIFE INSURANCE		1.E			
		1.E			
		1.C 1.C		1,006,076 ,214,294	
ING BANK NV, LONDON BRANCH		1.E			
		1.0			
iuyal bank canada toronto					
ROYAL BANK CANADA TORONTO					
Cash Equivalents (Schedule E Part 2 type)			9,978,418	9,978,568	XXX
5			20,403,390	20,402,080	XXX
	Commercial Mortgage-Backed Securities Other Loan-Backed and Structured Securities SVO Identified Funds Affiliated Bank Loans Unaffiliated Bank Loans Onds Preferred Stocks (Schedule D, Part 2, Section 1 type) Common Stocks (Schedule D, Part 2, Section 1 type) Preferred and Common Stocks LISSAF RECIVALES COMPANY LLC BRAN STALEY State Company Stocks Struct Recival State Company LLC BRAN Struct State Company Stocks Struct State Company Stocks Struct State Company Stocks Struct State Company State State State Company Stocks Struct State Company State State State Company State State State Company State St	U.S. Political Subdivisions Bonds U.S. Special Revenues Bonds Industrial and Miscellaneous (Unaffiliated) Bonds Hybrid Securities Perent, Subsidiaries and Affiliates Bonds al - Unaffiliated Bank Loans Susuer Obligations Residential Mortgage-Backed Securities Commercial Mortgage-Backed Securities Commercial Mortgage-Backed Securities Other Loan-Backed and Structured Securities SVO Identified Funds Affiliated Bank Loans Unaffiliated Bank Loans SVO Identified Funds Affiliated Bank Loans Individual Bank Loans Commercial Mortgage-Backed Securities Commercial Mortgage-Backed Securities Commercial Mortgage-Backed Securities Commercial Mortgage-Backed Securities Common Stocks (Schedule D, Part 2, Section 1 type) Common Stocks (Schedule D, Part 2, Section 2 type) Preferred and Common Stocks USBN SNLT State Bark RP 1078 BRACH State Bark RP 1078 BRACH INS MURE State Bark RP 1078 BRACH INS	U.S. Political Subdivisions Bonds U.S. Special Revenues Bonds Industrial and Miscellaneous (Unaffiliated) Bonds Hybrid Securities Parent, Subsclarities and Affiliates Bonds I - SVO Identified Funds I - Unaffiliated Bank Loans Essuer Obligations Residential Mortgage-Backed Securities Commercial Mortgage-Backed Securities SVO Identified Funds I - Minited Bank Loans SVO Identified Funds I - Minited Bank Loans I - Minited Bank Loans I - SVO Identified Funds I - Minited Bank Loans I -	U.S. Pocial Subdivisione Bonds 0 U.S. Special Revenues Bonds 0 Industrial and Miscellanceus (Unaffiliated) Bonds 0 Parent, Subsidiaries and Affiliates Bonds 0 I. Unaffiliated Bank Loans 0 Subcidiaries and Affiliates Bonds 0 I. Unaffiliated Bank Loans 0 Subcidiaries and Affiliates Bonds 0 Residential Mortgage-Backed Securities 0 Commercial Mortgage-Backed Securities 0 Other Loan-Backed and Structured Securities 0 Other Loan-Backed and Structured Securities 0 Onds 0 Onds 0 Onds 0 Output Loan-Backed and Structured Securities 0 Onds 0 Onds 0 Onds 10 Status Structured Stocks (Schedule D. Part 2, Section 1 type) 0 Common Stocks (Schedule D. Aprt 2, Section 2 type) 10 Status Structured Stocks (Schedule D. Aprt 2, Section 2 type) 10 Status Structured Stocks (Schedule D. Aprt 2, Section 2 type) 10 Stat	U.S. Petitikana Studiovisions Bonds 1 1 0 Disspecial Pervanes Bonds 4 0 0 Parent. Subolicities and Affiliates Bonds 1 0 0 Parent. Subolicities and Affiliates Bonds 1 0 0 Unditiest Bonds Care 0 0 0 0 Unditiest Bonds Care 0 0 0 0 Issuer Diligions 0 0 0 0 Issuer Diligions 0 0 0 0 SVO Gentide Care 0 0 0 0 0 SVO Gentide Care 0 0 0 0 0 0 Offered Stock Stock Stock Stock 2 type) 0 0 0 0 0 Ordered Stock Stock Stock V Stock 2 type) 1 1 0 0 0 Ordered Stock Stock V Stock 2 type) 1 1 0 0 0 Ordered Stock Stock V Stock 2 type) 1 1 0 0 0

2. 3.

..... NAIC 6 \$

SCHEDULE DL - PART 2

SECURITIES LENDING COLLATERAL ASSETS

Reinvested Collateral Assets Owned Current Statement Date (Securities lending collateral assets included on Schedules A, B, BA, D, DB and E and not reported in aggregate on Line 10 of the Assets page)

I	2	3	A NAIC Designation,	5	6	7
			NAIC			
			Designation			
CUSIP			Modifier and SVO Administrative		Book/Adjusted	
Identification	Description	Code	Symbol	Fair Value	Carrying Value	Maturity Date
						•••••
		<u> </u>				
						•••••
9999999 - Tota	ls					XXX
General Interro	gatories:					
1. Total a	ctivity for the year Fair Value \$		Book/Adjusted Car	rying Value \$		
2. Averag	e balance for the year Fair Value \$		Book/Adjusted Car	rying Value \$		

E12

SCH	IED	ULE	E E - PA	RT 1 - C	ASH					
		Month	End Depository	Balances						
1	2	3	4	5	Book Balance at End of Each Month During Current Quarter					
		Rate of	Amount of Interest Received During Current	at Current	6	7	8			
Depository	Code	Interest	Quarter	Statement Date	First Month	Second Month	Third Month	*		
101 S. Tryon Street, 19th Floor, Charlotte, NC 28255										
Bank of America		0.000	0	0	4,495,669	3,723,737	3,854,070	XXX		
JP Morgan Chase Floor, New York, NY 10004		0.000	0	0	13,415,069	.6,143,792	6,337,721	XXX		
0199998. Deposits in depositories that do not exceed the allowable limit in any one depository (See instructions) - Open Depositories	xxx	XXX						xxx		
0199999. Totals - Open Depositories	XXX	XXX	0	0	17.910.738	9.867.529	10.191.791	XXX		
0299998. Deposits in depositories that do not exceed the allowable limit in any one depository (See instructions) - Suspended Depositories	xxx					0,007,020	10,101,101	xxx		
0299999. Totals - Suspended Depositories	XXX	XXX	0	0	0	0	0	XXX		
0399999. Total Cash on Deposit	XXX	XXX	0	0	17.910.738	9.867.529	10,191,791	XXX		
0499999. Cash in Company's Office	XXX	XXX	XXX	XXX	,- , -	., ,	, - , -	XXX		
0599999. Total - Cash	xxx	XXX	0	0	17,910,738	9,867,529	10,191,791	xxx		

Schedule E - Part 2 - Cash Equivalents - Investments Owned End of Current Quarter

ΝΟΝΕ