

State of Maine Department of Public Safety

STATE

CITY



CRIME IN MAINE 2018

STATE OF MAINE DEPARTMENT OF PUBLIC SAFETY

Paul R. LePage, Governor

John E. Morris, Commissioner Department of Public Safety

Robert A. Williams, Chief Maine State Police

Christopher B. Grotton, Major Support Services Division

ACKNOWLEDGMENTS

The Maine State Police would like to express its appreciation to the following personnel who assisted in this publication:

UCR DIVISION

Lt. Jackie Theriault, Sergeant Jonathan Wilson, Supervisors Jessica L. Cummings, Publication Coordinator

PUBLIC INFORMATION OFFICER

Stephen H. McCausland

MANAGEMENT INFORMATION SERVICES

Steven A. Francoeur, Systems Analyst Michael Swanholm, Senior Information Support Specialist

The UCR Program is grateful for the continued support and cooperation from all submitting agencies, Maine Chiefs of Police Association and the Maine Sheriffs Association.

This publication is issued by the Maine Department of Public Safety, Maine State Police, as authorized by MRSA Title 25, §1544, to inform the Governor, Legislature and law enforcement agencies of the nature and extent of crime in the State of Maine.

Prepared by:

Uniform Crime Reporting Division 45 Commerce Drive, Suite 1, Augusta, Maine 04333-0042 (207) 624-7276



Department of Public Safety Maine State Police 45 Commerce Drive Augusta, Maine 04333-0042

JANETT, MILLS GOVERNOR

MICHAEL SAUSCHUCK COMMISSIONER

COL, JOHN E. COTE CHIEF

LTC. WILLIAM HARWOOD DEPUTY CHIEF

October 3, 2019

Honorable Janet T. Mills Governor, State of Maine 1 State House Station Augusta, ME 04333-0001

Dear Governor Mills:

It is my privilege to submit to you and the members of the 129th Legislature the "2018 Crimes in Maine Annual Report" pursuant to section 1544 of Title 25 of the Maine Revised Statutes Annotated. This report is the product of the cooperative collection and submission efforts of more than 134 municipal, county and state law enforcement agencies in Maine to the Uniform Crime Reporting Unit of the Maine State Police.

Uniform Crime Reporting data provides law enforcement administrators, lawmakers, special interest groups and the public with valuable information that supports the formulation of public safety policy in the areas of law enforcement and crime prevention.

It is encouraging to note that crime in Maine has decreased for five consecutive years. The statistics continue to show that Maine is one of the safest places in the nation to live. This fact is related directly to the hard work and cooperation that exists within Maine's law enforcement community and its many partners in the public and private sectors.

We are sincerely grateful for the continued participation by Maine's police chiefs and sheriffs in this valuable program.

Colonel John Cote

Maine State Police

DEDICATION

This publication is dedicated to Maine's fallen heroes, the 86 police officers who have died in the line of duty. Their names are engraved in granite on the Maine Law Enforcement Officer's Memorial in Augusta, next to the State House. The memorial was dedicated on May 25, 1991, following a fund-raising effort by the Maine Chiefs of Police Association. Uniform Crime Reporting assisted that effort by providing historical research on each officer.

The Maine Uniform Crime Reporting Program joins the criminal justice community in the state of Maine in extending sincere sympathy to the families of these law enforcement officers killed in the line of duty in Maine's history.

EBENEZER PARKER

Jan. 1808 Cumberland SO

JOHN T. DOWNES

Jan. 28, 1811 Washington SO

JAMES P. ROBBINS

June 14, 1879 Rockland PD

WILLIAM LAWRENCE

Sept. 3, 1883 Bath PD

THOMAS F. MALLOY

Oct. 9, 1884 Kennebec SO

RUFUS R. LISHNESS

Nov. 4, 1884 Augusta PD

CHARLES W. NILES

Nov. 8, 1886

Maine Warden Service

LYMAN O. HILL

Nov. 8, 1886

Maine Warden Service

GRANVILLE A. HAYDEN

Apr. 30, 1893 Aroostook SO

HARRISON A. WHITMAN

Nov. 18, 1893 Oxford SO

PATRICK H. JORDON

Mar. 7, 1903 Bangor PD

JOHN WEBSTER

Nov. 22, 1911 Hancock SO

EDWARD FINN

Nov. 22, 1911 Hancock SO MAURICE D. BEANE

June 18, 1913 Passadumkeag PD

HAROLD C. HILLMAN

Dec. 21, 1914 Aroostook SO

CHARLES E. McINTOSH

Dec. 16, 1915 Portland PD

JOSEPH GOULET

June 15, 1920 Biddeford PD

ARTHUR G. DEAG

July 19, 1921

Maine Warden Service

LESLIE ROBINSON

Oct. 8, 1921

Maine Warden Service

MERTLEY E. JOHNSTON

Nov. 14, 1922

Maine Warden Service

DAVID F. BROWN

Nov. 14, 1922

Maine Warden Service

EMERY O. GOOCH

Aug. 9, 1924 Maine State Police

FRED A. FOSTER

Aug. 30, 1925 Maine State Police

LEE H. PARKER

Sept. 1, 1927

Maine Warden Service

FRANK C. WING

Aug. 19, 1928 Maine State Police

SELDON L. JONES

May 17, 1930 Augusta PD MICHAEL T. CONNOLLY

Aug. 15, 1930 Portland PD

HANS P. SMITH

Sept. 16, 1930 Portland PD

JOSEPH HONORE DUTREMBLE

Apr. 8, 1932 Biddeford PD

EDWARD F. O'DONNELL

July 29, 1932 Biddeford PD

FRANK H. CURTIS

Nov. 18, 1932 Aroostook SO

REUBEN BLACKMAN

May 5, 1933 Lincoln SO

JEAN BABTISTE JALBERT

May 13, 1933

Maine Warden Service

ROBERT L. MOORE

Oct. 22, 1935

Maine Warden Service

THOMAS E. GIGGEY

Nov. 24, 1936 Ft. Fairfield PD

JOHN D. CHAPMAN

Feb. 16, 1938 Rockland PD

THAXTER M. REARDON

June 5, 1938 Millinocket PD

KARL A. JACOBSON

Nov. 13, 1958 National Park Service

E. DEAN PRAY

Aug. 20, 1940 Cumberland SO RANDALL E. SHELLEY

June 3, 1946

Maine Warden Service

CLAUDE W. KIMBALL

Sept. 17, 1948 Penobscot SO

NORMAN C. PHILBRICK

July 7, 1949 Auburn PD

FRANCIS A. MURRAY

June 28, 1950 Bangor PD

HOWARD W. EYE

Aug. 18, 1951 Calais PD

GEORGE E. TOWNSEND

Aug. 27, 1956

Maine Warden Service

PAUL J. SIMARD

July 7, 1958 Lewiston PD

PIERRE A. HARNOIS

May 14, 1959 Westbrook PD

FRANK E. ROSS JR.

Sept. 4, 1959 Knox SO

FRANK J. BUZYNSKI

Sept. 4, 1959 Knox SO

JOHN E. SUTTON

Sept. 20, 1963 U. of M. Orono PD

CHARLES C. BLACK

July 9, 1964 Maine State Police

HERBERT E. TOWNE

Nov. 18, 1964 Newport PD

RALPH W. HEATH

Oct. 29, 1965 Baxter State Park

DALE A. MacDONALD

Nov. 26, 1965 Somerset SO

RALPH A. CHASE

Jan. 1, 1966 Gardiner PD JEAN C. MONDVILLE

Oct. 29, 1966 Biddeford PD

R. LYLE FROST JR.

July 1, 1968

Maine Warden Service

RICHARD E. VARNEY

Sept. 27, 1972

Maine Warden Service

ELLIOTT S. JOHNSON

Sept. 1, 1973 Thomaston PD

LOUIS E. DAIGLE

Nov. 6, 1974 Madawaska PD

FRANK H. ELLIOTT

Dec. 15, 1976 Thomaston PD

CHARLES J. WILSON

Mar. 2, 1977 Penobscot SO

TIMOTHY L. WILLARD

Dec. 29, 1978 Paris PD

THOMAS J. MERRY

July 12, 1980 Maine State Police

RODNEY C. BONNEY

Apr. 6, 1981 Auburn PD

CARROLL W. MILLETT

Mar. 17, 1982 Paris PD

ROBERT J. GALLANT

Sept. 11, 1982 Berwick PD

DONALD E. DAVEY

July 30, 1984 Lincoln SO

MICHAEL R. VEILLEUX

June 17, 1986 Maine State Police

JEFFREY L. BULL

May 9, 1987 Lebanon PD

DAVID R. PAYNE

July 23, 1988 Lewiston PD JOSIAH B. MAHAR

Sept. 23, 1988 US Border Patrol

GILES R. LANDRY

Mar. 31, 1989 Maine State Police

WILLIAM A. WILLIAMS

Oxford SO

JIM SWINT
Oct. 1, 1990
Brunswick PD

Oct. 13, 1989

WILLIAM F. HANRAHAN

Nov. 21, 1992

Maine Warden Service

JEFFREY S. PAROLA

Nov. 13, 1994 Maine State Police

JAMES A. GRIFFITH

April 15, 1996 Maine State Police

GLENN STRANGE

Oct. 17, 1997 Maine State Police

NORMAN J. DUBE

Nov. 7, 1997 Aroostook SO

CHARLES R. BAKER SR.

Dec. 18, 1999 Somerset SO

DAVID RANCOURT

Nov. 4, 2006 Androscoggin SO

DARYL R. GORDON

March 24, 2011 Maine Warden Service

NATHAN M. DESJARDINS

June 6, 2017 Fryeburg PD

MERLE D. NILES

May 29, 1961 Bath PD

EUGENE P. COLE

April 25, 2018 Somerset SO

TABLE OF CONTENTS

Crime in Maine — Highlights and Crime Clock	7–9
Crime Summary (Ten-Year Trend)	10–11
Introduction	12
National UCR Reporting System	12
Maine UCR Program Development	12–13
Crime Factors	13–14
UCR Potential Uses	14–15
Objectives of Uniform Crime Reporting	15
Crime Index	15–16
Reporting Procedure	16
Verification Procedure	16–17
Statement of Policy for Release of UCR Statistical Information	17
Profile of the State of Maine	18
Crime Rates, Crime by County	19–21
Comparative and Clearance Data — State, New England, National	22
Index Crimes	23
Violent Crimes	24–25
Property Crimes	26–27
Murder and Non-negligent Manslaughter	28–32
Rape	33–34
Robbery	34–36
Aggravated Assault	37–38
Domestic Violence	38–40
Burglary	40–41
Larceny-Theft	42–43
Motor Vehicle Theft	43–45
Arson	45–47
Hate Crime	47–50
Stolen and Recovered Property Values	51
Clearance Rate	52–53
Arrest Data	54–55
Arrests by Agency	55–76
Number of Persons Arrested by Age Category	77
Total State Arrests by Age, Sex, Offense Classification	78–79
Ten-Year Arrest Data	80–81
Arrests — Drug and Liquor Violations	82–84
Police Employment Data	85–87
Assaults on Law Enforcement Officers	88–89
County Crime Analysis	90–97
Community Profile	98–104
Transitioning from Summary UCR to IBR	105–131
Classification of Offenses	132–135
Calculation of Rates	136
Authority	137



During 2018 the crime clock average in Maine reflected the following:

During 2010 the crime clock average in whathe reflected the following	6.
VIOLENT CRIMES: 1 every 5 hours, 51 minutes	1 Murder every 15 days, 20 hours, 52 minutes 1 Rape every 19 hours, 36 minutes 1 Robbery every 38 hours, 35 minutes 1 Aggravated Assault every 10 hours, 56 minute
PROPERTY CRIMES: 1 every 28 minutes, 46 seconds	1 Burglary every 3 hours, 14 minutes, 10 seconds 1 Larceny every 35 minutes, 47 seconds 1 Motor Vehicle Theft every 11 hours, 17 minutes 1 Arson every 3 days, 12 hours, 14 minutes
CRIME RATE	Offense per 1,000 residents of the state. Local and county rates are based on their individual populations. The State Crime Rate for 2018 was 14.77 per 1,000. The comparable rate for 2017 was 16.32. The 2018 state population is estimated at 1,338,404 persons.
INDEX OFFENSES	There were 19,773 Index Offenses reported by police during 2018 — a decrease of 2,030 offenses (9.3%) from the 21,803 similar offenses reported in 2017.
VIOLENT CRIMES	Murder, Rape, Robbery and Aggravated Assault make up the Violent Crimes category. Violent crimes as a group decreased by 93 offenses from 2017 for a 5.8% decrease. During 2018 violent crimes totaled 1,498, compared to a 2017 total of 1,591. Violent crimes accounted for 7.6% of all reported index crimes (7.3% in 2017) and represent a crime rate of 1.12 per 1,000 population.
PROPERTY CRIMES	Property Crimes, consisting of Burglary, Larceny, Motor Vehicle Theft and Arson, fell in 2018 by 1,937 offenses (9.6%) from 2017. There were 18,275 offenses reported in 2018 with 20,212 being shown for 2017. Property crimes account for 92.4% of all index crimes with a crime rate of 13.65 per 1,000 population.
MURDER	There were 23 murders committed in Maine during 2018 — an increase of 2 (9.5%) from the 21 murders reported in 2017. Law enforcement cleared 22 murders this year. Maine's 10-year average is 23 homicides annually.

Crime in Maine 2018 — Highlights —	
RAPE	Rapes decreased by 1 reported offense during 2018. There were 448 offenses reported to police in 2017, compared to 447 in 2018. Of the total, 438 were actual rapes, while 9 were classified as attempts to commit rape.
ROBBERY	Robberies decreased by 8.1% (20 offenses) during 2018, from 247 in 2017 to 227 in 2018.
AGGRAVATED ASSAULT	Law enforcement reported 801 Aggravated Assaults during 2018, a decrease of 8.5% from the 2017 figure of 875. Simple assaults (a non-index crime) increased by 4.7% during 2018 with 9,972 offenses reported.
DOMESTIC VIOLENCE	All offenses of assault between family or household members are reported as Domestic Assault and account for 34.3% of all assaults. During 2018 police reported 3,699 offenses, a decrease of 479 (11.5%) from the 4,178 offenses reported in 2017.
BURGLARY	The number of Burglaries during 2018 fell by 18.4% compared with those in 2017. There was a decrease of 609 from the 2017 total of 3,316. The 2,707 burglaries reported statewide resulted in property loss totaling \$3,082,907. Burglaries represent 13.7% of all reported index offenses.
LARCENY-THEFT	The crime of Larceny decreased during 2018 by 8.0% from the 15,968 larceny offenses reported in 2017. Police reported 14,688 larceny crimes during 2018. Shoplifting decreased 4.0% and thefts from motor vehicles decreased 7.9% for 35.8% of all larceny crimes reported.
MOTOR VEHICLE THEFT	Motor Vehicle Theft registered a decrease of 16 offenses during 2018, from 792 in 2017 to 776. A high of 2,764 motor vehicles were reported stolen during 1978.
ARSON	The crime of Arson was added to the list of reportable index crimes in 1980. During 2018 there were 104 arsons reported, down 32 (23.5%) from the 136 arsons reported for 2017. Estimated property loss caused by arson totaled over \$2.1 million during 2018 — down 58.9%.
HATE CRIME	Beginning in 1992, Hate Crime was added as a new reporting requirement. During 2018, police reported 20 incidents involving 22 victims and resulting in a total of 20 offenses. This figure represented a 60.6% decrease from the 2017 total of 33 offenses (33 incidents involving 43 victims).

CRIME IN MAINE 2018 — HIGHLIGHTS \$17,487,762 worth of property stolen during the commission of index crimes — an increase of 0.6% from the \$17,384,220 stolen during 2017. Police were able to recover 26.8% (\$4,689,296) of stolen property during 2018. CLEARANCE RATE......Law enforcement agencies cleared 38.2% of all index crimes in 2018 — higher than the 36.1% rate in 2017. by police, including juveniles and adults, was 40,661 an increase of 1.0% from the 40,392 persons recorded in 2017. Drug arrests increased 8.4% with 3,370 adults and 302 juveniles charged with drug offenses. 2018, an increase from the 2017 figure of 170. ment officers representing a ratio of 1.75 officers per 1,000 population. Nationally (in 2017) the average rate per 1,000 was 2.2. trend data for the index crimes recorded by Uniform Crime Reporting. Shown are the number of offenses, the crime rate per 1,000 residents of Maine, the percent cleared in Maine, the national crime rate per 1,000, and

Maine

the percent change in the number of reported offenses in

			Crin	ne Sum	mary				
	10-year average	2018	Percent change	2017	Percent change	2016	Percent change	2015	Percent change
Murder	3		3						- 3
Offenses	23	23	9.5%	21	16.7%	18	-21.7%	23	4.5%
Percent cleared	94	96		71		89		96	
Rate/1000	0.02	0.02		0.02		0.01		0.02	
National rate/1000	0.05	N/A		0.04		0.05		0.05	
Rape									
Offenses	389	447	-0.2%	448	17.0%	383	2.7%	373	4.8%
Percent cleared	41	45		37		35		42	
Rate/1000	0.29	0.33		0.34		0.29		0.28	
National rate/1000	0.29	N/A		0.42		0.30		0.24	
Robbery									
Offenses	330	227	-8.1%	247	-7.1%	266	-14.5%	311	2.3%
Percent cleared	50	57	0.1/0	52	7.1/0	53	11.0/0	47	2.570
Rate/1000	0.25	0.17		0.18		0.20		0.23	
National rate/1000	1.11	N/A		0.98		1.03		1.03	
Aggravated Assault									
Offenses	859	801	-8.5%	875	-12.7%	1,002	9.4%	916	1.8%
Percent cleared	77	81	0.570	81	12.770	78	7.170	78	1.070
Rate/1000	0.64	0.60		0.65		0.75		0.69	
National rate/1000	2.45	N/A		2.49		2.49		2.40	
Burglary									
Offenses	5,546	2,707	-18.4%	3,316	-16.9%	3,991	-14.6%	4,675	-6.7%
Percent cleared	22	27	-10.470	25	-10.970	21	-14.070	24	-0.770
Rate/1000	4.17	2.02		2.48		3.00		3.52	
National rate/1000	5.92	N/A		4.30		4.69		4.89	
	3.72	14/11		1.50		1.07		1.07	
Larceny Offenses	20.010	14 (00	0.00/	15.069	((0/	17 104	-9.0%	10 001	0.20/
Percent cleared	20,810	14,688	-8.0%	15,968	-6.6%	17,104 35	-9.0%	18,801	-8.3%
Rate/1000	15.66	10.97		35 11.95		12.85		14.14	
National rate/1000	18.86	N/A		16.94		17.45		17.78	
		IN/A		10.54		17.43		17.76	
Motor Vehicle Thef Offenses	t 892	776	-2.0%	702	2.2%	775	-4.3%	910	1.8%
		776 42	-2.0%	792 43	2.270	775 36	-4.5%	810	1.870
Percent cleared	38							44	
Rate/1000 National rate/1000	0.67 2.33	0.58 N/A		0.59 2.37		0.58 2.37		2.23	
	2.33	1 V /A		2.31		2.31		2.23	
Arson Offenses	175	104	-23.5%	126	-34.9%	209	129.7%	0.1	-8.1%
Percent cleared	37	104 51	-23.370	136	-34.970	39	127./70	91	-0.170
Rate/1000	0.13	0.08		0.10		0.16		0.07	
National rate/1000	0.13	N/A		0.10		0.16		0.07	
	0.17	1 1/ /1		0.13		0.14		0.14	
Total Offenses	20.022	10 772	0.20/	21 902	Q 20/	22 740	Q 70/	26,000	-7.1%
	29,023	19,773	-9.3%	21,803	-8.2%	23,748	-8.7%	26,000	-/.170
Percent cleared Rate/1000	21.84			16.32		17.84		19.56	
National rate/1000	30.92	14.77 N/A		27.59		28.62		28.77	
rvational rate/1000	30.92	1 N /A		41.39		20.02		20.11	

				Crim	ie Summ	ary				
2014	Percent change	2013	Percent change	2012	Percent change	2011	Percent change	2010	Percent change	2009
22	-8.3%	24		24	-4.0%	25	4.2%	24	-7.7%	26
96	0.570	100		116	1.070	92	1.270	92	7.770	92
0.02		0.02		0.02		0.02		0.02		0.02
0.05		0.05		0.05		0.05		0.05		0.05
356	-0.8%	359	-2.4%	368	-5.9%	391	0.5%	389	4.0%	374
41	0.070	45	2,	39	2.570	46	0.070	43	, 0	39
0.27		0.27		0.28		0.29		0.29		0.28
0.26		0.25		0.27		0.27		0.28		0.29
304	-9.3%	335	-20.4%	421	13.8%	370	-11.1%	416	4.5%	398
55		50		51		50		44		37
0.23		0.25		0.32		0.28		0.31		0.30
1.02		1.09		1.13		1.17		1.19		1.33
900	-4.6%	943	17.4%	803	-4.7%	843	10.9%	760	2.4%	742
79		79		74		76		74		69
0.68		0.71		0.60		0.63		0.57		0.56
2.33		2.29		2.42		2.44		2.52		2.63
5,009	-22.4%	6,453	-13.1%	7,429	-5.1%	7,826	6.6%	7,343	9.4%	6,711
22		21		20		21		22		22
3.77		4.86		5.59		5.89		5.53		5.09
5.43		6.10		6.70		7.03		7.00		7.16
20,501	-10.9%	23,006	-7.3%	24,812	-0.1%	24,826	1.4%	24,490	2.5%	23,900
35		33		32		31		29		32
15.41		17.32		18.67		18.69		18.44		18.13
18.37		18.99		19.65		19.89		20.04		20.61
796	-11.8%	902	-8.9%	990	-7.8%	1,074	9.0%	985	-3.2%	1,018
39		37		37		37		32		35
0.60		0.68		0.74		0.81		0.74		0.77
2.16		2.21		2.30		2.34		2.39		2.59
99	-29.3%	140	-38.1%	226	-13.1%	260	6.1%	245	0.8%	243
43		30		33		34		28		33
0.07		0.11		0.17		0.20		0.18		0.18
0.14		0.16		0.19		0.18		0.20		0.21
27,987	-13.0%	32,162	-8.3%	35,073	-1.5%	35,615	2.8%	34,652	3.7%	33,412
35		32		31		30		29		31
21.04		24.21		26.39		26.81		26.09		25.34
29.76		31.13		32.63		31.30		33.64		34.85

INTRODUCTION

The Uniform Crime Reporting (UCR) Program is a nationwide cooperative effort of over 16,000 city, county and state law enforcement agencies voluntarily reporting data on crime brought to their attention. The monthly contributions of Maine's 132 law enforcement agencies represent the initial step in establishing an efficient statewide criminal justice information system (CJIS). Ideally, the UCR data will eventually merge with that of the other major components of the criminal justice system (i.e., prosecutors, courts, corrections) to form an integrated system for the exchange of vital management information. The availability of such data will allow for the provision of complete and timely criminal histories of offenders and their progress through the criminal justice system.

Since July 1973, the State Police have administered the program as a statewide, uniform method of collecting statistics on crime as it is reported to law enforcement and producing a reliable set of criminal statistics for use in law enforcement administration, operation and management. Additionally, Maine's statistics are forwarded monthly to the Federal Bureau of Investigation for inclusion in the annual Crime in the U.S. Report.

Over the years the UCR data has become one of Maine's and America's leading social indicators. Maine's citizens look to UCR as the primary information source on the nature and extent of crime, while criminologists, sociologists, legislators, state and local planners, the media and academicians use the statistics for wide and varied research and planning purposes.

NATIONAL UCR REPORTING SYSTEM

During the 1920s the members of the International Association of Chiefs of Police formed the Committee on Uniform Crime Reporting with the intent to develop a standardized system of police statistics.

After much studying of state criminal codes nationwide and the methods of bookkeeping, the committee completed a reporting plan which identified seven basic offense definitions and data requirements.

In January of 1930, 400 cities representing 20 million inhabitants in 43 states began participating in the UCR program. In that same year Congress authorized the Attorney General to gather crime information. He in turn designated the FBI to serve as the national clearinghouse for the collection of crime statistics.

Since that time the FBI has continued to serve as the coordinator for the UCR program, which has since grown to a system representing over 16,000 municipal, county and state law enforcement agencies voluntarily reporting data on crimes brought to their attention.

The National Sheriffs Association in June of 1966 established a Committee on UCR, serving in joint capacity with the IACP UCR committee in an advisory capacity, to

encourage sheriffs throughout the country to participate in UCR. In 1979 a congressional mandate made Arson the eighth Part I Index offense in the UCR program.

For over 62 years the UCR program virtually remained unchanged in terms of the amount and type of data collected and disseminated. By the 1980s it had become obvious the nature of modern-day law enforcement had outstripped the utilization of UCR system and was in need of a thorough evaluation.

Commencing in 1982 the FBI and the Bureau of Justice Statistics (BJS) began a joint venture to formulate a phased-in redesign effort intent upon meeting the needs of law enforcement into the 21st century. Utilizing the services of Abt Associates of Cambridge, Massachusetts, the joint steering committee produced a draft report entitled Blueprint for the Future of the Uniform Crime Reporting Program.

Based on the recommendations of their 1985 report, the FBI and BJS have proceeded to implement significant revisions to the UCR system to include:

- the addition of significant new offenses
- increased information on victims, offenders, arrestees
- improved quality control
- expanded user services

The major point of revision is the change from a summary-based reporting program to incident-based reporting where information on each offense, offender, victim, and arrestee is linked by a common incident number.

Based on the success of a pilot project in South Carolina, the FBI released the final data elements and offense specifications in July, 1988. At that time Maine and other state programs commenced a careful implementation of the enhanced program, now known as the National Incident Based Reporting System (NIBRS).

Due to the increased reporting requirements of the new program, the FBI is encouraging a phased-in transition where law enforcement agencies will be able to adopt the new program as they acquire the data-processing capabilities. It is anticipated that many states will be operating a dual collection program with some departments reporting under summary-based guidelines while others with automated records systems will make a quick transition.

MAINE UCR PROGRAM DEVELOPMENT

The Maine UCR Program started July 15, 1973, as a module of the Comprehensive Data System Program. It was originally funded by LEAA Discretionary Grant No. 74-DF-01-0001 to the Maine Criminal Justice Planning and Assistance Agency with the State Bureau of Identification, Bureau of State Police, as the implementing subgrantee.

One year was spent researching and developing the reporting system. The staff was selected, the project researched; a manual was designed and printed; 250 people were trained in regional seminars; standard arrest sheets

and complaint sheets were developed; all reporting forms were designed and printed; staff visits to all operational departments were made; and all objectives of the original grant were completed.

On July 1, 1974, the Maine UCR system was certified as operational by Director Clarence Kelly of the FBI, and Maine became the 22nd state to have a Uniform Crime Reporting System. Forty-one states have state-level Uniform Crime Reporting systems acting as effective intermediaries between the FBI and local contributors.

The success of this program is directly related to the interest and cooperation of the Maine contributors. Indicative of the cooperation is a 100 percent reporting record for all communities with organized departments, the county sheriffs' departments, who are reporting 100 percent, the state fire marshal's office, the MDEA, and the state police. The result is a complete statewide coverage of crime statistics under supervised rules and controls to insure the integrity of the program.

Crime in Maine July–December, 1974 was our first publication. This year we are publishing our forty-fourth publication. All publications have been well received, and the accumulated information becomes more valuable and widely used each year. Crime in Maine 2018 itself is a product of new technology utilizing modern desktop publishing software and laser printing to enhance the quality of the print and graphics. Subsequent issues of this report can be quickly produced by maintaining the format and updating it with the new year's data.

Due to problems of abuse and domestic violence between family or household members, the 109th Maine Legislature enacted a law entitled "An Act Concerning Abuse between Household and Family Members." The law, Chapter 578 of the Public Laws of 1979, mandates the reporting of domestic violence data by law enforcement agencies and the collection of such data (Title 19, § 770 [1]) by the Uniform Crime Reporting Unit, State Bureau of Identification, Department of Public Safety. The analysis of 2018 domestic violence is displayed starting on page 38 of this report.

Commencing January 1, 1992, Maine law enforcement agencies began collecting and reporting Hate/Bias crimes as part of the Uniform Crime Reporting System. Reporting is via the submission of specialized supplemental report forms which capture detailed information concerning the offense(s), victim and offender, and circumstances surrounding the incident. The analysis of 2018 hate/bias crime is displayed starting on page 47 of this report.

During 2018, the Maine Department of Public Safety continued its automation efforts towards the creation of the state-wide integrated management information system referred to as MCJUSTIS (Maine Criminal Justice Information System). Following the completion of the UCR program's high level design specifications for the FBI's new National Incident-Based Reporting System (NIBRS), Maine identified a software vendor capable of delivering a NIBRS-compliant repository package. During 2018 the

UCR staff evaluated the software's ability to allow local law enforcement contributors to submit the expanded crime data to the state program via electronic media. Concurrent with the software testing and evaluation, UCR staff also designed and piloted prototype police field report forms capable of capturing all data necessary for participation in NIBRS reporting.

Once fully operational, the new software will give the UCR staff greater access to the data, provide faster processing of inquiries for information, and generate the more sophisticated analytical reports that today's modern law enforcement executives require.

CRIME FACTORS

Statistics gathered under the Uniform Crime Reporting Program are submitted by the law enforcement agencies of Maine and represent a spectrum of Maine crime on statewide, regional, and county levels. Awareness of the presence of certain crime statistics presented is necessary if fair and equitable conclusions are to be drawn. These crime-influencing factors are present, to some degree, in every community and their presence affects, in varying degrees, the crime developments of the community. Comparison of crime figures between communities should not be made without first considering the individual factors present in each community.

Crime, as an outgrowth of society, remains a social problem of grave concern and the police are limited in their role as to its suppression and detection, as stated by the President's Commission on Law Enforcement and Administration of Criminal Justice in their report "The Challenge of Crime in a Free Society" (1967 — page 92):

"But the fact that the police deal daily with crime does not mean that they have unlimited power to prevent it, or reduce it, or deter it. The police did not create and cannot resolve the social conditions that stimulate crime. They did not start and cannot stop the convulsive social changes that are taking place in America. They do not enact the laws that they are required to enforce, nor do they dispose of the criminals they arrest. The police are only one part of the criminal justice system; the government is only one part of society. Insofar as crime is a social phenomenon, crime prevention is the responsibility of every part of society. The criminal process is limited to case by case operations, one criminal or one crime at a time."

Set forth below are some of the conditions which will, by type and volume, affect the crime that occurs from place to place:

- Density and size of the community population and the degree of urbanization in the surrounding area.
- Composition of the population with reference particularly to youth concentration.
- Economic status of the population, median income and job availability.
- Relative stability of the population, including commuters, seasonal, and other transient types.

- Modes of transportation and highway systems in the area
- Climate, including seasonal weather conditions.
- Cultural conditions such as educational, recreational, and religious characteristics.
- Standards governing appointments to the police force.
- Policies of the prosecuting officials, the courts, correctional and probation/parole officials.
- Effective strength of law enforcement agencies.
- Attitude of the public toward reporting crime and participation in the prosecution of the offenders.
- The administrative and investigative efficiency of the local law enforcement agency, including the degree of adherence to crime-reporting standards.
- Organization and cooperation of adjoining and overlapping police jurisdictions.

The main goal of this program is to identify crime and related problems. The statistics in this publication should not be used to measure or evaluate the workloads and results of the individual contributing departments. While most police agencies are collectively thought of as crime-fighting units, considerable independent research shows only a small portion of the workload of many departments is spent fighting crime. Because of other assigned duties, the peculiar cycle of crime and clearances, and the different community factors that normally affect crime statistics, no conclusions on individual departments should be reached without consulting their in-house duties and records.

Crime rates in this publication are based on the stable population of the community. Seasonal population figures are too inaccurate and fluctuating to be used as a measurement for determining crime rates. Communities with extrahigh seasonal populations may show a higher crime rate per thousand than might be normal for a community their size.

This should not impair the ability of the police administrator from using this standard measure for planning and administrative purposes as data is available to him on a monthly basis and months of population influx can be taken into consideration.

UCR POTENTIAL USES

The Maine program was unique from the beginning, as it was dedicated to doing more than just gathering statistics. The program received national recognition when individual monthly crime profiles were developed by computer for all contributors. These crime profiles set the stage for extensive use of the data by police administrators and other criminal justice agencies.

This brings us to the question — what good are Uniform Crime reports and how may they be used? The initial thought response is limited, but as the information unfolds many various uses are revealed. Foremost is keeping the public informed as to the volume and nature of crime so they may judge and act accordingly.

Actually, UCR is a many-faceted vehicle with many varied uses. Here are a few, but by no means all, of the possible uses as they relate to various groups and agencies.

I. Contributors

Administrative information relating to:

- 1. Budget need and justification.
- 2. Staffing number needed as to state average employees vs. population and crime rate.
- 3. Department makeup Laboratory, Detective Division, Juvenile Officers, as related to particular crime problems in the community.
- 4. Problem crimes identified.
- Disbursement of personnel and shifts according to the crime picture of the individual communities. In cases of State Police and sheriffs with concurrent jurisdiction, placement according to need and avoiding duplication of services.
- 6. Training needs training according to crime problems in the areas of priority.
- 7. Equipment purchase according to justified need.
- 8. Selective enforcement by crime volume as identified by particular times and seasons through UCR information.
- 9. Community crime profiles identifying particular problems.
- Long-range planning as anticipated by crime trends.

II. Governor and Legislature

- 1. Broad true picture of crime in Maine by location, volume, type and crime rate as derived from records of all enforcement agencies.
- 2. Guide to valid funding needs of special-interest groups and their requests for same.
- 3. Need for additional or less specialized type programs.
- 4. Identification of crime trends and their relation to training, courts, corrections and other criminal justice agencies.
- 5. Identification of various social problems relating to drugs, alcohol, juveniles and rehabilitation.
- Effectiveness of various social programs relating to the above.

III. Courts — prosecution

- 1. Valuable general research information in crimes within the areas being served.
- 2. Crime trend information.
- 3. Identifies problem crimes to be considered in the prosecution or judicial process.

IV. Press

A factual source for use in reporting crime problems and socially related problems.

V. Social Agencies

1. Identifies problem areas on which to concentrate.

2. Some basis for general evaluating of the effectiveness of their programs.

VI. Educational Institutions (for various studies)

These are but a few possible uses, and surely many more exist. The broader the base data accumulated, the clearer the value of UCR will become. If effective problemsolving begins with the identification of the problem, then UCR will continue to be meaningful for years to come.

Interestingly enough, the by-products of a Maine UCR system have proven nearly as valuable as the information obtained from it.

It has served as a catalyst for many departments to set up realistic record systems for the first time and to institute upgrading of records in many others.

Administrators on the Chief and City Manager level have been taking a new look at their police departments, and as a result internal operational changes have taken place.

An awareness among subordinate personnel that their reports and arrests are being used, and not just filed, has resulted in better and more comprehensive reporting.

Finally, the periodic release of this crime information to the general public keeps the crime problem in its proper perspective.

OBJECTIVES OF UNIFORM CRIME REPORTING

The fundamental objective of the Uniform Crime Reporting Program is to produce a reliable set of criminal statistics on a state and national basis for use in law enforcement administration, operation and management. This compiled data is also intended for the use of other professionals and scholars who have an interest in the crime problem. At the same time, this information is important as a reference source for the general public as an indicator of the crime factor in our society.

The objectives of the Maine Uniform Crime Reporting Program are:

- 1. Inform the governor, legislature, other governmental officials and the public as to the nature of the crime problem in Maine its magnitude and its trends.
- 2. Provide law enforcement administrators with criminal statistics for administrative and operational use.
- 3. Determine who commits crimes by age and sex, in order to find the proper focus for crime prevention and enforcement.
- 4. Provide proper base data and statistics to measure the workload and effectiveness of Maine's Criminal Justice System.
- 5. Provide base data and statistics for research to improve the efficiency, effectiveness and performance of criminal justice agencies.

- 6. Provide base data and statistics to measure the effects of prevention and deterrence programs.
- Provide base data to assist in the assessment of social and other causes of crime for the development of theories of criminal behavior.

The methods used to obtain these objectives include the measurement of:

- 1. The extent, fluctuation, distribution, and nature of serious crime in the State of Maine through presentation of data on the eight Crime Index Offenses
- 2. The total volume of serious crime known to the police.
- The activity and coverage of law enforcement agencies through arrest counts, clearance of reported offenses, and police employee strength data.

CRIME INDEX

The offenses of murder, rape, robbery, aggravated assault, burglary, larceny-theft, motor vehicle theft and arson are used to establish an index in the Uniform Crime Reporting Program. They measure the trend and distribution of crime in the United States and, more significantly, within the geographic regions of contributing states such as Maine. These crimes are counted by law enforcement agencies as they become known and reported on a monthly basis. The crime index offenses were selected as a measuring device because, as a group, they represent the most common crime problems. They are all serious crimes, either by their very nature or due to the volume and frequency in which they occur.

The offenses of murder, rape, aggravated assault and robbery make up the violent crime category. The offenses of burglary, larceny-theft, motor vehicle theft and arson make up the property crime category.

Although "offenses known" statistics are gathered in the classification of manslaughter by negligence (1b) and simple assault (4e), they are not computed into the crime index for purposes of establishing crime trends.

Classification in all Part I offenses is based solely on police investigation as opposed to the determination of a court, medical examiner, coroner, jury or other judicial body.

The total number of criminal acts that occur is unknown, but those that are reported to the police provide the first means of a count. Not all crimes come readily to the attention of the police; not all crimes are of sufficient importance to be significant in an index; and not all important crimes occur with enough regularity to be meaningful in an index. With these considerations in mind, and with all state and national reporting jurisdictions using uniform reporting procedures, the above crimes were selected as a group to furnish an abbreviated and convenient measure of the crime problem.

The crime counts used in the Crime Index and set forth in this publication are based on actual offenses established and determined by police investigation. When a law enforcement agency receives a complaint of a criminal matter and the follow-up investigation discloses no crime occurred, it is "unfounded." These "unfounded" complaints are eliminated from the actual crime counts.

REPORTING PROCEDURE

In Maine's Uniform Crime Reporting Program, contributing law enforcement agencies are wholly responsible for compiling their own crime reports and submitting them to the Uniform Crime Reporting Division in Augusta.

The UCR Division, in an effort to maintain quality and uniformity in data received, furnishes to the contributing agencies continuous training and instruction in Uniform Crime Reporting procedures. All contributors are also furnished with a State of Maine UCR guide manual which outlines in detail procedures for scoring and classifying offenses. The guide manual illustrates and discusses the monthly and annual reporting forms, as well as providing a question-and-answer training syllabus in the eight crime index categories.

A centralized record system is necessary to the sound operation of any law enforcement agency. The record system is an essential basis for crime reporting by the agency. Trained Uniform Crime Reporting personnel are utilized to assist contributors in the established reporting procedures of Uniform Crime Reporting.

On a monthly basis, law enforcement agencies (state, county and local) report the number of offenses that become known to them during the month in the following crime categories.

1. Criminal Homicide

- a. Murder and Non-Negligent Manslaughter
- b. Manslaughter by Negligence (not an index crime)

2. Rape

- a. Rape
- b. Attempts to Commit Rape

3. Robbery

- a. Firearm
- b. Knife or Cutting Instrument
- c. Other Dangerous Weapon
- d. Strong-Arm (Hands, Fists, Feet, etc.)

4. Assault

- a. Firearm
- b. Knife or Cutting Instrument
- c. Other Dangerous Weapon
- d. Hands, Fists, Feet, etc., Aggravated
- e. Hands, Fists, Feet, Not Aggravated (not an index crime)

5. Burglary

- a. Forcible Entry
- b. Unlawful Entry No Force
- c. Attempted Forcible Entry

6. Larceny-Theft (except motor vehicle theft)

7. Motor Vehicle Theft

- a. Autos
- Trucks and Buses
- c. Other Vehicles

8. Arson

- a. Structures
- b. Mobile Property (vehicles, trailers, etc.)
- c. Other Property (crops, timber, etc.)

Arson, designated as a national index offense by the U.S. Congress in 1979, is now being reported to the UCR system by contributing agencies.

Since 1979 domestic violence incidents involving household and family members have been part of the Uniform Crime Reporting Program. The reporting of those incidents was mandated by the Maine Legislature, which has strengthened the state's domestic violence laws many times over the past 30 years. In 2008, five new domestic violence (DV) laws became effective: DV assault, DV threatening, DV terrorizing, DV stalking, and DV reckless conduct.

A count is taken from a record of all complaints of crime received by the law enforcement agency from victims, other sources, and/or discovered by officers.

Whenever complaints of crime are determined through investigation to be unfounded or false, they are eliminated from the actual count. The number of "actual offenses known" in these crime categories is reported to the UCR Division whether or not anyone is arrested for the crime; the stolen property is recovered; prosecution is undertaken; or any other restrictive consideration is in effect. Law enforcement agencies on a monthly basis report the total number of these reported crimes which they clear, either by arrest or exceptional means. A separate count of crimes cleared which involve only persons under the age of 18 is shown. The number of law enforcement officers killed or assaulted and the value and type of property stolen and recovered during the month are also reported.

Arrests are reported monthly for all criminal acts, except traffic violations, by crime category and include the age and sex of each person arrested.

VERIFICATION PROCEDURE

Uniformity and accuracy of crime data collected under this program is of primary concern. With the receipt of reports covering approximately 132 reporting jurisdictions within the state of Maine, the problems of attaining uniformity are readily apparent. Issuance of instructions and training of personnel within contributing agencies does not complete the role of the UCR Division. It is standard

16 _____

operating procedure to examine each incoming report for mathematical accuracy and completeness and, perhaps of even greater importance, for reasonableness as a possible indication of error. Clearance factors, recovery rates and other possible benefits are scrutinized, and changes are suggested to the contributors where noted. In the instance of minor mathematical corrections, the contributing agency is either contacted by phone or in-person visitations are made by qualified UCR program personnel.

The possibility of duplication in crime reporting is given constant attention when reports are received and verified by internal consistency checks. If duplication is suspected, the contributing agencies are immediately

contacted and the matter is resolved in accordance with existing guidelines. A continual analysis of reports is maintained to assist contributors when needed and to maintain the quality necessary for a factual and successful program. Personal visitations are made to contributors to cooperatively assist in needed revisions of records and reporting methods.

Regardless of the extent of the statistical verification process used by the Uniform Crime Reporting Division, the accuracy of the data assembled under this program depends on the sincere effort exerted by each contributor to meet the necessary standards of reporting.

STATEMENT OF POLICY FOR RELEASE OF UCR STATISTICAL INFORMATION

The following regulations will be observed by this agency concerning the release of UCR statistical information. Employees of this agency will observe these procedures and will not deviate from this policy without the express consent of the Supervisor, UCR Division. All information to be released will originate from, and will be approved prior to being released by, the UCR Division.

REGULATIONS

- 1. This agency will publish an annual report reflecting crime in Maine. This report will be distributed to the Governor, to members of the Legislature, to the Attorney General, to law enforcement agencies or to any agency or committee dedicated to law enforcement or criminal justice work.
- 2. Published reports will be released to the abovenamed agencies prior to their being released to individuals or agencies extraneous to the criminal justice community.
 - 3. UCR Information requests:

No person or agency will be furnished statistical information which has not previously been published, concerning any individual agency's report, without the written consent of the Chief Administrator of that agency. The Uniform Crime Reporting division will maintain for one year a copy of the information released along with the request and the authority of release.

- A. Information contained in the published annual report may be released via phone, letter, etc., to any interested party.
- B. All requests for unpublished information from agencies or individuals should be directed by letter to the Supervisor, UCR Division. These special requests will be honored only with the written consent of the agency whose statistics are requested.
- C. Law enforcement agencies may receive interim, unpublished specialized reports identifying their agency only, providing the request is not unreasonable. Law enforcement agencies may also receive their respective county totals along with state or district totals.

PROFILE OF THE STATE OF MAINE

This profile is presented to provide some general knowledge and facts about the state of Maine. It is hoped that this information might assist in understanding the environment in which reported crime incidence and arrest data detailed in this report occurred.

Facts about Maine ...

- Ranked the 16th healthiest state in 2018.
- Summer temperatures averaging 70°F and winter temperatures averaging 20°F.
- Maine is 320 miles long and 210 miles wide with a total area of 33,215 square miles, or about as big as all of
 the other five New England states combined. Maine consists of: 16 counties with 23 cities, 432 towns, 34
 plantations and 429 unorganized townships. Has one county (Aroostook) so big (6,453 square miles) that it
 actually covers an area greater than the combined size of Connecticut and Rhode Island.
- Maine has 65 lighthouses including Portland Head Light commissioned by George Washington. It also boasts of 6,000 lakes and ponds, 37,000 miles of rivers and streams, 17.5 million acres of forestland and 5,500 beautiful miles of coastline, including that of its 2,000 islands.
- Population for Maine in 2018: 1,338,404.
- Became the 23rd state on March 15, 1820.

State Animal: Moose State Berry: Wild Blueberry State Bird: Chickadee

State Cat: Maine Coon State Fish: Landlocked Salmon State Flower: White Pine Cone

State Fossil: Pertica Quadrifaria State Fruit: Wild Blueberries State Gemstone: Tourmaline

State Herb: Wintergreen State Insect: Honeybee State Motto: Dirigo (I Lead)

State Soft Drink: Moxie State Treat: Whoopie Pie State Tree: White Pine

State Song: "State of Maine Song" by Roger Vinton Snow

Maine Products:

Blueberries — Blueberry plants are plentiful in Maine because their hardy nature allows them to withstand the harsh weather and rough soil that are common in the rural parts of this state. With over 98% of the nation's low bush blueberries harvested in Maine this fruit has become one of Maine's larger exports. Blueberries are commonly used in jams, jellies, pies and fruit salads.

Maine Lobsters — This tough-looking shellfish thrives in the cold waters off the coast of Maine. Fresh Maine lobsters are enjoyed by people all over the world, making this crustacean a vital part of Maine's economy. Over 90% of the nation's lobsters are caught all along the Maine coast. Over 119 million pounds of lobsters were harvested in 2018. The total of all shellfish and fin harvested was approximately 280 million pounds with a total value of approximately \$637 million in 2018.

Potatoes — Maine ranks as one of the top three potato-producing states in the country. These hardy vegetables are predominantly grown in the Northern Maine area known as Aroostook County.

Maple Syrup — Maine maple syrup is usually harvested during the cold winter months from the thousands of maple trees which dot the Maine countryside. Over 11% of the nation's maple syrup comes from the state of Maine.

Pulp, Paper and Wood Products — Almost 89% of Maine is forested, making it a prime location for the production of wood and paper products. Maine is currently the home of many of the largest paper-producing mills in the country. Many forms of Maine paper products are used in schools and offices throughout the country.

Apples — Every fall, orchards all over the state are bustling with activity as apples become ripe for picking. Many different varieties of apples are grown in the state of Maine, including Macintosh and Yellow Delicious. In 2016, approximately 36,500,000 bushels of apples were harvested in Maine.

Tourmaline — This gemstone has the distinction of being the official mineral of Maine. Tourmaline stones can be found in a variety of colors ranging from black to light pink and are often fashioned into beautiful jewelry. In the late 1800s, Maine became established as one of the best places in North America for tourmaline mining.

CRIME RATES

The computation of crime rates as they appear in this report is based on 2018 population estimates received from the Uniform Crime Reporting division of the FBI, using provisional estimates of the Bureau of Census. Rural populations are arrived at by deleting the population figures for each direct reporting municipal department from their respective county totals.

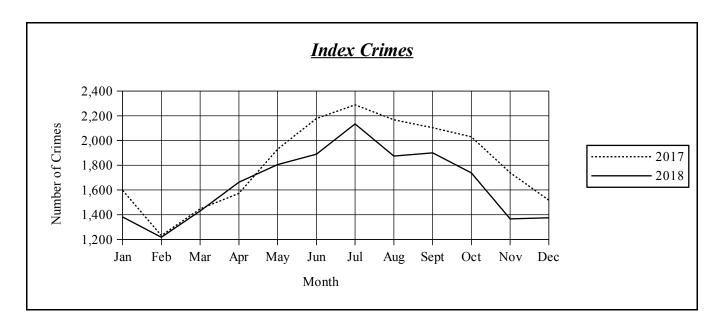
Monthly and annual Uniform Crime Reports currently received from approximately 132 municipal, county and state law enforcement agencies in Maine represent 100 percent of the estimated Maine population.

The crime rate involves the number of Index Crimes per unit of population, usually per 100,000 persons. Be-

cause Maine has such a low population total, a rate per 1,000 persons has been used to reflect a more realistic volume. No attempt has been made to incorporate either transient population or other factors which contribute to the ratio and type of crime in a given area. Any effort to make comparisons of crime rates between one area and another should recognize these population changes and varying environmental factors.

The crime index rate for Maine for the year 2018 was 14.77 offenses per 1,000 persons. Violent crimes occurred at a rate of 1.12 offenses per 1,000 persons, property crimes at a rate of 13.65.

	2018 (Crime Rates	
Offense	Number of Offenses	Percent of Total	Rate/1000 Population
Murder	23	.12%	.02
Rape	447	2.26%	.33
Robbery	227	1.15%	.17
Aggravated Assault	801	4.05%	.60
Burglary	2,707	13.69%	2.02
Larceny-Theft	14,688	74.28%	10.97
M/V Theft	776	3.92%	.58
Arson	104	.53%	.08
Totals	19,773	100.00%	14.77
Total Violent Crime	1,498	7.58%	1.12
Total Property Crime	18,275	92.42%	13.65



)	Crime by County	County					
County		Annual Crime Rate per 1,000	Total Index Crimes	Murder	Rape	Robbery	Aggravated Assault	Burglary	Larceny	Motor Vehicle Theft	Arson	Percent Clearance
Androscoggin		19.12	2,056	0	52	4 00	74	304 200	1,504	73 54	1 2	36.4% 44.7%
Aroostook	2017	10.23	691	-	20	က ဏ	63	103	473	24	0.0	51.4%
Cumberland	2017	17.36	5,116	- 01 0	100	86	195	629	3,898	190	16	32.9%
Franklin	2017	12.58	377	N -	17	3 - 1	23 25	35	278	22 5	- I	31.8%
Hancock	2017	10.64	581		- w		4 8	82	469 338	13	-	60.1% 58.5%
Kennebec	2017	16.35 14.33	1,973		49	22 18	81 56	264	1,510	56 60	l ro	38.6% 43.7%
Клох	2017	12.14 9.72	484 387		2 -	ผพ	23	50	391 329	13		36.4% 31.3%
Lincoln	2017	10.97	376 340	-	9 19	ന വ	15	64 43	264 236	13 23		31.9% 35.9%
Oxford	2017	18.07	1,035		28	4 10	25 25	166 200	766 758	46 27	-	34.3% 41.2%
Penobscot	2017	16.56 17.06	2,516	01 10	29 20 20	21	48 58	386 275	1,950	77	e сл	39.7%
Piscataquis	2017	10.55	177	1 1	2 -	-	ε L	27 36	135 113	01 8		24.3%
Sagadahoc	2017	13.37	473 400	- -	လ လ	- a	t 4 4	89 67	342 302	21	-	35.9% 35.8%
Somerset	2017	17.70 15.36	900		18 26	9	28 24	174	630 546	4 %	4	32.7% 32.9%
Waldo	2017	8.04	318 242		4 0	- ო	1- 4-	77	205 123	8 0		36.8% 31.4%
Washington	2017	8.85 9.22	277	1 1	က ထ	4 თ	0 8	71	177	01 51		30.7%
York	2017 2018	14.63	2,982 2,847	- α	72 68	30	158 136	406 376	2,213	89 108	r 13	29.8%
Fire Marshal	2017 2018	1 1	106				-	2 -	5	1 1	102 42	48.1% 56.8%
MDEA	2017 2018		0 0			-			0 0	1		50.0% 33.3%
State Police	2017		1,363	- 0	36 51	0 α	91	385 260	759 639	07 87	-	41.5%
TOTALS	2017 2018	16.32 14.77	21,803 19,773	23	448 447	247 227	875 801	3,316 2,707	15,968 14,688	792 776	136 104	36.1% 38.2%

Feb Mar Apr N 114 151 175 114 151 175 46 45 63 46 45 63 282 359 394 24 20 25 30 47 33 97 127 155 16 28 28 59 85 75 8 14 5 8 14 5 20 17 16 14 17 19 14 17 19 155 185 246 5 2 6 5 6 - 1 - - - 8 14 17 19 15 185 246 5 6 - 5 6 - 6 - -		-		total maex Crimes by County, January-December 2010	iex Cri	nes uy	Juney,	Junune) Dece	ומבו למו	0			
scoggin 161 114 151 175 stook 48 46 45 63 scrland 326 282 359 394 lin 16 24 20 25 ock 38 30 47 33 ock 38 30 47 33 ock 122 97 127 155 ock 122 97 127 155 ock 25 21 37 31 ln 18 16 28 28 ock 13 8 14 5 ock 23 26 13 26 ock 17 16 16 ock 23 20 17 19 ock 5 18 246 darshal 6 5 2 6 A - - - - -	·y	Jan	Feb	Mar	Apr	May	Jun	Jul	Aug	Sept	0ct	Nov	Dec	Total
took 48 46 45 63 erland 326 282 359 394 3 lin 16 24 20 25 394 3 lin 16 24 20 25 30 33 4 3 3 3 4 3 3 4 3 3 4 3 3 4 3 3 3 3 3 4 3 3 3 3 3 3 4 3 3 3 4 3	scoggin	161	114	151	175	178	160	165	150	166	156	119	134	1,829
rerland 326 282 359 394 lin 16 24 20 25 ock 38 30 47 33 obec 122 97 127 155 obec 122 97 127 155 obec 122 97 127 155 ln 18 16 28 28 ded 16 16 17 16 sect 50 53 46 57 oblidon 23 20 17 19 darshal 6 5 24 A - - - A - - - oblice 5 2 6 oblice 68 7 7 9	took	48	46	45	63	78	89	84	99	75	70	46	09	749
lin 16 24 20 25 ock 38 30 47 33 ebec 122 97 127 155 bec 122 97 127 155 ln 18 16 28 28 d 63 59 85 75 scot 149 161 166 218 scot 149 161 166 218 scot 28 26 13 26 scot 23 26 17 16 scot 23 20 17 16 ington 25 14 17 19 darshal 6 5 2 6 Ah - - - - oblice 5 7 9 oblice 6 5 7 9	erland	326	282	359	394	371	475	472	425	410	400	303	293	4,510
ock 38 30 47 33 cbec 122 97 127 155 ln 25 21 37 31 ln 18 16 28 28 d 63 59 85 75 scot 149 161 166 218 scot 13 8 14 5 aduic 28 26 13 26 set 50 53 46 57 set 50 17 16 stet 50 17 16 stet 50 17 19 sington 25 14 17 19 darshal 6 5 2 6 Ah 1 solice 5 2 6 solice 5 2 solice 5<	in	16	24	20	25	37	18	28	25	26	21	18	18	276
obec 122 97 127 155 ln 25 21 37 31 ln 18 16 28 28 d 63 59 85 75 scot 149 161 166 218 aquis 13 8 14 5 set 26 13 26 218 set 50 53 46 57 set 50 17 16 16 sington 23 20 17 19 farshal 6 5 246 4 A - 1 - - A - 1 - - A - 1 - -	ck	38	30	47	33	30	49	48	38	29	25	23	12	402
In 18 16 28 28 d 63 59 85 75 scot 149 161 166 218 squis 13 8 14 5 adusc 13 8 14 5 ahoc 28 26 13 26 set 50 53 46 57 sot 23 20 17 16 ington 25 14 17 19 darshal 6 5 2 6 A - 1 - - Police 5 71 91	pec	122	67	127	155	171	138	192	157	178	148	131	131	1,747
In 18 16 28 28 d 63 59 85 75 scot 149 161 166 218 aquis 13 8 14 5 lahoc 28 26 13 26 set 50 53 46 57 set 50 17 16 ington 25 14 17 19 darshal 6 5 2 6 A - 1 - - Police 68 85 71 91		25	21	37	31	31	35	52	38	32	33	27	25	387
d 63 59 85 75 scot 149 161 166 218 aquis 13 8 14 5 aduloc 28 26 13 26 rset 50 53 46 57 s 23 20 17 16 ington 25 14 17 19 darshal 6 5 2 6 A - 1 - - Police 68 85 71 91	n	18	16	28	28	34	48	31	27	40	30	20	20	340
secot 149 161 166 218 aquis 13 8 14 5 ahoc 28 26 13 26 rset 50 53 46 57 set 23 20 17 16 ington 25 14 17 19 farshal 6 5 2 6 A - 1 - - Police 68 85 71 91		63	59	85	75	104	86	107	129	87	26	75	99	1,045
aquis 13 8 14 5 ahoc 28 26 13 26 rset 50 53 46 57 so 23 20 17 16 ington 25 14 17 19 farshal 6 5 2 6 A - 1 - - Police 68 85 71 91 1	scot	149	161	166	218	243	213	254	246	296	216	211	217	2,590
ahoc 28 26 13 26 reset 50 53 46 57 5 23 20 17 16 ington 25 14 17 19 farshal 6 5 246 2 A - 1 - - Police 68 85 71 91 1	ıquis	13	8	14	5	12	14	20	13	29	18	11	13	170
rset 50 53 46 57 2 23 20 17 16 ington 25 14 17 19 farshal 6 5 2 6 A - 1 Police 68 85 71 91 1	ahoc	28	26	13	26	32	39	35	40	26	84	24	27	400
ington 25 14 17 16 202 155 185 246 2 Aarshal 6 5 2 6 A - 1 Police 68 85 71 91 1	set	50	53	46	57	73	78	87	78	68	74	44	46	775
ington 25 14 17 19 202 155 185 246 2 Aarshal 6 5 2 6 A 1 Police 68 85 71 91 1		23	20	17	16	17	16	28	17	32	25	14	17	242
202 155 185 246 farshal 6 5 2 6 A - 1 - - Police 68 85 71 91	ngton	25	14	17	19	16	30	40	22	24	35	14	34	290
6 5 2 6 - 1		202	155	185	246	269	280	354	291	246	216	203	200	2,847
	farshal	9	5	2	9		4	2	3	3	5	5	2	44
68 85 71 91		1	· •			1	-				-	1		3
	olice	89	85	71	91	107	127	135	109	112	85	77	09	1,127
2018 Total 1,381 1,217 1,430 1,663 1,805		1,381	1,217	1,430	1,663	1,805	1,890	2,134	1,874	1,900	1,738	1,366	1,375	19,773
2017 Total 1,597 1,231 1,447 1,572 1,930		765,1	1,231	1,447	1,572	1,930	2,178	2,289	2,168	2,104	2,030	1,740	1,517	21,803
% Change -13.5% -1.1% -1.2% 5.8% -6.5%		3.5%	-1.1%	-1.2%	5.8%	-6.5%	-13.2%	-6.8%	-13.6%	-9.7%	-14.4%	-21.5%	-9.4%	-9.3%

Comparative L	Data: St	ate, Ne	w Englar	nd, Nati	onal				
Offense	Murder	Rape	Robbery	Aggravate Assault	d Burglary	Larceny- Theft	Motor Vehicle Theft	Arson	Totals
2017, Maine	21	448	247	875	3,316	15,968	792	136	21,803
Crime Rate per 1,000 Population	n 0.02	0.34	0.18	0.65	2.48	11.95	0.59	0.10	16.32
2018, Maine	23	447	227	801	2,707	14,688	776	104	19,773
Crime Rate per 1,000 Population	n 0.02	0.33	0.17	0.60	2.02	10.97	0.58	0.08	14.77
Numerical Change	2	-1	-20	-74	-609	-1,280	-16	-32	-2,030
Percent Change	9.5%	-0.2%	-8.1%	-8.5%	-18.4%	-8.0%	-2.0%	-23.5%	-9.3%
U.S. 2017–2018, Jan Percent Change		0.6%	-12.5%	-2.0%	-12.7%	-6.3%	-3.3%	-9.4%	N/A
Northeast 2017–2018, Jan. Percent Change		4.0%	-13.3%	-2.2%	-14.9%	-5.7%	-0.3%	-12.8%	N/A
Note: Crime rate for	2017 was a	s follows:	Total U.S. =	= 27.59, Ne	w England =	= 18.22			

Clearance Dat	u, 2010.	sille,	•	Aggravate		Larceny-	Motor Vehicle		
Offense	Murder	Rape	Robbery	Assault	Burglary	Theft	Theft	Arson	Totals
Maine # of Offenses	23	447	227	801	2,707	14,688	776	104	19,773
Maine # Cleared	22	198	129	649	730	5,441	324	53	7,546
Maine % Cleared	95.7%	44.3%	56.8%	81.0%	27.0%	37.0%	41.8%	51.0%	38.2%
U.S. % Cleared*	61.6%	34.5%	29.7%	53.3%	13.5%	19.2%	13.7%	21.7%	21.6%
New England % Cleared*	54.7%	24.9%	28.1%	61.3%	15.7%	19.4%	13.5%	24.0%	23.0%
*2017 figures. 2018	data not ava	ailable at p	oress time.						



INDEX CRIMES



Rape



Robbery



Aggravated Assault



Burglary



Larceny-Theft



Motor Vehicle Theft



Arson

VIOLENT CRIMES

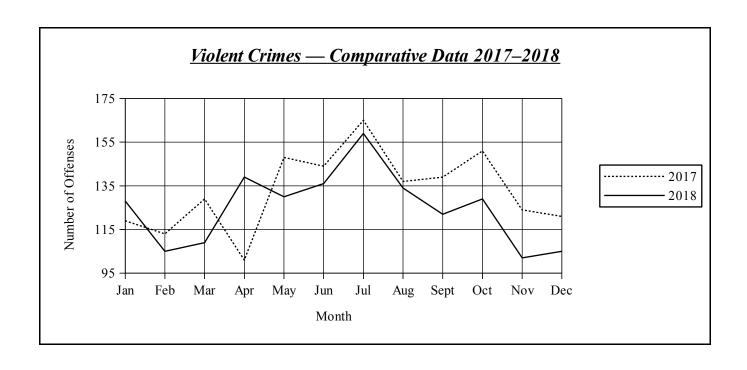
Crimes of violence involve the element of personal confrontation between the perpetrator and victim and entail the use or threat of violence. By their very nature, violent crimes — murder, rape, robbery and aggravated assault — are considered more serious than property crimes. The total number indicates only the number of incidents reported to police and does not reflect the number of criminals who committed them or the number of injuries inflicted.

During the year 2018, violent crimes showed a decrease from the previous year. There were 1,498 reported offenses during 2018 — compared with 1,591 for 2017. This decrease of 93 crimes reported represents a decrease of 5.8%.

The 2018 crime rate for violent crime is 1.12 offenses per 1,000 population. Violent crimes represent 7.6% of all reported index crimes. Police cleared 996 violent crimes for a 66.5% clearance rate.



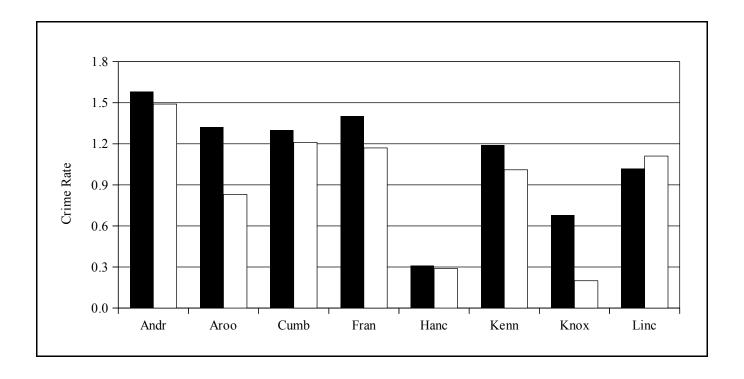
	Number of C	Offenses —	Comparative	2 Data 2017–2018	
	Murder	Rape	Robbery	Aggravated Assault	Totals
2017	21	448	247	875	1,591
2018	23	447	227	801	1,498
Number Change	2	-1	-20	–74	-93
Percent Change	9.5%	-0.2%	-8.1%	-8.5%	-5.8%

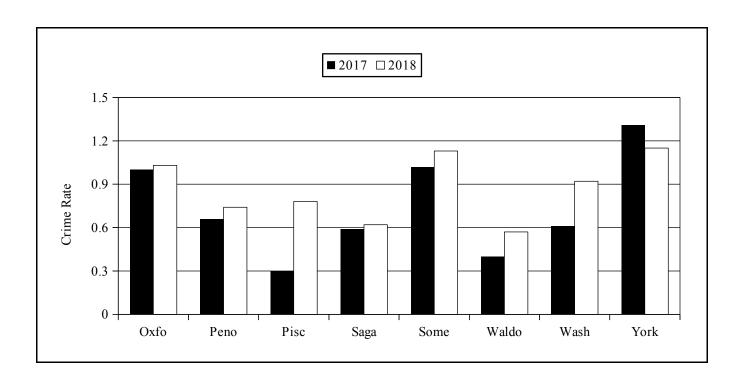


24

Violent Crime by County

(State Violent Crime Rate 1.12)






PROPERTY CRIMES

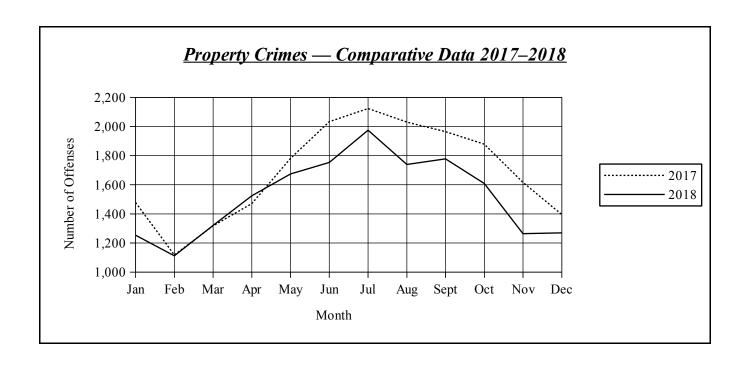
Property crimes include burglary, larceny, motor vehicle theft, and arson. These crimes do not involve the threat of violence, but entail property taken from one by another, or the destruction of property by arson.

Property crimes showed a decrease during 2018, falling by 1,937 reported offenses. The 2018 total of 18,275 represents a 9.6% decrease from the 2017 figure of 20,212.

Law enforcement agencies cleared 6,548 property crimes during 2018 for a 35.8% clearance rate. Property crimes represent 92.4% of all reported index crimes and account for a crime rate of 13.65 offenses per 1,000.

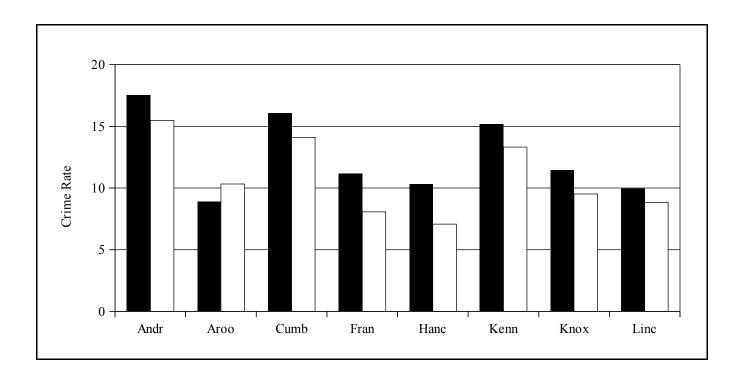


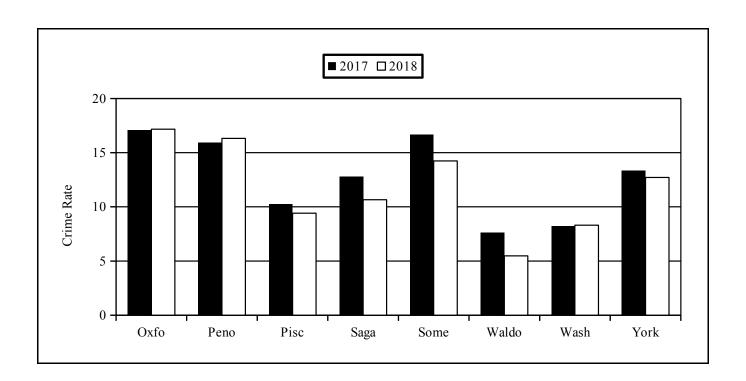
	Number of (Offenses — C	omparative Data 201	17–2018	
	Burglary	Larceny	Motor Vehicle Theft	Arson	Totals
2017	3,316	15,968	792	136	20,212
2018	2,707	14,688	776	104	18,275
Number Change	-609	-1,280	-16	-32	-1,937
Percent Change	-18.4%	-8.0%	-2.0%	-23.5%	-9.6%



Property Crime by County

(State Property Crime Rate: 13.65)





MURDER/NON-NEGLIGENT MANSLAUGHTER SUMMARY, 2018

Date and Location	Victi	n	Assa	ilant	Weapon Used	Relationship of Victim to	Circumstances
of Incident	Age	Sex	Age	Sex	weapon osed	Offender	Circumstances
1/7/2018 Portland	36	L	40	М	Gun	Girlfriend	Victim shot to death inside her home. Longtime partner charged with her murder.
1/9/2018 Temple	59	H	60	М	Gun	Wife	Wife shot and killed by husband, who then shot and killed himself.
1/10/2018 Bangor	51	М	29	М	Gun	Acquaintance	Victim shot to death inside his apartment. Suspect charged with murder.
1/17/2018 Bridgewater	79	М	37	М	Gun	Other — known to victim	Victim shot to death inside his home. Suspect charged with murder.
2/25/2018 Stockton Springs	10	F	51 33	M F	Hands, fists, feet	Daughter Daughter	Victim found beaten to death in the family home. Parents arrested and charged with murder.
2/26/2018 Bowdoinham	55	F	16	М	Hands, fists, feet	Grandmother	Victim found beaten to death in her home. Her grandson charged with murder.
3/28/2018 Bangor	43 36	M F	25	M	Fire	Friend Friend	Victims died trapped inside a box truck that was set on fire in downtown. Suspect arrested and charged with two counts of murder.
3/31/2018 Norridgewock	58	Ш	62	М	Gun	Wife	Victim found shot in her home. Husband then shot and killed himself at the home.
4/22/2018 Litchfield	47	F	15 15 13	M M M	Knife or cutting instrument	Mother Other — known to victim	Victim stabbed and strangled inside her home. Three teenage boys charged with her murder, including her son. 13-year-old charged with conspiracy to commit murder.
4/25/19 Norridgewock	61	M	29	М	Gun	Other — known to victim	Law enforcement officer shot and killed in encounter with local man, who later stole his police cruiser. Suspect arrested after a four-day manhunt and charged with murder.
6/1/2018 Sanford	68	М	51	F	Automobile	Stranger	Victim run over by suspect with her vehicle at a local baseball field, an intentional act. Suspect charged with manslaughter.
6/2/2018 Bar Harbor	19	F	21	М	Hands, fists, feet	Acquaintance	Victim raped and beaten to death near a school. Suspect arrested and charged with her murder.
6/15/2018 Lewiston	38	М	17	M	Hands, fists, feet	Unknown	Victim died following fight at a local park. After months of investigating, 17-year-old charged with manslaughter.
6/24/2018 Warren	28	М	34	М	Hands, fists, feet	Other — known to victim	Victim died at Maine State Prison where he was an inmate. Fellow inmate arrested, charged with murder.
6/26/2018 Portland	45	M	18	М	Gun	Unknown	Victim shot and killed on street corner after an altercation. Suspect arrested and charged for the murder.

Date and Location	Victi	m	Assa	ilant	Weenen Heed	Relationship of Victim to	Oive vine at a mana
of Incident	Age	Sex	Age	Sex	Weapon Used	Offender	Circumstances
7/12/2018 Hampden	49	F	55	М	Handgun	Sister-in-law	Victim shot and killed by husband's brother after an altercation. Suspect charged with murder.
7/15/2018 Lewiston	48	F	76	М	Knife or cutting instrument	Acquaintance	Victim stabbed to death outside local business in Lewiston. Suspect arrested and charged with murder.
11/11/2018 Bangor	40	М	29	М	Hands, fists, feet	Friend	Victim beaten to death after a brawl. Suspect charged with murder.
11/14/2018 Saco	82	F	Unk.	Unk.	Unknown	Unknown	Victim found deceased. Investigation ongoing with Maine State Police.
11/25/2018 Fort Kent	49	М	Unk.	Unk.	Gun	Unknown	Victim found deceased with single gunshot wound. Investigation ongoing.
12/12/2018 Hartford	41	F	46	М	Blunt object	Girlfiriend	Victim died in her home. Longtime boyfriend arrested and charged with murder.
12/15/2018 Richmond	37	F	46	М	Gun	Girlfriend	Victim shot to death in family home. Boyfriend then shot and killed himself.

MURDER AND NON-NEGLIGENT MANSLAUGHTER

Murder and non-negligent manslaughter are described by UCR as the willful (non-negligent) killing of one human being by another — or a death that results from the commission of another criminal act.

Murder — "1. A person is guilty of murder if: A. He intentionally or knowingly causes the death of another human being; B. He engages in conduct which manifests a depraved indifference to the value of human life …; or C. … causes another human being to commit suicide by the use of force, duress or deception." M.R.S.A. Title 17-A, § 201

Felony Murder — "1. A person is guilty of felony murder if acting alone or with one or more other persons in the commission or attempt to commit immediate flight after committing or attempting to commit … [another felony offense], he or another participant in fact causes the death of another human being …" M.R.S.A. Title 17-A, § 202

1 Murder every 15 days, 20 hours, 52 minutes

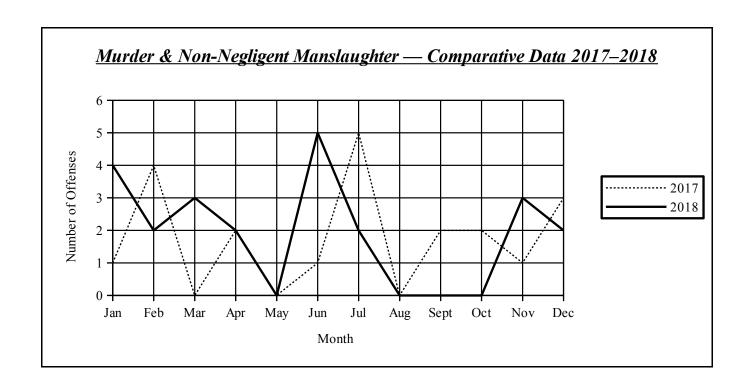
Manslaughter — "1. A person is guilty of manslaughter if he: B. ... causes the death of another human being ... while under the influence of extreme anger or extreme fear ..." M.R.S.A. Title 17-A, § 203

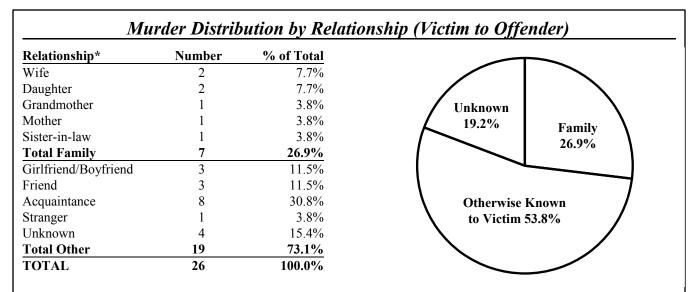
Not included in the count for this offense classification are deaths caused by negligence, suicide, or accident. Although manslaughter by negligence is recorded on the "offenses known to police" form along with murder, it is not considered an index offense and is not discussed in this report. Attempts to murder or assaults to murder are scored as aggravated assaults and not murder.

Trend							
Year	2014	2015	2016	2017	2018		2014–2018
Number reported	22	23	18	21	23		
% change from previous year	-8.3%	4.5%	-21.7%	16.7%	9.5%		
						% change	4.5%
Rate per 1,000	0.02	0.02	0.01	0.02	0.02	-	
% change from previous year	_	-13.5%	-21.9%	16.3%	9.3%		
						% change	-14.1%

Characteristics — 201	8
Victim-Offender Relationship)
Non-Stranger to Non-Stranger	80.8%
Stranger to Stranger	3.8%
Unknown	
Type of Weapon Used	
Firearm	43.5%
Knife/Cutting Instrument	
Other Dangerous Weapon	8.7%
Hands, Fists, Feet	
Other/Undetermined	
Months of Highest Occurrence	
June	
January	
March, November	
Value of Property Stolen during O	ffense
Total	\$0.00
Per Incident Average	\$0.00
Clearance Rate	
22 Offenses Cleared	95.7%
Arrests/Crime Ratio	0.74

Profile of Persons Arrested 17 Arrests Age 17 and under 17.6% 18-24 11.8% 25-29 23.5% 30-34 11.8% 35-39 5.9% 40 and over 29.4% Sex Male 88.2% Female 11.8%






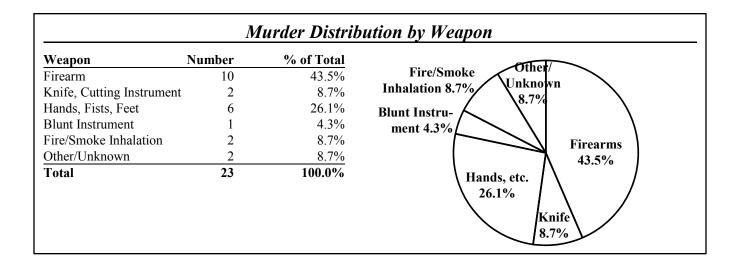
*Number of relationships may no	t agree with number oj	victims due to instances	of multiple offenders	or multiple victims.

Age of Victims	Male	Female	Total	Age of Offenders	Male	Female	Total
0–14 years	_	1	1	0–14 years	1	_	1
15–24 years		1	1	15–24 years	6	_	6
25–34 years	1	_	1	25–34 years	5	1	ϵ
35–44 years	3	4	7	35–44 years	2	_	2
45–54 years	3	3	6	45–54 years	3	1	4
55–64 years	1	3	4	55–64 years	3	_	3
65+ years	2	1	3	65+ years	1	_	1
Total	10	13	23	Total	21	2	23
65+ years 13.0% 45-64 years 34.8% 45-64 years 43.5% 45-64 years 34.8%							

	Murder Distribu				
Circumstance**	Number	% of Total			
Rape	1	4.3%			
Arson	2	8.7%			
Felony Total*	3	13.0%			
Domestic Conflict	8	34.8%			
Argument	3	13.0%			
Child Abuse/Neglect	1	4.3%			
Other	6	26.1%			
Unknown	2	8.7%			
Other than Felony Total	20	87.0%			
TOTAL	23	100.0%			



^{*}Felony murder is defined as a killing which occurs in conjunction with the commission of another crime such as a robbery, arson, sexual assault or other felonious activities.



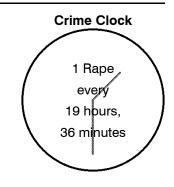
^{**}Due to the unlimited set of possible circumstances surrounding homicides, it is difficult to provide a clear-cut or precise statistical category. In the intent of uniformity, the number of circumstance categories has been kept to a minimum. Caution is suggested in drawing generalizations from the data without more deliberate analysis. This table makes no attempt to analyze the motives of offenders, but rather to display general circumstances surrounding the events.

RAPE

New definition: Penetration, no matter how slight, of the vagina or anus with any body part or object, or oral penetration by a sex organ of another person, without the consent of the victim.

"A person is guilty of gross sexual assault if that person engages in a sexual act (direct genital contact) with another person and the person submits as a result of compulsion." M.R.S.A. Title 17-A, § 253

This definition includes either gender of victim or offender. Sexual penetration means the penetration, no matter how slight, of the vagina or anus with any body part or object, or oral penetration by a sex organ of another or by a sex-related object. This definition also includes instances in which the victim is incapable of giving consent because of temporary or permanent mental or physical incapacity (including due to the influence of drugs or alcohol) or because of age. Physical resistance is not required on the part of the victim to demonstrate lack of consent.



Maine has experienced increased availability in services such as rape crisis centers providing 24-hour hot lines and counselors, witness/victim assistants in district attorneys' offices, improved medical practices and increased sensitivity by law enforcement personnel. The increased number of offenses identified in this report may be, in part, influenced by the increasing confidence of victims in the criminal justice system.

	2014	2015	2016	2017	2018		2014–2018
Number reported	356	373	383	448	447		
% change from previous year	-0.8%	4.8%	2.7%	17.0%	-0.2%		
						% change	25.6%
Rate per 1,000	0.27	0.28	0.29	0.34	0.33		
% change from previous year	-4.4%	3.9%	2.5%	16.6%	-0.4%		
						% change	23.7%

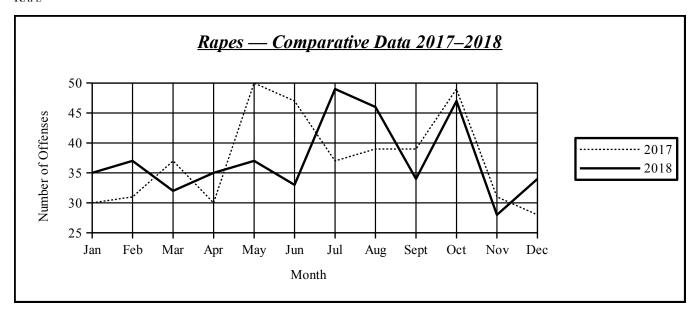
Characteristics —	<u> </u>
Type of Offens	e
Rape	98.0%
Attempts to Rape	2.0%
Months of Highest Oc	currence
July	11.0%
October	10.5%
August	10.3%
Value of Property Stolen de	uring Offense
Total	\$945.00
Per Incident Average	\$2.11
Clearance Rat	e
198 Offenses Cleared	44.3%
Arrests/Crime Ratio	0.17

Profile of Persons Arrested 74 Arrests					
Age					
17 and under	12.2%				
18–24	20.3%				
25–29	6.8%				
30–34	10.8%				
35–39	14.9%				
40 and over	35.1%				
Sex					
Male	100.0%				
Female	0.0%				

Historical rape definition: The carnal knowledge of a female forcibly and against her will.

The FBI UCR program changed the definition of rape and removed the term "forcible" in 2011. However, to understand the trend in sex offenses during the transition period, rape offenses should be reported according to the new and the historical definition.

Rape by Type of Offense, 2017–2018						
	2017	2018	% change			
Rape	439	438	-0.2%			
Attempted Rape	9	9				
Totals	448	447	-0.2%			



ROBBERY

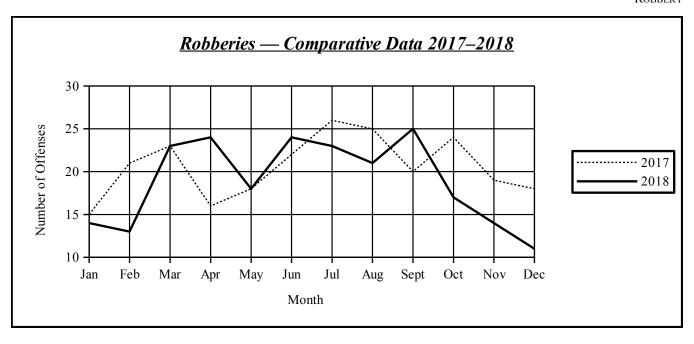
Robbery is defined by UCR as "the felonious and forcible taking of the property of another against his will by violence or by putting him in fear." All attempts to rob are included in the UCR report.

"1. A person is guilty of robbery if he commits or attempts to commit theft and at the time of his actions: A. He recklessly inflicts bodily injury on another; B. He threatens to use force against any person present with the intent (1) to prevent or overcome resistance to the taking of the property, ...; or (2) to compel the person in control of the property to give it up ...; C. He uses physical force on another with the intent enumerated in paragraph B, subparagraphs (1) and (2); D. He intentionally inflicts or attempts to inflict bodily injury on another; or E. He or an accomplice to his knowledge is armed with a dangerous weapon ..." M.R.S.A. Title 17-A, § 65, 1



Trend							
Year	2014	2015	2016	2017	2018	2014–201	
Number reported	304	311	266	247	227		
% change from previous year	-9.3%	2.3%	-14.5%	-7.1%	-8.1%		
						% change -25.3%	
Rate per 1,000	0.23	0.23	0.20	0.18	0.17		
% change from previous year	-8.6%	1.7%	-14.6%	-7.5%	-8.3%		
						% change -26.3%	

Characteristics — 2018						
	Months of Highest Occurrence					
25.1%	September	11.0%				
13.2%	April, June	10.6%				
11.0%	March, July	10.1%				
50.7%	Value of Property Stolen during Offense					
Place of Occurrence		\$180,009.00				
23.3%	Per Incident Average	\$792.99				
30.8%	Clearance R					
26.4%	129 Offenses Cleared	56.8%				
3.5%	Arrest/Crime Ratio	0.59				
15.9%						
		Months of Highest 0				



Profile of Persons Arrested 133 Arrests					
Age					
17 and under	12.0%				
18–24	27.1%				
25–29	24.1%				
30–34	12.8%				
35–39	14.3%				
40 and over	9.8%				
Sex					
Male	82.0%				
Female	18.0%				

Robbery by Weapon Type, 2017–2018					
	2017	2018	% change		
Firearm	56	57	1.8%		
Knife	30	30			
Other Weapon	30	25	-16.7%		
Strong Arm	131	115	-12.2%		
Totals	247	227	-8.1%		

Robbery by Classification, 2017–2018								
	Number of Offenses				Value Stolen			
	2017	2018	% change	2017	2018	% change		
Highway	59	53	-10.2%	\$25,196	\$48,100	90.9%		
Commercial House	39	42	7.7%	\$106,882	\$83,320	-22.0%		
Gas/Service Station	9	11	22.2%	\$2,435	\$4,317	77.3%		
Convenience Store	29	17	-41.4%	\$3,731	\$2,689	-27.9%		
Residence	49	60	22.4%	\$101,149	\$19,915	-80.3%		
Bank/Lending Inst.	12	8	-33.3%	\$22,021	\$14,957	-32.1%		
Miscellaneous	50	36	-28.0%	\$36,330	\$6,711	-81.5%		
Totals	247	227	-8.1%	\$297,744	\$180,009	-39.5%		

Robbery Type by County									
County or Age		Highway	Commercial House	Gas Station	Convenience Store	Residence	Bank	Misc.	Total
Androscoggin	2018 2017	1 4	3 6	1 1	5 13	15 13	1 1	3 6	29 44
Aroostook	2018 2017	_	1	_		1	_	1 4	3 5
Cumberland	2018 2017	28 37	17 12	5 2	4 4	11 10	2 6	13 15	80 86
Franklin	2018 2017	_		_		_	_	_ 1	0
Hancock	2018 2017	1		_ 1	_		_	_	1
Kennebec	2018 2017	1 5	6 1	1 1	3 6	3 4	_	4 5	18 22
Knox	2018 2017	1	1	_	_	_	_ 1	_ 1	2 2
Lincoln	2018 2017	_		_	_	4 2	1	_	5 3
Oxford	2018 2017	2	_	_ 1	<u>_</u>	2 —		1	5 4
Penobscot	2018 2017	5 6	<u> </u>	4 1	5 1	6 4	2	7 3	29 21
Piscataquis	2018 2017	_	1	_	_ _		_	_	1 0
Sagadahoc	2018 2017	_	1	_		_	_	1	2
Somerset	2018 2017	3 1		_ 2		3 1	1	_	7 6
Waldo	2018 2017	_	1 1	_	_	2	_	_	3
Washington	2018 2017	_		_	<u> </u>		_	3 1	3 4
York	2018 2017	9	8 6	_	 3	10 9	<u> </u>	3 11	30 36
Fire Marshal	2018 2017	_		_	_ _		_		0 0
MDEA	2018 2017		1	_	_ _ _		_	_	1 0
State Police	2018 2017	2	2 6	_		3	1	1	8 10

AGGRAVATED ASSAULT

An aggravated assault is an attempt or offer, with unlawful force or violence, to do physical injury to another. This type of assault is usually accompanied by the use of a weapon or other means likely to produce death or serious bodily injury. Attempts are included since it is not necessary that an injury result when a gun, knife, or other weapon is used which could and probably would result in serious personal injury if the crime is successfully completed. Assaults with personal weapons (hands, fists, feet) are scored as aggravated if there is personal injury requiring more than simple first aid to treat.

Aggravated Assault: "1. A person is guilty of aggravated assault if he ... causes: A. Serious bodily injury to another; or, B. Bodily injury to another with use of a dangerous weapon; or, C. Bodily injury to another under circumstances manifesting extreme indifference to the value of human life." M.R.S.A. Title 17-A, § 208

1 Aggravated
Assault every
10 hours,
56 minutes

Assault while Hunting: "1. A person is guilty of assault while hunting if ... he, with criminal negligence, causes bodily injury to another with the use of a dangerous weapon." M.R.S.A. Title 17-A, § 208-A

Assault on an Officer: "1. A person is guilty of assault on an officer if: A. ... causes bodily injury to a law enforcement officer while the officer is in the performance of his official duties; or, B. While in custody in a penal institution or other facility pursuant to an arrest or ... court order, he commits an assault on a member of the staff of the institution ..." M.R.S.A. Title 17-A, § 752-A

Not included in this class are simple (non-aggravated) assaults. Simple assaults are non-index offenses, although a record is kept of these assaults on an "offenses known to police" form. During 2018 there were 9,972 simple assaults reported (+4.7% from 2017), with a clearance rate of 69.0%. These simple assaults are included in the report of domestic assaults, and assaults on law enforcement officers.

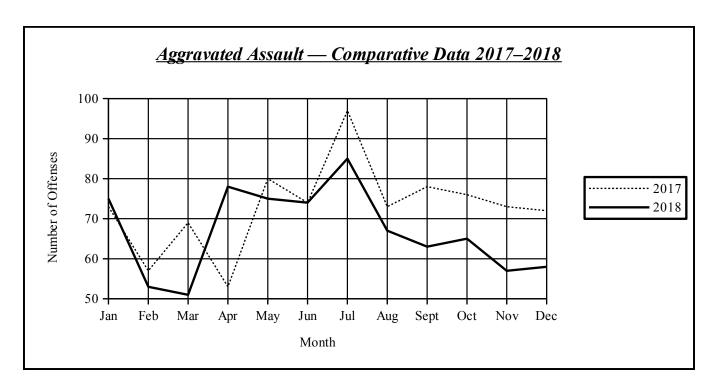
Trend							
Year	2014	2015	2016	2017	2018		2014–2018
Number reported	900	916	1,002	875	801		
% change from previous year	4.6%	1.8%	9.4%	-12.7%	-8.5%		
						% change	-11.0%
Rate per 1,000	0.68	0.69	075	0.65	0.60		
% change from previous year	-4.7%	1.3%	9.2%	-13.0%	-8.6%		
						% change	-12.0%

Characteristics — 2018					
Type of Weapon Used					
Firearm	8.7%				
Knife/Cutting Instrument	16.1%				
Other Dangerous Weapon	30.2%				
Hands, Fists, Feet	44.9%				
Months of Highest Occurrence					
July	10.6%				
April	9.7%				
January, May	9.4%				
Clearance Rate					
649 Offenses Cleared	81.0%				
Arrests/Crime Ratio	0.66				

Profile of Persons A 530 Arrests	rrested
Age	
17 and under	4.2%
18–24	16.2%
25–29	20.1%
30–34	19.1%
35–39	13.4%
40 and over	27.0%
Sex	
Male	87.2%
Female	12.8%

AGGRAVATED ASSAULT -

Aggravated Assault by Weapon Type, 2017–2018							
	Firearm	Knife	Other Weapon	Strong Arm	Totals		
2017	79	141	250	405	875		
2018	70	129	242	360	801		
% change	-11.4%	-8.5%	-3.2%	-11.1%	-8.5%		



DOMESTIC VIOLENCE

Due to problems of abuse and domestic violence between family or household members, the 109th Maine Legislature enacted a law entitled "An Act Concerning Abuse between Household and Family Members." The law, Chapter 578 of the Public Laws of 1979, mandates the reporting of domestic violence data by law enforcement agencies and the collection of such data (Title 19, § 770 [1]) by the Uniform Crime Reporting Unit, State Bureau of Identification, Department of Public Safety.

During 2018:

- Of a grand total of 10,773 reported assaults, 3,699 or 34.3% were identified as occurring between household or family members.
- Domestic assaults decreased 11.5% (479 offenses) from the 2017 figure of 4,178.
- Law enforcement agencies cleared 3,360 domestic assaults for a clearance rate of 90.8%.
- Of the 3,699 domestic assaults, 96.3% involved personal weapons (hands, fists, feet).

1 Domestic Assault every 2 hours, 22 minutes

Domestic V	iolence A	ssaults
Comparison	Data 201	17–2018

	Comparison Data 2017–2018							
Situation/Relationships	2017 Number of Offenses	2017 % of Total	2018 Number of Offenses	2018 % of Total				
Male Assault on Female								
Firearm	6	0.1	11	0.3				
Knife, Cutting Instrument	16	0.4	14	0.4				
Other Dangerous Weapon	37	0.9	37	1.0				
Hands, Aggravated Injury	227	5.4	202	5.5				
Hands, Not Aggravated	1,978	47.3	1,779	48.1				
Total Male Assault on Female	2,264	54.2	2,043	55.2				
Female Assault on Male				_				
Firearm	2	< 0.1	3	< 0.1				
Knife, Cutting Instrument	9	0.2	20	0.5				
Other Dangerous Weapon	18	0.4	13	0.4				
Hands, Aggravated Injury	10	0.2	19	0.5				
Hands, Not Aggravated	669	16.0	630	17.0				
Total Female Assault on Male	708	16.9	685	18.5				
Parent Assault on Child								
Firearm		_	5	0.1				
Knife, Cutting Instrument	3	< 0.1	2	< 0.1				
Other Dangerous Weapon	4	< 0.1	4	0.1				
Hands, Aggravated Injury	29	0.7	15	0.4				
Hands, Not Aggravated	332	7.9	271	7.3				
Total Parent Assault on Child	368	8.8	297	8.0				
Child Assault on Parent								
Firearm	_		1	< 0.1				
Knife, Cutting Instrument	8	0.2	3	< 0.1				
Other Dangerous Weapon	10	0.2	9	0.2				
Hands, Aggravated Injury	16	0.4	6	0.2				
Hands, Not Aggravated	345	8.3	256	6.9				
Total Child Assault on Parent	379	9.1	275	7.4				
All Other Domestic Assaults								
Firearm	3	< 0.1	2	< 0.1				
Knife, Cutting Instrument	10	0.2	7	0.2				
Other Dangerous Weapon	13	0.3	6	0.2				
Hands, Aggravated Injury	25	0.6	13	0.4				
Hands, Not Aggravated	408	9.8	371	10.0				
Total Male Assault on Female	459	11.0	399	10.8				
Grand Total All Domestic Assaults	4,178	100.0	3,699	100.0				
Domestic Assaults/Type of Weapon	-,		-,					
Firearm	11	0.3	22	0.6				
Knife, Cutting Instrument	46	1.1	46	1.2				
Other Dangerous Weapon	82	2.0	69	1.9				
Hands, Aggravated Injury	307	7.3	255	6.9				
Hands, Not Aggravated	3,732	89.3	3,307	89.4				
Total Domestic Assaults	4,178	100.0	3,699	100.0				
Total All Domestic Assaults	4,178	40.2	3,699	34.3				
Total All Reported Assaults	10,402	100.0	10,773	100.0				

County	2017 Number of Offenses	2017 Percent of Total	2018 Number of Offenses	2018 Percent of Total	Percent Change Offenses
Androscoggin	453	10.8%	356	9.6%	-21.4%
Aroostook	195	4.7%	163	4.4%	-16.4%
Cumberland	641	15.3%	595	16.1%	-7.2%
Franklin	85	2.0%	90	2.4%	5.9%
Hancock	73	1.7%	71	1.9%	-2.7%
Kennebec	378	9.0%	367	9.9%	-2.9%
Knox	79	1.9%	76	2.1%	-3.8%
Lincoln	97	2.3%	80	2.2%	-17.5%
Oxford	174	4.2%	120	3.2%	-31.0%
Penobscot	369	8.8%	422	11.4%	14.4%
Piscataquis	18	0.4%	28	0.8%	55.6%
Sagadahoc	57	1.4%	58	1.6%	1.8%
Somerset	270	6.5%	215	5.8%	-20.4%
Waldo	77	1.8%	42	1.1%	-45.5%
Washington	58	1.4%	54	1.5%	-6.9%
York	712	17.0%	625	16.9%	-12.2%
Fire Marshal	_	_	_	_	_
MDEA	_	_	_	_	_
State Police	442	10.6%	337	9.1%	-23.8%
Totals	4,178	100.0%	3,699	100.0%	-11.5%

BURGLARY

Burglary, also known as breaking and entering, is "the unlawful entry or attempted forcible entry of any structure to commit a felony or larceny."

"A person is guilty of burglary if he enters or surreptitiously remains in a structure, knowing that he is not licensed or privileged to do so, with the intent to commit a crime therein." M.R.S.A. Title 17-A, § 401

Crime Clock

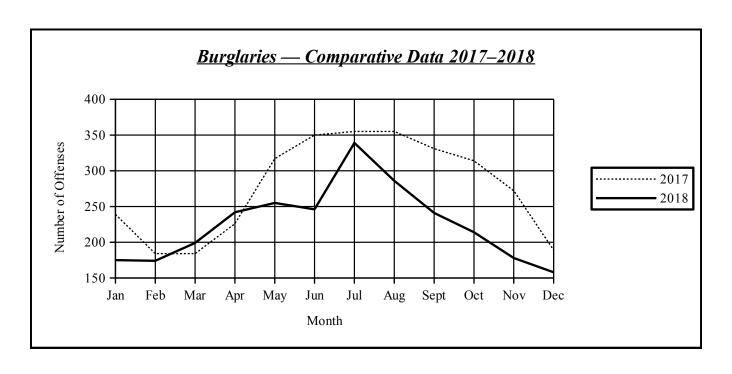
1 Burglary every 3 hours, 14 minutes, 10 seconds

Trend							
Year	2014	2015	2016	2017	2018		2014–2018
Number reported	5,009	4,675	3,991	3,316	2,707		
% change from previous year	-22.4%	-6.7%	-14.6%	-16.9%	-18.4%		
						% change	-46.0%
Rate per 1,000	3.77	3.52	3.00	2.48	2.02		
% change from previous year	-22.5%	-6.7%	-14.8%	-17.2%	-18.5%		
						% change	-46.4%

Characteristics — 2018					
Place of Occurrence		Months of Highest Occurrence			
Residence	72.7%	July	12.5%		
Non-Residence	27.3%	August	10.6%		
Type of Entry		May	9.4%		
Forcible Entry	43.7%	Value of Property Sto	len during Offense		
Unlawful Entry — No Force	50.1%	Total	\$3,082,907.00		
Attempted Forcible Entry	6.3%	Per Incident Average	\$1,138.86		
Time of Day		Clearance	e Rate		
Night — 6 p.m.–6 a.m.	34.2%	730 Offenses Cleared	27.0%		
Day — 6 a.m.–6 p.m	51.5%	Arrests/Crime Ratio	0.21		
Unknown	14.3%				

Profile of Persons Arrested 561 Arrests				
Age				
17 and under	17.1%			
18–24	25.3%			
25–29	16.0%			
30–34				
35–39				
40 and over				
Sex				
Male	86.8%			
Female	13.2%			

Type of Entry, 2017–2018						
	2017	2018	% chg			
Forcible Entry	1,481	1,182	-20.2%			
Unlawful Entry,						
No Force	1,639	1,355	-17.3%			
Attempted						
Forcible Entry	196	170	-13.3%			
Totals	3,316	2,707	-18.4%			



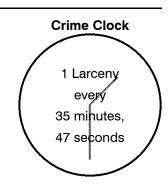
	Nu	Number of Offenses			Estimated Value of Property L		
	2017 2018 % change			2017	2018	% change	
Residence							
6 p.m6 a.m.	829	710	-14.4%	\$740,780	\$822,974	11.1%	
6 a.m6 p.m.	1,248	989	-20.8%	\$1,023,870	\$1,197,140	16.9%	
Unknown	403	268	-33.5%	\$434,049	\$258,381	-40.5%	
Subtotals	2,480	1,967	-20.7%	\$2,198,699	\$2,278,495	3.6%	
Non-Residence							
6 p.m6 a.m.	231	217	-6.1%	\$197,031	\$292,433	48.4%	
6 a.m.–6 p.m.	472	405	-14.2%	\$715,870	\$401,160	-44.0%	
Unknown	133	118	-11.3%	\$82,890	\$110,819	33.7%	
Subtotals	836	740	-11.5%	\$995,791	\$804,412	-19.2%	
Grand Totals	3,316	2,707	-18.4%	\$3,194,490	\$3,082,907	-3.5%	

LARCENY-THEFT

Larceny is the unlawful taking of the property of another with the intent to deprive him of ownership.

Maine has consolidated conduct denoted as Theft under Title 17-A, Chapter 15, § 351, Consolidation, embracing numerous separate crimes previously known as larceny, embezzlement, false pretenses, extortion, blackmail, shoplifting, and receiving stolen property. In properly classifying/scoring these offenses under UCR guidelines, certain offenses fall under Larceny-Theft, while others more appropriately fit under Part II offense definitions such as Fraud, Embezzlement, Stolen Property or All Other Offenses.

Theft by unauthorized taking or transfer — "1. A person is guilty of theft if he obtains or exercises unauthorized control over the property of another with intent to deprive him thereof." M.R.S.A. Title 17-A, § 353



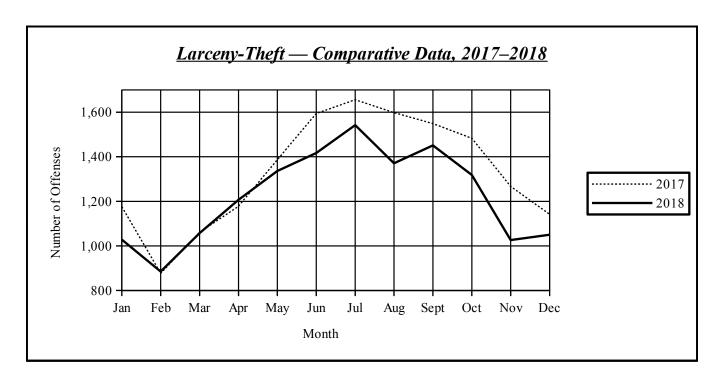
Burglary of a motor vehicle — "A person is guilty of theft if the actor enters a motor vehicle knowing the actor is not licensed or privileged to do so, with the intent to commit a crime therein (and that crime is theft)." M.R.S.A. Title 17-A, § 405

Trend							
Year	2014	2015	2016	2017	2018		2014–2018
Number reported	20,501	18,801	17,104	15,968	14,688		
% change from previous year	-10.9%	-8.3%	-9.0%	-6.6%	-8.0%		
						% change	-28.4%
Rate per 1,000	15.41	14.14	12.85	11.95	10.97		
% change from previous year	-11.0%	-8.2%	-9.2%	-7.0%	-8.2%		
						% change	-28.8%

Cha	racteris	tics — 2018		
Type of Criminal Activity		\$50 to \$200	23.3%	
Pocket-Picking	0.1%	Under \$50	42.1%	
Purse-Snatching	0.2%	Months of Highest	Occurrence	
Shoplifting	20.5%	July	10.5%	
From Motor Vehicles	15.3%	September		
Motor Vehicle Parts & Accessories	1.5%	June	9.6%	
Bicycles	3.1%	Value of Property Stolen during Offense		
From Buildings	10.5%	Total	\$8,684,994.00	
From Coin-Op Machines	0.1%	Per Incident Average	\$591.30	
All Other		<u>e</u>		
Value per Incident		5,441 Offenses Cleared	37.0%	
Over \$200	34.6%	Arrests/Crime Ratio		

Profile of Persons Arrested 4,599 Arrests				
Age				
17 and under	11.5%			
18–24	18.7%			
25–29	15.7%			
30–34	16.1%			
35–39	11.7%			
40 and over	26.3%			
Sex				
Male	55.3%			
Female	44.7%			

Larceny by Classification, 2017–2018							
	Nı	umber of Of	fenses		Value Stolen		
	2017	2018	% change	2017	2018	% change	
Pocket-Picking	13	11	-15.4%	\$1,289	\$2,631	104.1%	
Purse-Snatching	58	27	-53.4%	\$8,628	\$4,352	-49.6%	
Shoplifting	3,138	3,013	-4.0%	\$412,415	\$445,022	7.9%	
From Motor Vehicles	2,444	2,250	-7.9%	\$898,382	\$937,780	4.4%	
M/V Parts & Accessories	333	225	-32.4%	\$185,424	\$185,910	0.3%	
Bicycles	538	450	-16.4%	\$150,562	\$182,323	21.1%	
From Buildings	1,753	1,544	-11.9%	\$1,161,024	\$1,583,586	36.4%	
From Coin-Op Machines	27	20	-25.9%	\$4,171	\$6,371	52.7%	
All Other	7,664	7,148	-6.7%	\$5,716,626	\$5,337,019	-6.6%	
Totals	15,968	14,688	−8.0%	\$8,538,521	\$8,684,994	1.7%	



MOTOR VEHICLE THEFT

Uniform Crime Reportingefines Motor Vehicle Theft as the larceny or attempted larceny of a motor vehicle, including "joy riding." Excluded from this class is a reported offense where there is lawful access to the vehicle, such as a family situation, or unauthorized use by others with lawful access, such as with employees.

Motor vehicles are defined by UCR as self-propelled vehicles that run on the surface of the land and not on rails, such as automobiles, trucks, buses, motorcycles, motor scooters, snowmobiles, ATVs, etc. Not included are farm equipment, construction equipment, airplanes, motorboats.

Unauthorized use of property — "1. A person is guilty of theft if: A. Knowing that he does not have the consent of the owner, he takes, operates or exercises control over a vehicle, or knowing that the vehicle has been wrongfully obtained, he rides in such vehicle." M.R.S.A. Title 17-A § 360

1 Motor Vehicle Theft every 11 hours, 17 minutes

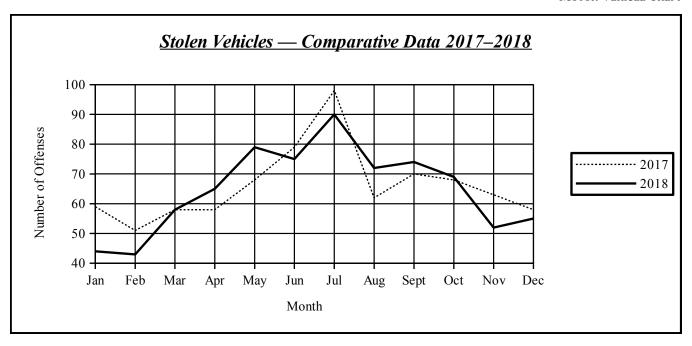
Trend							
Year	2014	2015	2016	2017	2018		2014–2018
Number reported	796	810	775	792	776		
% change from previous year	-11.8%	1.8%	-4.3%	2.2%	-2.0%		
						% change	-2.5%
Rate per 1,000	0.60	0.61	0.58	0.59	0.58	-	
% change from previous year	-12.0%	1.6%	-4.5%	1.9%	-2.2%		
2 2						% change	-3.4%

<i>Type of Vehicle 2017–2018</i>						
	Auto- mobiles	Trucks/ Buses	Other Vehicles	Totals		
2017	645	64	83	792		
2018	636	53	87	776		
% change	-1.4%	-17.2%	4.8%	-2.0%		

Locally Stolen M/Vs Recovered 2018							
	No. Recovered	% Recovered					
Recovered Locally	262	33.8%					
Recovered — Other.	Jurisdictions						
	85	11.0%					
Total Recovered	347	44.7%					
Not Recovered	429	55.3%					

	Characteris	stics — 2018	
Type of Ve	hicle	Value of Property Stole	en during Offense
Automobiles	82.0%	Total	\$5,538,907.00
Truck/Buses	6.8%	Per Incident Average	\$7,137.77
Other Vehicles	11.2%	Number of Locally Stolen M/N	Vs Recovered 347
Months of Highest	Occurrence	Valus of Property	Recovered
July	11.6%	Total	\$3,350,6923.00
May	10.2%	Clearance	Rate
June	9.7%	324 Offenses Cleared	41.8%
		Arrests/Crime Ratio	0.30

Profile of Persons Arrested 233 Arrests				
Age				
17 and under	16.7%			
18–24	24.5%			
25–29	14.2%			
30–34	15.9%			
35–39	12.0%			
40 and over	16.7%			
Sex				
Male	77.7%			
Female	22.3%			



ARSON

Arson is defined by the Uniform Crime Reporting program as any willful or malicious burning or attempt to burn, with or without intent to defraud, a dwelling house, public building, motor vehicle or aircraft, personal property of another, etc. Only fires determined through investigation to have been willfully or maliciously set are classified as arson. Fires of suspicious or unknown origins are excluded.

"1. A person is guilty of arson if he starts, causes, or maintains a fire or explosion; A. On the property of another with the intent to damage or destroy property thereon; or B. On his own property or the property of another (1) with the intent to enable any person to collect insurance proceeds for the loss caused by the fire or explosion; or (2) which recklessly endangers any person or the property of another." M.R.S.A. Title 17-A, § 802

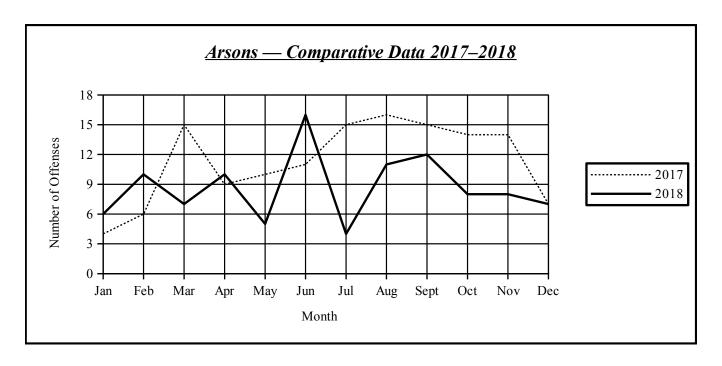
	Crime Clock	
	1 Arson	
	every	1
1	3 days, 12 hours,	
1		
	14 minutes	/
	$\overline{}$	

Trend							
Year	2014	2015	2016	2017	2018		2014–2018
Number reported	99	91	209	136	104		
% change from previous year	-29.3%	-8.1%	129.7%	-34.9%	-23.5%		
						% change	5.1%
Rate per 1,000	0.07	0.07	0.16	0.10	0.08	_	
% change from previous year	-32.3%	-2.2%	129.3%	-35.1%	-23.7%		
						% change	11.0%

Characteristics — 2018						
Type of Property Value of Property Damaged						
Structural	63.5%	Total	\$2,114,095.00			
Mobile	10.6%	Per Incident Average	\$20,327.84			
Other	26.0%	Clearance 1	Ratio			
Months of Highes	st Occurrence	53 Offenses Cleared	51.0%			
June		Arrests/Crime Ratio	0.43			
September	11.5%					
August	10.6%					

Profile of Person 45 Arres	
Age	
17 and under	
18–24	22.2%
25–29	11.1%
30–34	13.3%
35–39	6.7%
40 and over	
Sex	
Male	84.4%
Female	

Arson by Property Type, 2017–2018						
	Nu	mber of	Offenses	Estimate	d Value of Pro	perty Loss
	2017	2018	% change	2017	2018	% change
Structural — Residential	52	40	-23.1%	\$1,940,515	\$1,677,645	-13.5%
Structural — Non-residential	26	26		\$2,892,060	\$292,845	-89.9%
Mobile (cars, trailers, boats, etc.)	28	11	-60.7%	\$303,441	\$83,820	-72.4%
All other (crops, fields, signs, etc.)	30	27	-10.0%	\$9,030	\$59,785	562.1%
Totals	136	104	-23.5%	\$5,145,046	\$2,114,095	-58.9%



Arson Breakdown by County						
No. Offenses			Estimated Value of Property Loss			
County	2017	2018	% change	2017	2018	% change
Androscoggin	5	11	120.0%	\$10,700	\$207,825	1,842.3%
Aroostook	2	2	_	\$85,033	_	-100.0%
Cumberland	16	21	31.3%	\$6,025	\$274,740	4,460.0%
Franklin	_	1	100.0%		\$5	100.0%
Hancock	_	1	100.0%	_	_	
Kennebec	_	5	100.0%	_	\$710	100.0%
Knox	_	_	_	_	_	_
Lincoln	_	_	_	_	_	_
Oxford	_	1	100.0%	_	_	_
Penobscot	3	2	-33.3%	\$4,900	\$2,025	-58.7%
Piscataquis	_	_	_	_	_	_
Sagadahoc	_	1	100.0%	_	_	_
Somerset	_	4	100.0%		\$30,120	100.0%
Waldo	_	_	_	_	_	_
Washington	_	_	_	_	_	_
York	7	13	85.7%	\$1,354	\$375,820	27,656.3%
Fire Marshal	102	42	-58.8%	\$5,037,034	\$1,222,850	-75.7%
MDEA	_	_	_	_	_	
State Police	1		-100.0%	_		
Totals	136	104	-23.5%	\$5,145,046	\$2,114,095	-58.9%

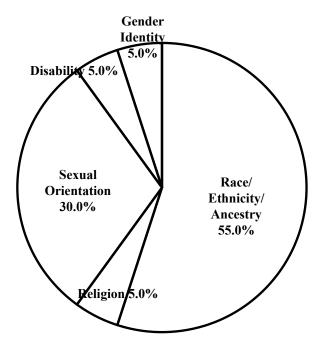
HATE CRIME

Commencing in 1992, law enforcement officers are to report hate crimes as a supplementary report to the UCR program. Under Title 25 sec. 1544, hate crimes are defined as those that "manifest evidence of prejudice based on race, religion, sexual orientation or ethnicity ...". On June 26, 1997, disability bias was added to the definition of hate crime, creating two new categories: Anti-Mental Disability and Anti-Physical Disability. Two new categories are added to Hate Crime Motivation: Gender and Gender Identity. There have also been numerous other additions to Bias Types. Maine's hate crimes are further reported to the FBI as part of the federal Hate Crimes Statistics Act.

The reported number of hate crime incidents in Maine in 2018 was 20. These incidents involved 22 victims with at least 22 offenders, and resulted in a total of 20 offenses.

Hate Crime 2018		
Number of incidents	20 22	
Number of offenders	22	
Number of offenses	20	

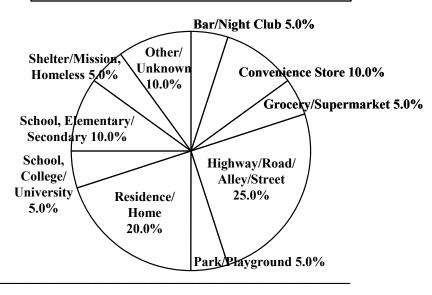
In 2018, the most commonly reported bias motivation was race/ethnicity/ancestry, followed by sexual orientation hate crimes.



Н	ate Cı	rime Bias Motivati	ion	
Bias Nature	Group %	Bias Type	No.	% of Total
Race/		Anti-American Indian or		
Ethnicity/		Alaska Native		_
Ancestry		Anti-Arab		_
,		Anti-Asian	1	5.0%
		Anti-Black or African		
		American	8	40.0%
		Anti-Hispanic or Latino	_	_
		Anti-Multiple Races		
		Group		_
		Anti-Native Hawaiian or		
		other Pacific Islander		
		Anti-Other		
		Race/Ethnicity/Ancestry	1	5.0%
		Anti-White	1	5.0%
Religion	5 Nº/	Anti-Buddhist		3.0 /6
neligion	5.0 /6	Anti-Duddinst Anti-Catholic		_
		Anti-Eastern Orthodox		_
		(Russian, Greek, Other) Anti-Hindu		_
		Anti-Islamic (Muslim)	1	5.0%
		Anti-Jehovah's Witness		_
		Anti-Jewish		_
		Anti-Mormon		_
		Anti-Multiple Religions		
		Group		_
		Anti-Other Christian		_
		Anti-Other Religion		_
		Anti-Protestant		_
		Anti-Sikh		_
		Anti-Atheism/		
		Agnosticism		
Sexual	30.0%	Anti-Bisexual		_
Orientation		Anti-Gay (Male)	6	30.0%
		Anti-Heterosexual		_
		Anti-Lesbian		_
		Anti-Lesbian, Gay, Bi-		
		sexual, or Transgender		
		(Mixed Group)		_
Disability	5.0%	Anti-Mental Disability		
l <u></u>		Anti-Physical Disability	1	5.0%
Gender		Anti-Female		
		Anti-Male		_
Gender	5.0%	Anti-Gender		
Identity		Nonconforming		_
		Anti-Transgender	1	5.0%
Total	100.0%	_	20	100.0%

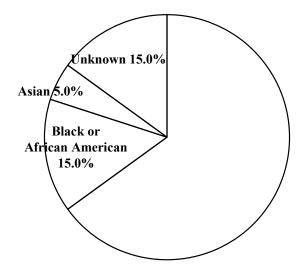
The most frequently reported location of bias crimes in
2018 was highways, roads, alleys and streets. The second
most common location was residences and homes.

Hate Crime Location.	S	
Location	No.	%
Abandoned/Condemned Structure		
Air/Bus/Train Terminal		_
Amusement Park		_
Arena/Stadium/Fairgrounds/Coliseum		_
ATM Separate from Bank		_
Auto Dealership, New/Used		_
Bank/Savings and Loan		_
Bar/Night Club	1	5.0%
Camp/Campground		_
Church/Synagogue/Temple/Mosque		_
Commercial/Office Building		_
Community Center		_
Construction Site		
Convenience Store	2	10.0%
Daycare Facility		_
Department/Discount Store		_
Dock/Wharf/Freight/Modal Terminal		_
Drug Store/Doctor's Office/Hospital		_
Farm Facility		_
Field/Woods		_
Gambling Facility/Casino/Race Track		_
Government/Public Building		
Grocery/Supermarket	1	5.0%
Highway/Road/Alley/Street	5	25.0%
Hotel/Motel, etc.		_
Industrial Site		_
Jail/Prison		_
Lake/Waterway		_
Liquor Store		_
Military Installation		
Park/Playground	1	5.0%
Parking Lot/Garage		_
Rental Storage Facility	4	
Residence/Home Rest Area	4	20.0%
I		_
Restaurant	4	 5.0%
School, College/University	1 2	,-
School, Elementary/Secondary Service/Gas Station	2	10.0%
Shelter/Mission, Homeless	1	 5.0%
Shopping Mall	I	5.0%
Specialty Store		_
Tribal Lands		_
Other/Unknown	2	10.0%
Total	20	100.0%
TOTAL	20	100.0%



The most common race of suspected offenders of hate crimes was white.

Hate Crime Offenders by Race				
Suspected Offenders' Race	No.	% of Total		
White	13	65.0%		
Black or African American	3	15.0%		
American Indian or Alaska Native		_		
Asian	1	5.0%		
Group of Multiple Races		_		
Unknown	3	15.0%		
Native Hawaiian or Other Pacific				
Islander		_		
Total	20	100.0%		



Information on the victims of hate crimes is limited to victim type. While bias motivation information identifies the offender's bias, it is important to note that the victim may not actually belong to the group the offender sought to harm. For this reason, information on the victims' actual group membership is not recorded.

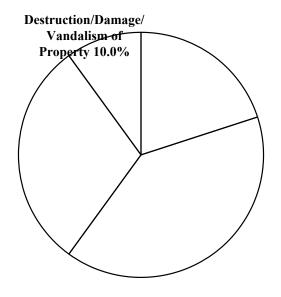
Victim type, in the hate crime data collection program, is listed as: individual, business, financial institution, government, religious organization, other and unknown. Of these victim types, individuals were reported to be the main hate crime target.

Hate Crime Offenses by	Victii	n Type
Victim Type	No.	% of Total
Individual	22	100.0%
Business		_
Financial Institution		_
Government		_
Religious Organization		_
Other		_
Unknown		_
Total	22	100.0%

Offense information in the hate crime data collection program are defined in accordance with federal Uniform Crime Reporting definitions and do not necessarily conform to Maine state definitions. Complete offense definitions are available in the appendix to this publication.

Hate crime offense information falls into the eight index crimes — murder, rape, robbery, aggravated assault, burglary, larceny-theft, motor vehicle theft, and arson — plus the non-index crimes of simple assault, intimidation and vandalism. New hate crime offenses of human trafficking, commercial sex acts; and human trafficking, involuntary servitude, have been added.

Hate Crime by	Offense	
Offense	Volume	% of Total
Murder		_
Rape		_
Robbery		_
Aggravated Assault	4	20.0%
Burglary		_
Larceny-Theft		_
Motor Vehicle Theft		_
Arson		_
Simple Assault	8	40.0%
Intimidation	6	30.0%
Destruction/Damage/Vandalism of		
Property	2	10.0%
Human Trafficking, Commercial		
Sex Acts		_
Human Trafficking, Involuntary		
Servitude		_
Total	20	100.0%



Hate Crime Offenses Reported by Agency

Biddeford P	olice Department 1Aggravated Assault	Anti-Black or African American
Eastport Po	lice Department	
	1Simple Assault	Anti-Black or African American
Lewiston Po	olice Department	
	1Aggravated Assault	Anti-Gay (Male)
Portland Po	lice Department	
	1Aggravated Assault	Anti-Asian
		Anti-Other Race/Ethnicity/Ancestry
	1Intimidation	
		Anti-Black or African American
	2Intimidation	
		Anti-Black or African American
	1Simple Assault	
	1Destruction/Damage/Vandali	
Saco Police	Department	
		Anti-Black or African American
	1Destruction/Damage/Vandali	
South Portla	and Police Department	
	1Simple Assault	Anti-White
Maine State	Police	
	1Intimidation	Anti-Transgender
	1Simple Assault	· · · · · · · · · · · · · · · · · · ·
7	20	
Agencies	Offenses	

STOLEN AND RECOVERED PROPERTY VALUES

Supplementary reports relating to property stolen and recovered provide information on the estimated value of such property. The investigating officer has the obligation to assess the value of property stolen and recovered in each crime index offense. The officer is guided by the following instructions:

- 1. Use fair market value for items subject to depreciation.
- 2. Use wholesale cost of goods stolen from retail establishments.
- 3. Use victim's evaluation of non-depreciable items.
- 4. Use cost of replacement to victims for new or almost new items.

There was over 17 million dollars' worth of property reported stolen in Maine during 2018. This value does not include the value of property damaged due to vandalism, malicious mischief or arson.

During 2018:

- Property stolen totaled \$17,487,762, up 0.6% from the 2017 figure of \$17,384,220.
- There was \$4,689,269 worth of property recovered, down 2.7% from \$4,819,306 in 2017.
- The rate of recovery was 26.8%, compared to 27.7% for 2017.
- The property type with the highest recovery rate was Locally Stolen Motor Vehicles, 60.3%.
- The dollar value of property stolen and recovered less motor vehicles was \$11,933,099 stolen, \$1,338,577 (11.2%) recovered.

Type of Property	Value Stolen	Value Recovered	Percent Recovered
Currency, Notes, etc.	\$3,768,065	\$162,512	4.3%
Jewelry, Precious Metals	\$1,259,155	\$92,898	7.4%
Clothing and Furs	\$310,663	\$58,746	18.9%
Locally Stolen Motor Vehicles	\$5,554,663	\$3,350,692	60.3%
Office Equipment	\$572,425	\$54,588	9.5%
TVs, Radios, VCRs, Cameras	\$393,801	\$37,371	9.5%
Firearms	\$199,301	\$25,832	13.0%
Household Goods	\$300,301	\$54,506	18.2%
Consumable Goods	\$454,673	\$50,266	11.1%
Livestock	\$9,679	\$3,068	31.7%
Miscellaneous	\$4,665,036	\$798,790	17.1%
Totals	\$17,487,762	\$4,689,269	26.8%

Clearance Rate

For Uniform Crime Reporting purposes, a crime index offense is cleared when a law enforcement agency has identified the offender, there is enough evidence to charge him, and he is actually taken into custody. The arrest of one person can clear several crimes, or several persons may be arrested in the process of clearing one crime.

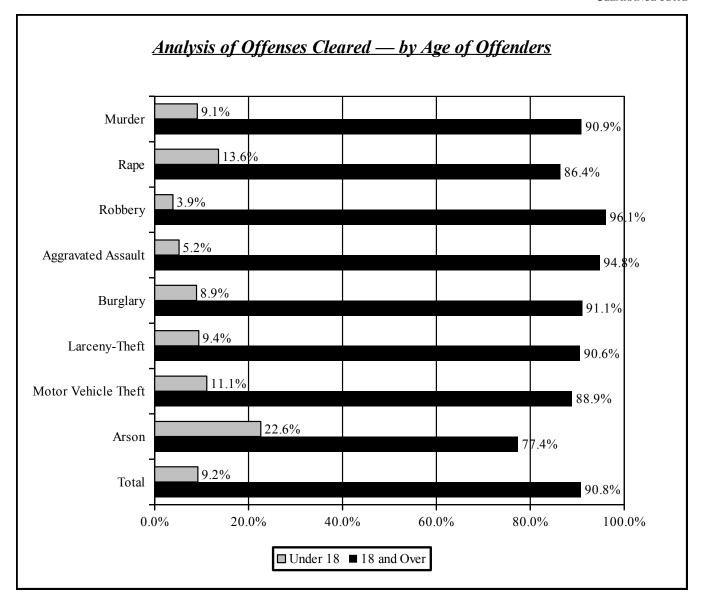
Crime solutions are also recorded in exceptional circumstances when some elements beyond law enforcement control precludes formal charges against the offender. An offense may be exceptionally cleared when it falls into one of the following categories:

- 1. The offender commits suicide.
- 2. A double murder occurs (two persons kill each other).
- 3. The offender dies after making a confession (dying declaration).
- 4. The offender is killed by law enforcement officers.
- 5. The offender confesses to committing a crime while already in custody for another crime or serving a sentence.
- 6. The offender is prosecuted in another city for a different crime by federal, state or local authorities, or for the same offense, and the other jurisdiction refuses to release the offender.
- 7. Another jurisdiction refuses to extradite the offender.
- 8. The victim of a crime refuses to cooperate in the prosecution.
- 9. The offender is prosecuted for a less serious charge than the one for which he was arrested.
- 10. The offender is a juvenile who is handled by a verbal or written notice to the parents in instances involving minor offenses such as petit or simple larceny.
- 11. Prosecution declined.

During 2018, 38.2% of reported index crimes were cleared, either by arrest or exceptional means. The state clearance rate, higher than the 36.1% rate for 2017, continues to be consistently higher than the national average of approximately 21.6% (2017 data). The percentage of violent crimes cleared in 2018 was 66.6%, while the clearance rate for property crimes was 35.8%.

Clea	rance Rate of Index Off	enses, January–Decembe	er 2018
Classification	Number of Offenses	Number Cleared	Percent Cleared
Murder	23	22	95.7%
Rape	447	198	44.3%
Robbery	227	129	56.8%
Aggravated Assault	801	649	81.0%
Burglary	2,707	730	27.0%
Larceny-Theft	14,688	5,441	37.0%
Motor Vehicle Theft	776	324	41.8%
Arson	104	53	51.0%
Totals	19,773	7,546	38.2%

(Note: Offenses cleared do not necessarily relate to the actual offenses during the January–December period. Offenses can be cleared from prior periods.)



ARREST DATA

In addition to the monthly reports on the number of index crimes reported, law enforcement agencies also submit monthly forms detailing the number of persons arrested. For UCR statistical purposes, "arrests" also include those persons cited or summonsed for criminal acts in lieu of actual physical custody. These forms categorize the arrests by offense classification (both Part I and Part II crimes), and by age, sex and race. The same individual may be arrested several times over a period of time; each separate arrest is counted. A person may be arrested on several charges at one time; only one arrest is counted and is listed under the most serious charge. For UCR purposes, a juvenile is counted as "arrested" when the circumstances are such that if he or she were an adult, an arrest would result; in fact, there may not have been a formal charge.

During 2018:

- 7.0% of all arrests were juveniles, 93.0% were adults.
- Index offenses accounted for 25.3% of juvenile arrests.
- For adults, 14.5% of arrests were for index offenses.
- Nearly one third (32.8%) of adult arrests were between the ages of 25–34, inclusive.

The total number of arrests for 2018 was up 0.7%. Part I offenses were down 2.5%, Part II offenses were up 1.3%.

Disposition	Number	Percent Distribution
1. Handled within the department (released to parents, etc.)	129	4.5%
2. Referred to juvenile court or juvenile intake	2,691	94.4%
3. Referred to welfare agency (i.e., Dept. of Health and Human Services)	6	0.2%
4. Referred to other police agency	3	0.1%
5. Referred to criminal or adult court	23	0.8%
Total Dispositions	2,852	100.0%

On the next page is a summary of total arrests made this year and last. Then begins a section showing arrests made by each reporting agency in the state. County arrest summaries may be found on pages 74–76. Arrest reports from the Maine State Fire Marshal's Office, the Maine Drug Enforcement Agency, and the Maine State Police are given as statewide totals on page 76. Those three agencies are followed by a total of all state arrests for 2018.

The table on page 77 shows a breakdown of arrests by age category; that on pages 78–79 shows total state arrests classified by age and sex; and that on pages 80–81 gives arrest data for the last ten years.

Offenses Murder Rape Robbery Aggravated Assau Burglary Larceny-Theft Motor Vehicle The Arson Subtotal for Part	560 606 4,690 eft 223 64 I Offe 5,354	17 74 133 530 561 4,599 233 45	-29.7% - 2.5%
Rape Robbery Aggravated Assau Burglary Larceny-Theft Motor Vehicle The	74 124 ult 560 606 4,690 eft 223 64 I Offe 3,354	74 133 530 561 4,599 233 45 enses 6,192	7.3% -5.4% -7.4% -1.9% 4.5% -29.7%
Robbery Aggravated Assau Burglary Larceny-Theft Motor Vehicle The	124 ult 560 606 4,690 eft 223 64 I Offe 3,354	133 530 561 4,599 233 45 enses 6,192	-5.4% -7.4% -1.9% 4.5% -29.7%
Aggravated Assau Burglary Larceny-Theft Motor Vehicle The	ult 560 606 4,690 eft 223 64 I Offe 5,354	530 561 4,599 233 45 enses 6,192	-5.4% -7.4% -1.9% 4.5% -29.7%
Burglary Larceny-Theft Motor Vehicle The	560 606 4,690 eft 223 64 I Offe 5,354	561 4,599 233 45 enses 6,192	-7.4% -1.9% 4.5% -29.7% -2.5%
Larceny-Theft 4 Motor Vehicle The	606 4,690 eft 223 64 I Offe 3,354	561 4,599 233 45 enses 6,192	-7.4% -1.9% 4.5% -29.7% -2.5%
Larceny-Theft 4 Motor Vehicle The	4,690 eft 223 64 I Offe 3,354	4,599 233 45 enses 6,192	-1.9% 4.5% -29.7% -2.5%
Motor Vehicle The	223 64 I Offe 6,354	233 45 enses 6,192	4.5% -29.7% - 2.5%
Arson	223 64 I Offe 5,354	45 enses 6,192	-29.7% - 2.5%
	I Offe 6, 354 3	enses 6,192	-2.5%
Subtotal for Dort	3,354	6,192	
	3		
Manslaughter	4.858		-66.7%
Other Assaults	.,550	4,857	_
Forgery and Cour			
	203	213	4.9%
Fraud		473	-8.3%
Embezzlement			17.5%
Stolen Property: E	3uy, R 91	eceive, Po	ossess 29.7%
Vandalism ·	1,059	1,026	-3.1%
Weapons: Posses	ssion, 129	etc. 143	10.9%
Prostitution and C	Commo	ercialized 54	Vice -54.6%
Sex Offenses	173	167	-3.5%
Drug Abuse Viola		3,672	8.4%
Gambling	3	2	-33.3%
Offenses against	Family 105	/ and Chil 126	dren 20.0%
Driving under the		nce 5,811	-0.5%
Liquor Laws 2	2,160	2,047	-5.2%
Drunkenness	12	11	-8.3%
Disorderly Condu		1,347	8.7%
All Other (except 14	Traffic 4,053) 14,317	1.9%
Human Trafficking	g 1	1	_
Curfew and Loiter	• •	10	-16.7%
Runaways	12 37	26	-16.7% -29.7%
Subtotal for Part		enses	1.3%
GRAND TOTALS		·	0.7%

				droscog			
Offense Category	Sex	Andros Juv.		Aubui Juv.	rn PD Adult	Lewist Juv.	on PD Adult
Murder & Non-negligent	F	ouv.	Addit	Juv.	Addit	Juv.	Addit
Manslaughter	М						1
Manslaughter by Negligence	F M						
Rape	F M		2	2	2	1	
Robbery	F			_		1	2
	M			2	5	3	11
Aggravated Assault	F M		1	3	2 10	1	18
Burglary, Breaking & Entering	F M	1	1 4	2	10	1 3	2 11
Larceny-Theft (except	F		11	25	243	4	37
Auto Theft)	М	5	8	48	147	7	46
Motor Vehicle Theft	F M		1 4			1	4
Other Assaults	F M		17 29	15 22	55 91	12 15	31 105
Arson	F				- 01	10	100
	М					1	2
Forgery &	F M		3		9 8		3 1
Counterfeiting Fraud	F		2		<u>o</u> 13	1	3
Trada	M		3	8	14	i	14
Embezzlement	F M			1	5 4		3 2
Stolen Property: Buying,	F				1		1
Receiving, Possessing			1		3	1	6
Vandalism	F M		1 6	1 12	8 12	3 6	9 10
Weapons: Carrying, Possessing, etc.	F M	1	1	1	3		1
Prostitution & Commercialized Vice	F M						7 16
Sex Offenses	F			1			
	M	1_	3	7	5	2	4
Drug Abuse Violations	F M	1 1	2 8	2 13	15 26	1	29 60
Gambling	F M						
Offenses Against Family	F		1		2		4
& Children	M		1		1		1
Driving Under the Influence	F M		13 33		23 44	1	30 81
Liquor Laws	F	4	33	2	2	1	4
	М		3	7	11	·	8
Drunkenness	F M						
Disorderly Conduct	F M		5	4 10	21 34	2	32 79
All Other Offenses	F	1	<u> </u>	3	144	22	244
(Except Traffic)	М	1	139	11	364	17	584
Human Trafficking	F M						
Curfew & Loitering	F M					7 2	
Runaways	F						
-	<u>M</u>						
Total	F M	6 10	96 254	56 147	543 794	56 65	442 1,067
Grand Total		16	350	203	1,337	121	1,509

		Liverm			on PD `	ggin Cou Mechar	nic F. PD		tus PD		roostoo ook SO	Carib	ou PD
Offense Category	Sex	Juv.	Adult	Juv.	Adult	Juv.	Adult	Juv.	Adult	Juv.	Adult	Juv.	Adult
Murder & Non-negligent Manslaughter	М												
Manslaughter by Negligence	F M												
Rape	F M				3	1							
Robbery	F M												1
Aggravated Assault	F M		3		1 2		2				3		3
Burglary, Breaking &	F M		<u> </u>										2
Entering Larceny-Theft (except	F		5		2		4		<u>1</u> 1		<u>1</u> 3		13
Auto Theft)	M	2	5	2		1	2		1		5		15
Motor Vehicle Theft	F M	1	1		2			1			2		1 6
Other Assaults	F M	1	2 19	2	2	1	8 8	2	3 8		9 14	2	6
Arson	F	<u> </u>	10								1		10
	<u>M</u>												
Forgery & Counterfeiting	F M				1		1						
Fraud	F M		1		1		1		3				1
Embezzlement	F M												
Stolen Property: Buying Receiving, Possessing	F												1
Vandalism	F						1						4
Weapons: Carrying, Possessing, etc.	F M		3		5		1_					1	12 8
Prostitution & Commercialized Vice	F												
Sex Offenses	F M				2							1	2
Drug Abuse Violations	F		1		1		1	1	2	1	6	<u> </u>	6
Gambling	M F		7		2	2	4	1	5		10	5	20
	M												
Offenses Against Family & Children	F M		1 1										1 7
Driving Under the	F		2		12		3		5		2		16
Influence	<u>M</u>	1	3		24		11		19		2		18
Liquor Laws	F M			1	6	1	3	1	3			2 4	
Drunkenness	F M												
Disorderly Conduct	F M	1	2	4	3		2		2 2		3 2	1	6 6
All Other Offenses	F		10	7	22		9	2	13	2	26	3	57
(Except Traffic) Human Trafficking	F	1_	43	8	50		25	3	39	3	88	5	168
Curfew & Loitering	M F												
Runaways	M F												
	М									_		_	
Total	F M	1 6	23 86	9 18	129	2 4	59	3 8	81	3	50 127	5 19	295
Grand Total		7	109	27	170	6	87	11	107	6	177	24	411

Ft. Fairfield Juv. Ad		Fort Ker Juv.		Houlto Juv.		Ard M'waska Juv. A	a PD	k Count Presque Juv.	Isle PD	Van Bure Juv. <i>A</i>	n PD	Ashland Juv. A			tone PD Adult
ouv. Au	uit	ouv. /	-auit	ouv.	Addit	ouv. A	-uuit	Juv.	Addit	ouv. P	Muit	ouv. A	duit	ouv.	Addit
-															
-									1						
									5						
	1			1	2 12			1	5 15						1
	1		1		1		3		1 11	2	1				1
	3	1	2 3	1 5	24 32		2 5	2 2	42 70		7 3				3
	3	<u> </u>	2	-	2		1		2		1 2		2		1
1	2			1	28		4	1_	20		4		1		1
	4	1	6	4	35		9	7	43		11				1_
															1
			1		3		1		3						
					7		2		2						
					1 1										
					4 5			1 2	1 11		3				
-					2 4										
					4		1								
	6	1		3	2 19	1		1	<u>2</u> 11		1 2				
	5	1	3	6	19		1	1	26		3		1		1
					1										
-	1												1 6		
	3 3		4 10		7 19		5 6		12 42		3 1		1 1		5
	2	2	5	1 3	2 7		1	1	2 5						
					•		•								
	1			3			2		10		4				
	1 9	2 3	4	1	3 44		3 8	2	13 78	1	3		<u>2</u> 4		1
	31	3	24	1	83	1	13	2	158	1	9		8		
-															
2 0	23 53 76	2 9	11 55	9 21	138 234 372	1 1 2	22 45	7 17	187 408	1 4	24 36	0 0	7 20	0	15
2	76	11	66	30	372	2	67	24	595	5	60	0	27	0	16

Offense Category	Sex	Washb	ook Cty ourn PD Adult		rland SO Adult	Brunsv Juv.			ind Cou Eliz. PD Adult		outh PD Adult	Gorha	am PD Adult
Murder & Non-negligent	F	Juv.	Addit	Juv.	Adult	Juv.	Adult	Juv.	Addit	Juv.	Addit	Juv.	Auuit
Manslaughter Manslaughter by	M F												
Negligence	М												
Rape	F M				4								
Robbery	F				4								
A constructed Accessib	M F				2		3						3
Aggravated Assault	М				2 18		1 7				1		3
Burglary, Breaking &	F		1	,	9		4						3
Entering Larceny-Theft (except	M F			3		1 5	98		11		3	9	10
Auto Theft)	М			6	42	2	92		2		5	6	11
Motor Vehicle Theft	F M		1	1 1		1	1 1						1
Other Assaults	F		1	6	24	1	20		3		1	2	
Arson	M F		6	10	83	1	59	1	2		4	5	36
Arson	М												
Forgery &	F				_	1	•						
Counterfeiting Fraud	M F				<u>1</u>		3						1
	М				14		6		1				
Embezzlement	F M				2								
Stolen Property: Buying,				1									
Receiving, Possessing	jМ				2								
Vandalism	F M			2		3	4 14	1	1		1	1	1 5
Weapons: Carrying,	F										_		•
Possessing, etc. Prostitution &	M F						4				1		<u>3</u> 1
Commercialized Vice	М						1						8
Sex Offenses	F M			1	1 18	1	2						2
Drug Abuse Violations	F			2	25	3	11					2	12
Gambling	M F			10	54	4	32	3	3		1	4	32
Gambling	М												
Offenses Against Family	F												2
& Children Driving Under the	M F				52		59		4		4		2 21
Influence	М			1		1	156		6		10	1	58
Liquor Laws	F M			1	1 8	11 10	16 27	5	1		1	3 4	
Drunkenness	F					10			<u> </u>		<u> </u>		
Discoulants Conduct	M F						9					4	
Disorderly Conduct	М		1		5 19	2	23				1	1	2 7
All Other Offenses	F		8	3	73	11	102		4	_	8		19
(Except Traffic) Human Trafficking	M F		9	14	305	8	210	1	12	1	36	8	37
	М												
Curfew & Loitering	F M												
Runaways	F			10									
	M			11	000	00	004			_	- 40	10	
Total	F M	0	11 16	31 61		33 33	324 644	1 10		0		10 38	88 233
Grand Total		0	27	92		66	968	11		1			321

Portla		S. Portla	and PD	Scarboi		Westbro	ook PD	nd Count Bridgto	n PD	Cumb'o		Freepo	rt PD	Yarmou	
Juv.	Adult	Juv.	Adult	Juv.	Adult	Juv.	Adult	Juv.	Adult	Juv.	Adult	Juv.	Adult	Juv.	Adult
	2														
	2		1			1	3 4						1_		
6	9	_	2				3								
1	6 32	2 2	1 10		3		9		1		1		1		
	6 26		1 1			2	1 10		5		2			4	
2	40 120	36 19	50 43	1 8	40 37	9	53 53		10 9		1 2	2	24 32		3 4
1	3	19		0		14			9			<u> </u>	32		4
10	9 69	4	1 12		<u>1</u> 6	7	3 17		3		1		4	1	4
11	187	7	59	3	32	17	59		9	2	7	1	11	1	9
	2		1		1										
	1 2		1 2				2 4					1			1
1	3 7		1		2 9	1	2 5		1		2		6 2		1 3
1	1	1	1 5												
	3	1					1								
1	7 5	1	<u>3</u>		<u>1</u> 1	1	<u>2</u> 3					1	1		2
8	49 1	1	9	5		2	13 1	2	5	1		6	4	2	3
	7		2		2		2						1		
			1 3		2 1		4								
1	2	2	1				1		2	1	1		1		
3 1	43 129	3	8	2 7	8	3	40		4		2	1	2	_	2
<u>l</u> _	129	2	21	1	19	5	92	3	9	1	0	l	5	2	0
	1		1												
	<u>2</u> 59		31		40		47		18		14		12		6
	98		95		57	1	95		31		26		27		11
	45 227	2 8	7 12	3	6 9	6 3	9		1 1	1 3	7 12		2	4	9 13
3	27	_	^		1	1	2		1		1		1		
7	83 327	5	9 35	2	<u>4</u> 36	3	12 117		7	2	3	1	6 14		5
7	1,005	4	51	8	98	5	275		22	1	7	3	15	2	10
26	642	53	151	5	142	30	293	0	44	3	29	5	64	5	32
39 65	2,005 2,647	47 100	331 482	34 39	274 416	51 81	651 944	5 5	97 141	9 12	68 97	13 18	108 172	11 16	60 92

Offense Category	Sex	Windh	ımberla am PD Adult		nty // PD Adult	Frank Juv.	lin SO Adult		Franklin gton PD Adult		PD Adult	Wilto	on PD Adult
Murder & Non-negligent		Juv.	Addit	Juv.	Auuit	Juv.	Addit	Juv.	Auuit	Juv.	Auuit	Juv.	Addit
Manslaughter	M												
Manslaughter by Negligence	F M												
Rape	F M					1					2		2
Robbery	F M												
Aggravated Assault	F M		3 6				2		1		6		3
Burglary, Breaking & Entering	F M		1 5			2	1	1	 1		1	1	
Larceny-Theft (except	F	2	<u>5</u> 25				2	1	12		3	<u>'</u>	2
Auto Theft)	М		43				3	2	11	2	3	2	
Motor Vehicle Theft	F M		2						1		1		1
Other Assaults	F	0	10		3	2	8	1 7	13		8	1	6
Arson	M F	3	34		<u> </u>	3	24	/	21	1	17		11
	М												
Forgery & Counterfeiting	F M		1			1			1 2				1
Fraud	F		2				4		3		1		
Embezzlement	M F		1_				2		44		1		1_
	M								1				
Stolen Property: Buying, Receiving, Possessing									1	1			
Vandalism	F M	2	2 2		2		2		3 8	1	3		1 10
Weapons: Carrying, Possessing, etc.	F M	1	1				1		2				3
Prostitution &	F		2				<u> </u>						
Commercialized Vice Sex Offenses	M F		3										
Sex Offerises	М		3			1	2		3	1	1	1	1
Drug Abuse Violations	F M	1 5	5 9				4 11	3	9	8	4 14		1 6
Gambling	F									0			
Offenses Against Family	M F		3								1		
& Children	М		2										
Driving Under the Influence	F M	1	14 39			1	8 30	2	28 63		7 12		3 16
Liquor Laws	F	<u>'</u> 1	3			1	1	 '	9	9	3		10
·	М	3	8		1	2	5	1	21	7	2		2
Drunkenness	F M												
Disorderly Conduct	F M	3	1 4				2	1	1 6		1	1	1 5
All Other Offenses	F	<u> </u>	13				37		34		12		6
(Except Traffic)	М	2	37		9	1	120	7	138	3	20		25
Human Trafficking	F M												
Curfew & Loitering	F M												
Runaways	F M									1			
Total	F	5	84	0		3		8	107	11	41	2	
Grand Total	М	19 24	200 284	0	15 18	12 15	203 269	22 30	291 398	25 36	86 127	6	

	F -	ranklir	County	y 				l n		Hancoc	k Count	у		100411	
Rangeley l Juv. Ad	ult	Juv.	F PD Adult	Carraba Juv.	ssett PD Adult	Hanco Juv.	ck SO Adult		rbor PD Adult	Juv.	orth PD Adult	Juv.	port PD Adult	SW Ha	rbor PD Adult
									1						
									•						
											2				
							4		2				4		
						2 1	2 14			1	1 7				2
	1						10 9		0	5	32		6		
	4					1		6	3	3	03		2		
							2 10	1	9	1	18	1	8		
1	4		1		3	2		1	20	1		1			4
									1		1 2				
							7 7			1			1		
							1				1				
						1	1								
							1 2			1	1		1		
			1				7		5	1	7		1		
					1								1		
											0				
						1	3		<u> </u>	1			6		
			1		1	1	17		2	6	16	1	12		
							1				1				
											1		1		1
	1 3		1		2 15		6 23		36 56		13 32		6 26		3 12
						1 2	9 23	2		2	11	3	1		
							20				20	<u>'</u>	<u></u>		
											1				
					1	1	14		6 7	1	1 31		22		2 2 12
	3		2		6		69		14	1	96		38		12
0	2	0	0	0		7	65	3	59	12	125	4		0	
1 1	14 16	0	6	0	27	7 14	214 279	9 12	112	16 28	283 408	3 7	103	0	33

Offense Category	Sex	Goulds	Hancock boro PD Adult			Kenneb Juv.		K Augus Juv.	ta PD	l	y ner PD Adult	1	vell PD Adult
Murder & Non-negligent	F	ouv.	Addit	ouv.	Addit	ouv.	Addit	ouv.	Addit	ouv.	Addit	Juv.	Addit
Manslaughter	M												
Manslaughter by Negligence	F M												
Rape	F												
Robbery	M F						1						
- Iobbery	М								2				
Aggravated Assault	F M						2		4 9				1
Burglary, Breaking & Entering	F M					1	3		1 3		1		
Larceny-Theft (except	F						3	8	101		6		
Auto Theft)	М		3				14	12	87		7		
Motor Vehicle Theft	F M							1	2				
Other Assaults	F		1			1	13	2	34		2		4
	М		2		1	4	37	7	61		6		6
Arson	F M												1
Forgery &	F								4				<u></u>
Counterfeiting	М						1	1	7				1
Fraud	F		1				3	1	10				
Embezzlement	M F		1				8		14 4				
LITIDEZZIEITIETIL	M						2		6				
Stolen Property: Buying,	F								1				
Receiving, Possessing Vandalism	јМ F		1				1 2	1	1 9				1
varidalisiti	M		'			2	4	5	28			1	
Weapons: Carrying, Possessing, etc.	F M						1 2		1				
Prostitution & Commercialized Vice	F M												
Sex Offenses	F												
Dure Abres Violetiens	M F						2	0	2	4			
Drug Abuse Violations	М				1	2	4 12	3	19 26	4 3	5 8		1 1
Gambling	F												
0" 4 : 15 "	M												
Offenses Against Family & Children	M				1				2				
Driving Under the	F				1		12		22		15		7
Influence	M		3		1		31	_	62		27		19
Liquor Laws	F M		2				6	7 15	11 24		1 1		
Drunkenness	F							10			•		
Disorderly Conduct	M F								4		2		
	М		1				2	1	23	1	4		1
All Other Offenses	F		2		2		24	5	96		37		8
(Except Traffic) Human Trafficking	M F		11		4		87	6	226	6	67		6
	M												
Curfew & Loitering	F M												
Runaways	F M												
Total	F	0		0		2	62	28	321	4	68	0	
Grand Total	М	0		0		8 10	215 277	48 76	585 906	10 14	121 189	1 1	39 60

Watervil		Oaklaı Juv.	nd PD Adult	Monmo	K outh PD Adult	ennebe Winslo Juv.	c Count ow PD Adult	Winth	op PD Adult	Capito	ol Police Adult	Clinto	on PD Adult	Kno	x Cty x SO Adult
	1														
	2						1 1								
	5		1				2		2		1				4
1	3 2		1		2		1	3						2	
6 16	98 91	1 2	3 1			3	3 6		2 4		1	1	1 1		5 12
2	3		1				1				1				2 2
1 23	41 73	3 2	2 7		3 6	3 1	6 17	3	1 8		3	1	2 9	1 2	17 46
	1 1	1													
	3 2		1										1		
	10 10		1		2		3 4						5 1		1 2
1 6	4 19	1	2		1	1 9	5		4			1		1	1 13
	1		1												3
	1 2				1									1	3
3	26 24	4	2			1 3	4 5		2		1		1 6	2	13
		<u> </u>													
	1														2 1
1 1	107 161		6 14		5 10		31 63		4 15		1	1	9 19		12 46
13 6	14 33	2 2	1		10	1	5 8		10				1	4	
	00	۷	<u> </u>			<u>'</u>	0						<u> </u>		<u> </u>
1	3 19	2	1 2			1	3				15 6			1	7 12
6 4	129 268	6	10 25	1	12 21	10	41 115		4 11		4 2	1	13 43	1	44 152
4	∠08	ა	25			9	115		11		2	3	43		152
29 62 91	441 717 1,158	14 15 29	25 60 85	0 1 1	20 43 63	16 27 43	97 229 326	0 6 6	11 46 57	0 0	14	3 5 8		6 9 15	107 328 435

Offense Category	Sex	Camd	len PD Adult	Rockla	Knox (and PD Adult	County Thomas	ston PD Adult	Rockp Juv.	ort PD Adult	Linco Juv.			ay H. PD Adult
Murder & Non-negligent	F	ouv.	Addit	ouv.	Addit	ouv.	Addit	Juv.	Addit	ouv.	Addit	Juv.	Addit
Manslaughter Manslaughter by Negligence	F M												
Rape	F												
Robbery	M F										1		
Aggravated Assault	M F										<u>2</u> 1		
Burglary, Breaking &	M F				1		1			1	7		1
Entering	М			4	1		1			2	11		1
Larceny-Theft (except Auto Theft)	F M		1 3	9 15	6 23				2	2	4 10	2 2	2
Motor Vehicle Theft	F M		1		1 3		1				5		1
Other Assaults	F			2	10				1	1	8		4
Arson	M F		2	4	25		6		1	1	40	4	9
	М												
Forgery & Counterfeiting	F M										1		
Fraud	F M									1	3 8		1
Embezzlement	F M												
Stolen Property: Buying,	F												
Receiving, Possessing Vandalism	<u>Μ</u> F				1 2						5		1
	M F		1		5					1	7		3
Weapons: Carrying, Possessing, etc.	M												
Prostitution & Commercialized Vice	F M				1								
Sex Offenses	F M									1	1 1		
Drug Abuse Violations	F				12		1		1	1	3		2
Gambling	M F			1	20		44		ı	3	9		5_
Offenses Against Family	M F										1		
& Children	М								_				
Driving Under the Influence	F M		3 6		12 48		2 15		5 6		15 35		13 21
Liquor Laws	F M		1							7 8	9 16	5 3	
Drunkenness	F M		'							<u>_</u>	10		
Disorderly Conduct	F				3								
All Other Offenses	M F		2		31 28		<u>4</u> 8		1	1	7 50		<u>4</u> 7
(Except Traffic)	M F		3	2	90		16			2	184		37
Human Trafficking	М												
Curfew & Loitering	F M												
Runaways	F M												
Total	F M	0	6 19	11 26	74 249	0	11 48	0	9	10 22	102 346	7 9	29 85
Grand Total	IVI	0	25	37	323	0	59	0	18	32	448		114

Domiler	DD	Lincoln	County	\\\\\\\\\\\\\\\\\\\\\\\\\\\\\\\\\\\\	DD	0.4	20 '	December	d DD	Oxford	County	N#	DD	l N	DD
Dam'sco Juv.		waldol Juv.	Adult		sset PD Adult	Oxford S		Rumfo Juv.			eld PD Adult		co PD Adult	Juv.	vay PD Adult
												1	1		
			2												
		2	2				2		3				3		2
	1		1				7	3	1	3	3	2	2		1
3	13	_	1 6	0	2		2	1 3	5 9			1	8		2
1	21	1		2	3		3 1	3	9	2		I	11	3	
	1 2		<u>2</u> 5		5		2		3		4		1 4	1	2
	5	2		1	8		1	6	5	1	4		12		6
	2														
	1 6		2 1		2										
							1								
					3					1					
	1				1			1			1				
								1							1
	1	1	4 3				1 4	1 5	1 7			2	1		2
	ı	<u>'</u>	<u> </u>				4	5							11
	4	1	<u>1</u> 3		3		22		9		3 1		3		1
	9		19		8		40		18		3		8		12
	1	1	1		1			1	2	1	2		1 1		1
	2		1		4		4 13	4	4		1		1 5		2
	22		14		7		14	2	15		5		12	1	
	24	3	50	1	17		59	9	39	2	12	2	30		43
								1							
3 1	42 74	2 9		0 4		0	49 130	4 31	37 88	0 10		2 6	29 75	1 4	
4	116	11	126	4	61	Ŏ	179	35	125	10	39	8	104	5	118

					County					enobsc			
Offense Category	Sex	Paris	s PD Adult		urg PD Adult	Oxfor	rd PD Adult	Penobs Juv.	cot SO Adult	Bang	or PD Adult	Brew Juv.	er PD Adult
Murder & Non-negligent		Juv.	Adult	Juv.	Adult	Juv.	Adult	Juv.	Adult	Juv.	Aduit	Juv.	Aduit
Manslaughter	M										3		
Manslaughter by Negligence	F M												
Rape	F M								3	1	4		2
Robbery	F									<u> </u>	3		
	М							3	3		8		7
Aggravated Assault	F M		1		1 2				5		3 23		1
Burglary, Breaking & Entering	F M		1		1		1	7	1 10	1 3	3 20	3	2 4
Larceny-Theft (except	F		1		3		17		15	18	265	7	59
Auto Theft)	М				2	3	11	6	36	24	254	18	85
Motor Vehicle Theft	F M				1 2	1	4	2	3	5	7	1	1 1
Other Assaults	F		1	1	7		2	3	14	5	101		9
	<u>M</u>	1	1		16		2	4	52	11	198	2	14
Arson	F M										2		
Forgery &	F								1		5		
Counterfeiting	M		1						1		9		
Fraud	F				1				5		12		_
Embezzlement	M F						1		5		13		
Embezziement	М												
Stolen Property: Buying,									1		3		
Receiving, Possessing	j М						3		2		14		1_
Vandalism	F M			1 3	1			6	4 10	6	40 64		4
Weapons: Carrying,	F		1	3	I I			0	10	0	3		1
Possessing, etc.	М								5		9		
Prostitution & Commercialized Vice	F M										1 1		
Sex Offenses	F												
Dura Abrea Vialationa	M F			_	4				2		11 79		<u>3</u> 10
Drug Abuse Violations	М		1	3 5	1 6		1 9	2	16 20	3 2	79 152	4	42
Gambling	F												
·	М												
Offenses Against Family & Children	F M						1		1 2	.	3 5		
Driving Under the	F		3		4		<u> </u>		13	1	40		5
Influence	M		2		12		16		29		103		16
Liquor Laws	F				3			1	5	1	15		
D	M F			1	5		1	1	5	8	19		
Drunkenness	M				1								
Disorderly Conduct	F		1				4		4		49		4
	М		1		4		10		10		107		2
All Other Offenses	F		4		7	2	13	1	48	2	146	11	28
(Except Traffic) Human Trafficking	M F		15		16	3	66	11	109	5	403	11	83
Taman Humoning	M												
Curfew & Loitering	F M												
Runaways	F												
Total	M F	0	11	5	30	0	44	5	128	31	771	7	119
	M	1	23	9	66	7	125	42	312	66	1,429	39	261
Grand Total		1	34	14	96	7	169	47	440	97	2,200	46	380

Dexter Juv.		Lincolı Juv.		Old Tov Juv.		Pe Orono Juv.	PD	ot County Hampdo Juv.	en PD	Millinoc Juv.	ket PD Adult	E. M'noc Juv.	ket PD Adult	Newp Juv.	ort PD Adult
							1								
					1										
1	2		1		1		6		<u>1</u> 1						1
	5		2	1	4				1		1				1
1 2	2	1 2	9 13		14 20		4 11		2 3	1	4	4	1	1 2	4 9
	1		1						1 1			1	1		1
4	6 14	3	2 9	2	10 12		3 10	1	1	4	4	1 1	7	2	4 9
<u>_</u>					12		10	<u>'</u>				'	,		
					1		11								
			1		1 2	1	32						1		1
	1		1		4				2		1				1
					1		1 1								
		1	1		1 6		4 18		1	1	5	2		1	1
			1						1				1		
			•						•				•		
	1 5		2	1	9		21		1				2		
	11		4	1	13		34		2	3	3	1	10	2	
	1		1		1		1 1		2				1		
	5 14	1	2 5		3 23		16 51		4 5		4 2		2 10		3 2
	2 4	1	3		1 4	1	41 118	1	1 3	1 2	1	1 3	1 3	1	
	•	· ·			•	'									
	2				2		2				5				
	3		7 4	1	3 15		14 12		3	1	7		1 5		7
	24	3	16	3	36		54	3	6	2	14	2	5	2	9
		1 1													
1 7	26 81	2 12	21 64	1 8	59 131	0 2	116 351	1 4	16 32	2 13	20 39	2 14	13 38	1 10	18 36
7 8	107	14	85	8 9	190	2 2	467	5	48	15	59	16	51	11	36 54

		Veazie PD	Penobscot Cou U. of Maine P		Piscataquis SO	Piscataquis Coun Dover-Foxc. PD	ty Milo PD
	Sex	Juv. Adult	Juv. Adult	Juv. Adult	Juv. Adult	Juv. Adult	Juv. Adult
Murder & Non-negligent Manslaughter	М						
Manslaughter by Negligence	F M						
Rape	F M						
Robbery	F M						
Aggravated Assault	F M				3		
Burglary, Breaking & Entering	F M			1	2 10		
Larceny-Theft (except Auto Theft)	F M	1	1 2		4	4 7	
Motor Vehicle Theft	F			2	4	/	
Other Assaults	M F	3		2	5	6	
Arson	M F		3	4	1 15	2 7	1_
Forgery &	M F		1				
Counterfeiting Fraud	M F		'		2	3	
	М	1		1		4	1_
Embezzlement	F M						
Stolen Property: Buying, Receiving, Possessing	F M		1	1	1	1	
Vandalism	F M		3	3 1	1 2		
Weapons: Carrying, Possessing, etc.	F M				1		
Prostitution &	F M						
Sex Offenses	F M				1		
Drug Abuse Violations	F		19			1	
Gambling	F		67	3	2	2	2
Offenses Against Family							
& Children Driving Under the	M F		1	5	4	3	2
Influence	M	2	1	2	15	12	8
Liquor Laws	F M		12 31		2 4		
Drunkenness	F M						
Disorderly Conduct	F M			1 2	2	2	1 1
All Other Offenses (Except Traffic)	F M	1	10 25) 2	6 2 25	1 1	1 4
Human Trafficking	F M	·					·
Curfew & Loitering	F M						
Runaways	F						
Total	F	0 4			0 17	1 18	0 5
Grand Total	M	0 4 0 8			6 87 6 104	2 45 3 63	1 17 1 22

iscataq	uis Cty.	Comed-	haa 00	D-#-	Sa	agadaho	c Cour	ity Dishara	nd DD	Dhi		Same	omerse	t Count	y eld PD
Greenv Juv.	Adult	Sagada Juv.	Adult	Bath Juv.	Adult	Topsh Juv.	am PD Adult	Juv.	na PD Adult	Phippsl Juv.	ourg PD Adult	Juv.	set SO Adult		ua PD Adul
					2							1	1		
							1						3		
			3		2		3		2		1		1 8		
													3		
			4 2	4	7		5					1	14 12	3	
	1	1	3	6	11	1	9	1	3			1	11 2	1	
			1			1	1					1	4		
	1	1 1	7 17	4	5 19	1 1	2 10		6			1 3	34 71	27	1
					1										
							3				1		1		
					2								4		
							2						1		
					2										
			-	4	- 4 3								3	1	
		2	1 3	2	4		1 1		1			3	14	16	
			5	1	2		3		1				2		
			1		1										
			2	6	1 4								8	1	-
		2	4	6	6		4	2	1		1	1	22	4	2
	1				2								1		
			23 53		23 65		11 18		1 5				18 64		-
		2 2	16 25	8 1	5 8	7 2	5				1	6 3	4 10	3	
			23	ı	1		12					3	10	3	
		1	1		9								7		
			2 59	1	4 49		3 16	1	1 29			2	10 86	1 3	
		5	133	4	104	2	48	1	110	1	2	5	211	4	8
0	0	4	112	19	106	8	40	0	30	0	1	10	183	7	
Ö	3 3	13 17	255 367	28 47	244 350	7 15	118 158	5	130 160	1 1	5 6	20 30	448 631	58 65	17 23

		Skowhe	gan PD		eld PD	Waldo		Belfas	t PD		oort PD		oro PD
Offense Category	Sex	Juv.	Adult	Juv.	Adult	Juv.	Adult	Juv.	Adult	Juv.	Adult	Juv.	Adult
Murder & Non-negligent Manslaughter	M												
Manslaughter by Negligence	F M												
Rape	F		_										
Robbery	M F		1				4						
	M						6						
Aggravated Assault	F M	1	7				6		2 2		1		
Burglary, Breaking & Entering	F M		1 5				2		4			2	
Larceny-Theft (except	F	2	20		5	3	4	4	11				
Auto Theft) Motor Vehicle Theft	M F		29		2	1	15 1	4	11				
	M						3		1				
Other Assaults	F M	1 7	18 47	1	2 7	3	15 35	2	6 17		3 3		
Arson	F M												
Forgery &	F		2										
Counterfeiting Fraud	M F		3				1 2		1_				
	М		8										
Embezzlement	F M												
Stolen Property: Buying Receiving, Possessing	, F gM								3				
Vandalism	F	7	1		1							0	
Weapons: Carrying, Possessing, etc.	F M	7	16		<u> </u>		4					2	
Prostitution & Commercialized Vice	F												
Sex Offenses	F												
Drug Abuse Violations	M F	1 2	2			1	9	1	<u>1</u> 9				
	М	4	5		1	1	12		12				
Gambling	F M												
Offenses Against Family & Children	F M						2 5		3				
Driving Under the	F	1	13		2		16		2 12		1		
Influence	M		41		5		48		48		3		
Liquor Laws	F M	1	4 13		1	4 5	3 7	4	2 2				
Drunkenness	F M												
Disorderly Conduct	F M	1	3 15		1	3	5 12	5	1 10		1 2		
All Other Offenses	F		36		6		5	1	7				
(Except Traffic) Human Trafficking	M F	4	103		10	1	31		30		1		
	М												
Curfew & Loitering	F M												
Runaways	F M												
Total	F	8	103	0	17	10	61	1	53	0	6	0	0
Grand Total	M	24 32	292 395	1	26 43	12 22	196 257	16 17	144 197	0	9 15	4	0 0

w	0	Washingto	on County			York Cty.				
Washington SO Juv. Adult	Calais PD Juv. Adult	Eastport PD Juv. Adult	Machias PD Juv. Adult	Baileyville PD Juv. Adult	Milbridge PD Juv. Adult	York SO Juv. Adult	Biddeford PD Juv. Adult			
	1		1			2	1			
1	2			1		1	4			
7	2			'		13	2 24			
3	2		1 1	1		2 1 9	3 2 6			
4 5	16 9	1	3	2	1	1 15 4 25	10 61 4 76			
1				1		2 2 6	1 1			
3	3	3				1 14	10 63			
10	12	2	2	2	1	3 52	28 133			
						1	1 1 5			
1	<u> </u>					3	3			
3						1	8			
			1 1							
			1				1 1			
3	1 8			3		5 10	10 11 20			
1						2	1			
2	3		1			9	6			
5	2			11		1 5 3 29	1 1 2 26			
9	3			1		6 61	6 39			
1	1					1 3				
5 25	2	2 2	6	3 5	1	34 103	34 59			
1	<u> </u>		<u> </u>	2		7 17	2 14			
2				11_		9 39	5 46			
1	1	1				7	1 9			
21	7 15	2	1	1 3	1	7 4 79	2 25 6 124			
45	49	1	6	10	1	11 242	6 268			
0 44	0 40	0 8	0 3	3 7	0 2	16 204	32 360			
0 120 0 164	0 101 0 141	0 6 0 14	0 22 0 25	1 26 4 33	0 2	42 590 58 794	68 724 100 1,084			

							York (County					
	_	Kitter			3 PD	l	PD PD	Sanfo		Berwi		Elio	
Offense Category Murder & Non-negligen	Sex t F	Juv.	Adult	Juv.	Adult	Juv.	Adult	Juv.	Adult 1	Juv.	Adult	Juv.	Adult
Manslaughter	М								'				
Manslaughter by	F												
Negligence	M F												
Rape	M								2				
Robbery	F						1		1				
	<u>M</u>		1		1		4		1				
Aggravated Assault	F M		1 4		1 9	1	1 6	1 1	2 6				
Burglary, Breaking &	F					'		-					
Entering	М		2	1	2	1	1		4	2		1	1
Larceny-Theft (except	F M	2 7	9 19	1 1	6 10	1 1	21 14	5	57	1	2 2		1
Auto Theft) Motor Vehicle Theft	F		19	<u> </u>	10	I	14	8	47 3			1	5
	M	2					2						
Other Assaults	F	_	9	1	17	1	16	3	38	5	9		5
Arson	M F	2	11	4	48	3	24	20	70	7	32	1	6
AISOII	M				1								
Forgery &	F				1		2		3				
Counterfeiting	M				1		3						
Fraud	F M		1 1		1 2		1 3		2 6				
Embezzlement	F												
	М												
Stolen Property: Buying Receiving, Possessin	j, F		1										1
Vandalism	F F			1	2	1	2		6		1		I
	M	1	1		10	1	7	3	15		4	8	1
Weapons: Carrying, Possessing, etc.	F M				1		1		1		2		
Prostitution & Commercialized Vice	F M												
Sex Offenses	F												
Davis Alexan Violetians	M F		4	_	7		2	4	1	1	1 12		0
Drug Abuse Violations	M	1 2	4 7	5 6	7 23	1	3 8	5	9 13	'	17	3	3 11
Gambling	F												
	<u>M</u>												
Offenses Against Family & Children	y F M				1		2 1						
Driving Under the	F		6	1	4		48		14		9	1	5
Influence	М		36		14		73		19		24	1	23
Liquor Laws	F M	2	1	8 17	77 169	3	4	4 4	2 3		2	2	1 1
Drunkenness	F	1	2	17	109	2	4	+ 4	ა		8		
	М												
Disorderly Conduct	F				7		2	5	3	1	2		
All Other Offenses	M F		6 18	8	27 43	3	8 60	3	5 94	2	5 30		10
(Except Traffic)	M	1	53	3	73	2	162	5	204	4	69		28
Human Trafficking	F												
Curfour 9 Lattarias	<u>M</u>						1						
Curfew & Loitering	F M												
Runaways	F M					1							
Total	F	5	50	17	167	9	159	26	235	10	67	4	25
	M	16	143	40	391	14	324	50	397	15	164	16	77
Grand Total		21	193	57	558	23	483	76	632	25	231	20	102

Kennebu Juv.	ınk PD Adult	K'bunkp Juv.	ort PD Adult	N. Berwi Juv.	ck PD Adult	York Ogunquit PD Juv. Adult	County S. Berw Juv.	rick PD Adult	Wells Juv.		York Juv.		Buxto Juv.	n PD Adult
	1											1		3
	1		1			1		1		2	1	1		2
	2		1		1	2	3	3	1	4		1 4		6
	4		2	1	3	2	1	2	3	5		7	1	6
	-			0	<u>2</u>		-			<u>1</u> 5	2	10	1	
1	6 8	1	1 6	2 3	10	2	3 2	2 9	1	31		12 27	2 8	8 11
								1		2		2 4		2
	3 1				1			1		2 1		1		
						1 1								
						2		1						2
1	1					2	2	2		5		1	3	4
	1_												1	
	3			1	1	1	1	4	2	1	1	1 5	5	10
1	4		1	3		2		5	_	2	3	16	3	8
					1									
	13 21		1 4		4 9	2		10 15		25 61		32 88		17 32
4 5	2 2			4		3	3 2	3	1	1	1	2 4	1 3	32 1 5
_														
			2		2	2		1		3	6	2 6		4 5
	17 31		6		17	1		8	1	23		31	2 7	
1	31	1	13	3	36	8	1	16	2	73	1	72	/	58
4	47	1	10	3	29	0 14	7	30	4	62	4	91	10	82
9 13	79 126	1 2	28 38	14 17	64 93	0 41 0 55	14	55 85	7 11	185 247	11 15	229 320	27 37	131 213

							County	/ Totals					
0"	•	Andros			stook	Cumb	erland	Fran		Hand			ebec
Offense Category Murder & Non-negligen	<u>Sex</u> t F	Juv.	Adult	Juv.	Adult	Juv.	Adult	Juv.	Adult	Juv.	Adult	Juv.	Adult
Manslaughter	М		1				2				1		
Manslaughter by	F												
Negligence	M F				1								
Rape	M	4	7		5		8	1	4				2
Robbery	F	1	2			1	7						1
	M	5	16		<u>1</u>	6	22				2		5
Aggravated Assault	F M	4	3 36	2	7 35	2	13 92		1 12		10		4 23
Burglary, Breaking &	F	3	3		5		21		- 12	2	3	1	4
Entering	М	5	26	2	22	19	94	4	3	2	23	4	13
Larceny-Theft (except	F	29	303	3	93	63	388	1	20	5	48	15	218
Auto Theft) Motor Vehicle Theft	M F	65 1	218 1	8	139 6	58 3	495 7	6	21 2	10	80	34	211
MOTOL VEHICLE THEIL	M	2	11		26	2	23		2	'	2	2	8
Other Assaults	F	30	118	3	76	31	190	4	35	3	46	10	108
	<u>M</u>	43	280	14	142	62	594	12	81	5	102	41	233
Arson	F M	1	2		1 1		4					1	1 2
Forgery &	F	<u> </u>	13		<u> </u>	1	4		1		2		8
Counterfeiting	М		13		3	1	15	1	3		2	1	12
Fraud	F	1	18		6	1	25		8	1	13	1	32
Embezzlement	M F	9	37 8		12 1	1	52 2		8		11 2		39 4
Embezziement	М		6		1		8		1		1		8
Stolen Property: Buying	j, F		2			1	4		1	1			1
Receiving, Possessir		1	10		1	2	15	1		_	1		2
Vandalism	F M	4 18	19 37	1 3	9 31	5 36	24 121	1 1	4 24	1	5 20	4 24	18 67
Weapons: Carrying,	F	10	1	3	2	1	2	<u> </u>	24		20	24	2
Possessing, etc.	M	2	7		12		23		7		1		4
Prostitution &	F		7		1		10						
Commercialized Vice Sex Offenses	M F	1	16				16 1						- 1
Sex Ollerises	M	10	14	2	7	6	33	3	7		3		1 7
Drug Abuse Violations	F	5	51	7	50	20	162	3	9	2	25	8	60
	М	18	112	13	89	48	420	11	42	8	47	16	87
Gambling	F M				1								
Offenses Against Family			8		2		7		1		3		1
& Children	M		4		14		6		•		3		2
Driving Under the	F	1	88		53	_	381	2	49		65	2	219
Influence	M F	1	215	0	107	5	857	2	140	0	153	1	421
Liquor Laws	M	8 9	6 34	3 10	10 29	28 40	98 352	10 10	13 30	8 8	22 54	23 24	31 74
Drunkenness	F												<u> </u>
	М												
Disorderly Conduct	F	6 19	59	3	27	5	50 170	2	5 15		1	3	28 58
All Other Offenses	M F	18 35	124 489	10	34 241	34	170 763		15 89	2	14 80	28	58 378
(Except Traffic)	M	41	1,244	16	591	64		11	314	1	244	32	871
Human Trafficking	F												
0 (01);	M												
Curfew & Loitering	F M	7 2											
Runaways	F					10		1					
	М					11		1					
Total	F	133	1,199	30	590	207	2,159	24	238	26	315	96	1,119
Grand Total	M	258 391	2,470 3,669	74 104	1,304 1,894	371 578	5,551 7,710	64 88	714 952	35 61	774 1,089	183 279	2,149 3,268
		501	-,		.,504		. ,				.,555		-,

Kno Juv.	ox Adult	Linc Juv.	oln Adult	Oxfo Juv.	ord Adult	Penol Juv.	County bscot Adult	Piscat	aquis Adult	Sagad Juv.	lahoc Adult	Some Juv.	erset Adult	Wal Juv.	do Adult
							3								
			4	1	1	1	10				2	1	2		
			1 4	<u> </u>	-	3	3 19				1		3		4
		0	1		3		4		0				1		3 8
	6	3	10		14 2	1	40 9		2		11	1	16 4		
9	5 14	<u>2</u> 5	14 22	<u>8</u> 1	16 38	14 28	49 375		10 4	4	6 14	6	20 38	3	6 15
15	38	8	42	12	44 2	59	441 4		12	9	26	2	47	5	<u>26</u> 1
3	7 28	1	9 24	2	9 23	9	14 159		11	1 2	2 14	1 2	5 60		24
6	80	8	68	8	47	34	339	3	24	6	52	38	140	5	55
							2				1				
			1 2		1	1	19 45		2		4		3 2		2
	1 2	1	6 18		1		20 30		3 5		2 2		8 12		2
		<u> </u>													
					1		5				2				
	3		6	1	3	1	21 49		2	4	4 5	1	5		3
1	19	1	13	4	1	16	111 3	1	2	4	9	26	39	2	
	3		2	1	1		17 1		1	1	11		2		4
	1		1				1				2				
1	3	1	1	1	1	1	19		1		3	2	3	2	10
3	26 53	1 4	9 18	6 10	6 39	3 15	165 361		1 6	6 10	6 16	3 9	21 52	1	13 24
	2		1		4	1	11 8		1		2		2		5 7
	34 121	1	38 92		50 111	1 1	103 265		9 35		58 141	1	40 129		29 99
4	3	13	9		4	5	78			17	27	7	9	4	5
	2	11	19	3	12 1	17	191	2	4	5	45 1	6	24	9	9
	10		1		17		69		1	1	9	1	15	3	7
1	50 83	1	16 100	<u>1</u> 3	46 84	<u>1</u>	157 289	1	5 9	1	10 153	1 5	31 158	5 1	24 12
2	261	6	312	16	280	42	793	3	39	13	397	13	413	1	62
				1											
						1 1									
17 35 52	207 653 860	22 45 67	220 645 865	12 68 80	233 631 864	217	1,366 2,936 4,302	1 9 10	40 152 192	31 54 85	289 752 1,041	25 103 128	364 942 1,306	11 32 43	120 349 469

			County	/ Totals			St	atewide	Agenci	es		State	Totals
0"	•		ington	_	ork	Fire M		_	DEĂ	State		. Ma	
Offense Category Murder & Non-negligent	Sex	Juv.	Adult	Juv.	Adult 1	Juv.	Adult	Juv.	Adult	Juv.	Adult	Juv.	Adult
Manslaughter	М				ı					3	1 5	3	2 12
Manslaughter by Negligence	F M												1
Rape	F												
	<u>M</u>		2		6					1	12	9	65
Robbery	F M		3		3 8				1		1 4	2 14	22 95
Aggravated Assault	F M		1 9	1 4	14 71		1		<u> </u>	1	10 46	3 19	65 443
Burglary, Breaking & Entering	F M		1 7	1 11	8 31		1			7	4 53	8 88	66 399
Larceny-Theft (except	F		20	22	194					1	56	195	1,860
Auto Theft)	М		21	34	229					10	119	335	2,209
Motor Vehicle Theft	F M	1	1 1	3 5	6 12					1 4	7 17	10 29	42 152
Other Assaults	F M		9 29	31 83	213 482	8			2	8 14	109 332	138 390	1,247 3,082
Arson	F						5		_				7
	М			1	2	3	18					6	32
Forgery & Counterfeiting	F M		2		19 19					1	10	2 4	70 137
Fraud	F		2		13				1		20	4	181
	М		3		26				1		18	11	277
Embezzlement	F M		1 1									2	18 26
Stolen Property: Buying,					3						7	2	26
Receiving, Possessing Vandalism	gM F		<u>1</u> 1	0	3 26						14 5	9 20	81 179
vanualism	М		14	2 35	26 83		1			10	5 52	183	644
Weapons: Carrying, Possessing, etc.	F M		1 6	1	3 21							1 5	15 122
Prostitution & Commercialized Vice	F M										1		19 35
Sex Offenses	F											1	5
D Al \\'.	M		1	3	11				405		5	32	129
Drug Abuse Violations	F M		7 13	26 42	118 217				185 389	4	155 316	90 212	1,069 2,301
Gambling	F M				1								1 1
Offenses Against Family & Children	F M		2 1		4 4				1		8 8	1	58 67
Driving Under the	F		11	2	258				3	2	175	12	1,663
Influence	М		40	1	590				2	4	603	15	4,121
Liquor Laws	F M	2	1 3	36 54	119 290					6 7	14 37	174 215	449 1,209
Drunkenness	F M												2 9
Disorderly Conduct	F		3	7	39				1	2	11	33	347
All Other Offenses	M F	1	9 43	21 21	110 590		2		7	1 5	31 196	63 153	904 3,766
(Except Traffic)	M		111	48	1,406		5		22	13	582	322	10,076
Human Trafficking	F M				1								1
Curfew & Loitering	F M											7 3	
Runaways	F											12	
Total	F	3	104	1 152	1,632	0	7	0		26	779		11,179
Grand Total	М	1 4	277 381	344 496	3,622 5,254	11 11	26 33	0		79 105	2,265 3,044		26,630 37,809

Age	Number of Persons Arrested	Percent Distribution	Cumulative Percent
Juveniles			
Under 10	20	< 0.1%	< 0.1%
10–12	204	0.5%	0.6%
13–14	633	1.6%	2.1%
15	573	1.4%	3.5%
16	641	1.6%	5.1%
17	781	1.9%	7.0%
Total Juveniles	2,852	7.0%	
Adults			
18	1,402	3.4%	10.5%
19	1,396	3.4%	13.9%
20	1,352	3.3%	17.2%
21	1,110	2.7%	20.0%
22	1,118	2.7%	22.7%
23	1,048	2.6%	25.3%
24	1,071	2.6%	27.9%
25–29	6,340	15.6%	43.5%
30–34	6,071	14.9%	58.4%
35–39	5,023	12.4%	70.8%
40–44	3,419	8.4%	79.2%
45–49	2,716	6.7%	85.9%
50–54	2,364	5.8%	91.7%
55–59	1,616	4.0%	95.7%
60–64	930	2.3%	98.0%
65 and over	833	2.0%	100.0%
Total Adults	37,809	93.0%	

40,661

GRAND TOTAL — ARRESTS

See explanation of juvenile arrest procedure on page 54. (Cumulative percentage may not total 100% because of rounding.)

100.0%

Total State Arrests 2018 (by Age and Sex)

Classification of Offenses	Sex	Under 10	10–12	13–14	15	16	17	Total <18
Murder and	F				_			0
Non-negligent Manslaughter	M	_			2	11		3
Manslaughter by Negligence	F M	_	_	_	_	_	_	0
Rape	F							0
	М			1	6	1	1	9
Robbery	F	_	_	1	_	1	_	2
Aggravated Assault	M F		2	<u>4</u>	6	2		14 3
Aggravated Assault	M	_	3	2	3	6	5	19
Burglary, Breaking and Entering	F	1	_	1	2	2	2	8
Larceny-Theft (except Auto Theft)	M F	4 1	7 12	18 35	19 31	15 47	25 69	88 195
Larcerry-Trient (except Auto Trient)	M	1	28	73	80	47 73	80	335
Motor Vehicle Theft	F	_	_	2	1	3	4	10
011	<u>M</u>	1	1	7	6	8	6	29
Other Assaults	F M	1 4	10 66	52 122	30 80	25 52	20 66	138 390
Arson	F	<u>.</u>	_		_			0
	М		1	3	1		1	6
Forgery and Counterfeiting	F	_	_	_ 1	_ 1	1	1	2
Fraud	M F			<u> </u>	<u> </u>		<u>2</u> 3	4
	M	_	1	1	4	4	1	11
Embezzlement	F	_	_	1	_	1	_	2
Stolen Property: Buying,	M F						<u>1</u> 1	1
Receiving, Possessing	M	_	_	3	i	_	5	9
Vandalism	F	_	2	9	1	4	4	20
Washing Carning	<u>М</u> F	4	21	59 1	37	37	25	183 1
Weapons: Carrying, Possessing, etc.	Г М	_	_	_	1	1	3	1 5
Prostitution and	F	_	_	_	_	_	_	0
Commercialized Vice	<u>M</u>							0
Other Sex Offenses	F M	_	_ 1	1 12	 5	7	7	1 32
Drug Abuse Violations	F	_	3	22	19	19	27	90
-	M	_	3	33	42	56	78	212
Gambling	F M		_	_	_	_	_	0
Offenses Against	F							0
Family and Children	М			1	_	_		1
Driving Under the Influence	F	_	_	_	_	7	5	12
Liquor Laws	M 			 22	35	5 51	10 66	15 174
Liquoi Lawo	M	_	2	20	38	57	98	215
Drunkenness	F	_	_	_	_	_	_	0
Disorderly Conduct	M F		2	<u> </u>	10	 10		33
Disorderly Conduct	M	_	4	10	22	16	11	63
All Other Offenses	F	1	10	36	25	34	47	153
(Except Traffic)	<u> </u>	1	18	69	57	83	94	322
Human Trafficking	F M	_	_	_	_	_	_	0
Curfew and Loitering	F	_		_		3	4	<u>0</u> 7
	<u>M</u>	<u> </u>		<u> </u>		2	1	3 12
Runaways	F M	_ 1	 5	1 2	6 1	4 2	1 3	12 14
Total	F	4	41	192	161	213	3 258	869
	M	16	163	441	412	428	523	1,983
Grand Total		20	204	633	573	641	781	2,852
70								

Total State Arrests 2018 (by Age and Sex)

					otai .	State						ind S					
18	19	20	21	22	23	24	25- 29	· 30- 34			45- 49		55– 59	60- 64	65+	Total >18	Grand Total
1	_	_	_ 1	_	_	_	_ 4	1 1	_ 1	_ 1	_ 1	1 1	_	_	_ 1	2 12	2 15
_	_	_	_	_	_	_	_	_	_	_	_	_	_	_	_	0	0
											1					1 0	1
_	_	_	5	2	4	2	5	8	11	10	6	4	1	2	3	65	74
	2	_	2	1	1	2	5	2	6	_	1		_	_		22	24
<u>5</u> 1	11 2	<u>3</u>	3 1	<u>4</u> 1	1 2	1	27 7	15 20	13 10	7 5		1 6	2		<u>1</u>	95 65	109 68
12	7	9	4	11	16	18	100	81	61	36	39	26	15	3	5	443	462
1	3	2	5	1	4		13	14	7	9	.1	4	1	1	_	66	74
<u>16</u> 51	19 63	19 46	14 54	26 57	18 36	14 41	77 344	59 338	59 268	30 180	17 140	14 94	12 75	29	2 44	399 1,860	487 2,055
113	91	61	73	56	60	57	378	403	269	210	141	145	70	37	45	2,209	2,544
	2	_	1	4	1	_	8	13	9	1	1	1	_	_	1	42	52
<u>8</u> 34	7 34	7 39	6 50	14 48	2 36	5 37	25 208	24 199	19 193	10 106	8 94	10 70	<u>4</u> 54	28	3 17	152 1,247	181 1,385
90	66	60	90	93	67	88	514	450	410	315	272	227	164	96	80	3,082	3,472
 4	_ 1	4	_	1	_	_	1 4	1 5	2 1	1 2	 5	1 4	_	_ 1	1	7 32	7 38
2	4	8	_		1	1	9	20	8	3	5	5	1	1	2	70	72
17	20	11	6	_	1	6	18	12	16	10	5	8	2	2	3	137	141
3 7	3	4 4	4 5	3 4	3 4	5 5	22 46	25 45	34 51	19 28	20 28	17 13	12 13	3 12	7 9	181 277	185 288
1	_ 1	2	2	_ 1	_	_	4 6	4	2	_ 1	1	2	_	_	_ 1	18 26	20
3	2		<u>'</u>	<u>'</u> 1	<u>_</u> 1		6	2	4	<u></u> 5	2				<u> </u>	26	27 28
2	2	2	1	1	4	3	16	8	18	10	6	4	2	2	_	81	90
12 36	15 30	11 35	4 32	8 23	5 19	6 32	34 112	21 92	15 72	12 44	13 32	9 34	9 27	3 11	2 13	179 644	199 827
	2 5	2	2	_	2		2 13	2 17		1	1 7			1 3	_	15 122	16
4		5 —	<u>1</u>	<u>4</u> 2	<u>4</u>	<u></u>	1	4	2	16 2		1	1	<u> </u>		19	127 19
			1		_		1	7	8	6		3	3	3	3	35	35
 4	_	3	 5		3	_ 3	9	2 18	1 15	1 14	 11	1 4	 10	 5	 16	5 129	6 161
61	57	40	18	21	33	30	206	212	168	93	63	41	14	9	3	1,069	1,159
174	143	133	40	57	51	34	393	379	352	208	138	108	59	24	8	2,301	2,513
	_	_	_	_	_	_	_	1	_	1	_	_	_	_	_	1 1	1 1
_	1	3	_	_	2	1	18	15	7	6	1	3	_	1	_	58	58
<u>5</u> 15	1 37	32	<u> </u>	3 56	 58	<u>1</u> 51	13 270	14 276	13 216	9 158	5 131	1 130	96	<u> </u>	41	67 1,663	68 1,675
54	54	80	136	137	125	143	735	583	459		313	297	282	190	170	4,121	4,136
98	117	97	8	9	6	3	13	14	23	8	19	20	7	7	_	449	623
226	241	254	<u>46</u>	29	18	16	45 —	30	69 —	55 —	42	75 2	43	<u>11</u>	9	1,209 2	1,424 2
	_	1	_	1	_	1	_	2	2	1	1		_	_	_	9	9
8 21	3 23	8 16	16 28	12 37	5	6	59	53	54	38 82	29 63	25 54	13 45	8	10	347	380
59	88	94	109	105	34 91	28 133	136 693	149 736	124 532	357	248	226	134	40 82	24 79	904 3,766	967 3,919
252	237	254	291	278	327		1,740			945	793	660	433	259	228	10,076	10,398
_	_	_	_	_	_	_	_	_	_	_	_	_	_		_	0 1	0
					_									<u> </u>		0	7
																0	<u>3</u> 12
																0	14
346 1,056 1,402	432 964 1,396	389 963 1,352	321 789 1,110	329 789 1,118	288 760 1,048	754	4,417	4,097	3,461			660 1,704 2,364		225 705 930	207 626 833	11,179 26,630 37,809	12,048 28,613 40,661

Ten-Year Arrest Data

Classification of Offeneses Sept 19 Audit 19 Juv. 17 Audit 17 Juv. 16 Aduit 16 Juv. 18 Audit 18 Juv. 19 Audit 19 19 Audi	-				III CSt D					
Non-negligent Manslaughter M				'18 Juv.	1	'17 Juv.		'16 Juv.		'15 Juv.
Manslaughter by Negligence		-			1					
Rape			12	3	9		11	1	19	2
Rape	Manslaughter by Negligence		4		,				_	
M	Pana		1				-	2		
Robbery	nape		65	a	_	16	1			a
Aggravated Assault F 665 3 64 9 67 4 63 2 9 68 4 63 3 64 9 67 4 63 2 4 63 3 64 9 67 4 63 2 4 63 3 64 9 67 4 63 3 64 6 9 67 4 63 3 64 6 9 67 4 63 3 64 6 9 67 4 63 3 64 6 9 67 4 63 3 64 6 9 67 4 63 2 6 63 3 64 77 14 114 115 15 6 121 6 6 121 17 465 121 6 12 1 114 115 15 6 121 6 12 1 117 4 114 115 15 6 121 6 12 1 117 4 114 115 15 6 121 6 12 1 117 4 114 115 15 6 121 6 12 1 117 4 114 115 15 6 121 6 12 1 117 4 114 114 15 15 6 121 6 12 1 117 4 114 115 15 6 121 6 12 1 117 4 114 114 15 15 6 121 6 12 1 117 4 114 114 15 15 6 121 6 12 1 117 4 114 114 15 15 6 121 6 12 1 117 4 114 115 15 6 121 6 12 1 117 4 114 114 15 15 6 121 6 12 1 117 4 114 115 15 6 121 6 12 1 117 4 114 114 115 114 115 115 114 114 115 114 115 114 114	Bobbery					10				
Aggravated Assault F 65 3 64 9 67 4 63 2 Burglary, Breaking and Entering F 66 8 63 14 77 14 114 15 Larceny-Theft (except Auto Theft) F 1,860 195 1,776 230 1,804 228 2,087 284 Motor Vehicle Theft F 1,800 195 1,776 230 1,804 228 2,087 284 Motor Vehicle Theft F 1,800 195 2,316 368 2,300 374 2,646 379 Motor Vehicle Theft F 42 10 46 6 34 13 36 8 379 Motor Vehicle Theft F 42 10 46 6 34 13 36 38 33 31 34 11 11 11 11 11 11 11 11 11 11 11 11 11	Tiobboty	•				12				7
Burglary, Breaking and Entering F 66 8 63 14 77 14 114 15 15 Burglary, Breaking and Entering F 66 8 63 14 77 14 65 121 595 130 Larceny-Theft (except Auto Theft) F 1,860 195 1,776 230 1,804 228 2,067 284 Motor Vehicle Theft F 42 10 46 6 34 13 36 8 39 Other Assaults F 1,247 138 1,205 161 1,129 147 1,190 162 M 30,82 390 3,149 22 123 44 156 39 Other Assaults F 1,247 138 1,205 161 1,129 147 1,190 162 M 3,082 390 3,149 343 3,147 300 3,237 312 Arson F 7 7 10 1 1 9 4 5 5 4 Forgery and Counterfeiting F 70 2 66 2 65 3 15 13 15 5 5 Forgery and Counterfeiting F 70 2 66 2 65 3 84 M 137 4 134 1 153 7 167 1 1 Fraud F 1811 4 203 4 216 2 228 1 Embezzlement F 181 4 203 4 216 2 228 1 Embezzlement F 181 2 19 1 34 1 16 1 Stolen Property: Buying, F 26 2 19 1 1 16 1 30 2 Receiving, Possessing M 81 9 62 9 64 10 74 3 Stolen Property: Buying, F 20 1 19 1 16 1 30 2 Receiving, Possessing, etc. F 15 1 7 7 10 38 158 32 147 24 Wapons: Carrying, Possessing, etc. F 15 1 7 7 13 1 6 6 M 230 1 12 7 7 13 1 5 2 Sex Offenses (except Rape and F 5 5 1 6 6 1 22 14 M 230 1 4 2 10 2 M 230 1 3 1 3 1 6 M 230 1 3 1 3 1 6 M 230 1 3 1 1 6 M 230 1 3 1 1 6 M 230 1 3 1 1 1 6 M 230 1 3 1 1 1 6 M 230 1 3 1 1 1 6 M 240 1 1 1 1 1 1 1 1 1 1 1 1 1 1 1 1 1 1 1	Aggravated Assault									
Larceny-Theft (except Auto Theft)	55	М	443	19	465	22	465	20	438	35
Larceny-Theft (except Auto Theft)	Burglary, Breaking and Entering	F	66	8	63	14	77	14	114	15
Motor Vehicle Theft										
Motor Vehicle Thefit	Larceny-Theft (except Auto Theft)						1			
M										
Other Assaults F 1,247 138 1,205 161 1,129 147 1,190 162 Arson F 7 10 1 9 4 5 4 Forgery and Counterfeiting F 70 2 66 30 23 51 13 15 5 Forgery and Counterfeiting F 70 2 66 30 23 51 13 15 5 Forgery and Counterfeiting F 70 2 66 2 65 3 84 Fraud F 181 4 203 4 216 2 228 1 Embezzlement F 181 2 19 1 34 1 24 1 Embezzlement F 18 2 19 1 34 1 24 1 Embezzlement F 18 2 19 1 31 1 18	Motor Vehicle Theft									
M 3,082 390 3,149 343 3,147 300 3,237 312	OII A II									
Arson	Other Assaults									
Forgery and Counterfeiting F 70 2 66 2 65 3 84	Aroon			390						
Forgery and Counterfeiting	AISOIT	•	=	6		- · ·	_	·-	_	
Fraud	Forgery and Counterfeiting									
Fraud F 181 4 203 4 216 2 228 1 Embezzlement F 18 2 19 1 34 1 24 1 Scolen Property: Buying, Receiving, Possessing F 26 2 19 1 31 1 18 3 Receiving, Possessing M 81 9 62 9 64 10 74 3 Vandalism F 179 20 170 38 158 32 147 24 Weapons: Carrying, Possessing, etc. F 15 1 7 13 16 1 Prostitution and Commercialized Vice F 15 1 7 13 16 1 Prostitution and Commercialized Vice F 19 55 36 1 20 16 1 2 14 202 10 10 1 1 2 8 4 3 2	rorgery and odditterrening									1
Embezziement	Fraud									
Embezzlement	11444	•								-
Stolen Property: Buying, F 26	Embezzlement									
Receiving, Possessing M		М	26			1	31	1		3
Vandalism F 179 20 170 38 158 32 147 24 Weapons: Carrying, Possessing, etc. F 15 1 7 13 16 16 1 Prostitution and Commercialized Vice F 19 55 36 1 20 10 Prostitution and Commercialized Vice F 19 55 36 1 20 10 Sex Offenses (except Rape and Prostitution) M 35 64 68 58 3 Drug Abuse Violations, Grand Total F 1,069 90 880 97 1,379 112 1,501 103 Gambling Total F 1,069 90 880 97 1,379 112 1,501 103 Gerbing Total F 1 1 3 1 4 4 Offenses Against Family and F F 58 39 49 22 2 Children M 67 1 61	Stolen Property: Buying,	F	26	2	19	1	16	1	30	2
Weapons: Carrying, Possessing, etc. F 15 1 7 13 16 1 Prostitution and Commercialized Vice F 15 1 7 13 16 1 Prostitution and Commercialized Vice F 19 55 36 1 20 Sex Offenses (except Rape and Prostitution) F 5 1 6 1 2 8 4 Prostitution) M 129 32 134 32 152 28 18 4 Prostitution) M 129 32 134 32 152 28 19 32 Drug Abuse Violations, Grand Total F 1,069 90 880 97 1,379 112 1,501 103 Gambling Total F 1 1 4 1 4 4 1 4 4 1 4 4 1 1 4 4 1 1 1 1 1 1		М	81	9	62	9	64	10	74	3
New apons: Carrying, Possessing, etc.	Vandalism	F	179		170	38				24
M				183		181		200		
Prostitution and Commercialized Vice F 19 55 36 1 20 Sex Offenses (except Rape and Prostitution) F 5 1 6 1 5 2 8 4 Prostitution) M 129 32 134 32 152 28 139 32 Drug Abuse Violations, Grand Total F 1,069 90 880 97 1,379 112 1,501 103 Gambling Total F 1 1 3 1 4 4 Offenses Against Family and Children F 58 39 49 22 2 Children M 67 1 61 5 57 43 1 Driving Under the Influence F 1,663 12 1,641 19 1,564 6 1,584 14 Driving Under the Influence F 449 174 491 125 456 178 537 240 Liquo	Weapons: Carrying, Possessing, etc.	-			-					·=·
Sex Offenses (except Rape and Prostitution) F 5 1 6 1 5 2 8 4 Prostitution) M 129 32 134 32 152 28 139 32 Drug Abuse Violations, Grand Total F 1,069 90 880 97 1,379 112 1,501 103 M 2,301 212 2,156 254 3,650 270 3,998 341 Gambling Total F 1 3 1 4 4 Offenses Against Family and Children F 58 39 49 22 2 Children M 67 1 61 5 57 43 1 Driving Under the Influence F 58 39 49 22 4132 22 Liquor Laws F 1,663 12 1,641 19 1,564 6 1,584 14 Liquor Laws F 449				5		6				10
Sex Offenses (except Rape and Prostitution) M 129 32 134 32 152 28 139 32 32 32 34 32 152 28 139 32 32 32 32 334 32 352 28 339 32 32 334 32 352 3650 270 3,998 341 34 34 34 34 34 34 3	Prostitution and Commercialized Vice							1		0
Prostitution) M 129 32 134 32 152 28 139 32 Drug Abuse Violations, Grand Total F 1,069 90 880 97 1,379 112 1,501 103 Gambling Total F 1 2,156 254 3,650 270 3,998 341 Offenses Against Family and Children F 58 39 49 22 4 Children M 67 1 61 5 57 43 1 Driving Under the Influence F 1,663 12 1,641 19 1,564 6 1,584 14 Liquor Laws F 4,49 174 491 125 456 178 537 240 Liquor Laws F 449 174 491 125 456 178 537 240 Drunkenness F 2 1 1,300 244 1,313 280 1,60	Carr Ofference (except Dans and									
Drug Abuse Violations, Grand Total F 1,069 90 880 97 1,379 112 1,501 103				-		-				
M	/									
Gambling Total	Drug Abuse Violations, Grand Total									
M 1 3 4 Offenses Against Family and Children F 58 39 49 22 Children M 67 1 61 5 57 43 1 Driving Under the Influence F 1,663 12 1,641 19 1,564 6 1,584 14 M 4,121 15 4,140 38 4,236 22 4,132 26 Liquor Laws F 449 174 491 125 456 178 537 240 Liquor Laws F 449 174 491 125 456 178 537 240 Liquor Laws F 449 174 491 125 456 178 537 240 Liquor Laws F 2 1 2 1 2 1 2 1 2 1 2 1 2 1 2 1 2 1	Gambling Total						,			• • • • • • • • • • • • • • • • • • • •
Children M 67 1 61 5 57 43 1 Driving Under the Influence F 1,663 12 1,641 19 1,564 6 1,584 14 M 4,121 15 4,140 38 4,236 22 4,132 26 Liquor Laws F 449 174 491 125 456 178 537 240 M 1,209 215 1,300 244 1,313 280 1,607 344 Drunkenness F 2 1			1		3				· ·	
Children M 67 1 61 5 57 43 1 Driving Under the Influence F 1,663 12 1,641 19 1,564 6 1,584 14 M 4,121 15 4,140 38 4,236 22 4,132 26 Liquor Laws F 449 174 491 125 456 178 537 240 M 1,209 215 1,300 244 1,313 280 1,607 344 Drunkenness F 2 1	Offenses Against Family and	F	58		39		49		22	
M		M	67	1	61	5	57			1
Liquor Laws F 449 174 491 125 456 178 537 240 M 1,209 215 1,300 244 1,313 280 1,607 344 Drunkenness F 2 1 3 1 2 1 3	Driving Under the Influence	F	1,663	12	1,641	19	1,564	6	1,584	14
N										
Drunkenness F 2 1 3 4 9 3 6 1 9 3 6 1 9 3 6 1 3 6 1 1 1 1 1 1 1 2 2 2 4 9 1 3 <th< td=""><td>Liquor Laws</td><td></td><td></td><td></td><td></td><td></td><td></td><td></td><td></td><td></td></th<>	Liquor Laws									
N 9 8 3 4 3 4 2				215	1,300	244		280		
Disorderly Conduct	Drunkenness				1					-
M 904 63 878 46 913 61 906 79 All Other Offenses (Except Traffic) F 3,766 153 3,746 142 3,661 159 3,601 137 M 10,076 322 9,796 369 10,662 409 10,395 480 Human Trafficking F M 1 1 1 1 1 3	Discurdants Conduct			00						
All Other Offenses (Except Traffic) F 3,766 153 3,746 142 3,661 159 3,601 137 Human Trafficking F M 1 1 1 1 1 1 1 3,661 159 3,601 137 480 10,395 480 480 480 1 <td>Disorderly Conduct</td> <td></td> <td></td> <td></td> <td></td> <td></td> <td></td> <td></td> <td></td> <td></td>	Disorderly Conduct									
M 10,076 322 9,796 369 10,662 409 10,395 480 Human Trafficking F M 1 1 1 1 1 1 3 1 1 1 3 3 1 <td>All Other Offenses (Eveent Troffie)</td> <td></td> <td></td> <td></td> <td></td> <td></td> <td></td> <td></td> <td></td> <td></td>	All Other Offenses (Eveent Troffie)									
Human Trafficking F M 1 1 Curfew and Loitering Law Violations F 7 3 M 3 12 7 11 Runaways F 12 13 35 38 M 14 24 24 38	All Other Orienses (Except Trailic)									
M 1 1 Curfew and Loitering Law Violations F 7 M 3 12 7 11 Runaways F 12 13 35 38 M 14 24 24 38	Human Trafficking		10,070	022	3,730	000	10,002	703	10,095	700
Curfew and Loitering Law Violations F 7 3 12 7 11 Runaways F 12 13 35 38 M 14 24 24 24 38	Taman namoning		1		1					
M 3 12 7 11 Runaways F 12 13 35 38 M 14 24 24 24 38	Curfew and Loitering Law Violations		<u> </u>	7	·					3
Runaways F 12 13 35 38 M 14 24 24 38						12		7		
M 14 24 24 38	Runaways									
	,									
	Total	F	11,179	869	10,815	900	11,092	988	11,609	1,070
M 26,630 1,983 26,522 2,155 29,135 2,234 30,040 2,477		M								
Grand Total 37,809 2,852 37,337 3,055 40,227 3,222 41,649 3,547	Grand Total		37,809	2,852	37,337	3,055	40,227	3,222	41,649	3,547

Ten-Year Arrest Data

'14 Adult	'14 Juv.	'13 Adult	'13 Juv.	'12 Adult		'11 Adult	'11 Juv.	'10 Adult	'10 Juv.	'09 Adult	'09 Juv.
13		1 17		4 18	1	1 17		1 18		3 17	1
	1	1		2		1		1			
1		2		1		1		1		1	
57	10	59	16	47	5	52	22	60	8	57	19
35	_	21	1	34	1	24	2	29	6	21	4.5
120 72	5 8	133 77	19 5	178 63	16 7	165 69	17 3	146 76	10 21	148 92	15 14
408	33	415	36	355	38	346	29	449	64	452	54
103 659	15 129	134 775	22 162	162 915	22 201	143 1,004	35 222	134 980	23 303	164 846	44 264
2,397	317	2,289	328	2,441	478	2,161	425	2,019	503	2,191	575
2,973	433	3,153	585	3,094	619	3,173	632	2,853	744	2,777	843
34 144	12 38	29 173	14 36	42 153	10 61	36 184	16 65	30 132	16 51	27 147	21 54
1,304	192	1,398	196	1,364	291	1,434	274	1,406	275	1,372	293
3,387	333	3,852	444	4,263	444	4,311	557	4,145	579	4,417	561
11 20	1 6	9 17	2 18	3 34	8 31	7 38	4 28	9 49	1 44	7 41	5 24
86	5	107	3	104	1	138	20	110	1	94	24
140	2	160	2	175	3	228	2	200	4	169	4
265 367	1 8	279 380	6 4	255 389	1 12	303 440	1 14	291 412	5 19	350 497	9 17
29	1	16		22	12	25	14	15	19	20	17
27	1	27		34	1	27	3	25	3	14	
31 103	3 11	35	1 18	41 147	1 9	41 130	6	35 157	3	31 127	6
163	47	133 171	44	162	<u>9</u> 53	186	21 50	210	16 56	205	28 78
736	222	798	242	886	348	903	320	839	351	898	383
17 238	1 14	25 262	2 15	26 347	3 28	27 337	7 34	19 336	8 50	27 337	5 42
42	14	202	13	17	20	16	34	4	1	18	42
8	1	23	1	37	2	10		7	2	10	1_
5 160	7 35	8 160	3 48	8 217	2 50	9 201	5 38	5 220	4 50	7 197	3 28
1,332	119	1,214	121	1,196	91	1,181	106	1,232	111	1,134	114
3,997	353	3,884	380	3,814	426	3,934	407	4,113	456	4,128	503
1		1 6		2	1	1		2		1 1	
39	2	25	1	26		29		27	3	25	
112	1	64	3	90	1	99	1	74	3	75	4
1,460 4,018	14 38	1,512 4,265	14 39	1,562 4,221	14 39	1,477 4,288	9 38	1,672 4,493	8 32	1,777 5,019	12 55
676	253	822	290	881	367	859	335	1,072	458	1,263	477
1,815	383	2,089	435	2,115	527	2,184	558	2,773	647	3,051	727
2 9	2 1	1 6	2	7 19	1 1	2 15	1 4	6 19	9 5	5 21	4 10
352	28	372	27	410	40	388	49	414	83	387	66
1,091	96	1,156	108	1,284	144	1,182	96	1,245	179	1,291	141
3,904 10,990	161 490	3,604 10,852	176 576	3,266 10,727	197 693	3,536 10,938	218 628	3,524 11,731	289 836	3,531 11,988	286 806
10,550	730	10,002	370	10,121	090	10,800	020	11,701	000	11,500	000
	6 16		10 40		7 61		5		13 46		28
	35		35		61 56		30 55		46		62 56
	35		41		76		82		50		45
12,361 31,596 43,957	1,232 2,694 3,926	12,178 32,861 45,039	1,303 3,268 4,571	12,099 33,562 45,661	1,652 3,837 5,489	12,094 34,207 46,301	1,607 3,848 5,455	12,341 35,479 47,820	1,940 4,552 6,492	12,753 36,725 49,478	2,097 4,691 6,788

Arrests — Drug and Liquor Violations

Due to the nature of the violations and a high interest and concern by public officials and the citizens of Maine generally, a special review is provided of drug- and alcohol-related arrests. The charts displayed reveal the number and age of people arrested during 2018.

The information provided here should be of interest to social agencies involved in the study of drug and alcohol problems in Maine. The information pinpoints the predominant drug and liquor arrests in Maine by age and identifies possible problem areas.

Facts revealed by the chart on drug violations:

- 82.8% of all juvenile drug arrests involved possession violations, while 17.2% were for sale or manufacturing of drugs.
- 67.2% of all adult drug arrests involved possession violations, while 32.8% were for sale or manufacturing of drugs.
- Of the 3,672 total drug arrests: 2,513 were male, 1,159 were female.
- Total drug arrests increased by 8.4% from the 3,387 arrests in 2017.

Facts revealed by the chart on liquor violations:

- 93.5% of all juvenile arrests involving liquor were for violations of liquor laws, while 6.5% were for driving under the influence of liquor.
- 77.7% of all adult arrests involving liquor were for driving under the influence of liquor, while 22.3% were for violations of liquor laws.
- Arrests for driving under the influence of liquor during 2018 decreased by 0.5% from the 2017 total. There were 5,838 OUI arrests in 2017 5,811 in 2018. Adult OUI arrests increased by 0.1% and juvenile OUI arrests decreased by 52.6% from the previous year.
- Of the 5,811 OUI arrests in 2018, 4,136 were male 1,675 were female.
- Adults accounted for 99.5% of all OUI arrests for 2018.
- Juvenile liquor arrests decreased 2.3%, from 426 in 2017 to 416 in 2018.

Drug and Liquor Arrests by Age — 2018 (includes those released without having been formally charged)

	D	RUG ARRES	TS	LIC	QUOR ARRI	ESTS	Total
Age	Sale or Manufacturing	Possession	Total	Operating Under Influence	Liquor Laws	Total	Drug & Liquor Arrests
Under 10	_	_	0	_	_	0	0
10–12	_	6	6	_	2	2	8
13–14	7	48	55	_	42	42	97
15	11	50	61	_	73	73	134
16	15	60	75	12	108	120	195
17	19	86	105	15	164	179	284
Total Juvenile A	rrests 52	250	302	27	389	416	718
Percent of Total	17.2%	82.8%	100.0%	6.5%	93.5%	100.0%	
18	22	213	235	69	324	393	628
19	21	179	200	91	358	449	649
20	37	136	173	112	351	463	636
21–29	332	551	883	1,756	193	1,949	2,832
30–39	407	704	1,111	1,534	136	1,670	2,781
40–49	189	313	502	965	124	1,089	1,591
50-59	82	140	222	805	145	950	1,172
60 and over	14	30	44	452	27	479	523
Total Adult Arre	ests 1,104	2,266	3,370	5,784	1,658	7,442	10,812
Percent of Total	32.8%	67.2%	100.0%	77.7%	22.3%	100.0%	
Grand Totals	1,156	2,516	3,672	5,811	2,047	7,858	11,530
Percent of Total	31.5%	68.5%	100.0%	74.0%	26.0%	100.0%	

			j	Drug Ar	rest A	nalysis 20	018				
Age	Opium, cocaine and derivatives	SALE/M Mari- juana	IANUFAC Synthetic narcotics	TURING Other dangerous non- narcotics	Sub- totals	Opium, cocaine and derivatives		OSSESSIO Synthetic narcotics	Other dangerous non-	Sub- totals	Grand Totals Drug Arrests
Under 10		_			0	_	_				0
10–12	_	_	_	_	0	_	6	_	_	6	6
13–14	_	4	_	3	7	_	44	1	3	48	55
15	_	7	1	3	11	_	48	1	1	50	61
16	_	12	2	1	15	2	49	4	5	60	75
17	2	17	_	_	19	3	79	_	4	86	105
Total < 18	3 2	40	3	7	52	5	226	6	13	250	302
18	5	8	1	8	22	9	188	4	12	213	235
19	5	8	2	6	21	11	145	7	16	179	200
20	12	8	_	17	37	12	101	8	15	136	173
21	9	2	2	6	19	11	4	7	17	39	58
22	14	3	2	18	37	9	4	3	25	41	78
23	8	2	4	12	26	20	7	10	21	58	84
24	12	1	4	14	31	4	3	8	18	33	64
25–29	77	7	24	111	219	147	17	61	155	380	599
30–34	63	2	19	126	210	114	19	58	190	381	591
35–39	52	5	18	122	197	104	10	75	134	323	520
40–44	34	1	9	58	102	67	6	37	89	199	301
45–49	29		8	50	87	43	5	22	44	114	201
50-54	20	2	5	30	57	30	3	21	38	92	149
55–59	9	2	2	12	25	17	1	12	18	48	73
60–64	2	1	_	5	8	4	2	5	14	25	33
Over 65	1	_	3	2	6	1	_	1	3	5	11
<u>Total > 18</u>	352	52	103	597	1,104	603	515	339	809	2,266	3,370
Grand Total	354	92	106	604	1,156	608	741	345	822	2,516	3,672

POLICE EMPLOYMENT DATA

The Uniform Crime Reporting System in Maine incorporates a collection of important data relating to police within the state. Information such as ratio of police to population, assaults on officers, and related analysis are covered in this section.

As of October 31, 2018, the following information was gathered from 132 reporting agencies.

Sworn Personnel

- There were 1,634 full-time municipal law enforcement officers, representing 1.93 officers per 1,000 population for urban population areas.
- There were 381 full-time sworn law enforcement officers employed by Maine's 16 Sheriff's Departments. There were 315 sworn officers employed by the Maine State Police. The ratio of officers per 1,000 population in rural areas is 1.41.
- Statewide, there were 2,346 full-time sworn law enforcement officers. The total complement of officers represents a rate of 1.75 officers per 1,000 population.
- Nationally, in 2017, the average rate per 1,000 was 2.2. The average 2017 rate for the New England states was 2.3.

Civilian Personnel

- The number of full-time civilian support personnel employed by the municipal departments in Maine was 373.
- There were 52 civilians employed full-time by the county Sheriff's Departments. The Maine State Police employed 126 full-time civilians.
- The total number of full-time civilian support personnel employed statewide was 575.

Caution should be exercised in using rates for comparative purposes, since a wide variety of factors dictate the number of employees necessary to various law enforcement agencies. The term "full-time sworn" officers does not mean that these personnel are performing regular police enforcement duties in investigations, patrol and deterrent practices. The need for regulatory duties, correction duties, administrative duties and assigned special duties affects the number of personnel available for regular law enforcement duties. Comparing agencies should not be done without considering the "in-house" duties and responsibilities of the agencies involved.

Figures for Sheriff's Department personnel for the year 2018 do not include persons serving as correctional or court personnel in all Sheriff's Departments.

	Pa	lice En	nployn	ent Data	2018				
	Sı	worn Law	Enforcer	nent	Civ	ilian			
		Off	icers	Officers/	Pers	onnel	To	otal	
Agency	Population	М	F	/1000	M	F	M	F	Total
Androscoggin SO	28,523	20	_	8.0	_	2	20	2	22
Auburn PD	23,031	48	2	2.4	1	5	49	7	56
Lewiston PD	36,170	74	7	2.6	5	8	79	15	94
Livermore Falls PD	3,120	6	_	1.9	_	_	6	_	6
Lisbon PD	8,869	12	2	2.1	2	3	14	5	19
Mechanic Falls PD	2,973	5	_	1.7	_	_	5	_	5
Sabattus PD	5,057	7	1	1.8	_	1	7	2	9
Total Androscoggin	107,743	172	12	2.0	8	19	180	31	211
Aroostook SO	26,907	19	2	1.0	3	4	22	6	28
Caribou PD	7,617	15	_	2.1	_	1	15	1	16
Fort Fairfield PD	3,279	4	_	1.2	_	_	4	_	4
Fort Kent PD	3,895	5	_	2.3	1	3	6	3	9
Houlton PD	5,770	9	3	3.1	4	2	13	5	18
Madawaska PD	3,750	7	_	2.1	_	1	7	1	8
Presque Isle PD	8,997	12	4	2.4	3	3	15	7	22
Van Buren PD	2,002	3	_	1.5	_	_	3	_	3
Ashland PD	1,214	2	1	2.5	_	_	2	1	3
Limestone PD	2,174	3	_	1.4	_	_	3	_	3
Washburn PD	1,550	1	_	0.6	_	_	1	_	1
Total Aroostook	67,155	80	10	1.7	11	14	91	24	115
Cumberland SO	53,948	58	4	1.4	6	6	64	10	74
Brunswick PD	20,672	30	3	2.2	5	8	35	11	46
Cape Elizabeth PD	9,358	14	_	1.6	1	_	15	_	15
Falmouth PD	12,307	19	_	2.3	4	5	23	5	28
Gorham PD	17,609	22	2	1.5	_	2	22	4	26
Portland PD	66,997	137	17	3.2	16	44	153	61	214
South Portland PD	25,557	45	6	2.2	2	4	47	10	57
Scarborough PD	20,072	34	6	2.9	9	10	43	16	59
Westbrook PD	18,915	33	6	2.3	_	5	33	11	44

	S	worn Law	Enforcen	nent	Civ	ilian			
		Off	icers	Officers/	Pers	onnel		otal	
Agency	Population	М	F	/1000	М	F	М	F	Total
Bridgton PD	5,391	8	1	1.9	_	1	8	2	10
Cumberland PD	8,274	11	_	1.5	_	1	11	1	12
Freeport PD	8,542	13	1	1.9	_	2	13	3	16
Yarmouth PD	8,510	12	1	1.6	_	1	12	2	14
Windham PD Univ. Maine - Gorham	18,230	26 10	1 1	1.6		3 4	26 12	4 5	30 17
Total Cumberland	294,382	472	49	2.2	45	96	517	14 5	662
Franklin SO	11,824	19		1.7		1	19	1	20
Farmington PD	7,617	11	1	1.7	_	1	11	2	13
Jay PD	4,606	6		1.5		i	6	1	7
Wilton PD	3,939	5	1	1.5	_		5	1	6
Rangeley PD	1,150	3	_	2.6	_	_	3	_	3
Univ. Maine - Farmington	, —	4	_		_	1	4	1	5
Carrabassett Valley PD	777	1	_	1.3		_	1	_	1
Total Franklin	29,913	49	2	1.8		4	49	6	55
Hancock SO	32,142	19	_	0.7	_	2	19	2	21
Bar Harbor PD	5,464	18	_	4.9	5	4	23	4	27
Ellsworth PD	8,008	15	2	2.5	_	3	15	5	20
Bucksport PD	4,914	8	_	2.4	1	3	9	3	12
Southwest Harbor PD	1,779	5	_	5.1	2	2	7	2	9
Gouldsboro PD	1,745	2	_	1.1	_	_	2	_	2
Winter Harbor PD	514	_	_		_	_		_	_
Total Hancock	54,566	67	2	1.7	8	14	75	16	91
Kennebec SO	51,314	22	1	0.5 3.2	1 8	2 6	23	3 10	26
Augusta PD Gardiner PD	18,523 5,673	41 9	4 3	2.3	0	1	49 9	4	59 13
Hallowell PD	2,363	5	3	2.3 2.1	_	ı	5	4	5
Waterville PD	16,729	29	2	2.5	1	9	30	11	41
Oakland PD	6,253	9	1	1.8		1	9	2	11
Monmouth PD	4,103	3		0.7	_		3	_	3
Winslow PD	7,589	10	1	1.6	_	1	10	2	12
Winthrop PD	6,007	8	1	1.7	_	1	8	2	10
Capitol Police	, —	13	_		3	5	16	5	21
Clinton PD	3,342	4	_	1.2	_	_	4	_	4
Total Kennebec	121,896	153	13	1.7	13	26	166	39	205
Knox SO	21,652	17	2	0.9	_	1	17	3	20
Camden PD	4,856	10	1	2.7	2	_	12	1	13
Rockland PD	7,171	15	1	2.5	1	1	16	2	18
Thomaston PD	2,772	4	_	1.4		_	4	_	4
Rockport PD	3,384	6	_	2.1	1	_	7	_	7
Total Knox	39,835	52	4	1.6	4	2	56	6	62
Lincoln SO	21,188	23	_	1.2	_	2	23	2	25
Boothbay Harbor PD Damariscotta PD	2,193 2,134	6 4	_	3.2 2.3	_	1 1	6 4	1	7 5
Waldoboro PD	2,134 5,015	5	_	2.3 1.2	_	1	5	1	6
Wiscasset PD	3,678	4		1.4		i	4	1	5
Total Lincoln	34,208	42	_	1.4	_	6	42	6	48
Oxford SO	29,087	21	3	0.9	1	2	22	5	27
Rumford PD	5,712	12	1	2.3	_	_	12	1	13
Dixfield PD	2,465	3	1	1.6		_	3	1	4
Mexico PD	2,600	5	_	1.9	_	_	5	_	5
Norway PD	4,948	9	_	2.0	_	1	9	1	10
Paris PD	5,145	6	1	1.6	_	1	6	2	8
Fryeburg PD	3,437	3	2	1.5	_	_	3	2	5
Oxford PD	4,049	8	_	2.2	_	1	8	1	9
Total Oxford	57,443	67	8	1.4	1	5	68	13	81
Penobscot SO	60,916	30	2	0.6	_	5	30	7	37
Bangor PD	31,746	65	8	2.9	7	11	72	19	91
Brewer PD	8,984	17	2	2.2	_	1	17	3	20
Dexter PD	3,707	6	_	1.6	_	_	6	_	6
Lincoln PD	4,891 7,450	7		1.6	_	1 1	7 14	1 3	8 17
Old Town PD Orono PD	7,450 11,451	14 12	2	2.3 1.3	_	1	14 12	3	17 15
Hampden PD	7,336	11	_	1.6	_	1	11	1	12
. Idinpuon i D	7,000			1.0	_	<u>'</u>	1.1	'	14

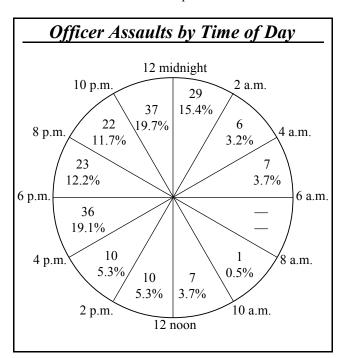
		Sworn Lav	v Eorcem	ent Officers/		vilian sonnel		Total	
Agency	Population	M	F	/1000	M	F	М	F	Total
Millinocket PD	4,264	5	1	1.4		<u> </u>	5	1	6
East Millinocket PD	2,929	3	_	1.0		_	3	_	3
Newport PD	3,273	6	_	1.8		_	6	_	6
Veazie PD	1,819	4	1	2.7		_	4	1	5
Univ. Maine - Orono	-,010	15	1		7	2	22	3	25
Holden PD	3,061	4	<u>.</u>	1.3	_	_	4	_	4
Total Penobscot	151,827	199	19	1.7	14	23	213	42	255
Piscataquis SO	8,807	8		1.0		1	8	1	9
Dover-Foxcroft PD	4,023	4	1	1.2		<u>.</u>	4	i	5
Milo PD	2,262	2		0.9		_	2		2
Greenville PD	1,588	2	_	1.3	_		2	_	2
Total Piscataquis	16,680	16	1	1.1	_	1	16	2	18
Sagadahoc SO	12,705	19	<u> </u>	1.7		2	19	2	21
Bath PD	8,293	17	1	2.8	1	4	18	5	23
		17	2		1	4	15		
Topsham PD	8,780		2	1.9	1	_	4	2	17
Richmond PD	3,423	4	_	1.2	_	_	=	_	4
Phippsburg PD	2,246	1	_	0.4	_	_	1	_	1
Total Sagadahoc	35,447	55	3	1.9	2	6	57	9	66
Somerset SO	31,688	23	1	0.9	_	4	23	5	28
Fairfield PD	6,539	9	1	1.7	_	1	9	2	11
Skowhegan PD	8,223	12	3	1.9	_	1	12	4	16
Pittsfield PD	3,999	6	_	1.5	_	_	6		6
Total Somerset	50,449	50	5	1.2	_	6	50	11	61
Waldo SO	30,015	21	2	8.0		2	21	4	25
Belfast PD	6,765	16		2.5		1	16	1	17
Searsport PD	2,668	4		1.5	_	_	4	_	4
Islesboro PD	568	1	_	1.8	_	_	1	_	1
Total Waldo	40,016	42	2	1.2		3	42	5	47
Washington SO	22,403	12	1	0.7	1	1	13	2	15
Calais PD	2,970	8	_	2.7		_	8	_	8
Eastport PD	1,258	3	1	3.2	_	_	3	1	4
Machias PD	2,086	3		1.4	_	_	3	_	3
Baileyville PD	1,446	5		3.5		_	5	_	5
Milbridge PD	1,286	2	_	1.6		_	2	_	2
Total Washington	31,449	33	2	1.2	1	1	34	3	37
York SO	50,058	31	1	0.7		3	31	4	35
Biddeford PD	21,519	49	5	3.6	10	13	59	18	77
Kittery PD	9,755	17	1	2.6	1	6	18	7	25
Old Orchard Beach PD	8,890	18	2	2.6		3	18	5	23
Saco PD	19,628	26	6	2.3	7	6	33	12	45
Sanford PD	21,062	35	3	2.0		4	35	7	42
Berwick PD	7,738	12	_	1.7		1	12	1	13
Eliot PD	6,651	7	_	1.2		1	7	1	8
Kennebunk PD	11,463	20	2	2.2	1	2	21	4	25
Kennebunkport PD	3,632	13	1	5.2	2	3	15	4	19
North Berwick PD	4,707	8		1.9	_	1	8	1	9
Ogunquit PD	925	10	1	13.0		1	10	2	12
South Berwick PD	7,500	9	_	1.3	_	i	9	1	10
Wells PD	10,412	20	2	2.9	3	5	23	7	30
York PD	13,170	25	2	2.9	6	5	31	7	38
Buxton PD	8,285	7	1	1.8	3	4	10	5	15
Total York	205,395	307	27	2.1	33	59	340	86	426
All Other Dept. of Pub. Sfty.		15	1	<u> </u>	14	10	29	11	40
Maine State Police	·	291	24	_	54	72	345	96	441
Totals	1,338,404	2,162	184	2.2	208	367	2,370	551	2,921
· Ciaio	.,555,757	۷, ۱۰۰	.07	۷.۲	200	551	2,570	551	١,٥٤١

ASSAULTS ON LAW ENFORCEMENT OFFICERS

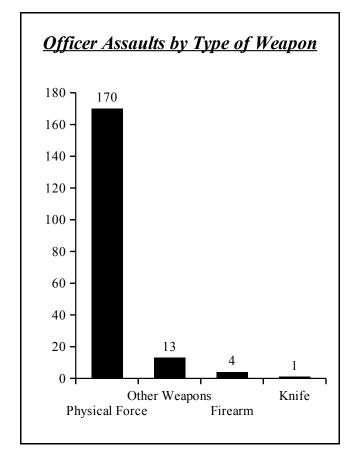
The following information is based on a detailed monthly collection of data in the Uniform Crime Reporting system regarding the problem of assaults on municipal, county and state law enforcement officers.

During 2018:

- There were 188 assaults on law enforcement officers, an increase from the 2017 figure of 170.
- The ratio of assaults per 100 officers during 2018 was 8.0, compared to 7.4 assaults per 100 officers during 2017.
- The greatest number of officer assaults occurred while the officer was responding to disturbance calls 74, or 39.4% of the total.
- Personal weapons (hands, fists, feet, etc.) were used in 90.4% or 170 of the assaults.
- Of the 188 assaults, 23.4% (44) resulted in personal injury to the officer, while 76.6% (144) produced no injury.
- 43.1% of assaults were aimed at officers who were alone (81), 56.9% were directed at assisted officers (107).
- The most common time period of assaults was 8 p.m. to 2 a.m. (46.8%), with 15.4% occurring from 12 a.m. to 2 a.m.
- Law enforcement cleared 92.6% (174) of all assaults on officers.
- Of the 188 reported assaults on officers, 11 were on sheriff's deputies, 16 were on state police officers, and 161 were on municipal officers.

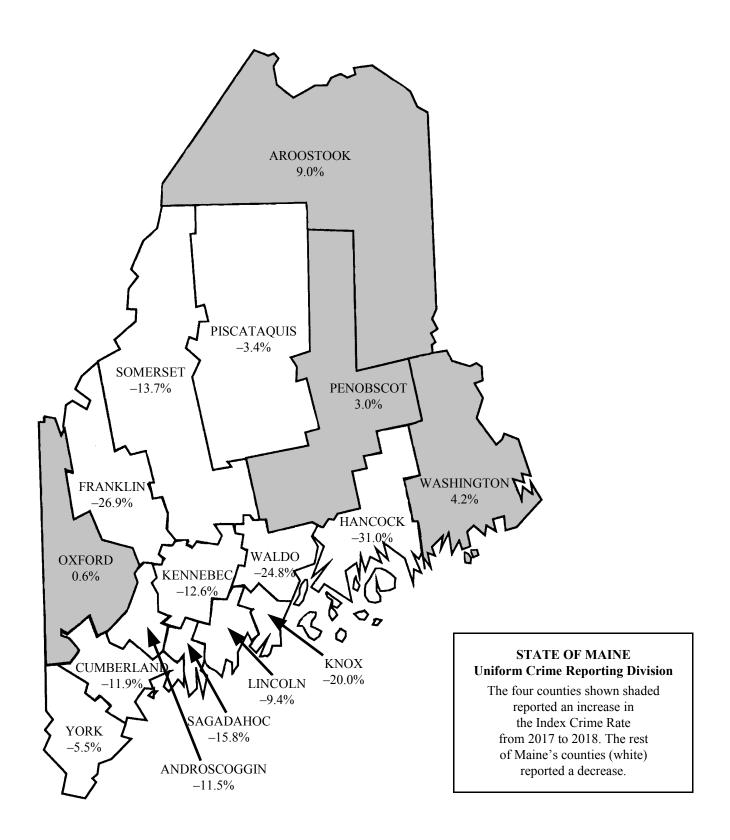


Assau	lts on	Offi	cers by C	<i>County</i>
	Assa	ults or	Officers 2	2018 Rate Per
County	2017	2018	% Change	100 Officers
Androscoggin	8	16	100.0%	8.7
Aroostook	10	6	-40.0%	6.7
Cumberland	49	67	36.7%	12.9
Franklin	2	8	300.0%	15.7
Hancock		2	100.0%	2.9
Kennebec	30	20	-33.3%	12.0
Knox		2	100.0%	3.6
Lincoln	3	4	33.3%	9.5
Oxford	1		-100.0%	_
Penobscot	12	11	-8.3%	5.0
Piscataquis				
Sagadahoc	9	1	-88.9%	1.7
Somerset	4	11	175.0%	20.0
Waldo				_
Washington	1		-100.0%	_
York	33	24	-27.3%	7.2
Fire Marshal	_		_	
MDEA				
State Police	8	16	100.0%	5.1
Totals	170	188	10.6%	8.0



	Of	ficer	Assaı	ults by	y Circ	cumst	ances	s — 2	2018				
		1	Type of	Weapo	n		7	Гуре of	Assign	ment			
							One-C	Officer	Detec	tive or			
			men	sm	·		Vel	icle	Spec. A	Assign.	Ot	her .	
	Total Assaults	Firearm	Knife or Other Cutting Instrument	Other Dangerous Weapon	Hands, Fists, Feet, etc.	Two-Officer Vehicle	Alone	Assisted	Alone	Assisted	Alone	Assisted	Police Assault Cleared
Type of Activity	(A)	(B)	(C)	(D)	(E)	(F)	(G)	(H)	(I)	(J)	(K)	(L)	(M)
Responding to disturbance calls, domestic	74			5	69	7	24	36			6	1	73
1b. Responding to disturbance calls, all other	_	_	_	_	_	_	_	_	_	_	_	_	_
2. Burglaries in progress or pursuing burglary suspects	9		_	2	7	1	3	5	_	_	_		9
3. Robberies in progress or pursuing robbery suspects	2		_		2	_	1	1					2
4. Attempting other arrests	25			3	22	4	12	9	_				20
5. Civil disorder (riot, mass disobedience)	1	_			1	_	_	_	_			1	1
6. Handling, transport- ing, custody of prisoners	17		_	1	16	1	7	8	_			1	17
7. Investigating suspicious persons or circumstances	14		_		14	1	7	4	_	1	_	1	14
8. Ambush — no warning	5	3			2		1			2		2	2
9. Mentally deranged	5		_	_	5		1	2				2	5
10. Traffic pursuits			1								1		
and stops	14 22	<u> </u>	1		13	1	12	1 1 1			1	<u> </u>	13
11. All other 12. Totals (1–11)	188	1 4	1	13	19 170	1 15	71	14 80		3	3 10	1 9	18 174
13. Number with	100	4	1	13	1/0	13	/1	OU		<u> </u>	10	<u> </u>	1/4
personal injury	44		_	1	43								
14. Number without personal injury	144	4	1	12	127								
15. Time of assaults	177	7	1	14	14/]						
A.M. P.M.	29 10	6 10	7 36	<u></u>	1 22	7 37							
1 .1V1.		:00 2:	•			00 10	:00						

COUNTY CRIME ANALYSIS



90 —

Androscoggin Co	unty						Janu	ary-	Dec	ember	2018
Contributing Agency	Estimated Population	Crime Rate X	Rape	Robbery	Aggravated Assault	Burglary	Larceny	M/V Theft	Arson	Total Index Crimes	Clearance Rate
Androscoggin SO	28,523	4.24 —	2	1	4	32	72	9	1	121	62.0
Auburn	23,031	35.73 —	13	6	29	55	704	11	5	823	61.1
Lewiston	36,170	19.02 2	15	22	45	89	488	23	4	688	25.6
Livermore Falls	3,120	16.67 —	1		4	7	36	4		52	32.7
Lisbon	8,869	9.13 —	7		3	9	59	3		81	37.0
Mechanic Falls	2,973	15.14 —	2		4	5	32	1	1	45	28.9
Sabattus	5,057	3.76 —	1			3	12	3		19	15.8
Androscoggin County To	otals 107,743	16.98 2	41	29	89	200	1,403	54	11	1,829	44.7
Total Urban Areas	79,220	21.56 2	39	28	85	168	1,331	45	10	1,708	43.4
Total Rural Areas	28,523	4.24 —	2	1	4	32	72	9	1	121	62.0

Aroostook County							Janu	ary-	Dec	ember	2018
Contributing Agency	Estimated Population	Crime Lapura Rate W	Rape	Robbery	Aggravated Assault	Burglary	Larceny	M/V Theft	Arson	Total Index Crimes	Clearance Rate
Aroostook SO	26,907	2.34 —	_	_	3	15	39	5	1	63	34.9
Caribou	7,617	11.55 —	—	1	4	13	57	13		88	51.1
Fort Fairfield	3,279	7.01 —	—	1	2	8	8	4		23	52.2
Fort Kent	3,895	7.19 1				2	23	2		28	67.9
Houlton	5,770	24.96 —	3		16	8	111	6		144	59.0
Madawaska	3,750	6.13 —				5	17	1		23	60.9
Presque Isle	8,997	31.68 —	4	1	17	46	210	6	1	285	48.4
Van Buren	2,002	10.49 —	_			3	16	2		21	66.7
Ashland	1,214	25.54 —			1	8	16	6		31	41.9
Limestone	2,174	17.94 —			1	17	19	2		39	28.2
Washburn	1,550	2.58 —			1	2		1		4	50.0
Aroostook County Totals	67,155	11.15 1	7	3	45	127	516	48	2	749	50.1
Total Urban Areas	40,248	17.04 1	7	3	42	112	477	43	1	686	51.5
Total Rural Areas	26,907	2.34 —		_	3	15	39	5	1	63	34.9

Cumberland Coun	nty						Janu	ary-	Dec	ember	2018
Contributing Agency	Estimated Population	Crime In Rate	Rape	Robbery	Aggravated Assault	Burglary	Larceny	M/V Theft	Arson	Total Index Crimes	Clearance Rate
Cumberland SO	53,948	8.08 —	3	3	17	110	283	19	1	436	36.0
Brunswick	20,672	18.91 —	13	5	10	34	317	10	2	391	52.9
Cape Elizabeth	9,358	4.70 —	1			8	35			44	13.6
Falmouth	12,307	7.64 —	2	3	2	8	76	3		94	51.1
Gorham	17,609	5.62 —		2	2	20	72	1	2	99	38.4
Portland	66,997	27.30 2	49	49	92	169	1,370	87	11	1,829	21.5
South Portland	25,557	19.25 —	9	4	23	54	388	13	1	492	35.4
Scarborough	20,072	13.20 —	3		4	15	232	8	3	265	34.0
Westbrook	18,915	20.72 —	8	11	14	52	293	13	1	392	39.5
Bridgton	5,391	11.50 —	3		3	9	45	2		62	77.4
Cumberland	8,274	2.30 —		1	1	5	12			19	31.6
Freeport	8,542	13.35 —	2		2	5	104	1		114	52.6
Yarmouth	8,510	4.11 —	3			7	24	1		35	31.4
Windham	18,230	12.56 —		2	7	36	178	6		229	42.8
University of Southern M	aine	<u> </u>	1			1	7			9	
Cumberland County To	tals 294,382	15.32 2	97	80	177	533	3,436	164	21	4,510	33.1
Total Urban Areas	240,434	16.94 2	94	77	160	423	3,153	145	20	4,074	32.8
Total Rural Areas	53,948	8.08 —	3	3	17	110	283	19	1	436	36.0

Franklin County							Janu	ary–.	Dec	ember	2018
Contributing Agency	Estimated Population	Crime Rate	Rape	Robbery	Aggravated Assault	Burglary	Larceny	M/V Theft	Arson	Total Index Crimes	Clearance Rate
Franklin SO	11,824	4.06 —	6	_	4	15	20	3		48	22.9
Farmington	7,617	12.21 —	2		3	12	71	4	1	93	38.7
Jay	4,606	13.68 —	2		7	10	38	6		63	36.5
Wilton	3,939	7.87 —	3		5	7	15	1		31	45.2
Rangeley	1,150	9.57 —	1			1	9			11	54.5
University of ME Farming	ton —		2				15	1		18	16.7
Carrabassett Valley	777	15.44 —	_				12			12	
Franklin County Totals	29,913	9.23 —	16		19	45	180	15	1	276	33.7
Total Urban Areas	18,089	12.60 —	10		15	30	160	12	1	228	36.0
Total Rural Areas	11,824	4.06 —	6	_	4	15	20	3	_	48	22.9

Hancock County							Janu	ary-	Dec	ember	2018
Contributing Agency	Estimated Population	Crime Rate X	Rape	Robbery	Aggravated Assault	Burglary	Larceny	M/V Theft	Arson	Total Index Crimes	Clearance Rate
Hancock SO	32,142	2.64 —	1		4	18	55	6	1	85	96.5
Bar Harbor	5,464	10.80 1	1		2	2	52	1		59	20.3
Ellsworth	8,008	23.35 —	4	1	1	9	173	-1		187	67.4
Bucksport	4,914	7.73 —			1	5	32			38	15.8
Southwest Harbor	1,779	14.05 —				4	21			25	16.0
Gouldsboro	1,745	2.29 —				1	3			4	50.0
Winter Harbor	514	7.78 —				1	2	1		4	75.0
Hancock County Totals	54,566	7.37 1	6	1	8	40	338	7	1	402	58.5
Total Urban Areas	22,424	14.14 1	5	1	4	22	283	1		317	48.3
Total Rural Areas	32,142	2.64 —	1	_	4	18	55	6	1	85	96.5

Kennebec County							Janu	ary-	Dec	ember	2018
Contributing Agency	Estimated Population	Crime Rate X	Rape	Robbery	Aggravated Assault	Burglary	Larceny	M/V Theft	Arson	Total Index Crimes	Clearance Rate
Kennebec SO	51,314	2.79 —	6	_	7	35	92	3		143	40.6
Augusta	18,523	37.04 —	21	10	30	64	536	25		686	53.4
Gardiner	5,673	8.99 —	—	1		5	43	2		51	17.6
Hallowell	2,363	6.77 —	1		1	1	13			16	18.8
Waterville	16,729	34.01 —	13	5	12	50	470	17	2	569	42.4
Oakland	6,253	9.44 —	1		1	7	45	3	2	59	30.5
Monmouth	4,103	3.66 —	2			2	11			15	26.7
Winslow	7,589	12.39 —	3	2	2	10	71	5	1	94	27.7
Winthrop	6,007	12.32 —	_		1	26	45	2		74	39.2
Capitol Police	_		_		1		6	2		9	55.6
Clinton	3,342	9.28 —	2	_	1	2	25	1	_	31	12.9
Kennebec County Totals	121,896	14.33 —	49	18	56	202	1,357	60	5	1,747	43.7
Total Urban Areas	70,582	22.73 —	43	18	49	167	1,265	57	5	1,604	44.0
Total Rural Areas	51,314	2.79 —	6		7	35	92	3	_	143	40.6

Knox County							Janu	ary-	Dec	ember	2018
Contributing Agency	Estimated Population	Crime Mate Kate	Rape	Robbery	Aggravated Assault	Burglary	Larceny	M/V Theft	Arson	Total Index Crimes	Clearance Rate
Knox SO	21,652	7.53 —		2	3	27	126	5		163	20.2
Camden	4,856	2.88 —					13	1		14	35.7
Rockland	7,171	21.06 —	2		2	7	135	5		151	43.0
Thomaston	2,772	15.87 —	-1			3	40	2		44	34.1
Rockport	3,384	4.43 —					15			15	20.0
Knox County Totals	39,835	9.72 —	1	2	5	37	329	13		387	31.3
Total Urban Areas	18,183	12.32 —	1	_	2	10	203	8	_	224	39.3
Total Rural Areas	21,652	7.53 —		2	3	27	126	5		163	20.2

COUNTY CRIME ANALYSIS —

Lincoln County							Janu	ary–.	Dec	ember	2018
Contributing Agency	Estimated Population	Crime Tage	Rape	Robbery	Aggravated Assault	Burglary	Larceny	M/V Theft	Arson	Total Index Crimes	Clearance Rate
Lincoln SO	21,188	9.34 —	15	4	12	24	128	15		198	22.2
Boothbay Harbor	2,193	10.49 —	1	_	1	2	16	3		23	52.2
Damariscotta	2,134	20.62 —		_		1	41	2		44	72.7
Waldoboro	5,015	9.77 —		1	4	14	27	3		49	36.7
Wiscasset	3,678	7.07 —		_		2	24			26	61.5
Lincoln County Totals	34,208	9.94 —	16	5	17	43	236	23		340	35.9
Total Urban Areas	13,020	10.91 —	1	1	5	19	108	8		142	54.9
Total Rural Areas	21,188	9.34 —	15	4	12	24	128	15		198	22.2

Oxford County							Janu	ary-	Dec	ember	2018
Contributing Agency	Estimated Population	Crime Rate X	Rape	Robbery	Aggravated Assault	Burglary	Larceny	M/V Theft	Arson	Total Index Crimes	Clearance Rate
Oxford SO	29,087	10.38 —	7	1	8	84	189	13	_	302	53.6
Rumford	5,712	34.31 —	6	2	5	17	160	6	_	196	32.1
Dixfield	2,465	16.63 —				20	21			41	24.4
Mexico	2,600	63.85 —	9		4	26	125	2		166	23.5
Norway	4,948	12.53 —	2		3	13	43		1	62	64.5
Paris	5,145	16.91 —	1	1	1	11	73			87	50.6
Fryeburg	3,437	15.71 —	2	1	4	10	34	3		54	22.2
Oxford	4,049	33.84 —	2			19	113	3		137	44.5
Oxford County Totals	57,443	18.19 —	29	5	25	200	758	27	1	1,045	41.2
Total Urban Areas	28,356	26.20 —	22	4	17	116	569	14	1	743	36.2
Total Rural Areas	29,087	10.38 —	7	1	8	84	189	13	_	302	53.6

Penobscot County							Janu	ary-	Dec	ember	2018
Contributing Agency	Estimated Population	Crime Rate X	Rape	Robbery	Aggravated Assault	Burglary	Larceny	M/V Theft	Arson	Total Index Crimes	Clearance Rate
Penobscot SO	60,916	4.20 —	_	4	4	54	182	12	_	256	23.8
Bangor	31,746	42.78 4	4	15	33	89	1,151	60	2	1,358	48.7
Brewer	8,984	30.94 —	3	7	2	7	253	6		278	71.2
Dexter	3,707	11.33 —	1	_	1	10	26	4		42	40.5
Lincoln	4,891	19.22 —			1	29	63	1		94	36.2
Old Town	7,450	17.99 —	2	1	2	17	111	1		134	49.3
Orono	11,451	8.73 —	4	1	5	11	75	4		100	22.0
Hampden	7,336	6.41 1		_	1	7	35	3		47	25.5
Millinocket	4,264	12.20 —	1	_	1	17	32	1		52	13.5
East Millinocket	2,929	7.85 —		_	1	5	16	1		23	39.1
Newport	3,273	20.16 —	2	1	3	18	40	2		66	63.6
Veazie	1,819	7.15 —			1	3	9			13	30.8
University of ME Orono			3		1	1	94	_		99	9.1
Holden	3,061	9.15 —			2	7	19	_	_	28	42.9
Penobscot County Totals	151,827	17.06 5	20	29	58	275	2,106	95	2	2,590	44.6
Total Urban Areas	90,911	25.67 5	20	25	54	221	1,924	83	2	2,334	46.8
Total Rural Areas	60,916	4.20 —		4	4	54	182	12		256	23.8

Piscataquis County	v						Janu	ary–.	Dec	ember	2018
Contributing Agency	Estimated Population	Crime Language Rate	Rape	Robbery	Aggravated Assault	Burglary	Larceny	M/V Theft	Arson	Total Index Crimes	Clearance Rate
Piscataquis SO	8,807	6.70 —	_	1	6	20	29	3		59	66.1
Dover-Foxcroft	4,023	15.66 —	_		3	9	49	2		63	39.7
Milo	2,262	9.73 —	1			4	15	2	_	22	22.7
Greenville	1,588	16.37 —	_		2	3	20	1	_	26	19.2
Piscataquis County Total	s 16,680	10.19 —	1	1	11	36	113	8	_	170	43.5
Total Urban Areas	7,873	14.10 —	1	_	5	16	84	5	_	111	31.5
Total Rural Areas	8,807	6.70 —		1	6	20	29	3	_	59	66.1

Sagadahoc County	,						Janu	ary-	Dec	ember	2018
Contributing Agency	Estimated Population	Crime Rate W	Rape	Robbery	Aggravated Assault	Burglary	Larceny	M/V Theft	Arson	Total Index Crimes	Clearance Rate
Sagadahoc SO	12,705	9.13 —	1	_	3	26	83	3	_	116	20.7
Bath	8,293	19.17 —	3		2	17	134	2	1	159	47.8
Topsham	8,780	11.28 —		2	2	20	72	3		99	29.3
Richmond	3,423	5.55 1	1		6	4	7			19	68.4
Phippsburg	2,246	3.12 —			1		6			7	14.3
Sagadahoc County Total	s 35,447	11.28 1	5	2	14	67	302	8	1	400	35.8
Total Urban Areas	22,742	12.49 1	4	2	11	41	219	5	1	284	41.9
Total Rural Areas	12,705	9.13 —	1	_	3	26	83	3		116	20.7

COUNTY CRIME ANALYSIS —

Somerset County							Janu	ary-	Dec	ember	2018
Contributing Agency	Estimated Population	Crime In Rate	Rape	Robbery	Aggravated Assault	Burglary	Larceny	M/V Theft	Arson	Total Index Crimes	Clearance Rate
Somerset SO	31,688	11.36 —	11	5	9	83	226	26		360	37.5
Fairfield	6,539	16.67 —	2	1	4	14	82	6		109	30.3
Skowhegan	8,223	34.78 —	13	1	11	31	221	6	3	286	24.1
Pittsfield	3,999	5.00 —	_			2	17		1	20	90.0
Somerset County Totals	50,449	15.36 —	26	7	24	130	546	38	4	775	32.9
Total Urban Areas	18,761	22.12 —	15	2	15	47	320	12	4	415	28.9
Total Rural Areas	31,688	11.36 —	11	5	9	83	226	26	_	360	37.5

Waldo County							Janu	ary–	Dec	ember	2018
Contributing Agency	Estimated Population	Crime Kate X	Rape	Robbery	Aggravated Assault	Burglary	Larceny	M/V Theft	Arson	Total Index Crimes	Clearance Rate
Waldo SO	30,015	3.66 —	4	3	7	29	56	11	_	110	39.1
Belfast	6,765	14.63 —	1		4	31	58	5		99	26.3
Searsport	2,668	11.24 —	1		3	14	9	3		30	16.7
Islesboro	568	5.28 —				3		_		3	66.7
Waldo County Totals	40,016	6.05 —	6	3	14	77	123	19		242	31.4
Total Urban Areas	10,001	13.20 —	2		7	48	67	8		132	25.0
Total Rural Areas	30,015	3.66 —	4	3	7	29	56	11	_	110	39.1

Washington Count	ty						Janu	ary-	Dec	ember	2018
Contributing Agency	Estimated Population	Crime Rate W	Rape	Robbery	Aggravated Assault	Burglary	Larceny	M/V Theft	Arson	Total Index Crimes	Clearance Rate
Washington SO	22,403	4.87 —	3	1	6	24	64	11	_	109	41.3
Calais	2,970	31.65 —	2	1	2	12	77		_	94	47.9
Eastport	1,258	15.90 —	—			12	8			20	5.0
Machias	2,086	19.65 —	2	1	5	8	24	1		41	41.5
Baileyville	1,446	10.37 —	1		5		8	1		15	53.3
Milbridge	1,286	8.55 —				2	9			11	9.1
Washington County Tota	ls 31,449	9.22 —	8	3	18	58	190	13		290	40.3
Total Urban Areas	9,046	20.01 —	5	2	12	34	126	2	_	181	39.8
Total Rural Areas	22,403	4.87 —	3	1	6	24	64	11		109	41.3

York County							Janu	ary-	Dec	ember	2018
Contributing Agency	Estimated Population	Crime H Rate K	Rape	Robbery	Aggravated Assault	Burglary	Larceny	M/V Theft	Arson	Total Index Crimes	Clearance Rate
York SO	50,058	5.85 —	4	1	15	69	189	14	1	293	30.0
Biddeford	21,519	34.53 —	16	9	39	75	575	25	4	743	28.8
Kittery	9,755	12.20 —	4	1	7	10	95	2		119	38.7
Old Orchard Beach	8,890	20.92 —	3	4	16	9	143	10	1	186	19.4
Saco	19,628	16.91 1	6	4	10	48	251	10	2	332	25.3
Sanford	21,062	29.86 1	22	9	24	76	470	23	4	629	22.4
Berwick	7,738	9.30 —	2		1	19	47	3		72	30.6
Eliot	6,651	7.07 —				9	37	1		47	42.6
Kennebunk	11,463	4.97 —	1	1	4	9	41	1		57	28.1
Kennebunkport	3,632	7.98 —			1	3	23	2		29	13.8
North Berwick	4,707	4.89 —				3	15	5		23	39.1
Ogunquit	925	25.95 —				5	19			24	20.8
South Berwick	7,500	4.67 —	5		2	2	24	1	1	35	31.4
Wells	10,412	8.16 —	1		5	9	63	7		85	27.1
York	13,170	7.59 —	3		5	21	71			100	21.0
Buxton	8,285	8.81 —	1	1	7	9	51	4		73	26.0
York County Totals	205,395	13.86 2	68	30	136	376	2,114	108	13	2,847	26.7
Total Urban Areas	155,337	16.44 2	64	29	121	307	1,925	94	12	2,554	26.3
Total Rural Areas	50,058	5.85 —	4	1	15	69	189	14	1	293	30.0

Statewide Agencies	S							Janu	ary-	Dec	ember	2018
Contributing Agency	Estimated Population	Crime Rate	Murder	Rape	Robbery	Aggravated Assault	Burglary	Larceny	M/V Theft	Arson	Total Index Crimes	Clearance Rate
Fire Marshal					_	1	1		_	42	44	56.8
MDEA			—		1			2			3	33.3
State Police			9	51	8	84	260	639	76		1,127	43.7
Statewide Agencies Total	s —	_	9	51	9	85	261	641	76	42	1,174	44.2
Total Urban Areas	_				_					_		
Total Rural Areas			9	51	9	85	261	641	76	42	1,174	44.2

			A	State	Tota	ıls						
Grand Total	1,338,404	14.77	23	447	227	801	2,707	14,688	776	104	19,773	38.2
Total Urban Areas	845,227	18.65	14	333	192	604	1,810	12,214	542	57	15,766	37.7
Total Rural Areas	493,177	8.12	9	114	35	197	897	2,474	234	47	4,007	39.9

COMMUNITY PROFILE



PROGRAMMED CRIME PROFILES

Reprogramming of UCR-generated data was initiated in 1975 to provide maximum utilization of computer efficiency. In January of 1976 the new programs became operational. Chief benefactors of the new format are the contributors who make this comprehensive program possible by their outstanding support and cooperation.

On the following pages are sample printouts of generated data which are available monthly to every contributor. Quarterly printouts are mailed routinely to every reporting agency. The state total data has been selected as the sample for explanation in this publication. This sample is applicable monthly to every community submitting data through direct reporting to the UCR Division, the state police by the county and troop, the sheriff's departments, the county totals, state totals, and urban and rural breakdowns.

PRINTOUT 1

Printout number 1 consists of offense data submitted monthly on Part I, or index, crimes.

To the left of the vertical line are the cumulative figures on each index crime to date, and the projected crime rate per 1,000 population. The right-hand column reflects the cumulative crime-to-date comparison from the preceding year, and the percent change in all crime classifications, based on the comparison figures.

Totals for all reported offenses appear at the bottom of the printout, with distinctions being made between the total index crimes and total crimes reported (includes manslaughter by negligence, and non-aggravated assault). Law enforcement officers assault data for the accumulated total is included. The sample printout is for the month of December; however, any particular selected monthly printout will provide similar year-to-date data.

PRINTOUT 2

Printout number 2 consists of data on property stolen and recovered by property type and value. The printout includes data for the year to date and last year to date comparison figures. Recovery percentages are computed for each property type on all entries. Totals of each column, and a total with motor vehicle values removed, are included.

PRINTOUT 3

Printout number 3 is a breakdown of offense data reported on form number 1. It primarily identifies locations of crime occurrence in crimes of robbery and burglary, and expands data on larceny by the analysis of larceny types and location. This printout systematically records the values of property stolen during commission of the various types and methods of the criminal act. This particular printout records the year-to-date data and year-to-date totals from the previous year. The final column indicates percentage of change from the previous year in both the number of offenses and the value of stolen property by crime.

PRINTOUT 4

Printout number 4 relates to the clearance of particular offenses by the reporting agency. The form is divided into two areas: the year to date and last year to date for comparison purposes. It reflects the number of actual offenses, number of offenses cleared, percentage of offenses cleared, and the number of clearances involving only persons under 18 years of age.

PRINTOUT 5

Printout number 5 is intended to indicate to the police administrator on a month-to-month, year-to-year comparison any large variances in crime that require further analysis. The final column, showing change in a crime class, may signal needed change.

Confenses Offenses Actual Number Projected Last YTD 1. Criminal Homicide 26 3 23 22 0.02 21 B. Marder 26 3 23 22 0.02 21 B. Marsilaughter* 479 44 447 198 0.33 439 A. Rape 479 41 447 198 0.33 439 A. Rape 479 41 447 198 0.33 439 A. Rape B. Attempts to Commit 228 1 227 129 0.01 9 A. Rape 20 4 438 196 0.33 439 439 B. Knife 2 1 227 129 0.01 9 131 C. Chter Weapon 25 1 2 14 0.02 30 131 D. Shong Amult 1 1 12 2 14 0.02 30 C. Chter Weapon		Printout 1		es Known t	o Police for	Offenses Known to Police for December 2018	18		
Reported Unfounded Offenses Cleared Rate/1000 26 3 23 22 0.02 491 44 447 198 0.33 491 44 447 198 0.33 479 41 438 196 0.33 128 1 479 198 0.33 128 1 444 447 198 0.33 128 1 438 196 0.33 128 1 427 129 0.01 150 1 227 129 0.02 129 7 801 649 0.60 129 7 801 649 0.60 129 2 70 51 0.05 129 3 360 306 0.60 1,432 77 1,355 340 0.18 1,432 77 1,355 34 0.18		Offenses		Actual	Number	Projected		Percent	
26 3 23 22 0.02 491 44 447 198 0.33 479 41 438 196 0.33 479 41 438 196 0.33 12 3 1 227 129 0.01 228 1 227 129 0.04 30 - 57 38 0.04 25 - 25 14 0.02 25 - 25 14 0.02 16 1 115 63 0.09 808 7 801 649 0.60 808 7 801 649 0.60 129 3 14 0.02 129 3 360 0.8 1,205 23 1,182 360 0.8 1,432 77 1,355 336 0.13 1,444 4 170 324 <td< th=""><th>Classification of Offenses</th><th>Reported</th><th>Unfounded</th><th>Offenses</th><th>Cleared</th><th>Rate/1000</th><th>Last YTD</th><th>Change</th><th></th></td<>	Classification of Offenses	Reported	Unfounded	Offenses	Cleared	Rate/1000	Last YTD	Change	
26 3 23 22 0.02 491 44 447 198 0.33 491 44 447 198 0.33 479 41 447 198 0.33 128 1 44 447 198 0.33 128 1 44 447 198 0.33 128 1 227 129 0.17 0.04 25 2 25 14 0.02 0.04 0.00 0.02 0.02 0.02 0.03 0.03 0.03 0.00	1. Criminal Homicide							i i	İ
491 44 447 198 0.33 479 44 447 198 0.33 12 3 43 196 0.33 12 3 196 0.01 57 3 0.01 0.01 57 3 0.04 0.02 15 - 25 14 0.02 15 - 25 14 0.02 16 1 115 63 0.09 808 7 801 649 0.05 7 801 649 0.05 129 - 129 91 0.10 129 - 129 91 0.13 1,432 - 1,432 34 0.13 1,432 - 1,468 5,441 10.97 1,432 - 1,468 5,441 10.97 1,432 - 1,468 5,441 10.97 1,432 - 1,488 5,441 10.97 1,432 - <td< td=""><td>A. Murder</td><td>26</td><td>n</td><td>23</td><td>22</td><td>0.02</td><td>21</td><td>9.5%</td><td></td></td<>	A. Murder	26	n	23	22	0.02	21	9.5%	
491 44 447 198 0.33 479 41 438 196 0.33 479 41 438 196 0.33 228 1 227 129 0.01 57 30 14 0.02 25 - 25 14 0.02 25 - 25 14 0.02 116 - 25 14 0.02 25 - 25 14 0.02 129 - 25 14 0.02 129 - 129 91 0.06 129 - 129 91 0.05 129 - 129 91 0.05 244 2 242 201 0.05 1,432 7 1,182 360 0.88 1,432 7 1,158 34 0.13 1,432 7 1,458 5,441 10.97 1,432 7 1,488 5,441 10.97	B. Manslaughter*			1				-100.0%	
479 41 438 196 0.33 128 1 227 129 0.01 57 - 57 38 0.04 30 - 30 14 0.02 25 - 25 14 0.02 25 - 25 14 0.02 116 1 115 63 0.09 808 7 801 649 0.60 808 7 801 649 0.60 72 2 70 51 0.05 129 91 0.10 0.18 2,811 104 2,707 730 2.02 2,811 104 2,707 730 2.02 1,205 23 1,182 360 0.88 1,432 77 1,355 350 0.88 1,432 77 1,355 336 1,01 15,167 479 14,688 5,441 10,97 837 61 776 324 0.04 86 3 53 24 0.04 87 24 0.07 104 2,745 14,428 10,292	2. Rape, Total	491	44	447	198	0.33	448	-0.2%	
12 3 9 0 2 0.01 228 1 227 129 0.17 30 - 37 38 0.04 30 14 0.02 25 - 25 14 0.02 116 1 115 63 0.09 808 7 801 649 0.60 72 2 70 51 0.05 129 - 129 91 0.10 129 - 129 91 0.10 129 - 129 91 0.18 363 3 360 366 0.27 1,205 23 1,182 360 0.88 1,432 77 1,355 336 0.13 15,167 479 14,688 5,441 10.97 837 61 776 324 0.13 15,167 479 14,688 5,441 10.97 837 61 776 324 0.04 91 4 87 24 0.07 104 - 104 53 0.08 20,368 699 19,669 7,493 14,70 20,368 699 19,669 7,493 14,70 30,764 1,019 29,775 6,882	A. Rape	479	41	438	196	0.33	439	-0.2%	
228	B. Attempts to Commit	12	m	6	2	0.01	6	!	
57 - \$7 38 0.04 30 - 25 14 0.02 116 1 115 63 0.09 808 7 801 649 0.60 808 7 801 649 0.05 129 - 129 91 0.05 244 2 242 201 0.18 363 3 360 306 0.27 1,205 23 1,182 360 0.88 1,205 23 1,182 360 0.88 1,432 77 1,355 336 0.08 1,432 77 1,355 336 0.13 1,432 77 1,355 336 0.13 837 61 776 324 0.03 837 61 776 324 0.07 91 4 87 24 0.07 104 - 104 53 0.08 20,368 699 19,699 7,493	3. Robbery, Total	228	1	227	129	0.17	247	-8.1%	l
30	A. Firearm	57		57	38	0.04	56	1.8%	
25	B. Knife	30		30	14	0.02	30	1	
116 1 115 63 0.09 808 7 801 649 0.60 72 2 70 51 0.05 129 91 0.05 0.05 129 91 0.10 0.18 244 2 242 201 0.18 244 2 242 201 0.18 363 3 360 306 0.27 1,205 23 1,182 360 0.88 1,205 23 1,182 360 0.88 1,432 77 1,355 336 1.01 1,432 77 1,355 336 1.03 837 61 776 324 0.08 690 54 636 7,491 10.97 84 87 24 0.04 91 4 87 24 0.07 104 - 104 53 0.08 20,472 699 19,669 7,493 14,77 20,368<	C. Other Weapon	25		25	14	0.02	30	-16.7%	
808 7 801 649 0.60 72 2 70 51 0.05 129 - 129 91 0.00 244 2 242 201 0.18 244 2 242 201 0.18 363 36 306 0.27 1,205 23 1,182 360 0.88 1,205 23 1,182 360 0.88 1,432 77 1,355 336 0.88 1,432 77 1,355 336 0.88 1,432 77 1,355 336 0.88 1,74 4 1,76 324 0.13 690 54 636 276 0.48 56 3 53 24 0.04 56 3 53 24 0.04 57 699 19,773 7,546 14,77 70,403 1,019 29,745 14,428 14,428	D. Strong Arm	116	1	115	63	0.09	131	-12.2%	
72 2 70 51 0.05 129 - 129 91 0.10 244 2 242 201 0.18 244 2 242 201 0.18 363 3 360 0.27 1,205 23 1,182 360 0.88 1,205 23 1,182 360 0.88 1,432 77 1,355 336 0.08 174 4 170 34 0.13 174 4 170 324 0.13 837 61 776 324 0.04 837 61 776 324 0.04 56 3 53 24 0.04 91 4 87 24 0.04 104 - 104 53 0.08 * 10,292 320 9,972 6,882 20,368 699 19,669 7,493 14,70 * 10,19 29,745 14,428 14,72		808	7	801	649	09'0	875	-8.5%	
129	A. Firearm	72	7	70	51	0.05	79	-11.4%	
244 2 242 201 0.18 363 3 360 306 0.27 1,205 23 1,182 360 0.88 1,205 23 1,182 360 0.88 1,432 77 1,355 336 1.01 174 4 170 34 0.13 175,167 479 14,688 5,441 10.97 837 61 776 324 0.58 690 54 636 276 0.48 56 3 53 24 0.07 91 4 87 24 0.04 91 4 87 24 0.07 104 - 104 53 0.08 20,472 699 19,773 7,546 14,77 20,368 699 19,669 7,493 14,77 30,764 1,019 29,745 14,428	B. Knife	129	ĺ	129	91	0.10	141	-8.5%	
363 3 360 306 0.27 2,811 104 2,707 730 2.02 1,205 23 1,182 360 0.88 1,432 77 1,355 360 0.88 1,432 77 1,355 336 1.01 174 4 170 34 0.13 15,167 479 14,688 5,441 10.97 837 61 776 324 0.18 690 54 636 276 0.48 56 3 53 24 0.04 91 4 87 24 0.04 104 - 104 53 0.08 20,472 699 19,669 7,493 14.70 30,764 1,019 29,745 14,428 14.70 D 188 18,428 14.70 14.428 14.70	C. Other Weapon	244	7	242	201	0.18	250	-3.2%	
2,811 104 2,707 730 2.02 1,205 23 1,182 360 0.88 1,432 77 1,355 336 0.88 1,432 77 34 0.13 174 4 170 34 0.13 15,167 479 14,688 5,441 10.97 837 61 776 324 0.13 690 54 636 276 0.48 56 3 53 24 0.04 91 4 87 24 0.04 91 4 87 24 0.07 104 - 104 53 0.08 20,472 699 19,669 7,493 14,70 30,764 1,019 29,745 14,428 14,428	D. Hands, Fist, Feet, etc.	363	3	360	306	0.27	405	-11.1%	
1,205 23 1,182 360 0.88 1,432 77 1,355 336 0.08 1,432 77 336 1.01 174 4 170 34 0.13 15,167 479 14,688 5,441 10.97 837 61 776 324 0.58 690 54 636 276 0.04 91 4 87 24 0.04 104 — 104 53 0.08 104 — 104 53 0.08 20,472 699 19,669 7,493 14.77 20,368 699 19,669 7,493 14.70 * 10,292 320 9,972 6,882 30,764 1,019 29,745 14,428	5. Burglary, Total	2,811	104	2,707	730	2.02	3,316	-18.4%	
1,432 77 1,355 336 1.01 174 4 170 34 0.13 174 4 170 34 0.13 15,167 479 14,688 5,441 10.97 837 61 776 324 0.58 690 54 636 276 0.48 91 4 87 24 0.04 91 4 87 24 0.04 104 — 104 53 0.08 20,472 699 19,773 7,546 14.77 20,368 699 19,669 7,493 14.77 30,764 1,019 29,745 14,428	A. Forcible Entry	1,205	23	1,182	360	0.88	1,481	-20.2%	
174 4 170 34 0.13 15,167 479 14,688 5,441 10.97 837 61 776 324 0.58 690 54 636 276 0.48 56 3 53 24 0.04 91 4 87 24 0.07 104 — 104 53 0.08 20,472 699 19,773 7,546 14,77 20,368 699 19,669 7,493 14,77 30,764 1,019 29,745 14,428	B. Unlawful — No Force	1,432	77	1,355	336	1.01	1,639	-17.3%	
15,167 479 14,688 5,441 10.97 837 61 776 324 0.58 690 54 636 276 0.48 56 3 53 24 0.04 91 4 87 24 0.07 104 — 104 53 0.08 20,472 699 19,773 7,546 14,77 20,368 699 19,669 7,493 14,70 30,764 1,019 29,745 14,428 D	C. Attempt Forcible Entry	174	4	170	34	0.13	196	-13.3%	
837 61 776 324 0.58 690 54 636 276 0.48 56 3 53 24 0.04 91 4 87 24 0.04 104 — 104 53 0.08 20,472 699 19,773 7,546 14.77 20,368 699 19,669 7,493 14.70 * 10,292 320 9,972 6,882 30,764 1,019 29,745 14,428	6. Larceny-Theft, Total	15,167	479	14,688	5,441	10.97	15,968	-8.0%	
690 54 636 276 0.48 56 3 53 24 0.04 91 4 87 24 0.07 104 53 0.08 20,472 699 19,773 7,546 14,77 * 10,292 320 9,972 6,882 * 10,199 29,745 14,428	7. Motor Vehicle Theft, Total	837	61	9//	324	0.58	792	-2.0%	
56 3 53 24 0.04 91 4 87 24 0.07 104 — 104 53 0.08 20,472 699 19,773 7,546 14,77 * 10,292 320 9,972 6,882 * 10,292 320 9,972 6,882 * 30,764 1,019 29,745 14,428	A. Autos	069	54	989	276	0.48	645	-1.4%	
91 4 87 24 0.07 104 — 104 53 0.08 20,472 699 19,773 7,546 14.77 * 10,292 320 9,972 6,882 30,764 1,019 29,745 14,428	B. Trucks and Buses	26	m	53	24	0.04	64	-17.2%	
104 — 104 53 0.08 20,472 699 19,773 7,546 14.77 20,368 699 19,669 7,493 14.70 * 10,292 320 9,972 6,882 30,764 1,019 29,745 14,428 D	C. Other Vehicles	91	4	87	24	0.07	83	4.8%	
20,472 699 19,773 7,546 14,77 20,368 699 19,669 7,493 14.70 ** 10,292 320 9,972 6,882 30,764 1,019 29,745 14,428 D 188	8. Arson Total	104		104	53	80.0	136	-23.5%	
20,368 699 19,669 7,493 14.70 ** 10,292 320 9,972 6,882 30,764 1,019 29,745 14,428 D 188	Index Crimes Total	20,472	669	19,773	7,546	14.77	21,803	-9.3%	
* 10,292 320 9,972 6,882 9, 30,764 1,019 29,745 14,428 31, D 188	Index Crimes Less Arson	20,368	669	19,669	7,493	14.70	21,667	-9.2%	
30,764 1,019 29,745 14,428 31, D 188	E. Other Assaults — Simple**	10,292	320	9,972	6,882		9,527	4.7%	
D 188	Reported Offenses Total	30,764	1,019	29,745	14,428		31,331	-5.1%	
D 188									
*Are not included in index total	Officers Killed or Assaulted YTD			188			170		
	*Are not included in index total					a ni di			

	Printout 2—1	Report of Stolen	and Recovered	Printout 2 — Report of Stolen and Recovered Property for December 2018	ember 2018	
State Totals	`	This Year to Date			Last Year to Date	
E	ř	,	Percent	Š	,	Percent
1ype of Property	Stolen	Recovered	Recovered	Stolen	Recovered	Recovered
A. Currency, etc.	\$3,768,065	\$162,512	4.3%	\$3,808,052	\$253,519	6.7%
B. Jewelry and						
Precious Metals	\$1,259,155	\$92,898	7.4%	\$1,434,795	\$96,802	6.7%
C. Clothing and Furs	\$310,663	\$58,746	18.9%	\$361,416	\$76,480	21.2%
D. Locally Stolen	-					
Motor Vehicles	\$5,554,663	\$3,350,692	60.3%	\$5,238,317	\$3,305,683	63.1%
E. Office Equipment	\$572,425	\$54,588	6.5%	\$393,004	\$66,957	17.0%
F. Televisions, Radios,						
Cameras, etc.	\$393,801	\$37,371	9.5%	\$373,112	\$39,011	10.5%
G. Firearms	\$199,301	\$25,832	13.0%	\$267,492	\$57,018	21.3%
H. Household Goods	\$300,301	\$54,506	18.2%	\$307,644	\$53,502	17.4%
I. Consumable Goods	\$454,673	\$50,266	11.1%	\$469,476	\$53,531	11.4%
J. Livestock	89,679	\$3,068	31.7%	\$17,338	\$659	3.8%
K. Miscellaneous	\$4,665,036	\$798,790	17.1%	\$4,713,574	\$816,144	17.3%
Totals	\$17,487,762	\$4,689,269	26.8%	\$17,384,220	\$4,819,306	27.7%
Total Less Locally				-		
Stolen MVs	\$11,933,099	\$1,338,577	11.2%	\$12,145,903	\$1,513,623	12.5%

Printout 3—	Property Stol	en by Classifi	cation for	Property Stolen by Classification for December 2018	8	
State Totals	This Yea	This Year to Date	Last	Last Year to Date	Percen	Percent Change
Classification of Offenses	Offenses	Value	Offenses	Value	Offenses 0.5%	Value
1. Mulder and Non-Negrigent Mansiaugmet, 10tat 2. Rane. Total	447	\$945	448	15	-0.2%	94.400.0%
3. Robbery, Total	227	\$180,009	247	\$297,744	-8.1%	-39.5%
A. Highway (Streets, Alleys, etc.)	53	\$48,100	59	\$25,196	-10.2%	%6'06
B. Commercial House (except C, D & F)	42	\$83,320	39	\$106,882	7.7%	-22.0%
C. Gas or Service Station	11	\$4,317	6	\$2,435	22.2%	77.3%
D. Convenience Store	17	\$2,689	29	\$3,731	-41.4%	-27.9%
E. Residence (anywhere on premises)	09	\$19,915	49	\$101,149	22.4%	-80.3%
F. Bank	∞	\$14,957	12	\$22,021	-33.3%	-32.1%
G. Miscellaneous	36	\$6,711	50	\$36,330	-28.0%	-81.5%
5. Burglary — Breaking & Entering, Total	2,707	\$3,082,907	3,316	\$3,194,490	-18.4%	-3.5%
(1) Residence Night 6 p.m6 a.m.	710	\$822,974	829	\$740,780	-14.4%	11.1%
(2) Residence Day 6 a.m6 p.m.	686	\$1,197,140	1,248	\$1,023,870	-20.8%	16.9%
(3) Residence Unknown	268	\$258,381	403	\$434,049	-33.5%	-40.5%
(1) Non-Residence Night 6 p.m6 a.m.	217	\$292,433	231	\$197,031	-6.1%	48.4%
(2) Non-Residence Day 6 a.m.—6 p.m.	405	\$401,160	472	\$715,870	-14.2%	-44.0%
(3) Non-Residence Unknown	118	\$110,819	133	\$82,890	-11.3%	33.7%
6. Larceny Value, Total	14,688	\$8,684,994	15,968	\$8,538,521	-8.0%	1.7%
A. Over \$200	5,081	\$8,290,431	5,189	\$8,087,526	-2.1%	2.5%
B. \$50 to \$200	3,428	\$327,604	3,583	\$369,371	4.3%	-11.3%
C. Under \$50	6,179	\$66,959	7,196	\$81,624	-14.1%	-18.0%
7. Motor Vehicle Theft, incl. Joy Rides, Total	9//	\$5,538,907	792	\$5,353,464	-2.0%	3.5%
Grand Total		\$17,487,762		\$17,384,220		0.6%
6x. Nature of Larcenies, Total	14,688	\$8,684,994	15,968	\$8,538,521	-8.0%	1.7%
A. Pocket-Picking	11	\$2,631	13	\$1,289	-15.4%	104.1%
B. Purse-Snatching	27	\$4,352	58	\$8,628	-53.4%	-49.6%
C. Shoplifting	3,013	\$445,022	3,138	\$412,415	4.0%	7.9%
D. From Motor Vehicles (except E)	2,250	\$937,780	2,444	\$898,382	~6.7–	4.4%
E. Motor Vehicle Parts & Accessories	225	\$185,910	333	\$185,424	-32.4%	0.3%
F. Bicycles	450	\$182,323	538	\$150,562	-16.4%	21.1%
G. From Buildings (except C & H)	1,544	\$1,583,586	1,753	\$1,161,024	-11.9%	36.4%
H. From Any Coin-Operated Machine	. 20	\$6,371	27	\$4,171	-25.9%	52.7%
I. All Other	7,148	\$5,337,019	7,664	\$5,716,626	-6.7%	%9 '9–
7x. Total Locally Stolen Motor Vehicles Recovered	347		324		7.1%	
A. Stolen Locally and Recovered Locally	262		221		18.6%	
	85		103		-17.5%	
C. Stolen Out of Town, Recovered Locally	38		45		-15.6%	

	:	< 18				27	27		7	П	1	_	S	33	2	6	13	6	97	52	41	4	534	34	27	ب	7	31	763	732	650	1,413	
	Last Year to Date	Rate		71.4%	200.0%	36.8%	36.7%	44.4%	51.8%	28.9%	46.7%	20.0%	50.4%	81.3%	81.0%	75.9%	%8.08	83.5%	25.1%	27.7%	23.9%	16.3%	35.2%	42.8%	45.3%	35.9%	28.9%	44.1%	36.1%	36.1%	71.0%	46.7%	
18	Last Ye	Cleared		15	2	165	161	4	128	33	14	15	99	711	64	107	202	338	833	410	391	32	5,628	339	292	23	24	09	7,879	7,819	6,762	14,643	
— Analysis of Clearances for December 2018		Reported		21	, (448	439	6	247	26	30	30	131	875	79	141	250	405	3,316	1,481	1,639	196	15,968	792	645	64	83	136	21,803	21,667	9,527	31,331	
f Clearances fa	_	< 18		7		27	27	Lana.	5	-			4	34	7	6	12	11	65	31	32	2	512	36	30	2	4	12	693	681	192	1,460	
Analysis o	to Date	Rate		95.7%	1	44.3%	44.7%	22.2%	26.8%	%2'99	46.7%	%0.95	54.8%	81.0%	72.9%	70.5%	83.1%	85.0%	27.0%	30.5%	24.8%	20.0%	37.0%	41.8%	43.4%	45.3%	27.6%	51.0%	38.2%	38.1%	%0.69	48.5%	
Printout 4—	This Year to Date	Cleared		22		198	196	2	129	38	14	14	63	649	51	91	201	306	730	360	336	34	5,441	324	276	24	24	53	7,546	7,493	6,882	14,428	
Pr		Reported		23		447	438	6	227	57	30	25	115	801	70	129	242	360	2,707	1,182	1,355	170	14,688	922	929	53	87	104	19,773	19,669	9,972	29,745	
	State Totals	Classification of Offenses	1. Criminal Homicide	A. Murder	B. Manslaughter*	2. Rape, Total	A. Rape	B. Attempts to Commit	3. Robbery, Total	A. Firearm	B. Knife	C. Other Weapon	D. Strong Arm	4. Assault — Aggravated, Total	Ħ	B. Knife	C. Other Weapon	D. Hands, Fists, Feet, etc.	5. Burglary, Total	A. Forcible Entry	B. Unlawful, No Force	C. Attempt Forcible Entry	6. Larceny-Theft, Total	7. Motor Vehicle Theft, Total	A. Autos	B. Trucks and Buses	C. Other Vehicles	8. Arson, Total	Index Crimes Total	Index Crimes Less Arson	E. Other Assaults — Simple*	Reported Offenses Total	*Are not included in index total

			Dair	tout 5	7	dissin	Drintout & Analysis of Indox Crimos 13 Months	ov Cuiz	CI som	Mont	P.C.				
Total State		Jan.	Feb.	Mar.	Apr.	May	June	July	Aug.	Sep.	Oct.	Nov.	Dec.	YTD %	YTD % Change
Murder	This Year	4	2	3	2		5	2				3	2	23	9.5%
Murder	Last Year		4		2			ς,	1	2	2		e	21	
Rape	This Year	35	37	32	35	37	33	49	46	34	47	28	34	447	-0.2%
Rape	Last Year	30	31	37	30	50	47	37	39	39	49	31	28	448	
Robbery	This Year	14	13	23	24	18	24	23	21	25	17	14	11	227	-8.1%
Robbery	Last Year	15	21	23	16	18	22	79	25	20	24	19	18	247	
Agg. Assault	This Year	75	53	51	78	75	74	85	67	63	65	57	58	801	-8.5%
Agg. Assault	Last Year	73	57	69	. 53	80	74	76	73	78	76	73	72	875	
Burglary	This Year	175	174	199	242	255	246	339	286	241	214	178	158	2,707	-18.4%
Burglary	Last Year	239	184	184	226	317	350	355	355	331	314	272	189	3,316	
Larceny	This Year	1,028	885	1,057	1,207	1,336	1,417	1,542	1,371	1,451	1,318	1,026	1,050	14,688	-8.0%
Larceny	Last Year	1,176	877	1,061	1,178	1,387	1,594	1,656	1,598	1,549	1,483	1,267	1,142	15,968	
M/V Theft	This Year	44	43	58	65	42	75	06	72	74	69	52	55	9//	-2.0%
M/V Theft	Last Year	59	51	28	58	89	79	86	62	70	89	63	58	792	
Arson This	Year	9	10	7	10	5	16	4	11	12	· &	8	7	104	-23.5%
Arson Last	Year	4	9	15	6	10		15	16	15	14	14	7	136	
lex Offense	Index Offenses This Year	1,381	1,217	1,430	1,663	1,805	1,890	2,134	1,874	1,900	1,738	1,366	1,375	19,773	-9.3%
lex Offense	Index Offenses Last Year	1,597	1,231	1,447	1,572	1,930	2,178	2,289	2,168	2,104	2,030	1,740	1,517	21,803	
Percent Change		-13.5%	-1.1%	-1.2%	5.8%	-6.5%	-6.5% -13.2%	-6.8% -13.6%		-9.7%	-9.7% -14.4% -21.5%	-21.5%	-9.4%	-9.3%	

Transitioning from Summary UCR to IBR

In 1991 the Federal Government introduced a newer form of reporting crime statistics that they designated as a National Incident Based Reporting System (NIBRS). This incident based reporting (IBR) was designed to be more comprehensive in scope than traditional summary based UCR reporting. Transition from summary to IBR since 1991 has been slow, to say the least. In 2015 it was announced that after 2021 the Federal Government would no longer accept the older summary UCR reports, and would only accept IBR data.

In similar fashion, *Crime in Maine* will begin to transition over the next few years. Beginning this year, *Crime in Maine* will begin to publish IBR data for those agencies in Maine that have already transitioned to the newer reporting system and reported a full 12 months of IBR data.

In past years, *Crime in Maine* translated IBR data from the few Maine agencies submitting IBR back into summary UCR format, a task that is both time intensive and also results in not being able to fully display all the additional data provided by IBR. This was done to provide an even comparison between IBR and summary UCR reporting agencies across the state. However, due to the time commitment to translation, coupled with the fact that more agencies continue to transition to IBR data submission as we near 2021, this will be the last year *Crime in Maine* translates IBR to summary UCR data.

What this means for readers is that on the following pages you will see some basic IBR information from the 26 law enforcement agencies in Maine that submitted IBR information for all of 2018. You will also see those agencies again reported in the summary UCR pages with translated summary UCR data, as you always have. Beginning next year, you will only see IBR reporting agency data in the IBR section of the publication, and only see summary UCR reporting agency data in the summary section, until the planned full transition to IBR statistics is complete for all agencies in Maine. In addition, as more agencies transition to IBR we will expand upon the IBR data tables to provide a more comprehensive data set utilizing IBR statistics.

Thank you to the 26 agencies who have been the first to complete the transition to IBR, and also to the others who are still in the transition process. For those agencies who transition to IBR part-way through the past year, your IBR statistics will begin with next year's *Crime in Maine*. We look forward to seeing the IBR portion of this publication expand as the transition continues over the next few years.

Any questions can be directed to the following individuals:

Sgt. Jonathan Wilson, UCR Supervisor, Maine Department of Public Safety

Ph. 207-624-7275 email: <jonathan.l.wilson@maine.gov>

Jessica Cummings, UCR Manager, Maine Department of Public Safety

Ph. 207-624-7276 email: <jessica.l.cummings@maine.gov>

Offense Output Statistics Offense Output Statistics Offense Output Statistics Offense Total Number Cleared	2019 Banulation Estimate		22 024		Offens	es (*)	Arrests	s (**)
Offense Total	2018 Population Estimate		23,031	Group A Offenses				Juvenile
Offense Total 1,617 Murder and Nonnegligent Manslaughter	Offense Overview				Neporteu	Cleared	Addit	Juvernie
Number Cleared						0		
Mumber Cleared 1,012 Kidnapping/Abduction 0 0 0 0 0 0 0 0 0 0 0	Offense Total		1,617					
Percent Cleared 62.59 % Rape	Number Cleared		1,012					
Scroup A Crimer per 100,000 Population	Percent Cleared		62.59 %					
	Group A Crimer per 100 000		7.021.0					
Incest			7,021.0	-	0	0	0	
Arrest Overview Adult Arrests				Fondling	30	20	3	
Statutory Rape	Arrest Oversiew			Incest	0	0	0	
Adult Arrests 1,338 Simple Assault 256 184 128 Juvenile Arrests 203 Himmidiation 60 52 15 Unknown Age				Statutory Rape	1	1	1	
Juvenile Arrests 203	Total Arrests		1,541	Aggravated Assault	29	25	12	
Juvenile Arrests 203	Adult Arrests		1,338	•				2
Human Trafficking, Commercial Sex Acts	Juvenile Arrests		203					1
Arrests per 100,000 population Average number offenses/incident 1.13 Group B Arrests Group B Arrests Adult Juvenile and Checks Agening E Entering Adult Juvenile and Checks Agening E Marening Adult Juvenile and Checks Agening E Marening Adult Juvenile Embezzlement Adult Destruction/Damage/Vandalism of Property Agening E Marening Destruction/Damage/Vandalism of Property Agening Destruction/Damage/Vandalism of Property Agening Agening E Marening Adult Agening E Marening Destruction/Damage/Vandalism of Property Agening Adult Agening E Marening Destruction/Damage/Vandalism of Property Agening Adult Agening Destruction/Damage/Vandalism of Property Agening Agening Destruction/Damage/Vandalism of Property Agening Adult Agening Destruction/Damage/Vandalism of Property Agening Age								
Average number offenses/incident 1.13 Arson	Onknown Age		U		0	0	0	
Bribery Sirbery Sirb	Arrests per 100,000 population		6,691.0					
Burglary/Breaking & Entering 58 17 8								
Counterfeiting/Forgery 26 16 16 16	Average number offenses/incident		1.13	•				
Destruction/Damage/Vandalism of Property 163 64 20								
Defense	Group B Arrests							1
Sead Checks 2	Offense	Adult	Juvenile					
Surfew/Loitering/Vagrancy Violations 0 0 False Pretenses/Swindle/Confidence Game 66 35 22	Bad Checks	2	0					
Province Secondarity Conduct Secondarity Conduct Secondarity Conduct C	Curfew/Loitering/Vagrancy Violations			•	66	35	22	
Impersonation 11 5 2 1				Condit Cond / Automated Talley Marchine Count	11	2	0	
Drunkenness O O Wire Fraud 1 1 O O O					11	5	2	
Framily Offenses (Nonviolent) 3 0 Identity Theft					1	1	0	
Peeping Torm	Drunkenness	0	0	Wire Fraud	2	0	0	
Robbery Robbery Robbery Robbery Robbery Robbery Pocket-picking Robbery Robber	amily Offenses (Nonviolent)	3		•		0		
Part	iquor Law Violations	13	9					
Name	eeping Tom	0	0					
Trespass of Real Property 27	Runaway	0	0					
Mill Other Offenses 470 12 Theft From Building 31 7 4	respass of Real Property	27						6
Theft From Coin Operated Machine or Device								
Theft From Motor Vehicle 64 11 7 Theft of Motor Vehicle Parts/Accessories 5 0 0 All Other Larceny 156 37 11 Motor Vehicle Theft 13 0 0 Stolen Property Offenses 8 3 3 Crimes Against Society Drug/Narcotic Violations 89 79 42 Drug Equipment Violations 17 16 9 Betting/Wagering 0 0 0 0 Operating/Promoting/Assisting Gambling 0 0 0 Gambling Equipment Violations 0 0 0 Sports Tampering 0 0 0 0 Pornography/Obscene Material 7 4 2 Prostitution 0 0 0 Assisting or Promoting Prostitution 0 0 0 Purchasing Prostitution 0 0 0 0 Weapon Law Violations 5 5 4 Animal Cruelty 6 4 4				-				
Theft of Motor Vehicle Parts/Accessories 5 0 0 All Other Larceny 156 37 11 Motor Vehicle Theft 13 0 0 Stolen Property Offenses 8 3 3 Crimes Against Society Drug/Narcotic Violations 89 79 42 Drug Equipment Violations 17 16 9 Betting/Wagering 0 0 0 Operating/Promoting/Assisting Gambling 0 0 0 Gambling Equipment Violations 0 0 0 Sports Tampering 0 0 0 Pormography/Obscene Material 7 4 2 Prostitution 0 0 0 Assisting or Promoting Prostitution 0 0 0 Weapon Law Violations 5 5 4 Animal Cruelty 6 4 4	Total Group B	637	36	•				
All Other Larceny 156 37 11 Motor Vehicle Theft 13 0 0 Stolen Property Offenses 8 3 3 Crimes Against Society Drug/Narcotic Violations 89 79 42 Drug Equipment Violations 17 16 9 Betting/Wagering 0 0 0 0 Operating/Promoting/Assisting Gambling 0 0 0 Gambling Equipment Violations 0 0 0 Sports Tampering 0 0 0 Pornography/Obscene Material 7 4 2 Prostitution 0 0 0 Assisting or Promoting Prostitution 0 0 0 Purchasing Prostitution 0 0 0 Weapon Law Violations 5 5 5 4 Animal Cruelty 6 4 4								
Stolen Property Offenses 8 3 3 Crimes Against Society Drug/Narcotic Violations 89 79 42 Drug Equipment Violations 17 16 9 Betting/Wagering 0 0 0 Operating/Promoting/Assisting Gambling 0 0 0 Gambling Equipment Violations 0 0 0 Sports Tampering 0 0 0 Pornography/Obscene Material 7 4 2 Prostitution 0 0 0 Assisting or Promoting Prostitution 0 0 0 Purchasing Prostitution 0 0 0 Weapon Law Violations 5 5 4 Animal Cruelty 6 4 4				· · · · · · · · · · · · · · · · · · ·	156	37	11	
Crimes Against Society Drug/Narcotic Violations 89 79 42 Drug Equipment Violations 17 16 9 Betting/Wagering 0 0 0 Operating/Promoting/Assisting Gambling 0 0 0 Gambling Equipment Violations 0 0 0 Sports Tampering 0 0 0 Pornography/Obscene Material 7 4 2 Prostitution 0 0 0 Assisting or Promoting Prostitution 0 0 0 Purchasing Prostitution 0 0 0 Weapon Law Violations 5 5 4 Animal Cruelty 6 4 4				Motor Vehicle Theft	13	0	0	
Drug/Narcotic Violations 89 79 42 Drug Equipment Violations 17 16 9 Betting/Wagering 0 0 0 Operating/Promoting/Assisting Gambling 0 0 0 Gambling Equipment Violations 0 0 0 Sports Tampering 0 0 0 Pornography/Obscene Material 7 4 2 Prostitution 0 0 0 Assisting or Promoting Prostitution 0 0 0 Purchasing Prostitution 0 0 0 Weapon Law Violations 5 5 4 Animal Cruelty 6 4 4				Stolen Property Offenses	8	3	3	
Drug Equipment Violations 17 16 9 Betting/Wagering 0 0 0 Operating/Promoting/Assisting Gambling 0 0 0 Gambling Equipment Violations 0 0 0 Sports Tampering 0 0 0 Pornography/Obscene Material 7 4 2 Prostitution 0 0 0 Assisting or Promoting Prostitution 0 0 0 Purchasing Prostitution 0 0 0 Weapon Law Violations 5 5 4 Animal Cruelty 6 4 4				Crimes Against Society				
Betting/Wagering 0 0 0 Operating/Promoting/Assisting Gambling 0 0 0 Gambling Equipment Violations 0 0 0 Sports Tampering 0 0 0 Pornography/Obscene Material 7 4 2 Prostitution 0 0 0 Assisting or Promoting Prostitution 0 0 0 Purchasing Prostitution 0 0 0 Weapon Law Violations 5 5 4 Animal Cruelty 6 4 4					89	79	42	1
Operating/Promoting/Assisting Gambling 0 0 0 Gambling Equipment Violations 0 0 0 Sports Tampering 0 0 0 Pornography/Obscene Material 7 4 2 Prostitution 0 0 0 Assisting or Promoting Prostitution 0 0 0 Purchasing Prostitution 0 0 0 Weapon Law Violations 5 5 4 Animal Cruelty 6 4 4				Drug Equipment Violations	17	16	9	
Gambling Equipment Violations 0 0 0 Sports Tampering 0 0 0 Pornography/Obscene Material 7 4 2 Prostitution 0 0 0 Assisting or Promoting Prostitution 0 0 0 Purchasing Prostitution 0 0 0 Weapon Law Violations 5 5 4 Animal Cruelty 6 4 4				Betting/Wagering	0	0	0	
Sports Tampering 0 0 0 Pornography/Obscene Material 7 4 2 Prostitution 0 0 0 Assisting or Promoting Prostitution 0 0 0 Purchasing Prostitution 0 0 0 Weapon Law Violations 5 5 4 Animal Cruelty 6 4 4				Operating/Promoting/Assisting Gambling	0	0	0	
Pornography/Obscene Material 7 4 2 Prostitution 0 0 0 Assisting or Promoting Prostitution 0 0 0 Purchasing Prostitution 0 0 0 Weapon Law Violations 5 5 4 Animal Cruelty 6 4 4				Gambling Equipment Violations	0	0	0	
Prostitution 0 0 0 Assisting or Promoting Prostitution 0 0 0 Purchasing Prostitution 0 0 0 Weapon Law Violations 5 5 4 Animal Cruelty 6 4 4								
Assisting or Promoting Prostitution 0 0 0 Purchasing Prostitution 0 0 0 Weapon Law Violations 5 5 4 Animal Cruelty 6 4 4								
Purchasing Prostitution 0 0 0 Weapon Law Violations 5 5 4 Animal Cruelty 6 4 4								
Weapon Law Violations 5 5 4 Animal Cruelty 6 4 4								
Animal Cruelty 6 4 4								
				-				
Total Group A Offenses 1,617 1,012 701								16

^(*) Offenses are counted using the FBI Units of Count for Crime

^(**) The 'Arrests' column shows arrests made for incidents during the selected period, regardless of arrest date. Arrest counts for the same period may change over time.

2019 Deputation Estimate		26 170		Offens	es (*)	Arrests	s (**)
2018 Population Estimate		36,170	Group A Offenses	Reported	Cleared	Adult	Juvenile
Offense Overview			Crimes Against Persons	neported	Cicarca	riddic	Juvenne
		4.630	Murder and Nonnegligent Manslaughter	2	1	0	
Offense Total		1,638	Negligent Manslaughter	0	0	0	
Number Cleared		629	Kidnapping/Abduction	0	0	0	
Percent Cleared		38.40 %	Rape	7	2	0	
Group A Crimes per 100,000		4,528.6	Sodomy	5	1	0	
population		•	Sexual Assault With An Object	3	0	0	
			Fondling	23	8	2	
Arrest Overview			Incest	0	0	0	
		1.630	Statutory Rape	5	3	1	
Total Arrests		1,639	Aggravated Assault	45	30	18	
Adult Arrests		1,518	Simple Assault	204	136	107	2
Juvenile Arrests		121	Intimidation Human Trafficking, Commercial Sex Acts	86	54	29	
Unknown Age		0	Human Trafficking, Involuntary Servitude	0	0	0	
-			Crimes Against Property	- i			
Arrests per 100,000 population		4,531.4	Arson	4	4	2	
			Bribery	0	0	0	
Average number offenses/incident		1.12	Burglary/Breaking & Entering	90	13	11	
Group B Arrests			Counterfeiting/Forgery	21	4	3	
			Destruction/Damage/Vandalism of Property	310	49	25	1
Offense	Adult	Juvenile	Embezzlement	14	4	3	
ad Checks	8	0	Extortion/Blackmail	0	0	0	
urfew/Loitering/Vagrancy Violations	1	9	False Pretenses/Swindle/Confidence Game	23	7	6	
isorderly Conduct	111	5	Credit Card/Automated Teller Machine Fraud	30	4	0	
riving Under the Influence	111	0	Impersonation	9	2	1	
runkenness	0	0	Welfare Fraud Wire Fraud	1 4	0	0	
amily Offenses (Nonviolent)	5		Identity Theft	1	0	0	
				0	0	0	
quor Law Violations	12	2	Robbery	22	12	12	
eeping Tom	0	0	Pocket-picking	1	0	0	
unaway	0	0	Purse-snatching	1	0	0	
respass of Real Property	46	3	Shoplifting	112	58	50	
ll Other Offenses	782	36	Theft From Building	93	20	12	
otal Group B	1,076	55	Theft From Coin Operated Machine or Device	0	0	0	
			Theft From Motor Vehicle	139	12	11	
			Theft of Motor Vehicle Parts/Accessories	12	1	0	
			All Other Larceny	142	19	14	
			Motor Vehicle Theft	23	8	6	
			Stolen Property Offenses	9	8	6	
			Crimes Against Society	444	440		
			Drug/Narcotic Violations	141	118	91	
			Drug Equipment Violations Betting/Wagering	7 0	7	0	
			Operating/Promoting/Assisting Gambling	0		0	
			Gambling Equipment Violations	0		0	
			Sports Tampering	0	0	0	
			Pornography/Obscene Material	4		1	
			Prostitution	10	10	10	
			Assisting or Promoting Prostitution	14	13	13	
			Purchasing Prostitution	0	0	0	
			Weapon Law Violations Animal Cruelty	15 5	14 5	4	

^(*) Offenses are counted using the FBI Units of Count for Crime

^(**) The 'Arrests' column shows arrests made for incidents during the selected period, regardless of arrest date. Arrest counts for the same period may change over time.

2018 Population Estimate		8,869		Offens	ses (*)	Arrest	5 (**)
2016 Population Estimate		0,003	Group A Offenses	Reported	Cleared	Adult	Juvenile
Offense Overview			Crimes Against Persons				
Offense Total		248	Murder and Nonnegligent Manslaughter	0	0	0	
			Negligent Manslaughter	0		0	
Number Cleared		120	Kidnapping/Abduction	0	0	0	
Percent Cleared		48.39 %	Rape	7	4	3	
Group A Crimes per 100,000		2,796.3	Sodomy	0	0	0	
population			Sexual Assault With An Object	0		0	
			Fondling	1		0	
Arrest Overview			Incest	2		2	
Total Arrests		198	Statutory Rape	0		0	
			Aggravated Assault	3		3	
Adult Arrests		171	Simple Assault	55 25	33 18	18	
Juvenile Arrests		27	Intimidation Human Trafficking, Commercial Sex Acts	0		0	
Unknown Age		0	Human Trafficking, Involuntary Servitude	0		0	
-		2 222 5	Crimes Against Property	- i		·	
Arrests per 100,000 population		2,232.5	Arson	0	0	0	
			Bribery	0		0	
Average number offenses/incident		1.09	Burglary/Breaking & Entering	9		0	
Group B Arrests			Counterfeiting/Forgery	0		0	
			Destruction/Damage/Vandalism of Property	45	20	6	
Offense	Adult	Juvenile	Embezzlement	0	0	0	
ad Checks	0	0	Extortion/Blackmail	0	0	0	
urfew/Loitering/Vagrancy Violations	0	0	False Pretenses/Swindle/Confidence Game	10	3	1	
isorderly Conduct	3	4		3		0	
riving Under the Influence	36	0	Impersonation	0		0	
runkenness	1		Welfare Fraud	0		0	
			Wire Fraud	0		0	
amily Offenses (Nonviolent)	0	_	Identity Theft	0		0	
quor Law Violations	5	1	Pohhon	0		0	
eeping Tom	0	0	Pocket-picking	0		0	
unaway	0	0	Purse-snatching	0		0	
respass of Real Property	3	1		2		3	
Il Other Offenses	68	13	Theft From Building	7		2	
otal Group B	116	19	Theft From Coin Operated Machine or Device	0	0	0	
otal Group D			Theft From Motor Vehicle	10	3	0	
			Theft of Motor Vehicle Parts/Accessories	0	0	0	
			All Other Larceny	47	15	6	
			Motor Vehicle Theft	3	1	2	
			Stolen Property Offenses	1	1	0	
			Crimes Against Society				
			Drug/Narcotic Violations	14		3	
			Drug Equipment Violations	3		1	
			Betting/Wagering	0		0	
			Operating/Promoting/Assisting Gambling	0		0	
			Gambling Equipment Violations	0		0	
			Sports Tampering Pornography/Obscene Material	1		0	
			Prostitution	0		0	
			Assisting or Promoting Prostitution	0		0	
			Purchasing Prostitution	0		0	
			Weapon Law Violations	0		0	
			Animal Cruelty	0	0	0	

^(*) Offenses are counted using the FBI Units of Count for Crime

^(**) The 'Arrests' column shows arrests made for incidents during the selected period, regardless of arrest date. Arrest counts for the same period may change over time.

			O - ME0030600 - NIBRS Agency Crime O			Arrests	/**\
2018 Population Estimate		25,557		Offens			
Offense Overview			Group A Offenses	Reported	Cleared	Adult	Juvenile
			Crimes Against Persons				,
Offense Total		1,057	Murder and Nonnegligent Manslaughter Negligent Manslaughter	0	0	0	
Number Cleared		404	Kidnapping/Abduction	2	0	0	
Percent Cleared		38.22 %	Rape	7	3	0	
Group A Crimes per 100,000		4,135.9	Sodomy	2	1	0	(
population		,	Sexual Assault With An Object	0	0	0	
			Fondling	6	4	1	
Arrest Overview			Incest	1	0	0	
Total Arrests		595	Statutory Rape	0	0	0	
			Aggravated Assault Simple Assault	23 137	101	12 67	
Adult Arrests		495	Intimidation	36	111	6	
Juvenile Arrests		100	Human Trafficking, Commercial Sex Acts	0	0	0	
Unknown Age		0	Human Trafficking, Involuntary Servitude	0	0	0	
Arrests per 100,000 population		2,328.1	Crimes Against Property				
			Arson	3	2	1	
Average number offenses/incident		1.08	Bribery	0	0	0	
//verage namber offenses/medecite		1.00	Burglary/Breaking & Entering	54	5	3	
Group B Arrests			Counterfeiting/Forgery	18	2	1	
Offense	Adult	Juvenile	Destruction/Damage/Vandalism of Property	158	28	11	
Bad Checks	0		Embezzlement	17	11 0	7	
			Extortion/Blackmail False Pretenses/Swindle/Confidence Game	35	3	2	- (
Curfew/Loitering/Vagrancy Violations	0		Credit Card/Automated Teller Machine Fraud	33	4	1	
Disorderly Conduct	9	1	Impersonation	11	2	1	(
Driving Under the Influence	125	0	Welfare Fraud	0	0	0	(
Drunkenness	1	0	Wire Fraud	21	0	0	
Family Offenses (Nonviolent)	1	0	Identity Theft	0	0	0	(
Liquor Law Violations	19	10		0	0	0	(
Peeping Tom	0	0	Robbery	4	2	3	
Runaway	0	0	Pocket-picking Purse-snatching	0	0	0	(
Trespass of Real Property	10	2	Shoplifting	164	114	84	4
All Other Offenses	73		Theft From Building	90	15	2	-
Total Group B	238	18	Theft From Coin Operated Machine or Device	1	1	0	1
Total Group B	230	10	Theft From Motor Vehicle	67	4	3	:
			Theft of Motor Vehicle Parts/Accessories	12	0	0	(
			All Other Larceny	57	7	4	
			Motor Vehicle Theft	13	5	1	
			Stolen Property Offenses	8	4	3	(
			Crimes Against Society				
			Drug/Narcotic Violations	43	38	33	
			Drug Equipment Violations Betting/Wagering	14	9	5	
			Operating/Promoting/Assisting Gambling	0		0	
			Gambling Equipment Violations	0	0	0	
			Sports Tampering	0	0	0	
			Pornography/Obscene Material	6	0	0	(
			Prostitution	2		1	(
			Assisting or Promoting Prostitution	0		0	
			Purchasing Prostitution	4	3	3	(
			Weapon Law Violations	5	4	2	
			Animal Cruelty	1.057	404	257	82
			Total Group A Offenses	1,057	404	257	8.

^(*) Offenses are counted using the FBI Units of Count for Crime

^(**) The 'Arrests' column shows arrests made for incidents during the selected period, regardless of arrest date. Arrest counts for the same period may change over time.

018 Population Estimate		20,072		Offens	es (*)	Arrests	: (**)
			Group A Offenses	Reported	Cleared	Adult	Juvenile
Offense Overview			Crimes Against Persons				
Offense Total		605	Murder and Nonnegligent Manslaughter	0	0	0	
			Negligent Manslaughter	0	0	0	
Number Cleared		232	Kidnapping/Abduction	0	0	0	
Percent Cleared		38.35 %	Rape	3	1	0	
Group A Crimes per 100,000		3,014.1	Sodomy	0	0	0	
opulation			Sexual Assault With An Object	0	0	0	
			Fondling	2	2	0	
Arrest Overview			Incest	0	0	0	
Total Arrests		453	Statutory Rape	0	0	0	
			Aggravated Assault	4	3	3	
Adult Arrests		414	Simple Assault Intimidation	61 54	41 16	28	
Juvenile Arrests		39	Human Trafficking, Commercial Sex Acts	0	0	0	
Unknown Age		0	Human Trafficking, Involuntary Servitude	0	0	0	
•			Crimes Against Property	· ·	- i	ŭ	
Arrests per 100,000 population		2,256.9	Arson	3	1	1	
			Bribery	0	0	0	
verage number offenses/incident		1.11	Burglary/Breaking & Entering	15	0	0	
			Counterfeiting/Forgery	13	4	2	
roup B Arrests			Destruction/Damage/Vandalism of Property	47	. 8	1	
ffense	Adult	Juvenile	Embezzlement	0	0	0	
d Checks	3	0	Extortion/Blackmail	2	0	0	
rfew/Loitering/Vagrancy Violations	0	0		42	11	7	
sorderly Conduct	5	0	Credit Card/Automated Teller Machine Fraud	30	1	1	
•			- Impersonation	14	0	0	
iving Under the Influence	97	0	. Welfare Fraud	0	0	0	
unkenness	0	0	Wire Fraud	0	0	0	
mily Offenses (Nonviolent)	0	0	Identity Theft	1	0	0	
quor Law Violations	15	3	Hacking/Computer Invasion	0	0	0	
eping Tom	0	0		0	0	0	
naway	0	0	Pocket-picking	0	0	0	
espass of Real Property	5		rurse-snatching	0	0	0	
		4		93	58	60	
Other Offenses	130		Theft From Building	1	0	0	
otal Group B	255	12	Theft From Coin Operated Machine or Device Theft From Motor Vehicle	27	0	0	
			Theft of Motor Vehicle Parts/Accessories	3	0	0	
			All Other Larceny	110	21	13	
			Motor Vehicle Theft	8	1	1	
			Stolen Property Offenses	1	1	1	
			Crimes Against Society		_		
			Drug/Narcotic Violations	56	51	26	
			Drug Equipment Violations	4		0	
			Betting/Wagering	0		0	
			Operating/Promoting/Assisting Gambling	0	0	0	
			Gambling Equipment Violations	0	0	0	
			Sports Tampering	0	0	0	
			Pornography/Obscene Material	0	0	0	
			Prostitution	3		3	
			Assisting or Promoting Prostitution	0	0	0	
			Purchasing Prostitution	0	0	0	
			Weapon Law Violations	7	5	2	

^(*) Offenses are counted using the FBI Units of Count for Crime
(**) The 'Arrests' column shows arrests made for incidents during the selected period, regardless of arrest date. Arrest counts for the same period may change over time.

	Frank	IIII 50 - N	ME0040000 - NIBRS Agency Crime Over	/lew - 2018			
2018 Population Estimate		11,824		Offens	es (*)	Arrests	(**)
			Group A Offenses	Reported	Cleared	Adult	Juvenile
Offense Overview			Crimes Against Persons				
Offense Total		198	Murder and Nonnegligent Manslaughter	0	0	0	(
Number Cleared		100	Negligent Manslaughter	0	0	0	(
			Kidnapping/Abduction	0	0	0	(
Percent Cleared		50.51 %	Rape	6	1	0	1
Group A Crimes per 100,000		1,674.6	Sodomy Sexual Assault With An Object	0	0	0	(
population			Fondling	5	4	2	
			Incest	0	0	0	
Arrest Overview			Statutory Rape	0	0	0	(
Total Arrests		288	Aggravated Assault	4	3	2	(
Adult Arrests		270	Simple Assault	33	23	21	
Juvenile Arrests		18	Intimidation	25	18	11	:
			Human Trafficking, Commercial Sex Acts	0	0	0	(
Unknown Age		0	Human Trafficking, Involuntary Servitude	0	0	0	(
Arrests per 100,000 population		2,435.7	Crimes Against Property				
			Arson	0	0	0	(
Average number offenses/incident		1.09	Bribery	0	0	0	
			Burglary/Breaking & Entering	15	2	1	2
Group B Arrests			Counterfeiting/Forgery Destruction/Damage/Vandalism of Property	36	1	0 2	
Offense	Adult	Juvenile	Embezziement	0	0	0	
Bad Checks	2	0	Extortion/Blackmail	0	0	0	
Curfew/Loitering/Vagrancy Violations	0	0		9	3	3	
Disorderly Conduct	2	0	Credit Card/Automated Teller Machine Fraud	5	2	0	(
			Impersonation	0	0	0	(
Driving Under the Influence	38	0	Welfare Fraud	1	1	1	(
Drunkenness	0	0	Wire Fraud	0	0	0	(
Family Offenses (Nonviolent)	0	0	•	0	0	0	(
Liquor Law Violations	6	4		0	0	0	(
Peeping Tom	0	0	Robbery	0	0	0	
Runaway	0	0	Pocket-picking Purse-snatching	0	0	0	
Trespass of Real Property	0	0		0	0	0	
All Other Offenses	153		Theft From Building	0	0	0	
	201	- 5	Theft From Coin Operated Machine or Device	0	0	0	·
Total Group B	201	•	Theft From Motor Vehicle	0	0	0	(
			Theft of Motor Vehicle Parts/Accessories	0	0	0	(
			All Other Larceny	21	4	5	2
			Motor Vehicle Theft	3	1	0	(
			Stolen Property Offenses	0	0	0	(
			Crimes Against Society				
			Drug/Narcotic Violations	25	24	16	(
			Drug Equipment Violations	6		4	(
			Betting/Wagering	0		0	
			Operating/Promoting/Assisting Gambling	0		0	
			Gambling Equipment Violations Sports Tampering	0		0	
			Pornography/Obscene Material	0		0	
			Prostitution	0		0	
			Assisting or Promoting Prostitution	0		0	·
			Purchasing Prostitution	0		0	
					0		
			Purchasing Prostitution	0	0	0	(

^(*) Offenses are counted using the FBI Units of Count for Crime
(**) The 'Arrests' column shows arrests made for incidents during the selected period, regardless of arrest date. Arrest counts for the same period may change over time.

2018 Population Estimate 7,617 Group A Offenses Crimes Against Persons Offense Total Number Cleared Percent Cleared 50.18 % Reported Repo	Cleared	Arrest Adult	s (**) Juvenile
Group A Offenses Reported Company Offense Overview Crimes Against Persons Offense Total 283 Murder and Nonnegligent Manslaughter 0 Number Cleared 142 Negligent Manslaughter 0 Kidnapping/Abduction 0	Cleared	Adult	Juvenile
Offense Total 283 Murder and Nonnegligent Manslaughter 0 Number Cleared 142 Negligent Manslaughter 0 Kidnapping/Abduction 0			
Number Cleared 142 Negligent Manslaughter 0 Kidnapping/Abduction 0			
Number Cleared 142 Negligent Manslaughter 0 Kidnapping/Abduction 0	0	0	0
Kidnapping/Abduction 0	0	0	0
Percent Cleared 50.18 % Rape 2	0	0	0
_ · ·	1	0	0
Group A Crimes per 100,000 3,715.4 Sodomy 0	0	0	0
population Sexual Assault With An Object 0	0	0	
Fondling 3	1	1	
Arrest Overview Incest 1 Statutory Rape 2	1	1	
	2	2	0
ngg-utated Australia	33	27	2
Adult Arrests 400 Simple Assault 46 Intimidation 24	15	7	- 6
Juvenile Arrests 30 Human Trafficking, Commercial Sex Acts 0	0	0	
Unknown Age 0 Human Trafficking, Involuntary Servitude 0	0	0	0
Arrests per 100,000 population 5,645.3 Crimes Against Property			
Arson 1	0	0	0
Average number offenses/incident 1.07 Bribery 0	0	0	0
Average number offenses/incident 1.07 Burglary/Breaking & Entering 12	2	1	1
Group B Arrests Counterfeiting/Forgery 3	3	1	0
Destruction/Damage/Vandalism of Property 47	14	11	0
Offense Adult Juvenile Embezzlement 2	2	2	0
Bad Checks 1 0 Extortion/Blackmail 0	0	0	
Curfew/Loitering/Vagrancy Violations 0 0 False Pretenses/Swindle/Confidence Game 20	7	6	0
Disorderly Conduct 7 1 Credit Card/Automated Teller Machine Fraud 2	0	0	
Driving Under the Influence 91 0 Impersonation 2 Welfare Fraud 0	0	0	
Drunkenness 0 0 Wire Fraud 0	0	0	0
Family Offenses (Nonviolent) 0 0 Identity Theft 0	0	0	
11.17.19	0	0	0
Robbert 0	0	0	0
Peeping form U Pocket-picking 0	0	0	0
Runaway 0 0 Purse-snatching 0	0	0	0
Trespass of Real Property 3 0 Shoplifting 24	20	16	2
All Other Offenses 167 5 Theft From Building 17	5	4	0
Total Group B 299 10 Theft From Coin Operated Machine or Device 0	0	0	0
Theft From Motor Vehicle 10	0	0	
Theft of Motor Vehicle Parts/Accessories 1	0	0	
All Other Larceny 20	4	3	
Motor Vehicle Theft 4 Stolen Property Offenses 2	1	2	
		2	U
Crimes Against Society	20	40	_
Drug/Narcotic Violations 25 Drug Equipment Violations 6	20	10	
Drug Equipment Violations 6 Betting/Wagering 0	0		
Operating/Promoting/Assisting Gambling 0	0		
Gambling Equipment Violations 0	0	0	
Sports Tampering 0	0		
Pornography/Obscene Material 2	0		
Prostitution 0	0	0	0
Assisting or Promoting Prostitution 0	0	0	0
	0	0	0
Purchasing Prostitution 0	2	2	0
Purchasing Prostitution 0 Weapon Law Violations 2			
Purchasing Prostitution 0	0	0	0

^(*) Offenses are counted using the FBI Units of Count for Crime

^(**) The 'Arrests' column shows arrests made for incidents during the selected period, regardless of arrest date. Arrest counts for the same period may change over time.

	ii ranasse	tt valley	PD - ME0040700 - NIBRS Agency Crime	Overview - 2	018		
2018 Population Estimate		777		Offens	ses (*)	Arrests	s (**)
•			Group A Offenses	Reported	Cleared	Adult	Juvenile
Offense Overview			Crimes Against Persons				
Offense Total		30	Murder and Nonnegligent Manslaughter	0	0	0	0
Number Cleared		5	Negligent Manslaughter	0	0	0	0
			Kidnapping/Abduction	0	0	0	0
Percent Cleared		16.67 %	Rape	0	0	0	0
Group A Crimes per 100,000		3,861.0	Sodomy	0		0	0
population			Sexual Assault With An Object	0		0	0
			Fondling	0		0	0
Arrest Overview			Incest	0		0	0
Total Arrests		30	Statutory Rape	0		0	0
			Aggravated Assault Simple Assault	6		2	0
Adult Arrests		30	Intimidation	0		0	0
Juvenile Arrests		0	Human Trafficking, Commercial Sex Acts	0		0	0
Unknown Age		0	Human Trafficking, Involuntary Servitude	0		0	- 0
Arrests per 100,000 population		3,861.0	Crimes Against Property				
Arrests per 200,000 population		3,002.0	Arson	0	0	0	0
A			Bribery	0		0	0
Average number offenses/incident		1.00	Burglary/Breaking & Entering	0	0	0	0
Group B Arrests			Counterfeiting/Forgery	1	0	0	0
			Destruction/Damage/Vandalism of Property	3	0	0	0
Offense	Adult	Juvenile	Embezziement	0	0	0	0
Bad Checks	0		Extortion/Blackmail	0		0	0
Curfew/Loitering/Vagrancy Violations	0	0	False Pretenses/Swindle/Confidence Game	3		0	0
Disorderly Conduct	1	0	Credit Card/Automated Teller Machine Fraud	0		0	0
Driving Under the Influence	18	0	Impersonation	0		0	0
Drunkenness	0	0	Welfare Fraud	0		0	0
Family Offenses (Nonviolent)	0		Wire Fraud Identity Theft	0		0	0
			Hacking/Computer Invasion	0		0	0
Liquor Law Violations	0	0	Robbery	0		0	0
Peeping Tom	0	0	Pocket-picking	0		0	0
Runaway	0	0	Purse-snatching	0		0	0
Trespass of Real Property	1	0		0	0	0	0
All Other Offenses	6	0	Theft From Building	5	0	0	0
Total Group B	26	0	Theft From Coin Operated Machine or Device	0	0	0	0
			Theft From Motor Vehicle	0	0	0	0
			Theft of Motor Vehicle Parts/Accessories	1	0	0	0
			All Other Larceny	6		0	0
			Motor Vehicle Theft	0		0	0
			Stolen Property Offenses	2	0	0	0
			Crimes Against Society				
			Drug/Narcotic Violations	2		1	0
			Drug Equipment Violations	0		0	0
			Betting/Wagering	0		0	0
			Operating/Promoting/Assisting Gambling	0		0	0
			Gambling Equipment Violations	0		0	0
			Sports Tampering Pornography/Obscene Material	0		0	0
			Prostitution	0		0	0
			Assisting or Promoting Prostitution	0		0	0
			Purchasing Prostitution Weapon Law Violations	0	0	0	0
			Purchasing Prostitution	0	0	0	0

^(*) Offenses are counted using the FBI Units of Count for Crime

^(**) The 'Arrests' column shows arrests made for incidents during the selected period, regardless of arrest date. Arrest counts for the same period may change over time.

2018 Population Estimate		51,314		Offens	es (*)	Arrests (**)		
2010 Population Estimate		31,314	Group A Offenses	Reported	Cleared	Adult	Juvenile	
Offense Overview			Crimes Against Persons					
Offense Total		451	Murder and Nonnegligent Manslaughter	0	0	0		
			Negligent Manslaughter	0	0	0		
Number Cleared		257	Kidnapping/Abduction	1	1	0		
Percent Cleared		56.98 %	Rape	5	3	0		
Group A Crimes per 100,000		878.9	Sodomy	1	0	0		
population			Sexual Assault With An Object	0	0	0		
			Fondling	4	3	1		
Arrest Overview			Incest Statutory Rape	1	0	1		
Total Arrests		283	Aggravated Assault	7	6	2		
			Simple Assault	105	97	42		
Adult Arrests		273	Intimidation	20	16	6		
Juvenile Arrests		10	Human Trafficking, Commercial Sex Acts	0	0	0		
Unknown Age		0	Human Trafficking, Involuntary Servitude	0	0	0		
Arrests per 100,000 population		551.5	Crimes Against Property					
			Arson	0	0	0		
Average number offenses/incident		1.16	Bribery	0	0	0		
Average number offenses/incident		1.16	Burglary/Breaking & Entering	35	8	3		
Group B Arrests			Counterfeiting/Forgery	6	3	1		
)ffense	Adult	Juvenile	Destruction/Damage/Vandalism of Property	73	28	6		
			Embezzlement	3	2	2		
ad Checks	5		Extortion/Blackmail	1	0	0		
urfew/Loitering/Vagrancy Violations	0	0		37	12	5		
isorderly Conduct	2	0		4	1	0		
riving Under the Influence	43	0	Impersonation Welfare Fraud	1	0	1		
runkenness	0	0	Wire Fraud	1	0	0		
amily Offenses (Nonviolent)	0		Identity Theft	0	0	0		
quor Law Violations	8	0		0	0	0		
		0	Pohhani	0	0	0		
eeping Tom	0		Pocket-picking	0	0	0		
unaway	0	0	Purse-snatching	0	0	0		
respass of Real Property	5	0	Shoplifting	7	6	4		
ll Other Offenses	99	0	Theft From Building	25	12	5		
otal Group B	162	0		0	0	0		
			Theft From Motor Vehicle	20	5	2		
			Theft of Motor Vehicle Parts/Accessories All Other Larceny	0 45	0	5		
			Motor Vehicle Theft	45	15	0		
			Stolen Property Offenses	2	0	1		
			Crimes Against Society					
			Drug/Narcotic Violations	25	21	15		
			Drug Equipment Violations	12	11	6		
			Betting/Wagering	0	0	0		
			Operating/Promoting/Assisting Gambling	0	0	0		
			Gambling Equipment Violations	0	0	0		
			Sports Tampering	0	0	0		
			Pornography/Obscene Material	3	1	0		
			Prostitution	0	0	0		
			Assisting or Promoting Prostitution	0	0	0		
			Purchasing Prostitution	0	0	0		
			Weapon Law Violations	3	3	3		
			Animal Cruelty	0	0	0		

^(*) Offenses are counted using the FBI Units of Count for Crime
(**) The 'Arrests' column shows arrests made for incidents during the selected period, regardless of arrest date. Arrest counts for the same period may change over time.

2019 December - February		10 522		Offens	es (*)	Arrest	5 (**)
2018 Population Estimate		18,523	Group A Offenses	Reported	Cleared	Adult	Juvenile
Offense Overview			Crimes Against Persons	,			
Offense Total		1 606	Murder and Nonnegligent Manslaughter	0	0	0	
		1,696	Negligent Manslaughter	0	0	0	
Number Cleared		1,000	Kidnapping/Abduction	1	1	0	
Percent Cleared		58.96 %	Rape	20	14	2	
Group A Crimes per 100,000		9,156.2	Sodomy	2	0	0	
population		•	Sexual Assault With An Object	0	0	0	
			Fondling	8	6	2	
Arrest Overview			Incest	3	1	0	
		000	Statutory Rape	1	1	0	
Total Arrests		986	Aggravated Assault	30	26	14	
Adult Arrests		906	Simple Assault	319	241	75	
Juvenile Arrests		80	Intimidation	137	85	21	
Unknown Age		0	Human Trafficking, Commercial Sex Acts Human Trafficking, Involuntary Servitude	0	0	0	
-			Crimes Against Property	U		0	
Arrests per 100,000 population		5,323.1	Arson	0	0	0	
			Bribery	0	0	0	
Average number offenses/incident		1.16	Burglary/Breaking & Entering	64	15	4	
Constant			Counterfeiting/Forgery	47	29	10	
Group B Arrests			Destruction/Damage/Vandalism of Property	215	104	38	
Offense	Adult	Juvenile	Embezzlement	16	10	10	
ad Checks	5	0	Extortion/Blackmail	5	1	0	
urfew/Loitering/Vagrancy Violations	0	0	False Pretenses/Swindle/Confidence Game	77	29	11	
isorderly Conduct	27	1		29	9	4	
riving Under the Influence	84	0	Impersonation	4	3	1	
runkenness	1		. Welfare Fraud	3	3	1	
amily Offenses (Nonviolent)			Wire Fraud	0	0	0	
	2		Identity Theft	1	0	0	
iquor Law Violations	33	22	Pohhani	10	7	2	
eeping Tom	1	0	Pocket-picking	0	0	0	
unaway	0	0		0	0	0	
respass of Real Property	49	0	Shoplifting	224	186	145	
II Other Offenses	266		Theft From Building	175	69	20	
otal Group B	468	32	Theft From Coin Operated Machine or Device	0	0	0	
otal Group B	400		Theft From Motor Vehicle	76	25	7	
			Theft of Motor Vehicle Parts/Accessories	3	0	0	
			All Other Larceny	82	27	12	
			Motor Vehicle Theft	27	17	2	
			Stolen Property Offenses	4	4	2	
			Crimes Against Society				
			Drug/Narcotic Violations	76	64	46	
			Drug Equipment Violations	17	15	7	
			Betting/Wagering	0	0	0	
			Operating/Promoting/Assisting Gambling	0		0	
			Gambling Equipment Violations	0	0	0	
			Sports Tampering Pornography/Obscene Material	6	1	1	
			Prostitution	2		0	
			Assisting or Promoting Prostitution	0		0	
			Purchasing Prostitution	0	0	0	
			Weapon Law Violations	11	5	1	
			•				
			Animal Cruelty	0	0	0	

^(*) Offenses are counted using the FBI Units of Count for Crime

^(**) The 'Arrests' column shows arrests made for incidents during the selected period, regardless of arrest date. Arrest counts for the same period may change over time.

018 Population Estimate		16,729		Offens	es (*)	Arrests	5 (**)
1018 Population Estimate		16,729	Group A Offenses	Reported	Cleared	Adult	Juvenile
Offense Overview			Crimes Against Persons				
Offense Total		1.174	Murder and Nonnegligent Manslaughter	0	0	0	
		•	Negligent Manslaughter	0	0	0	
Number Cleared		612	Kidnapping/Abduction	0	0	0	
Percent Cleared		52.13 %	Rape	13	1	1	
Group A Crimes per 100,000		7,017.8	Sodomy	0	0	0	
opulation			Sexual Assault With An Object	0	0	0	
			Fondling	11	1	1	
Arrest Overview			Incest	1	1	1	
Total Arrests		1 244	Statutory Rape	4	0	0	
		1,244	Aggravated Assault	12	6	5	
Adult Arrests		1,153	Simple Assault Intimidation	186 64	142	94	
Juvenile Arrests		91	Human Trafficking, Commercial Sex Acts	0	0	0	
Unknown Age		0	Human Trafficking, Involuntary Servitude	0	0	0	
•		7,436.2	Crimes Against Property	- i			
Arrests per 100,000 population		7,430.2	Arson	2	2	2	
			Bribery	0	0	0	
verage number offenses/incident		1.10	Burglary/Breaking & Entering	52	7	4	
roup B Arrests			Counterfeiting/Forgery	21	5	4	
			Destruction/Damage/Vandalism of Property	143	53	23	
ffense	Adult	Juvenile	Embezzlement	0	0	0	
d Checks	1	0	Extortion/Blackmail	1	0	0	
rfew/Loitering/Vagrancy Violations	0	0		38	22	18	
sorderly Conduct	22	1	Credit Card/Automated Teller Machine Fraud	22	4	1	
iving Under the Influence	268	2	Impersonation	0	0	0	
unkenness	0		Welfare Fraud Wire Fraud	0	0	0	
mily Offenses (Nonviolent)	1	0		1	0	0	
				0	0	0	
quor Law Violations	47	19	Robbery	5	2	2	
eping Tom	0	0	Pocket-picking	0	0	0	
naway	0	0	Purse-snatching	0	0	0	
espass of Real Property	29	2	Shoplifting	173	138	117	
Other Offenses	366	8	Theft From Building	1	0	0	
otal Group B	734	32	Theft From Coin Operated Machine or Device	0	0	0	
			Theft From Motor Vehicle	87	12	9	
			Theft of Motor Vehicle Parts/Accessories	0	0	0	
			All Other Larceny	219	63	60	
			Motor Vehicle Theft	17	7	3	
			Stolen Property Offenses Crimes Against Society	0	0	0	
					70		
			Drug/Narcotic Violations	80	78	51	
			Drug Equipment Violations Betting/Wagering	18	18	0	
			Operating/Promoting/Assisting Gambling	0	0	0	
			Gambling Equipment Violations	0	0	0	
			Sports Tampering	0	0	0	
			Pornography/Obscene Material	0	0	0	
			Prostitution	0	0	0	
			Assisting or Promoting Prostitution	0	0	0	
			Purchasing Prostitution	0	0	0	
			Weapon Law Violations	3	2	1	

^(*) Offenses are counted using the FBI Units of Count for Crime
(**) The 'Arrests' column shows arrests made for incidents during the selected period, regardless of arrest date. Arrest counts for the same period may change over time.

	Oakia	ma PD - N	ME0060500 - NIBRS Agency Crime Over	new - 2018			
2018 Population Estimate		6,253		Offens	es (*)	Arrest	s (**)
			Group A Offenses	Reported	Cleared	Adult	Juvenile
Offense Overview			Crimes Against Persons				
Offense Total		143	Murder and Nonnegligent Manslaughter	0	0	0	(
Number Cleared		53	Negligent Manslaughter	0		0	(
			Kidnapping/Abduction	0		0	(
Percent Cleared		37.06 %	Rape	1		0	(
Group A Crimes per 100,000		2,286.9	Sodomy	0		0	
population			Sexual Assault With An Object Fondling	0		0	(
			Incest	1		0	
Arrest Overview			Statutory Rape	2		0	
Total Arrests		113	Aggravated Assault	1		1	(
Adult Arrests		85	Simple Assault	22	15	8	
			Intimidation	6	4	1	1
Juvenile Arrests		28	Human Trafficking, Commercial Sex Acts	0	0	0	(
Unknown Age		0	Human Trafficking, Involuntary Servitude	0	0	0	(
Arrests per 100,000 population		1,807.1	Crimes Against Property				
			Arson	2		0	1
Average number offenses/incident		1.09	Bribery	0		0	(
			Burglary/Breaking & Entering	7		1	(
Group B Arrests			Counterfeiting/Forgery	2		1	
Offense	Adult	Juvenile	Destruction/Damage/Vandalism of Property	28	9	5	1
Bad Checks	0		Embezzlement Extortion/Blackmail	0		0	
		0		9		1	
Curfew/Loitering/Vagrancy Violations	0		Credit Card/Automated Teller Machine Fraud	1		0	0
Disorderly Conduct	3	1	Impersonation	0		0	
Driving Under the Influence	20	0	Welfare Fraud	0		0	-
Drunkenness	0	0	Wire Fraud	0	0	0	(
Family Offenses (Nonviolent)	0	0	Identity Theft	0	0	0	0
Liquor Law Violations	1	4	Hacking/Computer Invasion	0	0	0	(
Peeping Tom	0	0	Robbery	0	0	0	(
Runaway	0	0	Pocket-picking	0	0	0	(
•		_	Purse-snatching	0	0	0	(
Trespass of Real Property	3	0	F	0		0	(
All Other Offenses	31		Theft From Building	1	0	0	
Total Group B	58	14	Theft From Coin Operated Machine or Device Theft From Motor Vehicle	0		0	
			Theft of Motor Vehicle Parts/Accessories	0		0	
			All Other Larceny	42	9	4	3
			Motor Vehicle Theft	3	2	1	-
			Stolen Property Offenses	0	0	0	(
			Crimes Against Society				
			Drug/Narcotic Violations	6	5	2	3
			Drug Equipment Violations	3		1	
			Betting/Wagering	0	0	0	0
			Operating/Promoting/Assisting Gambling	0	0	0	(
			Gambling Equipment Violations	0	0	0	0
			Sports Tampering	0		0	
			Pornography/Obscene Material	1		0	
			Prostitution	0		0	
			Assisting or Promoting Prostitution	0		0	
			Purchasing Prostitution	0		0	
			Weapon Law Violations	0		0	
			Animal Cruelty				
			Total Group A Offenses	143	53	27	1

^(*) Offenses are counted using the FBI Units of Count for Crime
(**) The 'Arrests' column shows arrests made for incidents during the selected period, regardless of arrest date. Arrest counts for the same period may change over time.

	WICHIII	outil FD -	ME0060600 - NIBRS Agency Crime Ove	1 VIEW - 2018			
2018 Population Estimate		4,103		Offens	es (*)	Arrests	; (**)
			Group A Offenses	Reported	Cleared	Adult	Juvenile
Offense Overview			Crimes Against Persons				
Offense Total		35	Murder and Nonnegligent Manslaughter	0	0	0	
Number Cleared		21	Negligent Manslaughter	0		0	
			Kidnapping/Abduction	0		0	
Percent Cleared		60.00 %	Rape	2		0	
Group A Crimes per 100,000		853.0	Sodomy Sexual Assault With An Object	0		0	
population			Fondling	0		0	
			Incest	0		0	
Arrest Overview			Statutory Rape	1		1	
Total Arrests		64	Aggravated Assault	0	0	0	
Adult Arrests		63	Simple Assault	11	10	9	
Juvenile Arrests		1	Intimidation	0	0	0	
			Human Trafficking, Commercial Sex Acts	0		0	
Unknown Age		0	Human Trafficking, Involuntary Servitude	0	0	0	
Arrests per 100,000 population		1,559.8	Crimes Against Property				
			Arson	0		0	
Average number offenses/incident		1.17	Bribery	0		0	
			Burglary/Breaking & Entering	0		0	
Group B Arrests			Counterfeiting/Forgery Destruction/Damage/Vandalism of Property	4		1	
Offense	Adult	Juvenile	Embezzlement	0		0	
Bad Checks	1	0		0		0	
Curfew/Loitering/Vagrancy Violations	0	0		1	0	0	
Disorderly Conduct	0	0	Credit Card/Automated Teller Machine Fraud	0	0	0	
Driving Under the Influence	16		Impersonation	0	0	0	
		0	Welfare Fraud	0	0	0	
Drunkenness	0		Wire Fraud	0		0	
Family Offenses (Nonviolent)	0	0		0		0	
Liquor Law Violations	0	0		0		0	
Peeping Tom	0	0	Robbery Pocket-picking	0		0	
Runaway	0	0	Purse-snatching	0		0	
Trespass of Real Property	0	0	_	0		0	
All Other Offenses	33		Theft From Building	1		0	
Total Group B	50	1	Theft From Coin Operated Machine or Device	0	0	0	
Total Group D			Theft From Motor Vehicle	2	0	0	
			Theft of Motor Vehicle Parts/Accessories	0	0	0	
			All Other Larceny	9		0	
			Motor Vehicle Theft	1	1	0	
			Stolen Property Offenses	0	0	0	
			Crimes Against Society				
			Drug/Narcotic Violations	0		0	
			Drug Equipment Violations Betting/Wagering	0		0	
			Operating/Promoting/Assisting Gambling	0		0	
			Gambling Equipment Violations	0		0	
			Sports Tampering	0		0	
			Pornography/Obscene Material	1		0	
			Prostitution	0	0	0	
			Prostitution Assisting or Promoting Prostitution	0		0	
					0		
			Assisting or Promoting Prostitution Purchasing Prostitution Weapon Law Violations	0 0 0	0 0 0	0 0 0	(
			Assisting or Promoting Prostitution Purchasing Prostitution	0	0 0 0	0	

^(*) Offenses are counted using the FBI Units of Count for Crime
(**) The 'Arrests' column shows arrests made for incidents during the selected period, regardless of arrest date. Arrest counts for the same period may change over time.

2018 Population Estimate		7,589		Offens	Offenses (*)		s (**)
2020 i opaladon Estimate		,,505	Group A Offenses	Reported	Cleared	Adult	Juvenile
Offense Overview			Crimes Against Persons				
Offense Total		288	Murder and Nonnegligent Manslaughter	0	0	0	
			Negligent Manslaughter	0	0	0	
Number Cleared		113	Kidnapping/Abduction	0	0	0	
Percent Cleared		39.24 %	Rape	3	1	1	
Group A Crimes per 100,000		3,795.0	Sodomy	0	0	0	
population			Sexual Assault With An Object	0	0	0	
			Fondling	0	0	0	
Arrest Overview			Incest	0	0	0	
Total Arrests		367	Statutory Rape	0	0	0	
			Aggravated Assault	2	2	2	
Adult Arrests		324	Simple Assault Intimidation	52 16	33	23	
Juvenile Arrests		43	Human Trafficking, Commercial Sex Acts	0	0	0	
Unknown Age		0	Human Trafficking, Involuntary Servitude	0	0	0	
•			Crimes Against Property	- i		· · · · ·	
Arrests per 100,000 population		4,835.9	Arson	2	0	0	
			Bribery	0	0	0	
Average number offenses/incident		1.24	Burglary/Breaking & Entering	11	1	0	
Group B Arrests			Counterfeiting/Forgery	3	0	0	
			Destruction/Damage/Vandalism of Property	56	18	4	
Offense	Adult	Juvenile	Embezzlement	0	0	0	
Bad Checks	1	0	Extortion/Blackmail	1	0	0	
Curfew/Loitering/Vagrancy Violations	0	0	False Pretenses/Swindle/Confidence Game	14	2	3	
Disorderly Conduct	4	1	Credit Card/Automated Teller Machine Fraud	12	3	3	
Driving Under the Influence	94	0	Impersonation	0	0	0	
Drunkenness	1		Welfare Fraud	0	0	0	
			Wire Fraud	0	0	0	
amily Offenses (Nonviolent)	0	_	Identity Theft Hacking/Computer Invasion	0	0	0	
iquor Law Violations	12	2	Robbery	2	2	2	
Peeping Tom	0	0	Pocket-picking	0	0	0	
Runaway	0	0	Purse-snatching	0	0	0	
respass of Real Property	3	2	Shoplifting	3	2	1	
All Other Offenses	151		Theft From Building	0	0	0	
Total Group B	266	22	Theft From Coin Operated Machine or Device	0	0	0	
Total Group D	200		Theft From Motor Vehicle	15	4	2	
			Theft of Motor Vehicle Parts/Accessories	0	0	0	
			All Other Larceny	59	14	6	
			Motor Vehicle Theft	5	2	1	
			Stolen Property Offenses	0	0	0	
			Crimes Against Society				
			Drug/Narcotic Violations	25	20	8	
			Drug Equipment Violations	6	5	2	
			Betting/Wagering	0		0	
			Operating/Promoting/Assisting Gambling	0		0	
			Gambling Equipment Violations	0	0	0	
			Sports Tampering Pornography/Obscene Material	0	0	0	
			Prostitution	0		0	
			Assisting or Promoting Prostitution	0		0	
			Purchasing Prostitution	0	0	0	
			Weapon Law Violations	1		0	
			Animal Cruelty	0	0	0	

^(*) Offenses are counted using the FBI Units of Count for Crime

^(**) The 'Arrests' column shows arrests made for incidents during the selected period, regardless of arrest date. Arrest counts for the same period may change over time.

2019 Deculation France	Estimate 31,688			Offens	es (*)	Arrests (**)		
2018 Population Estimate		31,688	Group A Offenses	Reported	Cleared	Adult	Juvenile	
Offense Overview			Crimes Against Persons	Reported	Cleared	Addit	Juvenne	
			_	0	0	0		
Offense Total		960	Murder and Nonnegligent Manslaughter Negligent Manslaughter	0	0	0		
Number Cleared		539	Kidnapping/Abduction	0	0	0		
Percent Cleared		56.15 %	Rape	8	2	1		
Group A Crimes per 100,000		3,029.5	Sodomy	3	2	0		
population		3,023.3	Sexual Assault With An Object	0	0	0		
			Fondling	8	1	0		
Arrest Overview			Incest	0	0	0		
			Statutory Rape	3	1	0		
Total Arrests		663	Aggravated Assault	10	9	9		
Adult Arrests		633	Simple Assault	232	214	86		
Juvenile Arrests		30	Intimidation	89	77	21		
Unknown Age		0	Human Trafficking, Commercial Sex Acts	0	0	0		
-			Human Trafficking, Involuntary Servitude Crimes Against Property	0	0	U		
Arrests per 100,000 population		2,092.3		0	0	0		
			Arson Bribery	0	0	0		
Average number offenses/incident		1.10	Burglary/Breaking & Entering	85	24	16		
			Counterfeiting/Forgery	2	1	1		
Group B Arrests			Destruction/Damage/Vandalism of Property	176	67	17		
Offense	Adult	Juvenile	Embezzlement	0	0	0		
ad Checks	5	0	Extortion/Blackmail	0	0	0		
urfew/Loitering/Vagrancy Violations	0	0	False Pretenses/Swindle/Confidence Game	19	4	1		
isorderly Conduct	17	0	Credit Card/Automated Teller Machine Fraud	6	0	0		
riving Under the Influence	82	0	Impersonation	0	0	0		
runkenness			Welfare Fraud	0	0	0		
	0		Wire Fraud	0	0	0		
amily Offenses (Nonviolent)	1	0		0	0	0		
iquor Law Violations	14	9		0	0	0		
eeping Tom	0	0	Robbery	5	3 0	3		
unaway	0	0	Pocket-picking Purse-snatching	0	0	0		
respass of Real Property	7	0	_	1	0	0		
Il Other Offenses	288		Theft From Building	22	22	2		
	414	16	Theft From Coin Operated Machine or Device	0	0	0		
otal Group B	414	10	Theft From Motor Vehicle	24	2	0		
			Theft of Motor Vehicle Parts/Accessories	0	0	0		
			All Other Larceny	189	48	21		
			Motor Vehicle Theft	26	17	6		
			Stolen Property Offenses	0	0	0		
			Crimes Against Society					
			Drug/Narcotic Violations	35	32	31		
			Drug Equipment Violations	10	8	2		
			Betting/Wagering	0	0	0		
			Operating/Promoting/Assisting Gambling	0	0	0		
			Gambling Equipment Violations	0	0	0		
			Sports Tampering	0	0	0		
			Pornography/Obscene Material	5	3	0		
			Prostitution Assisting or Promoting Prostitution	0	0	0		
			Purchasing Prostitution	0	0	0		
			Weapon Law Violations	2	2	2		
			Tresport con Trolacions					
			Animal Cruelty	0	0	0		

^(*) Offenses are counted using the FBI Units of Count for Crime
(**) The 'Arrests' column shows arrests made for incidents during the selected period, regardless of arrest date. Arrest counts for the same period may change over time.

2018 Population Estimate		8,223			Offenses (*)		
			Group A Offenses	Reported	Cleared	Adult	Juvenik
Offense Overview			Crimes Against Persons				
Offense Total		675	Murder and Nonnegligent Manslaughter	0	0	0	
Number Cleared			Negligent Manslaughter	0	0	0	
		265	Kidnapping/Abduction	0	0	0	
Percent Cleared		39.26 %	Rape	13	1	1	
Group A Crimes per 100,000		8,208.7	Sodomy	0	0	0	
population			Sexual Assault With An Object	0	0	0	
			Fondling Incest	12	5	0	
Arrest Overview			Statutory Rape	1		0	
Total Arrests		429	Aggravated Assault	11	8	7	
Adult Arrests		397	Simple Assault	134	83	58	
			Intimidation	43	18	7	
Juvenile Arrests		32	Human Trafficking, Commercial Sex Acts	0	0	0	
Unknown Age		0	Human Trafficking, Involuntary Servitude	0	0	0	
Arrests per 100,000 population		5,217.1	Crimes Against Property				
			Arson	3	0	0	
Average number offenses/incident		1.11	Bribery	0		0	
			Burglary/Breaking & Entering	31	6	6	
Group B Arrests			Counterfeiting/Forgery	7	2	2	
ffense	Adult	Juvenile	Destruction/Damage/Vandalism of Property Embezzlement	120	42	19	
ad Checks	8		Extortion/Blackmail	0	0	0	
urfew/Loitering/Vagrancy Violations	0	0		14	5	3	
, , ,			Credit Card/Automated Teller Machine Fraud	1	0	0	
isorderly Conduct	18	1	Impersonation	0	0	0	
riving Under the Influence	54	1	Welfare Fraud	0	0	0	
runkenness	0	0	Wire Fraud	0	0	0	
amily Offenses (Nonviolent)	0	0	Identity Theft	0	0	0	
quor Law Violations	17	1	Hacking/Computer Invasion	0	0	0	
eeping Tom	0	0	Robbery	1	0	0	
unaway	0	0	Pocket-picking	0	0	0	
espass of Real Property	13	0	Purse-snatching	0	0	0	
Other Offenses	124		Shoplifting Theft From Building	5	4 0	1	
				0		0	
otal Group B	234	6	Theft From Motor Vehicle	36	3	2	
			Theft of Motor Vehicle Parts/Accessories	0	0	0	
			All Other Larceny	192	50	42	
			Motor Vehicle Theft	6	1	0	
			Stolen Property Offenses	0	0	0	
			Crimes Against Society				
			Drug/Narcotic Violations	29	26	7	
			Drug Equipment Violations	10		2	
			Betting/Wagering	0		0	
			Operating/Promoting/Assisting Gambling	0		0	
			Gambling Equipment Violations	0		0	
			Sports Tampering Pornography/Obscene Material	5		0	
			Prostitution	0		0	
			Assisting or Promoting Prostitution	1		0	
			Purchasing Prostitution	0		0	
			Weapon Law Violations	0		0	

^(*) Offenses are counted using the FBI Units of Count for Crime

^(**) The 'Arrests' column shows arrests made for incidents during the selected period, regardless of arrest date. Arrest counts for the same period may change over time.

2018 Population Estimate		21,519		Offens	es (*)	Arrests	5 (**)
2016 Population Estimate		21,515	Group A Offenses	Reported	Cleared	Adult	Juvenik
Offense Overview			Crimes Against Persons				
O# T-+-!		1.004	Murder and Nonnegligent Manslaughter	0	0	0	
Offense Total		1,864	Negligent Manslaughter	0	0	0	
Number Cleared		778	Kidnapping/Abduction	0	0	0	
Percent Cleared		41.74 %	Rape	15	3	2	
Group A Crimes per 100,000		8,662.1	Sodomy	1	0	0	
opulation		-,	Sexual Assault With An Object	0	0	0	
			Fondling	18	5	1	
Arrest Overview			Incest	0	0	0	
			Statutory Rape	8	0	1	
Total Arrests		1,191	Aggravated Assault	39	29	28	
Adult Arrests		1,083	Simple Assault	371	219	160	
Juvenile Arrests		108	Intimidation	147	63	38	
Unknown Age		0	Human Trafficking, Commercial Sex Acts	0	0	0	
_			Human Trafficking, Involuntary Servitude Crimes Against Property	U	U	0	
Arrests per 100,000 population		5,534.6	Arson	4	2	1	
			Bribery	0	0	0	
verage number offenses/incident		1.12	Burglary/Breaking & Entering	75	13	10	
			Counterfeiting/Forgery	53	15	13	
Group B Arrests			Destruction/Damage/Vandalism of Property	209	74	30	
ffense	Adult	Juvenile	Embezzlement	0	0	0	
nd Checks	2	0	Extortion/Blackmail	5	0	0	
urfew/Loitering/Vagrancy Violations	0	0	False Pretenses/Swindle/Confidence Game	44	6	5	
sorderly Conduct	34	3	Credit Card/Automated Teller Machine Fraud	35	4	1	
riving Under the Influence	93	0	Impersonation	0	0	0	
runkenness			. Welfare Fraud	0	0	0	
	0		Wire Fraud	0	0	0	
mily Offenses (Nonviolent)	0		Identity Theft	0	0	0	
quor Law Violations	60	8	Dahhani	9	3	0	
eeping Tom	0	0	Pocket-picking	1	0	0	
unaway	0	0		0	0	0	
espass of Real Property	62	0		150	110	98	
l Other Offenses	317		Theft From Building	100	7	7	
otal Group B	568	22		1	0	0	
rtal Group b	300		Theft From Motor Vehicle	125	11	4	
			Theft of Motor Vehicle Parts/Accessories	6	0	0	
			All Other Larceny	216	37	26	
			Motor Vehicle Theft	25	4	2	
			Stolen Property Offenses	8	3	2	
			Crimes Against Society				
			Drug/Narcotic Violations	116	103	64	
			Drug Equipment Violations	62	56	14	
			Betting/Wagering	0	0	0	
			Operating/Promoting/Assisting Gambling	0	0	0	
			Gambling Equipment Violations	0	0	0	
			Sports Tampering	0	0	0	
			Pornography/Obscene Material Prostitution	5 1	0	0	
			Assisting or Promoting Prostitution	1		0	
			Purchasing Prostitution	0	0	0	
			Weapon Law Violations	14	11	7	
			Animal Cruelty	0	0	0	

^(*) Offenses are counted using the FBI Units of Count for Crime

^(**) The 'Arrests' column shows arrests made for incidents during the selected period, regardless of arrest date. Arrest counts for the same period may change over time.

	Kitte	ry PD - M	E0160200 - NIBRS Agency Crime Overv	iew - 2018			
2018 Population Estimate		9,755		Offens	es (*)	Arrests	: (**)
•			Group A Offenses	Reported	Cleared	Adult	Juvenile
Offense Overview			Crimes Against Persons				
Offense Total		226	Murder and Nonnegligent Manslaughter	0	0	0	(
Number Cleared		97	Negligent Manslaughter	0		0	(
Percent Cleared		42.92 %	Kidnapping/Abduction	0		0	
			Rape	0		0	
Group A Crimes per 100,000 population		2,316.8	Sodomy Sexual Assault With An Object	0	0	0	
population			Fondling	0		0	
			Incest	0	0	0	(
Arrest Overview			Statutory Rape	0	0	0	(
Total Arrests		214	Aggravated Assault	6	6	5	(
Adult Arrests		193	Simple Assault	27	18	16	1
Juvenile Arrests		21	Intimidation	14	8	4	1
Unknown Age		0	Human Trafficking, Commercial Sex Acts Human Trafficking, Involuntary Servitude	0	0	0	
-			Crimes Against Property	Ü	0	0	,
Arrests per 100,000 population		2,193.7	Arson	0	0	0	
			Bribery	1		0	
Average number offenses/incident		1.06	Burglary/Breaking & Entering	10	2	2	(
Group B Arrests			Counterfeiting/Forgery	2	0	0	(
Offense	Adult	Juvenile	Destruction/Damage/Vandalism of Property	26	5	1	1
			Embezzlement	0		0	(
Bad Checks	1		Extortion/Blackmail	0		0	
Curfew/Loitering/Vagrancy Violations	0	0	False Pretenses/Swindle/Confidence Game Credit Card/Automated Teller Machine Fraud	7	0	0	
Disorderly Conduct	6	0	Impersonation	0		0	0
Driving Under the Influence	42	0	Welfare Fraud	0		0	0
Drunkenness	0	0	Wire Fraud	0	0	0	0
Family Offenses (Nonviolent)	0	0	Identity Theft	0	0	0	0
Liquor Law Violations	3	3	Hacking/Computer Invasion	0	0	0	0
Peeping Tom	0	0	Robbery	1		1	C
Runaway	0	0	Pocket-picking	0		0	0
Trespass of Real Property	2	0	Purse-snatching Shoplifting	9		9	1
All Other Offenses	69		Theft From Building	1		2	
Total Group B	123	4	Theft From Coin Operated Machine or Device	0		0	0
Total Group B	123		Theft From Motor Vehicle	2	0	0	0
			Theft of Motor Vehicle Parts/Accessories	0	0	0	0
			All Other Larceny	83	25	17	8
			Motor Vehicle Theft	2	2	0	2
			Stolen Property Offenses	4	2	1	C
			Crimes Against Society				
			Drug/Narcotic Violations	21		11 0	3
			Drug Equipment Violations	2	0		
			Betting/Wagering	n	0	0	
			Betting/Wagering Operating/Promoting/Assisting Gambling	0		0	
			Betting/Wagering Operating/Promoting/Assisting Gambling Gambling Equipment Violations		0		0
			Operating/Promoting/Assisting Gambling	0	0	0	0
			Operating/Promoting/Assisting Gambling Gambling Equipment Violations	0 0 0	0 0 0	0	0
			Operating/Promoting/Assisting Gambling Gambling Equipment Violations Sports Tampering Pornography/Obscene Material Prostitution	0 0 0 0	0 0 0 0	0 0 0 0	C C C
			Operating/Promoting/Assisting Gambling Gambling Equipment Violations Sports Tampering Pornography/Obscene Material Prostitution Assisting or Promoting Prostitution	0 0 0 0 0	0 0 0 0 0	0 0 0 0	0 0 0
			Operating/Promoting/Assisting Gambling Gambling Equipment Violations Sports Tampering Pornography/Obscene Material Prostitution Assisting or Promoting Prostitution Purchasing Prostitution	0 0 0 0 0	0 0 0 0 0	0 0 0 0 0	0 0 0 0 0
			Operating/Promoting/Assisting Gambling Gambling Equipment Violations Sports Tampering Pornography/Obscene Material Prostitution Assisting or Promoting Prostitution	0 0 0 0 0	0 0 0 0 0 0	0 0 0 0	0 0 0 0

^(*) Offenses are counted using the FBI Units of Count for Crime

^(**) The 'Arrests' column shows arrests made for incidents during the selected period, regardless of arrest date. Arrest counts for the same period may change over time.

				Offens	os (*)	Arrest	(**)
2018 Population Estimate		8,890					
0"			Group A Offenses	Reported	Cleared	Adult	Juvenile
Offense Overview			Crimes Against Persons				
Offense Total		494	Murder and Nonnegligent Manslaughter	0	0	0	
Number Cleared		206	Negligent Manslaughter	0	0	0	
Percent Cleared		41.70 %	Kidnapping/Abduction	2	1 0	0	
			Rape Sodomy	0	0	0	
Group A Crimes per 100,000 population		5,556.8	Sexual Assault With An Object	0	0	0	
population			Fondling	5	0	0	
			Incest	0	0	0	
Arrest Overview			Statutory Rape	1	1	1	
Total Arrests		613	Aggravated Assault	16	10	9	
Adult Arrests		556	Simple Assault	86	66	51	
Juvenile Arrests		57	Intimidation	52	23	15	
			Human Trafficking, Commercial Sex Acts	0	0	0	
Unknown Age		0	Human Trafficking, Involuntary Servitude	0	0	0	
Arrests per 100,000 population		6,895.4	Crimes Against Property				
			Arson	1	1	1	
Average number offenses/incident		1.10	Bribery	0	0	0	
			Burglary/Breaking & Entering	9	3	2	
Group B Arrests			Counterfeiting/Forgery	15	3	2	
Offense	Adult	Juvenile	Destruction/Damage/Vandalism of Property Embezzlement	48	20	11 0	
ad Checks	0	0	Extortion/Blackmail	1	0	0	
	0		False Pretenses/Swindle/Confidence Game	23	2	1	
urfew/Loitering/Vagrancy Violations	_		Credit Card/Automated Teller Machine Fraud	4		0	
isorderly Conduct	34	8	Impersonation	6	4	0	
Priving Under the Influence	18	1	Welfare Fraud	1	1	0	
runkenness	0	0	Wire Fraud	0	0	0	
amily Offenses (Nonviolent)	1		Identity Theft	0	0	0	
iquor Law Violations	246	25	Hacking/Computer Invasion	0	0	0	
eeping Tom	0	0	Robbery	4	2	2	
Runaway	0	0	Pocket-picking	0	0	0	
•			Purse-snatching	0	0	0	
respass of Real Property	11		Shoplifting	5	2	2	
All Other Offenses	104	1	Theft From Building	0	0	0	
Total Group B	414	36	Theft From Coin Operated Machine or Device	0	0	0	
			Theft From Motor Vehicle Theft of Motor Vehicle Parts/Accessories	19	0	0	
			All Other Larceny	123	15	13	
			Motor Vehicle Theft	10	1	0	
			Stolen Property Offenses	0	0	0	
			Crimes Against Society				
			Drug/Narcotic Violations	52	46	30	
			Drug Equipment Violations	3		1	
			Betting/Wagering	0		0	
			Operating/Promoting/Assisting Gambling	0		0	
			Gambling Equipment Violations	0		0	
			Sports Tampering	0	0	0	
			Pornography/Obscene Material	1	0	0	
			Prostitution	1	0	0	
			Assisting or Promoting Prostitution	0	0	0	
			Purchasing Prostitution	0	0	0	
			Weapon Law Violations	1	1	1	
			Animal Cruelty	0	0	0	

^(*) Offenses are counted using the FBI Units of Count for Crime

^(**) The 'Arrests' column shows arrests made for incidents during the selected period, regardless of arrest date. Arrest counts for the same period may change over time.

2018 Population Estimate		10 630		Offens	es (*)	Arrest	5 (**)
2018 Population Estimate		19,628	Group A Offenses	Reported	Cleared	Adult	Juvenile
Offense Overview			Crimes Against Persons	перепте	0.00.00	71001	201211112
O# T!		000	Murder and Nonnegligent Manslaughter	1	0	0	
Offense Total		902	Negligent Manslaughter	0		0	
Number Cleared		243	Kidnapping/Abduction	0		0	
Percent Cleared		26.94 %	Rape	6	2	0	
Group A Crimes per 100,000		4,595.5	Sodomy	0	0	0	
population		•	Sexual Assault With An Object	0	0	0	
			Fondling	2	1	0	
Arrest Overview			Incest	0		0	
		524	Statutory Rape	2		2	
Total Arrests		531	Aggravated Assault	10	7	7	
Adult Arrests		508	Simple Assault	140	67	39	
Juvenile Arrests		23	Intimidation Human Trafficking, Commercial Sex Acts	142	16	7	
Unknown Age		0	Human Trafficking, Involuntary Servitude	1		1	
•			Crimes Against Property				
Arrests per 100,000 population		2,705.3	Arson	2	0	0	
			Bribery	0		0	
Average number offenses/incident		1.12	Burglary/Breaking & Entering	48	5	1	
Consum D. Annuado			Counterfeiting/Forgery	27	7	6	
Group B Arrests			Destruction/Damage/Vandalism of Property	107	19	9	
Offense	Adult	Juvenile	Embezzlement	3	1	0	
lad Checks	2	0	Extortion/Blackmail	3	0	0	
Curfew/Loitering/Vagrancy Violations	0	0	False Pretenses/Swindle/Confidence Game	61	6	3	
Disorderly Conduct	10	1	Credit Card/Automated Teller Machine Fraud	22	1	0	
Priving Under the Influence	121	0	Impersonation	0		0	
Orunkenness	0	0	Welfare Fraud	0		0	
			***************************************	0		0	
amily Offenses (Nonviolent)	3	0		1		0	
iquor Law Violations	4	5	Robbery	5		5	
eeping Tom	0	0	Pocket-picking	1		0	
Runaway	0	1	Purse-snatching	0		0	
respass of Real Property	10	1	Shoplifting	47	27	24	
All Other Offenses	209		Theft From Building	56	12	4	
Total Group B	359	10	Theft From Coin Operated Machine or Device	0	0	0	
			Theft From Motor Vehicle	47	5	3	
			Theft of Motor Vehicle Parts/Accessories	15	1	0	
			All Other Larceny	88	23	21	
			Motor Vehicle Theft	11	2	2	
			Stolen Property Offenses	1	0	0	
			Crimes Against Society				
			Drug/Narcotic Violations	35		11	
			Drug Equipment Violations	12		3	
			Betting/Wagering	0		0	
			Operating/Promoting/Assisting Gambling Gambling Equipment Violations	0		0	
			Sports Tampering	0		0	
			Pornography/Obscene Material	3		0	
			Prostitution	0		0	
			Assisting or Promoting Prostitution	0		0	
			Purchasing Prostitution	0		0	
			Weapon Law Violations	2	1	1	
			Asimal Caralta				
			Animal Cruelty	0	0	0	

^(*) Offenses are counted using the FBI Units of Count for Crime
(**) The 'Arrests' column shows arrests made for incidents during the selected period, regardless of arrest date. Arrest counts for the same period may change over time.

	2018 Population Estimate		21,062		Offens	es (*)	Arrests	(**)
Offense Total 1,482 Number Cleared 432 Number Cleared 43	2010 Population Estimate		22,002	Group A Offenses	Reported	Cleared	Adult	Juvenile
Offense Total 1,482	Offense Overview			Crimes Against Persons				
Number Cleared	Offense Total		1 492		1	1	1	
Percent Cleared					0	0	0	
Sodomy A Crimes per 100,000 7,036.4 Sodomy 0 0 0 0	Number Cleared		432	Kidnapping/Abduction	3	1	0	
Seval Assault With An Object	Percent Cleared		29.15 %	Rape	22	3	2	
Arrest Overview Arrest Overview Arrest Street	Group A Crimes per 100,000		7,036.4	Sodomy	0	0	0	
Arrest Overview Total Arrests Total Arrests Adult Arrests Adult Arrests Adult Arrests Arrest per 100,000 population Avarage number offenses/incident 1.13 Fribery Group B Arrests Adult Juvenile Arrests Arrests Adult Juvenile Arrests Arrests Adult Juvenile Arrests Arrests Arrests Adult Juvenile Arrests Arrests Adult Juvenile Arrests A	population			Sexual Assault With An Object	0	0	0	
Arrest Overview Adult Arrests				Fondling				
Adult Arrests	Arrest Overview							
Adult Arrests 640 Simple Assault 227 119 93 15 119	Total Associa		710					
Juvenile Arrests								
Human Trafficking, Commercial Sex Acts	Adult Arrests		640	•				
Marets per 100,000 population 3,409.0 3,409.0 Crimes Against Property 0 0 0 0 0 0 0 0 0 0 0 0 0 0 0 0 0 0	Juvenile Arrests		78					
Arrests per 100,000 population Average number offenses/incident 1.13 Arrivable Adult Juvenille Destruction/Damage/Vandalism of Property 22 5 4	Unknown Age		0					
Average number offenses/incident	-							
Private Priv	Arrests per 100,000 population		3,409.0		5	0	0	
Strough Arrests 1.13 Burglary/Breaking & Entering 76 2 2 2								
Counterfeiting/Forgery 22 5 4	Average number offenses/incident		1.13	•				
Destruction/Damage/Vandalism of Property 215	Crown B Assests				22	5	4	
ad Checks 1 0 Extortion/Blackmail 2 1 1 1 urfew/Loitering/Vagrancy Violations 0 0 False Pretenses/Swindle/Confidence Game 38 8 7 7 8 8 7 8 8 9 7 8 9 8 9 7 8 9 8 9					215	43	21	
urfew/Loitering/Vagrancy Violations 0 Palse Pretenses/Swindle/Confidence Game 38 8 7 isorderly Conduct 8 9 Credit Card/Automated Teller Machine Fraud 36 1 0 riving Under the Influence 33 0 Welfare Fraud 0 0 0 amily Offenses (Nonviolent) 0 0 Identity Theft 0 0 0 quor Law Violations 5 8 Hacking/Computer Invasion 0 0 0 eeping Tom 0 0 Robbery 9 3 3 3 eeping Tom 0 0 Pocket-picking 0 0 0 0 unaway 0 0 Pocket-picking 0 0 0 0 0 Ill Other Offenses 275 6 Theft From Building 0 0 0 0 0 0 0 0 0 0 0 0 0 0 0 0 0 0	Offense	Adult	Juvenile	Embezzlement	0	0	0	
Credit Card/Automated Teller Machine Fraud 36	ad Checks	1	0	Extortion/Blackmail	2	1	1	
Impersonation 0 0 0 0 0 0	urfew/Loitering/Vagrancy Violations	0	0	False Pretenses/Swindle/Confidence Game	38	8	7	
riving Under the Influence 33 0 Welfare Fraud 0 0 0 0 0 0 0 0 0 0 0 0 0 0 0 0 0 0 0	isorderly Conduct	8	9	Credit Card/Automated Teller Machine Fraud			0	
Welfare Fraud	riving Under the Influence	33	0	•				
amily Offenses (Nonviolent) 0 0 1 dentity Theft 0 0 0 0 0 0 0 0 0 0 0 0 0 0 0 0 0 0 0				. Welfare Fraud				
Reciping Tom 0 0 0 0 0 0 0 0 0								
Rebern O								
Pocket-picking	iquor Law Violations	5		Dahhani				
Purse-snatching 0	eeping Tom	0	0					
Shoplifting	unaway	0	0					
Other Offenses 275 6 Theft From Building 0 0 0 0 0 0 0 0 0	respass of Real Property	20	1					
Theft From Coin Operated Machine or Device	All Other Offenses	275						
Theft From Motor Vehicle 71 5 2 Theft of Motor Vehicle Parts/Accessories 6 1 1 All Other Larceny 427 117 105 Motor Vehicle Theft 23 6 3 Stolen Property Offenses 0 0 0 0 Crimes Against Society Drug/Narcotic Violations 59 43 23 Drug Equipment Violations 25 17 2 Betting/Wagering 0 0 0 0 Operating/Promoting/Assisting Gambling 1 1 0 Gambling Equipment Violations 0 0 0 0 Sports Tampering 0 0 0 0 Pornography/Obscene Material 1 0 0 Prostitution 0 0 0 Assisting or Promoting Prostitution 0 0 0 Purchasing Prostitution 0 0 0 0 Weapon Law Violations 1 1 1 1	Total Group B			The first Color Color December Marchine on Decima	0	0	0	
All Other Larceny 427 117 105 Motor Vehicle Theft 23 6 3 Stolen Property Offenses 0 0 0 Crimes Against Society Urug/Narcotic Violations 59 43 23 Drug Equipment Violations 25 17 2 Betting/Wagering 0 0 0 Operating/Promoting/Assisting Gambling 1 1 0 Gambling Equipment Violations 0 0 0 Sports Tampering 0 0 0 Pomography/Obscene Material 1 0 0 Prostitution 0 0 0 Assisting or Promoting Prostitution 0 0 0 Purchasing Prostitution 0 0 0 Weapon Law Violations 1 1 1	rotal Group B	342	24		71	5	2	
Motor Vehicle Theft 23 6 3 Stolen Property Offenses 0 0 0 Crimes Against Society Drug/Narcotic Violations 59 43 23 Drug Equipment Violations 25 17 2 Betting/Wagering 0 0 0 Operating/Promoting/Assisting Gambling 1 1 0 Gambling Equipment Violations 0 0 0 Sports Tampering 0 0 0 Pornography/Obscene Material 1 0 0 Prostitution 0 0 0 Assisting or Promoting Prostitution 0 0 0 Purchasing Prostitution 0 0 0 Weapon Law Violations 1 1 1				Theft of Motor Vehicle Parts/Accessories	6	1	1	
Stolen Property Offenses 0 0 0 Crimes Against Society Urug/Narcotic Violations 59 43 23 Drug Equipment Violations 25 17 2 Betting/Wagering 0 0 0 Operating/Promoting/Assisting Gambling 1 1 0 Gambling Equipment Violations 0 0 0 Sports Tampering 0 0 0 Pornography/Obscene Material 1 0 0 Prostitution 0 0 0 Assisting or Promoting Prostitution 0 0 0 Purchasing Prostitution 0 0 0 Weapon Law Violations 1 1 1				All Other Larceny	427	117	105	
Crimes Against Society Drug/Narcotic Violations 59 43 23 Drug Equipment Violations 25 17 2 Betting/Wagering 0 0 0 Operating/Promoting/Assisting Gambling 1 1 0 Gambling Equipment Violations 0 0 0 Sports Tampering 0 0 0 Pornography/Obscene Material 1 0 0 Prostitution 0 0 0 Assisting or Promoting Prostitution 0 0 0 Purchasing Prostitution 0 0 0 Weapon Law Violations 1 1 1				Motor Vehicle Theft		6		
Drug/Narcotic Violations 59 43 23 Drug Equipment Violations 25 17 2 Betting/Wagering 0 0 0 Operating/Promoting/Assisting Gambling 1 1 0 Gambling Equipment Violations 0 0 0 Sports Tampering 0 0 0 Pormography/Obscene Material 1 0 0 Prostitution 0 0 0 Assisting or Promoting Prostitution 0 0 0 Purchasing Prostitution 0 0 0 Weapon Law Violations 1 1 1					0	0	0	
Drug Equipment Violations 25 17 2 Betting/Wagering 0 0 0 Operating/Promoting/Assisting Gambling 1 1 0 Gambling Equipment Violations 0 0 0 Sports Tampering 0 0 0 Pornography/Obscene Material 1 0 0 Prostitution 0 0 0 Assisting or Promoting Prostitution 0 0 0 Purchasing Prostitution 0 0 0 Weapon Law Violations 1 1 1				Crimes Against Society				
Betting/Wagering 0 0 0 Operating/Promoting/Assisting Gambling 1 1 0 Gambling Equipment Violations 0 0 0 Sports Tampering 0 0 0 Pornography/Obscene Material 1 0 0 Prostitution 0 0 0 Assisting or Promoting Prostitution 0 0 0 Purchasing Prostitution 0 0 0 Weapon Law Violations 1 1 1				-	59	43	23	
Operating/Promoting/Assisting Gambling 1 1 0 Gambling Equipment Violations 0 0 0 Sports Tampering 0 0 0 Pornography/Obscene Material 1 0 0 Prostitution 0 0 0 Assisting or Promoting Prostitution 0 0 0 Purchasing Prostitution 0 0 0 Weapon Law Violations 1 1 1								
Gambling Equipment Violations 0 0 0 Sports Tampering 0 0 0 Pornography/Obscene Material 1 0 0 Prostitution 0 0 0 Assisting or Promoting Prostitution 0 0 0 Purchasing Prostitution 0 0 0 Weapon Law Violations 1 1 1								
Sports Tampering 0 0 0 Pornography/Obscene Material 1 0 0 Prostitution 0 0 0 Assisting or Promoting Prostitution 0 0 0 Purchasing Prostitution 0 0 0 Weapon Law Violations 1 1 1								
Pornography/Obscene Material								
Prostitution 0 0 0 Assisting or Promoting Prostitution 0 0 0 Purchasing Prostitution 0 0 0 Weapon Law Violations 1 1 1								
Assisting or Promoting Prostitution 0 0 0 0 Purchasing Prostitution 0 0 0 0 Weapon Law Violations 1 1 1								
Purchasing Prostitution 0 0 0 Weapon Law Violations 1 1 1								
Weapon Law Violations 1 1 1								
·								
rinner streety 1 1 1								

^(*) Offenses are counted using the FBI Units of Count for Crime

^(**) The 'Arrests' column shows arrests made for incidents during the selected period, regardless of arrest date. Arrest counts for the same period may change over time.

Crimes Against Persons	2018 Population Estimate		6,651		Offens	es (*)	Arrest	s (**)
Offense Total	2016 Population Estimate		0,031	Group A Offenses				Juvenik
Offense Total 119	Offense Overview							
Number Cleared	O# T-+-!		110		0	0	0	
Number Cleared 58.82 % Rape								
Percent Cleared S8.82	Number Cleared		70		0	0	0	
Sequal Assault With An Object	Percent Cleared		58.82 %		0	0	0	
Name Seval Assault With An Object	Group A Crimes per 100,000		1,789.2	Sodomy	0	0	0	
Trest Overview			,	Sexual Assault With An Object	0	0	0	
Statutory Rape				Fondling	2	0	0	
Total Arrests	Arrest Overview						0	
Adult Arrests 102 Simple Assault 16 11 10 10 10 10 10 10			400					
Intimidation	I otal Arrests		122					
Juvenile Arrests	Adult Arrests		102	_ ·				
Unknown Age	Juvenile Arrests		20					
1,834.3 Crimes Against Property	Unknown Age		0					
Arson	_				·		U	
Bribery Burglary Burglary	Arrests per 100,000 population		1,834.3		0	0	0	
1.12 Burglary/Breaking & Entering 9 3 1								
Counterfeiting/Forgery	Average number offenses/incident		1.12					
Destruction/Damage/Vandalism of Property	D A							
A					12	7	1	
Infew Loitering Vagrancy Violations 0	ffense	Adult	Juvenile	Embezzlement	0	0	0	
Credit Card/Automated Teller Machine Fraud	d Checks	0	0	Extortion/Blackmail	0	0	0	
Impersonation	rfew/Loitering/Vagrancy Violations	0	0	False Pretenses/Swindle/Confidence Game	4	1	0	
Weifare Fraud	sorderly Conduct	0	0	-	0	0	0	
Welfare Fraud	iving Under the Influence	28	2	-				
Mile Offenses Nonviolent 0				. Welfare Fraud				
Hacking/Computer Invasion								
Robbery								
Pocket-picking	quor Law Violations		_	Dobbons				
Purse-snatching 0	eeping Tom	0	0					
Shoplifting	ınaway	0	0					
Other Offenses	espass of Real Property	3	0					
Theft From Motor Vehicle 14 10 2 Theft of Motor Vehicle Parts/Accessories 1 1 0 All Other Larceny 24 5 3 Motor Vehicle Theft 1 1 0 Stolen Property Offenses 2 1 1 Crimes Against Society Drug/Narcotic Violations 19 19 19 14 Drug Equipment Violations 7 7 7 1 Betting/Wagering 0 0 0 0 Operating/Promoting/Assisting Gambling 0 0 0 Gambling Equipment Violations 0 0 0 Sports Tampering 0 0 0 0 Pornography/Obscene Material 0 0 0 0 Prostitution 0 0 0 Assisting or Promoting Prostitution 0 0 0 Purchasing Prostitution 0 0 0 Weapon Law Violations 0 0 0	l Other Offenses	34			0	0	1	
Theft From Motor Vehicle	otal Group B	67	4	Theft From Coin Operated Machine or Device	0	0	0	
All Other Larceny 24 5 3 Motor Vehicle Theft 1 1 0 Stolen Property Offenses 2 1 1 Crimes Against Society Urug/Narcotic Violations 19 19 14 Drug Equipment Violations 7 7 1 Betting/Wagering 0 0 0 Operating/Promoting/Assisting Gambling 0 0 0 Gambling Equipment Violations 0 0 0 Sports Tampering 0 0 0 Pomography/Obscene Material 0 0 0 Prostitution 0 0 0 Assisting or Promoting Prostitution 0 0 0 Purchasing Prostitution 0 0 0 Weapon Law Violations 0 0 0	otal Group D				14	10	2	
Motor Vehicle Theft 1 1 0 Stolen Property Offenses 2 1 1 Crimes Against Society Urug/Narcotic Violations 19 19 14 Drug Equipment Violations 7 7 1 Betting/Wagering 0 0 0 Operating/Promoting/Assisting Gambling 0 0 0 Gambling Equipment Violations 0 0 0 Sports Tampering 0 0 0 Pormography/Obscene Material 0 0 0 Prostitution 0 0 0 Assisting or Promoting Prostitution 0 0 0 Purchasing Prostitution 0 0 0 Weapon Law Violations 0 0 0				Theft of Motor Vehicle Parts/Accessories	1	1	0	
Stolen Property Offenses 2 1 1 Crimes Against Society Drug/Narcotic Violations 19 19 14 Drug Equipment Violations 7 7 1 Betting/Wagering 0 0 0 Operating/Promoting/Assisting Gambling 0 0 0 Gambling Equipment Violations 0 0 0 Sports Tampering 0 0 0 Pormography/Obscene Material 0 0 0 Prostitution 0 0 0 Assisting or Promoting Prostitution 0 0 0 Purchasing Prostitution 0 0 0 Weapon Law Violations 0 0 0				•	24			
Crimes Against Society Drug/Narcotic Violations 19 19 14 Drug Equipment Violations 7 7 1 Betting/Wagering 0 0 0 Operating/Promoting/Assisting Gambling 0 0 0 Gambling Equipment Violations 0 0 0 Sports Tampering 0 0 0 Pornography/Obscene Material 0 0 0 Prostitution 0 0 0 Assisting or Promoting Prostitution 0 0 0 Purchasing Prostitution 0 0 0 Weapon Law Violations 0 0 0								
Drug/Narcotic Violations 19 19 14 Drug Equipment Violations 7 7 1 Betting/Wagering 0 0 0 Operating/Promoting/Assisting Gambling 0 0 0 Gambling Equipment Violations 0 0 0 Sports Tampering 0 0 0 Pormography/Obscene Material 0 0 0 Prostitution 0 0 0 Assisting or Promoting Prostitution 0 0 0 Purchasing Prostitution 0 0 0 Weapon Law Violations 0 0 0					2	1	1	
Drug Equipment Violations 7 7 1 Betting/Wagering 0 0 0 Operating/Promoting/Assisting Gambling 0 0 0 Gambling Equipment Violations 0 0 0 Sports Tampering 0 0 0 Pomography/Obscene Material 0 0 0 Prostitution 0 0 0 Assisting or Promoting Prostitution 0 0 0 Purchasing Prostitution 0 0 0 Weapon Law Violations 0 0 0								
Betting/Wagering 0 0 0 Operating/Promoting/Assisting Gambling 0 0 0 Gambling Equipment Violations 0 0 0 Sports Tampering 0 0 0 Pormography/Obscene Material 0 0 0 Prostitution 0 0 0 Assisting or Promoting Prostitution 0 0 0 Purchasing Prostitution 0 0 0 Weapon Law Violations 0 0 0								
Operating/Promoting/Assisting Gambling 0 0 0 Gambling Equipment Violations 0 0 0 Sports Tampering 0 0 0 Pornography/Obscene Material 0 0 0 Prostitution 0 0 0 Assisting or Promoting Prostitution 0 0 0 Purchasing Prostitution 0 0 0 Weapon Law Violations 0 0 0								
Gambling Equipment Violations 0 0 0 Sports Tampering 0 0 0 Pornography/Obscene Material 0 0 0 Prostitution 0 0 0 Assisting or Promoting Prostitution 0 0 0 Purchasing Prostitution 0 0 0 Weapon Law Violations 0 0 0								
Sports Tampering 0 0 0 Pornography/Obscene Material 0 0 0 Prostitution 0 0 0 Assisting or Promoting Prostitution 0 0 0 Purchasing Prostitution 0 0 0 Weapon Law Violations 0 0 0								
Pornography/Obscene Material 0 0 0 0								
Prostitution 0 0 0 Assisting or Promoting Prostitution 0 0 0 Purchasing Prostitution 0 0 0 Weapon Law Violations 0 0 0								
Assisting or Promoting Prostitution 0 0 0 Purchasing Prostitution 0 0 0 Weapon Law Violations 0 0 0								
Purchasing Prostitution 0 0 0 0 Weapon Law Violations 0 0 0								
Weapon Law Violations 0 0								
<u>·</u>								
					0	0	0	

^(*) Offenses are counted using the FBI Units of Count for Crime

^(**) The 'Arrests' column shows arrests made for incidents during the selected period, regardless of arrest date. Arrest counts for the same period may change over time.

2018 Population Estimate		11,463		Offens	es (*)	Arrest	s (**)
to 10 Population Estimate		11,403	Group A Offenses	Reported	Cleared	Adult	Juvenil
Offense Overview			Crimes Against Persons				
Offense Total		150	Murder and Nonnegligent Manslaughter	0	0	0	
			Negligent Manslaughter	0	0	0	
Number Cleared		61	Kidnapping/Abduction	0	0	0	
Percent Cleared		40.67 %	Rape	1	0	0	
Group A Crimes per 100,000		1,308.6	Sodomy	0	0	0	
oopulation			Sexual Assault With An Object	0	0	0	
			Fondling	3	1	0	
Arrest Overview			Incest	0	0	0	
Total Arrests		143	Statutory Rape	0	0	3	
			Aggravated Assault	23	17	13	
Adult Arrests		127	Simple Assault Intimidation	5	2	2	
Juvenile Arrests		16	Human Trafficking, Commercial Sex Acts	0	0	0	
Unknown Age		0	Human Trafficking, Involuntary Servitude	0	0	0	
Arrests per 100,000 population		1,247.5	Crimes Against Property				
arrests per 100,000 population		1,247.3	Arson	0	0	0	
			Bribery	0	0	0	
Average number offenses/incident		1.07	Burglary/Breaking & Entering	9	2	2	
roup B Arrests			Counterfeiting/Forgery	0	0	0	
			Destruction/Damage/Vandalism of Property	28	4	1	
ffense	Adult	Juvenile	Embezziement	0	0	0	
d Checks	2		Extortion/Blackmail	0	0	0	
rfew/Loitering/Vagrancy Violations	0	0	False Pretenses/Swindle/Confidence Game	10	2	1	
sorderly Conduct	0	0		3	2	0	
iving Under the Influence	34	0	Impersonation	1	1	1	
runkenness	0	0	Welfare Fraud Wire Fraud	0	0	0	
mily Offenses (Nonviolent)	0		Identity Theft	0	0	0	
				0	0	0	
quor Law Violations	4	9	Robbery	1	1	1	
eping Tom	0	0	Pocket-picking	0	0	0	
inaway	0	0		0	0	0	
espass of Real Property	1	0	Shoplifting	0	0	0	
Other Offenses	46	0	Theft From Building	0	0	0	
otal Group B	87	9	Theft From Coin Operated Machine or Device	0	0	0	
			Theft From Motor Vehicle	5	0	0	
			Theft of Motor Vehicle Parts/Accessories	0	0	0	
			All Other Larceny	37	9	7	
			Motor Vehicle Theft	1	0	0	
			Stolen Property Offenses	0	0	0	
			Crimes Against Society				
			Drug/Narcotic Violations	12	11	7	
			Drug Equipment Violations	5	0	0	
			Betting/Wagering Operating/Promoting/Assisting Gambling	0		0	
			Gambling Equipment Violations	0	0	0	
			Sports Tampering	0	0	0	
			Pornography/Obscene Material	1		0	
			Prostitution	0	0	0	
			Assisting or Promoting Prostitution	0		0	
			Purchasing Prostitution	0	0	0	
			Weapon Law Violations	1	1	1	

^(*) Offenses are counted using the FBI Units of Count for Crime

^(**) The 'Arrests' column shows arrests made for incidents during the selected period, regardless of arrest date. Arrest counts for the same period may change over time.

				Offens	oc (*)	Arrest	c (**)
2018 Population Estimate		3,632	C A O#				
Offense Overview			Group A Offenses	Reported	Cleared	Adult	Juvenile
			Crimes Against Persons				
Offense Total		59	Murder and Nonnegligent Manslaughter	0		0	(
Number Cleared		14	Negligent Manslaughter Kidnapping/Abduction	0		0	
Percent Cleared		23.73 %	Rape	0		0	,
Group A Crimes per 100,000		1,624.4	Sodomy	0		0	
population		1,024.4	Sexual Assault With An Object	0		0	(
, , , , , , , , , , , , , , , , , , , ,			Fondling	1	0	0	(
Arrest Overview			Incest	0	0	0	(
			Statutory Rape	0	0	0	(
Total Arrests		39	Aggravated Assault	1		0	(
Adult Arrests		37	Simple Assault	9		6	(
Juvenile Arrests		2	Intimidation	2		1	
Unknown Ago		0	Human Trafficking, Commercial Sex Acts	0		0	
Unknown Age			Human Trafficking, Involuntary Servitude	0	0	0	(
Arrests per 100,000 population		1,073.8	Crimes Against Property				
			Arson	0		0	
Average number offenses/incident		1.09	Bribery Burglary/Breaking & Entering	3		1	
			Counterfeiting/Forgery	0		0	
Group B Arrests			Destruction/Damage/Vandalism of Property	10		0	,
Offense	Adult	Juvenile	Embezziement	0		0	
Bad Checks	0	0	Extortion/Blackmail	0	0	0	(
Curfew/Loitering/Vagrancy Violations	0	0	False Pretenses/Swindle/Confidence Game	3	0	0	(
Disorderly Conduct	2	0	Credit Card/Automated Teller Machine Fraud	1	0	0	(
Driving Under the Influence	5	0	Impersonation	0	0	0	(
-	_		Welfare Fraud	0		0	(
Drunkenness	0		Wire Fraud	0		0	(
Family Offenses (Nonviolent)	0	0	•	0		0	(
Liquor Law Violations	0	0		0		0	
Peeping Tom	0	0	Robbery	0		0	
Runaway	0	0	Pocket-picking Purse-snatching	0		0	
Trespass of Real Property	2	0		0		0	
All Other Offenses	17		Theft From Building	0		0	
Total Group B	26	1		0		0	
Total Group B	26		Theft From Motor Vehicle	3	0	0	(
			Theft of Motor Vehicle Parts/Accessories	0	0	0	(
			All Other Larceny	21	2	2	(
			Motor Vehicle Theft	2	0	0	(
			Stolen Property Offenses	0	0	0	(
			Crimes Against Society				
			Drug/Narcotic Violations	2	1	1	(
			Drug Equipment Violations	1	1	0	(
			Betting/Wagering	0		0	
			Operating/Promoting/Assisting Gambling	0		0	
			Gambling Equipment Violations	0		0	
			Sports Tampering	0		0	
			Pornography/Obscene Material	0		0	
			Prostitution	0		0	
			Assisting or Promoting Prostitution Purchasing Prostitution	0		0	
			-				
			Weapon Law Violations Animal Cruelty	0		0	

^(*) Offenses are counted using the FBI Units of Count for Crime

^(**) The 'Arrests' column shows arrests made for incidents during the selected period, regardless of arrest date. Arrest counts for the same period may change over time.

2018 Population Estimate		10,412		Offens	es (*)	Arrest	s (**)
2010 Population Estimate		10,412	Group A Offenses	Reported	Cleared	Adult	Juvenile
Offense Overview			Crimes Against Persons				
Offense Total		254	Murder and Nonnegligent Manslaughter	0	0	0	
			Negligent Manslaughter	0	0	0	
Number Cleared		119	Kidnapping/Abduction	0	0	0	
Percent Cleared		46.85 %	Rape	1	0	0	
Group A Crimes per 100,000		2,439.5	Sodomy	0	0	0	
population			Sexual Assault With An Object	0	0	0	
			Fondling	6	4	0	
Arrest Overview			Incest	0	0	0	
T-t-1 At-		200	Statutory Rape	0	0	0	
Total Arrests		260	Aggravated Assault	5	2	2	
Adult Arrests		248	Simple Assault	49	44	33	
Juvenile Arrests		12	Intimidation Human Trafficking, Commercial Sex Acts	14	9	0	
Unknown Age		0	Human Trafficking, Involuntary Servitude	0	0	0	
-			Crimes Against Property				
Arrests per 100,000 population		2,497.1	Arson	0	0	0	
			Bribery	0	0	0	
Average number offenses/incident		1.09	Burglary/Breaking & Entering	9	1	0	
C B A			Counterfeiting/Forgery	8	3	2	
Group B Arrests			Destruction/Damage/Vandalism of Property	31	8	5	
Offense	Adult	Juvenile	Embezzlement	0	0	0	
ad Checks	0	0	Extortion/Blackmail	0	0	0	
urfew/Loitering/Vagrancy Violations	0	0	False Pretenses/Swindle/Confidence Game	28	5	2	
isorderly Conduct	3	0	Credit Card/Automated Teller Machine Fraud	6	2	1	
Priving Under the Influence	86	0	Impersonation	0	0	0	
runkenness	0		. Welfare Fraud	0	0	0	
			Wire Fraud	0	0	0	
amily Offenses (Nonviolent)	0	0		0	1 0	0	
iquor Law Violations	1	1	Dahhani	0	0	0	
eeping Tom	0	0	Pocket-picking	0	0	0	
unaway	0	0		0	0	0	
respass of Real Property	2	0	Shoplifting	16	7	4	
II Other Offenses	92		Theft From Building	16	2	0	
otal Group B	184	2		0	0	0	
otal Group o	104	-	Theft From Motor Vehicle	8	3	1	
			Theft of Motor Vehicle Parts/Accessories	2	0	1	
			All Other Larceny	23	5	2	
			Motor Vehicle Theft	7	4	1	
			Stolen Property Offenses	0	0	0	
			Crimes Against Society				
			Drug/Narcotic Violations	17	15	5	
			Drug Equipment Violations	5		2	
			Betting/Wagering	0		0	
			Operating/Promoting/Assisting Gambling	0		0	
			Gambling Equipment Violations	0		0	
			Sports Tampering Pornography/Obscene Material	0		0	
			Prostitution	0		0	
			Assisting or Promoting Prostitution	0		0	
			Purchasing Prostitution	0		0	
			Weapon Law Violations	1		0	
			Animal Cruelty				
			Animai Crueity	0	0	0	

^(*) Offenses are counted using the FBI Units of Count for Crime

^(**) The 'Arrests' column shows arrests made for incidents during the selected period, regardless of arrest date. Arrest counts for the same period may change over time.

2018 Population Estimate		13,170		Offens	es (*)	Arrests	(**)
2010 i opulation Estimate		23,270	Group A Offenses	Reported	Cleared	Adult	Juvenile
Offense Overview			Crimes Against Persons				
Offense Total		354	Murder and Nonnegligent Manslaughter	0	0	0	
			Negligent Manslaughter	0	0	0	
Number Cleared		135	Kidnapping/Abduction	0	0	0	
Percent Cleared		38.14 %	Rape	3	1	0	
Group A Crimes per 100,000		2,687.9	Sodomy	0	0	0	
population			Sexual Assault With An Object	0	0	0	
			Fondling	1	0	1	
Arrest Overview			Incest	1	1	0	
Total Arrests		337	Statutory Rape	0	0	0	
			Aggravated Assault	5 60	2 46	36	
Adult Arrests		322	Simple Assault Intimidation	14	5	36	
Juvenile Arrests		15	Human Trafficking, Commercial Sex Acts	0	0	0	
Unknown Age		0	Human Trafficking, Involuntary Servitude	0	0	0	
Arrests per 100,000 population		2,558.8	Crimes Against Property			- i	
ATTES DEL 200,000 population		2,330.0	Arson	0	0	0	
August 1997			Bribery	0	0	0	
Average number offenses/incident		1.11	Burglary/Breaking & Entering	21	3	1	
Group B Arrests			Counterfeiting/Forgery	15	6	6	
			Destruction/Damage/Vandalism of Property	47	5	1	
Offense	Adult	Juvenile	Embezzlement	0	0	0	
ad Checks	0	0	Extortion/Blackmail	2	0	0	
urfew/Loitering/Vagrancy Violations	0	0		30	1	1	
isorderly Conduct	8	6		21	2	0	
riving Under the Influence	120	0	Impersonation	0	0	0	
runkenness	0	0	Welfare Fraud Wire Fraud	0	0	0	
amily Offenses (Nonviolent)	0		Identity Theft	0	0	0	
				0	0	0	
iquor Law Violations	6	1	Dahhani	0	0	0	
eeping Tom	0	0	Pocket-picking	0	0	0	
unaway	0	0		0	0	0	
respass of Real Property	8	0		0	0	0	
II Other Offenses	91	1	Theft From Building	0	0	0	
otal Group B	233	8	Theft From Coin Operated Machine or Device	0	0	0	
			Theft From Motor Vehicle	6	0	0	
			Theft of Motor Vehicle Parts/Accessories	0	0	0	
			All Other Larceny	65	14	11	
			Motor Vehicle Theft	0	0	0	
			Stolen Property Offenses	0	0	0	
			Crimes Against Society				
			Drug/Narcotic Violations	43	34	21	
			Drug Equipment Violations	17	12	5	
			Betting/Wagering	0	0	0	
			Operating/Promoting/Assisting Gambling Gambling Equipment Violations	0	0	0	
			Sports Tampering	0	0	0	
			Pornography/Obscene Material	0	0	0	
			Prostitution	0	0	0	
			Assisting or Promoting Prostitution	0	0	0	
			Purchasing Prostitution	0	0	0	
			Weapon Law Violations	2	2	0	
			•				
			Animal Cruelty	1	1	1	

^(*) Offenses are counted using the FBI Units of Count for Crime

^(**) The 'Arrests' column shows arrests made for incidents during the selected period, regardless of arrest date. Arrest counts for the same period may change over time.

CLASSIFICATION OF OFFENSES

Uniformity in reporting under the Maine Uniform Crime Reporting System is based on the proper classification of offenses reported to or known by the police.

The adoption of the National System of Uniform Crime Reporting included the utilization of the offense classifications of that system. Law enforcement in this state has made accurate application of those classifications in the reports submitted to the Maine Uniform Crime Reporting System.

In view of the need for compatibility with the National System, "offenses" under the program are not distinguished by designation of "misdemeanors," "felonies," or violations of municipal ordinances.

The explanations of offense classifications may vary slightly from language used by those familiar with Maine state law. However, the major categories of offense classification remain the same between the national and state levels.

PART I OFFENSES

Offense data consists of information that has been extracted from reports of Part I crimes that have come to the attention of Maine law enforcement agencies. In general, Part I crimes are usually reported to law enforcement agencies. Part I crimes are comprised of the following offenses.

1. HOMICIDE

1a. Murder and Non-Negligent Manslaughter — The unlawful killing of a human being with malice aforethought.

General Rule — Any death due to a fight, quarrel, argument, assault or commission of a crime.

1b. Manslaughter by Negligence — The unlawful killing of a human being, by another, through gross negligence.

General Rule — The killing may result from the commission of an unlawful act or from a lawful act performed with gross negligence.

2. RAPE

- **2a.** Rape Penetration, no matter how slight, of the vagina or anus with any body part or object, or oral penetration by sex organ of another person, without the consent of the victim.
- **2b.** Attempts to Commit Rape Assaults or attempts to rape are classified as Attempts to Commit Rape.

3. ROBBERY

The felonious and forcible taking of the property of another, against his will, by violence or by putting him in fear. Includes all attempts.

3a. Gun — All robberies and attempted robberies involving the use of any type of firearm (revolvers, automatic pistols, shotguns, zip guns, rifles, pellet guns, etc.).

- **3b. Knife or Cutting Instrument** All robberies and attempted robberies involving the use of cutting or stabbing objects (knife, razor, hatchet, axe, scissors, glass, dagger, ice pick, etc.).
- **3c.** Other Dangerous Weapon All robberies or attempted robberies when any other object or thing is used as a weapon. (This includes clubs, bricks, jack handles, explosives, acid, etc.)
- **3d.** Strong Arm Hands, Fists, Feet, Etc. All robberies which include mugging and similar offenses where no weapon is used, but strong arm tactics are employed to deprive the victim of his property. This is limited to hands, arms, fists, feet, etc. As in armed robbery, includes all attempts.

4. ASSAULT

An assault is an attempt or offer, with unlawful force or violence, to do physical injury to another.

General Rule — All assaults will be classified in the following categories excluding assaults with intent to rob or rape.

- **4a. Gun** All assaults and attempted assaults involving the use of any type of firearm (revolvers, automatic pistols, shotguns, zip guns).
- **4b. Knife or Cutting Instrument** All assaults and attempted assaults involving the use of cutting or stabbing objects (knife, razor, hatchet, axe, scissors, glass, dagger, ice pick, etc.)
- **4c.** Other Dangerous Weapon All assaults or attempted assaults when any other object or thing is used as a weapon (clubs, bricks, jack handles, explosives, acid, poison, burning, and cases of attempted drowning, etc.).
- 4d. Hands, Fists, Feet, Etc. Aggravated Assaults which are of an aggravated nature when hands, fists, feet, etc., are used. To be classified as aggravated assault, the attack must result in serious injury.

5. BURGLARY

Breaking and Entering — Unlawful entry or attempted forcible entry of any structure to commit a felony or larceny.

Note: For Uniform Crime Reporting purposes, the terms "Burglary" and "Breaking and Entering" are considered synonymous. All such offenses and attempts are scored as burglary. Do not score the larceny. Breaking and Entering of a motor vehicle is classified as a larceny for Uniform Crime Reporting purposes.

General Rule — Any unlawful entry or attempted forcible entry of any dwelling house, attached structure, public building, shop, office, factory, storehouse, apartment, house trailer (considered to be a permanent structure), warehouse, mill, barn, camp, other building, ship or railroad car.

5a. Forcible Entry — All offenses where force of any kind is used to enter unlawfully a locked structure, with intent to steal or commit a felony.

This includes entry by use of a master key, celluloid, or other device that leaves no outward mark but is used to open a lock. Concealment inside a building, followed by the breaking out of the structure, is also included.

- **5b.** Unlawful Entry No Force Any unlawful entry without any evidence of forcible entry.
- **5c. Attempted Forcible Entry** When determined that forcible entry has been attempted.

6. LARCENY-THEFT (Except Auto Theft)

The unlawful taking of the property of another with intent to deprive him of ownership.

General Rule — All larcenies and thefts resulting from pocket-picking, purse-snatching, shoplifting, larceny from auto, larceny of auto parts and accessories, theft of bicycles, larceny from buildings, and from coin-operated machines. Any theft that is not a robbery or the result of breaking and entering is included. Embezzlement, larceny by bailee, fraud or bad check cases are excluded.

7. MOTOR VEHICLE THEFT

The larceny or attempted larceny of a motor vehicle.

General Rule — This classification includes the theft or attempted theft of a motor vehicle which, for Uniform Crime Reporting designation, is described as a self-propelled vehicle that runs on the surface of the land and not on rails. Excludes reported offenses where there is a lawful access to the vehicle, such as a family situation or unauthorized use by others with lawful access to the vehicle (chauffeur, employees, etc.). Includes "joy riding." Excluded from this category are airplanes, boats, farm equipment and heavy construction vehicles, which are scored in the larceny category.

8. ARSON

Includes all arrests for violations of state laws and municipal ordinances relating to arson and attempted arson.

The willful or malicious burning to defraud, a dwelling house, church, college, jail, meeting house, public building, or any building, ship or vessel, motor vehicle or aircraft, contents of buildings, personal property of another, goods or chattels, crops, trees, fences, gates, lumber, woods, bogs, marshes, meadows, etc., should be scored as arson.

HUMAN TRAFFICKING CLASSIFICATIONS

The FBI UCR program collects offense and arrest data regarding human trafficking as authorized by the William Wilberforce Trafficking Victims Protection Reauthorization Act of 2008. The act requires the FBI to collect human trafficking offense data as Part I violent crimes and to make distinctions between assisting or promoting prostitution, purchasing prostitution, and prostitution in Part II arrest data (see Part II offenses). To comply with the Wilberforce Act, the FBI UCR program created for the SRS two additional Part I offenses for which the UCR Program will collect offense and arrest data.

9. HUMAN TRAFFICKING — COMMERCIAL SEX ACTS

Definition: Inducing a person by force, fraud, or coercion to participate in commercial sex acts, or in which the person induced to perform such act(s) had not attained 18 years of age.

10. HUMAN TRAFFICKING — INVOLUNTARY SERVITUDE

Definition: The obtaining of a person(s) through recruitment, harboring, transportation, or provision, and subjecting such persons by force, fraud, or coercion into involuntary servitude, peonage, debt bondage, or slavery (not to include commercial sex acts).

PART II OFFENSES

The Maine Uniform Crime Reporting System requires information on persons arrested and charged by municipal, county and state agencies on a monthly basis. In compiling data for the monthly returns, the violations of municipal ordinances as well as state laws are to be included.

11. OTHER ASSAULTS

This class is comprised of all assaults and attempted assaults which are simple or minor in nature. These "Other Assaults" are also scored on ME UCR-1 under item 4e as an offense known to police. However, for the purpose of this return, arrests for non-aggravated assaults are scored in this class.

12. FORGERY AND COUNTERFEITING

Place in this class all offenses dealing with the making, altering, uttering or possessing, with intent to defraud, anything false in the semblance of that which is true.

Include:

- Altering or forging public or other records.
- Making, altering, forging or counterfeiting bills, notes, drafts, tickets, checks, credit cards, etc.
- Forging wills, deeds, bonds, seals, etc.
- Counterfeiting coins, plates, checks, etc.
- Possessing or uttering forged or counterfeited instruments.
- Signing the name of another or fictitious person with intent to defraud.
- All attempts to commit any of the above.

13. FRAUD

Fraudulent conversion and obtaining money or property by false pretense.

Include:

- Bad checks, except forgeries or counterfeiting.
- Leaving full-service gas station without paying attendant.
- Unauthorized withdrawal of money from an automatic teller machine.
- Failure to return rented VCRs or videotapes.

14. EMBEZZLEMENT

Misappropriation or misapplication of money or property entrusted to one's care, custody or control.

15. STOLEN PROPERTY: BUYING, RECEIVING, POSSESSING

Include in this class all offenses of buying, receiving, and possessing stolen property, as well as all attempts to commit any of these offenses.

16. VANDALISM

Vandalism consists of the willful or malicious destruction, injury, disfigurement or defacement of any public or private property, real or personal, without consent of the owner or person having custody or control by cutting, tearing, breaking, marking, painting, covering with filth, or any other such means as may be specified by local law. Count all arrests for the above, including attempts.

17. WEAPONS: CARRYING, POSSESSING

This class deals with violations of weapons laws such as:

- Manufacture, sale or possession of deadly weapons.
- Carrying deadly weapons.
- Furnishing deadly weapons to minors.
- Aliens possessing deadly weapons.
- All attempts to commit the above.

18. PROSTITUTION AND COMMERCIAL VICE

Include in this class the sex offenses of a commercialized nature such as:

- Prostitution.
- Keeping a bawdy house, disorderly house or house of ill repute.
- Pandering, procuring, transporting or detaining women for immoral purposes.
- All attempts to commit the above.

19. SEX OFFENSES

(Except rape, prostitution, and commercialized vice.) Include offenses against chastity, common decency, morals, and the like.

- Adultery and fornication.
- Buggery.
- Incest.
- Indecent exposure.
- Sodomy.
- Statutory rape (no force).
- All attempts to commit any of the above.

20. DRUG ABUSE VIOLATIONS

Drug abuse violation arrests are requested on the basis of the narcotics used. Include all arrests for violations of state and local ordinances, specifically those relating to the unlawful possession, sale, use, growing, manufacturing and making of narcotic drugs. Make the following subdivisions of drug law arrests, keeping in mind to differentiate between sale/manufacturing and possession.

- Opium or cocaine and their derivatives: morphine, heroin, codeine.
- Marijuana.
- Synthetic narcotics, manufactured narcotics which can cause true drug addiction: Demerol, methadones
- Dangerous non-narcotic drugs: barbiturates, benzedrine.

21. GAMBLING

All charges which relate to promoting, permitting or engaging in gambling. To provide a more refined collection of gambling arrests, the following breakdown should be furnished:

- Bookmaking (horse and sport books).
- Numbers and lottery.
- All other (include all attempts).

22. OFFENSES AGAINST FAMILY AND CHILDREN

Include here all charges of non-support and neglect of family and children.

- Desertion, abandonment, or non-support.
- Neglect or abuse of children.
- Non-payment of alimony.

Note: Do not count victims of these charges who are merely taken into custody for their own protection.

23. DRIVING UNDER THE INFLUENCE

This class is limited to the driving or operating of any vehicle while drunk or under the influence of liquor or narcotic drugs.

24. LIQUOR LAWS

With the exception of "Drunkenness" (Class 25) and "OUI" (Class 23), liquor law violations, state or local, are placed in this class. Do not include federal violations.

Include:

- Manufacturing, sale, transportation, furnishing, possessing, etc.
- Maintaining unlawful drinking places.
- Operating a still.
- Furnishing liquor to a minor.
- Illegal transportation of liquor.
- Possession of liquor by a minor.
- All attempts to commit any of the above.

25. DRUNKENNESS

Include in this class all offenses of drunkenness or intoxication, with the exception of "OUI" (Class 23).

Note: Although "Drunkenness" and/or "Intoxication" offenses have been removed from a criminal offense category by the Maine Legislature, the category remains in the Uniform Crime Reporting Part II offenses and is to be used administratively. Persons taken into custody and/or referred to alcohol rehabilitation or "De-Tox" centers should be scored in this category by age, sex and race.

26. DISORDERLY CONDUCT

Count in this class all disorderly persons arrested except those counted in classes 1 through 25.

27. VAGRANCY

Maine criminal code has eliminated this as a violation, therefore arrests should no longer be scored for this offense.

28. ALL OTHER OFFENSES

Include in this class every other state or local offense not included in classes 1 through 27.

- Admitting minors to improper places.
- Bigamy and polygamy.
- Blackmail and extortion.
- Bribery.
- Contempt of court.
- Discrimination, unfair competition.
- Kidnapping.
- Offenses contributing to juvenile delinquency (except as provided for in classes 1 through 26), such as employment of children in immoral vocations or practices, etc.
- Perjury and subornation of perjury.
- Possession, repair, manufacture, etc. of burglar's tools.
- Possession or sale of obscene literature, pictures, etc.
- Public nuisances.
- Riot and rout.
- Trespass.
- Unlawfully bringing contraband into prisons or hospitals.
- Unlawful use, possession, etc. of explosives.
- Violations of state regulatory laws and municipal ordinances.
- Service of warrants.
- All offenses not otherwise classified.
- All attempts to commit any of the above.

29. SUSPICION

Not reported in Maine.

30. CURFEW AND LOITERING LAWS

(Juveniles) Count all arrests made for violations of local curfew or loitering ordinances.

31. RUNAWAY (Juveniles)

For purposes of the UCR program, report in this category apprehensions for protective custody as defined by local statute. Arrest of runaways from one jurisdiction by another agency should be counted by the home jurisdiction. Do not include protective custody actions with respect to runaways taken for other jurisdictions.

CALCULATION OF RATES

The Uniform Crime Reporting program provides data for police executives to measure local problems. To facilitate this function, the local data must be converted into terms of rates and percentages. Simple formulas are presented which may assist in these computations.

CRIME RATES

One of the most meaningful crime statistics is the crime rate. This is the number of Part I offenses per 1,000 inhabitants. This rate can be calculated for any city, town or county.

To compute crime rates, divide the community population by 1,000 and divide the number of offenses in each class by that number. The answer is the number of offenses per 1,000 population and is the crime rate for that particular offense.

Example:

- a. Population = 75,000.
- b. Number of burglaries = 215.

Divide $75,000 \div 1,000 = 75.0$.

Divide $215 \div 75.0 = 2.87$.

The crime rate for burglary is 2.87 per 1,000 inhabitants. This same computation can be completed to give you arrest rates per 1,000 inhabitants.

CLEARANCE RATES

The percentage of crimes cleared is obtained by dividing the number of offenses cleared by the number of offenses known. This answer is then multiplied by 100.

Example:

- a. Number of clearances in robbery = 38.
- b. Number of total robberies = 72.

Divide $38 \div 72 = 0.528$.

Multiply $0.528 \times 100 = 52.8$.

The clearance rate for robbery is 52.8%.

CRIME TREND DATA

Local agencies can compute crime trends for a given offense for their individual agency for a particular period of time.

Example:

- a. Auto thefts in your jurisdiction for July through December last year were 21.
- b. Auto thefts in your jurisdiction for July through December this year were 29.

Subtract 29 - 21 = 8. Notice that 8 is an increase over the past year.

Divide $8 \div 21 = 0.38$. Always divide the difference by the total in the earlier time period.

Multiply $0.38 \times 100 = 38.0$.

Your trend in auto theft is a 38.0% increase for the last six months of this year as compared to the last six months of last year.

POLICE EMPLOYEE DATA

Police employee rates are expressed as the number of employees per 1,000 inhabitants of your city or town. To compute this rate, divide your population by 1,000 and divide the number of employees in your department by this number.

Example:

- a. Your jurisdiction's population = 75,000.
- b. Your agency's number of employees = 102.

Divide $75,000 \div 1,000 = 75$.

Divide $102 \div 75 = 1.36$.

Your employee rate is 1.36 employees per 1,000 inhabitants.

AUTHORITY

The Maine Uniform Crime Reporting Act was passed by the Special Session of the 106th Legislature and was signed into law by the Honorable GOVERNOR KENNETH M. CURTIS on February 28, 1974.

AN ACT RELATING TO THE INSTALLATION OF A UNIFORM CRIME REPORTING SYSTEM.

Revised Statutes, Title 25, Section 1544, amended. Section 1544 of Title 25 is amended by adding the new paragraph at the end to read as follows:

It shall be the duty of all state, county and municipal law enforcement agencies, including those employees of the University of Maine appointed to act as policemen, to submit to the State Bureau of Identification uniform crime reports, to include such information as is necessary to establish a Criminal Justice Information System and to enable the supervisor to comply with section 1544. It shall be the duty of the Bureau to prescribe the form, general content, time and manner of submission of such uniform crime reports. The Bureau shall correlate the reports submitted to it and shall compile and submit to the Governor and Legislature annual reports based on such reports. A copy of such annual reports shall be furnished to all law enforcement agencies.

The Bureau shall establish a category for abuse by adults of family or household members and a category for crimes that manifest evidence of prejudice based on race, religion, sexual orientation, ethnicity, or disability that are supplementary to its other reported information. The Bureau shall prescribe the information to be submitted in the same manner as for all other categories of the uniform crime reports.