

State of Maine Department of Public Safety

STATE



CRIME IN MAINE 2012

STATE OF MAINE DEPARTMENT OF PUBLIC SAFETY

Paul R. LePage, Governor

John E. Morris, Commissioner Department of Public Safety

Robert A. Williams, ChiefMaine State Police

Christopher B. Grotton, Major Support Services Division

ACKNOWLEDGMENTS

The Maine State Police would like to express its appreciation to the following personnel who assisted in this publication:

UCR DIVISION

Lt. Jackie Theriault, Sergeant Jonathan Wilson, Supervisors Jessica L. Cummings, Publication Coordinator

PUBLIC INFORMATION OFFICER

Stephen H. McCausland

MANAGEMENT INFORMATION SERVICES

Steven A. Francoeur, Systems Analyst Michael Swanholm, Senior Information Support Specialist

The UCR Program is grateful for the continued support and cooperation from all submitting agencies, Maine Chiefs of Police Association and the Maine Sheriffs Association.

This publication is issued by the Maine Department of Public Safety, Maine State Police, as authorized by MRSA Title 25, §1544, to inform the Governor, Legislature and law enforcement agencies of the nature and extent of crime in the State of Maine.

Prepared by:

Uniform Crime Reporting Division 45 Commerce Drive, Suite 1, Augusta, Maine 04333-0042 (207) 624-7276



Department of Public Safety Maine State Police

42 State House Station Augusta, Maine 04333-0042

PAUL R. LEPAGE GOVERNOR JOHN E. MORRIS COMMISSIONER COL. ROBERT A. WILLIAMS CHIEF LT. COL. RAYMOND A. BESSETTE DEPUTY CHIEF

October 7, 2013

Honorable Paul R. LePage Governor, State of Maine 1 State House Station Augusta, ME 04333-0001

Dear Governor LePage:

It is my privilege to submit to you and the members of the 126th Legislature the "2012 Crimes in Maine Annual Report" pursuant to section 1544 of Title 25 of the Maine Revised Statutes Annotated. This report is the product of the cooperative collection and submission efforts of more than 134 municipal, county and state law enforcement agencies in Maine to the Uniform Crime Reporting Unit of the Maine State Police.

Uniform Crime Reporting data provides law enforcement administrators, lawmakers, special interest groups and the general public with valuable information that supports the formulation of public safety in the areas of law enforcement and crime prevention. It is encouraging to note that the 2012 statistics continue to show that Maine is one of the safest places in the nation to live. This fact is related directly, I believe in no small part, to the spirit of hard work and cooperation that exists within Maine's law enforcement community and its many partners in the public and private sectors.

We are sincerely grateful for the continued participation by Maine's police chiefs and sheriffs in the valuable program.

Sincerely,

Colonel Robert Williams Chief, Maine State Police

DEDICATION

This publication is dedicated to Maine's fallen heroes, the 83 police officers who have died in the line of duty. Their names are engraved in granite on the Maine Law Enforcement Officer's Memorial in Augusta, next to the State House. The memorial was dedicated on May 25, 1991, following a fund-raising effort by the Maine Chiefs of Police Association. Uniform Crime Reporting assisted that effort by providing historical research on each officer.

The Maine Uniform Crime Reporting Program joins the criminal justice community in the state of Maine in extending sincere sympathy to the families of these law enforcement officers killed in the line of duty in Maine's history.

EBENEZER PARKER

Jan. 1808 Cumberland SO

JOHN T. DOWNES

Jan. 28, 1811 Washington SO

JAMES P. ROBBINS

June 14, 1879 Rockland PD

WILLIAM LAWRENCE

Sept. 3, 1883 Bath PD

THOMAS F. MALLOY

Oct. 9, 1884 Kennebec SO

RUFUS R. LISHNESS

Nov. 4, 1884 Augusta PD

CHARLES W. NILES

Nov. 8, 1886

Maine Warden Service

LYMAN O. HILL

Nov. 8, 1886

Maine Warden Service

GRANVILLE A. HAYDEN

Apr. 30, 1893 Aroostook SO

HARRISON A. WHITMAN

Nov. 18, 1893 Oxford SO

PATRICK H. JORDON

Mar. 7, 1903 Bangor PD

JOHN WEBSTER

Nov. 22, 1911 Hancock SO

EDWARD FINN

Nov. 22, 1911 Hancock SO MAURICE D. BEANE

June 18, 1913 Passadumkeag PD

HAROLD C. HILLMAN

Dec. 21, 1914 Aroostook SO

CHARLES E. McINTOSH

Dec. 16, 1915 Portland PD

JOSEPH GOULET

June 15, 1920 Biddeford PD

ARTHUR G. DEAG

July 19, 1921

Maine Warden Service

LESLIE ROBINSON

Oct. 8, 1921

Maine Warden Service

MERTLEY E. JOHNSTON

Nov. 14, 1922

Maine Warden Service

DAVID F. BROWN

Nov. 14, 1922

Maine Warden Service

EMERY O. GOOCH

Aug. 9, 1924 Maine State Police

FRED A. FOSTER

Aug. 30, 1925 Maine State Police

LEE H. PARKER

Sept. 1, 1927 Maine Warden Service

FRANK C. WING

Aug. 19, 1928 Maine State Police

SELDON L. JONES

May 17, 1930 Augusta PD MICHAEL T. CONNOLLY

Aug. 15, 1930 Portland PD

HANS P. SMITH

Sept. 16, 1930 Portland PD

JOSEPH HONORE DUTREMBLE

Apr. 8, 1932 Biddeford PD

EDWARD F. O'DONNELL

July 29, 1932 Biddeford PD

FRANK H. CURTIS

Nov. 18, 1932 Aroostook SO

REUBEN BLACKMAN

May 5, 1933 Lincoln SO

JEAN BABTISTE JALBERT

May 13, 1933

Maine Warden Service

ROBERT L. MOORE

Oct. 22, 1935

Maine Warden Service

THOMAS E. GIGGEY

Nov. 24, 1936 Ft. Fairfield PD

JOHN D. CHAPMAN

Feb. 16, 1938 Rockland PD

THAXTER M. REARDON

June 5, 1938 Millinocket PD

KARL A. JACOBSON

Nov. 13, 1958 National Park Service

E. DEAN PRAY

Aug. 20, 1940 Cumberland SO RANDALL E. SHELLEY

June 3, 1946

Maine Warden Service

CLAUDE W. KIMBALL

Sept. 17, 1948 Penobscot SO

NORMAN C. PHILBRICK

July 7, 1949 Auburn PD

FRANCIS A. MURRAY

June 28, 1950 Bangor PD

HOWARD W. EYE

Aug. 18, 1951 Calais PD

GEORGE E. TOWNSEND

Aug. 27, 1956

Maine Warden Service

PAUL J. SIMARD

July 7, 1958 Lewiston PD

PIERRE A. HARNOIS

May 14, 1959 Westbrook PD

FRANK E. ROSS JR.

Sept. 4, 1959 Knox SO

FRANK J. BUZYNSKI

Sept. 4, 1959 Knox SO

JOHN E. SUTTON

Sept. 20, 1963 U. of M. Orono PD

CHARLES C. BLACK

July 9, 1964 Maine State Police

HERBERT E. TOWNE

Nov. 18, 1964 Newport PD

RALPH W. HEATH

Oct. 29, 1965 Baxter State Park

DALE A. MacDONALD

Nov. 26, 1965 Somerset SO

RALPH A. CHASE

Jan. 1, 1966 Gardiner PD JEAN C. MONDVILLE

Oct. 29, 1966 Biddeford PD

R. LYLE FROST JR.

July 1, 1968

Maine Warden Service

RICHARD E. VARNEY

Sept. 27, 1972

Maine Warden Service

ELLIOTT S. JOHNSON

Sept. 1, 1973 Thomaston PD

LOUIS E. DAIGLE

Nov. 6, 1974 Madawaska PD

FRANK H. ELLIOTT

Dec. 15, 1976 Thomaston PD

CHARLES J. WILSON

Mar. 2, 1977 Penobscot SO

TIMOTHY L. WILLARD

Dec. 29, 1978 Paris PD

THOMAS J. MERRY

July 12, 1980 Maine State Police

RODNEY C. BONNEY

Apr. 6, 1981 Auburn PD

CARROLL W. MILLETT

Mar. 17, 1982 Paris PD

ROBERT J. GALLANT

Sept. 11, 1982 Berwick PD

DONALD E. DAVEY

July 30, 1984 Lincoln SO

MICHAEL R. VEILLEUX

June 17, 1986 Maine State Police

JEFFREY L. BULL

May 9, 1987 Lebanon PD

DAVID R. PAYNE

July 23, 1988 Lewiston PD JOSIAH B. MAHAR

Sept. 23, 1988 US Border Patrol

GILES R. LANDRY

Mar. 31, 1989 Maine State Police

WILLIAM A. WILLIAMS

Oct. 13, 1989 Oxford SO **JIM SWINT** Oct. 1, 1990

WILLIAM F. HANRAHAN

Nov. 21, 1992

Brunswick PD

Maine Warden Service

JEFFREY S. PAROLA

Nov. 13, 1994 Maine State Police

JAMES A. GRIFFITH

April 15, 1996 Maine State Police

GLENN STRANGE

Oct. 17, 1997 Maine State Police

NORMAN J. DUBE

Nov. 7, 1997 Aroostook SO

CHARLES R. BAKER SR.

Dec. 18, 1999 Somerset SO

DAVID RANCOURT

Nov. 4, 2006 Androscoggin SO

DARYL R. GORDON

March 24, 2011 Maine Warden Service

TABLE OF CONTENTS

| Crime in Maine — Highlights and Crime Clock | 7–9 |
|--|---------|
| Crime Summary (Ten-Year Trend) | 10–11 |
| Introduction | 12 |
| National UCR Reporting System | 12 |
| Maine UCR Program Development | 12–13 |
| Crime Factors | 13–14 |
| UCR Potential Uses | 14–15 |
| Objectives of Uniform Crime Reporting | 15 |
| Crime Index | 15 |
| Reporting Procedure | 16 |
| Verification Procedure | 16–17 |
| Statement of Policy for Release of UCR Statistical Information | 17 |
| Profile of the State of Maine | 18 |
| Crime Rates, Crime by County | 19–21 |
| Comparative and Clearance Data — State, New England, National | 22 |
| Index Crimes | 23 |
| Violent Crimes | 24–25 |
| Property Crimes | 26–27 |
| Murder and Non-negligent Manslaughter | 28–32 |
| Forcible Rape | 33–34 |
| Robbery | 34–36 |
| Aggravated Assault | 37–38 |
| Domestic Violence | 38–39 |
| Burglary | 40–41 |
| Larceny-Theft | 41–43 |
| Motor Vehicle Theft | 43–44 |
| Arson | 45–46 |
| Hate Crime | 47–50 |
| Stolen and Recovered Property Values | 51 |
| Clearance Rate | 52–53 |
| Arrest Data | 54–55 |
| Arrests by Agency | 55–83 |
| Total State Arrests by Age, Sex, Offense Classification | 84–85 |
| Ten-Year Arrest Data | 86–87 |
| Number of Persons Arrested by Age Category | |
| Arrests — Drug and Liquor Violations | 89–91 |
| Police Employment Data | 92–94 |
| Assaults on Law Enforcement Officers | 95–96 |
| County Crime Analysis | 97–104 |
| Community Profile | 105–111 |
| Classification of Offenses | 112–115 |
| Calculation of Rates | 115 |
| Authority | 116 |

CRIME IN MAINE 2012 — HIGHLIGHTS



During 2012 the crime clock average in Maine reflected the following:

| VIOLENT CRIMES: 1 every 5 hours, 26 minutes | 1 Murder every 15 days, 6 hours 1 Rape every 23 hours, 52 minutes 1 Robbery every 20 hours, 52 minutes 1 Aggravated Assault every 10 hours, 56 minutes |
|---|---|
| PROPERTY CRIMES: 1 every 15 minutes, 45 seconds | 1 Burglary every 70 minutes, 57 seconds 1 Larceny every 21 minutes, 14 seconds 1 Motor Vehicle Theft every 8 hours, 52 minutes 1 Arson every 38 hours, 52 minutes |
| CRIME RATE | The Crime Rate is based on the occurrence of an Index Offense per 1,000 residents of the state. Local and county rates are based on their individual populations. The State Crime Rate for 2012 was 26.39 per 1,000. The comparable rate for 2011 was 26.81. The 2012 state population is estimated at 1,329,192 persons. |
| INDEX OFFENSES | There were 35,073 Index Offenses reported by police during 2012 — a decrease of 542 offenses (1.5%) from the 35,615 similar offenses reported in 2011. |
| VIOLENT CRIMES | Murder, Rape, Robbery and Aggravated Assault make up the Violent Crimes category. Violent crimes as a group decreased by 13 offenses from 2011 for a 0.8% decrease. During 2011 violent crimes totaled 1,616, compared to a 2011 total of 1,629. Violent crimes accounted for 4.6% of all reported index crimes (4.6% in 2011) and represent a crime rate of 1.22 per 1,000 population. |
| PROPERTY CRIMES | Property Crimes, consisting of Burglary, Larceny, Motor Vehicle Theft and Arson, fell in 2012 by 529 offenses (1.6%) from 2011. There were 33,457 offenses reported in 2012 with 33,986 being shown for 2011. Property crimes account for 95.4% of all index crimes with a crime rate of 25.17 offenses per 1,000 population. |
| MURDER | There were 24 murders committed in Maine during 2012 — 4.0% lower than the 25 murders reported in 2011. Law enforcement cleared 29 murders this year. Maine's 10-year average is 23 homicides annually. |

| RAPE | Forcible Rapes decreased by 23 reported offenses during 2012. There were 391 offenses reported to police in 2011, compared to 368 in 2012. Of the total, 357 were actual rapes, while 11 were classified as attempts to commit forcible rape. |
|---------------------------|--|
| ROBBERY | Robberies increased by 13.8% (51 offenses) during 2012, from 370 in 2011 to 421 in 2012. |
| AGGRAVATED ASSAULT | Law enforcement reported 803 Aggravated Assaults during 2012, a decrease of 4.7% from the 2011 figure of 843. Simple assaults (a non-index crime) decreased by 0.2% during 2012 with 11,796 offenses reported. |
| DOMESTIC VIOLENCE | All offenses of assault between family or household members are reported as Domestic Assault and account for 47.4% of all assaults. During 2012 police reported 5,593 offenses, an increase of 233 (4.3%) from the 5,360 offenses reported in 2011. |
| BURGLARY | The number of Burglaries during 2012 fell by 5.1% compared with those in 2011. There was a decrease of 397 from the 2011 total of 7,826. The 7,429 burglaries reported statewide resulted in property loss totaling \$9,482,205. Burglaries represent 21.2% of all reported index offenses. |
| LARCENY-THEFT | The crime of Larceny decreased during 2012 by 0.1% from the 24,826 larceny offenses reported in 2011. Police reported 24,812 larceny crimes during 2012. Shoplifting increased 13.9% and thefts from motor vehicles increased 0.6% for 34.9% of all larceny crimes reported. |
| MOTOR VEHICLE THEFT | Motor Vehicle Theft registered a decrease of 84 offenses during 2012, from 1,074 in 2011 to 990. A high of 2,764 motor vehicles were reported stolen during 1978. |
| ARSON | The crime of Arson was added to the list of reportable index crimes in 1980. During 2012 there were 226 arsons reported, down 34 (13.1%) from the 260 arsons reported for 2011. Estimated property loss caused by arson totaled nearly \$4.0 million during 2012 — down 33.8%. |
| HATE CRIME | Beginning in 1992, Hate Crime was added as a new reporting requirement. During 2012, police reported 56 incidents involving 72 victims and resulting in a total of 62 offenses. This figure represented a 13.9% decrease from the 2011 total of 72 offenses (58 incidents involving 73 victims). |
| STOLEN/RECOVERED PROPERTY | During 2012 law enforcement agencies recorded \$28,001,214 worth of property stolen during the commission of index crimes — a decrease of 1.0% from the \$28,271,156 stolen during 2011. Police were able to recover 25.6% (\$7,164,405) of stolen property during 2012. |

| CLEARANCE RATE | Law enforcement agencies cleared 31.0% of all index crimes in 2012 — higher than the 30.3% rate in 2011. |
|------------------------|---|
| ARRESTS | The total number of persons arrested, summoned or cited by police, including juveniles and adults, was 51,150 — a decrease of 1.2% from the 51,756 persons recorded in 2011. Drug arrests decreased 1.8% with 5,010 adults and 517 juveniles charged with drug offenses. |
| OFFICER ASSAULTS | There were 173 assaults on law enforcement officers in 2012, a decrease from the 2011 figure of 200. |
| POLICE EMPLOYMENT DATA | Statewide there were 2,262 full-time sworn law enforcement officers representing a ratio of 1.70 officers per 1,000 population. Nationally (in 2011) the average rate per 1,000 was 2.2. |
| TRENDS | The chart on the following pages shows the 10-year trend data for the index crimes recorded by Uniform Crime Reporting. Shown are the number of offenses, the crime rate per 1,000 residents of Maine, the percent cleared in Maine, the national crime rate per 1,000, and the percent change in the number of reported offenses in Maine. |

| | | | Crim | e Sumn | ıary | | | | |
|---------------------|---------|--------|---------|--------|---------|--------|---------|--------|---------|
| | 10-year | | Percent | | Percent | | Percent | | Percent |
| | average | 2012 | change | 2011 | change | 2010 | change | 2009 | change |
| Murder | | | | | | | | | |
| Offenses | 23 | 24 | -4.0% | 25 | 4.2% | 24 | -7.7% | 26 | -16.1% |
| Percent cleared | 94 | 121 | | 92 | | 92 | | 92 | |
| Rate/1000 | 0.02 | 0.02 | | 0.02 | | 0.02 | | 0.02 | |
| National rate/1000 | 0.06 | N/A | | 0.05 | | 0.05 | | 0.05 | |
| Rape | | | | | | | | | |
| Offenses | 361 | 368 | -5.9% | 391 | 0.5% | 389 | 4.0% | 374 | 0.3% |
| Percent cleared | 44 | 39 | | 46 | | 43 | | 39 | |
| Rate/1000 | 0.27 | 0.28 | | 0.29 | | 0.29 | | 0.28 | |
| National rate/1000 | 0.30 | N/A | | 0.27 | | 0.28 | | 0.29 | |
| Robbery | | | | | | | | | |
| Offenses | 357 | 421 | 13.8% | 370 | -11.1% | 416 | 4.5% | 398 | 19.9% |
| Percent cleared | 45 | 51 | | 50 | | 44 | | 37 | |
| Rate/1000 | 0.27 | 0.32 | | 0.28 | | 0.31 | | 0.30 | |
| National rate/1000 | 1.43 | N/A | | 1.17 | | 1.19 | | 1.33 | |
| Aggravated Assault | | | | | | | | | |
| Offenses | 784 | 803 | -4.7% | 843 | 10.9% | 760 | 2.4% | 742 | -8.7% |
| Percent cleared | 73 | 74 | | 76 | | 74 | | 69 | |
| Rate/1000 | 0.59 | 0.60 | | 0.63 | | 0.57 | | 0.56 | |
| National rate/1000 | 2.83 | N/A | | 2.44 | | 2.52 | | 2.63 | |
| Burglary | | | | | | | | | |
| Offenses | 6,847 | 7,429 | -5.1% | 7,826 | 6.6% | 7,343 | 9.4% | 6,711 | 3.0% |
| Percent cleared | 21 | 20 | | 21 | | 22 | | 22 | |
| Rate/1000 | 5.19 | 5.59 | | 5.89 | | 5.53 | | 5.09 | |
| National rate/1000 | 7.30 | N/A | | 7.03 | | 7.00 | | 7.16 | |
| Larceny | | | | | | | | | |
| Offenses | 24,414 | 24,812 | -0.1% | 24,826 | 1.4% | 24,490 | 2.5% | 23,900 | -2.8% |
| Percent cleared | 29 | 32 | | 31 | | 29 | | 32 | |
| Rate/1000 | 18.49 | 18.67 | | 18.69 | | 18.44 | | 18.13 | |
| National rate/1000 | 22.26 | N/A | | 19.89 | | 20.04 | | 20.61 | |
| Motor Vehicle Theft | | | | | | | | | |
| Offenses | 1,194 | 990 | -7.8% | 1,074 | 9.0% | 985 | -3.2% | 1,018 | -13.2% |
| Percent cleared | 34 | 37 | | 37 | | 32 | | 35 | |
| Rate/1000 | 0.90 | 0.74 | | 0.81 | | 0.74 | | 0.77 | |
| National rate/1000 | 3.63 | N/A | | 2.34 | | 2.39 | | 2.59 | |
| Arson | | | | | | | | | |
| Offenses | 216 | 226 | -13.1% | 260 | 6.1% | 245 | 0.8% | 243 | 29.3% |
| Percent cleared | 31 | 33 | | 34 | | 28 | | 33 | |
| Rate/1000 | 0.16 | 0.17 | | 0.20 | | 0.18 | | 0.18 | |
| National rate/1000 | 0.25 | N/A | | 0.18 | | 0.20 | | 0.21 | |
| Total | | | | | | | | | |
| Offenses | 34,196 | 35,073 | -1,5% | 35,615 | 2.8% | 34,652 | 3.7% | 33,412 | -1.8% |
| Percent cleared | 29 | 31 | · · | 30 | | 29 | | 31 | |
| Rate/1000 | 25.90 | 26.39 | | 26.81 | | 26.09 | | 25.34 | |
| National rate/1000 | 38.36 | N/A | | 31.30 | | 33.64 | | 34.85 | |

| | | | | Crim | e Summ | ary | | | | |
|--------------|----------|--------|----------|--------------|----------|--------|----------|--------------|---------|----------|
| | Percent | | Percent | | Percent | | Percent | | Percent | |
| 2008 | change | 2007 | change | 2006 | change | 2005 | change | 2004 | change | 200 |
| 31 | 47.6% | 21 | | 21 | 10.5% | 19 | | 19 | 11.8% | |
| 81 | 47.070 | 95 | | 100 | 10.570 | 95 | | 95 | 11.070 | |
| 0.02 | | 0.02 | | 0.02 | | 0.01 | | 0.01 | | 0.0 |
| 0.02 | | 0.02 | | 0.02 | | 0.01 | | 0.01 | | 0.0 |
| | | | | | | | | | | |
| 373 | -5.1% | 393 | 15.6% | 340 | 5.6% | 322 | 2.9% | 313 | -10.8% | 3 |
| 38 | | 44 | | 42 | | 49 | | 51 | | |
| 0.28 | | 0.30 | | 0.26 | | 0.24 | | 0.24 | | 0. |
| 0.29 | | 0.30 | | 0.31 | | 0.32 | | 0.32 | | 0. |
| 332 | -4.9% | 349 | -8.9% | 383 | 18.6% | 323 | 12.2% | 288 | -0.3% | 2 |
| 40 | 1.5 /0 | 41 | 0.770 | 44 | 10.070 | 49 | 12.270 | 44 | 0.570 | |
| 0.25 | | 0.26 | | 0.29 | | 0.24 | | 0.22 | | 0. |
| 1.54 | | 1.56 | | 1.60 | | 1.41 | | 1.37 | | 1. |
| | | | | | | | | | | |
| 813 | 2.5% | 793 | 1.7% | 780 | -5.6% | 826 | 13.5% | 728 | -3.6% | 7 |
| 70 | | 72 | | 72 | | 76 | | 75 | | |
| 0.62 | | 0.60 | | 0.59 | | 0.63 | | 0.55 | | 0. |
| 2.82 | | 2.93 | | 2.99 | | 2.91 | | 2.89 | | 2. |
| 6,516 | -2.4% | 6,677 | -1.5% | 6,776 | 7.9% | 6,277 | -1.1% | 6,344 | -3.5% | 6,5 |
| 22 | | 21 | | 21 | | 21 | | 22 | | |
| 4.95 | | 5.07 | | 5.13 | | 4.76 | | 4.82 | | 5. |
| 7.43 | | 7.35 | | 7.49 | | 7.27 | | 7.30 | | 7. |
| 24,582 | 2.2% | 24,060 | -4.4% | 25,161 | 4.2% | 24,153 | 0.3% | 24,087 | 0.1% | 24.0 |
| 30 | 2.2% | 30 | -4.4% | 25,161 | 4.2% | 24,133 | 0.5% | 24,087 | 0.1% | 24,0 |
| 18.67 | | 18.27 | | 19.04 | | 18.31 | | 18.29 | | 18. |
| 22.00 | | 22.21 | | 22.56 | | 22.86 | | 23.62 | | 24. |
| | | | | | | | | | | |
| 1,173 | -6.9% | 1,260 | -6.0% | 1,340 | -0.3% | 1,344 | 3.0% | 1,305 | -10.0% | 1,4 |
| 33 | | 33 | | 32 | | 33 | | 36 | | 1 |
| 0.89 3.31 | | 0.96 | | 1.01 4.24 | | 1.02 | | 0.99 4.22 | | 1. 4. |
| 3.31 | | 3.81 | | 4.24 | | 4.17 | | 4.22 | | 4. |
| 188 | -22.6% | 243 | 25.9% | 193 | 9.0% | 177 | -7.8% | 192 | -2.0% | 1 |
| 40 | | 28 | | 29 | | N/A | | 26 | | |
| 0.14 | | 0.18 | | 0.15 | | 0.13 | | 0.15 | | 0. |
| 0.24 | <u> </u> | 0.25 | <u> </u> | 0.27 | <u> </u> | 0.22 | <u> </u> | 0.28 | | 0. |
| 34,008 | 0.6% | 33,796 | -3.4% | 34,994 | 4.6% | 33,441 | 0.5% | 33,276 | -1.2% | 33,6 |
| 30 | 0.070 | 29 | J. 1 /U | 27 | 1.070 | 28 | 0.570 | 28 | 1.2/0 | 33,0 |
| 50 | | | | | | | | | | |
| 25.83 | | 25.66 | | 26.48 | | 25.36 | | 25.26 | | 25. |

INTRODUCTION

The Uniform Crime Reporting (UCR) Program is a nationwide cooperative effort of over 16,000 city, county and state law enforcement agencies voluntarily reporting data on crime brought to their attention. The monthly contributions of Maine's 135 law enforcement agencies represent the initial step in establishing an efficient statewide criminal justice information system (CJIS). Ideally, the UCR data will eventually merge with that of the other major components of the criminal justice system (i.e., prosecutors, courts, corrections) to form an integrated system for the exchange of vital management information. The availability of such data will allow for the provision of complete and timely criminal histories of offenders and their progress through the criminal justice system.

Since July 1973, the State Police have administered the program as a statewide, uniform method of collecting statistics on crime as it is reported to law enforcement and producing a reliable set of criminal statistics for use in law enforcement administration, operation and management. Additionally, Maine's statistics are forwarded monthly to the Federal Bureau of Investigation for inclusion in the annual Crime in the U.S. Report.

Over the years the UCR data has become one of Maine's and America's leading social indicators. Maine's citizens look to UCR as the primary information source on the nature and extent of crime, while criminologists, sociologists, legislators, state and local planners, the media and academicians use the statistics for wide and varied research and planning purposes.

NATIONAL UCR REPORTING SYSTEM

During the 1920s the members of the International Association of Chiefs of Police formed the Committee on Uniform Crime Reporting with the intent to develop a standardized system of police statistics.

After much studying of state criminal codes nationwide and the methods of bookkeeping, the committee completed a reporting plan which identified seven basic offense definitions and data requirements.

In January of 1930, 400 cities representing 20 million inhabitants in 43 states began participating in the UCR program. In that same year Congress authorized the Attorney General to gather crime information. He in turn designated the FBI to serve as the national clearinghouse for the collection of crime statistics.

Since that time the FBI has continued to serve as the coordinator for the UCR program, which has since grown to a system representing over 16,000 municipal, county and state law enforcement agencies voluntarily reporting data on crimes brought to their attention.

The National Sheriffs Association in June of 1966 established a Committee on UCR, serving in joint capacity with the IACP UCR committee in an advisory capacity, to

encourage sheriffs throughout the country to participate in UCR. In 1979 a congressional mandate made Arson the eighth Part I Index offense in the UCR program.

For over 62 years the UCR program virtually remained unchanged in terms of the amount and type of data collected and disseminated. By the 1980s it had become obvious the nature of modern-day law enforcement had outstripped the utilization of UCR system and was in need of a thorough evaluation.

Commencing in 1982 the FBI and the Bureau of Justice Statistics (BJS) began a joint venture to formulate a phased-in redesign effort intent upon meeting the needs of law enforcement into the 21st century. Utilizing the services of Abt Associates of Cambridge, Massachusetts, the joint steering committee produced a draft report entitled Blueprint for the Future of the Uniform Crime Reporting Program.

Based on the recommendations of their 1985 report, the FBI and BJS have proceeded to implement significant revisions to the UCR system to include:

- the addition of significant new offenses
- increased information on victims, offenders, arrestees
- · improved quality control
- expanded user services

The major point of revision is the change from a summary-based reporting program to incident-based reporting where information on each offense, offender, victim, and arrestee is linked by a common incident number.

Based on the success of a pilot project in South Carolina, the FBI released the final data elements and offense specifications in July, 1988. At that time Maine and other state programs commenced a careful implementation of the enhanced program, now known as the National Incident Based Reporting System (NIBRS).

Due to the increased reporting requirements of the new program, the FBI is encouraging a phased-in transition where law enforcement agencies will be able to adopt the new program as they acquire the data-processing capabilities. It is anticipated that many states will be operating a dual collection program with some departments reporting under summary-based guidelines while others with automated records systems will make a quick transition.

MAINE UCR PROGRAM DEVELOPMENT

The Maine UCR Program started July 15, 1973, as a module of the Comprehensive Data System Program. It was originally funded by LEAA Discretionary Grant No. 74-DF-01-0001 to the Maine Criminal Justice Planning and Assistance Agency with the State Bureau of Identification, Bureau of State Police, as the implementing subgrantee.

One year was spent researching and developing the reporting system. The staff was selected, the project researched; a manual was designed and printed; 250 people were trained in regional seminars; standard arrest sheets

and complaint sheets were developed; all reporting forms were designed and printed; staff visits to all operational departments were made; and all objectives of the original grant were completed.

On July 1, 1974, the Maine UCR system was certified as operational by Director Clarence Kelly of the FBI, and Maine became the 22nd state to have a Uniform Crime Reporting System. Forty-one states have state-level Uniform Crime Reporting systems acting as effective intermediaries between the FBI and local contributors.

The success of this program is directly related to the interest and cooperation of the Maine contributors. Indicative of the cooperation is a 100 percent reporting record for all communities with organized departments, the county sheriffs' departments, who are reporting 100 percent, and the state police by county areas. The result is a complete statewide coverage of crime statistics under supervised rules and controls to insure the integrity of the program.

Crime in Maine July–December, 1974 was our first publication. This year we are publishing our thirty-eighth publication. All publications have been well received, and the accumulated information becomes more valuable and widely used each year. Crime in Maine 2012 itself is a product of new technology utilizing modern desktop publishing software and laser printing to enhance the quality of the print and graphics. Subsequent issues of this report can be quickly produced by maintaining the format and updating it with the new year's data.

Due to problems of abuse and domestic violence between family or household members, the 109th Maine Legislature enacted a law entitled "An Act Concerning Abuse between Household and Family Members." The law, Chapter 578 of the Public Laws of 1979, mandates the reporting of domestic violence data by law enforcement agencies and the collection of such data (Title 19, § 770 [1]) by the Uniform Crime Reporting Unit, State Bureau of Identification, Department of Public Safety. The analysis of 2012 domestic violence is displayed starting on page 38 of this report.

Commencing January 1, 1992, Maine law enforcement agencies began collecting and reporting Hate/Bias crimes as part of the Uniform Crime Reporting System. Reporting is via the submission of specialized supplemental report forms which capture detailed information concerning the offense(s), victim and offender, and circumstances surrounding the incident. The analysis of 2012 hate/bias crime is displayed starting on page 47 of this report.

During 2012, the Maine Department of Public Safety continued its automation efforts towards the creation of the state-wide integrated management information system referred to as MCJUSTIS (Maine Criminal Justice Information System). Following the completion of the UCR program's high level design specifications for the FBI's new National Incident-Based Reporting System (NIBRS), Maine identified a software vendor capable of delivering a NIBRS-compliant repository package. During 2012 the UCR staff evaluated the software's ability to allow local law enforcement contributors to submit the expanded crime

data to the state program via electronic media. Concurrent with the software testing and evaluation, UCR staff also designed and piloted prototype police field report forms capable of capturing all data necessary for participation in NIBRS reporting.

Once fully operational, the new software will give the UCR staff greater access to the data, provide faster processing of inquiries for information, and generate the more sophisticated analytical reports that today's modern law enforcement executives require.

CRIME FACTORS

Statistics gathered under the Uniform Crime Reporting Program are submitted by the law enforcement agencies of Maine and represent a spectrum of Maine crime on statewide, regional, and county levels. Awareness of the presence of certain crime statistics presented is necessary if fair and equitable conclusions are to be drawn. These crime-influencing factors are present, to some degree, in every community and their presence affects, in varying degrees, the crime developments of the community. Comparison of crime figures between communities should not be made without first considering the individual factors present in each community.

Crime, as an outgrowth of society, remains a social problem of grave concern and the police are limited in their role as to its suppression and detection, as stated by the President's Commission on Law Enforcement and Administration of Criminal Justice in their report "The Challenge of Crime in a Free Society" (1967 — Page 92):

"But the fact that the police deal daily with crime does not mean that they have unlimited power to prevent it, or reduce it, or deter it. The police did not create and cannot resolve the social conditions that stimulate crime. They did not start and cannot stop the convulsive social changes that are taking place in America. They do not enact the laws that they are required to enforce, nor do they dispose of the criminals they arrest. The police are only one part of the criminal justice system; the government is only one part of society. Insofar as crime is a social phenomenon, crime prevention is the responsibility of every part of society. The criminal process is limited to case by case operations, one criminal or one crime at a time."

Set forth below are some of the conditions which will, by type and volume, affect the crime that occurs from place to place:

- Density and size of the community population and the degree of urbanization in the surrounding area.
- Compositions of the population with reference particularly to youth concentration.
- Economic status of the population, median income and job availability.
- Relative stability of the population, including commuters, seasonal, and other transient types.
- Modes of transportation and highway systems in the area.

- Climate, including seasonal weather conditions.
- Cultural conditions such as educational, recreational, and religious characteristics.
- Standards governing appointments to the police force.
- Policies of the prosecuting officials, the courts, correctional and probation/parole officials.
- Effective strength of law enforcement agencies.
- Attitude of the public toward reporting crime and participation in the prosecution of the offenders.
- The administrative and investigative efficiency of the local law enforcement agency, including the degree of adherence to crime-reporting standards.
- Organization and cooperation of adjoining and overlapping police jurisdictions.

The main goal of this program is to identify crime and related problems. The statistics in this publication should not be used to measure or evaluate the workloads and results of the individual contributing departments. While most police agencies are collectively thought of as crime-fighting units, considerable independent research shows only a small portion of the workload of many departments is spent fighting crime. Because of other assigned duties, the peculiar cycle of crime and clearances, and the different community factors that normally affect crime statistics, no conclusions on individual departments should be reached without consulting their in-house duties and records.

Crime rates in this publication are based on the stable population of the community. Seasonal population figures are too inaccurate and fluctuating to be used as a measurement for determining crime rates. Communities with extra high seasonal populations may show a higher crime rate per thousand than might be normal for a community their size.

This should not impair the ability of the police administrator from using this standard measure for planning and administrative purposes as data is available to him on a monthly basis and months of population influx can be taken into consideration.

UCR POTENTIAL USES

The Maine program was unique from the beginning, as it was dedicated to doing more than just gathering statistics. The program received national recognition when individual monthly crime profiles were developed by computer for all contributors. These crime profiles set the stage for extensive use of the data by police administrators and other criminal justice agencies.

This brings us to the question — what good are Uniform Crime reports and how may they be used? The initial thought response is limited, but as the information unfolds many various uses are revealed. Foremost is keeping the public informed as to the volume and nature of crime so they may judge and act accordingly.

Actually, UCR is a many-faceted vehicle with many varied uses. Here are a few, but by no means all, of the possible uses as they relate to various groups and agencies.

I. Contributors

Administrative information relating to:

- 1. Budget need and justification.
- 2. Staffing number needed as to state average employees vs. population and crime rate.
- 3. Department makeup Laboratory, Detective Division, Juvenile Officers, as related to particular crime problems in the community.
- 4. Problem crimes identified.
- Disbursement of personnel and shifts according to the crime picture of the individual communities.
 In cases of State Police and sheriffs with concurrent jurisdiction, placement according to need and avoiding duplication of services.
- 6. Training needs training according to crime problems in the areas of priority.
- Equipment purchase according to justified need
- 8. Selective enforcement by crime volume as identified by particular times and seasons through UCR information.
- 9. Community crime profiles identifying particular problems.
- Long-range planning as anticipated by crime trends.

II. Governor and Legislature

- 1. Broad true picture of crime in Maine by location, volume, type and crime rate as derived from records of all enforcement agencies.
- 2. Guide to valid funding needs of special-interest groups and their requests for same.
- Need for additional or less specialized type programs.
- 4. Identification of crime trends and their relation to training, courts, corrections and other criminal justice agencies.
- 5. Identification of various social problems relating to drugs, alcohol, juveniles and rehabilitation.
- 6. Effectiveness of various social programs relating to the above.

III. Courts — prosecution

- 1. Valuable general research information in crimes within the areas being served.
- 2. Crime trend information
- 3. Identifies problem crimes to be considered in the prosecution or judicial process.

IV. Press

A factual source for use in reporting crime problems and socially related problems.

V. Social Agencies

- 1. Identifies problem areas on which to concentrate.
- 2. Some basis for general evaluating of the effectiveness of their programs.

VI. Educational Institutions (for various studies)

These are but a few possible uses, and surely many more exist. The broader the base data accumulated, the clearer the value of UCR will become. If effective problemsolving begins with the identification of the problem, then UCR will continue to be meaningful for years to come.

Interestingly enough, the by-products of a Maine UCR system have proven nearly as valuable as the information obtained from it.

It has served as a catalyst for many departments to set up realistic record systems for the first time and to institute upgrading of records in many others.

Administrators on the Chief and City Manager level have been taking a new look at their police departments, and as a result internal operational changes have taken place.

An awareness among subordinate personnel that their reports and arrests are being used, and not just filed, has resulted in better and more comprehensive reporting.

Finally, the periodic release of this crime information to the general public keeps the crime problem in its proper perspective.

OBJECTIVES OF UNIFORM CRIME REPORTING

The fundamental objective of the Uniform Crime Reporting Program is to produce a reliable set of criminal statistics on a state and national basis for use in law enforcement administration, operation and management. This compiled data is also intended for the use of other professionals and scholars who have an interest in the crime problem. At the same time, this information is important as a reference source for the general public as an indicator of the crime factor in our society.

The objectives of the Maine Uniform Crime Reporting Program are:

- Inform the governor, legislature, other governmental officials and the public as to the nature of the crime problem in Maine its magnitude and its trends.
- 2. Provide law enforcement administrators with criminal statistics for administrative and operational use
- 3. Determine who commits crimes by age, sex, and race, in order to find the proper focus for crime prevention and enforcement.
- 4. Provide proper base data and statistics to measure the workload and effectiveness of Maine's Criminal Justice System.
- 5. Provide base data and statistics for research to improve the efficiency, effectiveness and performance of criminal justice agencies.
- 6. Provide base data and statistics to measure the effects of prevention and deterrence programs.
- 7. Provide base data to assist in the assessment of social and other causes of crime for the development of theories of criminal behavior.

The methods used to obtain these objectives include the measurement of:

- 1. The extent, fluctuation, distribution, and nature of serious crime in the State of Maine through presentation of data on the eight Crime Index Offenses.
- 2. The total volume of serious crime known to the police.
- The activity and coverage of law enforcement agencies through arrest counts, clearance of reported offenses, and police employee strength data.

CRIME INDEX

The offenses of murder, forcible rape, robbery, aggravated assault, burglary, larceny-theft, motor vehicle theft and arson are used to establish an index in the Uniform Crime Reporting Program. They measure the trend and distribution of crime in the United States and, more significantly, within the geographic regions of contributing states such as Maine. These crimes are counted by law enforcement agencies as they become known and reported on a monthly basis. The crime index offenses were selected as a measuring device because, as a group, they represent the most common crime problems. They are all serious crimes, either by their very nature or due to the volume and frequency in which they occur.

The offenses of murder, forcible rape, aggravated assault and robbery make up the violent crime category. The offenses of burglary, larceny-theft, motor vehicle theft and arson make up the property crime category.

Although "offenses known" statistics are gathered in the classification of manslaughter by negligence (1b) and simple assault (4e), they are not computed into the crime index for purposes of establishing crime trends.

Classification in all Part I offenses is based solely on police investigation as opposed to the determination of a court, medical examiner, coroner, jury or other judicial body.

The total number of criminal acts that occur is unknown, but those that are reported to the police provide the first means of a count. Not all crimes come readily to the attention of the police; not all crimes are of sufficient importance to be significant in an index; and not all important crimes occur with enough regularity to be meaningful in an index. With these considerations in mind, and with all state and national reporting jurisdictions using uniform reporting procedures, the above crimes were selected as a group to furnish an abbreviated and convenient measure of the crime problem.

The crime counts used in the Crime Index and set forth in this publication are based on actual offenses established and determined by police investigation. When a law enforcement agency receives a complaint of a criminal matter and the follow-up investigation discloses no crime occurred, it is "unfounded". These "unfounded" complaints are eliminated from the actual crime counts.

REPORTING PROCEDURE

In Maine's Uniform Crime Reporting Program, contributing law enforcement agencies are wholly responsible for compiling their own crime reports and submitting them to the Uniform Crime Reporting Division in Augusta.

The UCR Division, in an effort to maintain quality and uniformity in data received, furnishes to the contributing agencies continuous training and instruction in Uniform Crime Reporting procedures. All contributors are also furnished with a State of Maine UCR guide manual which outlines in detail procedures for scoring and classifying offenses. The guide manual illustrates and discusses the monthly and annual reporting forms, as well as providing a question-and-answer training syllabus in the eight crime index categories.

A centralized record system is necessary to the sound operation of any law enforcement agency. The record system is an essential basis for crime reporting by the agency. Trained Uniform Crime Reporting personnel are utilized to assist contributors in the established reporting procedures of Uniform Crime Reporting.

On a monthly basis, law enforcement agencies (state, county and local) report the number of offenses that become known to them during the month in the following crime categories.

1. Criminal Homicide

- a. Murder and Non-Negligent Manslaughter
- b. Manslaughter by Negligence (not an index crime)

2. Forcible Rape

- a. Rape by Force
- b. Attempts to Commit Forcible Rape

3. Robbery

- a. Firearm
- b. Knife or Cutting Instrument
- c. Other Dangerous Weapon
- d. Strong-Arm (Hands, Fists, Feet, etc.)

4. Assault

- a. Firearm
- b. Knife or Cutting Instrument
- c. Other Dangerous Weapon
- d. Hands, Fists, Feet, etc., Aggravated
- e. Hands, Fists, Feet, Not Aggravated (not an index crime)

5. Burglary

- a. Forcible Entry
- b. Unlawful Entry No Force
- c. Attempted Forcible Entry

6. Larceny-Theft (except motor vehicle theft)

7. Motor Vehicle Theft

- a. Autos
- b. Trucks and Buses
- c. Other Vehicles

8. Arson

- a. Structures
- b. Mobile Property (vehicles, trailers, etc.)
- c. Other Property (crops, timber, etc.)

Arson, designated as a national index offense by the U.S. Congress in 1979, is now being reported to the UCR system by contributing agencies.

Since 1979 domestic violence incidents involving household and family members have been part of the Uniform Crime Reporting Program. The reporting of those incidents was mandated by the Maine Legislature, which has strengthened the state's domestic violence laws many times over the past 30 years. In 2008, five new domestic violence (DV) laws became effective: DV assault, DV threatening, DV terrorizing, DV stalking, and DV reckless conduct.

A count is taken from a record of all complaints of crime received by the law enforcement agency from victims, other sources, and/or discovered by officers.

Whenever complaints of crime are determined through investigation to be unfounded or false, they are eliminated from the actual count. The number of "actual offenses known" in these crime categories is reported to the UCR Division whether or not anyone is arrested for the crime; the stolen property is recovered; prosecution is undertaken; or any other restrictive consideration is in effect. Law enforcement agencies on a monthly basis report the total number of these reported crimes which they clear, either by arrest or exceptional means. A separate count of crimes cleared which involve only persons under the age of 18 is shown. The number of law enforcement officers killed or assaulted and the value and type of property stolen and recovered during the month are also reported.

Arrests are reported monthly for all criminal acts, except traffic violations, by crime category and include the age, sex and race of each person arrested.

VERIFICATION PROCEDURE

Uniformity and accuracy of crime data collected under this program is of primary concern. With the receipt of reports covering approximately 135 reporting jurisdictions within the state of Maine, the problems of attaining uniformity are readily apparent. Issuance of instructions and training of personnel within contributing agencies does not complete the role of the UCR Division. It is standard operating procedure to examine each incoming report for mathematical accuracy and completeness and, perhaps of even greater importance, for reasonableness as a possible indication of error. Clearance factors, recovery rates and other possible benefits are scrutinized, and changes are suggested to the contributors where noted. In the instance of minor mathematical corrections, the contributing agency is either contacted by phone or in-person visitations are made by qualified UCR program personnel.

The possibility of duplication in crime reporting is given constant attention when reports are received and ver-

ified by internal consistency checks. If duplication is suspected, the contributing agencies are immediately contacted and the matter is resolved in accordance with existing guidelines. A continual analysis of reports is maintained to assist contributors when needed and to maintain the quality necessary for a factual and successful program. Personal visitations are made to contributors to cooperatively assist

in needed revisions of records and reporting methods.

Regardless of the extent of the statistical verification process used by the Uniform Crime Reporting Division, the accuracy of the data assembled under this program depends on the sincere effort exerted by each contributor to meet the necessary standards of reporting.

STATEMENT OF POLICY FOR RELEASE OF UCR STATISTICAL INFORMATION

The following regulations will be observed by this agency concerning the release of UCR statistical information. Employees of this agency will observe these procedures and will not deviate from this policy without the express consent of the Supervisor, UCR Division. All information to be released will originate from, and will be approved prior to being released by, the UCR Division.

REGULATIONS

- This agency will publish an annual report reflecting crime in Maine. This report will be distributed to the Governor, to members of the Legislature, to the Attorney General, to law enforcement agencies or to any agency or committee dedicated to law enforcement or criminal justice work.
- Published reports will be released to the abovenamed agencies prior to their being released to individuals or agencies extraneous to the criminal justice community.
- 3. UCR Information requests:

No person or agency will be furnished statistical information which has not previously been published, concerning any individual agency's report, without the written consent of the Chief Administrator of that agency. The Uniform Crime Reporting division will maintain for one year a copy of the information released along with the request and the authority of release.

- A. Information contained in the published annual report may be released via phone, letter, etc., to any interested party.
- B. All requests for unpublished information from agencies or individuals should be directed by letter to the Supervisor, UCR Division. These special requests will be honored only with the written consent of the agency whose statistics are requested.
- C. Law enforcement agencies may receive interim, unpublished specialized reports identifying their agency only, providing the request is not unreasonable. Law enforcement agencies may also receive their respective county totals along with state or district totals.

PROFILE OF THE STATE OF MAINE

This profile is presented to provide some general knowledge and facts about the state of Maine. It is hoped that this information might assist in understanding the environment in which reported crime incidence and arrest data detailed in this report occurred.

Facts about Maine ...

- Ranked the 9th healthiest state in 2012.
- Summer temperatures averaging 70°F and winter temperatures averaging 20°F.
- Maine is 320 miles long and 210 miles wide with a total area of 30,843 square miles, or about as big as all of
 the other five New England States combined. Maine consists of: 16 counties with 22 cities, 424 towns, 51
 plantations and 416 unorganized townships. Has one county (Aroostook) so big (6,453 square miles) that it
 actually covers an area greater than the combined size of Connecticut and Rhode Island.
- Maine has 60 lighthouses including Portland Head Light commissioned by George Washington. It also boasts of 6,000 lakes and ponds, 3200 miles of rivers and streams, 17 million acres of forestland and 5,500 beautiful miles of coastline, including that of its 2,000 islands.
- Population for Maine in 2012: 1,329,192.
- Became the 23rd state on March 15, 1820.

State Animal: Moose State Berry: Wild Blueberry State Bird: Chickadee

State Cat: Maine Coon State Fish: Landlocked Salmon State Flower: White Pine Cone

State Fossil: Pertica Quadrifaria State Gemstone: Tourmaline State Herb: Wintergreen

State Insect: Honeybee State Motto: Dirigo (I Lead) State Tree: White Pine

State Song: "State of Maine Song" by Roger Vinton Snow

Maine Products:

Blueberries — Blueberry plants are plentiful in Maine because their hardy nature allows them to withstand the harsh weather and rough soil that are common in the rural parts of this state. With over 98% of the nation's low bush blueberries harvested in Maine this fruit has become one of Maine's larger exports. Blueberries are commonly used in jams, jellies, pies and fruit salads.

Maine Lobsters — This tough-looking shellfish thrives in the cold waters off the coast of Maine. Fresh Maine lobsters are enjoyed by people all over the world, making this crustacean a vital part of Maine's economy. Over 90% of the nation's lobsters are caught all along the Maine coast. Over 126 million pounds of lobsters were harvested in 2012. The total of all shellfish and fin harvested was approximately 318 million pounds with a total value of approximately \$527 million in 2012.

Potatoes — Maine ranks as one of the top three potato-producing states in the country. These hardy vegetables are predominantly grown in the Northern Maine area known as Aroostook County

Maple Syrup — Maine maple syrup is usually harvested during the cold winter months from the thousands of maple trees which dot the Maine countryside. Over 11% of the nation's maple syrup comes from the state of Maine.

Pulp, Paper and Wood Products — Almost 89% of Maine is forested, making it a prime location for the production of wood and paper products. Maine is currently the home of many of the largest paper-producing mills in the country. Many forms of Maine paper products are used in schools and offices throughout the country.

Apples — Every fall, orchards all over the state are bustling with activity as apples become ripe for picking. Many different varieties of apples are grown in the state of Maine, including Macintosh and Yellow Delicious. In 1997, approximately 1,524,000 bushels of apples were harvested in Maine.

Tourmaline — This gemstone has the distinction of being the official mineral of Maine. Tourmaline stones can be found in a variety of colors ranging from black to light pink and are often fashioned into beautiful jewelry. In the late 1800s, Maine became established as one of the best places in North America for tourmaline mining.

CRIME RATES

The computation of crime rates as they appear in this report is based on 2012 population estimates received from the Uniform Crime Reporting division of the FBI, using provisional estimates of the Bureau of Census. Rural populations are arrived at by deleting the population figures for each direct reporting municipal department from their respective county totals.

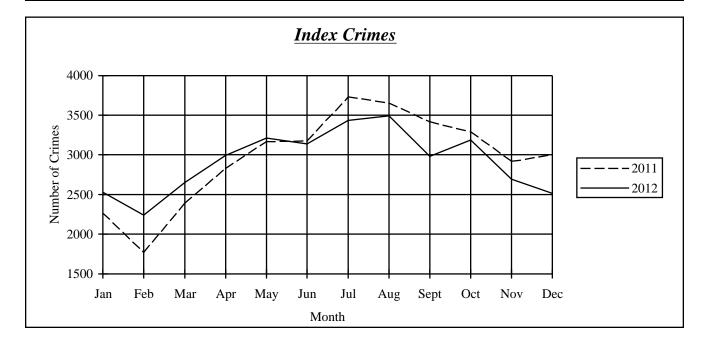
Monthly and annual Uniform Crime Reports currently received from approximately 135 municipal, county and state law enforcement agencies in Maine represent 100 percent of the estimated Maine population.

The crime rate involves the number of Index Crimes

per unit of population, usually per 100,000 persons. Because Maine has such a low population total, a rate per 1,000 persons has been used to reflect a more realistic volume. No attempt has been made to incorporate either transient population or other factors which contribute to the ratio and type of crime in a given area. Any effort to make comparisons of crime rates between one area and another should recognize these population changes and varying environmental factors.

The crime index rate for Maine for the year 2012 was 26.39 offenses per 1,000 persons. Violent crimes occurred at a rate of 1.22 offenses per 1,000 persons, property crimes at a rate of 25.17.

| ent Rate/1,000 tal Population |
|----------------------------------|
| 7% .02 |
| |
| 5% .28 |
| 0% .32 |
| 9% .60 |
| 8% 5.59 |
| 4% 18.67 |
| 2% .74 |
| 4% .17 |
| 9% 26.39 |
| 1% 1.22 |
| 9% 25.17 |
| 2 2 2 1 |



| | | | | | C | rime by (| County | | | | | |
|--------------|--------------|-----------------------------------|--------------------------|----------|------------|------------|-----------------------|----------------|------------------|---------------------------|------------|----------------------|
| County | | Annual Crime Rate per 1,000 | Total Index Crimes | Murder | Rape | Robbery | Aggravated Assault | Burglary | Larceny | Motor Vehicle Theft | Arson | Percent Clearance |
| Androscoggin | 2011 2012 | 31.35 31.92 | 3,376 3,431 | 4 | 38 39 | 61 64 | 65 44 | 840 767 | 2,279 2,397 | 63 99 | 26 21 | 31.9% 31.7% |
| Aroostook | 2011 2012 | 18.20 18.00 | 1,308 1,288 | <u> </u> | 13 16 | 7 9 | 39 33 | 250 271 | 967 915 | 29 37 | 3 6 | 43.0% 46.0% |
| Cumberland | 2011 2012 | 28.62 27.61 | 8,060 7,802 | 5 1 | 83 70 | 137 137 | 163 172 | 1,472 1,330 | 5,853 5,827 | 272 218 | 75 47 | 28.9% 28.9% |
| Franklin | 2011 2012 | 28.57 23.43 | 879 721 | 1 | 23 15 | 4 4 | 28 20 | 216 151 | 581 507 | 21 22 | 5 2 | 32.4% 35.0% |
| Hancock | 2011 2012 | 18.86 20.14 | 1,026 1,100 | | 4 4 | 1 6 | 31 29 | 195 256 | 761 771 | 29 29 | 5 2 | 31.8% 30.5% |
| Kennebec | 2011 2012 | 33.22 31.17 | 4,057 3,803 | 3 1 | 55 56 | 37 44 | 103 101 | 894 830 | 2,830 2,639 | 113 106 | 22 26 | 32.2% 32.9% |
| Knox | 2011 2012 | 22.48 21.29 | 893 846 | 1 1 | 5 4 | 10 6 | 16 19 | 140 136 | 686 641 | 30 35 | 5 4 | 30.6% 32.7% |
| Lincoln | 2011 2012 | 17.27 17.84 | 595 611 | <u> </u> | 24 7 | <u> </u> | 9 30 | 166 180 | 377 370 | 15 11 | 4 8 | 35.8% 25.4% |
| Oxford | 2011 2012 | 25.61 27.57 | 1,481 1,592 | _ | 29 36 | 6 7 | 29 22 | 366 435 | 989 1,033 | 55 43 | 7 16 | 34.0% 34.2% |
| Penobscot | 2011 2012 | 28.99 31.05 | 4,461 4,778 | 7 8 | 21 19 | 47 61 | 48 50 | 921 911 | 3,254 3,570 | 140 139 | 23 20 | 26.1% 30.1% |
| Piscataquis | 2011 2012 | 25.84 19.91 | 453 347 | | 7 2 | | 33 32 | 147 113 | 252 187 | 8 9 | 4 2 | 23.4% 26.2% |
| Sagadahoc | 2011 2012 | 23.01 22.56 | 812 795 | _ | <u> </u> | 1 6 | 5 8 | 181 142 | 585 613 | 37 15 | 3 5 | 22.5% 25.4% |
| Somerset | 2011 2012 | 30.31 32.52 | 1,583 1,693 | 2 | 20 26 | 5 14 | 24 24 | 382 406 | 1,075 1,161 | 70 44 | 5 17 | 30.4% 27.3% |
| Waldo | 2011 2012 | 18.62 18.80 | 722 729 | <u> </u> | 6 4 | 1 2 | 22 14 | 222 231 | 440 444 | 25 27 | 6 6 | 33.7% 36.4% |
| Washington | 2011 2012 | 21.40 19.84 | 703 648 | _ | 11 3 | 5 1 | 50 39 | 160 245 | 437 334 | 24 21 | 16 5 | 40.5% 38.9% |
| York | 2011 2012 | 26.41 24.65 | 5,206 4,889 | <u> </u> | 52 61 | 48 54 | 178 166 | 1,274 1,025 | 3,460 3,403 | 143 135 | 51 39 | 27.8% 28.8% |
| TOTALS | 2011 2012 | 26.81 26.39 | 35,615 35,073 | 25 24 | 391 368 | 370 421 | 843 803 | 7,826 7,429 | 24,826 24,812 | 1,074 990 | 260 226 | 30.0% 31.0% |

| | | | Total In | dex Cri | mes by | County, | Januar | y–Decei | mber 201 | 12 | | | |
|--------------|-------|-------|----------|---------|--------|---------|--------|---------|----------|-------|-------|--------|--------|
| County | Jan | Feb | Mar | Apr | May | Jun | Jul | Aug | Sept | Oct | Nov | Dec | Total |
| Androscoggin | 243 | 225 | 280 | 310 | 366 | 273 | 302 | 300 | 234 | 359 | 302 | 237 | 3,431 |
| Aroostook | 87 | 76 | 111 | 92 | 144 | 134 | 159 | 132 | 109 | 91 | 86 | 67 | 1,288 |
| Cumberland | 583 | 485 | 613 | 689 | 674 | 647 | 718 | 782 | 695 | 671 | 626 | 619 | 7,802 |
| Franklin | 49 | 36 | 77 | 63 | 88 | 81 | 67 | 52 | 55 | 55 | 57 | 41 | 721 |
| Hancock | 88 | 73 | 91 | 92 | 100 | 105 | 114 | 110 | 87 | 102 | 71 | 67 | 1,100 |
| Kennebec | 279 | 221 | 268 | 355 | 357 | 346 | 379 | 405 | 308 | 306 | 305 | 274 | 3,803 |
| Knox | 72 | 66 | 66 | 57 | 62 | 90 | 82 | 83 | 68 | 76 | 75 | 49 | 846 |
| Lincoln | 42 | 50 | 69 | 53 | 71 | 54 | 52 | 50 | 39 | 50 | 43 | 38 | 611 |
| Oxford | 122 | 101 | 121 | 158 | 154 | 156 | 150 | 138 | 118 | 150 | 126 | 98 | 1,592 |
| Penobscot | 348 | 334 | 329 | 406 | 383 | 412 | 509 | 436 | 419 | 471 | 333 | 398 | 4,778 |
| Piscataquis | 10 | 14 | 18 | 17 | 20 | 41 | 53 | 47 | 28 | 37 | 27 | 35 | 347 |
| Sagadahoc | 61 | 42 | 45 | 72 | 67 | 72 | 92 | 75 | 56 | 93 | 78 | 42 | 795 |
| Somerset | 95 | 99 | 120 | 131 | 176 | 191 | 183 | 174 | 165 | 147 | 116 | 96 | 1,693 |
| Waldo | 45 | 50 | 37 | 57 | 58 | 57 | 68 | 96 | 76 | 71 | 65 | 49 | 729 |
| Washington | 49 | 35 | 32 | 53 | 69 | 53 | 72 | 69 | 87 | 52 | 42 | 35 | 648 |
| York | 356 | 334 | 376 | 390 | 421 | 428 | 432 | 543 | 436 | 457 | 342 | 374 | 4,889 |
| 2012 Total | 2,529 | 2,241 | 2,653 | 2,995 | 3,210 | 3,140 | 3,432 | 3,492 | 2,980 | 3,188 | 2,694 | 2,519 | 35,073 |
| 2011 Total | 2,264 | 1,770 | 2,390 | 2,831 | 3,167 | 3,176 | 3,729 | 3,656 | 3,419 | 3,292 | 2,918 | 3,003 | 35,615 |
| % Change | 11.7% | 26.6% | 11.0% | 5.8% | 1.4% | -1.1% | -8.0% | -4.5% | -12.8% | -3.2% | -7.7% | -16.1% | -1.5% |

| Comparative D | Comparative Data: State, New England, National | | | | | | | | | |
|--|--|------------------|------------|----------------------|---------------|-------------------|---------------------------|--------|--------|--|
| Offense | Murder | Forcible Rape | Robbery | Aggravate Assault | d Burglary | Larceny- Theft | Motor Vehicle Theft | Arson | Totals | |
| 2011, Maine | 25 | 391 | 370 | 843 | 7,826 | 24,826 | 1,074 | 260 | 35,615 | |
| Crime Rate per 1,000 Population | n 0.02 | 0.29 | 0.28 | 0.63 | 5.89 | 18.69 | 0.81 | 0.20 | 26.81 | |
| 2012, Maine | 24 | 368 | 421 | 803 | 7,429 | 24,812 | 990 | 226 | 35,073 | |
| Crime Rate per 1,000 Population | n 0.02 | 0.28 | 0.32 | 0.60 | 5.59 | 18.67 | 0.74 | 0.17 | 26.39 | |
| Numerical Change | -1 | -23 | 51 | -40 | -397 | -14 | -84 | -34 | -542 | |
| Percent Change | -4.0% | -5.9% | 13.8% | -4.7% | -5.1% | -0.1% | -7.8% | -13.1% | -1.5% | |
| U.S. 2011–2012 Percent Change | 1.1% | 0.2% | -0.1% | 1.1% | -3.7% | _ | 0.6% | _ | N/A | |
| Northeast 2011–2012 Percent Change | -3.1% | 1.1% | -1.9% | -1.0% | -3.0% | -0.8% | -8.5% | N/A | N/A | |
| Note: Crime rate for | 2011 was a | s follows: | Γotal U.S. | = 33.09, Ne | w England = | = 26.30 | | | | |

| Offense | Murder | Forcible Rape | Robbery | Aggravate Assault | | Larceny- Theft | Motor Vehicle Theft | Arson | Totals |
|---------------------------|--------|------------------|---------|----------------------|-------|-------------------|---------------------------|-------|--------|
| Maine # of Offenses | 24 | 368 | 421 | 803 | 7,429 | 24,812 | 990 | 226 | 35,073 |
| Maine # Cleared | 29 | 145 | 215 | 593 | 1,486 | 7,963 | 361 | 74 | 10,866 |
| Maine % Cleared | 120.8% | 39.4% | 51.1% | 73.8% | 20.0% | 32.1% | 36.5% | 32.7% | 31.0% |
| U.S. % Cleared* | 64.8% | 41.2% | 28.7% | 56.9% | 12.7% | 21.5% | 11.9% | 18.8% | 21.9% |
| New England % Cleared* | 60.0% | 34.4% | 27.3% | 61.8% | 12.1% | 18.7% | 11.2% | 23.2% | 20.7% |



INDEX CRIMES



Rape



Robbery



Aggravated Assault



Burglary



Larceny-Theft



Motor Vehicle Theft



Arson

VIOLENT CRIMES

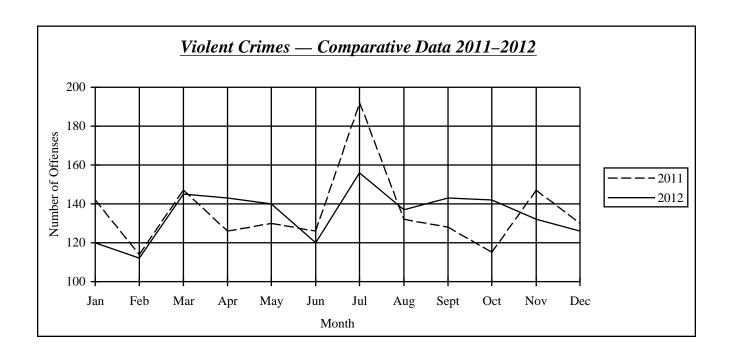
Crimes of violence involve the element of personal confrontation between the perpetrator and victim and entail the use or threat of violence. By their very nature, violent crimes — murder, rape, robbery and aggravated assault — are considered more serious than property crimes. The total number indicates only the number of incidents reported to police and does not reflect the number of criminals who committed them or the number of injuries inflicted.

During the year 2012, violent crimes showed a decrease from the previous year. There were 1,616 reported offenses during 2012 — compared with 1,629 for 2011. This decrease of 13 crimes reported represents a decrease of 0.8%.

The 2012 crime rate for violent crime is 1.22 offenses per 1,000 population. Violent crimes represent 4.6% of all reported index crimes. Police cleared 976 violent crimes for a 60.4 clearance rate.

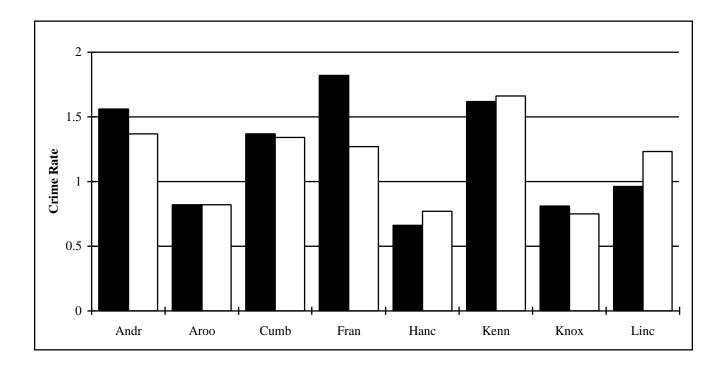


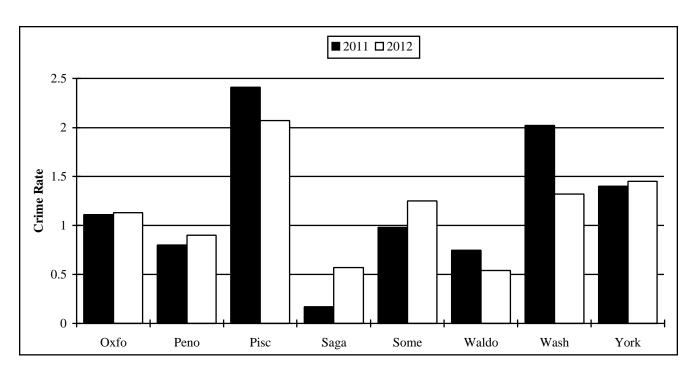
| | Number of Offenses — Comparative Data 2011–2012 | | | | | | | | | | | | |
|----------------|---|-------|---------|--------------------|--------|--|--|--|--|--|--|--|--|
| | Murder | Rape | Robbery | Aggravated Assault | Totals | | | | | | | | |
| 2011 | 25 | 391 | 370 | 843 | 1,629 | | | | | | | | |
| 2012 | 24 | 368 | 421 | 803 | 1,616 | | | | | | | | |
| Number Change | -1 | -23 | 51 | -40 | -13 | | | | | | | | |
| Percent Change | -4.0% | -5.9% | 13.8% | -4.7% | -0.8% | | | | | | | | |



Violent Crime by County

(State Violent Crime Rate: 1.22)





PROPERTY CRIMES

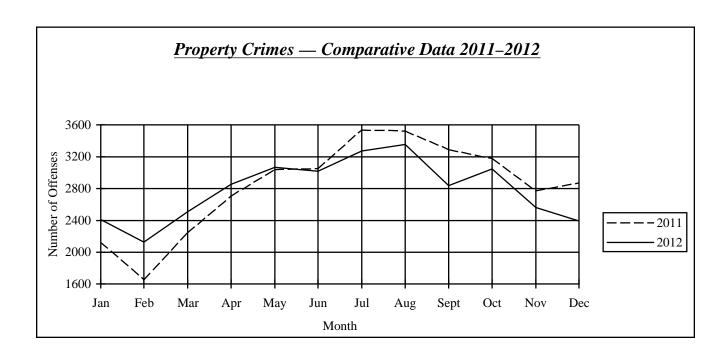
Property crimes include burglary, larceny, motor vehicle theft, and arson. These crimes do not involve the threat of violence, but entail property taken from one by another, or the destruction of property by arson.

Property crimes showed a decrease during 2012, falling by 529 reported offenses. The 2012 total of 33,457 represents a 1.6% decrease from the 2011 figure of 33,986.

Law enforcement agencies cleared 9,884 property crimes during 2012 for a 29.5% clearance rate. Property crimes represent 95.4% of all reported index crimes and account for a crime rate of 25.17 offenses per 1,000.

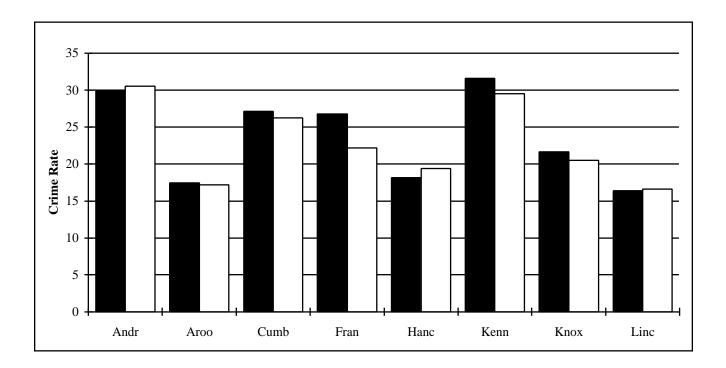
1 Property Crime every 15 minutes, 45 seconds

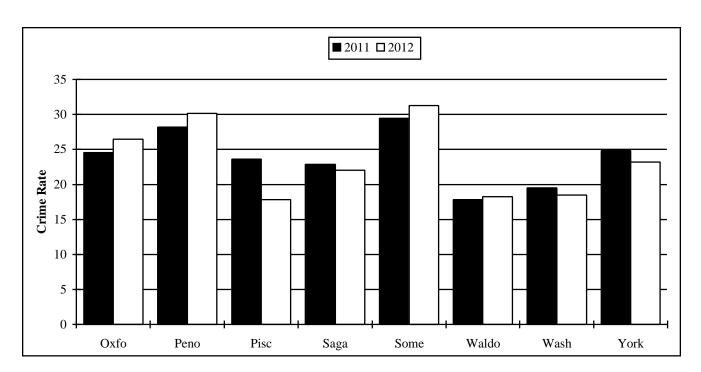
| Number of Offenses — Comparative Data 2011–2012 | | | | | | | |
|---|----------|---------|----------------------------|--------|--------|--|--|
| | Burglary | Larceny | Motor Vehicle Theft | Arson | Totals | | |
| 2011 | 7,826 | 24,826 | 1,074 | 260 | 33,986 | | |
| 2012 | 7,429 | 24,812 | 990 | 226 | 33,457 | | |
| Number Change | -397 | -14 | -84 | -34 | -529 | | |
| Percent Change | -5.1% | -0.1% | -7.8% | -13.1% | -1.6% | | |



Property Crime by County

(State Property Crime Rate: 25.17)





MURDER/NON-NEGLIGENT MANSLAUGHTER SUMMARY, 2012

| Date and Location | Victi | n | Ass | ailant | Weapon | Relationship of Victim to | Circumstances |
|---------------------------------|----------------|-------------|----------|--------|--------------------|-------------------------------|--|
| of Incident | Age | Sex | Age | Sex | Used | Offender | Circumstances |
| 2/16/2012 Jackson | 31 | M | 24 | М | Rifle | Acquaintance | Victim shot to death inside a house and body later found. Suspect charged with murder. Drug related. |
| 2/22/2012 Bangor | 47 | М | 52 | F | Knife | Boyfriend | Victim stabbed to death. Girlfriend charged with murder. |
| 3/11/2012 Lamoine | 32 | M | 30 | М | Handgun | Acquaintance | Victim shot to death, two others wounded outside house. Occupant of house (suspect) charged with murder. |
| 4/24/2012 Old Orchard Beach | 49 | M | 44 | М | Knife | Acquaintance | Victim stabbed to death outside bar. Longtime friend charged with murder. |
| 5/5/2012 Arundel | 10 mo. | M | 23 | М | Hands, fists, feet | Son | 10-month-old victim beaten to death. Boy's father charged with murder. |
| 5/22/2012 Bangor | 38 | M | 41 | М | Knife | Acquaintance | Victim stabbed to death in street fight. Suspect charged with murder. |
| 7/8/2012 Fairfield | 3 mo. | F | 10 | F | Hands, fists, feet | Acquaintance | Infant died at home of babysitter. Daughter of babysitter charged with manslaughter. |
| 7/11/2012 Portland | 24 | M | Unk. | Unk. | Gun | Unknown | Victim shot to death on street, two others wounded. Agency investigating. |
| 7/13/2012 Presque Isle | 38 | F | 60 | M | Knife | Girlfriend | Victim was a missing person in 1998. Investigation revealed boyfriend killed victim inside apartment house in 1998. Suspect charged with murder in July 2012. |
| 7/23/2012 Waldoboro | 32 | M | 25 | F | Firearm | Boyfriend | Victim shot to death at the home of his former girlfriend. She was charged with murder. |
| 7/27/2012 Hampden | 53 | F | 53 | М | Firearm | Girlfriend | Victim shot to death inside her home by her boyfriend, who shot and killed himself. |
| 8/13/2012 Bangor | 26 24 28 | M F M | 31 34 | M M | Gun | Unknown Unknown Unknown | All three victims found dead inside a burnt-out car. Suspects indicted for murder. Drug related. |
| 9/27/2012 Cushing | 48 | M | 40 | М | Gun | Acquaintance | Victim shot to death outside his home. Suspect charged with murder. Drug related. |
| 10/23/2012 Lamoine | 50 50 | M M | 27 | M | Handgun | Father Uncle | Victims shot and killed outside their homes by suspect, who was later shot and killed by law enforcement. |
| 10/26/2012 Old Orchard Beach | 62 | F | 23 | М | Knife | Grandmother | Victim stabbed and beaten to death inside her home. Suspect charged with murder. |
| 11/4/2012 Saco | 55 | F | 39 | М | Hands, fists, feet | Girlfriend | Victim beaten inside motel room, later died at hospital. Suspect charged with murder. |


| Date and Location | Victir | n | Ass | ailant | Weapon | Relationship of Victim to | Circumstances |
|---|----------|--------|-----|--------|-----------------------|---------------------------|---|
| of Incident | Age | Sex | Age | Sex | Used | Offender | Circumstances |
| 11/19/2012 Alton | 39 | F | 43 | M | Knife | Wife | Victim stabbed to death in her home by estranged husband who shot and killed himself. |
| 11/25/2012 Bangor | 3 mo. | М | 18 | М | Hands, fists, feet | Son | 3-month-old died from head injuries. Suspect indicted for manslaughter. |
| 12/5/2012 Waterville | 30 | М | 26 | М | Gun | Stranger | Victim shot to death outside downtown bar. Suspect charged with murder. |
| 12/29/2012 Biddeford | 19 18 | M F | 74 | M | Handgun | Neighbor Neighbor | Victims shot to death inside apartment by suspect. Suspect charged with 2 counts of murder. |
| The following incide Added to the 24 must | | | | | | | ussed elsewhere in this report. |
| 11/20/2012 Wales | 49 | М | 41 | М | Rifle | Stranger | Victim shot to death while hunting deer. Suspect indicted for manslaughter. |

MURDER AND NON-NEGLIGENT MANSLAUGHTER

Murder and non-negligent manslaughter are described by UCR as the willful (non-negligent) killing of one human being by another — or a death that results from the commission of another criminal act.

Murder — "1. A person is guilty of murder if: A. He intentionally or knowingly causes the death of another human being; B. He engages in conduct which manifests a depraved indifference to the value of human life …; or C. … causes another human being to commit suicide by the use of force, duress or deception." M.R.S.A. Title 17-A, § 201

Felony Murder — "1. A person is guilty of felony murder if acting alone or with one or more other persons in the commission or attempt to commit immediate flight after committing or attempting to commit … [another felony offense], he or another participant in fact causes the death of another human being …" M.R.S.A. Title 17-A, § 202

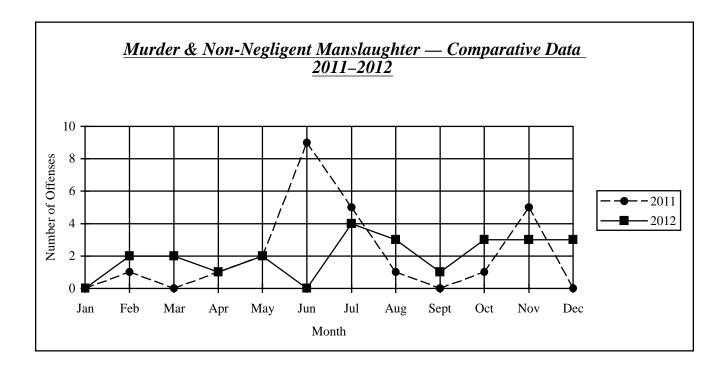


Manslaughter — "1. A person is guilty of manslaughter if he: B. ... causes the death of another human being ... while under the influence of extreme anger or extreme fear ..." M.R.S.A. Title 17-A, § 203

Not included in the count for this offense classification are deaths caused by negligence, suicide, or accident. Although manslaughter by negligence is recorded on the "offenses known to police" form along with murder, it is not considered an index offense and is not discussed in this report. Attempts to murder or assaults to murder are scored as aggravated assaults and not murder.

| Trend | | | | | | | |
|-----------------------------|-------|--------|-------|------|-------|----------|-----------|
| Year | 2008 | 2009 | 2010 | 2011 | 2012 | | 2008–2012 |
| Number reported | 31 | 26 | 24 | 25 | 24 | | |
| % change from previous year | 47.6% | -16.1% | -7.7% | 4.2% | -4.0% | | |
| | | | | | | % change | -22.6% |
| Rate per 1,000 | 0.02 | 0.02 | 0.02 | 0.02 | 0.02 | | |
| % change from previous year | _ | _ | _ | | | | |
| | | | | | | % change | _ |

| Characteristics — 2012 | | | | | | |
|------------------------|---|-------------------------------|--|--|--|--|
| o | Months of Highest O | ccurrence | | | | |
| 79.2% | July | 16.7% | | | | |
| 4.2% | Aug., OctDec | 12.5% | | | | |
| 16.7% | Feb., March, May | 8.3% | | | | |
| | Value of Property Stolen during Offense | | | | | |
| 58.3% | Total | \$0.00 | | | | |
| 25.0% | Per Incident Average | \$0.00 | | | | |
| | Clearance Ra | ıte | | | | |
| 16.7% | 29 Offenses Cleared | 120.8% | | | | |
| | Arrests/Crime Ratio | 0.96 | | | | |
| | 79.2% 16.7% 58.3% 25.0% 16.7% | Months of Highest O79.2% July | | | | |



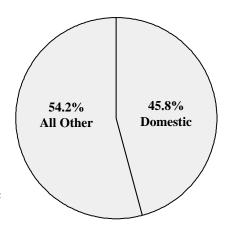
| Profile of Persons Arrested — 23 Arrests | | | | | | |
|--|----------------|--------|-------|--|--|--|
| Ag | e | | Sex | | | |
| 17 and under | 4.3% | Male | 78.3% | | | |
| 18–24 | 17.4% | Female | 21.7% | | | |
| 25–29 | 4.3% | | | | | |
| 30–34 | 26.1% | | | | | |
| 35–39 | 4.3% | | | | | |
| 40 and over | 43.5% | | | | | |
| 2 offenders com | mitted suicide | | | | | |

Murder Distribution by Relationship (Victim to Offender) Relationship* Number % of Total Wife 4.2% 1 2 8.3% Son 20.8% 25.0% Grandmother 4.2% 1 Unknown **Family** Father 4.2% Uncle 1 4.2% **Total Family** 6 25.0% 5 20.8% 54.2% Girlfriend/Boyfriend Otherwise Acquaintance 8 33.3% Known to Stranger 1 4.2% Victim Unknown 4 16.7% **Total Other** 18 **75.0% TOTAL** 24 100.0%

*Number of relationships may not agree with number of victims due to instances of multiple offenders or multiple victims.

| Murder Distribution by Age and Sex | | | | | | | | |
|---|------|--------|-------|------------------|------|--------|-------|--|
| Age of Victims | Male | Female | Total | Age of Offenders | Male | Female | Total | |
| 0–14 years | 2 | 1 | 3 | 0–14 years | _ | 1 | 1 | |
| 15-24 years | 2 | 2 | 4 | 15–24 years | 4 | _ | 2 | |
| 25-34 years | 6 | _ | 6 | 25-34 years | 5 | 1 | Ć | |
| 35-44 years | 1 | 2 | 3 | 35–44 years | 5 | | 4 | |
| 45-54 years | 5 | 1 | 6 | 45–54 years | 1 | 1 | 2 | |
| 55–64 years | _ | 2 | 2 | 55–64 years | 1 | _ | | |
| 65+ years | _ | _ | _ | 65+ years | 1 | _ | 1 | |
| Total | 16 | 8 | 24 | Total | 17 | 3 | 20 | |
| 33.3% 29.2% 0-24 years 15.0% 0-24 years 25.0% 25-44 years 25.0% 25-44 years | | | | | | | | |

| Murder Distribution by Circumstanc | | | | | |
|------------------------------------|------------|--|--|--|--|
| Number | % of Total | | | | |
| _ | _ | | | | |
| 11 | 45.8% | | | | |
| 1 | 4.2% | | | | |
| 5 | 20.8% | | | | |
| 6 | 25.0% | | | | |
| 1 | 4.2% | 54.2% | | | |
| 24 | 100.0% | All Other | | | |
| 24 | 100.0% | | | | |
| | Number | Number % of Total — — 11 45.8% 1 4.2% 5 20.8% 6 25.0% 1 4.2% 24 100.0% | | | |



^{*}Felony murder is defined as a killing which occurs in conjunction with the commission of another crime such as a robbery, arson, sexual assault or other felonious activities.

**Due to the unlimited set of possible circumstances surrounding homicides, it is difficult to provide a clear-cut or precise statistical category. In the intent of uniformity, the number of circumstance categories has been kept to a minimum. Caution is suggested in drawing generalizations from the data without more deliberate analysis. This table makes no attempt to analyze the motives of offenders, but rather to display general circumstances surrounding the events.

| | Mu | rder Distribu | on by Weapon | |
|---------------------------|--------|---------------|--------------|----------------|
| Weapon | Number | % of Total | | |
| Firearm | 14 | 58.3% | | 1670 |
| Knife, Cutting Instrument | 6 | 25.0% | | 16.7% |
| Hands, Fists, Feet | 4 | 16.7% | / | Hands, etc. |
| Total | 24 | 100.0% | | 25.0% Knife |
| | | | | |

Crime Clock

1 Rape

every

23 hours,

52 minutes

FORCIBLE RAPE

Forcible rape is the carnal knowledge of a female forcibly and against her will.

"A person is guilty of gross sexual assault if that person engages in a sexual act (direct genital contact) with another person and the person submits as a result of compulsion." M.R.S.A. Title 17-A, § 253

This category is broken down into two categories: Rape by Force, and Attempted Forcible Rape. Carnal abuse without force (statutory rape) and other sex offenses are not included.

Forcible rape differs from other violent crimes in that the victim, in many cases, is reluctant to report the offense to police. The investigation by police, medical examination, court procedure, embarrassment and fear of any accompanying stigma have a deterrent effect on the victim's willingness to make the offense known to police.

Maine has experienced increased availability in services such as rape crisis centers provid-

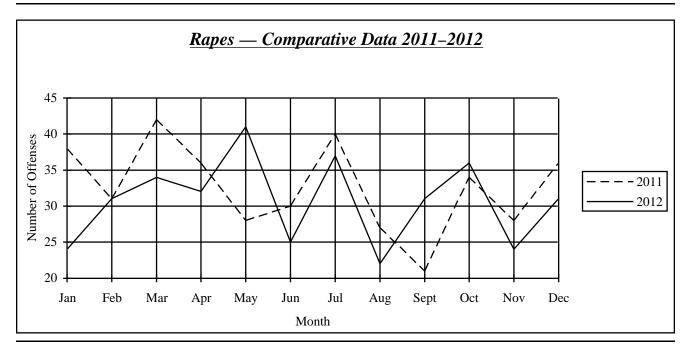
ing 24-hour hot lines and counselors, witness/victim assistants in district attorneys' offices, improved medical practices and increased sensitivity by law enforcement personnel. The increased number of offenses identified in this report may be, in part, influenced by the increasing confidence of victims in the criminal justice system.

| | | Tren | ed . | | | | |
|-----------------------------|-------|------|------|------|-------|----------|-----------|
| Year | 2008 | 2009 | 2010 | 2011 | 2012 | | 2008–2012 |
| Number reported | 373 | 374 | 389 | 391 | 368 | | |
| % change from previous year | -5.1% | 0.3% | 4.0% | 0.5% | -5.9% | | |
| | | | | | | % change | -1.3% |
| Rate per 1,000 | 0.28 | 0.28 | 0.29 | 0.29 | 0.28 | | |
| % change from previous year | -6.7% | | 3.6% | | -3.4% | | |
| | | | | | | % change | _ |

| Characteristics — 2012 | | | | | | |
|---------------------------------|---------|--|--|--|--|--|
| Type of Offense | | | | | | |
| Rape by Force | 97.0% | | | | | |
| Attempts to Rape | 3.0% | | | | | |
| Months of Highest Occurrence | | | | | | |
| May | 11.1% | | | | | |
| July | 10.1% | | | | | |
| October | 9.8% | | | | | |
| Value of Property Stolen during | Offense | | | | | |
| Total | \$0.00 | | | | | |
| Per Incident Average | \$0.00 | | | | | |
| Clearance Rate | | | | | | |
| 145 Offenses Cleared | 39.4% | | | | | |
| Arrests/Crime Ratio | 0.14 | | | | | |

| Profile of Persons Ai 53 Arrests | rested | | | | |
|----------------------------------|--------|--|--|--|--|
| Age | | | | | |
| 17 and under | 9.4% | | | | |
| 18–24 | 34.0% | | | | |
| 25–29 | 7.5% | | | | |
| 30–34 | 15.1% | | | | |
| 35–39 | 7.5% | | | | |
| 40 and over | 26.4% | | | | |
| Sex | | | | | |
| Male | 98.1% | | | | |
| Female | 1.9% | | | | |

| Rape by Type of Offense, 2011–2012 | | | | | | | |
|------------------------------------|------|------|----------|--|--|--|--|
| | 2011 | 2012 | % change | | | | |
| Forcible Rape | 376 | 357 | -5.1% | | | | |
| Attempted Rape | 15 | 11 | -26.7% | | | | |
| Totals | 391 | 368 | -5.9% | | | | |



ROBBERY

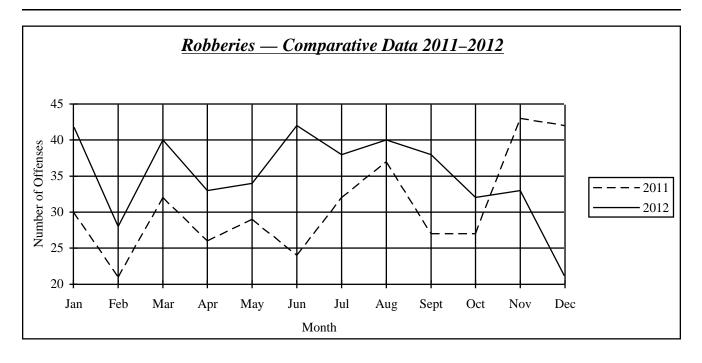
Robbery is defined by UCR as "the felonious and forcible taking of the property of another against his will by violence or by putting him in fear." All attempts to rob are included in the UCR report.

"1. A person is guilty of robbery if he commits or attempts to commit theft and at the time of his actions: A. He recklessly inflicts bodily injury on another; B. He threatens to use force against any person present with the intent (1) to prevent or overcome resistance to the taking of the property, ...; or (2) to compel the person in control of the property to give it up ...; C. He uses physical force on another with the intent enumerated in paragraph B, subparagraphs (1) and (2); D. He intentionally inflicts or attempts to inflict bodily injury on another; or E. He or an accomplice to his knowledge is armed with a dangerous weapon ... "M.R.S.A. Title 17-A, § 65, 1

1 Robbery every 20 hours, 52 minutes

| Trend | | | | | | | |
|-----------------------------|-------|-------|------|--------|-------|----------|-----------|
| Year | 2008 | 2009 | 2010 | 2011 | 2012 | | 2008–2012 |
| Number reported | 332 | 398 | 416 | 370 | 421 | | |
| % change from previous year | -4.9% | 19.9% | 4.5% | -11.1% | 13.8% | | |
| | | | | | | % change | 26.8% |
| Rate per 1,000 | 0.25 | 0.30 | 0.31 | 0.28 | 0.32 | | |
| % change from previous year | -3.0% | 20.0% | 3.3% | -9.7% | 14.3% | | |
| | | | | | | % change | 28.0% |

| Characteristics — 2012 | | | | | | | | |
|--------------------------|-------|---|--------------|--|--|--|--|--|
| Type of Weapon Us | sed | Months of Highest Occurrence | | | | | | |
| Firearm | 21.9% | January, June | 10.0% | | | | | |
| Knife/Cutting Instrument | 12.6% | March, August | 9.5% | | | | | |
| Other Dangerous Weapon | 12.4% | July, September | 9.0% | | | | | |
| Hands, Fists, Feet | 53.2% | Value of Property Stolen during Offense | | | | | | |
| Place of Occurrence | ce | Total | \$415,098.00 | | | | | |
| Street, Alley | 23.0% | Per Incident Average | \$985.98 | | | | | |
| Business Establishment | 33.0% | Clearance R | late | | | | | |
| Residence | 24.5% | 215 Offenses Cleared | 51.1% | | | | | |
| Banks | 4.3% | Arrests/Crime Ratio | 0.54 | | | | | |
| Miscellaneous | 15.2% | | | | | | | |
| | | | | | | | | |



| Profile of Persons Arrested 229 Arrests | | | | | |
|---|-------|--|--|--|--|
| Age | | | | | |
| 17 and under | 7.4% | | | | |
| 18–24 | 31.4% | | | | |
| 25–29 | 29.3% | | | | |
| 30–34 | | | | | |
| 35–39 | | | | | |
| 40 and over | 7.9% | | | | |
| Sex | | | | | |
| Male | 84.7% | | | | |
| Female | 15.3% | | | | |

| Robbery by Weapon Type, 2011–2012 | | | | | | | |
|-----------------------------------|------|------|----------|--|--|--|--|
| | 2011 | 2012 | % change | | | | |
| Firearm | 77 | 92 | 19.5% | | | | |
| Knife | 73 | 53 | -27.4% | | | | |
| Other Weapon | 45 | 52 | 15.6% | | | | |
| Strong Arm | 175 | 224 | 28.0% | | | | |
| Totals | 370 | 421 | 13.8% | | | | |

| Robbery by Classification, 2011–2012 | | | | | | | | | |
|--------------------------------------|------|------|----------|--------------|-----------|----------|--|--|--|
| Number of Offenses | | | | Value Stolen | | | | | |
| Classification | 2011 | 2012 | % change | 2011 | 2012 | % change | | | |
| Highway | 91 | 97 | 6.6% | \$17,103 | \$15,999 | -6.5% | | | |
| Commercial House | 84 | 98 | 16.7% | \$68,093 | \$248,733 | 265.3% | | | |
| Gas/Service Station | 2 | 8 | 300.0% | \$485 | \$4,215 | 769.1% | | | |
| Convenience Store | 36 | 33 | -8.3% | \$18,985 | \$17,035 | -10.3% | | | |
| Residence | 69 | 103 | 49.3% | \$37,333 | \$63,688 | 70.6% | | | |
| Bank/Lending Inst. | 18 | 18 | _ | \$112,514 | \$39,297 | -65.1% | | | |
| Miscellaneous | 70 | 64 | -8.6% | \$26,987 | \$26,131 | -3.2% | | | |
| Totals | 370 | 421 | 13.8% | \$281,500 | \$415,098 | 47.5% | | | |

| | Robbery Type by County | | | | | | | | |
|--------------|------------------------|---------|---------------------|----------------|----------------------|--------------|------|--------|----------|
| County | | Highway | Commercial House | Gas Station | Convenience Store | Residence | Bank | Misc. | Total |
| Androscoggin | | | | | | | | | |
| | 2012 | 10 | 15 | 2 | 7 | 25 | 2 | 3 | 64 |
| | 2011 | 7 | 19 | 1 | 6 | 16 | _ | 12 | 61 |
| Aroostook | 2012 | 1 | 1 | | | 5 | 1 | 1 | 9 |
| | 2012 | 1 | 1 | _ | _ | 1 | _ | 4 | 7 |
| Cumberland | | | | | | | | | |
| | 2012 | 43 | 23 | 1 | 16 | 29 | 5 | 20 | 137 |
| | 2011 | 40 | 38 | 1 | 13 | 14 | 4 | 27 | 137 |
| Franklin | | | | | | | | | |
| | 2012 | | 1 | _ | 1 | _ | _ | 2 | 4 |
| - | 2011 | | 2 | | | 1 | | 1 | 4 |
| Hancock | 2012 | 1 | 2 | | | 1 | | 1 | |
| | 2012 2011 | 1 | 3 | _ | _ | 1 1 | _ | 1 | 6 1 |
| Kennebec | 2011 | | | | | 1 | | | |
| Keilliebec | 2012 | 7 | 19 | _ | 2 | 12 | _ | 4 | 44 |
| | 2011 | 8 | 7 | _ | 7 | 8 | 6 | 1 | 37 |
| Knox | | | | | | | | | |
| | 2012 | 1 | 4 | _ | | 1 | _ | _ | 6 |
| | 2011 | 2 | 4 | | | 1 | | 3 | 10 |
| Lincoln | | | | | | | | | |
| | 2012 | _ | _ | _ | 1 | 1 | 1 | 1 | 4 |
| | 2011 | _ | | _ | | _ | | | 0 |
| Oxford | 2012 | | 2 | | | 1 | 2 | | 7 |
| | 2012 2011 | 1 1 | 2 | _ | | 1 3 | 2 | 1 2 | 7 6 |
| Penobscot | 2011 | 1 | <u> </u> | | <u> </u> | | | | |
| Penobscot | 2012 | 19 | 15 | 4 | 2 | 11 | _ | 10 | 61 |
| | 2011 | 16 | 7 | _ | 5 | 10 | 4 | 5 | 47 |
| Piscataquis | | | | | | | | | |
| 1 Isomunquis | 2012 | 1 | 1 | _ | | _ | _ | _ | 2 |
| | 2011 | _ | _ | _ | _ | _ | _ | _ | 0 |
| Sagadahoc | | | | | | | | | |
| | 2012 | 2 | 3 | _ | _ | 1 | _ | _ | 6 |
| | 2011 | | | | | | | 1 | 1 |
| Somerset | 2012 | 2 | 2 | | 2 | ~ | 2 | | |
| | 2012 2011 | 2 1 | 3 3 | _ | 2 1 | 5 | 2 | | 14 5 |
| Walda | 2011 | 1 | 3 | | 1 | _ | | | <u> </u> |
| Waldo | 2012 | _ | _ | _ | _ | 1 | _ | 1 | 2 |
| | 2012 | _ | _ | _ | _ | _ | 1 | _ | 1 |
| Washington | | | | | | | | | |
| | 2012 | _ | _ | _ | _ | _ | _ | 1 | 1 |
| | 2011 | 1 | _ | _ | _ | 2 | _ | 2 | 5 |
| York | | | | | | | | | |
| | 2012 | 9 | 8 | 1 | 2 | 10 | 5 | 19 | 54 |
| | 2011 | 14 | 3 | | 4 | 12 | 3 | 12 | 48 |

Crime Clock

AGGRAVATED ASSAULT

An aggravated assault is an attempt or offer, with unlawful force or violence, to do physical injury to another. This type of assault is usually accompanied by the use of a weapon or other means likely to produce death or serious bodily injury. Attempts are included since it is not necessary that an injury result when a gun, knife, or other weapon is used which could and probably would result in serious personal injury if the crime is successfully completed. Assaults with personal weapons (hands, fists, feet) are scored as aggravated if there is personal injury requiring more than simple first aid to treat.

1 Aggravated
Assault every
10 hours,
56 minutes

Aggravated Assault: "1. A person is guilty of aggravated assault if he ... causes: A. Serious bodily injury to another; or, B. Bodily injury to another with use of a dangerous weapon; or, C. Bodily injury to another under circumstances manifesting extreme indifference to the value of human life." M.R.S.A. Title 17-A, § 208

Assault while Hunting: "1. A person is guilty of assault while hunting if ... he, with criminal negligence, causes bodily injury to another with the use of a dangerous weapon." M.R.S.A. Title 17-A, § 208-A

Assault on an Officer: "1. A person is guilty of assault on an officer if: A. ... causes bodily injury to a law enforcement officer while the officer is in the performance of his official duties; or, B. While in custody in a penal institution or other facility pursuant to an arrest or ... court order, he commits an assault on a member of the staff of the institution ..." M.R.S.A. Title 17-A, § 752-A

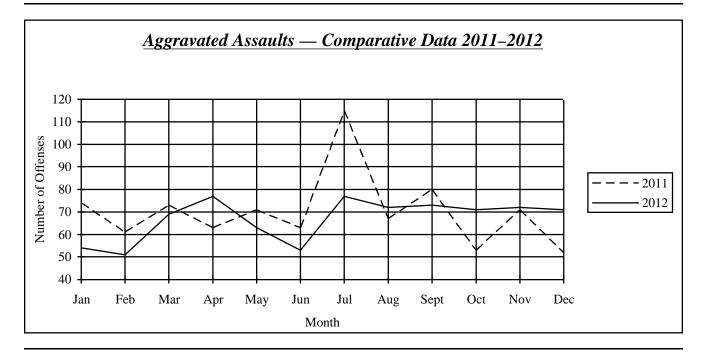
Not included in this class are simple (non-aggravated) assaults. Simple assaults are non-index offenses, although a record is kept of these assaults on an "offenses known to police" form. During 2012 there were 11,796 simple assaults reported (-0.2% from 2011), with a clearance rate of 74.0%. These simple assaults are included in the report of domestic assaults, and assaults on law enforcement officers.

| | | Tren | ed . | | | | |
|-----------------------------|------|-------|------|-------|-------|----------|-----------|
| Year | 2008 | 2009 | 2010 | 2011 | 2012 | | 2008-2012 |
| Number reported | 813 | 742 | 760 | 843 | 803 | | |
| % change from previous year | 2.5% | -8.7% | 2.4% | 10.9% | -4.7% | | |
| | | | | | | % change | -1.2% |
| Rate per 1,000 | 0.62 | 0.56 | 0.57 | 0.63 | 0.60 | | |
| % change from previous year | 3.3% | -9.7% | 1.8% | 10.5% | -4.8% | | |
| | | | | | | % change | -3.2% |

| Characteristics — 2012 | | | | | | |
|------------------------------|-------|--|--|--|--|--|
| Type of Weapon Used | | | | | | |
| Firearms | 8.8% | | | | | |
| Knife/Cutting Instrument | 20.2% | | | | | |
| Other Dangerous Weapons | 28.1% | | | | | |
| Hands, Fists, Feet | 42,8% | | | | | |
| Months of Highest Occurrence | | | | | | |
| April, July | 9.6% | | | | | |
| September | 9.1% | | | | | |
| August, November | | | | | | |
| Clearance Rate | | | | | | |
| 593 Offenses Cleared | 73.8% | | | | | |
| Arrests/Crime Ratio | 0.58 | | | | | |

| Profile of Persons Arre 463 Arrests | ested |
|-------------------------------------|-------|
| Age | |
| 17 and under | 9.7% |
| 18–24 | 26.3% |
| 25–29 | 18.4% |
| 30–34 | 11.0% |
| 35–39 | 9.1% |
| 40 and over | 25.5% |
| Sex | |
| Male | 84.9% |
| Female | 15.1% |

| | Aggravated Assault by Weapon Type, 2011–2012 | | | | | | | |
|----------|--|-------|--------------|------------|--------------|--|--|--|
| | Firearm | Knife | Other Weapon | Strong Arm | Totals | | | |
| 2011 | 60 | 176 | 282 | 325 | 843 | | | |
| 2012 | 71 | 162 | 226 | 344 | 803 | | | |
| % change | 18.3% | -8.0% | -19.9% | 5.8% | -4.7% | | | |



DOMESTIC VIOLENCE

Due to problems of abuse and domestic violence between family or household members, the 109th Maine Legislature enacted a law entitled "An Act Concerning Abuse between Household and Family Members." The law, Chapter 578 of the Public Laws of 1979, mandates the reporting of domestic violence data by law enforcement agencies and the collection of such data (Title 19, § 770 [1]) by the Uniform Crime Reporting Unit, State Bureau of Identification, Department of Public Safety.

During 2012:

• Of a grand total of 11,796 reported assaults, 5,593 or 47.4% were identified as occurring between household

or family members.

- Domestic assaults increased 4.3% (233 offenses) from the 2011 figure of 5,360.
- Law enforcement agencies cleared 4,610 domestic assaults for a clearance rate of 82.4%.
- Of the 5,593 domestic assaults, 97.0% involved personal weapons (hands, fists, feet).

1 Domestic Assault every 1 hour, 34 minutes

| Break | Breakdown of Reported Domestic Assaults by County, 2011–2012 | | | | | | | |
|--------------|--|--------------------------|-------------------------|--------------------------|----------------------------|--|--|--|
| County | 2011 Number of Offenses | 2011 Percent of Total | 2012 Number of Offenses | 2012 Percent of Total | Percent Change Offenses | | | |
| Androscoggin | 529 | 9.9% | 588 | 10.5% | 11.2% | | | |
| Aroostook | 203 | 3.8% | 239 | 4.3% | 17.7% | | | |
| Cumberland | 1,057 | 19.7% | 1,039 | 18.6% | -1.7% | | | |
| Franklin | 144 | 2.7% | 173 | 3.1% | 20.1% | | | |
| Hancock | 134 | 2.5% | 128 | 2.3% | -4.5% | | | |
| Kennebec | 662 | 12.4% | 694 | 12.4% | 4.8% | | | |
| Knox | 117 | 2.2% | 95 | 1.7% | -18.8% | | | |
| Lincoln | 93 | 1.7% | 119 | 2.1% | 28.0% | | | |
| Oxford | 232 | 4.3% | 223 | 4.0% | -3.9% | | | |
| Penobscot | 458 | 8.5% | 513 | 9.2% | 12.0% | | | |
| Piscataquis | 54 | 1.0% | 38 | 0.7% | -29.6% | | | |
| Sagadahoc | 89 | 1.7% | 70 | 1.3% | -21.3% | | | |
| Somerset | 223 | 4.2% | 340 | 6.1% | 52.5% | | | |
| Waldo | 118 | 2.2% | 121 | 2.2% | 2.5% | | | |
| Washington | 110 | 2.1% | 136 | 2.4% | 23.6% | | | |
| York | 1,137 | 21.2% | 1,077 | 19.3% | -5.3% | | | |
| Totals | 5,360 | 100.0% | 5,593 | 100.0% | 4.3% | | | |

| Domestic Violence Assaults Comparison Data 2011–2012 | | | | | | | | |
|---|-------------------------------|-----------------------|-------------------------------|-----------------------|--|--|--|--|
| Situations/Relationships | 2011 Number of Offenses | 2011 % of Total | 2012 Number of Offenses | 2012 % of Total | | | | |
| Male Assault on Female | | | | | | | | |
| Firearm | 15 | 0.3 | 12 | 0.2 | | | | |
| Knife, Cutting Instrument | 16 | 0.3 | 30 | 0.5 | | | | |
| Other Dangerous Weapon | 56 | 1.0 | 33 | 0.6 | | | | |
| Hands, Aggravated Injury | 90 | 1.7 | 82 | 1.5 | | | | |
| Hands, Not Aggravated | 2,740 | 51.1 | 3,018 | 54.0 | | | | |
| Total Male Assault on Female | 2,917 | 54.4 | 3,175 | 56.8 | | | | |
| Female Assault on Male | | | | | | | | |
| Firearm | 3 | <.1 | 8 | 0.1 | | | | |
| Knife, Cutting Instrument | 19 | 0.4 | 21 | 0.4 | | | | |
| Other Dangerous Weapon | 31 | 0.6 | 25 | 0.4 | | | | |
| Hands, Aggravated Injury | 16 | 0.3 | 15 | 0.3 | | | | |
| Hands, Not Aggravated | 1,074 | 20.0 | 1,079 | 19.3 | | | | |
| Total Female Assault on Male | 1,143 | 21.3 | 1,148 | 20.5 | | | | |
| Parent Assault on Child | | | | | | | | |
| Firearm | 1 | <.1 | 2 | <.1 | | | | |
| Knife, Cutting Instrument | 4 | <.1 | 1 | <.1 | | | | |
| Other Dangerous Weapon | 13 | 0.2 | 11 | 0.2 | | | | |
| Hands, Aggravated Injury | 19 | 0.4 | 45 | 0.8 | | | | |
| Hands, Not Aggravated | 470 | 8.8 | 447 | 8.0 | | | | |
| Total Parent Assault on Child | 507 | 9.5 | 506 | 9.0 | | | | |
| Child Assault on Parent | | | | | | | | |
| Firearm | _ | <.1 | _ | <.1 | | | | |
| Knife, Cutting Instrument | 5 | <.1 | 1 | <.1 | | | | |
| Other Dangerous Weapon | 7 | 0.1 | 2 | <.1 | | | | |
| Hands, Aggravated Injury | 6 | 0.1 | 2 | <.1 | | | | |
| Hands, Not Aggravated | 230 | 4.3 | 199 | 3.6 | | | | |
| Total Child Assault on Parent | 248 | 4.6 | 204 | 3.6 | | | | |
| All Other Domestic Assaults | | | | | | | | |
| Firearm | 3 | <.1 | 1 | <.1 | | | | |
| Knife, Cutting Instrument | 15 | 0.3 | 7 | 0.1 | | | | |
| Other Dangerous Weapon | 14 | 0.3 | 11 | 0.2 | | | | |
| Hands, Aggravated Injury | 12 | 0.2 | 33 | 0.6 | | | | |
| Hands, Not Aggravated | 501 | 9.3 | 508 | 9.1 | | | | |
| Total Male Assault on Female | 545 | 10.2 | 560 | 10.0 | | | | |
| Grand Total All Domestic Assaults | 5,360 | 100.0 | 5,593 | 100.0 | | | | |
| Domestic Assaults/Type of Weapon | | | | | | | | |
| Firearm | 22 | 0.4 | 23 | 0.4 | | | | |
| Knife, Cutting Instrument | 59 | 1.1 | 60 | 1.1 | | | | |
| Other Dangerous Weapon | 121 | 2.3 | 82 | 1.5 | | | | |
| Hands, Aggravated Injury | 143 | 2.7 | 177 | 3.2 | | | | |
| Hands, Not Aggravated | 5,015 | 93.6 | 5,251 | 93.9 | | | | |
| Total Domestic Assaults | 5,360 | 100.0 | 5,593 | 100.0 | | | | |
| Total All Domestic Assaults | 5,360 | 40.9 | 5,593 | 44.4 | | | | |
| - | <u> </u> | | <u> </u> | | | | | |
| Total All Reported Assaults | 13,102 | 100.0 | 12,599 | 100.0 | | | | |

BURGLARY

Burglary, also known as breaking and entering, is "the unlawful entry or attempted forcible entry of any structure to commit a felony or larceny."

"A person is guilty of burglary if he enters or surreptitiously remains in a structure, knowing that he is not licensed or privileged to do so, with the intent to commit a crime therein." M.R.S.A. Title 17-A, § 401

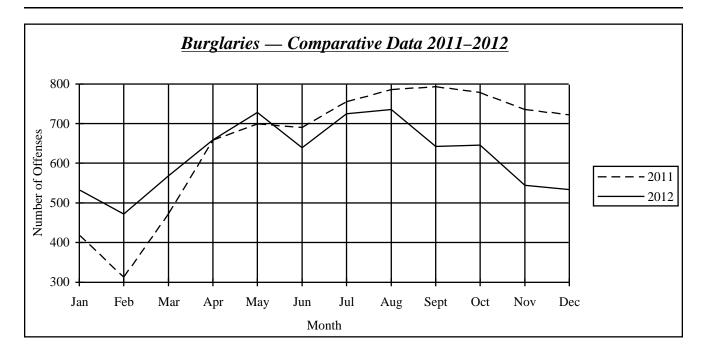


| Trend | | | | | | | |
|-----------------------------|-------|-------|-------|-------|-------|----------|-----------|
| Year | 2008 | 2009 | 2010 | 2011 | 2012 | | 2008–2012 |
| Number reported | 6,516 | 6,711 | 7,343 | 7,826 | 7,429 | | |
| % change from previous year | -2.4% | 3.0% | 9.4% | 6.6% | -5.1% | | |
| | | | | | | % change | 14.0% |
| Rate per 1,000 | 4.95 | 5.09 | 5.53 | 5.89 | 5.59 | | |
| % change from previous year | -2.4% | 2.8% | 8.6% | 6.5% | -5.1% | | |
| · | | | | | | % change | 12.9% |

| Characteristics — 2012 | | | | | |
|---------------------------|-------|-------------------------|------------------|--|--|
| Place of Occurrence | | Months of Highest | Occurrence | | |
| Residence | 73.5% | August | 9.9% | | |
| Non-Residence | 26.5% | May | 9.8% | | |
| Type of Entry | | July | 9.8% | | |
| Forcible Entry | 48.6% | Value of Property Stole | n during Offense | | |
| Unlawful Entry — No Force | 46.4% | Total | \$9,482,205.00 | | |
| Attempted Forcible Entry | 5.0% | Per Incident Average | \$1,276.38 | | |
| Time of Day | | Clearance Rate | | | |
| Night — 6 p.m.–6 a.m | 23.4% | 1,486 Offenses Cleared | 20.0% | | |
| Day — 6 a.m.–6 p.m | 50.4% | Arrests/Crime Ratio | 0.17 | | |
| Unknown | 26.2% | | | | |

| Profile of Persons Arrested 1,300 Arrests | | | |
|--|-------|--|--|
| Age | | | |
| 17 and under | 17.2% | | |
| 18–24 | 31.4% | | |
| 25–29 | 19.8% | | |
| 30–34 | 14.4% | | |
| 35–39 | 6.0% | | |
| 40 and over | 11.2% | | |
| Sex | | | |
| Male | 85.8% | | |
| Female | 14.2% | | |

| Type of Entry, 2011–2012 | | | | | | |
|--------------------------------|-------|-------|----------|--|--|--|
| | 2011 | 2012 | % change | | | |
| Forcible Entry Unlawful Entry, | 3,832 | 3,613 | -5.7% | | | |
| no force | 3,603 | 3,448 | -4.3% | | | |
| Attempted Forcible Entry | 391 | 368 | -5.9% | | | |
| Totals | 7,826 | 7,429 | -5.1% | | | |



| Burglary by Time of Day, 2011–2012 | | | | | | | | |
|------------------------------------|-------|------------|--------------|--------------|---------------------------|--------------|--|--|
| | Ni | umber of O | ffenses | Estimate | Estimated Value of Proper | | | |
| | 2011 | 2012 | % change | 2011 | 2012 | % change | | |
| Residence | | | | | | | | |
| 6 p.m.–6 a.m. | 1,227 | 1,227 | _ | \$1,141,362 | \$1,265,328 | 10.9% | | |
| 6 a.m.–6 p.m. | 3,010 | 2,822 | -6.2% | \$3,956,441 | \$3,225,018 | -18.5% | | |
| Unknown | 1,500 | 1,408 | -6.1% | \$2,353,839 | \$1,782,929 | -24.3% | | |
| Subtotals | 5,737 | 5,457 | -4.9% | \$7,451,642 | \$6,273,275 | -15.8% | | |
| Non-Residence | | | | | | | | |
| 6 p.m.–6 a.m. | 599 | 515 | -14.0% | \$711,473 | \$691,281 | -2.8% | | |
| 6 a.m.–6 p.m. | 956 | 921 | -3.7% | \$1,309,718 | \$1,812,009 | 38.4% | | |
| Unknown | 534 | 536 | 0.4% | \$585,703 | \$705,640 | 20.5% | | |
| Subtotal | 2,089 | 1,972 | -5.6% | \$2,606,894 | \$3,208,930 | 23.1% | | |
| Grand Totals | 7,826 | 7,429 | -5.1% | \$10,058,536 | \$9,482,205 | -5.7% | | |

LARCENY-THEFT

Larceny is the unlawful taking of the property of another with the intent to deprive him of ownership.

Maine has consolidated conduct denoted as Theft under Title 17-A, Chapter 15, § 351, Consolidation, embracing numerous separate crimes previously known as larceny, embezzlement, false pretenses, extortion, blackmail, shoplifting, and receiving stolen property. In properly classifying/scoring these offenses under UCR guidelines, certain offenses fall under Larceny-Theft, while others more appropriately fit under Part II offense definitions such as Fraud, Embezzlement, Stolen Property or All Other Offenses.

Theft by unauthorized taking or transfer — "1. A person is guilty of theft if he obtains or exercises unauthorized control over the property of another with intent to deprive him there - of." M.R.S.A. Title 17-A, § 353

1 Larceny every 21 minutes, 14 seconds

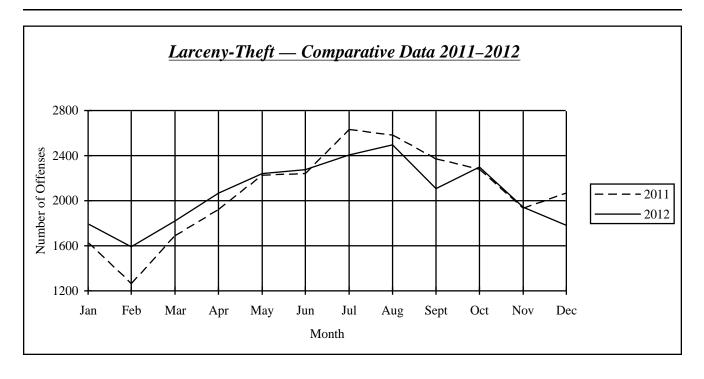
Burglary of a motor vehicle — "A person is guilty of theft if the actor enters a motor vehicle knowing the actor is not licensed or privileged to do so, with the intent to commit a crime therein (and that crime is theft)." M.R.S.A. Title 17-A, § 405

| Trend | | | | | | | |
|-----------------------------|--------|--------|--------|--------|--------|----------|-----------|
| Year | 2008 | 2009 | 2010 | 2011 | 2012 | | 2008–2012 |
| Number reported | 24,582 | 23,900 | 24,490 | 24,826 | 24,812 | | |
| % change from previous year | 2.2% | -2.8% | 2.5% | 1.4% | -0.1% | | |
| | | | | | | % change | 0.9% |
| Rate per 1,000 | 18.67 | 18.13 | 18.44 | 18.69 | 18.67 | | |
| % change from previous year | 2.2% | -2.9% | 1.7% | 1.4% | -0.1% | | |
| | | | | | | % change | _ |

| Characteristics — 2012 | | | | | |
|---------------------------------------|---|-----------------|--|--|--|
| Type of Criminal Activity | \$50 to \$200 | 24.7% | | | |
| Pocket-Picking0.1% | Under \$50 | 40.5% | | | |
| Purse-Snatching0.2% | Months of Highes | t Occurrence | | | |
| Shoplifting16.4% | August | 10.1% | | | |
| From Motor Vehicles18.5% | July | 9.7% | | | |
| Motor Vehicle Parts & Accessories2.8% | October | | | | |
| Bicycles | Value of Property Stolen during Offense | | | | |
| From Buildings11.7% | Total | \$12,547,172.00 | | | |
| From Coin-Op Machines0.1% | Per Incident Average | \$505.69 | | | |
| All Other46.8% | Clearance | | | | |
| Value per Incident | 7,963 Offenses Cleared | 32.1% | | | |
| Over \$20034.8% | Arrests/Crime Ratio | 0.27 | | | |

| Profile of Persons Arrested 6,632 Arrests | | | | |
|---|-------|--|--|--|
| Age | | | | |
| 17 and under | 16.5% | | | |
| 18–24 | 29.7% | | | |
| 25–29 | 16.7% | | | |
| 30–34 | | | | |
| 35–39 | 6.9% | | | |
| 40 and over | | | | |
| Sex | | | | |
| Male | 56.0% | | | |
| Female | 44.0% | | | |

| Larceny by Classification, 2011–2012 | | | | | | | |
|--------------------------------------|--------|--------------------|----------|--------------|--------------|----------|--|
| | N | Number of Offenses | | | Value Stolen | | |
| | 2011 | 2012 | % change | 2011 | 2012 | % change | |
| Pocket-Picking | 22 | 23 | 4.5% | \$3,504 | \$5,431 | 55.0% | |
| Purse-Snatching | 29 | 41 | 41.4% | \$5,673 | \$7,503 | 32.3% | |
| Shoplifting | 3,568 | 4,064 | 13.9% | \$391,965 | \$516,758 | 31.8% | |
| From Motor Vehicles | 4,569 | 4,598 | 0.6% | \$1,493,661 | \$1,449,075 | -3.0% | |
| M/V Parts & Accessories | 829 | 704 | -15.1% | \$485,835 | \$318,435 | -34.5% | |
| Bicycles | 884 | 838 | -5.2% | \$250,620 | \$264,775 | 5.6% | |
| From Buildings | 2,976 | 2,899 | -2.6% | \$2,174,752 | \$2,047,662 | -5.8% | |
| From Coin-Op Machines | 30 | 34 | 13.3% | \$14,770 | \$9,783 | -33.8% | |
| All Other | 11,920 | 11,611 | -2.6% | \$7,939,771 | \$7,927,750 | -0.2% | |
| Totals | 24,827 | 24,812 | -0.1% | \$12,760,551 | \$12,547,172 | -1.7% | |



MOTOR VEHICLE THEFT

Uniform Crime Reporting defines Motor Vehicle Theft as the larceny or attempted larceny of a motor vehicle, including "joy riding." Excluded from this class is a reported offense where there is lawful access to the vehicle, such as a family situation, or unauthorized use by others with lawful access, such as with employees.

Motor vehicles are defined by UCR as self-propelled vehicles that run on the surface of the land and not on rails, such as automobiles, trucks, buses, motorcycles, motor scooters, snow-mobiles, ATVs, etc. Not included are farm equipment, construction equipment, airplanes, motorboats.

Unauthorized use of property — "1. A person is guilty of theft if: A. Knowing that he does not have the consent of the owner, he takes, operates or exercises control over a vehicle, or knowing that the vehicle has been wrongfully obtained, he rides in such vehicle." M.R.S.A. Title 17-A § 360



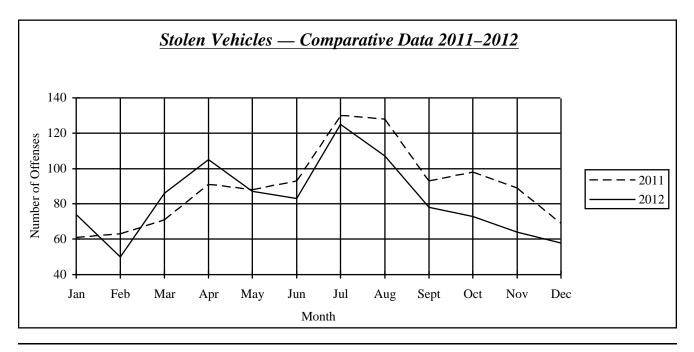
| Trend | | | | | | | |
|-----------------------------|-------|--------|-------|-------|-------|----------|-----------|
| Year | 2008 | 2009 | 2010 | 2011 | 2012 | | 2008–2012 |
| Number reported | 1,173 | 1,018 | 985 | 1,074 | 990 | | |
| % change from previous year | -6.9% | -13.2% | -3.2% | 9.0% | -7.8% | | |
| | | | | | | % change | -15.6% |
| Rate per 1,000 | 0.89 | 0.77 | 0.74 | 0.81 | 0.74 | | |
| % change from previous year | -7.2% | -13.5% | -3.9% | 9.5% | -8.6% | | |
| | | | | | | % change | -16.9% |

| <i>Type of Vehicle 2011–2012</i> | | | | | | |
|--|-------|--------|--------|--------------|--|--|
| Auto- Trucks/ Other mobiles Buses Vehicles Totals | | | | | | |
| 2011 | 721 | 143 | 210 | 1,074 | | |
| 2012 | 700 | 119 | 171 | 990 | | |
| % change | -2.9% | -16.8% | -18.6% | -7.8% | | |

| Locally Stolen M/Vs Recovered 2012 | | | | | | | |
|------------------------------------|---------------|-------|--|--|--|--|--|
| No. Recovered % Recovered | | | | | | | |
| Recovered Locally | 335 | 33.8% | | | | | |
| Recovered — Other | Jurisdictions | | | | | | |
| 119 12.0% | | | | | | | |
| Total Recovered | 454 | 45.9% | | | | | |
| Not Recovered | 536 | 54.1% | | | | | |

| Characteristics — 2012 | | | | | |
|---|------------|----------------------|----------------|--|--|
| Type of Vehicle Value of Property Stolen during Offense | | | | | |
| Automobiles | 70.7% | Total | \$5,556,739.00 | | |
| Trucks/Buses | 12.0% | Per Incident Average | \$5,612.87 | | |
| Other Vehicles | 17.3% | <u> </u> | | | |
| Months of Highest (| Occurrence | Value of Property | Recovered | | |
| July | 12.6% | Total | \$3,288,209.00 | | |
| August | 10.8% | Clearance | Rate | | |
| April | 10.6% | 361 Offenses Cleared | 36.5% | | |
| | | Arrests/Crime Ratio | 0.27 | | |

| Profile of Persons Arrested 266 Arrests | | | | |
|---|-------|--|--|--|
| Age | | | | |
| 17 and under | 26.7% | | | |
| 18–24 | 35.3% | | | |
| 25–29 | 15.0% | | | |
| 30–34 | 6.0% | | | |
| 35–39 | 4.9% | | | |
| 40 and over | 12.0% | | | |
| Sex | | | | |
| Male | 80.5% | | | |
| Female | 19.5% | | | |



ARSON

Arson is defined by the Uniform Crime Reporting program as any willful or malicious burning or attempt to burn, with or without intent to defraud, a dwelling house, public building, motor vehicle or aircraft, personal property of another, etc. Only fires determined through investigation to have been willfully or maliciously set are classified as arson. Fires of suspicious or unknown origins are excluded.

"1. A person is guilty of arson if he starts, causes, or maintains a fire or explosion; A. On the property of another with the intent to damage or destroy property thereon; or B. On his own property or the property of another (1) with the intent to enable any person to collect in surance proceeds for the loss caused by the fire or explosion; or (2) which recklessly endangers any person or the property of another." M.R.S.A. Title 17-A, § 802.

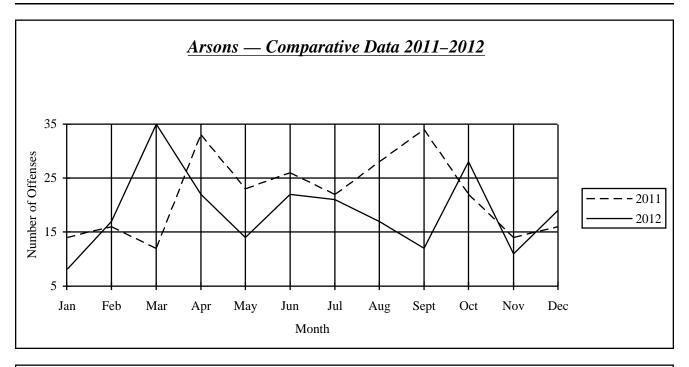


| Trend | | | | | | | |
|-----------------------------|--------|-------|------|-------|--------|----------|-----------|
| Year | 2008 | 2009 | 2010 | 2011 | 2012 | | 2008–2012 |
| Number reported | 188 | 243 | 245 | 260 | 226 | | |
| % change from previous year | -22.6% | 29.3% | 0.8% | 6.1% | -13.1% | | |
| | | | | | | % change | 20.2% |
| Rate per 1,000 population | 0.14 | 0.18 | 0.18 | 0.20 | 0.17 | | |
| % change from previous year | -22.2% | 28.6% | | 11.1% | -15.0% | | |
| | | | | | | % change | 21.4% |

| Characteristics — 2012 | | | | | | |
|------------------------|-------------------------------------|--|--|--|--|--|
| Type of Property | | | | | | |
| Structural | 55.8% | | | | | |
| Mobile | 14.2% | | | | | |
| Other | 30.1% | | | | | |
| Months of Highest (| Months of Highest Occurrence | | | | | |
| March | 15.5% | | | | | |
| October | 12.4% | | | | | |
| April, June | 9.7% | | | | | |
| Value of Property | Damaged | | | | | |
| Total | \$3,980,230.00 | | | | | |
| Per Incident Average | \$17,611.64 | | | | | |
| | Clearance Rate | | | | | |
| 74 Offenses Cleared | 32.7% | | | | | |
| Arrests/Crime Ratio | 0.34 | | | | | |

| Profile of Persons Art 76 Arrests | rested |
|-----------------------------------|--------|
| Age | |
| 17 and under | 51.3% |
| 18–24 | 10.5% |
| 25–29 | 11.8% |
| 30–34 | 5.3% |
| 35–39 | 2.6% |
| 40 and over | 18.4% |
| Sex | |
| Male | 85.5% |
| Female | 14.5% |

| Arson by Property Type, 2011–2012 | | | | | | | |
|---|------|------|----------|-------------|-------------|----------|--|
| Number of Offenses Estimated Value of Property Lo | | | | | | | |
| Classification | 2011 | 2012 | % change | 2011 | 2012 | % change | |
| Structural — Residential | 106 | 78 | -26.4% | \$3,838,217 | \$2,936,565 | -23.5% | |
| Structural — Non-residential | 63 | 48 | -23.8% | \$1,935,761 | \$800,881 | -58.6% | |
| Mobile (cars, trailers, boats, etc.) | 26 | 32 | 23.1% | \$214,100 | \$168,800 | -21.2% | |
| All other (crops, fields, signs, etc.) | 65 | 68 | 4.6% | \$22,896 | \$73,984 | 223.1% | |
| Totals | 260 | 226 | -13.1% | \$6,010,974 | \$3,980,230 | -33.8% | |



| Arson Breakdown by County | | | | | | |
|---------------------------|------|-------------|----------|-------------|-----------------|-----------|
| | I | Number of (| Offenses | Estimate | d Value of Prop | erty Loss |
| County | 2011 | 2012 | % change | 2011 | 2012 | % change |
| Androscoggin | 26 | 21 | -19.2% | \$139,665 | \$273,740 | 96.0% |
| Aroostook | 3 | 6 | 100.0% | \$1,500 | \$96,140 | 6,309.3% |
| Cumberland | 75 | 47 | -37.3% | \$944,142 | \$783,276 | -17.0% |
| Franklin | 5 | 2 | -60.0% | \$508,000 | \$26,000 | -94.9% |
| Hancock | 5 | 2 | -60.0% | \$23,500 | \$6,000 | -74.5% |
| Kennebec | 22 | 26 | 18.2% | \$626,182 | \$836,418 | 33.6% |
| Knox | 5 | 4 | -20.0% | \$210,520 | \$16,000 | -92.4% |
| Lincoln | 4 | 8 | 100.0% | \$284,100 | \$463,008 | 63.0% |
| Oxford | 7 | 16 | 128.6% | \$686,000 | \$219,280 | -68.0% |
| Penobscot | 23 | 20 | -13.0% | \$74,042 | \$143,234 | 93.4% |
| Piscataquis | 4 | 2 | -50.0% | _ | _ | _ |
| Sagadahoc | 3 | 5 | 66.7% | \$1,000 | \$130,500 | 12,950.0% |
| Somerset | 5 | 17 | 240.0% | \$21,801 | \$193,017 | 785.4% |
| Waldo | 6 | 6 | _ | \$301,000 | \$110,300 | -63.4% |
| Washington | 16 | 5 | -68.8% | \$6,600 | \$94,450 | 1,331.1% |
| York | 51 | 39 | -23.5% | \$2,182,922 | \$588,867 | -73.0% |
| Totals | 260 | 226 | -13.1% | \$6,010,974 | \$3,980,230 | -33.8% |

Note: Arson figures shown by UCR may not agree with figures shown by the Fire Marshal's office due to local depart-ments handling cases informally.

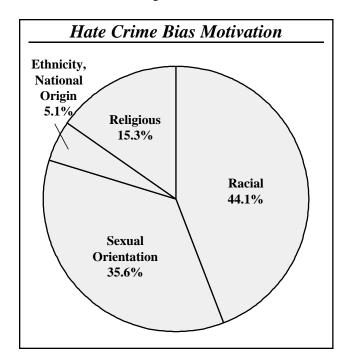
HATE CRIME

Commencing in 1992, law enforcement officers are to report hate crimes as a supplementary report to the UCR program. Under Title 25 sec. 1544, hate crimes are defined as those that "manifest evidence of prejudice based on race, religion, sexual orientation or ethnicity ...". On June 26, 1997, disability bias was added to the definition of hate crime, creating two new categories: Anti-Mental Disability and Anti-Physical Disability. Maine's hate crimes are further reported to the FBI as part of the federal Hate Crimes Statistics Act.

The reported number of hate crime incidents in Maine in 2012 was 56. These incidents involved 72 victims with at least 50 offenders, and resulted in a total of 62 offenses.

| Hate Crime 2012 | |
|---------------------|----|
| Number of incidents | 56 |
| Number of victims | 72 |
| Number of offenders | 50 |
| Number of offenses | 62 |

In 2012, the most commonly reported bias motivation was racial. The second largest percentage was sexual orientation and the third religious hate crimes.



| Hate Crime Bias Motivation | | | | |
|----------------------------|------------|--|---------------------------|---------------|
| Bias Nature | Group % | Bias Type | Inci- dents of bias | % of Total |
| Racial | 44.1% | Anti-White | | |
| | | Anti-Black | 25 | 42.4% |
| | | Anti-American Indi Alaskan Native Anti-Asian/Pacific | an/ — | _ |
| | | Islander | 1 | 1.7% |
| | | Anti-Multi-Races Group | _ | |
| Sexual | 35.6% | Anti-Male | | |
| Orientat | ion | Homosexual Anti-Female | 13 | 22.0% |
| | | Homosexual | 5 | 8.5% |
| | | Anti-Homosexual | | |
| | | (Male & Female) | 2 | 3.4% |
| | | Anti-Heterosexual | 1 | 1.7% |
| | | Anti-Bisexual | _ | |
| Ethnicit | y, 5.1% | Anti-Hispanic | 2 | 3.4% |
| Nationa | l Origin | Anti-Other Ethnic/ | | |
| | | National Origin | 1 | 1.7% |
| Religiou | ıs15.3% | Anti-Jewish | 6 | 10.2% |
| | | Anti-Catholic | 1 | 1.7% |
| | | Anti-Protestant | _ | _ |
| | | Anti-Islamic (Moslen | * | 1.7% |
| | | Anti-Other Religion Anti-Multi-Religiou | | _ |
| | | Group Anti-Atheist/ | 1 | 1.7% |
| | | Agnostic | _ | |
| Disabili | ty — | Anti-Mental Disabilit Anti-Physical | ty — | |
| | | Disability | _ | _ |
| Not Rep | orted | | _ | |
| Total | 100.0% | Total | 59 | 100.0% |

The most frequently reported location of bias crimes in 2012 was residences and homes. The second and third most common locations were highways, roads, alleys and streets, and schools and colleges.

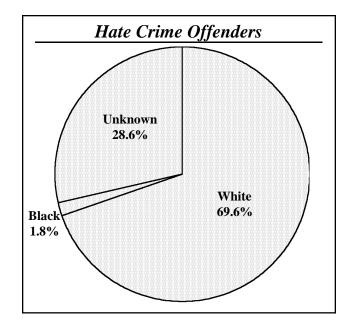
| Hate Crime Locations | | | |
|---------------------------------|-----------|--------|--|
| Location | Incidents | % | |
| Air/Bus/Train Terminal | 1 | 1.8% | |
| Bank/Savings and Loan | _ | | |
| Bar/Nightclub | 2 | 3.6% | |
| Church/Synagogue/Temple | 3 | 5.4% | |
| Commercial/Office Building | 2 | 3.6% | |
| Construction Site | | | |
| Convenience Store | 1 | 1.8% | |
| Department/Discount Store | | _ | |
| Drug Store/Doctor's Office/Hosp | oital 1 | 1.8% | |
| Field/Woods | 1 | 1.8% | |
| Government/Public Building | 3 | 5.4% | |
| Grocery/Supermarket | | | |
| Highway/Road/Street/Alley | 13 | 23.2% | |
| Hotel/Motel | | _ | |
| Jail/Prison | | | |
| Lake/Waterway | | _ | |
| Liquor Store | _ | _ | |
| Parking Lot/Garage | _ | _ | |
| Rental Storage Facility | | | |
| Residence/Home | 17 | 30.4% | |
| Restaurant | 1 | 1.8% | |
| School/College | 6 | 10.7% | |
| Service/Gas Station | _ | | |
| Specialty Store | 1 | 1.8% | |
| Other/Unknown | 4 | 7.1% | |
| Total | 56 | 100.0% | |

The most common race of suspected offenders of hate crimes was white.

| Hate Crime Offenders by Race | | | |
|--------------------------------|-----|------------|--|
| Suspected Offenders'Race | No. | % of Total | |
| White | 39 | 69.6% | |
| Black | 1 | 1.8% | |
| American Indian/Alaskan Native | | _ | |
| Asian/Pacific Islander | — | _ | |
| Multi-Racial Group | | _ | |
| Unknown | 16 | 28.6% | |
| Total | 56 | 100.0% | |

Hate Crime Locations Air/Bus/Train Terminal 1.8% Bar/Nightclub 3.6% Church/Synagogue/Temple 5.4% Commercial/Office Building 3.6% **Convenience Store 1.8%** Drug Store/Doctor's Office/Hospital 1.8% Field/Woods 1.8% Government/Public Building 5.4% Other/Unknown 7.1% **Specialty Store 1.8%** School/College 10.7% Highway/Road/ Residence/Home Street/Alley 23.2% 30.4%

Restaurant 1.8%



Information on the victims of hate crimes is limited to victim type. While bias motivation information identifies the offender's bias, it is important to note that the victim may not actually belong to the group the offender sought to harm. For this reason, information on the victims' actual group membership is not recorded.


Victim type, in the hate crime data collection program is listed as: individual, business, financial institution, government, religious organization, society/public, other and unknown. Of these victim types, individuals were reported to be the main hate crime target.

| Hate Crime Offenses by | Vict | tim Type |
|------------------------|------|------------|
| Victim Type | No. | % of Total |
| Individual | 47 | 81.0% |
| Business | 3 | 5.2% |
| Financial Institution | — | _ |
| Government | 3 | 5.2% |
| Religious Organization | 3 | 5.2% |
| Society/Public | — | _ |
| Other | 2 | 3.4% |
| Unknown | — | _ |
| Not Reported | _ | |
| Total | 58 | 100.0% |

Offense information in the hate crime data collection program are defined in accordance with federal Uniform Crime Reporting definitions and do not necessarily conform to Maine state definitions. Complete offense definitions are available in the appendix to this publication.

Hate crime offense information falls into the eight index crimes — murder, rape, robbery, aggravated assault, burglary, larceny-theft, motor vehicle theft, and arson — plus the non-index crimes of simple assault, intimidation and vandalism. Additionally, Maine's hate crime reporting statute provides for the reporting of harassment as a supplemental offense category.

| Hate Crime by Offense | | | |
|-----------------------------|-------------------|----------------|--|
| Offense | Volume | % of Total | |
| Murder | _ | _ | |
| Rape | _ | _ | |
| Robbery | _ | _ | |
| Aggravated Assault | _ | _ | |
| Burglary | _ | _ | |
| Larceny-Theft | _ | _ | |
| Motor Vehicle Theft | _ | _ | |
| Arson | _ | _ | |
| Simple Assault | 8 | 13.3% | |
| Intimidation | 13 | 21.7% | |
| Vandalism | 16 | 26.7% | |
| Harassment* | 14 | 23.3% | |
| Other | 9 | 15.0% | |
| Total | 60 | 100.0% | |
| *Harassment not included of | as a federal hate | crime offense. | |



Hate Crime Offenses Reported by Agency

| Androscoggi | n County Sheriff's Department | |
|-----------------|--------------------------------------|------------------------------------|
| Alluloscoggi | 1Other — Terrorizing | Anti-Male Homosexual (Gav) |
| Auburn Polic | e Department | |
| | 1Simple Assault | Anti-Male Homosexual (Gay) |
| | 1Other — Reckless Conduct w/ weapon. | Anti-Male Homosexual (Gay) |
| | 1Harassment | |
| | 1Other — Terrorizing | Anti-Male Homosexual (Gay) |
| Augusta Poli | ce Department | |
| | 3Intimidation | |
| | 1Other — Disorderly Conduct | |
| | 1Harassment | |
| | 1Other — Terrorizing | Anti-Black |
| Baileyville Po | olice Department | |
| | 1Intimidation | Anti-Black |
| Bangor Polic | e Department | A of the fall |
| | 3Destruction/Damage/Vandalism | Anti-Jewish |
| | 1Harassment | Anti-Male Homosexual (Gay) |
| Par Harbar D | 1Destruction/Damage/Vandalism | Anti-Catholic |
| Dar Harbor P | olice Department 1Simple Assault | Anti Asian / Basifia Islandar |
| Houlton Bolis | | AHII-ASIAH / FACINC ISIAHQEI |
| Hounton Folk | ce Department 1Intimidation | Anti-Black |
| Kittery Police | | Aftir-DidCk |
| Kittery Folice | 1Harassment | Anti Black |
| Lowiston Pol | ice Department | AIIII-DIdCK |
| Lewiston For | 2Harassment | Anti-Black |
| | 1Harassment | |
| | 1Intimidation | |
| | 2Harassment | |
| Livermore Fa | Ils Police Department | |
| 2110111101010 | 1Harassment | Anti-Black |
| | 1Intimidation | |
| Mexico Police | e Department | |
| | 1Other — Stalking | Anti-Female Homosexual (Lesbian) |
| Old Orchard | Beach Police Department | |
| | 1Intimidation | Anti-Islamic (Muslim) |
| | 1Simple Assault | Anti-Male Homosexual (Gay) |
| Pittsfield Poli | ice Department | |
| | 2Destruction/Damage/Vandalism | Anti-Black |
| Portland Poli | ce Department | |
| | 1Destruction/Damage/Vandalism | |
| | 1Destruction/Damage/Vandalism | |
| | 2Intimidation | |
| | 2Harassment | |
| | 1Harassment | |
| | 1Simple Assault | |
| Dumford Bali | 1Simple Assaultice Department | Anti-iwale Homosexual (Gay) |
| Kullilola Poli | 1Simple Assault | Anti Hignoria |
| Saco Police I | | Anti-nispanic |
| Saco Folice I | 3Destruction/Damage/Vandalism | Anti-Homosevuality (Cay & Leshian) |
| | 3Destruction/Damage/Vandalism | Anti-Rlack |
| | 2Destruction/Damage/Vandalism | |
| | 1Intimidation | |
| | 1Harassment | |
| | 2Intimidation | |
| Sagadahoc C | county Sheriff's Department | |
| | 1Destruction/Damage/Vandalism | Anti-Hispanic |
| | 1Destruction/Damage/Vandalism | Anti-Male Homosexual (Gav) |
| Sanford Police | ce Department | (7) |
| | 1Other — Disorderly Conduct | Anti-Male Homosexual (Gav) |
| | 2Simple Assault | |
| | 1Other — Disorderly Conduct | |
| | 2Harassment | |
| Scarborough | Police Department | ` '' |
| _ | 1Intimidation | Anti-Heterosexual |
| 19 | 64 | |
| Agencies | Offenses | |
| | | |

STOLEN AND RECOVERED PROPERTY VALUES

Supplementary reports relating to property stolen and recovered provide information on the estimated value of such property. The investigating officer has the obligation to assess the value of property stolen and recovered in each crime index offense. The officer is guided by the following instructions:

- 1. Use fair market value for items subject to depreciation.
- 2. Use wholesale cost of goods stolen from retail establishments.
- 3. Use victim's evaluation of non-depreciable items.
- 4. Use cost of replacement to victims for new or almost new items.

There was over 28 million dollars' worth of property reported stolen in Maine during 2012. This value does not include the value of property damaged due to vandalism, malicious mischief or arson.

During 2012:

- Property stolen totaled \$28,001,214, down 1.0% from the 2011 figure of \$28,271,156.
- There was \$7,164,405 worth of property recovered, up 22.6% from \$5,843,296 in 2011.
- The rate of recovery was 25.6%, compared to 20.7% for 2011.
- The property type with the highest recovery rate was Locally Stolen Motor Vehicles, 65.1%.
- The dollar value of property stolen and recovered less motor vehicles was \$22,953,426 stolen, \$3,876,196 (16.9%) recovered.

| Type of Property | Value Stolen | Value Recovered | Percent Recovered |
|-------------------------------|--------------|-----------------|-------------------|
| Currency, Notes, etc. | \$3,902,992 | \$451,044 | 11.6% |
| Jewelry, Precious Metals | \$4,502,728 | \$625,209 | 13.9% |
| Clothing and Furs | \$352,288 | \$102,805 | 29.2% |
| Locally Stolen Motor Vehicles | \$5,047,788 | \$3,288,209 | 65.1% |
| Office Equipment | \$1,086,221 | \$146,048 | 13.4% |
| TVs, Radios, VCRs, Cameras | \$1,174,224 | \$158,092 | 13.5% |
| Firearms | \$338,495 | \$91,346 | 27.0% |
| Household Goods | \$472,458 | \$52,758 | 11.2% |
| Consumable Goods | \$660,099 | \$79,593 | 12.1% |
| Livestock | \$6,857 | \$4,476 | 65.3% |
| Miscellaneous | \$10,457,064 | \$2,164,825 | 20.7% |
| Totals | \$28,001,214 | \$7,164,405 | 25.6% |

Clearance Rate

For Uniform Crime Reporting purposes, a crime index offense is cleared when a law enforcement agency has identified the offender, there is enough evidence to charge him, and he is actually taken into custody. The arrest of one person can clear several crimes, or several persons may be arrested in the process of clearing one crime.

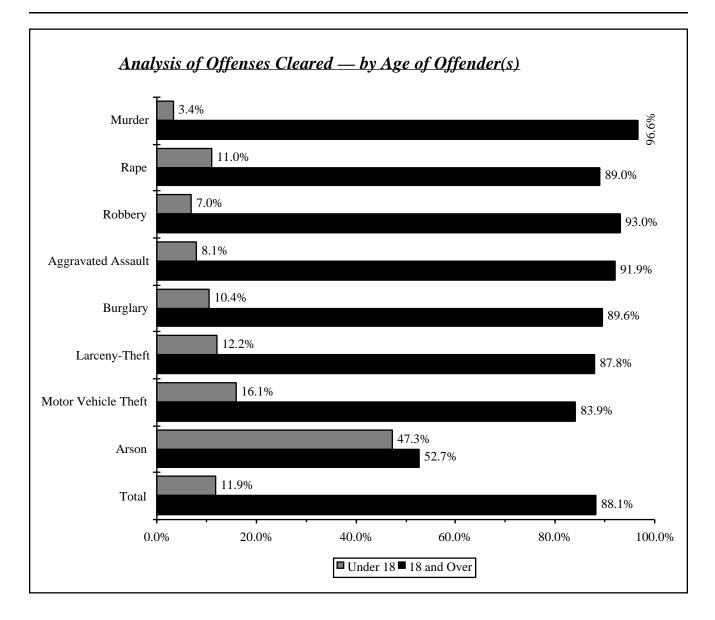
Crime solutions are also recorded in exceptional circumstances when some elements beyond law enforcement control precludes formal charges against the offender. An offense may be exceptionally cleared when it falls into one of the following categories:

- 1. The offender commits suicide.
- 2. A double murder occurs (two persons kill each other).
- 3. The offender dies after making a confession (dying declaration).
- 4. The offender is killed by law enforcement officers.
- 5. The offender confesses to committing a crime while already in custody for another crime or serving a sentence.
- 6. The offender is prosecuted in another city for a different crime by federal, state or local authorities, or for the same offense, and the other jurisdiction refuses to release the offender.
- 7. Another jurisdiction refuses to extradite the offender.
- 8. The victim of a crime refuses to cooperate in the prosecution.
- 9. The offender is prosecuted for a less serious charge than the one for which he was arrested.
- 10. The offender is a juvenile who is handled by a verbal or written notice to the parents in instances involving minor offenses such as petit or simple larceny.
- 11. Prosecution declined.

During 2012, 31.0% of reported index crimes were cleared, either by arrest or exceptional means. The state clearance rate, higher than the 30.3% rate for 2011, continues to be consistently higher than the national average of approximately 21.9% (2011 data). The percentage of violent crimes cleared in 2012 was 60.8%, while the clearance rate for property crimes was 29.5%.

| Clearance Rate of Index Offenses, January-December 2012 | | | | |
|---|---------------------------|-----------------------|-----------------|--|
| Classification | Number of Offenses | Number Cleared | Percent Cleared | |
| Murder | 24 | 29 | 120.8% | |
| Forcible Rape | 368 | 145 | 39.4% | |
| Robbery | 421 | 215 | 51.1% | |
| Aggravated Assault | 803 | 593 | 73.8% | |
| Burglary | 7,429 | 1,486 | 20.0% | |
| Larceny-Theft | 24,812 | 7,963 | 32.1% | |
| Motor Vehicle Theft | 990 | 361 | 36.5% | |
| Arson | 226 | 74 | 32.7% | |
| Totals | 35,073 | 10,866 | 31.0% | |

(Note: Offenses cleared do not necessarily relate to the actual offenses during the January–December period. Offenses can be cleared from prior periods.)



ARREST DATA

In addition to the monthly reports on the number of index crimes reported, law enforcement agencies also submit monthly forms detailing the number of persons arrested. For UCR statistical purposes, "arrests" also include those persons cited or summonsed for criminal acts in lieu of actual physical custody. These forms categorize the arrests by offense classification (both Part I and Part II crimes), and by age, sex and race. The same individual may be arrested several times over a period of time; each separate arrest is counted. A person may be arrested on several charges at one time; only one arrest is counted and is listed under the most serious charge. For UCR purposes, a juvenile is counted as "arrested" when the circumstances are such that if he or she were an adult, an arrest would result; in fact, there may not have been a formal charge.

During 2012:

- 10.7% of all arrests were juveniles, 89.3% were adults.
- Index offenses accounted for 27.3% of juvenile arrests.
- For adults, 16.5% of arrests were for index offenses.
- Nearly one third (30.8%) of adult arrests were between the ages of 25–34, inclusive.

The total number of arrests for 2012 was down 1.2%. Part I offenses were up 1.4%, Part II offenses were down 1.7%.

| The report form on juvenile arrests used by the police agencies in Maine includes a section on the disposition o each person. These categories are as follows. | | | |
|--|-----------------|----------------------|--|
| Disposition | Number | Percent Distribution | |
| 1. Handled within the department (released to parents, etc.) | 549 | 10.0% | |
| 2. Referred to juvenile court or juvenile intake | 4,728 | 86.1% | |
| 3. Referred to welfare agency (i.e., Dept. of Health & Human Services) | 35 | 0.6% | |
| 4. Referred to other police agency | 5 | 0.1% | |
| 5. Referred to criminal or adult court | 172 | 3.1% | |
| Total Dispositions | 5,489 | 100.0% | |
| (Percentages may not equal 100% because | e of rounding.) | | |

Opposite is a summary of total arrests made this year and last, as well as the beginning of a section showing arrests made by each reporting agency in the state. County arrest summaries and a statewide total may be found on pages 55–83.

The table on pages 84–85 shows total state arrests classified by age and sex; that on pages 86–87 gives arrest data for the last ten years; and that on page 88 shows a breakdown of arrests by age category.

| Total Arrests — Percent Change 2011–2012 | | | |
|---|----------|--------|--------|
| Offenses | 2011 | 2012 | % Chg |
| Murder | 18 | 23 | 27.8% |
| Forcible Rape | 75 | 53 | -29.3% |
| Robbery | 208 | 229 | 10.1% |
| Aggravated Assault | 447 | 463 | 3.6% |
| Burglary | 1,404 | 1,300 | -7.4% |
| Larceny-Theft | 6,391 | 6,632 | 3.8% |
| Motor Vehicle Theft | 301 | 266 | -11.6% |
| Arson | 77 | 76 | -1.3% |
| Subtotal for Part I Offenses | 8,921 | 9,042 | 1.4% |
| Manslaughter | 1 | 3 | 200.0% |
| Other Assaults | 6,576 | 6,362 | -3.3% |
| Forgery and Counterfeiting | 368 | 283 | -23.1% |
| Fraud | 758 | 657 | -13.3% |
| Embezzlement | 56 | 57 | 1.8% |
| Stolen Property: Buy, Receive, Possess | 198 | 198 | _ |
| Vandalism | 1,459 | 1,449 | -0.7% |
| Weapons: Possession, etc | . 405 | 404 | -0.2% |
| Prostitution and Commercialized Vice | 26 | 56 | 115.4% |
| Sex Offenses | 253 | 277 | 9.5% |
| Drug Abuse Violations | 5,628 | 5,527 | -1.8% |
| Gambling | 1 | 3 | 200.0% |
| Offenses against Family | 129 | 117 | -9.3% |
| Driving under the Influence | 5,812 | 5,836 | 0.4% |
| Liquor Laws | 3,936 | 3,890 | -1.2% |
| Drunkenness | 22 | 28 | 27.3% |
| Disorderly Conduct | 1,715 | 1,878 | 9.5% |
| All Other (except Traffic) |) 15,320 | 14,883 | -2.9% |
| Curfew and Loitering | 35 | 68 | 94.3% |
| Runaways | 137 | 132 | -3.6% |
| Subtotal for Part II Offenses | 42,835 | 42,108 | -1.7% |
| GRAND TOTALS | 51,756 | 51,150 | -1.2% |

| Offense Category Sex Murder & Non-negligent Manslaughter F Manslaughter Androse. SO Juv. Adult Adult Juv. Adult Adult <th></th> <th></th> <th>An</th> <th>droscog</th> <th>gin Coun</th> <th>ty</th> | | | An | droscog | gin Coun | ty |
|--|---------------------------------------|-----|------|---------|----------|-------|
| Murder & Non-negligent Manslaughter M | | | | _ | _ | • |
| Manslaughter M Manslaughter by Negligence M Forcible Rape F M 1 Robbery F M 1 Aggravated Assault F Burglary, Breaking & F 3 Entering M M 3 Larceny-Theft (except F 1 Auto Theft) M M 2 Auto Theft) F M 1 Motor Vehicle Theft F F 2 Auto Theft) F M 1 Arson F F 2 Motor Vehicle Theft F F 2 M 1 Arson F F 2 M 1 Forgery & F 10 Counterfeiting M M 1 Fraud F F 1 <th>Offense Category</th> <th>Sex</th> <th>Juv.</th> <th>Adult</th> <th>Juv.</th> <th>Adult</th> | Offense Category | Sex | Juv. | Adult | Juv. | Adult |
| Manslaughter by Negligence | Murder & Non-negligent | F | | | | |
| Negligence | Manslaughter | M | | | | |
| Forcible Rape | | F | | | | |
| Robbery | Negligence | M | | | | |
| Robbery | Forcible Rape | F | | | | |
| Maggravated Assault | | M | 1 | | 1 | 1 |
| Aggravated Assault | Robbery | F | | | | |
| M | | M | | | 1 | 7 |
| Burglary, Breaking & F | Aggravated Assault | F | | | | |
| Entering | | M | | 1 | 2 | 4 |
| Larceny-Theft (except Auto Theft) M 2 12 42 197 | | _ | | | | _ |
| Motor Vehicle Theft | | | | | | |
| Motor Vehicle Theft | | _ | _ | - | | |
| M | · · · · · · · · · · · · · · · · · · · | | 2 | 12 | 42 | 197 |
| Other Assaults F 2 16 15 34 Arson F | Motor Vehicle Theft | - | | | | |
| M | | | | | | |
| Arson F M Forgery & F 10 Counterfeiting M 14 4 Fraud F 4 1 14 M 5 1 21 Embezzlement F 1 M 4 Stolen Property: Buying, F Receiving, Possessing M Vandalism F 1 3 M 4 9 8 19 Weapons: Carrying, F Possessing, etc. M 5 7 Prostitution & F Commercialized Vice M Sex Offenses F M 1 1 Drug Abuse Violations F 4 8 2 36 M 5 18 14 109 Gambling F M Offenses Against Family F & Children M Driving Under the F 1 9 2 2 Influence M 30 1 81 Liquor Laws F 5 9 22 21 M 6 16 19 51 Drunkenness F M Disorderly Conduct F 3 1 16 M 5 4 31 All Other Offenses F 1 20 8 171 (Except Traffic) M 5 105 31 448 Curfew & Loitering F M Runaways F M Total F 14 86 122 530 M 28 282 141 1,116 | Other Assaults | - | | _ | | |
| M Forgery & F 10 Counterfeiting M 14 4 4 4 Fraud F 4 1 14 M 5 1 21 Embezzlement F 1 M 4 4 Stolen Property: Buying, F Receiving, Possessing M Vandalism F 1 3 3 1 1 3 3 448 Curfew & Loitering F 5 9 22 530 M 5 10 5 31 448 Curfew & Loitering F M M M M M M M M M | | | 2 | 46 | 16 | 109 |
| Forgery & F | Arson | - | | | | |
| Counterfeiting M | | | | | | |
| Fraud F 4 1 14 M 5 1 21 Embezzlement F 1 21 Embezzlement F 1 21 M 4 4 4 4 Stolen Property: Buying, F Receiving, Possessing M F 3 1 3 Weapons: Carrying, F Possessing, etc. M 4 9 8 19 Weapons: Carrying, F Possessing, etc. M 5 7 7 Prostitution & F Possessing, etc. M 5 7 7 Prostitution & F Possessing, etc. M 5 7 7 Possessing, etc. M 5 1 1 1 Sex Offenses F 4 8 2 36 1 1 1 | | _ | | _ | | |
| M 5 1 21 Embezzlement F 1 1 M 4 4 4 Stolen Property: Buying, Receiving, Possessing M F 3 1 3 Vandalism F 1 3 19 3 19 Weapons: Carrying, Possessing, etc. M 5 7 7 7 Prostitution & Focasion, etc. F 6 7 1 1 1 | | | | | | |
| Embezzlement F 1 M 4 Stolen Property: Buying, F Receiving, Possessing M F Vandalism F 1 M 4 9 8 19 Weapons: Carrying, Possessing, etc. M 5 7 Prostitution & FCommercialized Vice M 5 7 Sex Offenses FCOMMERCIAL STORM M 1 1 Drug Abuse Violations F 4 8 2 36 M 5 18 14 109 Gambling F 4 8 2 36 M 5 18 14 109 Gambling F 4 8 2 36 M 5 18 14 109 Gambling F 4 8 2 36 W Bright Children M 30 1 81 Liquor Laws F 5 9 | Fraud | - | | - | | |
| M | | | | 5 | 1 | |
| Stolen Property: Buying, Receiving, Possessing M Nandalism | Embezzlement | | | | | |
| Receiving, Possessing M Vandalism | | | | | | 4 |
| Vandalism F 1 3 M 4 9 8 19 Weapons: Carrying, Possessing, etc. F 7 Prostitution & Foscility of Commercialized Vice M 5 7 Prostitution & Foscility of Commercialized Vice M 1 1 1 Sex Offenses F M 1 2 2 2 | | - | | | | |
| M 4 9 8 19 Weapons: Carrying, Possessing, etc. F 7 Prostitution & FCommercialized Vice MSex Offenses F 7 Sex Offenses F 1 1 Drug Abuse Violations FAM F 4 8 2 36 M 5 18 14 109 Gambling FAM M 5 18 14 109 Offenses Against Family FAM M 30 1 81 Liquor Laws FAM F 5 9 22 21 Drunkenness FAM M 5 4 31 All Other Offenses FAM 1 20 8 171 | | | | | | |
| Note | Vandalism | - | 4 | 0 | | |
| Possessing, etc. M | | | 4 | 9 | 8 | 19 |
| Prostitution & F Commercialized Vice M Sex Offenses F M 1 1 1 Drug Abuse Violations F 4 8 2 36 M 5 18 14 109 Gambling F 4 8 2 36 M 5 18 14 109 Gambling F 4 8 2 36 M M 5 18 14 109 Gambling F 4 8 2 36 M M 5 1 1 9 23 M B 3 1 8 1 1 1 1 1 9 23 1 <td></td> <td>-</td> <td></td> <td>_</td> <td></td> <td>7</td> | | - | | _ | | 7 |
| Commercialized Vice M Sex Offenses F M 1 1 1 | | | | | | / |
| Sex Offenses | | - | | | | |
| M | | | | | | |
| Drug Abuse Violations F M 4 8 14 109 Gambling F M 4 14 109 Gambling F M 4 14 109 Offenses Against Family & Children F M Driving Under the F I 9 23 1nfluence M 30 1 81 Liquor Laws F 5 9 22 21 M 6 16 19 51 Drunkenness F M Disorderly Conduct F 3 1 16 M 5 4 31 All Other Offenses F 1 20 8 171 (Except Traffic) M 5 105 31 448 Curfew & Loitering F M Runaways F M Total F 14 86 122 530 M 28 282 141 1,116 | Sex Offenses | | | 1 | | 1 |
| M | Dava Abusa Vialations | | | | 2 | |
| Gambling F Offenses Against Family & Children F Driving Under the Influence F 1 9 23 Influence M 30 1 81 Liquor Laws F 5 9 22 21 M 6 16 19 51 Drunkenness F 3 1 16 M 5 4 31 All Other Offenses F 1 20 8 171 (Except Traffic) M 5 105 31 448 Curfew & Loitering F M M 5 122 530 M 28 282 141 1,116 | Drug Aduse violations | - | • | | _ | |
| M Offenses Against Family & & Children F Against Family & Borrows Against Family & B | Combling | | | 10 | 14 | 10) |
| Offenses Against Family F & Children & Children M Driving Under the Influence F 1 9 23 Influence M 30 1 81 Liquor Laws F 5 9 22 21 M 6 16 19 51 Drunkenness F M 5 4 31 All Other Offenses F 1 20 8 171 (Except Traffic) M 5 105 31 448 Curfew & Loitering F M M 86 122 530 M 28 282 141 1,116 | Gainbing | | | | | |
| & Children M Driving Under the Influence F 1 9 23 Influence M 30 1 81 Liquor Laws F 5 9 22 21 M 6 16 19 51 Drunkenness F 3 1 16 M 5 4 31 All Other Offenses F 1 20 8 171 (Except Traffic) M 5 105 31 448 Curfew & Loitering F M M 86 122 530 M 28 282 141 1,116 | Offenses Against Family | | | | | |
| Driving Under the Influence F 1 9 23 Liquor Laws F 5 9 22 21 M 6 16 19 51 Drunkenness F M 5 4 31 Disorderly Conduct F 3 1 16 4 31 All Other Offenses F 1 20 8 171 (Except Traffic) M 5 105 31 448 Curfew & Loitering F M M 8 122 530 Runaways F M 28 282 141 1,116 | | | | | | |
| Influence M 30 1 81 | | | 1 | 0 | | 23 |
| Liquor Laws F M 6 16 19 51 Drunkenness F M 5 M 51 Disorderly Conduct F M 5 4 31 All Other Offenses (Except Traffic) F M 5 105 31 448 Curfew & Loitering M 7 M 7 M 7 M 7 M 7 M 7 M 7 M 7 M 7 M | | - | 1 | | 1 | |
| M 6 16 19 51 | | | 5 | | | |
| Drunkenness F M M Disorderly Conduct F 3 1 16 M 5 4 31 All Other Offenses F 1 20 8 171 (Except Traffic) M 5 105 31 448 Curfew & Loitering F M Runaways F M Total F 14 86 122 530 M 28 282 141 1,116 | Erquoi Laws | | | | | |
| M | Drunkenness | | | 10 | 17 | J1 |
| Disorderly Conduct F M 3 1 16 4 31 All Other Offenses (Except Traffic) F 1 20 8 171 31 448 Curfew & Loitering F M Runaways F M Total F 14 86 122 530 M 28 282 141 1,116 | Diamenico | | | | | |
| M 5 4 31 | Disorderly Conduct | | | 3 | 1 | 16 |
| All Other Offenses | 2.50rdorry Conduct | | | | | |
| (Except Traffic) M 5 105 31 448 Curfew & Loitering F M M F M M Runaways F M M Total F 14 86 122 530 M 28 282 141 1,116 | All Other Offenses | | 1 | | | |
| Curfew & Loitering F M Runaways F M Total F M 28 28 122 530 M 28 28 141 1,116 | | | | | | |
| M Runaways F M Total F 14 86 122 530 M 28 282 141 1,116 | | | | | | |
| Runaways F M Total F 14 86 122 530 M 28 282 141 1,116 | | - | | | | |
| M Total F 14 86 122 530 M 28 282 141 1,116 | Runaways | | | | | |
| Total F 14 86 122 530 M 28 282 141 1,116 | ··· <i>y</i> | | | | | |
| M 28 282 141 1,116 | Total | | 14 | 86 | 122 | 530 |
| | | | | | | |
| | Grand Total | | 42 | 368 | 263 | 1,646 |

| | | _ | | | | | droscog | | | | | | |
|---|----------------------|----------------|----------------|----------------|------------------|---------------|---------------|----------------|-------------------|---------------|-----------------|----------------|------------------|
| Offense Category | Sex | Lewist Juv. | on PD Adult | Liverm Juv. | . F. PD Adult | Lisbo Juv. | n PD Adult | Mechar Juv. | ic F. PD Adult | Sabat Juv. | tus PD Adult | Andros Juv. | c. CCTF Adult |
| Murder & Non-negligent | | Juv. | Adult | Juv. | Adult | Juv. | Adult | Juv. | Adult | Juv. | Adult | Juv. | Adult |
| Manslaughter | M | | | | | | | | | | | | |
| Manslaughter by | F | | | | | | | | | | | | |
| Negligence | M | | | | | | | | | | | | |
| Forcible Rape | F | | 2 | | | | | | | | | | |
| Robbery | M F | | 2 4 | | | | | | | | | | |
| Koobery | и | 3 | 16 | | | | 1 | | | | | | |
| Aggravated Assault | F | | 2 | | | | 1 | | | | | | |
| | M | | 13 | | | | | | | 1 | | | |
| Burglary, Breaking & | F | 2 | 12 | 1 | | 1 | 5 | | | | 2 | | |
| Entering | M | 14 | 47 | 2 | 1 | 1 | 3 | | 2 | 1 | 3 | | |
| Larceny-Theft (except Auto Theft) | F M | 6 25 | 80 101 | 3 1 | 2 11 | 1 2 | 6 8 | | 3 10 | 1 3 | 7 10 | | |
| Motor Vehicle Theft | F | | 2 | - | - 11 | | | | 10 | | 10 | | |
| | M | | 2 | | 1 | | 5 | | | | | | |
| Other Assaults | F | 12 | 49 | | 4 | 3 | 5 | 2 | 3 | | 8 | | |
| | M | 23 | 213 | 5 | 24 | 1 | 26 | 1 | 20 | | 17 | | |
| Arson | F M | 2 | 1 | | 2 | | | | | 1 | | | |
| Forgery & | F | | 5 | | | | 1 | | 1 | 1 | 1 | | |
| Counterfeiting | M | | 4 | | 1 | | 2 | | 1 | | 1 | | |
| Fraud | F | | 10 | | | | 1 | | 1 | | 1 | | |
| | M | 1 | 14 | | | | 1 | | 8 | | 2 | | |
| Embezzlement | F | | 2 | | | | | | | | | | |
| Ctolon Duomontry Daving | M F | | 4 | | | | | | | | | | |
| Stolen Property: Buying, Receiving, Possessing | | | 1 | | | | 1 | | | | | | |
| Vandalism | F | 2 | 10 | | 1 | 1 | 1 | 1 | 1 | | 1 | | |
| | M | 8 | 27 | 3 | 5 | 3 | 5 | 5 | 1 | | 4 | | |
| Weapons: Carrying, | F | | | | | | | | | | | | |
| Possessing, etc. | M | 2 | 25 | | | | | | | | 1 | | |
| Prostitution & Commercialized Vice | F M | | 5 | | | | | | | | | | |
| Sex Offenses | F | | | | | | | | | | | | |
| Sex Offenses | M | 1 | 6 | 1 | 1 | 1 | | | 2 | | | | |
| Drug Abuse Violations | F | 1 | 19 | | | 1 | 8 | | 2 | | 3 | | |
| | M | 10 | 60 | 1 | 7 | 6 | 17 | 1 | 7 | 1 | 12 | | |
| Gambling | F | | | | | | | | | | | | |
| 0.00 | <u>M</u> | | | | | | | | | | | | |
| Offenses Against Family & Children | F M | | 2 | | | | | | | | | | |
| Driving Under the | F | | 26 | | 2 | | 10 | | 3 | | 6 | | |
| Influence | M | | 65 | 1 | 10 | 1 | 32 | | 13 | | 29 | | |
| Liquor Laws | F | 14 | 33 | 3 | 1 | 1 | 4 | | 1 | 4 | 2 | | |
| | M | 7 | 52 | | 1 | 2 | 11 | | 2 | 4 | 2 | | |
| Drunkenness | F | | | | | | | | | | | | |
| Disandoni C 1 ' | M | | 4.5 | | | | | | 1 | | | | |
| Disorderly Conduct | F M | 2 9 | 45 97 | 1 | 2 9 | 3 | 5 10 | | 1 | | 2 9 | | |
| All Other Offenses | F | 19 | 257 | 1 | 21 | 6 | 20 | 2 | 5 | 1 | 11 | | 2 |
| (Except Traffic) | M | 49 | 748 | 2 | 50 | 14 | 55 | 2 | 30 | 1 | 27 | | 6 |
| Curfew & Loitering | F | 6 | | | | | | | | | | | |
| | M | 47 | | | | | | | | | | | |
| Runaways | F | | | | | | | | | | | | |
| Total | <u>М</u> F | <u> </u> | E | 7 | 22 | 1.4 | 47 | _ | 21 | | 4.4 | | |
| Total | F M | 64 201 | 561 1,500 | 7 15 | 33 123 | 14 33 | 67 177 | 5 9 | 21 93 | 6 12 | 44 116 | 0 0 | |
| Grand Total | | 265 | 2,061 | 22 | 156 | 47 | 244 | 14 | 114 | 18 | 160 | ő | |

| And | droscog | gin Coun | ıty | | | | | | Aroostoo | k County | 7 | | | | |
|----------------|----------|----------|-----------------|-----------------|-----------------|----------------|----------------|------------------|-------------------|----------------|-----------------|----------------|----------------|---------|-----------------|
| MDEA/L Juv. | q. Enf. | Andro | sc. SP Adult | Aroosto Juv. | ook SO Adult | Caribo Juv. | ou PD Adult | Ft. Fair Juv. | field PD Adult | Fort K Juv. | ent PD Adult | Houlto Juv. | on PD Adult | | ska PD Adult |
| Juv. | Adult | Juv. | Adult | Juv. | Adult | Juv. | Adult | Juv. | Adult | Juv. | Adult | Juv. | Adult | Juv. | Adult |
| | | | | | | | | | | | | | | | |
| | | | | | | | | | | | | | | | |
| | | | | | | | | | | | | | | | |
| | | | | | | | | | | | | | 1 | | |
| | | | | | | | | | | | | | 2 | | |
| | | | 1 | | | | 1 | | | | | | 2 | | |
| | | | 1 | | | | 2 | | 1 | | 1 | | 3 | | |
| | | 4 | 1 | 1 | 1 | 1 | 1 | | | | 1 | 1 | 2 | | |
| | | 4 | 15 2 | 1 | 6 | 3 | 12 36 | | 1 | 1 | 3 | 8 | 6 27 | | |
| | | 2 | 8 | 1 | 6 | 14 | 32 | | 1 | 4 | 4 | 1 | 29 | 3 | : |
| | | 2 | 2 3 | | | 1 | 2 | | 1 | | | | 1 1 | 1 1 | |
| | | 1 | 3 | | 8 | 1 2 | 12 | | | | 2. | 3 | 6 | 1 | |
| | | 1 | 18 | | 21 | 10 | 34 | | 2 | | 2 5 | 4 | 34 | | 1 |
| | | 1 | | | | | | | | | | | | | |
| | | 1 | | | | | 1 | | | | | | | | |
| | | | | | | | 2 | | 2 | | | | 1 | | |
| | | | 1 1 | | | | | | | | | | 3 5 | | |
| | | | 1 | | | | | | | | | | <u> </u> | | |
| | | | 1 | | | | | | | | | | | | |
| | | | 1 | | | | 2 | | | | | | | | |
| | | | 1 | | | | | | | | | | 1 | | |
| | | 1 | 2 | | | 2 | 23 | | | | | | 1 | | |
| | | | 6 | | | 2 | 1 16 | | | | | | 3 | | |
| | | | 0 | | | | 10 | | | | | | <u> </u> | | |
| | | | | | | | | | | | | | | | |
| | | | | | | 2 | 1 | | | 1 | | | 3 | | |
| | 20 | | 10 | | 8 | 3 | 10 | | | 1 | 6 | | 13 | | |
| | 45 | 4 | 68 | 2 | 22 | 4 | 34 | | 8 | | 6 | 4 | 27 | 5 | |
| | | | | | | | | | | | | | | | |
| | | | 1 | | | | 1 | | | | | | | | |
| | | | | | | | 20 | | | | | | | | |
| | | | 9 29 | | 1 8 | 1 | 13 39 | | 3 19 | 1 | 6 18 | | 16 41 | | 1 |
| | | | 2 | | 0 | 8 | 8 | | 1 | 1 | 18 | 7 | 6 | 2 | |
| | | | | | | 13 | 19 | | 1 | 3 | 10 | 4 | 18 | 6 | |
| | | | | | | | | | | | | | | | |
| | | | | | | | 8 | | 1 | | 1 | | 6 | | |
| | | | 3 | | | 7 | 23 | | 1 | 1 | 8 | 2 | 20 | 4 | |
| | 2 5 | 2 | 13 31 | 1 | 30 151 | 3 11 | 80 220 | | 1 | 7 | 10 36 | 2 4 | 31 86 | 1 | 1 |
| | | | J1 | 1 | 1.01 | 11 | 220 | | | | 30 | <u>-r</u> | | 1 | 1 |
| | | | | | | | | 3 | | | | | | | |
| | | | | | | | | | | | | | | | |
| 0 0 | 22 50 | 1 17 | 45 187 | 1 5 | 48 214 | 19 69 | 174 480 | 0 3 | 36 | 2 17 | 46 89 | 21 20 | 112 281 | 3 20 | 6. |
| 0 | 72 | 18 | 232 | 6 | 262 | 88 | 654 | 3 | 43 | 19 | 135 | 41 | 393 | 23 | 9 |

| | | | | | | Aroostoo | k Count | v | | | | | _ |
|---|--------|-------------|-------------|-----------|----------|--------------|---------|---------|--------|----------|--------|-------|---|
| | | Presque | Isle PD | Van Buren | PD | Ashland PD | | tone PD | Washbi | urn PD | Aroost | . CCT | F |
| Offense Category | Sex | Juv. | Adult | Juv. Ad | | Juv. Adult | Juv. | Adult | Juv. | Adult | Juv. | Adul | |
| Murder & Non-negligent Manslaughter | F M | | | | | | | | | | | | |
| Manslaughter by Negligence | F M | | | | | | | | | | | | |
| Forcible Rape | F M | | | | | | | | | | | | |
| Robbery | F M | | 1 3 | | | | | | | | | | |
| Aggravated Assault | F M | | 1 | | 2 | | | | | | | | |
| Burglary, Breaking & Entering | F M | 1 | 2 8 | | 1 | 1 | | | 1 | | | | |
| Larceny-Theft (except Auto Theft) | F M | 5 | 34 62 | | 2 | 1 | | | 3 | 1 2 | | | |
| Motor Vehicle Theft | F M | 1 | 1 1 | | 1 | | | | 3 | | | | |
| Other Assaults | F M | 1 3 | 11 60 | 1 1 | 4 8 | 1 3 | 1 | 6 | 2 | 3 | | | |
| Arson | F | | 00 | 1 | 0 | 3 | 1 | 0 | 2 | | | | |
| Forgery & | F | | | | | 1 | | | | | | | |
| Counterfeiting Fraud | F | | 2 | | | | | | | | | | |
| Embezzlement | F | | 3 | | | 2 | | | | | | | |
| Stolen Property: Buying, Receiving, Possessing | | | 1 | | | | | | | | | | |
| Vandalism Vandalism | F M | 1 | 1 3 9 | | 1 | | | | 1 | 1 | | | _ |
| Weapons: Carrying, Possessing, etc. | F M | 1 | 1 2 | | 1 | | | | 1 | 1 | | | |
| Prostitution & Commercialized Vice | F M | | | | | | | | | | | | |
| Sex Offenses | F M | | 1 | | | 1 | | | | 1 | | | |
| Drug Abuse Violations | F M | 3 | 17 44 | | 1 8 | 1 | | | 1 | | | | _ |
| Gambling | F M | | | | | | | | 1 | | | | _ |
| Offenses Against Family & Children | | | | | | 4 | | | | | | | _ |
| Driving Under the | F | 1 | 7 | | 2 | - | | | | 1 | | | |
| Influence | M | | 45 | | 8 | 4 | | 4 | | | | | |
| Liquor Laws | F M | 6 | 10 27 | 2 | 1 2 | | | | | | | | |
| Drunkenness | F M | | | | | | | | | | | | |
| Disorderly Conduct | F M | | 4 4 | 1 | 4 4 | | | 1 3 | | | | | _ |
| All Other Offenses | F | | 40 | - | 4 | | | | | 1 | | | |
| (Except Traffic) | M | 2 | 120 | | 20 | | | | | 3 | | | 3 |
| Curfew & Loitering | F M | | | | | | | | | | | | |
| Runaways | F M | | | | | | | | | | | | |
| Total | F | 13 | 134 | 2 | 17 | 0 5 | 0 | | 1 | 3 | 0 | | 0 |
| Grand Total | M | 14 27 | 391 525 | 3 5 | 58 75 | 0 13 0 18 | 1 1 | | 7 8 | 10 13 | 0 | | 3 |

| Aroostoo | k County | | | | | | Cu | mberla | nd County | 7 | | | | |
|---------------|----------|------------|-----------|------------|-----------|------------|----------|-----------|-----------|----------|----------|------------|----------|----------------|
| MDEA/Lq. Enf. | Aroosto | ok SP | Cumber | | | | Cape El | iz. PD | Falmou | th PD | Gorhan | | Portlar | |
| Juv. Adult | Juv. | Adult | Juv. | Adult | Juv. | Adult | Juv. | Adult | Juv. | Adult | Juv. | Adult | Juv. | Adult |
| | | 1 | | | | | | | | | | | | 1 |
| | | | | | | | | | | | | | | |
| | | | | 1 | | | | | | | | | | |
| | | 2 | | 1 | | | | | | | | 2 | | 13 |
| | | 2 | | 8 | | 2 | | | | | 1 | 4 | | 4 25 |
| | | | | | | | | | | | | 2 | 2 | 2 |
| | 1 | 7 2 | 1 | 13 | 1 | 5 | | | | 1 | 1 | 8 | | 38 13 |
| | 3 | 23 | 21 | 49 | 1 | 9 | 1 | 2 | | 1 | | 5 | 18 | 90 |
| | 1 | 8 35 | 7 10 | 31 59 | 23 26 | 65 54 | | 5 6 | | 4 6 | 5 7 | 29 23 | 2 4 | 123 243 |
| | 3 | 33 | 3 | 2 | 3 | 1 | | 0 | | 0 | / | 23 | 4 | 7 |
| | 3 | 2 | 4 | 3 | _ | 8 | | 2 | | _ | | 3 | 6 | 17 |
| | 5 5 | 12 78 | 10 20 | 39 133 | 2 2 | 15 47 | 2 | 6 | 1 | 3 12 | 2 7 | 22 39 | 4 5 | 93 383 |
| | | | | | | | | | | | 3 | | | 1 |
| | | 1 | 2 | 1 | 1 | | | | | | 5 | 2 | | 6 |
| | | 1 | | 2 | | 2 | | | | | | 1 | | 7 |
| | | 1 8 | | 5 11 | 2 | 3 4 | | 1 | | 1 | | 1 5 | | 15 20 |
| | | | | 3 | | • | | - | | | | | | |
| | | | | 2 | | | | 1 | | | | | | 6 |
| | | 4 | 1 | 6 | | | | 1 | | | 1 | 1 | | 16 |
| | 2 4 | 1 12 | 1 27 | 6 32 | 6 | 13 | | 1 | | 2 | 8 | 4 | 4 | 5 56 |
| | 7 | 12 | 21 | 32 | 0 | 13 | | 1 | | | 1 | - | 4 | 4 |
| | | 4 | | | | 2 | | | | | 1 | 1 | 1 | 85 |
| | | | | | | | | | | | | | | 2 7 |
| | 2 | | 1 | 1 | | 2 | 1 | 2 | | | 2 | - | | 4 |
| 18 | 3 | 8 | 3 | 16 17 | 7 | 15 | 1 | 6 | | 2 | 2 | 5 | | 37 |
| 42 | 2 | 21 | 4 | 73 | 16 | 46 | 14 | 18 | | 7 | 14 | 49 | 3 | 174 |
| | | | | | | | | | | | | | | |
| | | | | 2 | | | | | | | | | | 3 |
| | | 9 | | 34 | 1 | 39 | | 9 | | 12 | | 24 | | 40 |
| | 1 | 40 | 1 | 111 | 1 | 106 | 3 | 13 | 1 | 27 | | 69 | | 168 |
| | 2 | 4 7 | 5 8 | 1 22 | 4 8 | 12 40 | 1 | 3 4 | 1 | 1 1 | 10 5 | 54 75 | | 24 206 |
| | | · · | 3 | | | | | 2 | | - | | | | 200 |
| | | 6 | | 7 | | 4 | 1 | 14 | | | | 2 | | 39 |
| | 3 | 5 | 2 | 17 | 2 | 13 | | 1 | | 1 | | | 1 | 193 |
| 5 11 | 1 7 | 26 91 | 10 21 | 74 242 | 8 47 | 87 208 | 6 | 3 28 | | 8 27 | 4 8 | 43 152 | 5 | 156 879 |
| 11 | <u> </u> | /1 | 21 | 2-72 | -7/ | 200 | <u> </u> | 20 | | 21 | | 132 | | 017 |
| | | | 29 | | | | | | | | | | | |
| | | | 29 | | | | | | | | | | | |
| 0 23 0 53 | 11 37 | 78 343 | 70 152 | 236 791 | 48 113 | 241 561 | 2 27 | 29 98 | 0 3 | 32 85 | 25 60 | 186 449 | 8 | 581 |
| 0 53 0 76 | 48 | 343 421 | 222 | 1,027 | 161 | 802 | 27 | 98 127 | 3 | 117 | 85 | 635 | 47 55 | 2,629 3,210 |

| | | | | | | Cı | umberla | nd Coun | ity | | | | |
|---|----------|------------------|-------------------|----------------|-------------------|------------------|-----------------------|--------------|-----------------|---------------|-----------------|---------------|------------------|
| Offense Cotegowy | Corr | S. Portl Juv. | and PD Adult | Scarbo Juv. | ro' PD Adult | Westbr | | Bridg | ton PD Adult | | 'd PD Adult | | ort PD Adult |
| Offense Category Murder & Non-negligent | Sex F | Juv. | Adult | Juv. | Adult | Juv. | Adult | Juv. | Adult | Juv. | Adult | Juv. | Adult |
| Manslaughter | M | | | | | | 1 | | | | | | |
| Manslaughter by Negligence | F M | | | | | | | | | | | | |
| Forcible Rape | F M | | | | | | | | | | | | |
| Robbery | F M | | 5 6 | | 3 | 3 | 1 8 | | | | | | |
| Aggravated Assault | F M | 2 | 3 12 | | | 2 | 1 7 | 1 | 2 | 1 | 1 | | 1 1 |
| Burglary, Breaking & Entering | F M | 1 | 2 11 | | 7 | 8 | 3 10 | | 3 | 1 | 4 7 | | 1 |
| Larceny-Theft (except | F | 87 | 101 | 4 | 76 | 12 | 113 | 1 | 10 | 1 | 1 | 6 | 25 |
| Auto Theft) Motor Vehicle Theft | F | 30 | 97 | 11 | 62 | 18 | 111 | 1 | 14 | | 2 | 2 | 29 |
| Other Assaults | M F | 10 | 13 | | 5 | 14 | 44 | 1 | 6 | | 2 | 2 | 3 |
| Arson | M F | 6 | 66 | 2 | 32 | 15 | 121 | 1 | 20 | 2 | 10 | 6 | 7 |
| | M | | | | | | 1 | | | | | | |
| Forgery & Counterfeiting | F M | | | | 1 2 | | 1 7 | | | | 1 | | 1 8 |
| Fraud | F M | | 4 14 | | 8 | | 5 11 | | 2 | | 1 1 | | 8 |
| Embezzlement | F M | | 6 4 | | 1 | | 3 2 | | | | | | |
| Stolen Property: Buying, Receiving, Possessing | F | | 2 4 | | | | 2 | | | | | | |
| Vandalism | F M | 4 2 | 1 16 | 4 | 4 | 1 8 | 2 17 | 1 | 1 1 | 2 | 1 | 2 | 3 |
| Weapons: Carrying, | F | | 1 7 | | | 1 | 2 | 1 | | | | | |
| Possessing, etc. Prostitution & | M F | | / | | 2 | 1 | 29 1 | | 1 | | | | 3 |
| Commercialized Vice Sex Offenses | M F | | | | | | 1 | | | | | | |
| | M | | 2 | | | 1 | 1 | | | 1 | | | |
| Drug Abuse Violations | F M | 1 4 | 23 80 | 3 5 | 17 40 | 5 14 | 88 196 | 2 | 7 21 | 3 | 8 | 3 | 7 40 |
| Gambling | F M | | | | | | | | 1 | | | | |
| Offenses Against Family & Children | | | 1 | | | | | | 1 | | | | |
| Driving Under the | F | | 38 | 1 | 26 | | 21 | | 12 | 1 | 9 | | 12 |
| Influence | M | | 92 | | 81 | | 80 | | 35 | | 23 | | 35 |
| Liquor Laws | F M | 1 5 | 21 58 | 1 3 | 1 7 | 16 16 | 29 68 | 6 1 | 10 13 | 6 4 | 3 6 | | 1 5 |
| Drunkenness | F M | | | | | | | | | | | | |
| Disorderly Conduct | F M | 3 2 | 4 14 | 2 | 2 7 | 3 | 11 31 | | 2 3 | | 1 | | 2 4 |
| All Other Offenses | F | 8 | 41 | 1 | 45 | 6 | 116 | | 14 | | 7 | | 20 |
| (Except Traffic) Curfew & Loitering | M F | 4 | 109 | 4 | 135 | 30 | 309 | 2 | 48 | | 11 | 2 | 26 |
| Runaways | M F | | | | | 6 | | | | | | | |
| | M | | | | | | | | | | | | |
| Total Grand Total | F M | 114 56 170 | 266 594 860 | 10 31 41 | 184 386 570 | 58 122 180 | 442 1,013 1,455 | 8 9 17 | | 7 14 21 | 30 71 101 | 8 15 23 | 80 171 251 |

| Yarmou | | Windha | | US | ımberla M | Cumb' | d CCTF | MDEA | /Lq. Enf. | Cumber | rland SP | Frank | lin SO | n County Farming | ton PD |
|---------------|-----------|----------|-----------|------|--------------|-------|--------|------|-----------|---------|----------|--------|---------|-----------------------|-----------|
| Juv. | Adult | Juv. | Adult | Juv. | Adult | Juv. | Adult | Juv. | Adult | Juv. | Adult | Juv. | Adult | Juv. | Adult |
| | | | | | | | | | | | 1 | | | | |
| | | | | | | | | | | | | | | | |
| | | | 1 | | | | | | | | | | | | |
| | | | 1 2 | | | | | | | | | | | | 1 1 |
| | 1 | 2 | | | | | | | | | 1 | | 2 | | 3 |
| | 1 | 2 | 3 | | | | | | | | 1 | | 3 4 | | 1 |
| 1 | 4 | 5 | 6 17 | | | | | | | 6 | 4 2 | | 6 | 1 | 2 17 |
| 3 | 11 | 11 | 35 | | | | | | | | 6 | 1 | 8 | 7 | 23 |
| | | | 1 | | | | | | | | 1 | | 2 | | 1 |
| 3 | 5 11 | 7 | 13 41 | | 1 2 | | | | | 1 | 3 6 | 1 | 4 28 | 1 3 | 12 35 |
| | | | | | 1 | | | | | | | | | | |
| | 1 | | 1 | | | | | | | | 2 | | 1 | | 1 |
| | 1 | | 2 | | | | | | | | 2 | | 1 | | |
| | 2 | | 3 | | | | | | | | 4 | | | | 2 |
| | | | | | | | | | | | 2 | | | | |
| | | | | | | | | | | | 6 | | 1 | | 3 |
| 2 | | 1 3 | 3 11 | | 1 | | | | | 1 | 1 5 | | 1 9 | 9 | 2 18 |
| | 1 | | | | | | | | | | 4 | | 1 | | 3 |
| | | | | | | | | | | | | | | | |
| | | | | | | | | | | | | | | | |
| | 3 | | 2 | | | | 1 | | 13 | | 17 | 2 | 7 | 3 | 10 |
| 7 | 24 | 5 | 11 | | 6 | | | | 46 | 3 | 70 | | 23 | 9 | 29 |
| | | | 1 | | | | | | | | | | | | |
| | | | 1 3 | | 1 | | | | | | | | | | |
| | 22 23 | 1 | 19 28 | | 3 | | | | | | 13 53 | | 9 20 | | 17 56 |
| 4 6 | 1 9 | 4 4 | 3 10 | | 1 | | | | | | 3 | | 2 7 | 1 10 | 11 34 |
| U | , | | 10 | | 1 | | | | | | <u>J</u> | | , | 10 | 54 |
| | 1 | 4 | | | | | | | | | | | | | 1 |
| | 9 | 5 1 | 23 | | 2 2 | | 1 | | 2 | 1 | 1 16 | | 11 | 3 | 5 21 |
| 2 | 28 | 7 | 96 | | 6 | | 8 | | 8 | 2 | | | 60 | 6 | 127 |
| | | | | | | | | | | | | | | | |
| | 40 | | 00 | | | - | | | | | | | | | |
| 5 23 28 | 48 111 | 15 46 | 88 255 | 0 | 3 23 | 0 | 9 | 0 | 54 | 0 14 | 201 | 0 4 | 173 | 9 46 | 96 341 |
| 28 | 159 | 61 | 343 | 0 | 26 | 0 | 10 | 0 | 69 | 14 | 256 | 4 | 215 | 55 | 437 |

| - | | | | | | | Franklir | County | , | | | | |
|---|--------|----------|------------|--------|------------|------|----------|--------|-------|------|-----------|------|-------|
| Offense Cotegowy | Corr | Jay 1 | | Wilton | I | | ley PD | I | F PD | | assett PD | | |
| Offense Category Murder & Non-negligent | Sex | Juv. | Adult | Juv. | Adult | Juv. | Adult | Juv. | Adult | Juv. | Adult | Juv. | Adult |
| Manslaughter | M | | | | | | | | | | | | |
| Manslaughter by | F | | | | | | | | | | | | |
| Negligence | M | | | | | | | | | | | | |
| Forcible Rape | F M | | 1 | | 1 | | | | | | | | |
| Robbery | F | | 1 | | 1 | | | | | | | | |
| Robbery | M | | | | | | | | | | | | |
| Aggravated Assault | F | | | | | | | | | | | | |
| | M | 2 | 3 | | 2 | | | | | | | | |
| Burglary, Breaking & | F | | 0 | | 1 | | | | | | | | |
| Entering Larceny-Theft (except | M F | 4 | 8 | | 5 | | | | | | 1 | | |
| Auto Theft) | г М | 5 | 23 | | 14 | | | | | | 1 | | |
| Motor Vehicle Theft | F | | | | | | | | | | _ | | |
| | M | | 2 | | 3 | | | | | | | | |
| Other Assaults | F | 3 | 1 | 2 | 8 | | | | | | 1 | | |
| A | M | 4 | 18 | 2 | 35 | | 2 | | 1 | | | | |
| Arson | F M | | | | | | | | | | | | |
| Forgery & | F | | 1 | | | | | | | | | | |
| Counterfeiting | M | | 1 | | | | | | | | | | |
| Fraud | F | | 6 | | 1 | | | | | | | | |
| | M | | 2 | | | | | | | | | | |
| Embezzlement | F M | | | | | | | | | | | | |
| Stolen Property: Buying, | | | 1 | | | | | | | | | | |
| Receiving, Possessing | | | 3 | | | | | | | | | | |
| Vandalism | F | | 1 | | 2 | | | | | | | | |
| | M | | 2 | 1 | 5 | | | | 1 | | | | |
| Weapons: Carrying, | F | | 2 | | | | | | | | | | |
| Possessing, etc. Prostitution & | M F | | 2 | | 1 | | | | | | | | |
| Commercialized Vice | - | | | | | | | | | | | | |
| Sex Offenses | F | | | | | | | | | | | | |
| | M | | 1 | | | | 1 | | | | | | |
| Drug Abuse Violations | F | 1 | 8 | | 4 | | | | | | | | |
| G 11' | M | | 20 | | 13 | | | | 6 | | 1 | | |
| Gambling | F M | | | | | | | | | | | | |
| Offenses Against Family | | | | | | | | | | | | | |
| & Children | M | | | | | | | | | | | | |
| Driving Under the | F | | 3 | | 3 | | | | | | 2 | | |
| Influence | M | | 19 | | 11 | | 1 | | | | 15 | | |
| Liquor Laws | F M | 2 3 | 1 8 | 1 1 | 1 1 | | | | 1 2 | | 2 | | |
| Drunkenness | F | J | 1 | 1 | 1 | | | | | | | | |
| | M | | 1 | | | | | | | | | | |
| Disorderly Conduct | F | | | | | | | | | | | | |
| | M | | 1 | | | | | | | | 1 | | |
| All Other Offenses | F | 2 | 11 | 2 | 6 | | 1 | | 1 | | 2 | | |
| (Except Traffic) Curfew & Loitering | M F | 2 | 37 | 2 | 29 | | 1 | | 3 | | 3 | | |
| Curiew & Lonering | Г | | | | | | | | | | | | |
| Runaways | F | | | | | | | | | | | | |
| | M | | | | | | | | | | | | |
| Total | F | 10 | 38 | 3 | 26 | 0 | 0 | 0 | | 0 | 4 | 0 | |
| Grand Total | M | 16 26 | 151 189 | 6 9 | 120 146 | 0 | 5 5 | 0 0 | | 0 | 23 27 | 0 | |
| Granu 10tai | | 20 | 107 | 9 | 140 | U | 3 | U | 13 | U | 41 | U | U |

|] | Franklin | County | | | | | | | Hancocl | k County | | 1 | | 1 | |
|----------------|----------|-----------------|------------|----------------|------------|----------|------------------|---------|------------------|----------------|----------|--------|------------------|-------|------------------|
| MDEA/I Juv. | Lq. Enf. | Frankli Juv. | in SP | Hancoo Juv. | | | rbor PD Adult | Ellswo | orth PD Adult | Bucksp Juv. | ort PD | Mt. De | sert PD Adult | SW Ha | rbor PE Adult |
| Juv. | Adult | Juv. | Auuit | Juv. | Auuit | Juv. | Auuit | Juv. | Auuit | Juv. | Auuit | Juv. | Auuit | Juv. | Auuit |
| | | | | | | | | | | | | | | | |
| | | | | | 1 | | | | | | | | | | |
| | | 1 | | | | | | | | | | | | | |
| | | 1 | | | 1 | | | | | | | | | | |
| | | | | | 1 | | | | 2 | | | | | | |
| | | | | | 1 1 | | | | 1 | 2 | 3 4 | | | | |
| | | | 1 | | | 1 1 | 2 | | 2 | 2 | 1 9 | | | | |
| | | | 1 2 | | 1 | 1 | 6 | 3 | 18 | 2 | 12 | | | | |
| | | 1 | 11 | | 3 | | 5 | 1 | 25 | 5 | 4 | | 4 | | 2 |
| | | | 1 | | | | | | | | 4 | | | | |
| | | 1 | 8 11 | | 15 39 | | 5 10 | 2 1 | | 1 1 | 2 3 | | 1 3 | | 2 |
| | | 1 | | | 37 | | 10 | 1 | 17 | 1 | | | | | 7 |
| | | | 2 2 | | | | | | | | 1 | | | | |
| | | | 1 | | 2 | | | | 1 | | 4 | | | | |
| | | | 2 | | | | 1 | | 1 2 | | 1 | | | | |
| | | | | | | | | | | | | | | | |
| | | | 1 | | 1 | | 2 | | 1 | | | | | | |
| | | | 1 | | 5 | | 1 | | 2 | | | | | | |
| | | | 2 6 | 2 | 2 11 | | 4 | 2 | 1 2 | 1 | 1 5 | | 1 | | |
| | | | | | | | | | | | 2 | | | | |
| | | | 1 | | 3 | | | | 1 | | | | 1 | | |
| | | | 1 | | | | | | | | | | | | |
| | | | 1 | | 3 | | | | 1 | | 3 | | | | |
| | 3 | 2 2 | 12 63 | 4 | 4 32 | 1 | 4 10 | 6 | 23 53 | 3 | 9 24 | 2 | 6 | | |
| | 3 | | 03 | | 32 | 1 | 10 | 0 | 33 | 3 | 24 | | 0 | | |
| | | | | | | | | | | | | | | | |
| | | | | | | | | | | | | | 1 | | |
| | | | 2 11 | | 9 34 | | 37 60 | | 25 41 | | 6 7 | | 3 7 | | 1 6 |
| | | 1 | 2 | 7 | 12 | 2 | 1 | 3 | 11 | 2 | 1 | | | | |
| | | 1 | 4 | 7 | 59 | 1 | 4 | 2 | 31 | 4 | 10 | | 2 | | |
| | | | | | | | | | | _ | | | | | |
| | | | 1 1 | | 3 4 | | 2 14 | | 2 12 | 2 8 | 5 6 | | | | 3 |
| | 1 4 | 1 | 10 27 | | 3 | 7 | 18 | 1 | | | | | 1 | | 15 |
| | 4 | | 21 | | 11 | | 57 | | 103 | | | | 1 | | 13 |
| | | | | | | | | | | | | | | | |
| 0 | 1 7 | 4 6 | 42 145 | 7 13 | 53 208 | 3 | | 9 12 | | 5 26 | 43 85 | 0 | 5 | | |
| 0 | 8 | 6 10 | 145 187 | 13 20 | 208 261 | 10 13 | 171 244 | 21 | 414 | 31 | 128 | 2 2 | 26 31 | 0 | 35 |

| | | | | | | | Hancocl | County | 7 | | | | |
|--------------------------------------|--------|----------------|------------------|---------------------------|------------------|----------------|-----------------|----------------|------------------|---------------|-------------------|---------------|-----------------|
| Offense Category | Sex | Goulds Juv. | boro PD Adult | Swan ² Juv. | s I. PD Adult | Winter Juv. | H'r PD Adult | Hancoo Juv. | ek CCTF Adult | MDEA/ Juv. | Lq. Enf. Adult | Hance Juv. | ock SP Adult |
| Murder & Non-negligen | | Juv. | Auuit | Juv. | Adult | Juv. | Auuit | Juv. | Auuit | Juv. | Adult | Juv. | Addit |
| Manslaughter | M | | | | | | | | | | | | 1 |
| Manslaughter by | F | | | | | | | | | | | | |
| Negligence Forcible Rape | M F | | | | | | | | | | | | |
| Torcioic Rape | M | | | | | | | | | | | | |
| Robbery | F | | | | | | | | | | | | |
| A compared A coult | M F | | | | | | | | | | | | |
| Aggravated Assault | Р | | | | | | | | | | | 1 | 3 |
| Burglary, Breaking & | F | | | | | | | | | | | | 1 |
| Entering | M | | | | 1 | | | | | | | | 10 |
| Larceny-Theft (except Auto Theft) | F M | | | | | | 1 | | | | | 2 | 3 6 |
| Motor Vehicle Theft | F | | | | | | 1 | | | | | | 0 |
| | M | | | | | | | | | | | | 4 |
| Other Assaults | F | | | | | | 2 | | | | | | 7 |
| Arson | M F | | | | | | 2 | | | | | 1 | 33 |
| Alson | М | | | | | | | | | | | | |
| Forgery & | F | | | | | | | | | | | | |
| Counterfeiting | M | | | | | | | | | | | | |
| Fraud | F M | | | | 1 | | | | | | | | 2 |
| Embezzlement | F | | | | | | | | | | | | |
| | M | | | | | | | | | | | | |
| Stolen Property: Buying, | | | | | | | | | | | | | |
| Receiving, Possessing Vandalism | F F | | | | | | | | | | | | 1 2 |
| vandansin | M | | | | | | | | | | | 1 | 3 |
| Weapons: Carrying, | F | | | | | | | | | | | | |
| Possessing, etc. | M | | | | | | | | | | | | |
| Prostitution & Commercialized Vice | F M | | | | | | | | | | | | |
| Sex Offenses | F | | | | | | | | | | | | |
| | M | | | | | | | | | | | 1 | |
| Drug Abuse Violations | F M | | | | | | | | | 2 | 10 27 | 3 | 1 9 |
| Gambling | F | | | | | | | | | 2 | 21 | 3 | 9 |
| | M | | | | | | | | | | | | |
| Offenses Against Family | | | | | | | | | | | | | |
| & Children Driving Under the | M F | | | | | | | | | | | | 0 |
| Influence | г М | | 6 | | | | 1 | | | | | | 8 34 |
| Liquor Laws | F | | - | | | | | | | | | | 3 |
| | M | | | | | | | | | | | 1 | 9 |
| Drunkenness | F M | | | | | | | | | | | | |
| Disorderly Conduct | F | | | | | | | | | | | | 1 |
| | M | | 1 | | | | | | | | | | 2 |
| All Other Offenses | F | | 2 | | | | | | 1 | | 1 | | 20 |
| (Except Traffic) Curfew & Loitering | M F | | 13 | | | | | | | | 4 | | 29 |
| Curiew & Loitering | М | | | | | | | | | | | | |
| Runaways | F | | | | | | | | | | | | |
| Th. 4 - 1 | M | | | | • | • | • | | | | 11 | | 20 |
| Total | F M | 0 | | 0 | | 0 0 | 0 4 | 0 0 | | 0 2 | 11 31 | 0 10 | 30 145 |
| Grand Total | | 0 | | 0 | | 0 | 4 | 0 | | 2 | 42 | 10 | 175 |

| | ao 1 | | | | | | Kennebe | c County | 7 | | | 1.5.5 | | | |
|-----------------|-------------|----------------|----------------|----------------|-----------------|----------------|------------------|----------------|-------------------|----------------|----------------|-------|------------------|---------------|----------------|
| Kennebe Juv. | | August Juv. | ta PD Adult | Gardir Juv. | ier PD Adult | Hallov Juv. | well PD Adult | Watery Juv. | ville PD Adult | Oaklaı Juv. | nd PD Adult | Monmo | outh PD Adult | Winsl Juv. | ow PD Adult |
| | | | 2 | | | | | | 1 | | | | | | |
| | | | | | | | | | 1 | | | | | | |
| | | | 1 1 | | | | | | | | 1 | | | | |
| | 1 | | 1 1 11 | 1 | | | | | 3 3 | | 1 | | | | |
| | 1 1 1 | | 1 13 | 1 | 1 | | | 1 | | 2 | | | 1 | | |
| | 4 | | 5 | | 1 | | | 1 | 5 | 2 | 1 | | 1 | | |
| 2 | 20 9 | 22 | 17 131 | 1 2 | 13 | | 1 | 2 18 | 15 127 | 3 2 | 5 7 | 1 | 2 | 3 | 3 |
| 15 | 23 | 19 | 123 | 6 | 15 | 1 | 4 | 21 | 102 | 3 | 18 | 2 | 2 | 9 | 13 |
| 2 | 2 | 3 | 3 | | 2 | | | 1 | 2 | | 4 | | 1 | 3 | |
| 2 3 | 12 51 | 6 4 | 40 111 | 1 4 | 2 17 | | 2 2 | 7 8 | 37 78 | 1 5 | 1 14 | 3 | 1 11 | 1 5 | 7 19 |
| | | 3 | 1 | | | | | 2 | | | | | | | |
| | 3 | | 2 5 | | | | | | 1 | | 1 | | | | 1 |
| | 13 | | 7 | 4 | 1 | | | | 5 | | 1 | | 1 | | 1 |
| | 4 | 1 | 19 | 1 | 4 | | | | 4 | | 1 | | 1 | | 1 |
| | | | 3 2 | | | | | | | | | | | | |
| 1 | 2 | | 3 10 | | 1 | | | 4 | 7 | | 1 | | | 1 | 2 |
| 8 | 13 | 2 | 34 | 2 | 4 | | 2 | 8 | 33 | 3 | 4 | | 2 | 9 | |
| | 4 | 2 | 1 5 | | | | | | 1 3 | | | | | | |
| | | | | | | | | | | | | | | | |
| 1 | 4 | 1 | 4 | | | | | 2 | 3 | 1 | | | | | |
| 1 | 6 | | 16 | 2 | 3 10 | | | 2 | | 3 4 | 3 5 | 1 | | 1 | 7 |
| 4 | 23 | 8 | 33 | 3 | 10 | | | 3 | 33 | 4 | 3 | 1 | 5 | 1 | 22 |
| | | | | | | | | | | | | | | | |
| | 1 12 | | 35 | | 1 | | 4 | 1 | 1 82 | | 14 | | 4 | | 24 |
| | 27 | 9 | 72 12 | 1 | 15 | | 7 | 11 | 135 | 2 | 14 | 1 | 15 | 1 | 64 |
| 6 7 | 18 | 11 | 20 | 8 | 3 | | | 26 | | 3 5 | 13 | 1 | 1 | 1 4 | |
| | | | | | | | | | 2 5 | | 1 | | | | |
| 1 | 1 6 | 2 | 13 25 | | 2 2 | | 1 | | 10 40 | 4 | 2 2 | | | | 1 4 |
| 3 13 | 70 167 | 6 12 | 135 417 | 1 | 13 37 | | 2 11 | 5 14 | 87 | 1 10 | 28 46 | 1 | 18 42 | 3 10 | 18 |
| 15 | 10/ | 12 | 41/ | 1 | 31 | | 11 | 14 | 210 | 10 | 40 | | 42 | 10 | 13 |
| | | | | | | | | | | | | | | | |
| 15 58 | 140 368 | 46 66 | 415 922 | 5 28 | 41 114 | 0 | | 50 87 | | 10 40 | 67 128 | 2 7 | 27 85 | 6 44 | |
| 73 | 508 | 112 | 1,337 | 33 | 155 | 1 | | 137 | 1,261 | 50 | 195 | 9 | 112 | 50 | |

| | | Winth | ron PD | Clint | on PD | | c County | | /Lq. Enf. | Kenne | bec SP | Knox (| County x SO |
|---|----------|---------|-----------|-------|---------|------|----------|------|-----------|----------|------------|----------|----------------|
| Offense Category | Sex | | Adult | Juv. | Adult | Juv. | Adult | Juv. | Adult | Juv. | Adult | Juv. | Adult |
| Murder & Non-negligent Manslaughter | t F M | | | | | | | | | | | | |
| Manslaughter by Negligence | F M | | | | | | | | | | | | |
| Forcible Rape | F M | | 1 | | | | 1 | | | | | | |
| Robbery | F M | | | | | | | | | | 2 | | 2 |
| Aggravated Assault | F M | | 1 | | 3 | | | | | 1 | 1 6 | | 1 5 |
| Burglary, Breaking & Entering | F M | | | | 1 | | | | | 1 | 5 11 | 3 | 1 17 |
| Larceny-Theft (except Auto Theft) | F M | 1 2 | 5 21 | | 6 | | | | | 1 1 | 9 26 | | 7 24 |
| Motor Vehicle Theft | F M | | 1 | | | | | | | | 2 | 2 | 2 |
| Other Assaults | F M | 2 | 1 12 | 3 | 2 10 | | | | | 5 5 | 25 47 | 5 2 | 21 43 |
| Arson | F M | | 12 | 3 | 10 | | | | | 2 | 2 | | 43 |
| Forgery & | F M | | | | | | | | | | 2 2 2 | | 1 |
| Counterfeiting Fraud | F | | 1 1 | | 1 | | | | | | 1 | | 1 1 2 |
| Embezzlement | F | | 1 | | | | | | | | 10 | | 3 |
| Stolen Property: Buying, | | | | | | | | | | 1 | 2 | | 2 |
| $\frac{Receiving, Possessing}{Vandalism}$ | F | | | | | | | | | | 1 | | 4 |
| Weapons: Carrying, | F | | 2 | | 2 | | | | | 7 | 11 | 1 | 18 |
| Possessing, etc. Prostitution & | F | | 2 | | | | | | | | 2 | | 1 |
| Commercialized Vice Sex Offenses | F | | | | | | 1 | | | | | | |
| Drug Abuse Violations | M F | | 3 | | 3 | | 1 | | 9 | 1 | 17 | 1 | 15 |
| Gambling | M F | 1 | 8 | | 3 | | | 1 | 27 | 4 | 73 | 3 | 35 |
| Offenses Against Family | M F | | 1 | | | | | | | | | | 1 |
| & Children Driving Under the | M F | | 3 | | 2 | | | | | | 21 | | 2 16 |
| Influence Liquor Laws | M F | 1 | 16 1 | 1 | 8 | | | | | 1 | 64 3 | 1 | 39 7 |
| Drunkenness | M F | 1 | 2 | 3 | 2 | | | | | 5 | 13 | 2 | 23 |
| Disorderly Conduct | M F | | 1 | | | | | | | | 2 | | 2 |
| All Other Offenses | M F | 2 | 6 4 | | 1 | | | | 2 | 1 | 11 9 | 1 | 6 82 |
| (Except Traffic) Curfew & Loitering | M F | 2 | 26 | | 8 | | 4 | | 1 | 3 | 60 | 3 | 196 |
| Runaways | M F | | | | | | | | | | | | |
| Total | M F | 4 | 20 | 1 | 8 | 0 | 0 | 0 | 11 | 9 | 98 | 7 | 163 |
| Grand Total | M | 8 12 | 99 119 | 6 | 44 | 0 | 7 | 1 | 28 | 34 43 | 348 446 | 17 24 | 422 585 |

| Camdo Juv. | en PD | Rockla | and PD Adult | Thomas | ston PD Adult | Knox (Rockp | County ort PD Adult | Knox | CCTF Adult | MDEA | /Lq. Enf. Adult | Kno | x SP Adult | Linco | County oln SO Adult |
|---------------|----------|----------|-----------------|---------|------------------|-----------------|---------------------------|------|---------------|------|--------------------|--------|---------------|----------|---------------------------|
| Juv. | Auuit | Juv. | Auuit | Juv. | Aduit | Juv. | Auuit | Juv. | Adult | Juv. | Auuit | Juv. | | Juv. | Auuit |
| | | | | | | | | | | | | | 1 | | |
| | | | | | | | | | | | | | | | |
| | | | | | | | | | | | | | 1 | | |
| | 1 | 1 | | | | | | | | | | | | | |
| | 1 | | 1 2 | | | | 1 | | | | | | | | 2 10 |
| | | | | | | 2 | | | | | | | | | 2 |
| | 5 | 2 | 3 16 | 1 | | 2 | 2 | | | | | | 2 | | 26 6 |
| 1 | 4 | | 20 | | 4 | 2 | 1 | | | | | 1 | 2 | 4 | 26 |
| | 2 | 1 | | 2 | 2 | | 3 | | | | | 1 | 2 | | 2 |
| | 3 6 | 1 | 13 10 | 2 | 3 7 | 2 | 7 | | | | 1 | 1 | 3 4 | 2 | 11 31 |
| | | 1 | 1 | | | | | | | | | | | | |
| | | | | | | | | | | | | | 1 | | 2 |
| | | | 3 | | | | | | | | | | | | 5 |
| | | | 3 | | | | | | | | | | 1 | 1 | 3 |
| | | | | | | | | | | | | | | | |
| | | | | | | | | | | | | | | | 2 |
| | | 2 | 6 | 3 | 3 | | 1 | | | | | 1 | 1 | 1 2 | 2 17 |
| | | | 5 | | | | 2 | | | | 1 | | | | |
| | | | | | | | | | | | | | | | |
| | | | | | | | | | | | | | | | |
| 1 | 1 | | 5 10 | | 5 | | 3 | | | | 13 | | 8 | | 3 |
| 2 | 9 | | 20 | | 6 | 1 | 7 | | | | 45 | 1 | 41 | 2 | 17 |
| | | | | | | | | | | | | | | | |
| | 1 | | 3 | | | | | | | | | | | | |
| | 3 13 | | 15 36 | | 3 8 | 1 | 3 16 | | | | | | 3 10 | 2 | 21 54 |
| 3 | 1 | 2 | 2 | 5 | | 1 | | | | | | | | 7 | 7 |
| | 7 | 3 | 5 | 3 | 8 | | 3 | | | | | | 5 | 7 | 18 |
| | 1 | | 6 | | | | | | | | | | | | 3 |
| | 7 | | 28 | _ | | | | | | | | | | | 10 |
| 1 1 | 6 22 | 2 | 61 154 | 2 1 | | 2 | 3 17 | | 1 | | 1 | 2 1 | | 1 | 39 139 |
| | | | | | | | | | | | | | | | |
| | | | | | | | | | | | | | | | |
| 5 5 | 21 | 5 | | 13 | 13 | 1 | 12 | 0 | | | | 4 | 25 | 8 | |
| 5 10 | 72 93 | 10 15 | 300 429 | 4 17 | 51 64 | 10 11 | 60 72 | | | 0 0 | 48 61 | 3 7 | 82 107 | 21 29 | 357 458 |

| Manslaughter Mans | | | D411 | II DE | - | -44. PP | | Lincoln | | 4 DP | L. COTTE | | MDD + | /r . P 1 |
|--|------------------------|--------|------|-------|-------|---------|----|---------|---|------|----------|-------------|-------|-------------------|
| Murder & Non-negligent F | Offense Category | Sex | | | | | | | | | | Adult | Juv. | /Lq. Enf Adult |
| Manslaughter by F Negligence M | Murder & Non-negligent | | | | | | | | | | | | | |
| Forcible Rape | Manslaughter by | | | | | | | | | | | | | |
| M | | | | | | | | | | | | | | |
| Aggravated Assault | Robbery | | | | | | | 1 | | | | | | |
| Burglary, Breaking & F | Aggravated Assault | | | 1 | | 2 | | | | 3 | | | | |
| Larceny-Theft (except F 1 3 3 1 4 4 Auto Theft) M 9 7 6 10 1 5 M Motor Vehicle Theft F | | F | | | | | | | 1 | | | | | |
| Motor Vehicle Theft | Larceny-Theft (except | F | | 1 | | | 6 | 1 | | 4 | | | | |
| Other Assaults F 4 6 1 9 1 1 2 7 Arson F M 1 6 1 9 1 15 2 7 Arson F M 1 9 1 15 2 7 Founterfeiting M 2 1 2 2 1 | | F | | | | | | | 1 | 1 | | | | |
| Arson F | Other Assaults | F | 1 | | 1 | | 4 | 6 | | 2 | | | | |
| Forgery & F | Arson | F | 1 | U | 1 | 7 | 1 | | 2 | , | | | | |
| Fraud | | F | | | | | | | | 1 | | | | |
| Embezzlement | | F | | | | | | 1 | | | | | | |
| Stolen Property: Buying, F Receiving, Possessing M Wandalism F | Embezzlement | F | | 1 | | 4 | | 1 | | 3 | | | | |
| Vandalism F M 1 2 3 11 3 Weapons: Carrying, Possessing, etc. M 1 3 1 1 3 1 6 1 5 5 4 1 3 3 4 1 3 3 4 1 3 3 4 1 3 3 4 1 3 3 4 1 3 3 4 1 3 4 1 3 4 1 3 4 1 <td></td> <td>F</td> <td></td> | | F | | | | | | | | | | | | |
| Weapons: Carrying, Possessing, etc. F 1 3 1 3 1 3 1 3 4 1 3 4 1 3 4 1 3 4 1 3 4 1 3 4 1 3 4 1 3 4 1 3 4 1 3 4 1 3 4 1 3 4 1 3 4 1 1 3 4 1 | | F | | | | | | | | | | | | |
| Prostitution & F | | F | | | | | | | | 3 | | | | |
| Commercialized Vice M | | | | | | 1 | 1 | 1 | | | | | | |
| Drug Abuse Violations | Commercialized Vice | | | | | | | | | | | | | |
| M 2 19 2 3 1 6 1 5 | Jen Grienses | M | | | | | | | | | | | | |
| M | Orug Abuse Violations | | 2 | 19 | 2 | | 1 | | | | | | | 8 11 |
| Offenses Against Family & Children F 6 9 2 6 Driving Under the Influence F 6 9 2 6 Influence M 24 11 1 19 16 Liquor Laws F 1 2 1 2 1 4 Drunkenness F M M 2 1 4 4 4 1 | Gambling | | | | | | | | | | | | | |
| Driving Under the Influence F 6 9 2 6 Liquor Laws F 1 2 1 2 Liquor Laws F 1 2 1 2 M 6 3 4 2 1 4 Drunkenness F M 1 | | F | | | | | 1 | 2 | | | | | | |
| Influence | | | | 6 | | 9 | 1 | | | 6 | | | | |
| M 6 3 4 2 1 4 Drunkenness F M M Image: Conduct of the conduct | | | | | | _ | 1 | | | | | | | |
| Drunkenness F M Image: square problem of the problem | Liquor Laws | | | | 3 | | 2 | 1 | | | | | | |
| Disorderly Conduct F 1 2 2 2 2 All Other Offenses F 4 7 3 15 14 (Except Traffic) M 1 30 1 33 4 54 3 31 Curfew & Loitering F M M Image: Condition of the condition of | Drunkenness | F | | | | | | | | | | | | |
| All Other Offenses F 4 7 3 15 14 (Except Traffic) M 1 30 1 33 4 54 3 31 Curfew & Loitering F M Runaways F M Total F 0 18 0 32 7 34 3 35 0 | Disorderly Conduct | F | | | | 2. | | | | 1 | | | | |
| (Except Traffic) M 1 30 1 33 4 54 3 31 Curfew & Loitering F M Image: Curfew & Curf | All Other Offenses | | | | | | 3 | | | 14 | | | | |
| M Runaways F M Total F 0 18 0 32 7 34 3 35 0 | (Except Traffic) | M | 1 | 30 | 1 | | | | 3 | | | 4 | | 2 |
| M Total F 0 18 0 32 7 34 3 35 0 | | M | | | | | | | | | | | | |
| | | M | | | | | | | | | | | | |
| M 4 101 7 78 22 135 8 83 0 Grand Total 4 119 7 110 29 169 11 118 0 | | F M | 4 | 101 | 7 | 78 | 22 | 135 | 8 | 83 | 0 | 0 4 4 | 0 | 13 |

| Lincoln Co | ounty | | | | | | | Oxford | County | | | | | | |
|------------|---------|--------|-----------|---------|-----------|---------|--------|--------|---------|---------|----------------|---------|---------|---------|----------|
| Lincoln | SP | Oxfor | | Rumfo | | | eld PD | Mexi | co PD | Norw | ay PD Adult | Pari | s PD | Fryebu | irg PD |
| Juv. A | aurt | Juv. | Adult | Juv. | Adult | Juv. | Adult | Juv. | Adult | Juv. | Adult | Juv. | Adult | Juv. | Adult |
| | | | | | | | | | | | | | | | |
| | | | | | | | | | | | | | | | |
| | | | | | | | | | | | | | | | |
| | | | | | | | | | 3 | | | | | | |
| | | | | | | | | | | | | | | | 1 |
| | | | | | | | | | | | | | | | |
| | | | 1 | 1 | | | 1 | 1 | 2 | 1 | 1 | | 1 | | 1 |
| | 1 | | 10 | 1 | 4 | | 1 | 1 | 4 | 4 | 4 | | 1 | | 1 |
| | | | 5 10 | 2 | 3 8 | 3 | 2 | 3 | 2 7 | 1 | 10 19 | 2 | 5 4 | | 4 5 |
| | | | 10 | | 0 | 3 | | 3 | / | 1 | 19 | | 4 | | 3 |
| | | | | | | | | | | | | | | | 1 |
| | 1 2 | 1 | 4 18 | 1 3 | 4 16 | | 1 | 1 | 5 21 | | 5 11 | 2 3 | 4 13 | | 8 14 |
| | | | 10 | | 10 | | | | | | | | | | |
| | | | | 2 | | | | | | | | | | | |
| | | | | | | | | | 2 | | | | | | |
| | | | 1 | | | | 1 | | | | | | | | 6 6 |
| | | | 1 | | | | 1 | | | | | | | | 0 |
| | | | | | | | | | | | | | | | |
| | | | 1 | | | | | | 3 | | 2 | | 1 | | |
| | | | | | | | | | | | | | | | |
| | | | | | | | | | 3 | | | 1 | 1 | | 2 |
| | | | 2 | | | | | | 1 | | | 1 | | 2 | 4 |
| | | | | | | | | | | | | | | | |
| | | | | | | | | | | | | | | | |
| | | | 5 | | 2 | | | | 1 | | | | 1 | | |
| | 4 | 1 | 2 7 | 2 | 8 9 | | 2 2 | | 6 7 | 3 | 9 24 | 1 3 | 3 8 | 1 4 | 11 43 |
| | - | | | | | | | | | | | | | | |
| | | | | | | | | | 1 | | | | | | |
| | | | 1 | | | | | | 1 | | | | | | |
| | 2 | | 8 37 | | 5 18 | | 2 7 | | 3 | 1 | 9 | | 4 17 | 1 | 10 |
| | 2 | | 2 | 1 | 10 | 6 | | | 6 | 1 | 16 | 2 | | 5 | 19 51 |
| | | 1 | 8 | | 5 | 9 | | | 2 | | 7 | _ | 3 | 4 | |
| | | | 1 | | | | | | | | | | | | |
| | | | 9 | | 2 | | 2 | | 1 | | 4 | | 1 | | |
| | 1 | | 26 16 | 1 | 11 | 1 | 5 | | 9 | 2 | 20 | 1 | 7 | | 6 |
| | 1 1 | | 35 | 3 | 34 | 9 | 17 | 1 | | 5 | 58 | 1 | | 5 | 27 |
| | | | | | | | | | | 2 | | | | | |
| | | | | | | | | | | 3 | | | | | |
| | | | | | • | | ء ند | _ | | | | _ | | | |
| 0 0 | 2 10 | 0 3 | 47 162 | 3 13 | 26 107 | 7 21 | 41 | 7 | 96 | 4 17 | 161 | 5 12 | 72 | 7 15 | 198 |
| 0 | 12 | 3 | 209 | 16 | 133 | 28 | 55 | 7 | 125 | 21 | 223 | 17 | 97 | 22 | 298 |

| | | Oxfor | "I DD | 0.6 | | | | | | | | | |
|--|----------|--------|-----------|------|--------|------|----------|----------|------------|-----------|------------|-----------|----------------|
| | a | | | | CCTF | | Lq. Enf. | Oxfor | | | cot SO | | or PD |
| X 1 0 X 1' 4 | Sex | Juv. | Adult | Juv. | Adult | Juv. | Adult | | Adult | Juv. | Adult | | Adult |
| Murder & Non-negligent Manslaughter | M | | | | | | | 1 | | | | 1 | 3 |
| Manslaughter by | F | | | | | | | | 1 | | | | |
| Negligence | M | | | | | | | | | | | | |
| Forcible Rape | F M | | | | | | | | 1 | | | | 2 |
| Robbery | F | | | | | | | | 1 | | 1 | | 1 |
| Robbery | M | | | | | | | | 1 | | 4 | 2 | 13 |
| Aggravated Assault | F | | | | | | | | | | _ | | 3 |
| Dunalami Dunalrina (- | M | | | | | | | | 5 | | 2 | | 12 |
| Burglary, Breaking & Entering | F M | | 2 | | | | | 3 | 7 | 4 | 3 29 | 3 | 4 21 |
| Larceny-Theft (except | F | 3 | 12 | | | | | | 2 | 2 | 15 | 31 | 240 |
| Auto Theft) | M | 4 | 11 | | | | | 1 | 12 | 8 | 49 | 23 | 256 |
| Motor Vehicle Theft | F | | | | | | | 2 | 1 | 1 | 1 | 1 | 1 |
| Other Assaults | M F | | 2 | | | | | 3 4 | 8 | 6 | 6 | 1 15 | 5 |
| Other Assaults | M | | 7 | | | | | 2 | 27 | 9 | 88 | 7 | 264 |
| Arson | F | | | | | | | | | | | | |
| | M | | | | | | | 1 | | | | 1 | 1 |
| Forgery & Counterfeiting | F M | | | | | | | | 3 | | 4 | | 9 9 |
| Fraud | F | | | | | | | | | | | | 16 |
| | M | | | | | | | | | | 8 | | 36 |
| Embezzlement | F | | | | | | | | 1 | | | | |
| Stolen Property: Buying, | M F | | 1 | | | | | | 1 2 | | | | 8 |
| Receiving, Possessing | | | 1 | | | | | 1 | 3 | 2 | 5 | | 10 |
| Vandalism | F | | | | | | | | 1 | 3 | 3 | 1 | 12 |
| | M | | | | | | | 4 | 4 | 11 | 22 | 14 | 55 |
| Weapons: Carrying, Possessing, etc. | F M | | | | | | | | 7 | | 4 | | 2 18 |
| Prostitution & | F | | | | | | | | , | | - | | |
| Commercialized Vice | M | | | | | | | | | | | | |
| Sex Offenses | F | | | | | | | | | | | | 2 |
| B 41 77 1 1 | <u>M</u> | | 1 | | | | | | | | 8 | | 23 |
| Drug Abuse Violations | F M | | 2 3 | | | | 2 12 | 2 | 12 35 | 5 | 16 68 | 3 | 42 84 |
| Gambling | F | | | | | | 12 | | 33 | | - 00 | | |
| | M | | | | | | | | | | | | |
| Offenses Against Family | | | | | | | | | 1 | | | | 2 |
| & Children Driving Under the | M F | | 3 | | | | | | 10 | | 20 | | 39 |
| Influence | M | | 8 | | | | | | 34 | | 55 | 1 | 81 |
| Liquor Laws | F | | 2 | | | | | | 4 | 1 | 7 | 4 | 1 |
| | M | | 5 | | | | | 2 | 11 | 4 | 16 | 9 | 21 |
| Drunkenness | F M | | | | | | | | | | | | |
| Disorderly Conduct | F | | 2 | | | | | | 1 | | 4 | 1 | 31 |
| • | M | | 15 | | | | | | 1 | 2 | 12 | 3 | 145 |
| All Other Offenses | F | | 8 | | | | _ | 1 | 5 | | 49 | | 83 |
| (Except Traffic) | M | 1 | 24 | | 1 | | 2 | 4 | 43 | 14 | 161 | 11 | 374 |
| Curfew & Loitering | F M | | | | | | | | | | | | |
| Runaways | F | | | | | | | | | 16 | | | |
| | M | | | | | | | | | 24 | | | |
| Total | F | 3 | 32 | 0 | 0 | 0 | I | 5 | 53 | 29 | 140 | 52 78 | 576 |
| Grand Total | M | 5 8 | 77 109 | 0 | 1 1 | 0 0 | I | 23 28 | 200 253 | 86 115 | 541 681 | 78 130 | 1,433 2,009 |

| D. | DD | D. 4 | . DD | T * 1 | DD | | Penobsco | t County | y DD | TT | ı nn | 134:11: | 1 4 DD | IE 341 | . 1 .4 DI |
|-------------------------|------------|---------------|-----------|----------------|---------------|----------|----------------|----------|---------------|---------------|----------|---------|----------|-----------------|------------|
| Brewer Juv. <i>A</i> | Adult | Dexte Juv. | | Lincol Juv. | n PD Adult | | wn PD Adult | Juv. | o PD Adult | Hampo Juv. | Adult | Juv. | Adult | E. M'ne Juv. | Adult |
| | | | | | | | | | | | | | | | |
| | | | | | | | | | | | | | | | |
| | | | | | | | | | | | | | | | |
| | | | | 1 | | | | | | | | | | | |
| | 1 | | | | | | 2 | | | | | | | | |
| | | | | 1 | 1 | | 1 1 | | 2 | | | | 1 1 | | |
| | 6 7 | | 1 1 | 2 | 5 | 1 | 2 10 | 1 | | 2 | 1 2 | | 1 | | 1 |
| 9 | 63 | | 7 | 5 | 14 | | 8 | 1 | 10 | | 5 | | 1 | | |
| 4 | 51 | | 2 | 5 | 23 | 1 | 13 | 2 | 20 | 5 | 5 | 1 | 2 | | 2 |
| 1 | 6 | | 2 | 1 | 3 | 2 | 2 | 2 | 5 | | 3 | | 4 | 1 | 1 |
| 1 | 12 | | 2 15 | 1 | 9 | 2 4 | 26 | 2 2 | 9 | | 5 | | 11 | 1 | ϵ |
| | | | 1 | | | | | | | 2 | | | | | |
| | | | 1 1 | | | | 1 | 1 2 | 9 19 | | | | 1 | | |
| | | | 1 | | 3 | | 1 | | 2 | | | | | | 1 |
| | | 1 | 1 | 1 | 4 | | | | 2 | | 1 | | | | 1 |
| | 1 | | | | | | | | | | | | | | |
| 1 | - 1 | | | | | 1 | 2 | | 1 | | | | | | |
| | | 1 | | 4 | 3 15 | 2 | 3 7 | 2 | 1 4 | | 1 | | 3 | | 4 |
| | 1 1 | | | | 1 | | 2 | | | | | | | | |
| | 3 | | | | | | | 2 | | | | | | | |
| | 1 | | | | | | | | | | | | | | |
| 2 | 26 | | 1 | | 3 | 1 | 8 | | 3 | | 3 | | | 1 | 7 |
| 1 | 51 | | 11 | 3 | 12 | 3 | 46 | 5 | 20 | 11 | 15 | 1 | 5 | 1 | 2 7 |
| | | | | | | | | | | | | | | | |
| | 1 4 | | | | | | 2 | | 2 | | | | 1 1 | | |
| | 6 | | 8 15 | | 3 13 | | 18 33 | | 7 15 | | 6 10 | | 1 5 | | 1 |
| | 24 | | 1 | 2 | 1 | | 9 | 1 | 19 | 2 | 3 | | 1 | 1 | 2 |
| | 3 | | 1 | 5 | 6 | 5 | 23 | 2 | 63 | | 8 | 2 | 2 | 1 | ϵ |
| | | | 4 | | | | | | | | | | | | |
| | 4 | | 4 6 | | 3 5 | | 8 | | 9 | | 4 | | 2 | | |
| 4 | 8 56 | 3 | 5 28 | | 8 21 | 1 4 | 16 59 | 2 | 8 39 | 2 4 | 5 15 | 1 | 1 10 | 2 | 12 |
| | - | | - | | | | | | | | | | | | |
| | | | | 1 | | | | | | | | | | | |
| 11 | 124 | 0 | 31 | 11 9 | 42 | 4 | 76 | 5 | 64 | 4 | 26 | 0 | 11 | 3 | 7 |
| 13 24 | 215 339 | 5 5 | 82 113 | 33 42 | 118 160 | 21 25 | 237 313 | 20 25 | 207 | 24 28 | 66 92 | 5 | 43 54 | 3 3 6 | 49 |

| | | Newpo | er DD | Veazie P | D | | Penobsco aine PD | ot Count | y len PD | Donah | CCTF | MDEA | Lq. Enf |
|--|--------|---------|----------|----------|-----------|------|---------------------|----------|-------------|-------|-------|------|----------|
| Offense Category | Sex | | Adult | | ט lult | Juv. | Adult | Juv. | Adult | Juv. | Adult | | Adult |
| Murder & Non-negligent Manslaughter | F M | | | | | | | | | | | | |
| Manslaughter by Negligence | F M | | | | | | | | | | | | |
| Forcible Rape | F M | | 1 | | | | | | | | | | |
| Robbery | F M | | 1 1 | | 2 | | | | 2 | | | | |
| Aggravated Assault | F M | | 1 | | | | | | | | | | |
| Burglary, Breaking & Entering | F M | | 6 | | 1 6 | | | | 1 | | | | |
| Larceny-Theft (except Auto Theft) | F M | 7 | 4 6 | | 1 1 | | 6 | | 1 1 | | | | |
| Motor Vehicle Theft | F | , | 0 | | 1 | | 0 | | 1 | | | | |
| Other Assaults | F M | 3 | 6 | 1 | 2 | | 1 | | 1 | | | | |
| Arson | F M | 2 | 20 | | 5 | | 9 | | 5 | | | | |
| Forgery & | M F | | 1 | | 3 | | 1 | | | | | | |
| Counterfeiting Fraud | M F | | 1 | | 3 | | 1 | | | | | | |
| Embezzlement | M F | | 3 | | 3 | | 2 | | | | | | |
| Stolen Property: Buying, | M F | | | | 1 | | | | | | | | |
| Receiving, Possessing Vandalism | | | 4 | | 1 2 | | | | | | | | |
| | M | 7 | 3 | 1 | 5 | | | | | | | | |
| Weapons: Carrying, Possessing, etc. | F M | | 1 | | | | | | | | | | |
| Prostitution & Commercialized Vice | | | | | | | | | | | | | |
| Sex Offenses | F M | | | | | | | | | | | | |
| Drug Abuse Violations | F M | 3 4 | 3 4 | | 10 | 2 | 5 34 | | 2 2 | | | | 23 31 |
| Gambling | F M | | | | | | | | | | | | |
| Offenses Against Family & Children | F M | | | | | | | | | | | | |
| Driving Under the Influence | F M | | 3 11 | | 1 4 | | 7 | | 6 11 | | | | |
| Liquor Laws | F M | | 1 3 | | 2 4 | | 20 103 | | | | | | |
| Drunkenness | F M | | | | | | | | | | | | |
| Disorderly Conduct | F M | | 1 | | 1 | | | | | | | | |
| All Other Offenses (Except Traffic) | F M | 1 4 | 9 18 | 1 | 5 | 2 | 2 29 | 1 | . 7 | | 4 | | 1 |
| Curfew & Loitering | F M | | - | | - | | | | <u> </u> | | | | |
| Runaways | F M | | | | | | | | | | | | |
| Total | F M | 7 24 | 33 81 | 2 1 | 21 51 | 0 4 | 28 192 | 0 | | 0 | 0 4 | 0 | 23 32 |
| Grand Total | 171 | 31 | 114 | 3 | 72 | 4 | 220 | 1 | | 0 | 4 | 0 | 55 55 |

| Penob. (| County | | | | | |] | Piscataqui | is Count | y | | | | | |
|----------------|-----------------|-------------------|-----------------|-----------------|-------------------|-------------|---------------|----------------|------------------|-----------|-------------------|---------|---------------|--------------|--------------------|
| Penobs Juv. | cot SP Adult | Piscataqı Juv. | uis SO Adult | Dover-I Juv. | Foxc. PD Adult | Mil Juv. | o PD Adult | Browny Juv. | ille PD Adult | Green | ville PD Adult | Piscat. | CCTF Adult | MDEA Juv. | /Lq. Enf. Adult |
| 04.1 | 120020 | | | - Gave | 114411 | 04.1 | 110010 | Jan | 114410 | o a · · · | 114410 | - Guit | 110010 | | 114411 |
| | | | | | | | | | | | | | | | |
| | | | | | | | | | | | | | | | |
| | | | | | | | | | | | | | | | |
| | 1 | | | | | | | | | | | | | | |
| | 1 | 1 | 2 | | | | | | | | | | | | |
| 2 | 1 7 | | 1 | 1 | 2 | | 1 2 | | 1 | | 1 | | | | |
| | 1 | 2 | 1 | | 1 | | | | 1 | | 1 | | | | |
| 6 | 13 10 | 3 | 2 | | 1 4 | | | | 3 | | 1 | | | | |
| 6 | 37 | 1 | 4 | 1 | | 1 | 2 | | 1 | 1 | 3 | | | | |
| 1 | 1 2 | | | | | | 2 | | | | | | | | |
| | 11 | | 3 | | 2 | | 1 | | 2 | | | | | | |
| | 44 | | 16 | 1 | 1 | | | | 2 | | | | | | |
| 1 | 5 | | | | | | | | | | | | | | |
| | 2 | | 1 | | 1 | | | | | | | | | | |
| | 3 | | | | 2 | | | | 1 | | | | | | |
| | 7 | | | | | | | | | | | | | | |
| | | | 2 | | | | | | | | | | | | |
| | 1 2 | | | | 3 | | | | | | | | | | |
| | 6 | | | | _ | | | | | | | | | | |
| 2 | 9 | 1 | 1 | | | | | | | | | | | | |
| | 2 | | | | 1 | | | | | | | | | | |
| | | | | | | | | | | | | | | | |
| | | | | | | | | | | | | | | | |
| 1 | 7 | | 3 | 1 | 2 | | | | 1 | | | | | | 1 |
| 4 | 42 | 1 | 6 | 1 | 2 5 | 1 | 1 | | 3 | | | | | | 1 |
| | | | | | | | | | | | | | | | |
| | | | | | | | | | 1 | | | | | | |
| | 3 14 | | 2 | | 7 | | 2 | | 2 | | | | | | |
| | 49 | | 9 | | 16 | | 7 | | 4 | | 5 | | | | |
| 2 3 | 4 | 1 | 2 4 | 1 | 3 9 | | 3 | | 2 8 | | | | | | |
| J | 4 | 1 | 4 | | 7 | | J | | 0 | | | | | | |
| | | 4 | 1 | | | | | | 1 | | | | | | |
| | 1 | 4 4 | 1 2 | | 1 | | 1 | | 1 | | | | | | |
| 1 5 | 12 53 | | 1 10 | | 1 3 | | 2 2 | | 2 11 | | | | 1 | | |
| <u> </u> | | | 10 | | J | | | | 11 | | | | 1 | | |
| | | | | | | | | | | | | | | - | |
| | | | | _ | | | | | | | | | | | |
| 6 29 35 | 75 282 | 4 12 | 12 69 | 3 2 5 | 22 44 | 0 2 2 | 6 20 | 0 | 11 33 | 0 1 | 10 | 0 | 1 | | 1 1 2 |
| 35 | 357 | 16 | 81 | 5 | 66 | 2 | 26 | 0 | 44 | 1 | 10 | 0 | 1 | 0 | 2 |

| | | Piscat | County | | | | | Sagadaho | c Count | V | | | |
|-------------------------------------|--------|--------|----------|----------|------------|-----------|------------|----------|------------|----------|----------|----------|--------|
| | | | iquis SP | Sagadal | oc SO | Bath | | Topsha | | | ond PD | Phippsbu | rg PD |
| | Sex | Juv. | Adult | | Adult | Juv. | Adult | Juv. | Adult | Juv. | Adult | | Adult |
| | M | | | | | | | | | | | | |
| Manslaughter by Negligence | F M | | | | | | | | | | | | |
| Forcible Rape | F M | | | | 1 | | | | 1 | | | | |
| Robbery | F M | | | | 3 | 1 | 3 | | | | | | |
| Aggravated Assault | F M | | | | 1 | | 3 | | | | | | |
| Burglary, Breaking & | F M | | | 5 | 1 12 | | 1 | | | | | | |
| Larceny-Theft (except | F M | | 1 | 1 | 2 7 | 8 18 | 29 24 | 1 12 | 13 16 | 1 | 1 | | 1 |
| Motor Vehicle Theft | F M | | 1 | 1 | 3 | 10 | 1 | 2 | | | | | 1 |
| Other Assaults | F | | | 1 | 15 | 2 | 9 | | 3 | | 2 | | |
| Arson | F M | | | 1 | 15 | 4 | 32 | 3 | 16 | | 4 | | |
| Forgery & | F M | | | | | 1 | | | | | 1 | | |
| Fraud | F | | | | 1 | | 3 | | | | 1 | | |
| Embezzlement | M F | | 1 | | 1 | | | | 1 | | | | |
| Stolen Property: Buying, | M F | | | | 1 | | 1 | | | | | | |
| Receiving, Possessing Vandalism | M F | | | | 5 | | 3 | | 1 | | 1 | | |
| Weapons: Carrying, | M F | | | 2 | 5 | 8 | 6 | 3 | 1 | 1 | | | |
| Possessing, etc. Prostitution & | M F | | | | 1 | | 1 | 1 | 1 | | | | |
| | M F | | | | | | | | | | | | |
| | M | | | | 2 | 1 | | 1 | 2 | | | | |
| Drug Abuse Violations | F M | | 1 | 2 2 | 5 38 | 3 9 | 5 15 | 2 7 | 2 7 | 1 | 2 3 | | 1 4 |
| | F M | | | | | | | | | | | | |
| | F M | | | | 1 | | 1 1 | | | | | | |
| Driving Under the Influence | F M | | 1 | 1 | 15 48 | | 21 28 | | 8 23 | | 2 12 | | |
| Liquor Laws | F | | 1 | 15 19 | 16 29 | 15 22 | 7 | 2 5 | 3 | 2 3 | 1 | | 2 |
| Drunkenness | F M | | | 19 | 29 | 22 | 14 | 3 | 4 | 3 | 3 | | |
| Disorderly Conduct | F M | | | 2 | 3 | 2 | 1 | | 1 | | | | |
| All Other Offenses | M F | | | 3 2 | 5 30 | 10 | 10 42 | 1 | 24 | | 9 | | |
| (Except Traffic) Curfew & Loitering | M F | | 1 | 5 | 119 | 13 | 131 | 9 | 69 | 1 | 40 | | 1 |
| Runaways | M F | | | | | | | | | | | | |
| | M F | 0 | 0 | 21 | 90 | 40 | 119 | 6 | 53 | 4 | 19 | 0 | 3 |
| | г М | 0 0 | 5 | 39 60 | 295 385 | 80 120 | 274 393 | 43 49 | 144 197 | 5 9 | 67 86 | 0 0 | 6 9 |

| | Sagadahoc Count | y | | | Somerset County | | |
|--------------------------|-----------------------------|----------------------------|---------------------------|----------------------------|----------------------------|--------------------------|-----------------------------|
| Saga. CCTF Juv. Adult | MDEA/Lq. Enf. Juv. Adult | Sagadahoc SP Juv. Adult | Somerset SO Juv. Adult | Fairfield PD Juv. Adult | Skowhegan PD Juv. Adult | Madison PD Juv. Adult | Pittsfield PD Juv. Adult |
| ouv. Huur | July Humi | July Hunt | guv. Huur | 1 | Juvi Hudit | ouv. Humi | ouvi Huuli |
| | | | | | | | |
| | | | | | | | |
| | | | | | 1 | | |
| | | | 1 | 2 | | | |
| | | | 2 2 | 1 4 | 1 2 | | |
| | | | 1 1 22 | 3 3 | 5 4 5 12 | 3 | 1 5 2 |
| | | | 5 6 22 | 2 6 6 17 | 3 42 15 32 | 2 4 | 2 9 3 15 |
| | | | 1 4 1 | 3 | 1 | 1 | |
| | | 3 | 2 23 6 70 | 4 8 6 15 | 3 18 4 43 | 7 21 | 5 1 10 |
| | | 3 | 0 70 | 0 13 | | 21 | 1 10 |
| | | | 1 | 3 | 1 4 | | 1 |
| | | 1 | 3 | 2 | 3 7 | 2 | |
| | | | 6 | 3 | 12 | 1 | |
| | | | | | 1 | | |
| | | | 1 | 1 | | | |
| | | | 5 14 | 6 8 | 3 2 7 9 | 4 2 | 1 2 |
| | | 1 | 2 4 | 1 | 1 | 1 | |
| | | | | | | | |
| | | | 1 1 | | 1 1 | | |
| | 8 27 | 3 11 | 1 6 1 36 | 6 4 27 | 3 12 4 18 | 3 11 | 3 5 |
| | 21 | 11 | 1 30 | 4 21 | 4 10 | - 11 | 3 3 |
| | | | | | | | |
| | | 1 | 2 23 | 5 | 22 | 5 | 3 |
| | | 7 | 3 60 | 2 1 | 31 11 4 | 27 | 10 |
| | | 1 | 4 14 | 11 4 | 17 17 | 2 3 | 2 4 |
| | | | 3 | | 10 | 1 | |
| | - | | 10 | 1 2 | 18 | 5 | 2 |
| 3 | 2 2 | 2 4 | 24 4 117 | 33 7 87 | 4 49 19 135 | 10 4 55 | 9 24 |
| | | | | 1 | | | |
| | | | | | | | |
| 0 0 0 3 | 0 10 0 29 | 0 6 0 28 | 9 96 35 380 | 9 65 48 185 | 27 175 76 334 | 3 32 10 133 | 3 30 24 74 |
| 0 3 | 0 39 | 0 34 | 44 476 | 57 250 | 103 509 | 13 165 | 27 104 |

| | | | | | t County | | | | | Waldo (| | | |
|-------------------------------------|--------|----------------|-----------------|---------------|-------------------|----------------|----------------|---------------|-------------|----------------|----------------|-----------------|----------------|
| Offense Category | Sex | Somer. Juv. | . CCTF Adult | MDEA/ Juv. | Lq. Enf. Adult | Somers Juv. | et SP Adult | Waldo Juv. | SO Adult | Belfas Juv. | st PD Adult | Searspo Juv. | rt PD Adult |
| Murder & Non-negligent Manslaughter | | Juv. | Adult | Juv. | Aduit | Juv. | Audit | Juv. | Auun | Juv. | Auuit | Juv. | Auuit |
| Manslaughter by | F M | | | | | | | | | | | | |
| Negligence Forcible Rape | F | | | | | | | | | | | | |
| Robbery | F | | | | | | | | 1 | | | | |
| Aggravated Assault | M F | | | | | | | | 1 | | 1 | | |
| Burglary, Breaking & | M F | | | | | | 1 | 2 | 5 2 | 1 | | | 1 |
| Entering Larceny-Theft (except | M F | | | | | 13 | 9 61 | 2 | 20 16 | 2 | 12 24 | | 2 |
| Auto Theft) Motor Vehicle Theft | M F | | | | | 1 | 35 | 3 | 23 | 3 | 35 | | 1 |
| | M F | | | | | 2 | 1 | 1 | 2 | 2 | 2 | | |
| Other Assaults | M | | | | | 3 | 11 30 | 4 10 | 14 46 | 3 10 | 16 26 | | 1 6 |
| Arson | F M | | | | | | | | | | | | |
| Forgery & Counterfeiting | F M | | | | | | 3 3 | | 1 | | | | |
| Fraud | F M | | | | | | 1 5 | | 1 | | 5 5 | | |
| Embezzlement | F M | | | | | | 1 1 | | 1 | | | | |
| Stolen Property: Buying, | F | | | | | | | | 1 | | 1 | | |
| Receiving, Possessing Vandalism | F | | | | | 1 | 1 | | 4 | | | | |
| Weapons: Carrying, | M F | | | | | 4 | 4 | | | | | | |
| Possessing, etc. Prostitution & | M F | | | | | | 4 | | 1 | | 2 | | |
| Commercialized Vice Sex Offenses | M F | | | | | | | | 1 | | | | |
| Drug Abuse Violations | M F | | | | | | 4 | 1 | 3 19 | 1 2 | 7 | | 2 |
| | M | | | | 2 | | 4 30 | 2 | 42 | 9 | 25 | 1 | 7 |
| Gambling | F M | | | | | | | | | | | | |
| Offenses Against Family & Children | F M | | | | | | | | 3 1 | | 1 | | |
| Driving Under the Influence | F M | | | | | | 8 26 | 3 | 14 61 | | 7 25 | | 3 5 |
| Liquor Laws | F M | | | | | | 1 7 | | | 5 1 | 4 12 | | |
| Drunkenness | F M | | | | | | , | | | 1 | 12 | | |
| Disorderly Conduct | F | | | | | | | 2 | 6 | | 12 | 4 | |
| All Other Offenses | M F | | | | | | 5 6 | 16 1 | 14 5 | 6 | 12 | 1 | 7 |
| (Except Traffic) Curfew & Loitering | M F | | 5 | | | 1 | 25 | 7 | 31 | 1 | 33 | 2 | 19 |
| Runaways | M F | | | | | 1 | | | | | | | |
| Total | M F | • | 0 | 0 | Λ | 15 | 98 | 9 | 83 | 12 | 76 | 0 | 1.0 |
| Grand Total | r M | 0 0 0 | 5 5 | 0 0 | 0 2 2 | 17 32 | 190 288 | 46 55 | 260 343 | 33 45 | 193 269 | 4 4 | 16 38 54 |

| | | Waldo County | | | | W | ashington C | ount | y | |
|---------------------------------|---|---|-----------------------------|----------------------|------------|-----------------------------|----------------------|------------|--------------------|---------------|
| Lincolnville PD Juv. Adult | Islesboro PD Juv. Adult | Waldo CCTF Juv. Adult | MDEA/Lq. Enf. Juv. Adult | Waldo SF Juv. Adı | ? ult | Washington SO Juv. Adult | Calais Pl Juv. Ad | D | Eastport Juv. A | PD dult |
| Juv. Auun | Juv. Auuit | Juv. Auur | Juv. Auut | Juv. Aut | uit | Juv. Adult | Juv. Au | uit | Juv. A | uuii |
| | | | | | 1 | | | | | |
| | | | | | | | | | | |
| | | | | | 1 | | | | | |
| | | | | | 1 | | | | | |
| | | | | | 1 | 1 2 | | 1 | | |
| | | | | 3 | 3 | 1 5 | | 1 | | 1 |
| 1 | | | | 1 | 13 | 2 4 | | 4 | | 2 |
| 2 | | | | | 6 | 2 | 3 | 21 | | |
| | | | | 1 | 12 | 4 | 1 | 21 | | |
| | | | | | 2 | | | | | |
| 1 | 2 1 2 | | | 3 5 | 4 22 | 1 1 | 2 | 4 23 | | 1 |
| | | | | | 1 | | | | | |
| | | | | | 1 | | | | | |
| | | | | | 2 | | | | | |
| | | | | | 2 | | | 1 | | |
| | | | | | | | | | | |
| | | | | | 1 | | | | | |
| 3 | | | | 1 | 2 | 1 | | 3 | | |
| - | | | | 4 | 5 | 2 | 1 | 12 | | |
| | | | | | | 3 | | | | |
| | | | | | | | | | | |
| | | | | | | | | | | |
| 1 | | | 2 | 1 | 3 10 | 1 4 | | 8 | | |
| 1 3 | | | 2 17 | | 24 | 8 | 2 | 8 14 | | |
| | | | | | | | | | | |
| | | | | | | | | 1 | | |
| | | | | | 6 | 5 | | 12 | | |
| 3 | 1 | | | | 22 | 27 | | 24 | | |
| | | | | 1 | 6 | | | 9 14 | | 1 |
| | | | | | | | | | | |
| | | | | | | 1 | | 2 | | |
| 4 | | | | | • | 3 | 2 | 14 | | 1 |
| 1 15 | | | 1 | 2 | 9 23 | 6 39 | 3 1 | 32 92 | | 2 |
| | | | | | | | | | | |
| | | | | | | | | | | |
| 3 5 | 2 0 | 0 0 | 0 3 | 4 | 42 | 0 24 | 6 | 94 | 0 | 1 |
| 3 5 2 21 5 26 | $\begin{array}{ccc} 1 & 3 \\ 3 & 3 \end{array}$ | $\begin{array}{ccc} 0 & 0 \\ 0 & 0 \end{array}$ | 0 17 0 20 | 18 1 22 1 | 140 182 | 1 107 1 131 | 9 15 | 222 316 | 0 0 | 1 12 13 |

| | | | | | | V | Vashingto | on Coun | ty | | | | |
|---|----------|------|----------|------|----------|--------|-----------|---------|--------|------|----------|----------|------------|
| Office of Contract | a. | | ias PD | | ville PD | Milbri | dge PD | Wash | . CCTF | | | Washin | |
| Offense Category Murder & Non-negligent | Sex F | Juv. | Adult | Juv. | Adult | Juv. | Adult | Juv. | Adult | Juv. | Adult | Juv. | Adult |
| Manslaughter Manslaughter | M | | | | | | | | | | | | |
| Manslaughter by Negligence | F M | | | | | | | | | | | | |
| Forcible Rape | F | | | | | | | | | | | | |
| | M | | | | | | | | | | | | |
| Robbery | F M | | | | | | | | | | | | |
| Aggravated Assault | F | | | | 1 | | | | | | | | 1 |
| D1 D1 0 | M | | 3 | | 2 | | | | | | | | 3 |
| Burglary, Breaking & Entering | F M | | 1 | | | | | | | | | 1 | 2 4 |
| Larceny-Theft (except Auto Theft) | F M | 2 | 4 5 | | 1 | | | | | | | 2 | 6 11 |
| Motor Vehicle Theft | F | | | | | | | | | | | | |
| Other Assaults | M F | | 2 | | | | 1 | | | | | | 10 |
| Other Assaults | и | | 6 | | 1 | | 1 | | | | | 3 | 28 |
| Arson | F | | | | 1 | | | | | | | | |
| Forgery & | M F | | | | 1 | | | | | | | | |
| Counterfeiting | M | | | | | | | | | | | | |
| Fraud | F M | | | | | | | | | | | | 1 |
| Embezzlement | F | | | | | | | | | | | | 1 |
| | M | | | | | | | | | | | 1 | |
| Stolen Property: Buying, Receiving, Possessing | | | | | | | | | | | | | 2 |
| Vandalism | F M | | | | 1 | | 1 | | | | | 2 | 3 8 |
| Weapons: Carrying, Possessing, etc. | F M | | | | 1 | | | | | | | | 0 |
| Prostitution & Commercialized Vice | F M | | | | 1 | | | | | | | | |
| Sex Offenses | F | | | | | | | | | | | | |
| | M | | 2 | | | | | | | | | | 1 |
| Drug Abuse Violations | F M | | 2 3 | | 3 | | | | | | 1 14 | | 5 8 |
| Gambling | F | | | | | | | | | | | | |
| Off. A | M | | | | | | | | | | | | |
| Offenses Against Family & Children | F M | | | | 2 | | | | | | | | |
| Driving Under the | F | | 6 | | 1 | | | | | | | | 12 |
| Influence Liquor Laws | M F | | 15 | | 5 | | 2 | | | | | | 27 |
| Liquoi Laws | M | 2 | | | 1 | | | | | | | | 9 |
| Drunkenness | F | | | | | | | | | | | | |
| Disorderly Conduct | M F | | | | | | | | | | | | 1 |
| | M | | 1 | | 1 | | | | | | | | 1 |
| All Other Offenses (Except Traffic) | F M | | 14 55 | | 3 10 | | | | 6 | | | 3 | 8 32 |
| Curfew & Loitering | F | | 33 | | 10 | | | | 0 | | | | ے کے |
| | M | | | | | | | | | | | | |
| Runaways | F M | | | | | | | | | | | | |
| Total | F | 0 | | 0 | 5 | 0 | 2 | 0 | | 0 | 1 | 0 | 50 |
| Grand Total | M | 4 | | 0 | 29 34 | 0 | 3 5 | 0 | | 0 | 14 15 | 12 12 | 135 185 |

| _ | | | _ | | | _ | York (| County | | | | _ | | | |
|--------------|-------------|-----------------|-----------------|-----------------|---------------|-------------|-------------|--------------|---------------|----------------|----------------|---------------|----------------|--------------|--------------|
| York Juv. | SO Adult | Biddefo Juv. | ord PD Adult | Kittery Juv. | y PD Adult | OOB Juv. | PD Adult | Saco Juv. | PD Adult | Sanfor Juv. | rd PD Adult | Berwi Juv. | ck PD Adult | Elio Juv. | t PD Adul |
| ouv. | ruur | guv. | raure | ouv. | ruur | ouv. | | ouv. | riduit | guv. | raun | Juv. | Traure | ouv. | 7100 |
| | | | 1 | | | | 2 | | 1 | | | | | | |
| | | | | | | | | | | | | | | | |
| | | | 2 | | | | 1 | | | | 2 | | | | |
| | | | 2 | | 1 | | 1 | | | 1 | 1 | | | | |
| | 3 | 2 | 6 8 | | 1 | | | | 6 | | 4 2 | | 1 | | |
| 1 | 18 | 3 | 39 | | 1 | | 1 | | 4 | 2 | 9 | | 1 | | |
| 1 8 | 4 16 | 3 4 | 3 21 | | 2 | | 1 8 | 1 | 2 7 | 1 5 | 3 15 | | 2 | | |
| 2 | 9 | 43 | 171 | 8 | 26 | 7 | 8 | 1 | 10 | 7 | 40 | 3 | 6 | | |
| 11 | 24 | 22 | 155 | 12 | 19 | 7 | 10 | 9 | 19 | 34 | 63 | 2 | 7 2 | | |
| 3 | 3 | | | | | | | | | | 2 | 3 | 1 | | |
| 6 6 | 15 65 | 26 42 | 104 216 | 1 | 12 21 | 6 2 | 26 53 | 13 19 | 17 54 | 19 30 | 55 137 | 4 | 8 34 | 1 | |
| - | | | | | 1 | | | | | 1 | | 1 | | | |
| | 1 | | 5 | | 1 1 | | 2 2 | | 1 | 2 | 3 | 3 | | | |
| 1 | 1 | | 9 | | 1 | | 1 | | 3 | | 2 | | 1 | | |
| | | 1 | 15 16 | | 1 2 | | 5 5 | | 7 1 | | 5 6 | | 1 | | |
| | 3 | | 1 | | | | | | | | | | | | |
| | 1 | | 1 | | | | | | | | | | | | |
| 2 | 1 | 2 | 11 | | 3 | 1 | 2 | | 1 | 2 4 | 7 3 | | 3 | | |
| 3 8 | 1 20 | 2 5 | 27 | | 3 | 1 3 | 10 | 4 18 | 1 16 | 19 | 35 | 4 | 10 | | |
| 2 | 1 1 | 3 | 3 | 1 | 3 | | 1 | 4 | 4 | 2 | 1 6 | | 1 3 | | |
| | 1 | | 1 | 1 | 1 | | 2 | | | | 0 | | 3 | | |
| 1 | | | 1 | | | | 1 | | 1 | | | | | | |
| 2 | 4 | 2 | 3 | | | | 1 | 3 | 2 | | 1 | | 1 | | |
| 10 | 17 28 | 3 7 | 32 98 | 2 | 7 23 | 3 7 | 12 21 | 2 11 | 10 42 | 1 4 | 7 35 | 3 | 10 27 | 1 | |
| | | | | | | | | | | | | | | | |
| | 2 | | | | | | | | | 1 | | | | | |
| | 8 | | | | | | | | 1 | | 3 | | | | |
| 1 | 14 59 | 2 | 42 56 | 1 | 19 43 | 1 | 26 39 | 2 | 31 73 | 3 | 16 38 | 1 | 15 20 | 1 | |
| 6 | 2 | 25 | 48 | 4 | 3 | 9 | 61 | 8 | 13 | 8 | 6 | 6 | 1 | 2 | |
| 10 | 12 | 45 | 85 | | 5 | 18 | 108 | 19 | 31 | 9 | 27 | 9 | 14 | | |
| 1 | 1 | 5 | 30 | 1 | | | 7 | 3 | 11 | 3 | 4 | 1 | 7 | | |
| 3 | 3 | 10 | 74 | 1 | 6 | | 15 | 6 | 9 | 15 | 24 | 1 | 12 | | |
| 4 16 | 17 110 | 4 10 | 91 228 | 4 3 | 21 52 | 6 13 | 56 138 | 7 15 | 61 163 | 4 26 | 55 242 | 4 | 29 42 | 1 | |
| 10 | 110 | 10 | 220 | | 32 | 13 | 130 | 13 | 103 | 1 | 272 | | 72 | | |
| | | | | | | 1 | | | | 1 | | | | | |
| | | | | | | 5 | | | | | | | | | |
| 25 81 | 90 379 | 112 158 | 564 1,042 | 20 17 | 95 186 | 33 56 | 208 417 | 38 107 | 166 436 | 50 155 | 202 658 | 15 31 | 82 177 | 4 2 | |
| 106 | 469 | 270 | 1,606 | 37 | 281 | 89 | 625 | 145 | 602 | 205 | 860 | 46 | 259 | 6 | |

| | | | | | | | York (| County | | | | | |
|---|--------|----------------|------------------|-------------|---------|----------------|-----------------|-------------|---------|---------------|-----------------|---------------|----------|
| | | Kennebunl | | K'bunk | port PD | N. Berv | vick PD | Ogune | quit PD | S. Berv | vick PD | Wel | ls PD |
| Offense Category | Sex | Juv. A | dult | Juv. | Adult | Juv. | Adult | Juv. | Adult | Juv. | Adult | Juv. | Adult |
| Murder & Non-negligent Manslaughter | F | | | | | | | | | | | | |
| Manslaughter by Negligence | F M | | | | | | | | | | | | |
| Forcible Rape | F M | | 2 | | | | | | | | | | |
| Robbery | F M | | | | | | | | | | | | |
| Aggravated Assault | F M | | 2 | | 1 | | | | | | | | 2 |
| Burglary, Breaking & Entering | F M | 1 2 | 2 | | | 3 | 1 1 | 1 | | | | | 1 1 |
| Larceny-Theft (except Auto Theft) | F M | 1 3 | 3 | | 4 | 1 2 | 1 | | 2 4 | 2 | 2 | 3 | 5 11 |
| Motor Vehicle Theft | F M | | | | | | | | | | 1 | | |
| Other Assaults | F M | 2 4 | 5 19 | | 1 4 | 1 2 | 2 11 | 1 | 4 6 | 1 | 4 12 | 1 2 | 2 16 |
| Arson | F M | | | | | | | | | | | | |
| Forgery & Counterfeiting | F M | | 1 | | | | 1 | | | | | | 3 |
| Fraud | F M | | 1 | | | | 1 2 | | | | | | 2 3 |
| Embezzlement | F M | | | | | | | | | | | | |
| Stolen Property: Buying, Receiving, Possessing | F | | | | | | | | 1 | | | | 1 |
| Vandalism | F M | 1 2 | 4 | | 2 | 4 | | | 1 3 | 1 | 2 | 6 | 3 |
| Weapons: Carrying, Possessing, etc. | F M | 1 | 1 | | | | | | 1 | | 2 | | 1 |
| Prostitution & Commercialized Vice | F M | | 1 23 | | | | | | | | 1 | | |
| Sex Offenses | F M | | 42 | | | | 1 | | | | | | |
| Drug Abuse Violations | F M | 1 16 | 4 18 | | 3 | 3 | 1 8 | 4 | 2 9 | 3 7 | 6 14 | 1 | 15 |
| Gambling | F M | | | | | | 1 | | | | | | |
| Offenses Against Family & Children | F M | | | | | | | | | | | | |
| Driving Under the Influence | F M | | 6 33 | | 4 21 | | 5 16 | | 6 12 | 1 | 15 24 | | 15 54 |
| Liquor Laws | F M | 6 5 | 9 19 | 1 | | 1 4 | 5 | 1 | 1 6 | 1 | 2 4 | 1 | 2 11 |
| Drunkenness | F M | J | 17 | 1 | | 4 | <u> </u> | | U | | + | 1 | 11 |
| Disorderly Conduct | F M | | 3 | | | 1 | | | 4 | | 1 1 | | 3 4 |
| All Other Offenses | F | 5 | 18 | | 1 | 9 | 14 | | 2 | | 2 | 3 | 16 |
| (Except Traffic) | M | 8 | 44 | | 4 | 20 | 37 | | 5 | 1 | 13 | 4 | |
| Curfew & Loitering | F M | | | | | | | | | | | | |
| Runaways | F M | | | | | | | | | | | | |
| Total Grand Total | F M | 17 41 58 | 47 221 268 | 0 1 1 | 38 | 13 38 51 | 25 83 108 | 1 6 7 | 51 | 6 11 17 | 32 74 106 | 7 14 21 | |

| | | | | | County | | | | | | | County | | | |
|--------------|---------------|----------------|---------------|--------------|---------------|--------------|--------------------|----------|---------------|----------------|-----------------|---------------|----------------|---------------|-----------------|
| York Juv. | PD Adult | Buxtor Juv. | n PD Adult | York Juv. | CCTF Adult | MDEA Juv. | /Lq. Enf. Adult | | k SP Adult | Andros Juv. | coggin Adult | Aroos Juv. | stook Adult | Cumb | erland Adult |
| Juv. | Adult | Juv. | Aduit | Juv. | Adult | Juv. | Adult | Juv. | Adult | Juv. | Adult 0 | Juv. 0 | Adult 0 | Juv. 0 | Adult 1 |
| | | | | | | | | | 1 | 0 | 0 | 0 | 1 | 0 | 2 |
| | | | | | | | | | | 0 | 0 | 0 | 0 | 0 | 0 |
| | | | | | | | | | | 0 | 0 | 0 | 0 | 0 | 1 |
| | | | | | | | | | | 0 2 | 0 | 0 | 0 | 0 | 0 17 |
| | | | | | | | | | | 0 | 4 | 0 | 1 | 0 | 11 |
| | | | | | | | 1 | | | 4 | 24 | 0 | 7 | 4 | 58 |
| | | | 1 | | | | | | 7 | 0 3 | 4 19 | 0 1 | 1 17 | 2 11 | 10 81 |
| | 2 | | 1 | | | | | | , | 4 | 25 | 4 | 8 | 1 | 40 |
| | 4 | | 6 | | | | | 2 | 4 | 22 | 104 | 9 | 58 | 58 | 207 |
| 1 | 10 | 4 | 3 10 | | | | | 2 | 2 | 84 | 312 | 16 | 118 | 153 | 606 |
| 6 | 9 | 4 | 10 | | | | | 3 | 8 | 77 | 357 5 | 30 | 181 | 123 | 758 14 |
| | 1 | | 1 | | | | | | | 3 | 13 | 5 | 7 | 10 | 41 |
| 4 | 14 | 3 | 5 | | | | | 2 | 6 | 35 | 122 | 12 | 62 | 47 | 267 |
| 6 | 21 | 8 | 20 | | | | | 4 | 31 | 49 | 473 | 26 | 262 | 78 | 936 |
| | | | | | | | | | 1 | 0 4 | 0 | 0 | 0 | 3 8 | 1 6 |
| | | | | | | | | | 1 | 0 | 18 | 0 | 3 | 0 | 11 |
| | 1 | | | | | | | | 3 | 0 | 25 | 0 | 6 | 0 | 33 |
| 2 | 3 | | 3 | | | | | | 2 | 1 2 | 32 52 | 0 | 6 17 | 0 2 | 56 87 |
| | | | 3 | | | | | | | 0 | 32 | 0 | 2 | $\frac{2}{0}$ | 13 |
| | | | | | | | | | | o o | 9 | 0 | 0 | 0 | 8 |
| | | | | | | | | | | 0 | 0 | 0 | 0 | 0 | 11 |
| | 1 | 1 | | | | | | | 4 | 5 | 3 17 | 0 2 | 7 | 7 | 35 20 |
| 5 | 1 3 | 1 2 | 1 | | | | | | | 32 | 72 | 8 | 49 | 70 | 20 166 |
| 1 | | | 1 | | | | | | | 0 | 0 | 0 | 2 | 2 | 8 |
| 1 | 3 | | | | | | | | 7 | 2 | 44 | 2 | 26 | 3 | 134 |
| | | | | | | | | | | 0 | 5 0 | 0 | 0 | 0 | 3 |
| | | | | | | | | | | 0 | 0 | 0 | 1 | 1 | 1 |
| | | | | | | | | 1 | 1 | 3 | 11 | 6 | 8 | 12 | 33 |
| 4 | 22 | 2 | 1 | | | | 17 | 2 | 21 | 8 | 106 | 4 | 84 | 19 | 263 |
| 9 | 69 | 2 | 6 | | | | 40 | 1 | 75 | 42 | 343 | 21 | 221 | 97 | 909 |
| | | | | | | | | | | 0 | 0 | 0 | 0 | 0 | 1 |
| | | | | | | | | | | 0 | 1 | 0 | 1 | 0 | 7 |
| | 25 | | 1.4 | | | | | | 10 | 0 | 2 | 0 | 24 | 0 | 320 |
| 1 | 37 70 | 1 | 14 31 | | | | | 1 | 13 56 | 1 3 | 88 289 | 2 2 | 62 244 | 3 7 | 330 947 |
| 1 | 16 | | 1 | | | | | 1 | 2 | 49 | 73 | 24 | 51 | 57 | 164 |
| 16 | 24 | | 3 | | | | | | 5 | 38 | 135 | 33 | 89 | 62 | 528 |
| | | | | | | | | | | 0 | 0 0 | 0 | 0 | 0 1 | 2 14 |
| | 5 | | | | | | | | | 3 | 74 | 1 | 31 | 10 | 75 |
| | 5 | | 2 | | | | | 1 | 1 | 17 | 164 | 17 | 68 | 15 | 291 |
| 1 | 34 | 2 | 15 | | | | 1 | | 12 | 37 | 522 | 6 | 231 | 38 | 667 |
| 10 | 79 | 3 | 35 | | 6 | | 3 | 4 | 73 | 106 | 1,505 | 33 | 752 0 | 140 | 2,354 |
| | | | | | | | | | | 47 | 0 | 3 | 0 | 6 | 0 |
| 1 | | | | | | | | 7 | | 0 | 0 | 0 | 0 | 29 | 0 |
| | | | | | | | | 11 | | 0 | 0 | 0 | 0 | 23 | 0 |
| 13 56 | 144 289 | 6 20 | 41 119 | 0 | | 0 0 | | 11 28 | 57 279 | 233 456 | 1,411 3,650 | 73 196 | 676 2,047 | 378 732 | 2,581 7,663 |
| 69 | 433 | 26 | 160 | 0 | | 0 | | 39 | | 689 | 5,061 | 269 | 2,723 | | 10,244 |

| | | | | | | | | Totals | | | | | |
|-------------------------------------|--------|--------------|---------------|--------------|---------------|--------------|----------------|------------|--------------|--------------|--|-------------|--------------|
| Offense Category | Sex | Fran Juv. | klin Adult | Hand Juv. | cock Adult | Kenn Juv. | ebec Adult | Kn Juv. | ox Adult | Line Juv. | coln Adult | Oxf Juv. | ord Adult |
| Murder & Non-negligent | | 0 | 0 | 0 | 0 | 0 | 0 | 0 | 0 | 0 | 1 | 0 | 1 |
| Manslaughter | M | 0 | 0 | 0 | 1 | 0 | 3 | 0 | 1 | 0 | 1 | 0 | 0 |
| Manslaughter by Negligence | F M | 0 | 0 | 0 | 1 | 0 | 0 | 0 | 0 | 0 | $\begin{bmatrix} 0 \\ 0 \end{bmatrix}$ | 0 | 1 0 |
| Forcible Rape | F | 0 | 0 | 0 | 0 | 0 | 1 | 0 | 0 | 0 | 0 | 0 | 0 |
| · | M | 1 | 2 | 0 | 0 | 0 | 4 | 0 | 1 | 0 | 0 | 0 | 4 |
| Robbery | F M | 0 | 1 1 | 0 | 1 3 | 0 | 4 17 | 0 1 | 3 | 0 | $\begin{bmatrix} 0 \\ 1 \end{bmatrix}$ | 0 | 0 2 |
| Aggravated Assault | F | 0 | 3 | 0 | 5 | 1 | 3 | 0 | 2 | 0 | 2 | 0 | 0 |
| | M | 2 | 9 | 3 | 8 | 3 | 32 | 0 | 9 | 0 | 16 | 1 | 10 |
| Burglary, Breaking & Entering | F M | 0 1 | 5 22 | 1 3 | 2 25 | 1 15 | 21 81 | 0 5 | 1 24 | 1 1 | 3 35 | 2 8 | 3 32 |
| Larceny-Theft (except | F | 5 | 28 | 3 | 40 | 49 | 306 | 3 | 30 | 0 | 15 | 3 | 43 |
| Auto Theft) | M | 14 | 80 | 8 | 50 | 79 | 353 | 4 | 55 | 11 | 57 | 16 | 78 |
| Motor Vehicle Theft | F | 0 | 0 | 0 | 0 | 0 | 3 | 0 | 1 | 0 | 1 | 0 | 1 |
| Other Assaults | M F | 6 | 9 34 | 3 | 35 | 23 | 18 | 9 | 5 46 | 5 | 30 | 7 | 5 40 |
| Other Assaults | M | 11 | 130 | 3 | 113 | 42 | 372 | 4 | 78 | 7 | 70 | 10 | 128 |
| Arson | F | 0 | 0 | 0 | 0 | 3 | 0 | 0 | 1 | 0 | 0 | 0 | 0 |
| Forgery & | M F | 0 | 2 4 | 0 | 1 1 | 0 | 8 | 0 | 0 | 0 | 3 | 0 | 3 |
| Counterfeiting | M | 0 | 3 | 0 | 7 | 0 | 12 | 0 | 1 | 0 | 4 | 0 | 5 |
| Fraud | F | 0 | 7 | 0 | 3 | 0 | 32 | 0 | 4 | 0 | 9 | 0 | 6 |
| Embezzlement | M F | 0 | 6 | 0 | 6 | 0 | 45 | 0 | 7 | 0 | 12 | 0 | 8 |
| Embezziement | г М | 0 | 1 | 0 | 2 | 0 | 5 | 0 | 0 | 0 | 0 | 0 | 1 |
| Stolen Property: Buying, | | 0 | 1 | 0 | 2 | 1 | 4 | 0 | 2 | 0 | 0 | 0 | 3 |
| Receiving, Possessing | | 0 | 8 | 0 | 9 | 0 | 5 | 0 | 1 | 0 | 2 | 1 | 11 |
| Vandalism | F M | 0 10 | 8 41 | 0 6 | 6 26 | 6 39 | 24 113 | 4 3 | 4 29 | 1 5 | 4 33 | 0 5 | 1 10 |
| Weapons: Carrying, | F | 0 | 0 | 0 | 2 | 0 | 2 | 0 | 1 | 0 | 0 | 0 | 0 |
| Possessing, etc. | M | 0 | 8 | 0 | 5 | 2 | 16 | 0 | 9 | 1 | 3 | 3 | 14 |
| Prostitution & Commercialized Vice | F M | 0 | 0 | 0 | 0 | 0 | 0 1 | 0 0 | 0 | 0 | 1 1 | 0 | 0 |
| Sex Offenses | F | 0 | 1 | 0 | 0 | 0 | 0 | 0 | 0 | 0 | 0 | 0 | 0 |
| | M | 3 | 8 | 1 | 7 | 6 | 14 | 2 | 11 | 0 | 0 | 0 | 10 |
| Drug Abuse Violations | F | 6 | 41 | 0 | 51 | 7 | 77 | 1 | 55 | 1 | 20 | 2 | 57 |
| Gambling | M F | 11 | 158 | 0 | 161 | 30 | 242 | 7 0 | 163 | 8 | 65 | 15 | 150 |
| Gamoning | M | 0 | 0 | 0 | 0 | 0 | 0 | 0 | 0 | 0 | 0 | 0 | 0 |
| Offenses Against Family | | 0 | 0 | 0 | 0 | 0 | 1 | 0 | 1 | 0 | 0 | 0 | 2 |
| & Children | M F | 0 | 36 | 0 | 1 | 0 | 202 | 0 | 43 | 0 | 3 44 | 0 | 3 54 |
| Driving Under the Influence | г М | 0 | 133 | 0 | 89 196 | 1 2 | 202 437 | 1 | 122 | 3 | 126 | 1 1 | 162 |
| Liquor Laws | F | 5 | 18 | 14 | 28 | 35 | 154 | 12 | 10 | 7 | 13 | 15 | 67 |
| | M | 15 | 58 | 15 | 115 | 70 | 193 | 8 | 51 | 12 | 33 | 16 | 119 |
| Drunkenness | F M | 0 | 1 0 | 0 | 0 | 0 0 | 3 5 | 0 0 | 0 | 0 | $\begin{bmatrix} 0 \\ 0 \end{bmatrix}$ | 0 | 1 0 |
| Disorderly Conduct | F | 0 | 2 | 2 | 16 | 0 | 32 | 0 | 9 | 0 | 6 | 0 | 22 |
| | M | 0 | 8 | 8 | 39 | 8 | 98 | 0 | 41 | 0 | 16 | 2 | 86 |
| All Other Offenses | F | 4 | 61 | 1 | 61 | 21 | 386 | 6 | 162 | 3 | 80 | 4 | 84 |
| (Except Traffic) Curfew & Loitering | M F | 10 | 291 | 7 | 233 | 66 | 1,108 | 10 | 422 | 10 | 294 | 29 | 291 |
| | M | 0 | 0 | 0 | 0 | 0 | 0 | 0 | 0 | 0 | 0 | 3 | 0 |
| Runaways | F | 0 | 0 | 0 | 0 | 0 | 0 | 0 | 0 | 0 | 0 | 0 | 0 |
| Total | M F | 26 | 251 | 0 | 2/12 | 149 | 1 205 | 0 | <u>0</u> | 10 | 220 | 24 | 200 |
| Total | ь М | 26 78 | 251 978 | 24 75 | 343 1,016 | 148 380 | 1,395 3,179 | 35 49 | 376 1,036 | 18 62 | 230 781 | 34 116 | 390 1,129 |
| Grand Total | | 104 | 1,229 | 99 | 1,359 | 528 | 4,574 | 84 | 1,412 | 80 | 1,011 | 150 | 1,519 |

| | | | | | | County | | | | | | | | State ' | |
|-------------------|--|----------------|------------------|------------------|--|------------------|-----------------------|------------------|-------------------|---------------|-------------------|---------------------|--|------------|----------------------------|
| Penob Juv. | oscot Adult | Piscat Juv. | aquis Adult | Sagad Juv. | lahoc Adult | Some Juv. | erset Adult | Wa Juv. | ldo Adult | Washi Juv. | ington Adult | Yo Juv. | rk Adult | Ma Juv. | ine Adult |
| 0 | 1 3 | 0 | 0 | 0 | 0 | 1 0 | 0 | 0 | 0 | 0 | 0 | 0 | 0 5 | 1 0 | 4 18 |
| 0 | 0 | 0 | 0 | 0 | 0 | 0 | 0 | 0 | 0 | 0 | 0 | 0 | 0 | 0 | 2 |
| 0 | 0 | 0 | 0 | 0 | 0 | 0 | 0 | 0 | 0 | 0 | 0 | 0 | 0 | 0 | 1 |
| 1 | 3 | 0 | 0 | 0 | 2 | 1 | 0 | 0 | 1 | 0 | 0 | 0 | 7 | 5 | 47 |
| 0 2 | 4 26 | 0 1 | 0 2 | 0 1 | 0 6 | 0 | 0 | 0 | 1 5 | 0 0 | 0 2 | 1 2 | 4 21 | 1 16 | 34 178 |
| 2 | 7 | 1 | 1 | 0 | 0 | 0 | 3 | 0 | 2 | 0 | 5 | 1 | 15 | 7 | 63 |
| 0 | 26 19 | 0 | 7 | 0 | 4 | 1 | 9 | 5 | 3 | 0 | 14 | 6 | 86 18 | 38 22 | 355 162 |
| 19 | 103 | 3 | 11 | 5 | 13 | 20 | 51 | 5 | 45 | 1 | 15 | 26 | 89 | 201 | 915 |
| 49 62 | 379 474 | 0 4 | 9 13 | 10 31 | 45 48 | 20 31 | 125 125 | 3 7 | 50 71 | 3 5 | 33 42 | 77 117 | 302 352 | 478 619 | 2,441 3,094 |
| 1 | 5 | 0 | 0 | 0 | 0 | 1 | 1 | 0 | 0 | 0 | 1 | 0 | 5 | 10 | 42 |
| 31 | 17 153 | 0 | 6 | 3 | 5 29 | 10 | 72 | 1 12 | 36 | 0 | 19 | 6 89 | 9 283 | 291 | 153 1,364 |
| 25 | 528 | 1 | 19 | 8 | 70 | 20 | 189 | 27 | 102 | 5 | 65 | 128 | 728 | 444 | 4,263 |
| 0 4 | $\begin{bmatrix} 0 \\ 8 \end{bmatrix}$ | 0 | 0 | 0 1 | $\begin{bmatrix} 0 \\ 0 \end{bmatrix}$ | 0 1 | 0 | 0 | 0 1 | 0 0 | 0 1 | 2 5 | 1 6 | 8 31 | 3 34 |
| 1 | 26 | 0 | 1 | 0 | 0 | 0 | 12 | 0 | 1 | 0 | 0 | 0 | 14 | 1 | 104 |
| 0 | 39 | 0 | 3 | 0 | 5 | 0 | 13 | 0 | 8 | 0 | 0 | 0 | 27 40 | 3 | 175 255 |
| 2 | 68 | 0 | 1 | 0 | 2 | 0 | 27 | 0 | 7 | 0 | 2 | 3 | 42 | 12 | 389 |
| 0 | $\begin{bmatrix} 0 \\ 0 \end{bmatrix}$ | 0 | 0 2 | 0 | 0 | 0 | 1 1 | 0 | 0 1 | 0 | 0 | 0 | $\begin{bmatrix} 0 \\ 4 \end{bmatrix}$ | 0 1 | 22 34 |
| 0 | 11 | 0 | 0 | 0 | 2 | 0 | 1 | 0 | 3 | 0 | 0 | 0 | 1 | 1 | 41 |
| 4 | 25 31 | 0 | 0 | 0 | 9 | 0 4 | 5 | 0 4 | 2 | 0 | 8 | 2 16 | 17 24 | 53 | 147 162 |
| 44 | 128 | 1 | 1 | 14 | 12 | 27 | 39 | 4 | 5 | 3 | 23 | 77 | 139 | 348 | 886 |
| 0 | 5 28 | 0 | 0 1 | 0 1 | 0 4 | 0 | 2 11 | 0 | 0 | 0 0 | 0 4 | 1 14 | 4 37 | 3 28 | 26 347 |
| 0 | 3 | 0 | 0 | 0 | 0 | 0 | 0 | 0 | 0 | 0 | 0 | 0 | 5 | 0 | 17 |
| 0 | 3 | 0 | 0 | 0 | 0 | 0 | 0 | 0 | 0 | 0 | 0 | 0 | 26 | 2 | 37 |
| 2 | 36 | 0 | 3 | 2 | 4 | 2 | 2 | 3 | 8 | 0 | 5 | 8 | 57 | 50 | 217 |
| 7 42 | 144 442 | 1 2 | 4 17 | 8 18 | 26 105 | 4 12 | 32 129 | 2 12 | 41 118 | 0 2 | 20 50 | 21 86 | 175 541 | 91 426 | 1,196 3,814 |
| 0 | 0 | 0 | 0 | 0 | 0 | 0 | 0 | 0 | 0 | 0 | 0 | 0 | 0 | 0 | 0 |
| 0 | 0 4 | 0 | 0 | 0 | 0 2 | 0 | 0 | 0 | 3 | 0 | 0 | 0 | 1 2 | 0 | 26 26 |
| 0 | 12 | 0 | 2 | 0 | 1 | 0 | 0 | 0 | 2 | 0 | 11 | 0 | 13 | 1 | 90 |
| 0 1 | 133 342 | 0 | 11 42 | 1 0 | 47 118 | 2 3 | 66 163 | 0 3 | 30 117 | 0 0 | 36 100 | 3 13 | 291 683 | 14 39 | 1,562 4,221 |
| 13 31 | 73 | 1 | 7 24 | 34 49 | 29 53 | 18 | 8 | 5 | 4 18 | 0 | 12 25 | 78 | 170 | 367 | 881 |
| 0 | 263 | 0 | 0 | 0 | 0 | 36 | 49 | 0 | 0 | 0 | 0 | 137 | 362 | 527 1 | 2,115 |
| 0 | 0 | 0 | 0 | 0 | 0 | 0 | 0 | 0 | 0 | 0 | 0 | 0 | 0 | 1 | 19 |
| 1 5 | 43 197 | 4 4 | 2 4 | 2 6 | 4 18 | 0 1 | 14 42 | 2 23 | 6 26 | 0 2 | 4 21 | 15 36 | 70 165 | 40 144 | 410 1,284 |
| 6 57 | 212 894 | 0 | 6 28 | 13 28 | 109 369 | 4 44 | 133 448 | 1 12 | 35 121 | 3 4 | 63 236 | 50 137 | 454 1,381 | 197 693 | 3,266 10,727 |
| 0 | 0 | 0 | 0 | 0 | 0 | 0 | 0 | 0 | 0 | 0 | 0 | 137 | 0 | 7 | 10,727 |
| 0 17 | 0 | 0 | 0 | 0 | 0 | 1 1 | 0 | 0 | 0 | 0 | 0 | 1 9 | 0 | 61 56 | 0 |
| 35 | 0 | 0 | 0 | 0 | 0 | 0 | 0 | 0 | 0 | 0 | 0 | 16 | 0 | 76 | 0 |
| 132 347 479 | 1,287 3,662 4,949 | 7 17 24 | 52 183 235 | 71 167 238 | 300 846 1,146 | 66 210 276 | 496 1,303 1,799 | 30 104 134 | 225 672 897 | 6 26 32 | 206 619 825 | 371 822 1,193 | 1,880 4,798 6,678 | 3,837 | 12,099 33,562 45,661 |

| | Total , | State Arre | sts 2012 | 2 (by Age | and Sex | •) | | |
|---|---------|------------|-----------|------------|------------|------------|--------------|-----------------|
| Classification of Offenses | Sex | Under 10 | 10–12 | 13–14 | 15 | 16 | 17 | Total <18 |
| Murder and | F | 1 | _ | _ | _ | _ | _ | 1 |
| Non-negligent Manslaughter | M F | _ | | | | | | $\frac{0}{0}$ |
| Manslaughter by Negligence | г М | _ | _ | _ | _ | _ | _ | 0 |
| Forcible Rape | F | _ | | | | _ | _ | 0 |
| - | M | _ | | 2 | 1 | 1 | 1 | 5 |
| Robbery | F | _ | _ | | _ | 1 | _ | 1 |
| Aggravated Assault | M F | | | 3 2 | 7 3 | 3 | 3 2 | 16 7 |
| Aggravated Assault | M | 1 | | 10 | 9 | 10 | 8 | 38 |
| Burglary, Breaking and Entering | F | _ | _ | 4 | 6 | 4 | 8 | 22 |
| THE COLUMN | M | | 9 | 42 | 58 | 38 | 54 | 201 |
| Larceny-Theft (except Auto Theft) | F M | | 12 33 | 93 113 | 93 106 | 123 177 | 157 187 | 478 619 |
| Motor Vehicle Theft | F | | | 2 | 3 | 2 | 3 | 10 |
| | M | _ | 3 | 8 | 8 | 22 | 20 | 61 |
| Other Assaults | F | _ | 11 | 111 | 61 | 55 | 53 | 291 |
| A | M | 3 | 33 | 122 | 82 | 85 | 119 | 444 |
| Arson | F M | _ 1 | 3 5 | 5 12 | | 3 | | 8 31 |
| Forgery and Counterfeiting | F | | | | _ | | 1 | 1 |
| | M | | | | | | 3 | 3 |
| Fraud | F M | _ | _ | | | 1 2 | | 1 12 |
| Embezzlement | F | | | | | | | 0 |
| | M | _ | _ | _ | _ | 1 | _ | 1 |
| Stolen Property: Buying, | F | _ | _ | _ | _ | | 1 | 1 |
| Receiving, Possessing Vandalism | M F | | <u> </u> | 3 20 | 2 8 | 9 | 3 15 | 53 |
| vandansm | г М | 3 | 31 | 20 80 | 8 57 | 69 | 108 | 348 |
| Weapons: Carrying, | F | | | 1 | _ | 1 | 1 | 3 |
| Possessing, etc. | M | _ | | 7 | 5 | 11 | 5 | 28 |
| Prostitution and | F | _ | _ | _ | _ | | _ | 0 |
| Commercialized Vice Other Sex Offenses | M F | | | 1 | | 1 | 1 | $\frac{2}{2}$ |
| Other Sex Offenses | M | 1 | 7 | 15 | 8 | 10 | 9 | 50 |
| Drug Abuse Violations | F | _ | _ | 16 | 19 | 10 | 46 | 91 |
| | M | _ | 6 | 45 | 74 | 139 | 162 | 426 |
| Gambling | F | _ | _ | _ | _ | _ | | 0 |
| Offenses Against | M F | | | | | | 11 | $\frac{1}{0}$ |
| Family and Children | M | _ | _ | _ | _ | _ | 1 | 1 |
| Driving Under the Influence | F | _ | _ | _ | 1 | 5 | 8 | 14 |
| | M | _ | | | 2 | 6 | 31 | 39 |
| Liquor Laws | F M | _ | 3 4 | 47 38 | 63 83 | 101 167 | 153 235 | 367 527 |
| Drunkenness | F | | <u> </u> | | | 107 | | $\frac{327}{1}$ |
| | M | _ | _ | _ | _ | _ | 1 | 1 |
| Disorderly Conduct | F | | 1 | 8 | 9 | 10 | 12 | 40 |
| All Other Offenses | M F | | 5 | 32 42 | 32 30 | 45 67 | 33 51 | 144 197 |
| (Except Traffic) | F M | 5 | 5 29 | 42 129 | 30 131 | 173 | 226 | 693 |
| Curfew and Loitering | F | | _ | 3 | 2 | 2 | _ | 7 |
| | M | 1 | 3 | 19 | 11 | 16 | 11 | 61 |
| Runaways | F M | 1 | 1 | 2 22 | 15 15 | 16 | 21 | 56 76 |
| | IVI | 6 | 2 | | 15 | 16 | 15 | 76 |
| Grand Total | | 28 | 204 | 1,062 | 1,011 | 1,405 | 1,779 | 5,489 |
| Total Female Total Male | | 4 24 | 37 167 | 357 705 | 313 698 | 409 996 | 532 1,247 | 1,652 3,837 |
| Total Walt | | 44 | 10/ | 103 | 070 | 770 | 1,47/ | 3,037 |

| | | | | To | tal S | tate 1 | Arres | sts 20 |)12 (l | by Ag | ze an | d Se. | x) | | | | |
|------------|------------|------------|-----------------------|-----------|-----------|-----------|------------|------------|------------|------------|------------|-----------------------|------------|-------------------|----------------|------------------|----------------------------|
| 18 | 19 | 20 | 21 | 22 | 23 | 24 | 25– 29 | 30- 34 | 35- 39 | 40– 44 | 45– 49 | 50- 54 | 55– 59 | 60– 64 | 65+ | Total >18 | Grand Total |
| 1 | _ | _ | _ | _ | | <u> </u> | 1 | 6 | _ 1 | | 1 | 1 | _ | 3 | | 4 18 | 5 18 |
| 1 | _ | | _ | _ | _ | _ | 1 | _ | _ | _ | _ | _ | _ | _ | _ | 2 | 2 |
| | | 1 | | | | | | | | | | | | | | 1 | 1 |
| 7 | | 5 | 1 2 | 5 | 2 | 1 | 9 | 5 | 4 | 7 | 2 | 2 | 4 | | | 47 34 | 52 35 |
| 11 | 11 | 5 | 6 | 6 | 14 | 7 | 58 | 30 | 16 | 8 | 3 | 2 | 1 | _ | _ | 178 | 194 |
| | 2 13 | 1 13 | 5 17 | 4 12 | 1 20 | 3 23 | 12 73 | 8 43 | 13 29 | 5 35 | 33 | 2 16 | 1 7 | 2 7 | 1 6 | 63 355 | 70 393 |
| 3 | 11 | 6 | 7 | 10 | 14 | 6 | 42 | 16 | 11 | 20 | 9 | 4 | 2 | _ | 1 | 162 | 184 |
| 47 121 | 61 123 | 57 121 | 36 115 | 59 122 | 61 115 | 30 90 | 216 532 | 171 339 | 232 | 37 171 | 46 128 | 18 98 | 5 69 | 36 | <u>3</u> 29 | 915 2,441 | 1,116 2,919 |
| 206 | 205 | 199 | 118 | 168 | 142 | 128 | 576 | 489 | 227 | 205 | 201 | 108 | 61 | 36 | 25 | 3,094 | 3,713 |
| 1 24 | 2 12 | 5 8 | 2 10 | 5 7 | 3 8 | 1 6 | 8 32 | 8 8 | 3 10 | 13 | 3 8 | 1 6 | 1 | _ | _ | 42 153 | 52 214 |
| 49 125 | 68 113 | 50 120 | 60 145 | 54 149 | 56 166 | 72 169 | 244 716 | 194 677 | 144 490 | 143 453 | 100 391 | 59 273 | 35 130 | 15 81 | 21 65 | 1,364 4,263 | 1,655 4,707 |
| _ | | _ | _ | _ | _ | _ | _ | _ | 1 | 1 | _ | 1 | 130 | _ | — — | 3 | 11 |
| 2 | 1 4 | 7 | 6 | 9 | 3 | 6 | 9 21 | 15 | 10 | 7 | 5 8 | 3 | | 1 | | 34 104 | 65 105 |
| 7 | 14 | 12 | 4 | 6 | 5 | 4 | 27 | 32 | 19 | 12 | 11 | 13 | 5 | 2 | 2 | 175 | 178 |
| 4 8 | 5 12 | 12 11 | 13 9 | 6 7 | 13 20 | 7 22 | 58 61 | 32 58 | 25 45 | 19 43 | 25 42 | 17 22 | 12 15 | 4 11 | 3 | 255 389 | 256 401 |
| _ | 2 | 1 | 1 | 2 | _ | 3 | 1 | 5 | 1 | 2 | 4 | _ | _ | _ | _ | 22 | 22 |
| 6 | 1 1 | 2 | 3 | 5 4 | 3 | 5 | 7 10 | 5 | 7 | 1 | | 1 | 1 2 | | | 34 41 | 35 42 |
| 7 | 7 | 8 | 7 11 | 11 6 | 5 | 7 | 35 27 | 29 20 | 14 14 | 6 15 | 9 15 | 8 | 5 | | | 147 162 | 156 215 |
| 64 | 62 | 60 | 66 | 52 | 39 | 39 | 141 | 119 | 69 | 57 | 42 | 42 | 22 | 5 | 7 | 886 | 1,234 |
| 1 7 | | 2 22 | 2 18 | | — 16 | 1 18 | 6 69 | 5 51 | 3 23 | 2 35 | 2 22 | | 2 9 | | | 26 347 | 29 375 |
| | 1 | _ | 2 | _ | 1 | 1 | 6 | 1 | _ | 3 | 1 | _ | 1 | _ | _ | 17 | 17 |
| _ | | 1 | 1 | | | | 3 | | 5 | 4 | 6 | 4 | 5 | 2 | 4 | 37 8 | 39 10 |
| 10 | 6 | 10 | 7 | 9 | 4 | 5 | 17 | 29 | 18 | 24 | 25 55 | 16 | 13 | 12 | 12 | 217 | 267 |
| 65 246 | 73 299 | 72 284 | 58 239 | 76 190 | 52 194 | 62 197 | 260 689 | 170 485 | 110 291 | 83 245 | 55 199 | 38 135 | 16 80 | 3 24 | 3 17 | 1,196 3,814 | 1,287 4,240 |
| | | | | | | | | | | | | | | | | 0 2 | 0 |
| | | 1 | 2 | 1 | | 1 | 6 | 4 | 3 | 5 | 1 | 1 | 1 | | | 26 | 26 |
| 31 | 33 | 36 | <u> </u> | 67 | <u> </u> | 76 | 14 257 | 12 224 | 9 147 | 14 149 | 13 154 | 113 | 2 82 | <u> </u> | 31 | 90 | 91 1,576 |
| 61 | 91 | 121 | 201 | 207 | 172 | 158 | 703 | 522 | 377 | 402 | 407 | 336 | 224 | 138 | 101 | 4,221 | 4,260 |
| 270 474 | 251 569 | 228 509 | 17 84 | 17 58 | 12 40 | 4 16 | 16 63 | 13 40 | 6 29 | 13 48 | 16 73 | 7 58 | 4 32 | 5 19 | 2 3 | 881 2,115 | 1,248 2,642 |
| 2 8 | | | | | 1 1 | _ 1 | 1 1 | 1 | | | 1 | 1 | | | | 7 19 | 8 20 |
| 15 | 22 | 20 | 20 | 13 | 19 | 14 | 80 | 54 | 29 | 56 | 28 | 17 | 15 | 6 | 2 | 410 | 450 |
| 40 91 | 36 159 | 53 149 | 75 141 | 66 147 | 54 140 | 55 131 | 216 683 | 174 459 | 122 346 | 100 298 | 114 222 | 92 160 | 37 76 | 31 | | 1,284 3,266 | 1,428 3,463 |
| 375 | 420 | 455 | 486 | 504 | 536 | | 1,951 | 1,527 | 1,037 | 911 | 849 | 627 | 322 | 175 | | 10,727 | 11,420 |
| _ | _ | _ | _ | _ | _ | _ | _ | _ | _ | _ | _ | _ | _ | _ | _ | 0 | 7 61 |
| _ | | _ | | | | _ | _ | | | _ | _ | | | | _ | 0 | 56 76 |
| 669 | 771 | 726 | 2,066 535 1,531 | 545 | 502 | 491 | 2,285 | 1,578 | 1,105 | 994 | 778 | 2,341 534 1,807 | | 691 138 553 | 536 4 126 | 45,661 12,099 | 51,150 13,751 37,399 |

| Ten-Year Arrest Data | | | | | | | | | | | |
|--|--------|----------------------------|-------------------------|----------------------------|-------------------------|----------------------------|-------------------------|----------------------------|-------------------------|--|--|
| Classification of Offenses | Sex | '12 Adult | '12 Juv. | '11 Adult | '11 Juv. | '10 Adult | '10 Juv. | '09 Adult | '09 Juv. | | |
| Murder and Non-negligent Manslaughter | F M | 4 18 | 1 | 1 17 | _ | 1 18 | _ | 3 17 | | | |
| Manslaughter by Negligence | F | 2 | | 1 | | 10 | | | | | |
| | M | 1 | | _ | | 1 | | _ | | | |
| Forcible Rape | F M | 1 47 | | 1 52 | | 60 | 8 | 57 | 19 | | |
| Robbery | F | 34 | 1 | 24 | 2 | 29 | 6 | 21 | | | |
| A 1.4 II | M F | 178 | 16 | 165 | 17 | 146 | 10 | 148 | 15 | | |
| Aggravated Assault | г М | 63 355 | 7 38 | 69 346 | 3 29 | 76 449 | 21 64 | 92 452 | 14 54 | | |
| Burglary, Breaking and Entering | F | 162 | 22 | 143 | 35 | 134 | 23 | 164 | 44 | | |
| Larceny-Theft (except Auto Theft) | M F | 915 2,441 | 201 478 | 1,004 2,161 | 222 425 | 980 2,019 | 303 503 | 2,191 | 264 575 | | |
| Larceny-Therr (except Auto Therr) | M | 3,094 | 619 | 3,173 | 632 | 2,853 | 744 | 2,777 | 843 | | |
| Motor Vehicle Theft | F | 42 | 10 | 36 | 16 | 30 | 16 | 27 | 21 | | |
| Other Assaults | M F | 153 1,364 | 291 | 184 1,434 | 65 274 | 1,406 | 51 275 | 1,372 | 293 | | |
| Other Assaults | M | 4,263 | 444 | 4,311 | 557 | 4,145 | 579 | 4,417 | 561 | | |
| Arson | F M | 3 34 | 8 31 | 7 38 | 4 28 | 9 49 | 1 44 | 7 41 | 5 24 | | |
| Forgery and Counterfeiting | F | 104 | 1 | 138 | | 110 | 1 | 94 | | | |
| | M | 175 | 3 | 228 | 2 | 200 | 4 | 169 | 4 | | |
| Fraud | F M | 255 389 | 1 12 | 303 440 | 1 14 | 291 412 | 5 19 | 350 497 | 9 17 | | |
| Embezzlement | F | 22 | | 25 | 1 | 15 | | 20 | 1 | | |
| | M | 34 | 1 | 27 | 3 | 25 | 3 | 14 | | | |
| Stolen Property: Buying, Receiving, Possessing | F M | 41 147 | 1 9 | 41 130 | 6 21 | 35 157 | 3 16 | 31 127 | 6 28 | | |
| Vandalism | F | 162 | 53 | 186 | 50 | 210 | 56 | 205 | 78 | | |
| | M | 886 | 348 | 903 | 320 | 839 | 351 | 898 | 383 | | |
| Weapons: Carrying, Possessing, etc. | F M | 26 347 | 3 28 | 27 337 | 7 34 | 19 336 | 8 50 | 27 337 | 5 42 | | |
| Prostitution and Commercialized Vice | F | 17 | _ | 16 | | 4 | 1 | 18 | | | |
| Con Official (constant Francish Property | M F | 37 8 | 2 | 10 | 5 | 5 | <u>2</u> 4 | 10 | 1 3 | | |
| Sex Offenses (except Forcible Rape and Prostitution) | г М | 217 | 50 | 201 | 38 | 220 | 50 | 197 | 28 | | |
| Drug Abuse Violations, Grand Total | F | 1,196 | 91 | 1,181 | 106 | 1,232 | 111 | 1,134 | 114 | | |
| Gambling Total | M F | 3,814 | 426 | 3,934 | 407 | 4,113 | 456 | 4,128 | 503 | | |
| Gamoning Total | M | | 1 | 1 | _ | | _ | 1 | _ | | |
| Offenses Against Family and | F | 26 | _ | 29 | _ | 27 | 3 | 25 | | | |
| Children Driving Under the Influence | M F | 90 1,562 | 1 14 | 99 1,477 | 1 9 | 74 1,672 | 8 | 75 1,777 | 4 12 | | |
| | M | 4,221 | 39 | 4,288 | 38 | 4,493 | 32 | 5,019 | 55 | | |
| Liquor Laws | F | 881 | 367 527 | 859 | 335 | 1,072 | 458 | 1,263 | 477 | | |
| Drunkenness | M F | 2,115 | 527 | 2,184 | 558 1 | 2,773 | 647 | 3,051 | 727 | | |
| | M | 19 | 1 | 15 | 4 | 19 | 5 | 21 | 10 | | |
| Disorderly Conduct | F M | 410 1,284 | 40 144 | 388 1,182 | 49 96 | 414 1,245 | 83 179 | 387 1,291 | 66 141 | | |
| All Other Offenses (Except Traffic) | F | 3,266 | 197 | 3,536 | 218 | 3,524 | 289 | 3,531 | 286 | | |
| | M | 10,727 | 693 | 10,938 | 628 | 11,731 | 836 | 11,988 | 806 | | |
| Curfew and Loitering Law Violations | F M | | 7 61 | _ | 5 30 | _ | 13 46 | | 28 62 | | |
| Runaways | F | | 56 | | 55 | | 43 | | 56 | | |
| - | M | _ | 76 | _ | 82 | _ | 50 | _ | 45 | | |
| Total Female Total Male Grand Total | | 12,099 33,562 45,661 | 1,652 3,837 5,489 | 12,094 34,207 46,301 | 1,607 3,848 5,455 | 12,341 35,479 47,820 | 1,940 4,552 6,492 | 12,753 36,725 49,478 | 2,097 4,691 6,788 | | |

| | Ten-Year Arrest Data | | | | | | | | | | | |
|----------------------------|----------------------|----------------------------|----------------|----------------------------|-------------------------|----------------------------|-------------------------|----------------------------|-------------------------|----------------------------|-------------------------|--|
| '08 Adult | '08 Juv. | '07 Adult | '07 Juv. | '06 Adult | '06 Juv. | '05 Adult | '05 Juv. | '04 Adult | '04 Juv. | '03 Adult | '03 Juv. | |
| 2 | | 1 | _ | 1 | _ | | | 2 | _ | 1 | | |
| 18 | 1 | 20 | | 15 | | 13 | 1 | 19 | | 12 | | |
| _ | _ | _ | _ | 1 | 1 | _ | _ | 4 | _ | _ | _ | |
| 1 | | 1 | _ | 4 | | 1 | 1 | 3 | 1 | | | |
| 25 | 10 | 62 | 5 | 59 12 | 22 4 | 91 | 23 | 81 | 20 5 | 71 | 19 | |
| 127 | 21 | 134 | 16 | 147 | 23 | 145 | 27 | 122 | 27 | 101 | 16 | |
| 99 470 | 15 72 | 101 466 | 21 60 | 61 401 | 13 78 | 64 356 | 10 83 | 100 388 | 12 80 | 85 434 | 16 62 | |
| 126 | 46 | 131 | 35 | 128 | 52 | 112 | 67 | 123 | 41 | 118 | 57 | |
| 847 | 320 | 784 | 356 | 805 | 403 | 699 | 355 | 703 | 406 | 687 | 402 | |
| 2,015 2,908 | 654 888 | 1,860 2,674 | 588 896 | 1,543 2,335 | 518 866 | 1,577 2,309 | 746 950 | 1,432 2,365 | 807 1,026 | 1,278 2,307 | 866 1,205 | |
| 42 | 16 | 31 | 15 | 28 | 21 | 2,309 | 21 | 2,303 | 41 | 36 | 28 | |
| 195 | 76 | 169 | 71 | 169 | 78 | 183 | 81 | 180 | 105 | 190 | 116 | |
| 1,413 4,398 | 291 578 | 1,472 4,658 | 261 583 | 1,420 4,677 | 293 646 | 1,352 4,560 | 312 667 | 1,359 4,491 | 342 669 | 1,430 4,750 | 322 785 | |
| 9 | _ | 13 | 3 | 9 | 4 | 3 | 4 | 2 | 4 | 7 | 4 | |
| 26 | 28 | 27 | 27 | 32 | 32 | 22 | 23 | 16 | 25 | 21 | 39 | |
| 105 189 | 5 7 | 139 202 | 3 8 | 103 246 | 9 11 | 143 219 | 9 19 | 127 188 | 6 25 | 122 183 | 12 18 | |
| 381 | 3 | 392 | 12 | 348 | 8 | 403 | 8 | 505 | 16 | 478 | 10 | |
| 475 | 19 | 449 | 8 | 497 | 24 | 517 | 9 | 496 | 31 | 564 | 17 | |
| 20 25 | 1 2 | 27 23 | 2 4 | 28 19 | <u> </u> | 10 21 | <u> </u> | 14 11 | | 15 17 | | |
| 31 | 5 | 38 | 10 | 33 | 6 | 39 | 5 | 49 | 11 | 56 | 12 | |
| 116 | 34 | 116 | 30 | 125 | 33 | 158 | 32 | 185 | 48 | 182 | 58 | |
| 174 868 | 73 361 | 175 864 | 63 420 | 196 959 | 86 503 | 151 986 | 66 419 | 144 959 | 97 429 | 204 873 | 74 514 | |
| 19 | 4 | 15 | 3 | 23 | 5 | 16 | 4 | 13 | 4 | 9 | 4 | |
| 291 14 | 42 | 343 | 56 | 323 | 48 | 295 | 41 | 260 | 43 | 209 | 33 | |
| 14 | _ | 12 32 | <u> </u> | 11 14 | 1 3 | 10 10 | | 11 15 | 3 | 5 7 | _ | |
| 9 | 1 | 5 | | 8 | 4 | 10 | 1 | 13 | 3 | 10 | 3 | |
| 217 1,217 | 49 99 | 189 1,215 | 64 108 | 214 1,116 | 123 | 227 943 | 54 129 | 1,013 | 160 | 202 803 | 154 | |
| 3,997 | 456 | 3,931 | 463 | 4,045 | 511 | 3,684 | 496 | 3,806 | 646 | 3,468 | 674 | |
| 1 | _ | _ | _ | 4 | _ | _ | _ | _ | _ | _ | _ | |
| 20 | 1 | 36 | 3 | 71 | 1 | 99 | 4 | 88 | | 71 | 4 | |
| 72 | 1 | 99 | 2 | 304 | 3 | 369 | 8 | 240 | 4 | 265 | 5 | |
| 1,801 | 27 | 1,941 | 35 | 1,779 | 46 | 1,525 | 39 | 1,441 | 25 | 1,551 | 34 | |
| 5,378 1,034 | 69 426 | 6,021 922 | 83 380 | 5,757 1,045 | 143 441 | 5,611 777 | 99 357 | 5,698 535 | 110 318 | 5,644 567 | 128 286 | |
| 2,661 | 644 | 2,435 | 727 | 2,646 | 787 | 2,289 | 681 | 2,093 | 620 | 1,981 | 723 | |
| 5 | 4 | 10 | 3 | 15 | 7 | 5 | | 5 | 10 | 13 | 7 | |
| 29 397 | 5 64 | 392 | 5 48 | 47 378 | 9 49 | 13 320 | 43 | 390 | 10 54 | 297 | 12 42 | |
| 1,288 | 137 | 1,323 | 120 | 1,288 | 130 | 1,262 | 125 | 1,248 | 116 | 1,070 | 163 | |
| 3,726 12,654 | 244 874 | 3,788 12,727 | 312 1,013 | 3,504 12,657 | 335 1,123 | 3,205 11,912 | 353 1,148 | 3,339 12,448 | 491 1,368 | 3,346 12,609 | 489 1,548 | |
| 12,034 | 22 | 12,727 | 1,013 | 12,037 | 1,123 | 11,912 | 22 | 12,448 | 22 | 12,009 | 35 | |
| | 42 | _ | 38 | _ | 62 | _ | 78 | _ | 47 | _ | 71 | |
| _ | 57 45 | _ | 55 49 | _ | 90 51 | _ | 56 52 | | 90 68 | | 111 84 | |
| 12 (0) | 2,060 | 12 724 | 1,984 | | | | | | | | | |
| 12,686 37,329 50,015 | 4,782 6,842 | 12,734 37,797 50,531 | 5,108 7,092 | 11,868 37,786 49,654 | 2,127 5,640 7,767 | 10,807 35,953 46,760 | 2,258 5,482 7,740 | 10,748 36,267 47,015 | 2,552 5,987 8,539 | 10,513 35,894 46,407 | 2,572 6,735 9,307 | |

| 0.1% 0.4% 2.1% 2.0% 2.7% 3.5% 10.7% | 0.1% 0.5% 2.5% 4.5% 7.3% 10.7% |
|--------------------------------------|---|
| 0.4% 2.1% 2.0% 2.7% 3.5% | 0.5% 2.5% 4.5% 7.3% |
| 2.1% 2.0% 2.7% 3.5% | 2.5% 4.5% 7.3% |
| 2.0% 2.7% 3.5% | 4.5% 7.3% |
| 2.7% 3.5% | 7.3% |
| 3.5% | |
| | 10.7% |
| 10.7% | |
| | |
| | |
| 4.7% | 15.4% |
| 5.3% | 20.8% |
| 5.2% | 26.0% |
| 4.0% | 30.0% |
| 4.1% | 34.1% |
| 3.9% | 38.0% |
| 3.5% | 41.6% |
| 15.6% | 57.1% |
| 11.9% | 69.1% |
| 7.8% | 76.9% |
| 7.2% | 84.1% |
| 6.4% | 90.5% |
| 4.6% | 95.1% |
| 2.5% | 97.6% |
| 1.4% | 99.0% |
| 1.0% | 100.0% |
| 89.3% | |
| _ | 1.4% 1.0% |

See explanation of juvenile arrest procedure on page 54. (Cumulative percentage may not total 100% because of rounding.)

Arrests — Drug and Liquor Violations

Due to the nature of the violations and a high interest and concern by public officials and the citizens of Maine generally, a special review is provided of drug and alcohol-related arrests. The charts displayed reveal the number and age of people arrested during 2012.

The information provided here should be of interest to social agencies involved in the study of drugs and alcohol problems in Maine. The information pinpoints the predominant drug and liquor arrests in Maine by age and identifies possible problem areas.

Facts revealed by the chart on drug violations:

- 83.0% of all juvenile drug arrests involved possession violations, while 17.0% were for sale or manufacturing of drugs.
- 78.5% of all adult drug arrests involved possession violations, while 21.5% were for sale or manufacturing of drugs.
- Of the 5,527 total drug arrests: 4,240 were male, 1,287 were female.
- Total drug arrests decreased by 1.8% from the 5,628 arrests in 2011.

Facts revealed by the chart on liquor violations:

- 94.4% of all juvenile arrests involving liquor were for violations of liquor laws, while 5.6% were for driving under the influence of liquor.
- 65.9% of all adult arrests involving liquor were for driving under the influence of liquor, while 34.1% were for violations of liquor laws.
- Arrests for driving under the influence of liquor during 2012 increased by 0.4% from the 2011 total. There were 5,812 OUI arrests in 2011 5,836 in 2012. Adult OUI arrests increased 0.3% and juvenile OUI arrests increased 12.8%.
- Of the 5,836 OUI arrests in 2012, 4,260 were male 1,576 were female.
- Adults accounted for 99.1% of all OUI arrests for 2012.
- Juvenile liquor arrests increased 0.7%, from 940 in 2011 to 947 in 2012.

| | | O | - | ests by Age - naving been fo | | urged) | |
|---------------------|------------|-----------|--------|---------------------------------|-----------------------------|--------|--------------------------------------|
| Age | · | RUG ARRES | | | QUOR ARRI Liquor Laws | , | Total Drug & Liquor Arrests |
| Under 10 | _ | _ | 0 | _ | _ | 0 | 0 |
| 10-12 | 2 | 4 | 6 | _ | 7 | 7 | 13 |
| 13-14 | 15 | 46 | 61 | _ | 85 | 85 | 146 |
| 15 | 18 | 75 | 93 | 3 | 146 | 149 | 242 |
| 16 | 21 | 128 | 149 | 11 | 268 | 279 | 428 |
| 17 | 32 | 176 | 208 | 39 | 388 | 427 | 635 |
| Total Juvenile A | rrests 88 | 429 | 517 | 53 | 894 | 947 | 1,464 |
| Percent of Total | 17.0% | 83.0% | 100.0% | 5.6% | 94.4% | 100.0% | |
| 18 | 43 | 268 | 311 | 92 | 744 | 836 | 1,147 |
| 19 | 48 | 324 | 372 | 124 | 820 | 944 | 1,316 |
| 20 | 50 | 306 | 356 | 157 | 737 | 894 | 1,250 |
| 21-29 | 404 | 1,613 | 2,017 | 1,974 | 327 | 2,301 | 4,318 |
| 30-39 | 269 | 787 | 1,056 | 1,270 | 88 | 1,358 | 2,414 |
| 40-49 | 175 | 407 | 582 | 1,112 | 150 | 1,262 | 1,844 |
| 50-59 | 69 | 200 | 269 | 755 | 101 | 856 | 1,125 |
| 60 and over | 20 | 27 | 47 | 299 | 29 | 328 | 375 |
| Total Adult Arre | ests 1,078 | 3,932 | 5,010 | 5,783 | 2,996 | 8,779 | 13,789 |
| Percent of Total | 21.5% | 78.5% | 100.0% | 65.9% | 34.1% | 100.0% | |
| Grand Totals | 1,166 | 4,361 | 5,527 | 5,836 | 3,890 | 9,726 | 15,253 |
| Percent of Total | 21.1% | 78.9% | 100.0% | 60.0% | 40.0% | 100.0% | |

| | | | | Drug Ai | rrest A | Analysis 2 | 2012 | | | | |
|----------------|---|-------|-----------|----------------------------|----------------|---|-------|-----------|----------------------------|----------------|------------------------------------|
| Age | Opium, cocaine and derivatives | Mari- | Synthetic | Other dangerous non- | Sub- totals | Opium, cocaine and derivatives | Mari- | Synthetic | Other dangerous non- | Sub- totals | Grand Totals Drug Arrests |
| Under 10 | _ | _ | _ | _ | 0 | _ | _ | _ | _ | 0 | 0 |
| 10–12 | _ | 2 | _ | _ | 2 | _ | 4 | _ | _ | 4 | 6 |
| 13–14 | _ | 7 | 1 | 7 | 15 | _ | 40 | _ | 6 | 46 | 61 |
| 15 | _ | 10 | 1 | 7 | 18 | _ | 66 | 2 | 7 | 75 | 93 |
| 16 | 1 | 13 | 1 | 6 | 21 | 1 | 119 | 1 | 7 | 128 | 149 |
| 17 | 1 | 19 | 3 | 9 | 32 | 2 | 161 | 3 | 10 | 176 | 208 |
| Total < 18 | 3 2 | 51 | 6 | 29 | 88 | 3 | 390 | 6 | 30 | 429 | 517 |
| 18 | 9 | 25 | 2 | 7 | 43 | 8 | 237 | 8 | 15 | 268 | 311 |
| 19 | 8 | 24 | 5 | 11 | 48 | 15 | 261 | 16 | 32 | 324 | 372 |
| 20 | 5 | 27 | 9 | 9 | 50 | 18 | 248 | 19 | 21 | 306 | 356 |
| 21 | 9 | 19 | 8 | 8 | 44 | 17 | 198 | 9 | 29 | 253 | 297 |
| 22 | 8 | 22 | 5 | 13 | 48 | 26 | 136 | 20 | 36 | 218 | 266 |
| 23 | 19 | 13 | 8 | 13 | 53 | 23 | 129 | 12 | 29 | 193 | 246 |
| 24 | 10 | 18 | 11 | 10 | 49 | 24 | 127 | 22 | 37 | 210 | 259 |
| 25–29 | 50 | 64 | 49 | 47 | 210 | 103 | 359 | 78 | 199 | 739 | 949 |
| 30–34 | 48 | 59 | 27 | 32 | 166 | 90 | 218 | 57 | 124 | 489 | 655 |
| 35–39 | 14 | 35 | 18 | 36 | 103 | 46 | 134 | 49 | 69 | 298 | 401 |
| 40–44 | 21 | 32 | 23 | 22 | 98 | 36 | 96 | 31 | 67 | 230 | 328 |
| 45–49 | 15 | 33 | 14 | 15 | 77 | 27 | 75 | 20 | 55 | 177 | 254 |
| 50–54 | 6 | 27 | 7 | 4 | 44 | 20 | 70 | 15 | 24 | 129 | 173 |
| 55–59 | 5 | 10 | 4 | 6 | 25 | 7 | 40 | 8 | 16 | 71 | 96 |
| 60–64 | _ | 3 | 1 | 4 | 8 | 2 | 11 | 4 | 2 | 19 | 27 |
| Over 65 | 1 | 5 | 5 | 1 | 12 | 2 | 5 | _ | 1 | 8 | 20 |
| Total > 18 | 3 228 | 416 | 196 | 238 | 1,078 | 464 | 2,344 | 368 | 756 | 3,932 | 5,010 |
| Grand Total | 230 | 467 | 202 | 267 | 1,166 | 467 | 2,734 | 374 | 786 | 4,361 | 5,527 |

POLICE EMPLOYMENT DATA

The Uniform Crime Reporting System in Maine incorporates a collection of important data relating to police within the state. Information such as ratio of police to population, assaults on officers, and related analysis are covered in this section.

As of October 31, 2012, the following information was gathered from 135 reporting agencies.

Sworn Personnel

- There were 1,597 full-time municipal law enforcement officers, representing 1.88 officers per 1,000 population for urban population areas.
- There were 333 full-time sworn law enforcement officers employed by Maine's 16 Sheriff's Departments. There were 310 sworn officers employed by the Maine State Police. The ratio of officers per 1,000 population in rural areas is 1.34.
- Statewide, there were 2,262 full-time sworn law enforcement officers. The total complement of officers represents a rate of 1.70 officers per 1,000 population.
- Nationally, in 2011, the average rate per 1,000 was 2.2. The average 2011 rate for the New England states was 2.2.

Civilian Personnel

- The number of full-time civilian support personnel employed by the municipal departments in Maine was 356.
- There were 78 civilians employed full-time by the county Sheriff's Departments. The Maine State Police employed 128 full-time civilians.
- The total number of full-time civilian support personnel employed statewide was 589.

Caution should be exercised in using rates for comparative purposes, since a wide variety of factors dictate the number of employees necessary to various law enforcement agencies. The term "full-time sworn" officers does not mean that these personnel are performing regular police enforcement duties in investigations, patrol and deterrent practices. The need for regulatory duties, correction duties, administrative duties and assigned special duties affects the number of personnel available for regular law enforcement duties. Comparing agencies should not be done without considering the "in-house" duties and responsibilities of the agencies involved.

Figures for Sheriff's Department personnel for the year 2012 do not include persons serving as correctional or court personnel in all Sheriff's Departments. Population figures given here may vary from those shown in the County Crime Analysis (pp. 98–104), which reflect a population update at another part of the year.

| | P | Police En | nployi | nent Date | a 2012 | | | | |
|--------------------|------------|------------------|---------|--------------------|--------|----------------|-----|------|-------|
| | ; | Sworn Law Off | Enforce | ement Officers/ | | ilian onnel | To | otal | |
| Agency | Population | M | F | 1,000 | M | F | M | F | Total |
| Androscoggin SO | 27,894 | 19 | _ | 0.7 | 5 | 5 | 24 | 5 | 29 |
| Auburn PD | 23,002 | 49 | 2 | 2.2 | 2 | 5 | 51 | 7 | 58 |
| Lewiston PD | 36,519 | 75 | 7 | 2.2 | 4 | 7 | 79 | 14 | 93 |
| Livermore Falls PD | 3,180 | 6 | _ | 1.9 | | _ | 6 | _ | 6 |
| Lisbon PD | 8,993 | 13 | 1 | 1.6 | 3 | 2 | 16 | 3 | 19 |
| Mechanic Falls PD | 3,025 | 5 | _ | 1.7 | _ | | 5 | _ | 5 |
| Sabattus PD | 4,866 | 5 | 1 | 1.2 | _ | 1 | 5 | 2 | 7 |
| Total Androscoggin | 107,479 | 172 | 11 | 1.7 | 14 | 20 | 186 | 31 | 217 |
| Aroostook SO | 28,626 | 15 | 1 | 0.6 | _ | 2 | 15 | 3 | 18 |
| Caribou PD | 8,150 | 16 | _ | 2.0 | | 1 | 16 | 1 | 17 |
| Fort Fairfield PD | 3,480 | 4 | _ | 1.1 | _ | _ | 4 | _ | 4 |
| Fort Kent PD | 4,078 | 4 | _ | 1.0 | 1 | 3 | 5 | 3 | 8 |
| Houlton PD | 6,095 | 15 | 1 | 2.6 | 2 | 2 | 17 | 3 | 20 |
| Madawaska PD | 4,017 | 4 | 1 | 1.2 | _ | 1 | 4 | 2 | 6 |
| Presque Isle PD | 9,648 | 13 | 2 | 1.6 | 1 | 4 | 14 | 6 | 20 |
| Van Buren PD | 2,161 | 3 | _ | 1.4 | _ | _ | 3 | _ | 3 |
| Ashland PD | 1,296 | 2 | _ | 1.5 | _ | _ | 2 | _ | 2 |
| Limestone PD | 2,306 | 3 | _ | 1.3 | _ | _ | 3 | _ | 3 |
| Washburn PD | 1,679 | 2 | _ | 1.2 | _ | _ | 2 | _ | 2 |
| Total Aroostook | 71,536 | 81 | 5 | 1.2 | 4 | 13 | 85 | 18 | 103 |
| Cumberland SO | 51,739 | 57 | 3 | 1.2 | 6 | 5 | 63 | 8 | 71 |
| Brunswick PD | 20,343 | 33 | 3 | 1.8 | 5 | 9 | 38 | 12 | 50 |
| Cape Elizabeth PD | 9,045 | 13 | _ | 1.4 | 1 | _ | 14 | _ | 14 |
| Falmouth PD | 11,221 | 17 | _ | 1.5 | 4 | 3 | 21 | 3 | 24 |
| Gorham PD | 16,432 | 22 | 1 | 1.4 | _ | 2 | 22 | 3 | 25 |
| Portland PD | 66,413 | 134 | 21 | 2.3 | 15 | 48 | 149 | 69 | 218 |
| South Portland PD | 25,087 | 48 | 4 | 2.1 | 3 | 1 | 51 | 5 | 56 |
| Scarborough PD | 18,982 | 34 | 3 | 1.9 | 12 | 4 | 46 | 7 | 53 |
| Westbrook PD | 17,553 | 33 | 4 | 2.1 | 2 | 1 | 35 | 5 | 40 |

| | Sworn L | aw Enforce | | | vilian . | | | |
|--|------------------------|---------------|--------------------|---------------|-------------|-----------------|---------------|-----------------|
| Agency Populat | ion M | Officers F | Officers/ 1,000 | Per M | sonnel F | М | Total F | Total |
| · · · · · - · - · | 228 8 | | 1.5 | _ | 1 | 8 | 1 | 9 |
| Cumberland PD 7, | 236 10 | | 1.4 | _ | 1 | 10 | 1 | 11 |
| | 906 12 | | 1.6 | _ | 2 | 12 | 3 | 15 |
| | 376 10 054 23 | | 1.4 1.5 | _ 1 | 1 3 | 10 24 | 3 5 | 13 29 |
| Univ. Maine - Gorham | — 10 | | 1.5 | 5 | 3 | 15 | 4 | 19 |
| Total Cumberland 282, | - | | 1.8 | 54 | 84 | 518 | 129 | 647 |
| | 087 15 | _ | 1.2 | 6 | 6 | 21 | 6 | 27 |
| , | 765 12 | | 1.7 | _ | 1 | 12 | 2 | 14 |
| | 848 7 | | 1.4 | _ | 1 | 7 | 1 | 8 |
| | 115 5 175 3 | | 1.5 2.6 | | | 5 3 | 1 | 6 3 |
| Univ. Maine - Farmington | _ 4 | | | 1 | _ | 5 | _ | 5 |
| Carrabassett Valley PD | 779 1 | | 1.3 | _ | _ | 1 | _ | 1 |
| | 769 47 | | 1.6 | 7 | 8 | 54 | 10 | 64 |
| | 225 16 | | 0.5 | _ | 2 | 16 | 2 | 18 |
| | 253 13 770 14 | | 2.5 2.1 | 2 1 | 2 3 | 15 15 | 2 5 | 17 20 |
| | 945 7 | | 1.4 | 4 | _ | 11 | _ | 11 |
| Mount Desert PD 2, | 061 7 | · | 3.4 | 2 | 2 | 9 | 2 | 11 |
| | 771 5 | | 2.8 | 2 | 2 | 7 | 2 | 9 |
| | 743 2 | | 1.1 | | _ | 2 | _ | 2 |
| | 333 1 518 — | _ | 3.0 | _ | | 1 | _ | 1 0 |
| | 619 65 | 2 | 1.2 | 11 | 11 | 76 | 13 | 89 |
| | 344 18 | | 0.4 | 3 | _ | 21 | _ | 21 |
| Augusta PD 19, | 117 35 | 4 | 2.0 | 4 | 11 | 39 | 15 | 54 |
| | 793 12 | | 2.1 | _ | 2 | 12 | 2 | 14 |
| | 379 5 709 28 | | 2.1 1.8 | | 8 | 5 30 | 9 | 5 39 |
| | 709 28 233 10 | | 1.6 | _ | o 1 | 10 | 1 | 39 11 |
| | 096 4 | | 1.0 | _ | | 4 | <u>.</u> | 4 |
| | 787 7 | | 1.2 | _ | 1 | 7 | 3 | 10 |
| | 086 9 483 3 | | 1.5 | 3 | 2 | 12 | 2 | 14 |
| Clinton PD 3, Total Kennebec 122 , | | | 0.9 1.1 | 12 | 25 | 3 143 | 32 | 3 175 |
| | 479 22 | | 1.1 | | | 22 | 1 | 23 |
| Camden PD 4, | 850 9 | | 2.1 | 1 | 1 | 10 | 2 | 12 |
| Rockland PD 7, | 297 17 | | 2.3 | 1 | 1 | 18 | 1 | 19 |
| | 781 5 | | 1.8 | _ | _ | 5 | _ | 5 |
| | 331 5 738 58 | | 1.5 1.5 | 1 3 | | 6 61 | 4 | 6 65 |
| | 136 21 | | 1.0 | | 2 | 21 | 2 | 23 |
| | 153 7 | | 3.3 | _ | 1 | 7 | 1 | 8 |
| Damariscotta PD 2, | 206 5 | | 2.3 | _ | 1 | 5 | 1 | 6 |
| | 044 7 | | 1.4 | _ | 1 | 7 | 1 | 8 |
| | 711 2 250 42 | | 0.8 1.3 | | | 2 42 | 1 6 | 3 48 |
| - | 958 18 | | 0.7 | | | 19 | 3 | 22 |
| | 831 12 | | 2.1 | 1 | 1 | 13 | <u> </u> | 13 |
| Dixfield PD 2, | 547 4 | | 2.0 | <u>.</u> | _ | 4 | 1 | 5 |
| Mexico PD 2, | 677 4 | 1 | 1.9 | _ | _ | 4 | 1 | 5 |
| | 006 8 | | 1.6 | _ | 1 | 8 | 1 | 9 |
| | 175 7 442 5 | | 1.4 1.7 | _ | _ | 7 5 | <u> </u> | 7 6 |
| Oxford PD 4, | 103 6 | | 1.7 | _ | 1 | 6 | 1 | 7 |
| | 739 64 | | 1.2 | 2 | 3 | 66 | 8 | 74 |
| | 108 28 | | 0.5 | _ | 4 | 28 | 5 | 33 |
| | 036 72 | | 2.3 | 3 | 12 | 75 40 | 15 | 90 |
| | 481 19 894 5 | | 2.3 1.3 | _ | 2 | 19 5 | 5 | 24 5 |
| | 084 6 | | 1.3 | _ | 1 | 6 | | 8 |
| Old Town PD 7, | 839 12 | 3 | 1.9 | 1 | 1 | 13 | 4 | 17 |
| Orono PD 10, | 364 13 | 1 | 1.4 | | 1 | 13 | 2 | 15 |

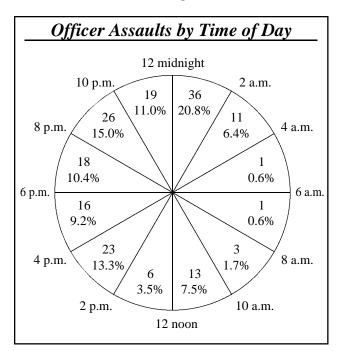
| | ; | Sworn Law Off | Enforce icers | ment Officers/ | | ilian onnel | Te | otal | |
|--|-------------------------|------------------|------------------|-------------------|----------|----------------|-----------------|---------|-----------------|
| Agency | Population | M | F | 1,000 | M | F | М | F | Total |
| Hampden PD | 7,254 | 11 | _ | 1.5 | _ | 1 | 11 | 1 | 12 |
| Millinocket PD | 4,502 | 8 | _ | 1.8 | _ | _ | 8 | _ | 8 |
| East Millinocket PD | 3,071 | 3 | _ | 1.0 | _ | _ | 3 | _ | 3 |
| Newport PD | 3,275 | 7 | _ | 2.1 | _ | _ | 7 | _ | 7 |
| Veazie PD | 1,918 | 4 | _ | 2.1 | _ | _ | 4 | _ | 4 |
| Univ. Maine - Orono | 2.076 | 17 | 1 | _ | 5 | 3 | 22 | 4 | 26 |
| Holden PD Total Penobscot | 3,076 153,902 | 3 208 | 13 | 1.0 1.4 | 9 | 25 | 3 217 | 38 | 3 255 |
| Piscataquis SO | 8,037 | 7 | | 0.9 | 7 | 5 | 14 | 5 | 19 |
| Dover-Foxcroft PD | 4,189 | 5 | _ | 1.2 | | _ | 5 | _ | 5 |
| Milo PD | 2,327 | 2 | _ | 0.9 | _ | _ | 2 | _ | 2 |
| Brownville PD | 1,243 | 2 | _ | 1.6 | _ | _ | 2 | _ | 2 |
| Greenville PD | 1,636 | 2 | _ | 1.2 | _ | 1 | 2 | 1 | 3 |
| Total Piscataquis | 17,432 | 18 | _ | 1.0 | 7 | 6 | 25 | 6 | 31 |
| Sagadahoc SO | 12,347 | 19 | _ | 1.5 | _ | 2 | 19 | 2 | 21 |
| Bath PD | 8,499 | 17 | 1 | 2.1 | 1 | 3 | 18 | 4 | 22 |
| Topsham PD | 8,770 | 11 | _ | 1.3 | _ | 1 | 11 | 1 | 12 |
| Richmond PD | 3,406 | 5 | 1 | 1.8 | _ | _ | 5 | 1 | 6 |
| Phippsburg PD | 2,212 | 1 | _ | 0.5 | _ | _ | 1 | _ | 1 |
| Total Sagadahoc Somerset SO | 35,234 | 53 | 2 | 1.6 | 1 | 6 | 54 | 8 | 62 17 |
| Fairfield PD | 27,749 6,714 | 15 8 | | 0.5 1.5 | _ | 1 | 15 8 | 2 3 | 17 |
| Skowhegan PD | 8.562 | 13 | 1 | 1.6 | _ | | 13 | 1 | 14 |
| Madison PD | 4,840 | 6 | | 1.2 | _ | 1 | 6 | 1 | 7 |
| Pittsfield PD | 4,202 | 6 | _ | 1.4 | _ | _ | 6 | _ | 6 |
| Total Somerset | 52,067 | 48 | 3 | 1.0 | _ | 4 | 48 | 7 | 55 |
| Waldo SO | 26,766 | 18 | _ | 0.7 | _ | 2 | 18 | 2 | 20 |
| Belfast PD | 6,665 | 13 | _ | 2.0 | _ | 1 | 13 | 1 | 14 |
| Searsport PD | 2,614 | 4 | _ | 1.5 | _ | _ | 4 | _ | 4 |
| Lincolnville PD Islesboro PD | 2,164 565 | 1 1 | _ | 0.5 1.8 | _ | _ | 1 1 | _ | 1 |
| Total Waldo | 38,774 | 37 | _ | 1.0 | _ | 3 | 37 | 3 | 1 40 |
| Washington SO | 23,170 | 10 | | 0.4 | | 1 | 10 | 1 | 11 |
| Calais PD | 3,105 | 7 | _ | 2.3 | _ | 1 | 7 | 1 | 8 |
| Eastport PD | 1,323 | 4 | _ | 3.0 | _ | _ | 4 | _ | 4 |
| Machias PD | 2,209 | 4 | _ | 1.8 | _ | _ | 4 | _ | 4 |
| Baileyville PD | 1,511 | 3 | _ | 2.0 | _ | | 3 | _ | 3 |
| Milbridge PD | 1,344 | 1 | _ | 0.7 | _ | _ | 1 | _ | 1 |
| Total Washington | 32,662 | 29 | | 0.9 | | 2 | 29 | 2 | 31 |
| York SO | 48,198 | 27 | _ | 0.6 | 6 | 5 | 33 | 5 | 38 |
| Biddeford PD | 21,402 | 44 | 2 | 2.1 | 7 | 13 | 51 47 | 15 | 66 |
| Kittery PD Old Orchard Beach PD | 9,548 8,678 | 16 18 | 2 2 | 1.9 2.3 | 1 | 6 2 | 17 18 | 8 4 | 25 22 |
| Saco PD | 18,595 | 29 | 4 | 1.8 | <u> </u> | 5 | 35 | 9 | 44 |
| Sanford PD | 20,925 | 37 | 4 | 2.0 | _ | 4 | 37 | 8 | 45 |
| Berwick PD | 7,291 | 10 | _ | 1.4 | | 1 | 10 | 1 | 11 |
| Eliot PD | 6,243 | 8 | 1 | 1.4 | _ | 1 | 8 | 2 | 10 |
| Kennebunk PD | 10,864 | 16 | 3 | 1.7 | 1 | 1 | 17 | 4 | 21 |
| Kennebunkport PD | 3,496 | 11 | _ | 3.1 | 1 | 4 | 12 | 4 | 16 |
| North Berwick PD | 4,607 | 8 | _ | 1.7 | _ | 1 | 8 | 1 | 9 |
| Ogunquit PD | 898 7,265 | 8 8 | 1 | 10.0 | <u> </u> | 1 | 8 9 | 2 3 | 10 |
| South Berwick PD Wells PD | 7,265 9,648 | 6 17 | 3 | 1.1 2.1 | 4 | 3 4 | 9 21 | 3 7 | 12 28 |
| York PD | 12,608 | 26 | 1 | 2.1 | 4 | 6 | 30 | 7 | 37 |
| Buxton PD | 8,083 | 9 | _ | 1.1 | 1 | 4 | 10 | 4 | 14 |
| Total York | 198,349 | 292 | 23 | 1.6 | 32 | 61 | 324 | 84 | 408 |
| All Other Dept. of Pub. Maine State Police | Sfty. — | 21 285 | 1 25 | _ | 20 55 | 7 73 | 41 340 | 8 98 | 49 438 |
| Totals | 1,329,192 | 2,115 | 147 | 1.7 | 231 | 358 | 2,346 | 505 | 2,851 |
| | * | | | | | | | | |

ASSAULTS ON LAW ENFORCEMENT OFFICERS

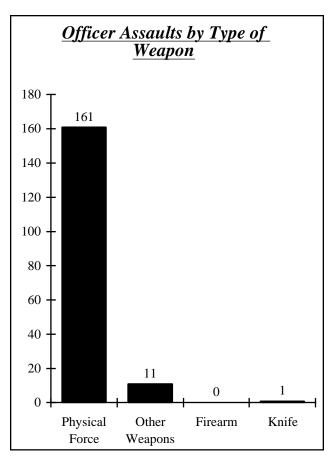
The following information is based on a detailed monthly collection of data in the Uniform Crime Reporting system regarding the problem of assaults on municipal, county and state law enforcement officers.

During 2012:

- There were 173 assaults on law enforcement officers, a decrease from the 2011 figure of 200.
- The ratio of assaults per 100 officers during 2012 was 7.6, compared to 8.8 assaults per 100 officers during 2011.
- The greatest number of officer assaults occurred while the officer was responding to disturbance calls 78, or 45.1% of the total.
- Personal weapons (hands, fists, feet, etc.) were used in 93.\% or 161 of the assaults.
- Of the 173 assaults, 28.3% (49) resulted in personal injury to the officer, while 71.7% (124) produced no injury.
- 45.1% of assaults were aimed at officers who were alone (78), 54.9% were directed at assisted officers (95).
- The most common time period of assaults was 8 p.m. to 2 a.m. (46.8%), with 20.8% occurring from 12 a.m. to 2 a.m.
- Law enforcement cleared 97.1% (168) of all assaults on officers.
- Of the 173 reported assaults on officers, 27 were on sheriff's deputies, 14 were on state police officers, and 132 were on municipal officers.

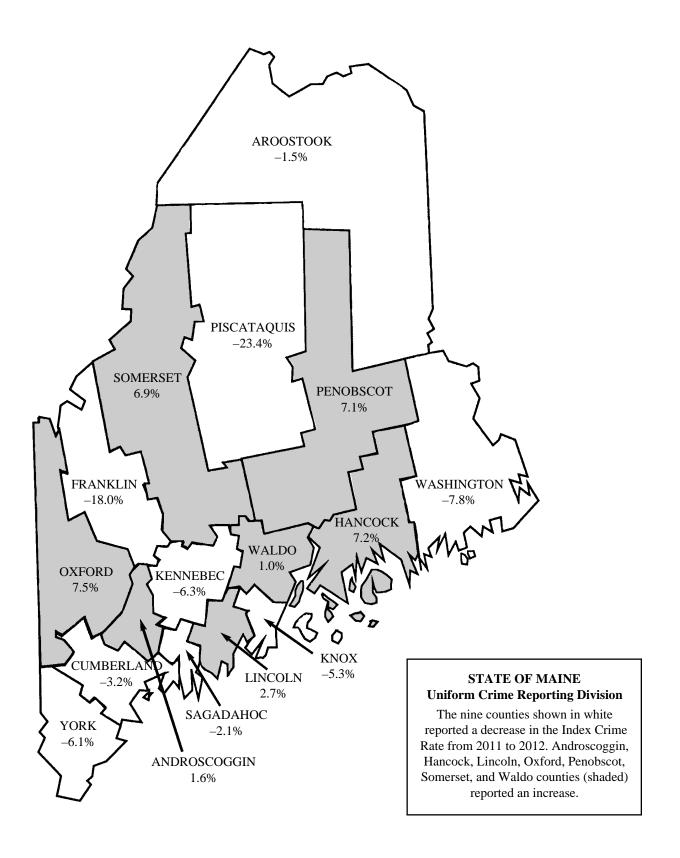


| Assaul | lts on | offi | cers by C | County |
|--------------|--------------|-----------------|-----------|-------------------------------|
| County | Assa 2011 | ults on 2012 | | 2012 Rate Per 100 Officers |
| Androscoggin | 16 | 22 | 37.5% | 12.0 |
| Aroostook | 5 | 6 | 20.0% | 7.0 |
| Cumberland | 47 | 39 | -17.0% | 7.7 |
| Franklin | 6 | 1 | -83.3% | 2.0 |
| Hancock | 1 | _ | -100.0% | _ |
| Kennebec | 31 | 12 | -61.3% | 8.7 |
| Knox | 2 | 4 | 100.0% | 6.7 |
| Lincoln | 4 | 9 | 125.0% | 20.9 |
| Oxford | 3 | 6 | 100.0% | 8.7 |
| Penobscot | 26 | 18 | -30.8% | 8.1 |
| Piscataquis | 2 | _ | -100.0% | _ |
| Sagadahoc | 2 | 4 | 100.0% | 7.3 |
| Somerset | 5 | 6 | 20.0% | 11.8 |
| Waldo | 2 | 2 | | 5.4 |
| Washington | 3 | 7 | 133.3% | 24.1 |
| York | 45 | 37 | -17.8% | 11.7 |
| Totals | 200 | 173 | -13.5% | 7.6 |



| | Of | ficer | Assai | ults by | y Circ | cumst | tances | s — 2 | 2012 | | | | |
|---|----------------|------------|--------------------------------------|---------------------------|-----------------------------|------------------------|--------------|------------------|-------------|--------------------|--------------|----------|---------------------------|
| | | | Гуре об | Weapo | on | | | Type | of Assi | gnment | | | |
| | llts | | er ument | erous | s, | ٤ | | Officer hicle | | tive or Assign. | Ot | ther | ılt |
| | Total Assaults | Firearm | Knife or Other Cutting Instrument | Other Dangerous Weapon | Hands, Fists, Feet, etc. | Two-Officer Vehicle | Alone | Assisted | Alone | Assisted | Alone | Assisted | Police Assault Cleared |
| Type of Activity | (A) | (B) | (C) | (D) | (E) | (F) | (G) | (H) | (I) | (J) | (K) | (L) | (M) |
| 1a. Responding to disturbance calls, domestic | 75 | | 1 | 2 | 72 | 8 | 28 | 30 | _ | _ | 1 | 8 | 73 |
| 1b. Responding to disturbance calls, all other | 3 | _ | _ | _ | 3 | _ | _ | 1 | _ | _ | 2 | _ | 3 |
| Burglaries in progress or pursuing burglary suspects | 10 | _ | _ | 3 | 7 | 1 | 5 | 4 | _ | _ | | _ | 10 |
| 3. Robberies in progress or pursuing robbery suspects | 1 | _ | _ | _ | 1 | _ | _ | _ | _ | _ | 1 | _ | 1 |
| 4. Attempting other arrests | 17 | | _ | 2 | 15 | _ | 5 | 9 | _ | _ | 2 | 1 | 16 |
| 5. Civil disorder (riot, mass disobedience) | 1 | | _ | _ | 1 | _ | _ | 1 | _ | | | _ | 1 |
| 6. Handling, transport- ing, custody of prisoners | 22 | _ | | _ | 22 | 1 | 7 | 2 | | 1 | 1 | 10 | 22 |
| 7. Investigating suspicious persons or circumstances | 15 | | _ | 1 | 14 | 1 | 5 | 2 | _ | 1 | 3 | 3 | 14 |
| 8. Ambush — no warning | 1 | _ | _ | _ | 1 | _ | _ | _ | _ | _ | 1 | _ | 1 |
| 9. Mentally deranged | 2 | _ | _ | _ | 2 | _ | 2 | _ | _ | _ | _ | _ | 2 |
| 10. Traffic pursuits and stops | 10 | | | 2 | 8 | 1 | 6 | 2 | | _ | | 1 | 10 |
| 11. All other | 16 | _ | _ | 1 | 15 | 1 | 7 | 2 | _ | 1 | 2 | 3 | 15 |
| 12. Totals (1–11) | 173 | 0 | 1 | 11 | 161 | 13 | 65 | 53 | 0 | 3 | 13 | 26 | 168 |
| 13. Number with personal injury | 49 | _ | _ | 1 | 48 | | | | | | | | |
| 14. Number without personal injury | 124 | _ | 1 | 10 | 113 | | 1 | I | l | I | | I | I |
| 15. Time of assaults A.M. P.M. | 36 6 | 11 23 | 1 16 | 1 18 | 3 26 | 13 19 | | | | | | | |
| 12 | 2:01 2: | 00 4: | 00 6: | 00 8: | 00 10 | :00 12 | .00 | | | | | | |

COUNTY CRIME ANALYSIS



| Androscoggin Coun | ty | | | January–December 2012 | | | | | | | | |
|--|-------------------------|----------------|--------|-----------------------|---------|-----------------------|------------|--------------|-----------|---------|--------------------------|-------------------|
| Contributing Agency | Estimated Population | | Murder | Rape | Robbery | Aggravated Assault | Burglary | Larceny | M/V Theft | Arson | Total Index Crimes | Clearance Rate |
| Androscoggin SO | _ | _ | _ | 8 | 2 | 1 | 106 | 129 | 4 | 2 | 252 | 26.59 |
| Auburn | 23,002 | 50.43 | _ | 10 | 16 | 11 | 178 | 914 | 27 | 4 | 1,160 | 46.21 |
| Lewiston | 36,519 | 40.36 | _ | 15 | 43 | 22 | 328 | 1,016 | 41 | 9 | 1,474 | 23.13 |
| Livermore Falls | 3,180 | 35.22 | _ | 1 | _ | | 19 | 89 | 3 | _ | 112 | 17.86 |
| Lisbon | 8,993 | 18.90 | _ | 5 | 1 | 3 | 53 | 99 | 8 | 1 | 170 | 20.00 |
| Mechanic Falls | 3,025 | 15.21 | _ | _ | _ | 2 | 11 | 31 | 2 | _ | 46 | 32.61 |
| Sabattus | 4,866 | 14.18 | _ | _ | 1 | 2 | 21 | 42 | 2 | 1 | 69 | 57.97 |
| Androscoggin SP | _ | _ | _ | | 1 | 3 | 51 | 77 | 12 | 4 | 148 | 22.97 |
| Androscoggin County Tota | ls 107,479 | 31.92 | _ | 39 | 64 | 44 | 767 | 2,397 | 99 | 21 | 3,431 | 31.68 |
| Total Urban Areas Total Rural Areas | 79,585 27,894 | 38.09 14.34 | _ | 31 8 | 61 | 40 4 | 610 157 | 2,191 206 | 83 16 | 15 6 | 3,031 400 | 32.53 25.25 |

| Aroostook County | | | | | | | | Janua | ıry–D | ecei | mber 2012 |
|--|----------------------|----------------|--------|---------|---------|-----------------------|------------|------------|-----------|--------|--------------------------|
| Contributing Agency | Estimated Population | | Murder | Rape | Robbery | Aggravated Assault | Burglary | Larceny | M/V Theft | Arson | Total Rate Crimes Crimes |
| Aroostook SO | _ | _ | _ | | | 1 | 26 | 38 | 4 | 1 | 70 27.14 |
| Caribou | 8,150 | 20.74 | — | _ | 1 | 4 | 26 | 134 | 4 | _ | 169 71.01 |
| Fort Fairfield | 3,480 | 15.23 | — | 1 | _ | 6 | 5 | 37 | 4 | _ | 53 83.02 |
| Fort Kent | 4,078 | 3.68 | — | _ | _ | 1 | 1 | 13 | | _ | 15100.00 |
| Houlton | 6,095 | 26.58 | — | 3 | 3 | 4 | 24 | 124 | 4 | _ | 162 54.94 |
| Madawaska | 4,017 | 10.46 | | _ | 1 | | 4 | 35 | 2 | | 42 52.38 |
| Presque Isle | 9,648 | 37.83 | — | 6 | 2 | 3 | 53 | 299 | 2 | _ | 365 33.15 |
| Van Buren | 2,161 | 2.78 | | _ | _ | 2 | 1 | 2 | 1 | | 6100.00 |
| Ashland | 1,296 | 12.35 | — | _ | _ | 1 | 8 | 7 | | _ | 16 12.50 |
| Limestone | 2,306 | 10.84 | — | 1 | _ | 1 | 7 | 16 | | _ | 25 8.00 |
| Washburn | 1,679 | 29.18 | | 1 | _ | 1 | 11 | 36 | | | 49 18.37 |
| Aroostook SP | _ | | 1 | 4 | 2 | 9 | 105 | 174 | 16 | 5 | 316 45.57 |
| Aroostook County Totals | 71,536 | 18.00 | 1 | 16 | 9 | 33 | 271 | 915 | 37 | 6 | 1,288 46.0 |
| Total Urban Areas Total Rural Areas | 42,910 28,626 | 21.02 13.48 | _ 1 | 12 4 | 7 2 | 23 10 | 140 131 | 703 212 | 17 20 | _ 6 | 902 47.7 386 42.2 |

| Cumberland County | | | | | | | Janua | ıry–D | ecei | mber 2 | 2012 |
|--|-------------------------|--------------------|---------|----------|-----------------------|------------|--------------|-----------|---------|--------------------------|-------------------|
| Contributing Agency | Estimated Population | Crime Rate | Rape | Robbery | Aggravated Assault | Burglary | Larceny | M/V Theft | Arson | Total Index Crimes | Clearance Rate |
| Cumberland SO | _ | | 2 | 7 | 20 | 312 | 425 | 38 | 7 | 811 | 23.67 |
| Brunswick | 20,343 | 30.43 — | 6 | 3 | 11 | 99 | 470 | 26 | 4 | 619 | 32.96 |
| Cape Elizabeth | 9,045 | 13.05 — | 1 | 1 | _ | 33 | 77 | 5 | 1 | 118 | 16.10 |
| Falmouth | 11,221 | 15.15 — | _ | _ | 3 | 26 | 141 | | _ | 170 | 40.00 |
| Gorham | 16,432 | 14.73 — | 4 | 7 | 11 | 46 | 156 | 10 | 8 | 242 | 40.50 |
| Portland | 66,413 | 42.39 1 | 33 | 82 | 57 | 411 | 2,139 | 82 | 10 | 2,815 | 22.52 |
| South Portland | 25,087 | 40.38 — | 3 | 11 | 35 | 107 | 846 | 11 | | 1,013 | 31.89 |
| Scarborough | 18,982 | 26.87 — | 6 | 4 | _ | 65 | 424 | 10 | 1 | 510 | 35.88 |
| Westbrook | 17,553 | 36.75 — | 7 | 15 | 11 | 66 | 532 | 10 | 4 | 645 | 44.34 |
| Bridgton | 5,228 | 14.73 — | _ | | 3 | 15 | 56 | 3 | | 77 | 45.45 |
| Cumberland | 7,236 | 5.53 — | | _ | 2 | 10 | 25 | 3 | | 40 | 27.50 |
| Freeport | 7,906 | 23.40 — | — | 1 | 7 | 24 | 152 | 1 | _ | 185 | 39.46 |
| Yarmouth | 8,376 | 9.79 — | 2 | 1 | 1 | 21 | 56 | 1 | _ | 82 | 30.49 |
| Windham | 17,054 | 20.29 — | 3 | 5 | 9 | 65 | 251 | 9 | 4 | 346 | 23.70 |
| University of Southern Maine | · — | | 3 | _ | 1 | 3 | 41 | 1 | 6 | 55 | 7.27 |
| Cumberland SP | _ | | — | _ | 1 | 27 | 36 | 8 | 2 | 74 | 21.62 |
| Cumberland County Totals | 282,615 | 27.61 1 | 70 | 137 | 172 | 1,330 | 5,827 | 218 | 47 | 7,802 | 28.9 |
| Total Urban Areas Total Rural Areas | 230,876 51,739 | 29.96 1 17.11 — | 68 2 | 130 7 | 151 21 | 991 339 | 5,366 461 | 172 46 | 38 9 | 6,917 885 | 29.6 23.5 |

| Franklin County | | | | | | | | Janua | ıry–D | ecei | mber 2 | 2012 |
|--|-------------------------|----------------|--------|--------|---------|-----------------------|-----------|------------|-----------|--------|--------------------------|--------------|
| Contributing Agency | Estimated Population | - | Murder | Rape | Robbery | Aggravated Assault | Burglary | Larceny | M/V Theft | Arson | Total Index Crimes | |
| Franklin SO | _ | _ | _ | 5 | 1 | 2 | 32 | 61 | 3 | _ | 104 | 41.35 |
| Farmington | 7,765 | 26.14 | — | 2 | 2 | 5 | 28 | 162 | 4 | _ | 203 | 39.90 |
| Jay | 4,848 | 35.27 | _ | 3 | _ | 5 | 40 | 116 | 6 | 1 | 171 | 30.99 |
| Wilton | 4,115 | 21.87 | _ | 3 | 1 | 3 | 20 | 59 | 4 | _ | 90 | 35.56 |
| Rangeley | 1,175 | 11.06 | _ | _ | _ | | 3 | 9 | 1 | _ | 13 | 38.46 |
| University of ME Farmingtor | n — | _ | _ | 1 | _ | | 5 | 13 | | _ | 19 | 5.26 |
| Carrabassett Valley | 779 | 52.63 | _ | _ | _ | 1 | 5 | 35 | | _ | 41 | 2.44 |
| Franklin SP | _ | _ | _ | 1 | | 4 | 18 | 52 | 4 | 1 | 80 | 45.00 |
| Franklin County Totals | 30,769 | 23.43 | _ | 15 | 4 | 20 | 151 | 507 | 22 | 2 | 721 | 35.0 |
| Total Urban Areas Total Rural Areas | 18,682 12,087 | 28.74 15.22 | _ | 9 6 | 3 | 14 6 | 101 50 | 394 113 | 15 7 | 1 1 | 537 184 | 32.2 42.9 |

| Hancock County | | | | | | | | Janua | ıry–D |)ecei | mber 2 | 2012 |
|--|-------------------------|----------------|--------|------|---------|-----------------------|------------|------------|-----------|--------|--------------------------|-------------------|
| Contributing Agency | Estimated Population | - | Murder | Rape | Robbery | Aggravated Assault | Burglary | Larceny | M/V Theft | Arson | Total Index Crimes | Clearance Rate |
| Hancock SO | _ | _ | _ | _ | 1 | 1 | 47 | 196 | 3 | _ | 248 | 27.0 |
| Bar Harbor | 5,253 | 17.13 | _ | _ | _ | 1 | 28 | 61 | | _ | 90 | 23.3 |
| Ellsworth | 7,770 | 32.69 | _ | 1 | 3 | 3 | 30 | 214 | 3 | _ | 254 | 49.2 |
| Bucksport | 4,945 | 30.13 | | 1 | 2 | 14 | 53 | 74 | 4 | 1 | 149 | 20.8 |
| Mount Desert Island | 2,061 | 22.80 | | | | | 5 | 40 | 2 | | 47 | 19.1 |
| Southwest Harbor | 1,771 | 35.01 | | | | | 11 | 51 | | | 62 | 21.0 |
| Gouldsboro | 1,743 | 9.75 | | | | | 4 | 12 | 1 | | 17 | 0,0 |
| Swan's Island | 333 | 0.00 | _ | | _ | | _ | _ | _ | _ | 0 | 0,0 |
| Winter Harbor | 518 | 11.58 | | | | _ | 1 | 5 | | | 6 | 50.0 |
| Hancock SP | _ | | 3 | 2 | _ | 10 | 77 | 118 | 16 | 1 | 227 | 29.1 |
| Hancock County Totals | 54,619 | 20.14 | 3 | 4 | 6 | 29 | 256 | 771 | 29 | 2 | 1,100 | 30.5 |
| Total Urban Areas Total Rural Areas | 24,394 30,225 | 25.62 15.72 | _ 3 | 2 2 | 5 1 | 18 11 | 132 124 | 457 314 | 10 19 | 1 1 | 625 475 | 32.3 28.0 |

| Kennebec County | | | | | | | Janua | ıry–L |)ece | mber 2 | 2012 |
|--|----------------------|------------------|------------|---------|-----------------------|------------|--------------|-----------|---------|--------------------------|-------------------|
| Contributing Agency | Estimated Population | _ | Rape | Robbery | Aggravated Assault | Burglary | Larceny | M/V Theft | Arson | Total Index Crimes | Clearance Rate |
| Kennebec SO | _ | | - 11 | 2 | 7 | 162 | 242 | 21 | 1 | 446 | 26.5 |
| Augusta | 19,117 | 67.17 — | - 16 | 27 | 44 | 240 | 914 | 31 | 12 | 1,284 | 36.7 |
| Gardiner | 5,793 | 31.59 — | - 5 | 2 | 3 | 30 | 140 | 2 | 1 | 183 | 26.2 |
| Hallowell | 2,379 | 38.25 — | - — | | _ | 16 | 72 | 3 | _ | 91 | 8.8 |
| Waterville | 15,709 | 51.18 | 15 | 9 | 18 | 154 | 589 | 15 | 3 | 804 | 37.1 |
| Oakland | 6,233 | 23.26 - | - 5 | | 3 | 22 | 108 | 7 | | 145 | 25.5 |
| Monmouth | 4,096 | 15.14 — | _ | | 1 | 18 | 38 | 4 | 1 | 62 | 22.6 |
| Winslow | 7,787 | 19.13 — | - 3 | 1 | | 16 | 123 | 6 | | 149 | 16.1 |
| Winthrop | 6,086 | 21.52 — | | _ | 2 | 20 | 106 | 3 | | 131 | 48.9 |
| Clinton | 3,483 | 12.92 — | _ | | 3 | 17 | 23 | 1 | 1 | 45 | 26.7 |
| Kennebec CCTF | _ | | - 1 | _ | | | _ | | | 1 | 100.0 |
| Kennebec SP | _ | | - — | 3 | 20 | 135 | 284 | 13 | 7 | 462 | 33.8 |
| Kennebec County Totals | 122,027 | 31.17 | 56 | 44 | 101 | 830 | 2,639 | 106 | 26 | 3,803 | 32.9 |
| Total Urban Areas Total Rural Areas | 70,683 51,344 | 40.94 17.68 — | 45 - 11 | 39 5 | 74 27 | 533 297 | 2,113 526 | 72 34 | 18 8 | 2,894 908 | 33.8 30.2 |

| Knox County | | | | | | | | Janua | ry–D | ecei | mber 2 | 2012 |
|--|-------------------------|----------------|--------|------|---------|-----------------------|----------|------------|-----------|-------|--------------------------|-------------------|
| Contributing Agency | Estimated Population | - | Murder | Rape | Robbery | Aggravated Assault | Burglary | Larceny | M/V Theft | Arson | Total Index Crimes | Clearance Rate |
| Knox SO | _ | _ | _ | _ | 1 | 12 | 79 | 188 | 15 | _ | 295 | 36.6 |
| Camden | 4,850 | 18.56 | _ | 1 | 2 | 1 | 7 | 71 | 8 | _ | 90 | 21.1 |
| Rockland | 7,297 | 44.95 | _ | 2 | 3 | 5 | 23 | 282 | 9 | 4 | 328 | 31.1 |
| Thomaston | 2,781 | 25.17 | _ | _ | _ | | 12 | 57 | 1 | _ | 70 | 30.0 |
| Rockport | 3,331 | 10.21 | _ | _ | _ | 1 | 7 | 25 | 1 | _ | 34 | 35.3 |
| Knox SP | _ | _ | 1 | 1 | _ | _ | 8 | 18 | 1 | _ | 29 | 51.7 |
| Knox County Totals | 39,738 | 21.29 | 1 | 4 | 6 | 19 | 136 | 641 | 35 | 4 | 846 | 32.7 |
| Total Urban Areas Total Rural Areas | 18,259 21,479 | 28.59 15.08 | _ 1 | 3 | 5 1 | 7 12 | 49 87 | 435 206 | 19 16 | 4 | 522 324 | 29.5 38.0 |

| Lincoln County | | | | | | | | Janua | ıry–D | ecei | mber 2 | 2012 |
|--|-------------------------|----------------|--------|------|---------|-----------------------|-----------|------------|-----------|-------|--------------------------|-------------------|
| Contributing Agency | Estimated Population | - | Murder | Rape | Robbery | Aggravated Assault | Burglary | Larceny | M/V Theft | Arson | Total Index Crimes | Clearance Rate |
| Lincoln SO | _ | _ | _ | 6 | 2 | 23 | 117 | 181 | 7 | 2 | 338 | 19.5 |
| Boothbay Harbor | 2,153 | 28.80 | _ | _ | _ | 1 | 19 | 39 | | 3 | 62 | 40.3 |
| Damariscotta | 2,206 | 18.59 | _ | _ | _ | 3 | 3 | 35 | | _ | 41 | 36.6 |
| Waldoboro | 5,044 | 15.86 | 1 | _ | 1 | 1 | 12 | 62 | 2 | 1 | 80 | 37.5 |
| Wiscasset | 3,711 | 22.10 | _ | _ | 1 | 2 | 27 | 51 | 1 | _ | 82 | 19.5 |
| Lincoln SP | _ | _ | _ | 1 | _ | | 2 | 2 | 1 | 2 | 8 | 37.5 |
| Lincoln County Totals | 34,250 | 17.84 | 1 | 7 | 4 | 30 | 180 | 370 | 11 | 8 | 611 | 25.4 |
| Total Urban Areas Total Rural Areas | 13,114 21,136 | 20.21 16.37 | 1 | 7 | 2 2 | 7 23 | 61 119 | 187 183 | 3 8 | 4 | 265 346 | 32.5 19.9 |

| Oxford County | | | | | | | Janua | ıry–D | ecei | mber 2 | 2012 |
|--|-------------------------|--------------------|----------|---------|-----------------------|------------|------------|-----------|---------|--------------------------|-------------------|
| Contributing Agency | Estimated Population | | Rape | Robbery | Aggravated Assault | Burglary | Larceny | M/V Theft | Arson | Total Index Crimes | Clearance Rate |
| Oxford SO | _ | | 9 | 4 | 6 | 125 | 220 | 10 | 1 | 375 | 28.3 |
| Rumford | 5,831 | 40.82 — | 5 | _ | 3 | 61 | 165 | 2 | 2 | 238 | 31.5 |
| Dixfield | 2,547 | 30.23 — | 2 | | 2 | 23 | 44 | 6 | | 77 | 68.8 |
| Mexico | 2,677 | 73.22 — | 5 | | 2 | 45 | 138 | 6 | | 196 | 25.0 |
| Norway | 5,006 | 32.36 — | 1 | _ | 3 | 43 | 110 | 3 | 2 | 162 | 49.4 |
| Paris | 5,175 | 16.04 — | 4 | 1 | | 18 | 57 | 3 | | 83 | 27.7 |
| Fryeburg | 3,442 | 15.11 — | _ | 1 | 1 | 13 | 33 | 2 | 2 | 52 | 32.7 |
| Oxford | 4,103 | 48.50 — | 6 | _ | 1 | 20 | 170 | 2 | _ | 199 | 46.7 |
| Oxford SP | _ | | 4 | 1 | 4 | 87 | 96 | 9 | 9 | 210 | 22.9 |
| Oxford County Totals | 57,739 | 27.57 — | 36 | 7 | 22 | 435 | 1,033 | 43 | 16 | 1,592 | 34.2 |
| Total Urban Areas Total Rural Areas | 28,781 28,958 | 34.99 — 20.20 — | 23 13 | 2 5 | 12 10 | 223 212 | 717 316 | 24 19 | 6 10 | 1,007 585 | 38.7 26.3 |

| Penobscot County | | | | | | | Janua | ary–D | ecei | mber 2 | 2012 |
|--|-------------------------|--------------------|---------|---------|-----------------------|------------|--------------|-----------|---------|--------------------------|-------------------|
| Contributing Agency | Estimated Population | | Rape | Robbery | Aggravated Assault | Burglary | Larceny | M/V Theft | Arson | Total Index Crimes | Clearance Rate |
| Penobscot SO | _ | | 2 | 6 | 3 | 219 | 365 | 32 | | 627 | 22.6 |
| Bangor | 33,036 | 58.15 6 | 7 | 40 | 23 | 253 | 1,543 | 46 | 3 | 1,921 | 30.2 |
| Brewer | 9,481 | 30.80 — | 1 | 2 | 3 | 26 | 254 | 5 | 1 | 292 | 62.3 |
| Dexter | 3,894 | 30.56 — | _ | | 1 | 33 | 80 | 5 | _ | 119 | 22.7 |
| Lincoln | 5,084 | 47.99 — | 1 | 1 | 2 | 50 | 183 | 7 | _ | 244 | 37.7 |
| Old Town | 7,839 | 34.57 — | 1 | 3 | 3 | 42 | 210 | 10 | 2 | 271 | 17.0 |
| Orono | 10,364 | 20.17 — | _ | 2 | 1 | 27 | 175 | 3 | 1 | 209 | 22.0 |
| Hampden | 7,254 | 14.47 1 | 1 | | 1 | 32 | 67 | 2 | 1 | 105 | 26.7 |
| Millinocket | 4,502 | 20.44 — | | | 2 | 22 | 64 | 4 | _ | 92 | 15.2 |
| East Millinocket | 3,071 | 14.00 — | 1 | | | 12 | 29 | 1 | _ | 43 | 16.3 |
| Newport | 3,275 | 28.70 — | _ | 2 | | 20 | 72 | _ | _ | 94 | 39.4 |
| Veazie | 1,918 | 24.50 — | | 1 | | 12 | 32 | 2 | _ | 47 | 70.2 |
| University of ME Orono | _ | | 4 | | 3 | 4 | 164 | 1 | 5 | 181 | 9.4 |
| Holden | 3,076 | 27.31 — | | 1 | 1 | 19 | 63 | | _ | 84 | 22.6 |
| Penobscot SP | _ | — 1 | 1 | 3 | 7 | 140 | 269 | 21 | 7 | 449 | 36.7 |
| Penobscot County Totals | 153,902 | 31.05 8 | 19 | 61 | 50 | 911 | 3,570 | 139 | 20 | 4,778 | 30.1 |
| Total Urban Areas Total Rural Areas | 92,794 61,108 | 39.89 7 17.61 1 | 16 3 | 52 9 | 40 10 | 552 359 | 2,936 634 | 86 53 | 13 7 | 3,702 1,076 | 30.5 28.5 |

| Piscataquis County | | | | | | | | Janua | ıry–D | ecei | mber 2 | 2012 |
|--|----------------------|----------------|--------|------|---------|-----------------------|----------|-----------|-----------|-------|--------------------------|-------------------|
| Contributing Agency | Estimated Population | | Murder | Rape | Robbery | Aggravated Assault | Burglary | Larceny | M/V Theft | Arson | Total Index Crimes | Clearance Rate |
| Piscataquis SO | _ | _ | _ | _ | 2 | 2 | 59 | 43 | 3 | | 109 | 23.9 |
| Dover-Foxcroft | 4,189 | 27.69 | _ | 1 | _ | 15 | 23 | 74 | 2 | 1 | 116 | 22.4 |
| Milo | 2,327 | 25.35 | _ | 1 | _ | 8 | 11 | 36 | 2 | 1 | 59 | 23.7 |
| Brownville | 1,243 | 4.02 | _ | _ | _ | | 1 | 4 | | _ | 5 | 60.0 |
| Greenville | 1,636 | 27.51 | | _ | _ | 6 | 13 | 24 | 2 | _ | 45 | 46.7 |
| Piscataquis SP | _ | | _ | _ | _ | 1 | 6 | 6 | _ | _ | 13 | 7.7 |
| Piscataquis County Totals | 17,432 | 19.91 | _ | 2 | 2 | 32 | 113 | 187 | 9 | 2 | 347 | 26.2 |
| Total Urban Areas Total Rural Areas | 9,395 8,037 | 23.95 15.18 | | 2 | | 29 3 | 48 65 | 138 49 | 6 | | 225 122 | 28.4 22.1 |

| Sagadahoc County | | | | | | | | Janua | ry–D | ecei | mber 2 | 2012 |
|--|-------------------------|----------------|--------|--------|---------|-----------------------|----------|------------|-----------|-------|--------------------------|-------------------|
| Contributing Agency | Estimated Population | _ | Murder | Rape | Robbery | Aggravated Assault | Burglary | Larceny | M/V Theft | Arson | Total Index Crimes | Clearance Rate |
| Sagadahoc SO | _ | _ | _ | 1 | 1 | 1 | 71 | 103 | 6 | _ | 183 | 22.4 |
| Bath | 8,499 | 34.83 | _ | 2 | 3 | 5 | 21 | 260 | 4 | 1 | 296 | 34.1 |
| Topsham | 8,770 | 25.77 | _ | 3 | 2 | 1 | 33 | 182 | 4 | 1 | 226 | 22.6 |
| Richmond | 3,406 | 14.68 | | _ | _ | | 8 | 41 | 1 | | 50 | 12.0 |
| Phippsburg | 2,212 | 14.01 | _ | | _ | | 7 | 24 | | | 31 | 3.2 |
| Sagadahoc SP | _ | _ | _ | _ | _ | 1 | 2 | 3 | _ | 3 | 9 | 22.2 |
| Sagadahoc County Totals | 35,234 | 22.56 | _ | 6 | 6 | 8 | 142 | 613 | 15 | 5 | 795 | 25.4 |
| Total Urban Areas Total Rural Areas | 22,887 12,347 | 26.35 15.55 | _ | 5 1 | 5 1 | 6 2 | 69 73 | 507 106 | 9 | 2 3 | 603 192 | 26.4 22.4 |

| Somerset County | | | | | | | | Janua | ry–D | ece | mber 2 | 2012 |
|--|-------------------------|----------------|--------|----------|---------|-----------------------|------------|------------|-----------|---------|--------------------------|-------------------|
| Contributing Agency | Estimated Population | - | Murder | Rape | Robbery | Aggravated Assault | Burglary | Larceny | M/V Theft | Arson | Total Index Crimes | Clearance Rate |
| Somerset SO | _ | _ | _ | 10 | 3 | 8 | 156 | 209 | 11 | _ | 397 | 16.4 |
| Fairfield | 6,714 | 40.21 | 1 | _ | 2 | 5 | 44 | 212 | 5 | 1 | 270 | 25.9 |
| Skowhegan | 8,562 | 66.57 | _ | 14 | 5 | 6 | 105 | 419 | 15 | 6 | 570 | 21.1 |
| Madison | 4,840 | 25.21 | _ | 1 | _ | _ | 36 | 81 | 4 | _ | 122 | 23.8 |
| Pittsfield | 4,202 | 20.94 | _ | 1 | 3 | | 12 | 69 | 3 | _ | 88 | 58.0 |
| Somerset SP | _ | | _ | _ | 1 | 5 | 53 | 171 | 6 | 10 | 246 | 52.0 |
| Somerset County Totals | 52,067 | 32.52 | 1 | 26 | 14 | 24 | 406 | 1,161 | 44 | 17 | 1,693 | 27.3 |
| Total Urban Areas Total Rural Areas | 24,318 27,749 | 43.18 23.17 | 1 | 16 10 | 10 4 | 11 13 | 197 209 | 781 380 | 27 17 | 7 10 | 1,050 643 | 25.7 30.0 |


| Waldo County | | | | | | | | Janua | ıry–D | ecei | mber 2 | 2012 |
|--|-------------------------|----------------|--------|------|---------|-----------------------|-----------|------------|-----------|-------|--------------------------|-------------------|
| Contributing Agency | Estimated Population | | Murder | Rape | Robbery | Aggravated Assault | Burglary | Larceny | M/V Theft | Arson | Total Index Crimes | Clearance Rate |
| Waldo SO | | _ | | 2 | 1 | 10 | 104 | 130 | 8 | 1 | 256 | 33.6 |
| Belfast | 6,665 | 30.76 | | | _ | | 58 | 138 | 9 | | 205 | 44.4 |
| Searsport | 2,614 | 21.42 | | _ | 1 | | 7 | 44 | 4 | | 56 | 8.9 |
| Lincolnville | 2,164 | 12.94 | _ | _ | _ | | 6 | 22 | | _ | 28 | 21.4 |
| Islesboro | 565 | 14.16 | _ | _ | _ | | 7 | | 1 | _ | 8 | 0.0 |
| Waldo SP | | _ | 1 | 2 | | 4 | 49 | 110 | 5 | 5 | 176 | 43.8 |
| Waldo County Totals | 38,774 | 18.80 | 1 | 4 | 2 | 14 | 231 | 444 | 27 | 6 | 729 | 36.4 |
| Total Urban Areas Total Rural Areas | 12,008 26,766 | 24.73 16.14 | 1 | 4 | 1 1 | _ 14 | 78 153 | 204 240 | 14 13 | 6 | 297 432 | 34.3 37.7 |

| Washington County January–December 20 | | | | | | | | | | | | |
|--|-------------------------|----------------|--------|------|---------|-----------------------|-----------|------------|-----------|-------|--------------------------|-------------------|
| Contributing Agency | Estimated Population | _ | Murder | Rape | Robbery | Aggravated Assault | Burglary | Larceny | M/V Theft | Arson | Total Index Crimes | Clearance Rate |
| Washington SO | _ | _ | _ | | _ | 25 | 63 | 88 | 8 | _ | 184 | 38.6 |
| Calais | 3,105 | 57.97 | | 3 | 1 | 3 | 55 | 117 | | 1 | 180 | 46.7 |
| Eastport | 1,323 | 13.61 | | | | 1 | 9 | 8 | | | 18 | 38.9 |
| Machias | 2,209 | 23.54 | | | | 1 | 13 | 38 | | | 52 | 36.5 |
| Baileyville | 1,511 | 23.83 | _ | _ | _ | 4 | 18 | 6 | 6 | 2 | 36 | 41.7 |
| Milbridge | 1,344 | 0.00 | _ | | _ | | | _ | | | _ | 0.0 |
| Washington SP | _ | | _ | | _ | 5 | 87 | 77 | 7 | 2 | 178 | 31.5 |
| Washington County Totals | 32,662 | 19.84 | | 3 | 1 | 39 | 245 | 334 | 21 | 5 | 648 | 38.9 |
| Total Urban Areas Total Rural Areas | 9,492 23,170 | 30.13 15.62 | _ | 3 | 1 | 9 30 | 95 150 | 169 165 | 6 15 | 3 2 | 286 362 | 43.7 35.1 |

| York County | | | | | | | | | | | | | | |
|--|-------------------------|---------------|----------|----------|----------------------------|----------|--------------|-----------|---------|--------------------------|-------------------|--|--|--|
| Contributing Agency | Estimated Population | Crime Rate | Muraer | Robberv | , Aggravated Assault | Burglary | Larceny | M/V Theft | Arson | Total Index Crimes | Clearance Rate | | | |
| York SO | _ | | _ | 4 | 3 23 | 129 | 231 | 23 | 1 | 414 | 32.9 | | | |
| Biddeford | 21,402 | 61.02 | 2 | 5 13 | 3 75 | 189 | 995 | 24 | 3 | 1,306 | 41.6 | | | |
| Kittery | 9,548 | 19.06 - | _ | 1 : | 3 6 | 15 | 157 | _ | | 182 | 31.3 | | | |
| Old Orchard Beach | 8,678 | 36.30 | 2 | 9 : | 3 4 | 80 | 205 | 6 | 6 | 315 | 16.2 | | | |
| Saco | 18,595 | 26.78 | 1 | 4 10 |) 9 | 93 | 365 | 13 | 3 | 498 | 25.3 | | | |
| Sanford | 20,925 | 41.58 - | - 2 | 6 1 | 5 22 | 144 | 618 | 32 | 12 | 870 | 23.9 | | | |
| Berwick | 7,291 | 22.36 - | | - : | 3 4 | 31 | 108 | 10 | 7 | 163 | 38.0 | | | |
| Eliot | 6,243 | 4.81 - | | | - — | 7 | 21 | 1 | 1 | 30 | 13.3 | | | |
| Kennebunk | 10,864 | 15.19 - | _ | 7 – | - 3 | 43 | 111 | 1 | _ | 165 | 24.2 | | | |
| Kennebunkport | 3,496 | 14.02 - | | | - 1 | 8 | 40 | | | 49 | 26.5 | | | |
| North Berwick | 4,607 | 10.64 - | | _ | 1 2 | | 22 | 4 | _ | 49 | 24.5 | | | |
| Ogunquit | 898 | 62.36 - | | | - — | 18 | 37 | 1 | | 56 | 16.1 | | | |
| South Berwick | 7,265 | 8.53 - | _ | 3 – | - 2 | 17 | 39 | 1 | _ | 62 | 9.7 | | | |
| Wells | 9,648 | 15.75 – | | | - 1 | 48 | 96 | 7 | | 152 | 19.1 | | | |
| York | 12,608 | 19.51 - | _ | 1 | | 57 | 184 | 3 | | 246 | 16.7 | | | |
| Buxton | 8,083 | 13.24 - | _ | 1 – | - 2 | 32 | 70 | 2 | | 107 | 27.1 | | | |
| York MDEA | | | | _ | 1 — | | | | _ | 1 | 100.0 | | | |
| York SP | _ | _ | 1 - | | - 12 | 94 | 104 | 7 | 6 | 224 | 19.2 | | | |
| York County Totals | 198,349 | 24.65 | 6 6 | 1 5 | 4 166 | 1,025 | 3,403 | 135 | 39 | 4,889 | 28.8 | | | |
| Total Urban Areas Total Rural Areas | 150,151 48,198 | | 5 5 1 | 7 5 4 | 1 131 3 35 | | 3,068 335 | 105 30 | 32 7 | 4,250 638 | 29.0 28.1 | | | |

| | State Totals | | | | | | | | | | | | | |
|----------------------------------|----------------------|-------|---|-----------|--|--|--|------------------|--|--|--|------|--|--|
| Grand Total Total Urban Areas | 1,329,192 848,329 | | | | | | | 24,812 20,366 | | | | | | |
| Total Rural Areas | 480,863 | 16.55 | 8 | 76 | | | | 4,446 | | | | 29.4 | | |

COMMUNITY PROFILE



105

PROGRAMMED CRIME PROFILES

Reprogramming of UCR-generated data was initiated in 1975 to provide maximum utilization of computer efficiency. In January of 1976 the new programs became operational. Chief benefactors of the new format are the contributors who make this comprehensive program possible by their outstanding support and cooperation.

On the following pages are sample printouts of generated data which are available monthly to every contributor. Quarterly printouts are mailed routinely to every reporting agency. The state total data has been selected as the sample for explanation in this publication. This sample is applicable monthly to every community submitting data through direct reporting to the UCR Division, the state police by the county and troop, the sheriff's departments, the county totals, state totals, and urban and rural breakdowns.

PRINTOUT 1

Printout number 1 consists of offense data submitted monthly on Part I, or index, crimes.

To the left of the vertical line are the cumulative figures on each index crime to date, and the projected crime rate per 1,000 population. The right-hand column reflects the cumulative crime-to-date comparison from the preceding year, and the percent change in all crime classifications, based on the comparison figures.

Totals for all reported offenses appear at the bottom of the printout, with distinctions being made between the total index crimes and total crimes reported (includes manslaughter by negligence, and non-aggravated assault). Law enforcement officers assault data for the accumulated total is included. The sample printout is for the month of December; however, any particular selected monthly printout will provide similar year-to-date data.

PRINTOUT 2

Printout number 2 consists of data on property stolen and recovered by property type and value. The printout includes data for the year to date and last year to date comparison figures. Recovery percentages are computed for each property type on all entries. Totals of each column, and a total with motor vehicle values removed, are included.

PRINTOUT 3

Printout number 3 is a breakdown of offense data reported on form number 1. It primarily identifies locations of crime occurrence in crimes of robbery and burglary, and expands data on larceny by the analysis of larceny types and location. This printout systematically records the values of property stolen during commission of the various types and methods of the criminal act. This particular printout records the year-to-date data and year-to-date totals from the previous year. The final column indicates percentage of change from the previous year in both the number of offenses and the value of stolen property by crime.

PRINTOUT 4

Printout number 4 relates to the clearance of particular offenses by the reporting agency. The form is divided into two areas: the year to date and last year to date for comparison purposes. It reflects the number of actual offenses, number of offenses cleared, percentage of offenses cleared, and the number of clearances involving only persons under 18 years of age.

PRINTOUT 5

Printout number 5 is intended to indicate to the police administrator on a month-to-month, year-to-year comparison any large variances in crime that require further analysis. The final column, showing change in a crime class, may signal needed change.

| 6 1 — 6 1 — 7 2 35 3 7 4 3 3 1 3 — 3 3 1 5 1 7 34 4 3 8 6 5 9 0 16 | 24 1 368 357 11 421 92 53 52 224 803 71 162 226 344 7,429 | 29 2 145 139 6 215 44 27 28 116 593 60 118 159 256 | 0.02 0.00 0.28 0.27 0.01 0.32 0.07 0.04 0.04 0.17 0.60 0.05 0.12 0.17 0.26 | 25 3 391 376 15 370 77 73 45 175 843 60 176 282 325 | -4.0% -66.7% -5.9% -5.1% -26.7% 13.8% 19.5% -27.4% 15.6% 28.0% -4.7% 18.3% -8.0% -19.9% 5.8% |
|---|--|--|--|--|--|
| 1 — 0 42 2 35 3 7 4 3 3 1 5 1 7 34 4 3 8 6 5 9 0 16 | 1 368 357 11 421 92 53 52 224 803 71 162 226 344 | 2 145 139 6 215 44 27 28 116 593 60 118 159 256 | 0.00 0.28 0.27 0.01 0.32 0.07 0.04 0.04 0.17 0.60 0.05 0.12 0.17 | 3 391 376 15 370 77 73 45 175 843 60 176 282 | -66.7% -5.9% -5.1% -26.7% 13.8% 19.5% -27.4% 15.6% 28.0% -4.7% 18.3% -8.0% -19.9% |
| 0 42 2 35 3 7 4 3 3 1 3 1 5 1 7 34 4 3 8 6 5 9 0 16 | 368 357 11 421 92 53 52 224 803 71 162 226 344 | 145 139 6 215 44 27 28 116 593 60 118 159 256 | 0.28 0.27 0.01 0.32 0.07 0.04 0.04 0.17 0.60 0.05 0.12 0.17 | 391 376 15 370 77 73 45 175 843 60 176 282 | -5.9% -5.1% -26.7% 13.8% 19.5% -27.4% 15.6% 28.0% -4.7% 18.3% -8.0% -19.9% |
| 2 35 3 7 4 3 3 1 3 1 5 1 7 34 4 3 8 6 5 9 0 16 | 357 11 421 92 53 52 224 803 71 162 226 344 | 139 6 215 44 27 28 116 593 60 118 159 256 | 0.27 0.01 0.32 0.07 0.04 0.04 0.17 0.60 0.05 0.12 0.17 | 376 15 370 77 73 45 175 843 60 176 282 | -5.1% -26.7% 13.8% 19.5% -27.4% 15.6% 28.0% -4.7% 18.3% -8.0% -19.9% |
| 3 7 4 3 3 1 3 1 5 1 7 34 4 3 8 6 5 9 0 16 | 11 421 92 53 52 224 803 71 162 226 344 | 6 215 44 27 28 116 593 60 118 159 256 | 0.01 0.32 0.07 0.04 0.04 0.17 0.60 0.05 0.12 0.17 | 15 370 77 73 45 175 843 60 176 282 | -26.7% 13.8% 19.5% -27.4% 15.6% 28.0% -4.7% 18.3% -8.0% -19.9% |
| 4 3 3 1 3 1 3 1 5 1 7 34 4 3 8 6 5 9 0 16 | 421 92 53 52 224 803 71 162 226 344 | 215 44 27 28 116 593 60 118 159 256 | 0.32 0.07 0.04 0.04 0.17 0.60 0.05 0.12 0.17 | 370 77 73 45 175 843 60 176 282 | 13.8% 19.5% -27.4% 15.6% 28.0% -4.7% 18.3% -8.0% -19.9% |
| 3 1 3 1 5 1 7 34 4 3 8 6 5 9 0 16 | 92 53 52 224 803 71 162 226 344 | 44 27 28 116 593 60 118 159 256 | 0.07 0.04 0.04 0.17 0.60 0.05 0.12 0.17 | 77 73 45 175 843 60 176 282 | 19.5% -27.4% 15.6% 28.0% -4.7% 18.3% -8.0% -19.9% |
| 3 — 3 1 5 1 7 34 4 3 8 6 5 9 0 16 | 53 52 224 803 71 162 226 344 | 27 28 116 593 60 118 159 256 | 0.04 0.04 0.17 0.60 0.05 0.12 0.17 | 73 45 175 843 60 176 282 | -27.4% 15.6% 28.0% -4.7% 18.3% -8.0% -19.9% |
| 3 1 5 1 7 34 4 3 8 6 5 9 0 16 | 52 224 803 71 162 226 344 | 28 116 593 60 118 159 256 | 0.04 0.17 0.60 0.05 0.12 0.17 | 45 175 843 60 176 282 | 15.6% 28.0% -4.7% 18.3% -8.0% -19.9% |
| 5 1 7 34 4 3 8 6 5 9 | 224 803 71 162 226 344 | 116 593 60 118 159 256 | 0.17 0.60 0.05 0.12 0.17 | 175 843 60 176 282 | 28.0% -4.7% 18.3% -8.0% -19.9% |
| 7 34 4 3 8 6 5 9 | 803 71 162 226 344 | 593 60 118 159 256 | 0.60 0.05 0.12 0.17 | 843 60 176 282 | -4.7% 18.3% -8.0% -19.9% |
| 4 3 8 6 5 9 | 71 162 226 344 | 60 118 159 256 | 0.05 0.12 0.17 | 60 176 282 | 18.3% -8.0% -19.9% |
| 8 6 5 9 0 16 | 162 226 344 | 118 159 256 | 0.12 0.17 | 176 282 | -8.0% -19.9% |
| 5 9) 16 | 226 344 | 159 256 | 0.17 | 282 | -19.9% |
|) 16 | 344 | 256 | | | |
| | | | 0.26 | 325 | 5.8% |
| 197 | 7.420 | | | | 2.0,0 |
| | | 1,486 | 5.59 | 7,826 | -5.1% |
| 4 51 | 3,613 | 752 | 2.72 | 3,832 | -5.7% |
| 132 | 3,448 | 694 | 2.59 | 3,603 | -4.3% |
| 2 14 | 368 | 40 | 0.28 | 391 | -5.9% |
| 7 775 | 24,812 | 7,963 | 18.67 | 24,826 | -0.1% |
| 7 97 | 990 | 361 | 0.74 | 1,074 | -7.8% |
| 3 78 | 700 | 293 | 0.53 | 721 | -2.9% |
| 1 12 | 119 | 38 | 0.09 | 143 | -16.8% |
| 3 7 | 171 | 30 | 0.13 | 210 | -18.6% |
| 3 2 | 226 | 74 | 0.17 | 260 | -13.1% |
| | 35,073 | 10,866 | 26.39 | 35,615 | -1.5% |
| | 34,847 | 10,792 | 26.22 | * | -1.4% |
| | | | | * | -0.2% |
| 1,632 | 46,870 | 19,596 | | 47,431 | -1.2% |
| | | | | 200 | |
|) | 29 1,156 | 1,156 35,073 11 1,154 34,847 12 476 11,796 12 1,632 46,870 | 19 1,156 35,073 10,866 11 1,154 34,847 10,792 12 476 11,796 8,728 12 1,632 46,870 19,596 | 19 1,156 35,073 10,866 26.39 11 1,154 34,847 10,792 26.22 12 476 11,796 8,728 12 1,632 46,870 19,596 | 19 1,156 35,073 10,866 26.39 35,615 11 1,154 34,847 10,792 26.22 35,355 12 476 11,796 8,728 11,814 |

| | Printout 2 — R | eport of Stolen a | nd Recovered P | roperty for Dece | mber 2012 | | | | | |
|-------------------------------------|----------------------|-------------------|----------------------|-------------------|-------------|----------------------|--|--|--|--|
| State Totals | | This Year to Date | | Last Year to Date | | | | | | |
| Type of Property | Stolen | Recovered | Percent Recovered | Stolen | Recovered | Percent Recovered | | | | |
| A. Currency, etc. | \$3,902,992 | \$451,044 | 11.6% | \$4,035,263 | \$127,063 | 3.1% | | | | |
| B. Jewelry and Precious Metals | s \$4,502,728 | \$625,209 | 13.9% | \$4,187,970 | \$445,507 | 10.6% | | | | |
| C. Clothing and F | urs \$352,288 | \$102,805 | 29.2% | \$385,977 | \$112,426 | 29.1% | | | | |
| D. Locally Stolen Motor Vehicles | \$5,047,788 | \$3,288,209 | 65.1% | \$5,305,571 | \$3,038,602 | 57.3% | | | | |
| E. Office Equipme | ent \$1,086,221 | \$146,048 | 13.4% | \$872,182 | \$176,536 | 20.2% | | | | |
| F. Televisions, Ra Cameras, etc. | dios, \$1,174,224 | \$158,092 | 13.5% | \$1,516,667 | \$185,686 | 12.2% | | | | |
| G. Firearms | \$338,495 | \$91,346 | 27.0% | \$334,277 | \$111,804 | 33.4% | | | | |
| H. Household Goo | ods \$472,458 | \$52,758 | 11.2% | \$658,562 | \$48,413 | 7.4% | | | | |
| I. Consumable Go | oods \$660,099 | \$79,593 | 12.1% | \$383,028 | \$46,027 | 12.0% | | | | |
| J. Livestock | \$6,857 | \$4,476 | 65.3% | \$7,641 | \$1,750 | 22.9% | | | | |
| K. Miscellaneous | \$10,457,064 | \$2,164,825 | 20.7% | \$10,584,018 | \$1,549,482 | 14.6% | | | | |
| Totals | \$28,001,214 | \$7,164,405 | 25.6% | \$28,271,156 | \$5,843,296 | 20.7% | | | | |
| Total Less Locally Stolen MVs | \$22,953,426 | \$3,876,196 | 16.9% | \$22,965,585 | \$2,804,694 | 12.2% | | | | |

| PROGRAMME |
|-----------|
| |
| PROFILE |

| State Totals | This Yo | ear to Date | Last Ye | ear to Date | Percent | Change |
|---|----------|--------------|----------|--------------|----------|---------|
| Classification of Offenses | Offenses | Value | Offenses | Value | Offenses | Value |
| Murder and Non-Negligent Manslaughter, Total | 24 | _ | 25 | \$32,839 | -4.0% | -100.0% |
| 2. Forcible Rape, Total | 368 | _ | 391 | \$208 | -5.9% | -100.0% |
| 3. Robbery, Total | 421 | \$415,098 | 370 | \$281,500 | 13.8% | 47.5% |
| A. Highway (Streets, Alleys, etc.) | 97 | \$15,999 | 91 | \$17,103 | 6.6% | -6.5% |
| B. Commercial House (except C, D & F) | 98 | \$248,733 | 84 | \$68,093 | 16.7% | 265.3% |
| C. Gas or Service Station | 8 | \$4,215 | 2 | \$485 | 300.0% | 769.1% |
| D. Convenience Store | 33 | \$17,035 | 36 | \$18,985 | -8.3% | -10.3% |
| E. Residence (anywhere on premises) | 103 | \$63,688 | 69 | \$37,333 | 49.3% | 70.6% |
| F. Bank | 18 | \$39,297 | 18 | \$112,514 | _ | -65.1% |
| G. Miscellaneous | 64 | \$26,131 | 70 | \$26,987 | -8.6% | -3.2% |
| 5. Burglary — Breaking & Entering, Total | 7,429 | 9,482,205 | 7,826 | 10,058,536 | -5.1% | -5.7% |
| (1) Residence Night 6 p.m.–6 a.m. | 1,227 | \$1,265,328 | 1,227 | \$1,141,362 | _ | 10.9% |
| (2) Residence Day 6 a.m.–6 p.m. | 2,822 | \$3,225,018 | 3,010 | \$3,956,441 | -6.2% | -18.5% |
| (3) Residence Unknown | 1,408 | \$1,782,929 | 1,500 | \$2,353,839 | -6.1% | -24.3% |
| (1) Non-Residence Night 6 p.m.–6 a.m. | 515 | \$691,281 | 599 | \$711,473 | -14.0% | -2.8% |
| (2) Non-Residence Day 6 a.m.–6 p.m. | 921 | \$1,812,009 | 956 | \$1,309,718 | -3.7% | 38.4% |
| (3) Non-Residence Unknown | 536 | \$705,640 | 534 | \$585,703 | 0.4% | 20.5% |
| 6. Larceny Value, Total | 24,812 | \$12,547,172 | 24,827 | \$12,760,551 | -0.1% | -1.7% |
| A. Over \$200 | 8,628 | \$11,750,934 | 9,107 | \$11,990,245 | -5.3% | -2.0% |
| B. \$50 to \$200 | 6,124 | \$640,828 | 6,135 | \$652,102 | -0.2% | -1.7% |
| C. Under \$50 | 10,060 | \$155,410 | 9,585 | \$118,204 | 5.0% | 31.5% |
| 7. Motor Vehicle Theft, incl. Joy Rides, Total | 990 | \$5,556,739 | 1,074 | \$5,137,522 | -7.8% | 8.2% |
| Grand Total | | \$28,001,214 | | \$28,271,156 | | -1.0% |
| 6x. Nature of Larcenies, Total | 24,812 | \$12,547,172 | 24,827 | \$12,760,551 | -0.1% | -1.7% |
| A. Pocket-Picking | 23 | \$5,431 | 22 | \$3,504 | 4.5% | 55.0% |
| B. Purse-Snatching | 41 | \$7,503 | 29 | \$5,673 | 41.4% | 32.3% |
| C. Shoplifting | 4,064 | \$516,758 | 3,568 | \$391,965 | 13.9% | 31.8% |
| D. From Motor Vehicles (except E) | 4,598 | \$1,449,075 | 4,569 | \$1,493,661 | 0.6% | -3.0% |
| E. Motor Vehicle Parts & Accessories | 704 | \$318,435 | 829 | \$485,835 | -15.1% | -34.5% |
| F. Bicycles | 838 | \$264,775 | 884 | \$250,620 | -5.2% | 5.6% |
| G. From Buildings (except C & H) | 2,899 | \$2,047,662 | 2,976 | \$2,174,752 | -2.6% | -5.8% |
| H. From Any Coin-Operated Machine | 34 | \$9,783 | 30 | \$14,770 | 13.3% | -33.8% |
| I. All Other | 11,611 | \$7,927,750 | 11,920 | \$7,939,771 | -2.6% | -0.2% |
| 7x. Total Locally Stolen Motor Vehicles Recovered | 454 | . , , , . | 487 | . / / | -6.8% | |
| A. Stolen Locally and Recovered Locally | 335 | | 360 | | -6.9% | |
| B. Stolen Locally, Recovered Other Jurisdiction | 119 | | 127 | | -6.3% | |
| C. Stolen Out of Town, Recovered Locally | 35 | | 85 | | -58.8% | |

| State Totals | | This | Year to Date | | | Last Year to I | Date | |
|---|----------|---------|--------------|-------|----------|----------------|--------|-------|
| Classification of Offenses | Reported | Cleared | Rate | < 18 | Reported | Cleared | Rate | < 18 |
| 1. Criminal Homicide | _ | | | | _ | | | |
| A. Murder | 24 | 29 | 120.8% | 1 | 25 | 23 | 92.0% | |
| B. Manslaughter** | 1 | 2 | 200.0% | _ | 3 | 2 | 66.7% | |
| 2. Forcible Rape, Total | 368 | 145 | 39.4% | 16 | 391 | 181 | 46.3% | 35 |
| A. Rape by Force | 357 | 139 | 38.9% | 16 | 376 | 177 | 47.1% | 35 |
| B. Attempts to Commit | 11 | 6 | 54.5% | _ | 15 | 4 | 26.7% | _ |
| 3. Robbery, Total | 421 | 215 | 51.1% | 15 | 370 | 186 | 50.3% | 13 |
| A. Firearm | 92 | 44 | 47.8% | 1 | 77 | 39 | 50.6% | 2 |
| B. Knife | 53 | 27 | 50.9% | 2 | 73 | 34 | 46.6% | 4 |
| C. Other Weapon | 52 | 28 | 53.8% | 1 | 45 | 31 | 68.9% | 2 |
| D. Strong Arm | 224 | 116 | 51.8% | 11 | 175 | 82 | 46.9% | 5 |
| 4. Assault — Aggravated, | | | | | | | | |
| Total | 803 | 593 | 73.8% | 48 | 843 | 644 | 76.4% | 61 |
| A. Firearm | 71 | 60 | 84.5% | 3 | 60 | 46 | 76.7% | 3 |
| B. Knife | 162 | 118 | 72.8% | 13 | 176 | 123 | 69.9% | 9 |
| C. Other Weapon | 226 | 159 | 70.4% | 14 | 282 | 233 | 82.6% | 30 |
| D. Hands, Fists, Feet, etc. | 344 | 256 | 74.4% | 18 | 325 | 242 | 74.5% | 19 |
| 5. Burglary, Total | 7,429 | 1,486 | 20.0% | 155 | 7,826 | 1,607 | 20.5% | 202 |
| A. Forcible Entry | 3,613 | 752 | 20.8% | 75 | 3,832 | 835 | 21.8% | 104 |
| B. Unlawful, No ForceC. Attempt Forcible | 3,448 | 694 | 20.1% | 76 | 3,603 | 724 | 20.1% | 95 |
| Entry | 368 | 40 | 10.9% | 4 | 391 | 48 | 12.3% | 3 |
| 6. Larceny-Theft, Total | 24,812 | 7,963 | 32.1% | 970 | 24,826 | 7,656 | 30.8% | 1,049 |
| 7. Motor Vehicle Theft, | 21,012 | 1,703 | 32.170 | 270 | 21,020 | 7,030 | 30.070 | 1,017 |
| Total | 990 | 361 | 36.5% | 58 | 1,074 | 401 | 37.3% | 60 |
| A. Autos | 700 | 293 | 41.9% | 52 | 721 | 296 | 41.1% | 45 |
| B. Trucks and Buses | 119 | 38 | 31.9% | 1 | 143 | 55 | 38.5% | 7 |
| C. Other Vehicles | 171 | 30 | 17.5% | 5 | 210 | 50 | 23.8% | 8 |
| 8. Arson, Total | 226 | 74 | 32.7% | 35 | 260 | 87 | 33.5% | 32 |
| Index Crimes Total | 35,073 | 10,866 | 31.0% | 1,298 | 35,615 | 10,785 | 30.3% | 1,452 |
| Index Crimes Less Arson | 34,847 | 10,792 | 31.0% | 1,263 | 35,355 | 10,698 | 30.3% | 1,420 |
| E. Other Assaults — | | | | | | | | |
| Simple** | 11,796 | 8,728 | 74.0% | 954 | 11,814 | 8,848 | 74.9% | 1,123 |
| Reported Offenses Total | 46,870 | 19,596 | 41.8% | 2,252 | 47,432 | 19,635 | 41.4% | 2,575 |

^{**}Are not included in index total

| | | | Print | out 5 – | – Ana | lysis o | f Inde | x Crin | nes 12 | Month | is | | | | |
|--------------------|------------------------|-------|--------|---------|--------|---------|--------|--------|--------------|--------|--------|------------------|--------|----------|----------|
| Total State | | Jan. | Feb. | Mar. | Apr. | May | June | July | Aug. | Sep. | Oct. | Nov. | Dec. | YTD % | 6 Change |
| Murder Murder | This Year Last Year | _ | 2 1 | | 1 1 | 2 2 | _ 9 | 4 5 | 3 1 | 1 | 3 1 | 3 5 | 3 | 24 25 | -4.0% |
| Rape | This Year | 24 | 31 | 34 | 32 | 41 | 25 | 37 | 22 | 31 | 36 | 24 | 31 | 368 | -5.9% |
| Rape | Last Year | 38 | 31 | 42 | 36 | 28 | 30 | 40 | 27 | 21 | 34 | 28 | 36 | 391 | |
| Robbery | This Year | 42 | 28 | 40 | 33 | 34 | 42 | 38 | 40 | 38 | 32 | 33 | 21 | 421 | 13.8% |
| Robbery | Last Year | 30 | 21 | 32 | 26 | 29 | 24 | 32 | 37 | 27 | 27 | 43 | 42 | 370 | |
| Agg. Assault | This Year | 54 | 51 | 69 | 77 | 63 | 53 | 77 | 72 | 73 | 71 | 72 | 71 | 803 | -4.7% |
| Agg. Assault | Last Year | 74 | 61 | 73 | 63 | 71 | 63 | 115 | 67 | 80 | 53 | 71 | 52 | 843 | |
| Burglary | This Year | 533 | 472 | 569 | 659 | 729 | 639 | 725 | 736 | 642 | 646 | 545 | 534 | 7,429 | -5.1% |
| Burglary | Last Year | 419 | 313 | 473 | 658 | 699 | 691 | 756 | 786 | 794 | 779 | 736 | 722 | 7,826 | |
| Larceny | This Year | 1,794 | 1,590 | 1,818 | 2,066 | 2,240 | 2,276 | 2,405 | 2,495 | 2,105 | 2,299 | 1,942 | 1,782 | 24,812 | -0.1% |
| Larceny | Last Year | 1,628 | 1,264 | 1,687 | 1,923 | 2,227 | 2,240 | 2,629 | 2,582 | 2,370 | 2,278 | 1,932 | 2,066 | 24,826 | |
| M/V Theft | This Year | 74 | 50 | 86 | 105 | 87 | 83 | 125 | 107 | 78 | 73 | 64 | 58 | 990 | -7.8% |
| M/V Theft | Last Year | 61 | 63 | 71 | 91 | 88 | 93 | 130 | 128 | 93 | 98 | 89 | 69 | 1,074 | |
| Arson | This Year | 8 | 17 | 35 | 22 | 14 | 22 | 21 | 17 | 12 | 28 | 11 | 19 | 226 | -13.1% |
| Arson | Last Year | 14 | 16 | 12 | 33 | 23 | 26 | 22 | 28 | 34 | 22 | 14 | 16 | 260 | |
| Index Offenses | This Year | 2,529 | 2,241 | 2,653 | 2,995 | 3,210 | 3,140 | 3,432 | 3,492 | 2,980 | 3,188 | 2,694 | 2,519 | 35,073 | -1.5% |
| Index Offenses | Last Year | 2,264 | 1,770 | 2,390 | 2,831 | 3,167 | 3,176 | 3,729 | 3,656 | 3,419 | 3,292 | 2,918 | 3,003 | 35,615 | |
| Percent Change | | 11.7% | 26.6% | 11.0% | 5.8% | 1.4% | -1.1% | -8.0% | -4.5% | -12.8% | -3.2% | -7 . 7% - | -16.1% | -1.5% | |

CLASSIFICATION OF OFFENSES

Uniformity in reporting under the Maine Uniform Crime Reporting System is based on the proper classification of offenses reported to or known by the police.

The adoption of the National System of Uniform Crime Reporting included the utilization of the offense classifications of that system. Law enforcement in this state has made accurate application of those classifications in the reports submitted to the Maine Uniform Crime Reporting System.

In view of the need for compatibility with the National System, "offenses" under the program are not distinguished by designation of "misdemeanors," "felonies" or violations of municipal ordinances.

The explanations of offense classifications may vary slightly from language used by those familiar with Maine state law. However, the major categories of offense classification remain the same between the national and state levels.

PART I OFFENSES

Offense data consists of information that has been extracted from reports of Part I crimes that have come to the attention of Maine law enforcement agencies. In general, Part I crimes are usually reported to law enforcement agencies. Part I crimes are comprised of the following offenses.

1. HOMICIDE

1a. Murder and Non-Negligent Manslaughter — The unlawful killing of a human being with malice aforethought.

General Rule — Any death due to a fight, quarrel, argument, assault or commission of a crime.

1b. Manslaughter by Negligence — The unlawful killing of a human being, by another, through gross negligence.

General Rule — The killing may result from the commission of an unlawful act or from a lawful act performed with gross negligence.

2. FORCIBLE RAPE

2a. Rape by Force — The carnal knowledge of a female forcibly and against her will.

General Rule — Forcible rape of a female — excluding carnal abuse (statutory rape) or other sex offenses.

2b. Attempted Forcible Rape — All assaults and attempts to rape.

3. ROBBERY

The felonious and forcible taking of the property of an other, against his will, by violence or by putting him in fear. Includes all attempts.

3a. Gun — All robberies and attempted robberies involving the use of any type of firearm (revolvers, automatic pistols, shotguns, zip guns, rifles, pellet guns, etc.).

- **3b. Knife or Cutting Instrument** All robberies and attempted robberies involving the use of cutting or stabbing objects (knife, razor, hatchet, axe, scissors, glass, dagger, ice pick, etc.)
- **3c.** Other Dangerous Weapon All robberies or attempted robberies when any other object or thing is used as a weapon. (This includes clubs, bricks, jack handles, explosives, acid, etc.)
- **3d.** Strong Arm Hands, Fists, Feet, Etc. All robberies which include mugging and similar offenses where no weapon is used, but strong arm tactics are employed to deprive the victim of his property. This is limited to hands, arms, fists, feet, etc. As in armed robbery, includes all attempts.

4. ASSAULT

An assault is an attempt or offer, with unlawful force or violence, to do physical injury to another.

General Rule — All assaults will be classified in the following categories excluding assaults with intent to rob or rape.

- **4a. Gun** All assaults and attempted assaults involving the use of any type of firearm (revolvers, automatic pistols, shotguns, zip guns).
- **4b. Knife or Cutting Instrument** All assaults and attempted assaults involving the use of cutting or stabbing objects (knife, razor, hatchet, axe, scissors, glass, dagger, ice pick, etc.)
- **4c.** Other Dangerous Weapon All assaults or attempted assaults when any other object or thing is used as a weapon (clubs, bricks, jack handles, explosives, acid, poison, burning, and cases of attempted drowning, etc.).
- **4d. Hands, Fists, Feet, Etc. Aggravated** Assaults which are of an aggravated nature when hands, fists, feet, etc., are used. To be classified as aggravated assault, the attack must result in serious injury.

5. BURGLARY

Breaking and Entering — Unlawful entry or attempt - ed forcible entry of any structure to commit a felony or larceny.

Note: For Uniform Crime Reporting purposes, the terms "Burglary" and "Breaking and Entering" are considered synonymous. All such offenses and attempts are scored as burglary. Do not score the larceny. Breaking and Entering of a motor vehicle is classified as a larceny for Uniform Crime Reporting purposes.

General Rule — Any unlawful entry or attempted forcible entry of any dwelling house, attached structure, public building, shop, office, factory, storehouse, apartment, house trailer (considered to be a permanent structure), warehouse, mill, barn, camp, other building, ship or railroad car.

5a. Forcible Entry — All offenses where force of any kind is used to enter unlawfully a locked structure, with intent to steal or commit a felony.

This includes entry by use of a master key, celluloid, or other device that leaves no outward mark but is used to open a lock. Concealment inside a building, followed by the breaking out of the structure, is also included.

- **5b. Unlawful Entry No Force** Any unlawful entry without any evidence of forcible entry.
- **5c. Attempted Forcible Entry** When determined that forcible entry has been attempted.

6. LARCENY-THEFT (Except Auto Theft)

The unlawful taking of the property of another with intent to deprive him of ownership.

General Rule — All larcenies and thefts resulting from pocket-picking, purse snatching, shoplifting, larceny from auto, larceny of auto parts and accessories, theft of bicycles, larceny from buildings, and from coin-operated machines. Any theft that is not a robbery or the result of breaking and entering is included. Embezzlement, larceny by bailee, fraud or bad check cases are excluded.

7. MOTOR VEHICLE THEFT

The larceny or attempted larceny of a motor vehicle.

General Rule — This classification includes the theft or attempted theft of a motor vehicle which, for Uniform Crime Reporting designation, is described as a self-propelled vehicle that runs on the surface of the land and not on rails. Excludes reported offenses where there is a lawful access to the vehicle, such as a family situation or unauthorized use by others with lawful access to the vehicle (chauffeur, employees, etc.). Includes "joy riding." Excluded from this category are airplanes, boats, farm equipment and heavy construction vehicles, which are scored in the larceny category.

8. ARSON

Includes all arrests for violations of state laws and municipal ordinances relating to arson and attempted arson.

The willful or malicious burning to defraud, a dwelling house, church, college, jail, meeting house, public build ing, or any building, ship or vessel, motor vehicle or aircraft, contents of buildings, personal property of another, goods or chattels, crops, trees, fences, gates, lumber, woods, bogs, marshes, meadows, etc., should be scored as arson.

PART II OFFENSES

The Maine Uniform Crime Reporting System requires information on persons arrested and charged by municipal, county and state agencies on a monthly basis.

In compiling data for the monthly returns, the violations of municipal ordinances as well as state laws are to be included.

9. OTHER ASSAULTS

This class is comprised of all assaults and attempted assaults which are simple or minor in nature. These "Other Assaults" are also scored on ME UCR-1 under item 4e as an offense known to police. However, for the

purpose of this return, arrests for non-aggravated assaults are scored in this class.

10. FORGERY AND COUNTERFEITING

Place in this class all offenses dealing with the making, altering, uttering or possessing, with intent to defraud, anything false in the semblance of that which is true.

Include:

- Altering or forging public or other records.
- Making, altering, forging or counterfeiting bills, notes, drafts, tickets, checks, credit cards, etc.
- Forging wills, deeds, bonds, seals, etc.
- Counterfeiting coins, plates, checks, etc.
- Possessing or uttering forged or counterfeited instruments.
- Signing the name of another or fictitious person with intent to defraud.
- All attempts to commit any of the above.

11. FRAUD

Fraudulent conversion and obtaining money or property by false pretense.

Include:

- Bad checks, except forgeries or counterfeiting.
- Leaving full-service gas station without paying attendant.
- Unauthorized withdrawal of money from an automatic teller machine.
- Failure to return rented VCRs or videotapes.

12. EMBEZZLEMENT

Misappropriation or misapplication of money or property entrusted to one's care, custody or control.

13. STOLEN PROPERTY: BUYING, RECEIVING, POSSESSING

Include in this class all offenses of buying, receiving, and possessing stolen property, as well as all attempts to commit any of these offenses.

14. VANDALISM

Vandalism consists of the willful or malicious destruction, injury, disfigurement or defacement of any public or private property, real or personal, without consent of the owner or person having custody or control by cutting, tearing, breaking, marking, painting, covering with filth, or any other such means as may be specified by local law. Count all arrests for the above, including attempts.

15. WEAPONS: CARRYING, POSSESSING

This class deals with violations of weapons laws such as:

- Manufacture, sale or possession of deadly weapons.
- Carrying deadly weapons.
- Furnishing deadly weapons to minors.
- Aliens possessing deadly weapons.
- All attempts to commit the above.

16. PROSTITUTION & COMM. VICE

Include in this class the sex offenses of a commercial -

ized nature such as:

- Prostitution.
- Keeping a bawdy house, disorderly house or house of ill repute.
- Pandering, procuring, transporting or detaining women for immoral purposes.
- All attempts to commit the above.

17. SEX OFFENSES

(Except forcible rape, prostitution, and commercial - ized vice.) Include offenses against chastity, common de - cency, morals, and the like.

- Adultery and fornication.
- Buggery.
- Incest.
- Indecent exposure.
- Sodomy.
- Statutory rape (no force).
- All attempts to commit any of the above.

18. DRUG ABUSE VIOLATIONS

Drug abuse violation arrests are requested on the basis of the narcotics used. Include all arrests for violations of state and local ordinances, specifically those relating to the unlawful possession, sale, use, growing, manufacturing and making of narcotic drugs. Make the following subdivisions of drug law arrests, keeping in mind to differentiate between sale/manufacturing and possession.

- Opium or cocaine and their derivatives: morphine, heroin, codeine.
- Marijuana.
- Synthetic narcotics, manufactured narcotics which can cause true drug addiction: Demerol, methadones
- Dangerous non-narcotic drugs: barbiturates, benzedrine.

19. GAMBLING

All charges which relate to promoting, permitting or engaging in gambling. To provide a more refined collection of gambling arrests, the following breakdown should be furnished:

- Bookmaking (horse and sport books).
- Numbers and lottery.
- All other (include all attempts).

20. OFFENSES AGAINST FAMILY & CHILDREN

Include here all charges of non-support and neglect of family and children.

- Desertion, abandonment, or non-support.
- Neglect or abuse of children.
- Non-payment of alimony.

Note: Do not count victims of these charges who are merely taken into custody for their own protection.

21. DRIVING UNDER THE INFLUENCE

This class is limited to the driving or operating of any vehicle while drunk or under the influence of liquor or nar-cotic drugs.

22. LIQUOR LAWS

With the exception of "Drunkenness" (Class 23) and "OUI" (Class 21), liquor law violations, state or local, are placed in this class. Do not include federal violations.

Include:

- Manufacturing, sale, transportation, furnishing, possessing, etc.
- Maintaining unlawful drinking places.
- Operating a still.
- Furnishing liquor to a minor.
- Illegal transportation of liquor.
- Possession of liquor by a minor.
- All attempts to commit any of the above.

23. DRUNKENNESS

Include in this class all offenses of drunkenness or intoxication, with the exception of "OUI" (Class 21).

NOTE: Although "Drunkenness" and/or "Intoxication" offenses have been removed from a criminal offense category by the Maine Legislature, the category remains in the Uniform Crime Reporting Part II offenses and is to be used administratively. Persons taken into custody and/or referred to alcohol rehabilitation or "De-Tox" centers should be scored in this category by age, sex and race.

24. DISORDERLY CONDUCT

Count in this class all disorderly persons arrested except those counted in classes 1 through 23.

25. VAGRANCY

Maine criminal code has eliminated this as a violation, therefore arrests should no longer be scored for this of fense.

26. ALL OTHER OFFENSES

Include in this class every other state or local offense not included in classes 1 through 25.

- Admitting minors to improper places.
- Bigamy and polygamy.
- Blackmail and extortion.
- Bribery.
- Contempt of court.
- Discrimination, unfair competition.
- Kidnapping.
- Offenses contributing to juvenile delinquency (except as provided for in classes 1 through 25), such as employment of children in immoral vocations or practices, etc.
- Perjury and subornation of perjury.
- Possession, repair, manufacture, etc. of burglar's tools.
- Possession or sale of obscene literature, pictures, etc.
- Public nuisances.
- Riot and rout.
- Trespass.
- Unlawfully bringing contraband into prisons or hospitals.
- Unlawful use, possession, etc. of explosives.

- Violations of state regulatory laws and municipal ordinances.
- Service of warrants.
- All offenses not otherwise classified.
- All attempts to commit any of the above.

27. SUSPICION

Not reported in Maine.

28. CURFEW AND LOITERING LAWS

(Juveniles) Count all arrests made for violations of local curfew or loitering ordinances.

29. RUNAWAY (Juveniles)

For purposes of the UCR program, report in this cate - gory apprehensions for protective custody as defined by local statute. Arrest of runaways from one jurisdiction by another agency should be counted by the home jurisdiction. Do not include protective custody actions with respect to runaways taken for other jurisdictions.

CALCULATION OF RATES

The Uniform Crime Reporting program provides data for police executives to measure local problems. To facili-tate this function, the local data must be converted into terms of rates and percentages. Simple formulas are presented which may assist in these computations.

CRIME RATES

One of the most meaningful crime statistics is the crime rate. This is the number of Part I offenses per 1,000 inhabitants. This rate can be calculated for any city, town or county.

To compute crime rates, divide the community population by 1,000 and divide the number of offenses in each class by that number. The answer is the number of offenses per 1,000 population and is the crime rate for that particular offense.

Example:

- a. Population = 75,000.
- b. Number of burglaries = 215.

Divide $75,000 \div 1,000 = 75.0$.

Divide $215 \div 75.0 = 2.87$.

The crime rate for burglary is 2.87 per 1,000 inhabitants. This same computation can be completed to give you arrest rates per 1,000 inhabitants.

CLEARANCE RATES

The percentage of crimes cleared is obtained by dividing the number of offenses cleared by the number of offenses known. This answer is then multiplied by 100.

Example:

- a. Number of clearances in robbery = 38.
- b. Number of total robberies = 72.

Divide $38 \div 72 = 0.528$.

Multiply $0.528 \times 100 = 52.8$.

The clearance rate for robbery is 52.8%.

CRIME TREND DATA

Local agencies can compute crime trends for a given offense for their individual agency for a particular period of time.

Example:

- a. Auto thefts in your jurisdiction for July through December last year were 21.
- b. Auto thefts in your jurisdiction for July through December this year were 29.

Subtract 29 - 21 = 8. Notice that 8 is an increase over the past year.

Divide $8 \div 21 = 0.38$. Always divide the difference by the total in the earlier time period.

Multiply $0.38 \times 100 = 38.0$.

Your trend in auto theft is a 38.0% increase for the last six months of this year as compared to the last six months of last year.

POLICE EMPLOYEE DATA

Police employee rates are expressed as the number of employees per 1,000 inhabitants of your city or town. To compute this rate, divide your population by 1,000 and divide the number of employees in your department by this number.

Example:

- a. Your jurisdiction's population = 75,000.
- b. Your agency's number of employees = 102.

Divide $75,000 \div 1,000 = 75$.

Divide $102 \div 75 = 1.36$.

Your employee rate is 1.36 employees per 1,000 inhabitants.

AUTHORITY

The Maine Uniform Crime Reporting Act was passed by the Special Session of the 106th Legislature and was signed into law by the Honorable GOVERNOR KENNETH M. CURTIS on February 28, 1974.

AN ACT RELATING TO THE INSTALLATION OF A UNIFORM CRIME REPORTING SYSTEM.

Revised Statutes, Title 25, Section 1544, amended. Section 1544 of Title 25 is amended by adding the new paragraph at the end to read as follows:

It shall be the duty of all state, county and municipal law enforcement agencies, including those employees of the University of Maine appointed to act as policemen, to submit to the State Bureau of Identification uniform crime reports, to include such information as is necessary to establish a Criminal Justice Information System and to enable the supervisor to comply with section 1544. It shall be the duty of the Bureau to prescribe the form, general content, time and manner of submission of such uniform crime reports. The Bureau shall correlate the reports submitted to it and shall compile and submit to the Governor and Legislature annual reports based on such reports. A copy of such annual reports shall be furnished to all law enforcement agencies.

The Bureau shall establish a category for abuse by adults of family or household members and a category for crimes that manifest evidence of prejudice based on race, religion, sexual orientation, ethnicity, or disability that are supplementary to its other reported information. The Bureau shall prescribe the information to be submitted in the same manner as for all other categories of the uniform crime reports.