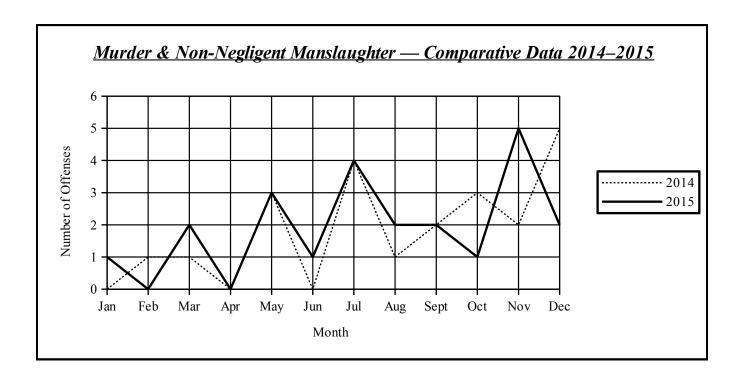
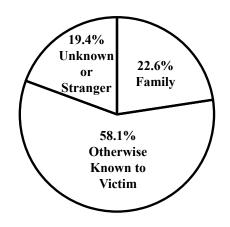
Characteristics — 2015					
Victim-Offender Relationship	)	Months of Highest (	Occurrence		
Non-Stranger to Non-Stranger	80.6%	November	21.7%		
Stranger to Stranger	9.7%	July	17.4%		
Unknown	9.7%	May			
Type of Weapon Used		Value of Property Stolen	during Offense		
Firearm	60.9%	Total	\$100,000.00		
Knife/Cutting Instrument	13.0%	Per Incident Average	\$4,347.83		
Other Dangerous Weapon	4.3% Clearance Rate		late		
Hands, Fists, Feet	17.4%	22 Offenses Cleared	95.7%		
Other/Undetermined	4.3%	Arrests/Crime Ratio	0.96		



Profile of Persons Arrested — 22 Arrests				
	Age	Sex		
17 and under	9.1%	Male	95.5%	
18–24	22.7%	Female	4.5%	
25–29				
30–34	18.2%			
35–39	27.3%			
40 and over	4.5%			
4 offende	ers committed suicide			

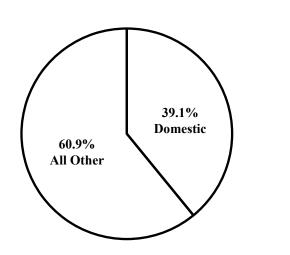
Mur	ationship (Victim to Offende		
Relationship*	Number	% of Total	
Wife	2	6.5%	
Son	3	9.7%	19.4%
Father	2	6.5%	Unknown 22
<b>Total Family</b>	7	22.6%	or Stranger Fa
Girlfriend/Boyfriend	2	6.5%	Stranger
Friend	1	3.2%	
Acquaintance	15	48.4%	58.1%
Stranger	3	9.7%	Otherwise
Unknown	3	9.7%	Known to
Total Other	24	77.4%	Victim
TOTAL	31	100.0%	



Age of Victims	Male	Female	Total	Age of Offenders	Male	Female	Total
0–14 years	2	_	2	0–14 years	_		
15–24 years	2		2	15–24 years	6		6
25–34 years	2	3	5	25–34 years	7	2	9
35–44 years	3	1	4	35–44 years	7		7
45–54 years	2	1	3	45–54 years	2		2
55–64 years	4	1	5	55–64 years	_		_
65+ years	1	1	2	65+ years	1	_	1
Total	16	7	23	Total	23	2	25
34.8° 45–64 y	years 0 years	7.4% 24 ears 39.1%			64.0%	24.0% 0–24 years	

<sup>\*</sup>Number of relationships may not agree with number of victims due to instances of multiple offenders or multiple victims.

	Murd	er Distribution	by Circumstances
Circumstance** Felony Total*	Number	% of Total	
	_	<del></del>	
Domestic Conflict	9	39.1%	
Drug Related	3	13.0%	
Other	9	39.1%	/
Unknown	2	8.7%	1
Other than Felony Total	23	100.0%	
TOTAL	23	100.0%	60.9% All Other



<sup>\*</sup>Felony murder is defined as a killing which occurs in conjunction with the commission of another crime such as a robbery, arson, sexual assault or other felonious activities.

	Mı	ırder Distribu
Weapon	Number	% of Total
Firearm	14	60.8%
Knife, Cutting Instrument	3	13.0%
Hands, Fists, Feet	4	17.4%
Other/Unknown	2	8.7%
Total	23	100.0%

<sup>\*\*</sup>Due to the unlimited set of possible circumstances surrounding homicides, it is difficult to provide a clear-cut or precise statistical category. In the intent of uniformity, the number of circumstance categories has been kept to a minimum. Caution is suggested in drawing generalizations from the data without more deliberate analysis. This table makes no attempt to analyze the motives of offenders, but rather to display general circumstances surrounding the events.

**Crime Clock** 

1 Rape

everv

23 hours,

29 minutes

# **FORCIBLE RAPE**

Forcible rape is the carnal knowledge of a female forcibly and against her will.

"A person is guilty of gross sexual assault if that person engages in a sexual act (direct genital contact) with another person and the person submits as a result of compulsion." M.R.S.A. Title 17-A, § 253

This category is broken down into two categories: Rape by Force, and Attempted Forcible Rape. Carnal abuse without force (statutory rape) and other sex offenses are not included.

Forcible rape differs from other violent crimes in that the victim, in many cases, is reluctant to report the offense to police. The investigation by police, medical examination, court procedure, embarrassment and fear of any accompanying stigma have a deterrent effect on the victim's willingness to make the offense known to police.

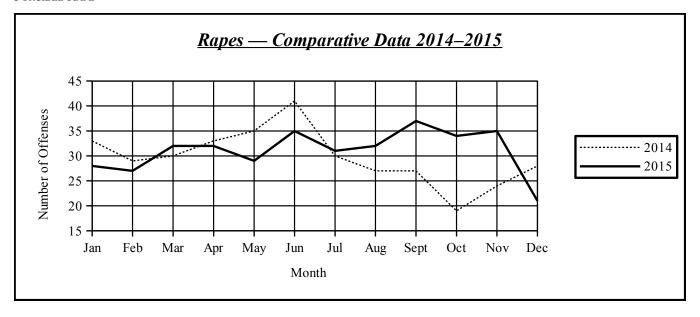
Maine has experienced increased availability in services such as rape crisis centers providing 24-hour hot lines and counselors, witness/victim assistants in district attorneys' offices, improved medical practices and increased sensitivity by law enforcement personnel. The increased number of offenses identified in this report may be, in part, influenced by the increasing confidence of victims in the criminal justice system.

Trend							
Year	2011	2012	2013	2014	2015		2011–2015
Number reported	391	368	359	356	373		
% change from previous year	0.5%	-5.9%	-2.4%	-0.8%	4.8%		
						% change	-4.6%
Rate per 1,000	0.29	0.28	0.27	0.27	0.28		
% change from previous year		-3.4%	-3.5%	-4.4%	3.9%		
·						% change	-3.2%

Characteristics — 201	5					
Type of Offense						
Rape by Force	97.9%					
Attempts to Rape	2.1%					
Months of Highest Occurrence						
September	9.9%					
June, November	9.4%					
October	9.1%					
Value of Property Stolen during O	ffense					
Total	\$188.00					
Per Incident Average	\$0.50					
Clearance Rate	<u> </u>					
157 Offenses Cleared	42.1%					
Arrests/Crime Ratio	0.16					

Profile of Persons Arrested 59 Arrests				
Age				
17 and under	15.3%			
18–24	20.3%			
25–29				
30–34	6.8%			
35–39				
40 and over	25.4%			
Sex				
Male	98.3%			
Female	1.7%			


Rape by Type of Offense, 2014–2015						
	2014	2015	% change			
Forcible Rape	340	365	7.4%			
Attempted Rape	16	8	-50.0%			
Totals	356	373	4.8%			



# ROBBERY

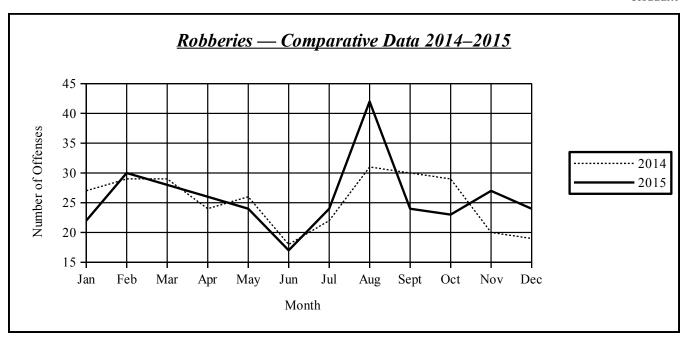
Robbery is defined by UCR as "the felonious and forcible taking of the property of another against his will by violence or by putting him in fear." All attempts to rob are included in the UCR report.

"1. A person is guilty of robbery if he commits or attempts to commit theft and at the time of his actions: A. He recklessly inflicts bodily injury on another; B. He threatens to use force against any person present with the intent (1) to prevent or overcome resistance to the taking of the property, ...; or (2) to compel the person in control of the property to give it up ...; C. He uses physical force on another with the intent enumerated in paragraph B, subparagraphs (1) and (2); D. He intentionally inflicts or attempts to inflict bodily injury on another; or E. He or an accomplice to his knowledge is armed with a dangerous weapon ..." M.R.S.A. Title 17-A, § 65, 1



Trend							
Year	2011	2012	2013	2014	2015		2011–2015
Number reported	370	421	335	304	311		
% change from previous year	-11.1%	13.8%	-20.4%	-9.3%	2.3%		
						% change	-15.9%
Rate per 1,000	0.28	0.32	0.25	0.23	0.23		
% change from previous year	-9.7%	14.3%	-21.2%	-8.6%	1.7%		
						% change	-16.4%

Type of Weapon Used		Months of Highest Occurrence		
Firearm	27.3%	August		
Knife/Cutting Instrument	14.1%	February	9.6%	
Other Dangerous Weapon		March	9.0%	
Hands, Fists, Feet	47.3%	Value of Property Stolen during Offense		
Place of Occurrence		Total	\$300,613.00	
Street, Alley	24.3%	Per Incident Average	\$972.86	
Business Establishment	29.1%	Clearance R	ate	
Residence	23.3%	147 Offenses Cleared	47.3%	
Bank	5.8%	Arrest/Crime Ratio	0.59	
Miscellaneous	17.5%			



Profile of Persons Arrested 182 Arrests				
Age				
17 and under	3.8%			
18–24	30.2%			
25–29	30.2%			
30–34	14.8%			
35–39	8.8%			
40 and over				
Sex				
Male	85.7%			
Female	14.3%			

Robbery by Weapon Type, 2014–2015							
	2014	2015	% change				
Firearm	51	85	66.7%				
Knife	43	44	2.3%				
Other Weapon	49	35	-28.6%				
Strong Arm	161	147	-8.7%				
Totals	304	311	2.3%				

Robbery by Classification, 2014–2015								
Number of Offenses Value Stolen								
Classification	2014	2015	% change	2014	2015	% change		
Highway	73	75	2.7%	\$24,061	\$28,213	17.3%		
Commercial House	55	39	-29.1%	\$34,647	\$38,970	12.5%		
Gas/Service Station	2	8	300.0%	\$500	\$989	97.8%		
Convenience Store	37	43	16.2%	\$6,459	\$8,192	26.8%		
Residence	86	72	-16.3%	\$93,471	\$107,865	15.4%		
Bank/Lending Inst.	22	18	-18.2%	\$73,075	\$96,033	31.4%		
Miscellaneous	29	54	86.2%	\$21,025	\$20,351	-3.2%		
Totals	304	309	1.6%	\$253,238	\$300,613	18.7%		

			Robbei	у Туре	by County				
County		Highway	Commercial House	Gas State	Convenience Store	Residence	Bank	Misc.	Total
Androscoggin									
	2015	4	4		8	9	2	4	31
	2014	7	3		8	16	6	1	41
Aroostook									
	2015	1	4		2	2		2	11
	2014	1			1	2		_	4
Cumberland									
	2015	42	16	1	12	19	13	26	129
	2014	26	25	1	9	21		11	93
Franklin									
	2015	_	_		_	1		_	1
	2014		_		_	_	1		1
Hancock									
HAIRUCK	2015		1			1			2
	2013		2		<u>—</u>	<u> </u>	1		3
Kennebec	2017						1		
меннерес	2015	5	8	4	4	7	2	2	33
	2013	3 11	8 9	4 1	6	12	3 4	2 2	33 45
	2014	11	<u> </u>	1	U	12	4		43
Knox									
	2015	_	_		_			_	0
	2014		2		2				4
Lincoln									
	2015	_	_		_	1		1	2
	2014	1			<u> </u>	1		1	3
Oxford									
	2015	2				3		_	5
	2014	1					3	1	5
Penobscot									
	2015	12	4	1	1	7		2	27
	2014	14	6		1	7	4	3	35
Piscataquis									
- 2000004010	2015	_	_	_				_	0
	2014				_	_			0
Sagadahoc									
Sagauanuc	2015					1			1
	2013					1		1	2
Comercet	2011					1		1	
Somerset	2015	1			2	1			_
	2015	1		_	3 2	1 7			5
	2014	3				/			18
Waldo	2015	٠			_				_
	2015	1	_	_	1				2
	2014		<del>_</del>		<del></del>	3		1	4
Washington									
	2015			—		4		1	5
	2014				<u> </u>	2			2
York									
	2015	7	2	2	12	16		16	55
	2014	9	6		8	14	1	6	44

### AGGRAVATED ASSAULT

An aggravated assault is an attempt or offer, with unlawful force or violence, to do physical injury to another. This type of assault is usually accompanied by the use of a weapon or other means likely to produce death or serious bodily injury. Attempts are included since it is not necessary that an injury result when a gun, knife, or other weapon is used which could and probably would result in serious personal injury if the crime is successfully completed. Assaults with personal weapons (hands, fists, feet) are scored as aggravated if there is personal injury requiring more than simple first aid to treat.

Aggravated Assault: "1. A person is guilty of aggravated assault if he ... causes: A. Serious bodily injury to another; or, B. Bodily injury to another with use of a dangerous weapon; or, C. Bodily injury to another under circumstances manifesting extreme indifference to the value of human life." M.R.S.A. Title 17-A, § 208

1 Aggravated
Assault every
9 hours,
34 minutes

Assault while Hunting: "1. A person is guilty of assault while hunting if ... he, with criminal negligence, causes bodily injury to another with the use of a dangerous weapon." M.R.S.A. Title 17-A, § 208-A

Assault on an Officer: "1. A person is guilty of assault on an officer if: A. ... causes bodily injury to a law enforcement officer while the officer is in the performance of his official duties; or, B. While in custody in a penal institution or other facility pursuant to an arrest or ... court order, he commits an assault on a member of the staff of the institution ..." M.R.S.A. Title 17-A,  $\S$  752-A

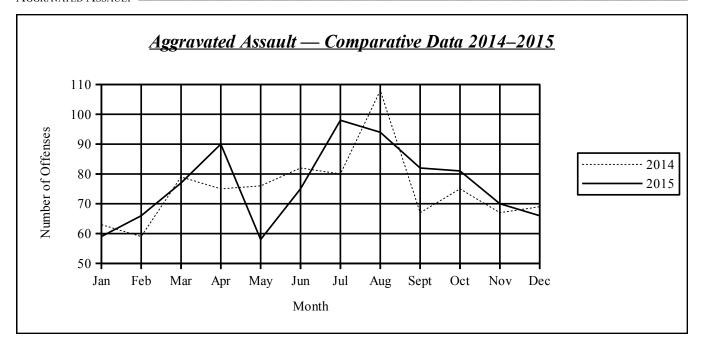
Not included in this class are simple (non-aggravated) assaults. Simple assaults are non-index offenses, although a record is kept of these assaults on an "offenses known to police" form. During 2015 there were 9,722 simple assaults reported (-3.2% from 2014), with a clearance rate of 73.1%. These simple assaults are included in the report of domestic assaults, and assaults on law enforcement officers.

Trend							
Year	2011	2012	2013	2014	2015		2011–2015
Number reported	843	803	943	900	916		
% change from previous year	10.9%	-4.7%	17.4%	-4.6%	1.8%		
2 2						% change	8.7%
Rate per 1,000	0.63	0.60	0.71	0.68	0.69		
% change from previous year	10.5%	-4.8%	18.3%	-4.7%	1.3%		
						% change	9.4%

Characteristics — 2015					
Type of Weapon Used					
Firearm	5.9%				
Knife/Cutting Instrument	13.3%				
Other Dangerous Weapon					
Hands, Fists, Feet					
<b>Months of Highest Occurrence</b>					
July	10.7%				
August	10.3%				
April					
Clearance Rate					
718 Offenses Cleared	78.4%				
Arrests/Crime Ratio	0.59				

Profile of Persons A 538 Arrests	Arrested
Age	
17 and under	6.9%
18–24	17.3%
25–29	16.5%
30–34	15.6%
35–39	10.4%
40 and over	33.3%
Sex	
Male	87.9%
Female	12.1%

Aggravated Assault by Weapon Type, 2014–2015					
	Firearm	Knife	Other Weapon	Strong Arm	Totals
2014	58	143	210	489	900
2015	54	122	206	534	916
% change	-6.9%	-14.7%	-1.9%	9.2%	1.8%



# **DOMESTIC VIOLENCE**

Due to problems of abuse and domestic violence between family or household members, the 109th Maine Legislature enacted a law entitled "An Act Concerning Abuse between Household and Family Members." The law, Chapter 578 of the Public Laws of 1979, mandates the reporting of domestic violence data by law enforcement agencies and the collection of such data (Title 19, § 770 [1]) by the Uniform Crime Reporting Unit, State Bureau of Identification, Department of Public Safety.

During 2015:

 Of a grand total of 10,638 reported assaults, 4,907 or 46.1% were identified as occurring between household

- or family members.
- Domestic assaults decreased 3.2% (160 offenses) from the 2014 figure of 5,067.
- Law enforcement agencies cleared 4,095 domestic assaults for a clearance rate of 83.5%.
- Of the 4,907 domestic assaults, 97.1% involved personal weapons (hands, fists, feet).

# Crime Clock

1 Domestic Assault every 1 hour, 47 minutes

Breakdown of Reported Domestic Assaults by County, 2014–2015						
County	2014 Number of Offenses	2014 Percent of Total	2015 Number of Offenses	2015 Percent of Total	Percent Change Offenses	
Androscoggin	619	12.2%	589	12.0%	-4.8%	
Aroostook	177	3.5%	196	4.0%	10.7%	
Cumberland	802	15.8%	761	15.5%	-5.1%	
Franklin	162	3.2%	138	2.8%	-14.8%	
Hancock	98	1.9%	98	2.0%		
Kennebec	630	12.4%	633	12.9%	0.5%	
Knox	92	1.8%	118	2.4%	28.3%	
Lincoln	126	2.5%	129	2.6%	2.4%	
Oxford	181	3.6%	214	4.4%	18.2%	
Penobscot	419	8.3%	449	9.2%	7.2%	
Piscataquis	42	0.8%	34	0.7%	-19.0%	
Sagadahoc	67	1.3%	48	1.0%	-28.4%	
Somerset	390	7.7%	377	7.7%	-3.3%	
Waldo	110	2.2%	84	1.7%	-23.6%	
Washington	115	2.3%	121	2.5%	5.2%	
York	1,037	20.5%	918	18.7%	-11.5%	
Totals	5,067	100.0%	4,907	100.0%	-3.2%	

Domestic Violence Assaults					
	Comparison Data	<del>2014–2015</del>			
	2014	2014	2015	2015	
S'A-A'/D-L-A'k'	Number of	% of	Number of	% of	
Situation/Relationships	Offenses	Total	Offenses	Total	
Male Assault on Female					
Firearm	11	0.2	9	0.2	
Knife, Cutting Instrument	22	0.4	17	0.3	
Other Dangerous Weapon	37	0.7	46	0.9	
Hands, Aggravated Injury	169	3.3	223	4.5	
Hands, Not Aggravated	2,415	47.7	2,305	47.0	
Total Male Assault on Female	2,654	52.4	2,600	53.0	
Female Assault on Male					
Firearm	1	< 0.1	1	< 0.1	
Knife, Cutting Instrument	14	0.3	14	0.3	
Other Dangerous Weapon	21	0.4	16	0.3	
Hands, Aggravated Injury	11	0.2	12	0.2	
Hands, Not Aggravated	801	15.8	784	16.0	
<b>Total Female Assault on Male</b>	848	16.7	827	16.9	
Parent Assault on Child					
Firearm	4	< 0.1	1	< 0.1	
Knife, Cutting Instrument	3	< 0.1		_	
Other Dangerous Weapon	12	0.2	12	0.2	
Hands, Aggravated Injury	64	1.3	62	1.3	
Hands, Not Aggravated	500	9.9	429	8.7	
<b>Total Parent Assault on Child</b>	583	11.5	504	10.3	
Child Assault on Parent					
Firearm	1	< 0.1	_		
Knife, Cutting Instrument	8	0.2	5	0.1	
Other Dangerous Weapon	8	0.2	4	< 0.1	
Hands, Aggravated Injury	16	0.3	12	0.2	
Hands, Not Aggravated	444	8.8	404	8.2	
Total Child Assault on Parent	477	9.4	425	8.7	
All Other Domestic Assaults					
Firearm	2	< 0.1			
Knife, Cutting Instrument	4	< 0.1	7	0.1	
Other Dangerous Weapon	9	0.2	11	0.2	
Hands, Aggravated Injury	52	1.0	75	1.5	
Hands, Not Aggravated	438	8.6	458	9.3	
<b>Total Male Assault on Female</b>	505	10.0	551	11.2	
Grand Total All Domestic Assaults	5,067	100.0	4,907	100.0	
Domastic Assaults/Type of Weener					
<b>Domestic Assaults/Type of Weapon</b> Firearm	19	0.4	11	0.2	
Knife, Cutting Instrument	51	1.0	43	0.2	
Other Dangerous Weapon	87	1.7	89	1.8	
Hands, Aggravated Injury	312	6.2	384	7.8	
Hands, Not Aggravated	4,598	90.7	4,380	89.3	
Total Domestic Assaults	5,067	100.0	4,907	100.0	
Total All Domestic Assaults	5,067	46.3	4,907	46.1	
Total All Reported Assaults	10,944	100.0	10,638	100.0	