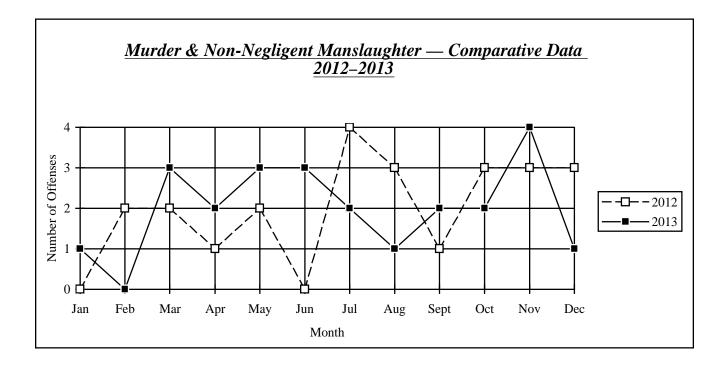
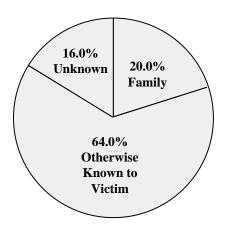
Characteristics — 2013					
Victim-Offender Relationshi	ip	Months of Highest C	ccurrence		
Non-Stranger to Non-Stranger	87.5%	November	16.7%		
Stranger to Stranger		Mar., May, June	12.5%		
Unknown	8.3%	Apr., July, Sept., Oct	8.3%		
Type of Weapon Used		Value of Property Stolen	during Offense		
Firearm	50.0%	Total	\$15,000.00		
Knife/Cutting Instrument	20.8%	Per Incident Average	\$625.00		
Other Dangerous Weapon	8.3%	Clearance R	ate		
Hands, Fists, Feet	20.8%	24 Offenses Cleared	100.0%		
Other/Undetermined		Arrests/Crime Ratio	0.75		



Profile of Persons Arrested — 18 Arrests					
Age			Sex		
17 and under		Male	94.4%		
18–24	50.0%	Female	5.6%		
25–29	5.6%				
30–34	16.7%				
35–39	5.6%				
40 and over	22.2%				
4 offenders commit					

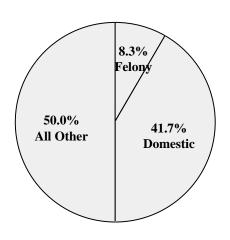
Murder Distribution by Relationship (Victim to Offender) Relationship* Number % of Total Wife 2 8.0% 4.0% Son 1 Daughter 1 4.0% Mother 4.0% 1 5 20.0% **Total Family** 6 24.0% Girlfriend/Boyfriend Friend 2 8.0% Acquaintance 8 32.0% 2 Stranger 8.0% 2 Unknown 8.0% **Total Other** 20 80.0% **TOTAL** 25 100.0%



*Number of relationships may not agree with number of victims due to instances of multiple offenders or multiple victims.

		Murder D	istributi	on by Age and Se	x		
Age of Victims	Male	Female	Total	Age of Offenders	Male	Female	Total
0–14 years	_	1	1	0–14 years	_	_	(
15–24 years	2	3	5	15–24 years	7	1	8
25–34 years	2	2	4	25–34 years	6	_	(
35–44 years	_	1	1	35–44 years	4	_	4
45–54 years	3	2	5	45–54 years	2	_	:
55–64 years	3	1	4	55–64 years	2	_	
65+ years	2	2	4	65+ years	2	_	
Total	12	12	24	Total	23	1	2
1	16.7% 64+ years 7.5% 5–64	25.0% 0–24 years		16.7% 45–64 y		33.3% 0-24 years	

	Murder Distribution by Circumstan				
Circumstance**	Number	% of Total			
Arson	2	8.3%			
Felony Total*	2	8.3%			
Domestic Conflict	10	41.7%			
Child Abuse/Neglect	1	4.2%			
Drug Related	1	4.2%			
Other	10	41.7%	50.0%		
Other than Felony Total	22	91.7%	All Other		
TOTAL	24	100.0%			



^{*}Felony murder is defined as a killing which occurs in conjunction with the commission of another crime such as a robbery, arson, sexual assault or other felonious activities.

**Due to the unlimited set of possible circumstances surrounding homicides, it is difficult to provide a clear-cut or precise statistical category. In the intent of uniformity, the number of circumstance categories has been kept to a minimum. Caution is suggested in drawing generalizations from the data without more deliberate analysis. This table makes no attempt to analyze the motives of offenders, but rather to display general circumstances surrounding the events.

	Mu	rder Distribution	by Weapon
Weapon	Number	% of Total	
Firearm	12	50.0%	8.3%
Knife, Cutting Instrument	5	20.8%	Blunt Instrument
Hands, Fists, Feet	5	20.8%	
Blunt Instrument	2	8.3%	/ 20.8%
Fotal	24	100.0%	Hands, etc. 50.0% Firearms
			20.8%
			Knife

Crime Clock

1 Rape

every

24 hours,

24 minutes

FORCIBLE RAPE

Forcible rape is the carnal knowledge of a female forcibly and against her will.

"A person is guilty of gross sexual assault if that person engages in a sexual act (direct genital contact) with another person and the person submits as a result of compulsion." M.R.S.A. Title 17-A, § 253

This category is broken down into two categories: Rape by Force, and Attempted Forcible Rape. Carnal abuse without force (statutory rape) and other sex offenses are not included.

Forcible rape differs from other violent crimes in that the victim, in many cases, is reluctant to report the offense to police. The investigation by police, medical examination, court procedure, embarrassment and fear of any accompanying stigma have a deterrent effect on the victim's willingness to make the offense known to police.

Maine has experienced increased availability in services such as rape crisis centers provid-

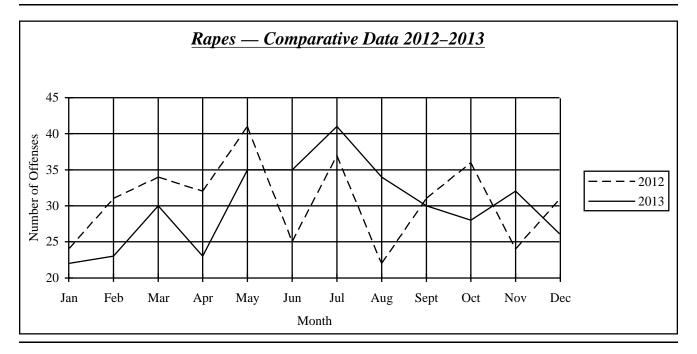
ing 24-hour hot lines and counselors, witness/victim assistants in district attorneys' offices, improved medical practices and increased sensitivity by law enforcement personnel. The increased number of offenses identified in this report may be, in part, influenced by the increasing confidence of victims in the criminal justice system.

		Tren	ed .				
Year	2009	2010	2011	2012	2013		2009–2013
Number reported	374	389	391	368	359		
% change from previous year	0.3%	4.0%	0.5%	-5.9%	-2.4%		
						% change	-4.0%
Rate per 1,000	0.28	0.29	0.29	0.28	0.27		
% change from previous year	_	3.6%		-3.4%	-3.5%		
						% change	-3.5%

Characteristics — 2013					
Type of Offense					
Rape by Force	98.6%				
Attempts to Rape	1.4%				
Months of Highest Occurrence					
July	11.4%				
May, June	9.7%				
August	9.5%				
Value of Property Stolen during	Offense				
Total	\$80.00				
Per Incident Average	\$0.22				
Clearance Rate					
163 Offenses Cleared	45.4%				
Arrests/Crime Ratio	0.21				

Profile of Persons Art 75 Arrests	rested				
Age					
17 and under	21.3%				
18–24	24.0%				
25–29	13.3%				
30–34	13.3%				
35–39	13.3%				
40 and over	14.7%				
Sex					
Male	100.0%				
Female					

Rape by Type of Offense, 2012–2013					
	2012	2013	% change		
Forcible Rape	357	354	-0.8%		
Attempted Rape	11	5	-54.5%		
Totals	368	359	-2.4%		



ROBBERY

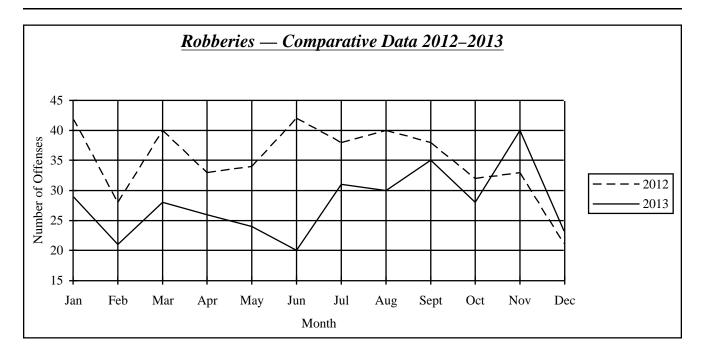
Robbery is defined by UCR as "the felonious and forcible taking of the property of another against his will by violence or by putting him in fear." All attempts to rob are included in the UCR report.

"1. A person is guilty of robbery if he commits or attempts to commit theft and at the time of his actions: A. He recklessly inflicts bodily injury on another; B. He threatens to use force against any person present with the intent (1) to prevent or overcome resistance to the taking of the property, ...; or (2) to compel the person in control of the property to give it up ...; C. He uses physical force on another with the intent enumerated in paragraph B, subparagraphs (1) and (2); D. He intentionally inflicts or attempts to inflict bodily injury on another; or E. He or an accomplice to his knowledge is armed with a dangerous weapon ... "M.R.S.A. Title 17-A, § 65, 1

1 Robbery every 26 hours, 9 minutes

		Tre	nd				
Year	2009	2010	2011	2012	2013		2009–2013
Number reported	398	416	370	421	335		
% change from previous year	19.9%	4.5%	-11.1%	13.8%	-20.4		
						% change	-15.8%
Rate per 1,000	0.30	0.31	0.28	0.32	0.25		
% change from previous year	20.0%	3.3%	-9.7%	14.3%	-21.2%		
						% change	-15.9%

Characteristics — 2013				
Type of Weapon Used		Months of Highest (Occurrence	
Firearm	22.1%	November	11.9%	
Knife/Cutting Instrument	12.2%	September	10.4%	
Other Dangerous Weapon	12.2%	July	9.3%	
Hands, Fists, Feet	53.4%	Value of Property Stolen	during Offense	
Place of Occurrence		Total	\$338,733.00	
Street, Alley	31.3%	Per Incident Average	\$1,011.14	
Business Establishment	22.7%	Clearance R	Rate	
Residence	23.0%	169 Offenses Cleared	50.4%	
Banks	5.1%	Arrests/Crime Ratio	0.52	
Miscellaneous	17.9%			



Profile of Persons Arrested 174 Arrests				
Age				
17 and under	11.5%			
18–24	38.5%			
25–29	17.2%			
30–34				
35–39				
40 and over				
Sex				
Male	87.4%			
Female	12.6%			

Robbery by Weapon Type, 2012-2013								
	2012	2013	% change					
Firearm	92	74	-19.6%					
Knife	53	41	-22.6%					
Other Weapon	52	41	-21.2%					
Strong Arm	224	179	-20.1%					
Totals	421	335	-20.4%					

Robbery by Classification, 2012–2013								
	Number of Offenses				Value Stolen			
Classification	2012	2013	% change	2012	2013	% change		
Highway	97	105	8.2%	\$15,999	\$22,419	40.1%		
Commercial House	98	41	-58.2%	\$248,733	\$35,744	-85.6%		
Gas/Service Station	8	6	-25.0%	\$4,215	\$4,960	17.7%		
Convenience Store	33	29	-12.1%	\$17,035	\$7,876	-53.8%		
Residence	103	77	-25.2%	\$63,688	\$80,561	26.5%		
Bank/Lending Inst.	18	17	-5.6%	\$39,297	\$54,168	37.8%		
Miscellaneous	64	60	-6.3%	\$26,131	\$133,005	409.0%		
Totals	421	335	-20.4%	\$415,098	\$338,733	-18.4%		

			Robber	ry Type	by County				
County		Highway	Commercial House	Gas Station	Convenience Store	Residence	Bank	Misc.	Total
Androscoggin									
	2013	7	8	_	4	12	1	4	36
	2012	10	15	2	7	25	2	3	64
Aroostook									
	2013	_	_	—	_	2	_	_	2
	2012	1	1		_	5	1	1	9
Cumberland				_			_		
	2013	47	14	3	11	21	6	18	120
	2012	43	23	1	16	29	5	20	137
Franklin	2012		1		1	1			2
	2013	_	1	_	1	1	_		3
	2012		1		1	_			4
Hancock	2012		4		1	4		4	
	2013 2012	1	1 3	—	1	1 1		1 1	4 6
	2012	1	3			1		1	0
Kennebec	2012	1.4	2		1	10	2	7	2-
	2013 2012	14	2 19	_	1 2	10 12	2	7 4	36
	2012	7	19			12		4	44
Knox	2012								
	2013	_		_	_	1	1	_	2
	2012	1	4			1	_		6
Lincoln								_	_
	2013	_	_	_	_	1	_	2	3
	2012				1	1	1	1	4
Oxford		_							_
	2013	3	_	_	1	1	_	_	5
	2012	1	2			1	2	1	7
Penobscot									
	2013	22	10	2	3	14	2	3	56
	2012	19	15	4	2	11		10	61
Piscataquis					_				_
	2013	1		_	1	1	_	_	3
-	2012	1	1						2
Sagadahoc	2015		_			_			_
	2013	_	1	_	_	1	_	_	2
	2012	2	3		_	1			6
Somerset	•••	_							
	2013	3	_	_		1	_	_	4
	2012	2	3		2	5	2		14
Waldo									_
	2013	_	_	_	_	_	_		0
	2012					1		1	2
Washington									
	2013	_	1	_	_	2	_	_	3
	2012	_				_	_	1	1
York									
	2013	8	3	1	6	8	5	25	56
	2012	9	8	1	2	10	5	19	54

AGGRAVATED ASSAULT

An aggravated assault is an attempt or offer, with unlawful force or violence, to do physical injury to another. This type of assault is usually accompanied by the use of a weapon or other means likely to produce death or serious bodily injury. Attempts are included since it is not necessary that an injury result when a gun, knife, or other weapon is used which could and probably would result in serious personal injury if the crime is successfully completed. Assaults with personal weapons (hands, fists, feet) are scored as aggravated if there is personal injury requiring more than simple first aid to treat.

1 Aggravated
Assault every
9 hours,
17 minutes

Aggravated Assault: "1. A person is guilty of aggravated assault if he ... causes: A. Serious bodily injury to another; or, B. Bodily injury to another with use of a dangerous weapon; or, C. Bodily injury to another under circumstances manifesting extreme indifference to the value of human life." M.R.S.A. Title 17-A, § 208

Assault while Hunting: "1. A person is guilty of assault while hunting if ... he, with criminal negligence, causes bodily injury to another with the use of a dangerous weapon." M.R.S.A. Title 17-A, § 208-A

Assault on an Officer: "1. A person is guilty of assault on an officer if: A. ... causes bodily injury to a law enforcement officer while the officer is in the performance of his official duties; or, B. While in custody in a penal institution or other facility pursuant to an arrest or ... court order, he commits an assault on a member of the staff of the institution ..." M.R.S.A. Title 17-A, § 752-A

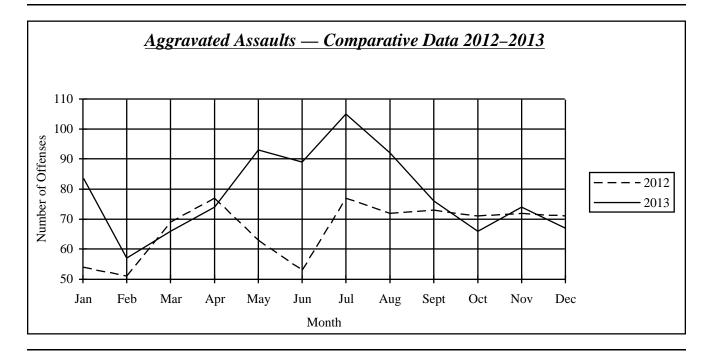
Not included in this class are simple (non-aggravated) assaults. Simple assaults are non-index offenses, although a record is kept of these assaults on an "offenses known to police" form. During 2013 there were 10,739 simple assaults reported (–9.0% from 2012), with a clearance rate of 73.8%. These simple assaults are included in the report of domestic assaults, and assaults on law enforcement officers.

		Trei	ıd				
Year	2009	2010	2011	2012	2013		2009–2013
Number reported	742	760	843	803	943		
% change from previous year	-8.7%	2.4%	10.9%	-4.7%	17.4%		
						% change	27.1%
Rate per 1,000	0.56	0.57	0.63	0.60	0.71		
% change from previous year	-9.7%	1.8%	10.5%	-4.8%	18.3%		
						% change	26.8%

Characteristics — 2013							
Type of Weapon Used							
Firearms	4.2%						
Knife/Cutting Instrument	18.6%						
Other Dangerous Weapons	26.8%						
Hands, Fists, Feet							
Months of Highest Occurrence	e						
July	11.1%						
May	9.9%						
August							
Clearance Rate							
742 Offenses Cleared	78.7%						
Arrests/Crime Ratio	0.57						

Profile of Persons Arre 533 Arrests	ested					
Age						
17 and under	7.7%					
18–24						
25–29	18.6%					
30–34	14.6%					
35–39	9.8%					
40 and over	25.3%					
Sex						
Male	84.6%					
Female	15.4%					

	Aggravated Assault by Weapon Type, 2012–2013					
	Firearm	Knife	Other Weapon	Strong Arm	Totals	
2012	71	162	226	344	803	
2013	40	175	253	475	943	
% change	-43.7%	8.0%	11.9%	38.1%	17.4%	



DOMESTIC VIOLENCE

Due to problems of abuse and domestic violence between family or household members, the 109th Maine Legislature enacted a law entitled "An Act Concerning Abuse between Household and Family Members." The law, Chapter 578 of the Public Laws of 1979, mandates the reporting of domestic violence data by law enforcement agencies and the collection of such data (Title 19, § 770 [1]) by the Uniform Crime Reporting Unit, State Bureau of Identification, Department of Public Safety.

During 2013:

 Of a grand total of 11,682 reported assaults, 5,487 or 47.0% were identified as occurring between household or family members.

- Domestic assaults decreased 1.9% (106 offenses) from the 2012 figure of 5,593.
- Law enforcement agencies cleared 4,532 domestic assaults for a clearance rate of 82.6%.
- Of the 5,487 domestic assaults, 96.6% involved personal weapons (hands, fists, feet).

1 Domestic Assault every 1 hour, 35 minutes

County	2012 Number of Offenses	2012 Percent of Total	2013 Number of Offenses	2013 Percent of Total	Percent Change Offenses
Androscoggin	588	10.5%	653	11.9%	11.1%
Aroostook	239	4.3%	199	3.6%	-16.7%
Cumberland	1,039	18.6%	935	17.0%	-10.0%
Franklin	173	3.1%	165	3.0%	-4.6%
Hancock	128	2.3%	97	1.8%	-24.2%
Kennebec	694	12.4%	579	10.6%	-16.6%
Knox	95	1.7%	131	2.4%	37.9%
Lincoln	119	2.1%	120	2.2%	0.8%
Oxford	223	4.0%	246	4.5%	10.3%
Penobscot	513	9.2%	493	9.0%	-3.9%
Piscataquis	38	0.7%	56	1.0%	47.4%
Sagadahoc	70	1.3%	65	1.2%	-7.1%
Somerset	340	6.1%	400	7.3%	17.6%
Waldo	121	2.2%	116	2.1%	-4.1%
Washington	136	2.4%	127	2.3%	-6.6%
York	1,077	19.3%	1,105	20.1%	2.6%
Totals	5,593	100.0%	5,487	100.0%	-1.9%

Domestic Violence Assaults Comparison Data 2012–2013						
Situations/Relationships	2012 Number of Offenses	2012 % of Total	2013 Number of Offenses	2013 % of Total		
Male Assault on Female						
Firearm	12	0.2	12	0.2		
Knife, Cutting Instrument	30	0.5	28	0.5		
Other Dangerous Weapon	33	0.6	51	0.9		
Hands, Aggravated Injury	82	1.5	120	2.2		
Hands, Not Aggravated	3,018	54.0	2,724	49.6		
Total Male Assault on Female	3,175	56.8	2,935	53.5		
Female Assault on Male						
Firearm	8	0.1	1	<.1		
Knife, Cutting Instrument	21	0.4	18	0.3		
Other Dangerous Weapon	25	0.4	20	0.4		
Hands, Aggravated Injury	15	0.3	12	0.2		
Hands, Not Aggravated	1,079	19.3	930	16.9		
Total Female Assault on Male	1,148	20.5	981	17.9		
Parent Assault on Child						
Firearm	2	<.1	1	<.1		
Knife, Cutting Instrument	1	<.1	1	<.1		
Other Dangerous Weapon	11	0.2	14	0.3		
Hands, Aggravated Injury	45	0.8	76	1.4		
Hands, Not Aggravated	447	8.0	508	9.3		
Total Parent Assault on Child	506	9.0	600	10.9		
Child Assault on Parent						
Firearm	_	<.1	2	<.1		
Knife, Cutting Instrument	1	<.1	7	0.1		
Other Dangerous Weapon	2	<.1	10	0.2		
Hands, Aggravated Injury	2	<.1	10	0.2		
Hands, Not Aggravated	199	3.6	399	7.3		
Total Child Assault on Parent	204	3.6	428	7.8		
All Other Domestic Assaults						
Firearm	1	<.1	2	<.1		
Knife, Cutting Instrument	7	0.1	11	0.2		
Other Dangerous Weapon	11	0.2	11	0.2		
Hands, Aggravated Injury	33	0.6	59	1.1		
Hands, Not Aggravated	508	9.1	460	8.4		
Total Male Assault on Female	560	10.0	543	9.9		
Grand Total All Domestic Assaults	5,593	100.0	5,487	100.0		
Domestic Assaults/Type of Weapon						
Firearm	23	0.4	18	0.3		
Knife, Cutting Instrument	60	1.1	65	1.2		
Other Dangerous Weapon	82	1.5	106	1.9		
Hands, Aggravated Injury	177	3.2	277	5.0		
Hands, Not Aggravated	5,251	93.9	5,021	91.5		
Total Domestic Assaults	5,593	100.0	5,487	100.0		
Total All Domestic Assaults	5,593	44.4	5,487	47.0		
-	<u> </u>		•			
Total All Reported Assaults	12,599	100.0	11,682	100.0		