

MURDER AND NON-NEGLIGENT MANSLAUGHTER

Murder and non-negligent manslaughter are described by UCR as the willful (non-negligent) killing of one human being by another — or a death that results from the commission of another criminal act.

Murder — "1. A person is guilty of murder if: A. He intentionally or knowingly causes the death of another human being; B. He engages in conduct which manifests a depraved indifference to the value of human life …; or C. … causes another human being to commit suicide by the use of force, duress or deception." M.R.S.A. Title 17-A, § 201

1 Murder
every
17 days,
9 hours,
9 minutes

Felony Murder — "1. A person is guilty of felony murder if

acting alone or with one or more other persons in the commission or attempt to commit im - mediate flight after committing or attempting to commit ... [another felony offense], he or an -

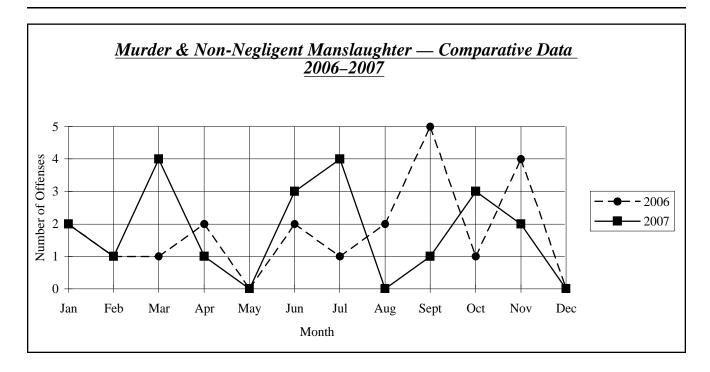
other participant in fact causes the death of another human being ..." M.R.S.A. Title 17-A, § 202

Manslaughter — "1. A person is guilty of manslaughter if he: B. ... causes the death of another human being ... while under the influence of extreme anger or extreme fear ..." M.R.S.A. Title 17-A, § 203

Not included in the count for this offense classification are deaths caused by negligence, suicide, or accident. Although manslaughter by negligence is recorded on the "offenses known to police" form along with murder, it is not considered an index offense and is not discussed in this report. Attempts to murder or assaults to murder are scored as aggravated assaults and not murder.

Trend							
Year	2003	2004	2005	2006	2007		2003–2007
Number reported	17	19	19	21	21		
% change from previous year	21.4%	11.8%		10.5%			
						% change	23.5%
Rate per 1,000	0.01	0.01	0.01	0.02	0.02		
% change from previous year	_			100.0%			
						% change	100.0%

Characteristics — 2007						
Victim-Offender Relationship		Months of Highest Occurrence				
Non-Stranger to Non-Stranger	90.5%	March, July	19.0%			
Stranger to Stranger	0.0%	June, Oct.	14.3%			
Unknown	9.5%	Jan., Nov	9.5%			
Type of Weapon Used	l	Value of Property Stolen during Offense				
Firearm	38.1%	Total	\$0.00			
Knife/Cutting Instrument	28.6%	Per Incident Average	\$0.00			
Other Dangerous Weapon	4.8%	Clearance Rate				
Hands, Fists, Feet		20 Offenses Cleared	95.2%			
Other/Undetermined	9.5%	Arrests/Crime Ratio	1.00			



Profile of Persons Arrested — 21 Arrests				
Age		Sex		
17 and under	0.0%	Male	95.2%	
18–24	52.4%	Female	4.8%	
25–29	4.8%			
30–34	9.5%			
35–39	4.8%			
40 and over	28.6%			
1 offender comm	itted suicide			

Relationship*	Number	% of Total
Wife	3	12.5%
Father	2	8.3%
Mother	1	4.2%
Total Family	6	25.0%
Girlfriend/Boyfriend	1	4.2%
Child in Care	2	8.3%
Friend	1	4.2%
Acquaintance	12	50.0%
Unknown	2	8.3%
Total Other	18	75.0%
TOTAL	24	100.0%

Age of Victims	Male	Female	Total	Age of Offenders	Male	Female	Tota
0–14 years	_	2	2	0–14 years	_	_	_
15–24 years	1	2	3	15–24 years	11	1	13
25–34 years	3	2	5	25–34 years	5	_	
35–44 years	_	3	3	35–44 years	3	_	
45–54 years	1	1	2	45–54 years	1	_	
55–64 years	4	_	4	55–64 years	1	_	
65+ years	1	1	2	65+ years			_
Total	10	11	21	Total	21	1	2:
20.6	65+ years 5% 64	23.8% 0-24 years		36.4	45–64 years	54.5%	

	Murde	er Distributio	on by Circumstances	
Circumstance**	Number	% of Total		
Robbery	1	4.8%		.8%
Felony Total*	1	4.8%	F	elbny/
Domestic Conflict	7	33.3%		/ \
Argument	1	4.8%		/ 33.3%
Child Abuse/Neglect	2	9.5%	57.1% All	Domestic
Other	8	38.1%	Other	
Unknown	2	9.5%	Other	
Other than Felony Total	20	95.2%		
TOTAL	21	100.0%		4.8%
*Folony murder is defined	1:11: 1	• 1		Argumen

^{*}Felony murder is defined as a killing which occurs in conjunction with the commission of another crime such as a robbery, arson, sexual assault or other felonious activities.

^{**}Due to the unlimited set of possible circumstances surrounding homicides, it is difficult to provide a clear-cut or precise statistical category. In the intent of uniformity, the number of circumstance categories has been kept to a minimum. Caution is suggested in drawing generalizations from the data without more deliberate analysis. This table makes no attempt to analyze the motives of offenders, but rather to display general circumstances surrounding the events.

	Mu	on by Weapon	
Weapon	Number	% of Total	
Firearm	8	38.1%	
Knife, Cutting Instrument	6	28.6%	14.3% Other
Hands, Fists, Feet	4	19.0%	Weapons
Other/Unknown	3	14.3%	
Total	21	100.0%	19.0% Hands, etc. 38.1% Firearms 28.6% Knife



FORCIBLE RAPE

Forcible rape is the carnal knowledge of a female forcibly and against her will.

"A person is guilty of gross sexual assault if that person engages in a sexual act (direct genital contact) with another person and the person submits as a result of compulsion." M.R.S.A. Title 17-A, § 253

This category is broken down into two categories: Rape by Force, and Attempted Forcible Rape. Carnal abuse without force (statutory rape) and other sex offenses are not included.

Forcible rape differs from other violent crimes in that the victim, in many cases, is reluctant to report the offense to police. The

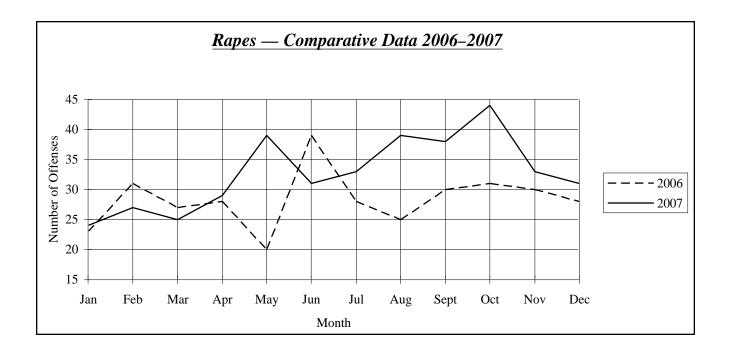
investigation by police, medical examination, court procedure, embarrassment and fear of any accompanying stigma have a deterrent effect on the victim's willingness to make the offense known to police.

Maine has experienced increased availability in services such as rape crisis centers providing 24-hour hot lines and counselors, witness/victim assistants in district attorneys' offices, improved medical practices and increased sensitivity by law enforcement personnel. The increased number of offenses identified in this report may be, in part, influenced by the increasing confidence of victims in the criminal justice system.

Trend							
Year	2003	2004	2005	2006	2007		2003–2007
Number reported	351	313	322	340	393		
% change from previous year	-10.2%	-10.8%	2.9%	5.6%	15.6%		
						% change	12.0%
Rate per 1,000	0.27	0.24	0.24	0.26	0.30		
% change from previous year	-10.0%	-11.1%		8.3%	15.4%		
						% change	11.1%

Characteristics — 2007				
Type of Offense	•			
Rape by Force	97.2%			
Attempts to Rape	2.8%			
Months of Highest Occ	urrence			
October	11.2%			
May, August				
September	9.7%			
Value of Property Stolen du	ring Offense			
Total	\$10.00			
Per Incident Average	\$0.03			
Clearance Rate	!			
171 Offenses Cleared	43.5%			
Arrests/Crime Ratio	0.18			

Profile of Persons Arrested 71 Arrests Age 17 and under 11.3% 18-24 32.4% 25-29 8.5% 30-34 9.9% 35-39 14.1% 40 and over 23.9% Sex Male 98.6% Female 1.4%



Rape by Type of Offense, 2006–2007								
	2006	2007	% change					
Forcible Rape	326	382	17.2%					
Attempted Rape	14	11	-21.4%					
Totals	340	393	15.6%					



ROBBERY

Robbery is defined by UCR as "the felonious and forcible taking of the property of another against his will by violence or by putting him in fear." All attempts to rob are included in the UCR report.

"1. A person is guilty of robbery if he commits or attempts to commit theft and at the time of his actions: A. He recklessly inflicts bodily injury on another; B. He threatens to use force against any person present with the intent (1) to prevent or overcome resistance to the taking of the property, ...; or (2) to compel the person in control of the property to give it up ...; C. He uses physical force on another 1 Robbery
every
25 hours,
6 minutes

with the intent enumerated in paragraph B, subparagraphs (1) and (2); D. He intentional -

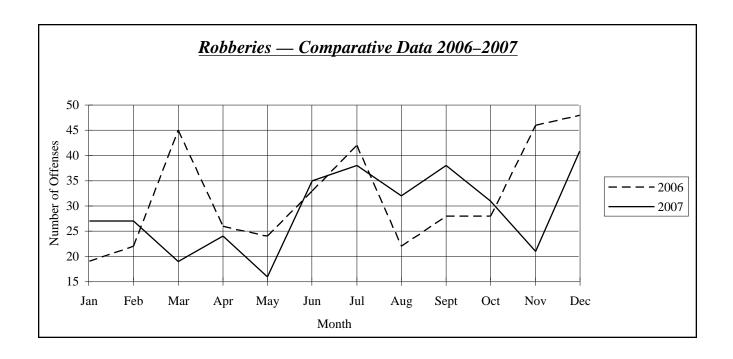
ly inflicts or attempts to inflict bodily injury on another; or E. He or an accomplice to his knowledge is armed with a dangerous weapon ... "M.R.S.A. Title 17-A, § 65, 1

Trend							
Year	2003	2004	2005	2006	2007		2003–2007
Number reported	289	288	323	383	349		
% change from previous year	7.4%	-0.3%	12.2%	18.6%	-8.9%		
						% change	20.8%
Rate per 1,000	0.22	0.22	0.24	0.29	0.26		
% change from previous year	4.8%	—	9.1%	20.8%	-10.3%		
						% change	18.2%

Characteristics — 2007					
Type of Weapon Us	ed	Months of Highest Occurrence			
Hands, Fists, Feet	59.3%	December	11.7%		
Firearm	20.9%	July, Sept	10.9%		
Knife/Cutting Instrument	10.3%	June	10.0%		
Other Dangerous Weapon		Value of Property Stolen during Offense			
Place of Occurrence		Total	\$936,152.00		
Street, Alley	30.9%	Per Incident Average	\$2,682.38		
Business Establishment		Clearance Rate			
Residence	19.5%	143 Offenses Cleared	41.0%		
Miscellaneous	16.0%	Arrests/Crime Ratio	0.49		
Banks	3.4%				

Profile of Persons Arrested 172 Arrests						
Age						
17 and under	12.2%					
18–24	36.6%					
25–29	20.3%					
30–34	8.1%					
35–39	9.3%					
40 and over	13.4%					
Sex						
Male	87.2%					
Female	12.8%					

Robbery by Weapon Type, 2006–2007								
	2006	2007	% change					
Firearm	78	73	-6.4%					
Knife	80	36	-55.0%					
Other Weapon	42	33	-21.4%					
Strong Arm	183	207	13.1%					
Totals	383	349	-8.9%					



Robbery by Classification, 2006–2007							
Number of Offenses Value Stolen							
Classification	2006	2007	% change	2006	2007	% change	
Highway	114	108	-5.3%	\$19,325.00	\$17,909.00	-7.3%	
Commercial House	59	54	-8.5%	\$29,893.00	\$148,443.00	396.6%	
Gas/Service Station	12	13	8.3%	\$2,989.00	\$6,976.00	133.4%	
Convenience Store	52	38	-26.9%	\$14,026.00	\$12,777.00	-8.9%	
Residence	66	68	3.0%	\$14,310.00	\$116,416.00	713.5%	
Bank/Lending Inst.	27	12	-55.6%	\$159,307.00	\$21,840.00	-86.3%	
Miscellaneous	53	56	5.7%	\$25,370.00	\$611,791.00	2,311.5%	
Totals	383	349	-8.9%	\$265,220.00	\$936,152.00	253.0%	

	Robbery Type by County									
County		Highway	Commercial House	Gas Station	Convenience Store	Residence	Bank	Misc.	Total	
Androscoggin										
	2007	12	11	2	5	8	1	7	46	
	2006	20	1	1	4	11	5	12	54	
Aroostook										
	2007	2	_	_	1	10		4	17	
-	2006	_			_	5		<u> </u>	5	
Cumberland										
	2007	55	30	3	19	15	4	20	146	
	2006	66	50	8	25	27	11	20	207	
Franklin	2007	4							-	
	2007	1	1	_		1	1	1 2	5	
	2006	1	1						6	
Hancock	2007							2	2	
	2007 2006	_	_	_	_	_	_	2	2	
	2000		<u> </u>							
Kennebec	2007	7	2	2	1	9	1	4	26	
	2007	7 5	2 1	2	1 5	3	1 3	4 4	26 23	
	2000		1							
Knox	2007	2						1	3	
	2007		<u> </u>		_	_		1 1	2	
T : l	2000		1					1		
Lincoln	2007		1			2		1	4	
	2007	_			1				3	
Oxford	2000				<u> </u>					
Oxioru	2007	_	_	1	_	1	_	1	3	
	2006	_		_	1	1	_	1	3	
Penobscot										
1 chobscot	2007	14	7	1	4	6		2	34	
	2006	11	3	_	5	10	1	3	33	
Piscataquis										
1 iscatuquis	2007	_		_			_	_	_	
	2006	_	_	_	_	_	_	_	_	
Sagadahoc										
ouguunio e	2007	_		1	_	_		_	1	
	2006	2	1	_	_	2	1	_	6	
Somerset										
	2007	2	_	_	3	1	_	1	7	
	2006	_	_	—	6	_	_	2	8	
Waldo										
	2007	_	_	_	1	_	_	_	1	
	2006	_	1	_	_	_	_	_	1	
Washington										
J	2007		_	_	_	1	_		1	
	2006	1	_	_	_	_	_	_	1	
York										
	2007	13	2	3	4	14	5	12	53	
	2006	8	_	1	3	7	4	8	31	



AGGRAVATED ASSAULT

An aggravated assault is an attempt or offer, with unlawful force or violence, to do physical injury to another. This type of assault is usually accompanied by the use of a weapon or other means likely to produce death or serious bodily injury. Attempts are included since it is not necessary that an injury result when a gun, knife, or other weapon is used which could and probably would result in serious personal injury if the crime is successfully completed. Assaults with personal weapons (hands, fists, feet) are scored as aggravated if there is personal injury requiring more than simple first aid to treat.

1 Aggravated
Assault every
11 hours,
3 minutes

Aggravated Assault: "1. A person is guilty of aggravated assault if he ... causes: A. Serious bodily injury to another; or, B. Bodily injury to another with use of a dangerous weapon; or, C. Bodily injury to another under circumstances manifesting extreme indifference to the value of human life." M.R.S.A. Title 17-A, § 208

Assault while Hunting: "1. A person is guilty of assault while hunting if ... he, with criminal negligence, causes bodily injury to another with the use of a dangerous weapon." M.R.S.A. Title 17-A, § 208-A

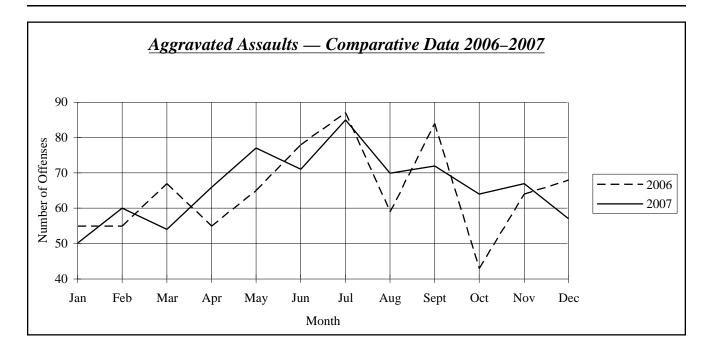
Assault on an Officer: "1. A person is guilty of assault on an officer if: A. ... causes bodily injury to a law enforcement officer while the officer is in the performance of his official duties; or, B. While in custody in a penal institution or other facility pursuant to an arrest or ... court order, he commits an assault on a member of the staff of the institution ..." M.R.S.A. Title 17-A, § 752-A

Not included in this class are simple (non-aggravated) assaults. Simple assaults are non-index offenses, although a record is kept of these assaults on an "offenses known to police" form. During 2007 there were 11,264 simple assaults reported (+3.3% from 2006), with a clearance rate of 74.9%. These simple assaults are included in the report of domestic assaults, and assaults on law enforcement officers.

Trend							
Year	2003	2004	2005	2006	2007		2003-2007
Number reported	755	728	826	780	793		
% change from previous year	3.7%	-3.6%	13.5%	-5.6%	1.7%		
						% change	5.0%
Rate per 1,000	0.58	0.55	0.63	0.59	0.60		
% change from previous year	3.6%	-5.2%	14.5%	-6.3%	1.7%		
						% change	3.4%

Characteristics — 2007					
Type of Weapon Used					
Hands, Fists, Feet	43.9%				
Other Dangerous Weapons	31.5%				
Knife/Cutting Instrument					
Firearms					
Months of Highest Occurrence					
July	10.7%				
May	9.7%				
September	9.1%				
Clearance Rate					
574 Offenses Cleared	72.4%				
Arrests/Crime Ratio	0.82				

Profile of Persons Arr 648 Arrests	ested
Age	
17 and under	12.5%
18–24	26.9%
25–29	14.5%
30–34	10.6%
35–39	10.3%
40 and over	25.2%
Sex	
Male	81.2%
Female	18.8%



Aggravated Assault by Weapon Type, 2006–2007							
	Firearm	Knife	Other Weapon	Strong Arm	Totals		
2006	45	160	216	359	780		
2007	44	151	250	348	793		
% change	-2.2%	-5.6%	15.7%	-3.1%	1.7%		

DOMESTIC VIOLENCE

Due to problems of abuse and domestic violence between family or household members, the 109th Maine Legislature enacted a law entitled "An Act Concerning Abuse between Household and Family Members." The law, Chapter 578 of the Public Laws of 1979, mandates the reporting of domestic violence data by law enforcement agencies and the collection of such data (Title 19, § 770 [1]) by the Uniform Crime Reporting Unit, State Bureau of Identification, Department of Public Safety.

During 2007:

• Of a grand total of 12,057 reported assaults, 5,771 or 47.9% were identified as occurring between household

- or family members.
- Domestic assaults increased 3.9% (217 offenses) from the 2006 figure of 5,554.
- Law enforcement agencies cleared 4,832 domestic assaults for a clearance rate of 83.7%.
- Of the 5,771 domestic assaults, 97.5% involved personal weapons (hands, fists, feet).



Domestic Violence Assaults Comparison Data 2006–2007						
Situations/Relationships	2006 Number of Offenses	2006 % of Total	2007 Number of Offenses	2007 % of Total		
Male Assault on Female						
Firearm	10	.2	13	.2		
Knife, Cutting Instrument	9	.2	15	.3		
Other Dangerous Weapon	43	.8	35	.6		
Hands, Aggravated Injury	47	.8	81	1.4		
Hands, Not Aggravated	3,121	56.2	3,215	55.7		
Total Male Assault on Female	3,230	58.2	3,359	58.2		
Female Assault on Male						
Firearm	5	<.1	2	<.1		
Knife, Cutting Instrument	14	.3	20	.3		
Other Dangerous Weapon	17	.3	18	.3		
Hands, Aggravated Injury	3	<.1	16	.3		
Hands, Not Aggravated	833	15.0	1,040	18.0		
Total Female Assault on Male	872	15.7	1,096	19.0		
Parent Assault on Child						
Firearm	1	<.1	1	<.1		
Knife, Cutting Instrument	1	<.1	1	<.1		
Other Dangerous Weapon	6	.1	7	.1		
Hands, Aggravated Injury	14	.3	11	.2		
Hands, Not Aggravated	420	7.6	468	8.1		
Total Parent Assault on Child	442	8.0	488	8.5		
Child Assault on Parent						
Firearm	1	<.1	_	<.1		
Knife, Cutting Instrument	3	<.1	7	.1		
Other Dangerous Weapon	8	.1	6	.1		
Hands, Aggravated Injury	3	<.1	3	<.1		
Hands, Not Aggravated	390	7.0	200	3.5		
Total Child Assault on Parent	405	7.3	216	3.7		
All Other Domestic Assaults						
Firearm	1	<.1	2	<.1		
Knife, Cutting Instrument	6	.1	5	<.1		
Other Dangerous Weapon	11	.2	15	.3		
Hands, Aggravated Injury	10	.2	7	.1		
Hands, Not Aggravated	577	10.4	583	10.1		
Total All Other Domestic Assaults	605	10.9	612	10.6		
Grand Total All Domestic Assaults	5,554	100.0	5,771	100.0		
Domestic Assaults/Type of Weapon						
Firearm	18	.3	18	.3		
Knife, Cutting Instrument	33	.6	48	.8		
Other Dangerous Weapon	85	1.5	81	1.4		
Hands, Aggravated Injury	77	1.4	118	2.0		
Hands, Not Aggravated	5,341	96.2	5,506	95.4		
Total Domestic Assaults	5,554	100.0	5,771	100.0		
Total All Domestic Assaults	5,554	47.5	5,771	47.9		
-	•		<u> </u>			
Total All Reported Assaults	11,681	100.0	12,057	100.0		

Breakdown of Reported Domestic Assaults by County, 2006–2007						
County	2006 Number of Offenses	2006 Percent of Total	2007 Number of Offenses	2007 Percent of Total	Percent Change Offenses	
Androscoggin	684	12.3%	768	13.3%	12.3%	
Aroostook	260	4.7%	229	4.0%	-11.9%	
Cumberland	1,106	19.9%	1,122	19.4%	1.4%	
Franklin	139	2.5%	147	2.5%	5.8%	
Hancock	85	1.5%	94	1.6%	10.6%	
Kennebec	672	12.1%	710	12.3%	5.7%	
Knox	85	1.5%	131	2.3%	54.1%	
Lincoln	128	2.3%	116	2.0%	-9.4%	
Oxford	249	4.5%	281	4.9%	12.9%	
Penobscot	435	7.8%	473	8.2%	8.7%	
Piscataquis	30	0.5%	49	0.8%	63.3%	
Sagadahoc	90	1.6%	86	1.5%	-4.4%	
Somerset	307	5.5%	340	5.9%	10.7%	
Waldo	117	2.1%	114	2.0%	-2.6%	
Washington	96	1.7%	88	1.5%	-8.3%	
York	1,071	19.3%	1,023	17.7%	-4.5%	
Totals	5,554	100.0%	5,771	100.0%	3.9%	