

## State of Maine Department of Public Safety

**STATE** 



## CRIME IN MAINE 1999

# STATE OF MAINE DEPARTMENT OF PUBLIC SAFETY

Angus S. King, Jr., Governor

Michael F. Kelly, Commissioner Department of Public Safety

> Michael R. Sperry, Chief Maine State Police

Robert A. Williams, Major Support Services Division

#### **ACKNOWLEDGMENTS**

The Maine State Police would like to express its appreciation to the following personnel who assisted in this publication:

#### **UCR DIVISION**

Sergeant Thomas E. Kelly, Supervisor Mary B. Anderson, Publication Coordinator

#### PUBLIC INFORMATION OFFICER

Stephen McCausland

#### **MANAGEMENT INFORMATION SERVICES**

Wayne E. Gallant, Director Richard Pellegrino, Senior Programmer Analyst

The UCR Program is grateful for the continued support and cooperation from all submitting agencies, Maine Chiefs of Police Association and the Maine Sheriffs Association. We would also like to thank the University of Southern Maine, the Muskie School, and Josephine LaPlante, Associate Professor and Director of Maine Crime & Justice Data Connection, for all their efforts to ensure the accuracy of this publication.

This publication is issued by the Maine Department of Public Safety, Maine State Police, as authorized by MRSA Title 25, §1544, to inform the Governor, Legislature and law enforcement agencies of the nature and extent of crime in the State of Maine. "Printed under appropriation No. 012 16A 925B 012."

#### Prepared by:

Uniform Crime Reporting Division 36 Hospital Street, Augusta, Maine 04333-0042 (207) 624-7004



## STATE OF MAINE Department of Public Safety Maine State Police

42 State House Station Augusta, Maine 04333-0042

Honorable Angus S. King, Jr. Governor, State of Maine State House Station #1 Augusta, ME 04333-0001

Dear Governor King:

It is my privilege to present you and the members of the Legislature with "1999 Crime in Maine Annual Report" pursuant to section 1544 of Title 25 of the Maine Revised Statutes Annotated.

This report contains crime statistics which were compiled by the State Police in conformance with the Uniform Crime Reporting Program. The compilation results from the cooperative collection and submission efforts of more than 150 municipal, county and state law enforcement agencies in Maine.

Uniform Crime Reporting data provides law enforcement administrators, lawmakers, special interest groups and the general public with valuable information which facilitates informed decisions effecting public policy in the areas of law enforcement and crime prevention.

This publication is made possible through the continuous assistance and support of Maine's police chiefs and sheriffs. We are sincerely grateful for their participation in this valuable program.

Sincerely,

COLONEL MICHAEL R. SPERRY

Chief

#### **DEDICATION**

This publication is dedicated to Maine's fallen heroes, the 77 police officers who have died in the line of duty. Their names are engraved in granite on the Maine Law Enforcement Officer's Memorial in Augusta, next to the State House. The memorial was dedicated on May 25, 1991, following a fund-raising effort by the Maine Chiefs of Police Association. Uniform Crime Reporting assisted that effort by providing historical research on each officer.

Three individuals were added this year to the list of fallen officers: Glenn Strange, James P. Robbins, and Charles R. Baker, Sr. The Maine Uniform Crime Reporting Program joins the criminal justice community in the state of Maine in extending sincere sympathy to the families of these law enforcement officers killed in the line of duty in Maine's history.

EBENEZER PARKER Jan. 1808, Cumberland SO JOHN T. DOWNES Jan. 28, 1811. Washington SO JAMES P. ROBBINS June 14, 1879, Rockland PD WILLIAM LAWRENCE Sept. 3, 1883, Bath PD THOMAS F. MALLOY Oct. 9, 1884, Kennebec SO **RUFUS R. LISHNESS** Nov. 4, 1884, Augusta PD CHARLES W. NILES Nov. 8, 1886, Maine Warden Service LYMAN O. HILL Nov. 8, 1886, Maine Warden Service GRANVILLE A. HAYDEN Apr. 30, 1893, Aroostook SO PATRICK H. JORDON Mar. 7, 1903, Bangor PD HAROLD C. HILLMAN Dec. 21, 1914, Aroostook SO CHARLES E. McINTOSH Dec. 16, 1915, Portland PD JOSEPH GOULET June 15, 1920, Biddeford PD ARTHUR G. DEAG July 19, 1921, Maine Warden Service LESLIE ROBINSON Oct. 8, 1921, Maine Warden Service MERTLEY E. JOHNSTON Nov. 14, 1922, Maine Warden Service DAVID F. BROWN Nov. 14, 1922, Maine Warden Service EMERY O. GOOCH Aug. 9, 1924, ME State Police

FRED A. FOSTER Aug. 30, 1925, Maine State Police LEE H. PARKER Sept. 1, 1927, Maine Warden Service FRANK C. WING Aug. 19, 1928, Maine Warden Service SELDON L. JONES May 17, 1930, Augusta PD MICHAEL T. CONNOLLY Aug. 15, 1930, Portland PD HANS P. SMITH Sept. 16, 1930, Portland PD JOSEPH HONORE **DUTREMBLE** Apr. 8, 1932, Biddeford PD EDWARD F. O'DONNELL July 29, 1932, Biddeford PD FRANK H. CURTIS Nov. 18, 1932, Aroostook SO REUBEN BLACKMAN May 5, 1933, Lincoln SO JEAN BABTISTE JALBERT May 13, 1933, Maine Warden Service ROBERT L. MOORE Oct. 22, 1935, Maine Warden Service THOMAS E. GIGGEY Nov. 24, 1936, Ft. Fairfield PD JOHN D. CHAPMAN Feb. 16, 1938, Rockland PD THAXTER M. REARDON June 5, 1938, Millinocket PD KARL A. JACOBSON Nov. 13, 1958, Nat'l Park Service E. DEAN PRAY Aug. 20, 1940, Cumberland SO RANDALL E. SHELLEY June 3, 1946, Maine Warden Service CLAUDE W. KIMBALL

Sept. 17, 1948, Penobscot SO

NORMAN C. PHILBRICK July 7, 1949, Auburn PD FRANCIS A. MURRAY June 28, 1950, Bangor PD HOWARD W. EYE Aug. 18, 1951, Calais PD GEORGE E. TOWNSEND Aug. 27, 1956, Maine Warden Service PAUL J. SIMARD July 7, 1958, Lewiston PD PIERRE A. HARNOIS May 14, 1959, Westbrook PD FRANK E. ROSS JR. Sept. 4, 1959, Knox SO FRANK J. BUZYNSKI Sept. 4, 1959, Knox SO JOHN E. SUTTON Sept. 20, 1963, U. of M. Orono PD CHARLES C. BLACK July 9, 1964, Maine State Police HERBERT E. TOWNE Nov. 18, 1964, Newport PD RALPH W. HEATH Oct. 29, 1965, Baxter State Park DALE A. MacDONALD Nov. 26, 1965, Somerset SO RALPH A. CHASE Jan. 1, 1966, Gardiner PD JEAN C. MONDVILLE Oct. 29, 1966, Biddeford PD R. LYLE FROST JR. July 1, 1968, Maine Warden Service RICHARD E. VARNEY Sept. 27, 1972, Maine Warden Service ELLIOTT S. JOHNSON Sept. 1, 1973, Thomaston PD LOUIS E. DAIGLE Nov. 6, 1974, Madawaska PD FRANK H. ELLIOTT Dec. 15, 1976, Thomaston PD

CHARLES J. WILSON Mar. 2, 1977, Penobscot SO TIMOTHY L. WILLARD Dec. 29, 1978, Paris PD THOMAS J. MERRY July 12, 1980, Maine State Police RODNEY C. BONNEY Apr. 6, 1981, Auburn PD CARROLL W. MILLETT Mar. 17, 1982, Paris PD ROBERT J. GALLANT Sept. 11, 1982, Berwick PD DONALD E. DAVEY July 30, 1984, Lincoln SO MICHAEL R. VEILLEUX June 17, 1986, ME State Police JEFFREY L. BULL May 9, 1987, Lebanon PD DAVID R. PAYNE July 23, 1988, Lewiston PD JOSIAH B. MAHAR Sept. 23, 1988, US Border Patrol GILES R. LANDRY Mar. 31, 1989, ME State Police WILLIAM A. WILLIAMS Oct. 13, 1989, Oxford SO JIM SWINT Oct. 1, 1990, Brunswick PD WILLIAM F. HANRAHAN Nov. 21, 1992, Maine Warden Service JEFFREY S. PAROLA Nov. 13, 1994, Maine State Police JAMES A. GRIFFITH April 15, 1996, Maine State Police **GLENN STRANGE** Oct. 17, 1997, Maine State Police NORMAN J. DUBE Nov. 7, 1997, Aroostook SO CHARLES R. BAKER SR. Dec. 18, 1999, Somerset SO

Crime in Maine — Highlights and Crime Clock	6–8	1–3
Crime Summary — Ten-Year Trend		
Introduction		
National UCR System		
Maine Program Development		
Crime Factors		
UCR Potential Uses		
Objectives of Uniform Crime Reporting		
Crime Index		
Reporting Procedure		
Verification Procedure		
Statement of Policy — Release of UCR Statistical Informatio		
Profile of the State of Maine		
Crime Rates		
Comparative Data — State, New England, National		
Index Crimes		
Violent Crimes		
Property Crimes		
Murder		
Rape		
Robbery		
Aggravated Assault		
Domestic Violence		
Burglary		
Larceny		
Motor Vehicle Theft		
Arson		
Hate Crime		
Stolen and Recovered Property Values		
Clearance Rate		
Arrest Data		
Arrests by Agency		
Arrests by Age, Sex, Offense Classification		
Ten-Year Arrest Data		
Arrests by Age Category		
Drug and Liquor Arrests		
Police Employment Data		
Assaults on Law Enforcement Officers		
County Crime Analysis — By Department		
Sample Community Profile		
Classification of Offenses		
Calculation of Rates		
Authority		
Aumority	97	Inside back cover

#### CRIME IN MAINE 1999 — HIGHLIGHTS



During 1999 the crime clock average in Maine reflected the following:

VIOLENT CRIMES: 1 every 6 hours, 50 minutes	1 Murder every 14 days, 14 hours, 24 minutes 1 Rape every 32 hours, 5 minutes
	1 Robbery every 44 hours, 42 minutes
	1 Aggravated Assault every 11 hours, 6 minutes
	1 Aggravated Assault every 11 hours, 6 himutes
PROPERTY CRIMES: 1 every 15 minutes, 10 seconds	1 Burglary every 68 minutes, 57 seconds
	1 Larceny every 20 minutes, 43 seconds
	1 Motor Vehicle Theft every 6 hours, 1 minute
	1 Arson every 44 hours, 15 minutes
	Trison every 11 hours, 13 himates
CRIME RATE	The Crime Rate is based on the occurrence of an Index
	Offense per 1,000 residents of the state. Local and
	county rates are based on their individual populations.
	The State Crime Rate for 1999 was 29.10 per 1,000.
	The comparable rate for 1998 was 30.81. The 1999 state
	population is estimated at 1,235,000 persons.
INDEX OFFENSES	There were 35,941 Index Offenses reported by police
	during 1999 — a decrease of 2,112 offenses (5.6%)
	from the 38,053 similar offenses reported in 1998.
VIOLENT CRIMES	Murder, Rape, Robbery and Aggravated Assault make
	up the Violent Crimes category. Violent crimes as a
	group decreased by 287 offenses from 1998 for an
	18.3% decrease. During 1999 violent crimes totaled
	1,283, compared to a 1998 total of 1,570. Violent
	crimes accounted for 3.6% of all reported index crimes
	(4.1% in 1998) and represent a crime rate of 1.04 per
	1,000 population.
PROPERTY CRIMES	Property Crimes, consisting of Burglary, Larceny,
	Motor Vehicle Theft and Arson, fell in 1999 by 1,825
	offenses (5.0%) from 1998. There were 34,658 offenses
	reported in 1999 with 36,483 being shown for 1998.
	Property crimes account for 96.4% of all index crimes
	with a crime rate of 28.06 offenses per 1,000 population.
MUDDED	There were 25 murders committed in Maine during 1000
MURDER	There were 25 murders committed in Maine during 1999
	— down by 1 (3.8%) from the 26 murders reported in
	1998. Law enforcement cleared 24 murders this year.
	Maine's 10-year average is 24 homicides annually.

RAPE	Forcible Rapes increased by 44 reported offenses during 1999. There were 229 offenses reported to police in 1998, compared to 273 in 1999. Of the total, 245 were actual rapes, while 28 were classified as attempts to commit forcible rape.
ROBBERY	Robberies decreased by 25.5% (67 offenses) during 1999, from 263 in 1998 to 196 in 1999.
AGGRAVATED ASSAULT	Law enforcement reported 789 Aggravated Assaults during 1999, a decrease of 25.0% from the 1998 figure of 1,052. Simple assaults (a non-index crime) increased by 2.3% during 1999 with 10,539 offenses reported.
DOMESTIC VIOLENCE	All offenses of assault between family or household members are reported as Domestic Assault and account for 35.2% of all assaults. During 1999 police reported 3,986 offenses, an increase of 131 (3.4%) from the 3,855 offenses reported in 1998.
BURGLARY	The number of Burglaries during 1999 fell by 8.2% compared with those in 1998. There was a decrease of 678 from the 1998 total of 8,300. The 7,622 burglaries reported statewide resulted in property loss totaling \$5,894,134. Burglaries represent 21.2% of all reported index offenses.
LARCENY-THEFT	The crime of Larceny decreased during 1999 by 4.1% from the 26,464 larceny offenses reported in 1998. Police reported 25,381 larceny crimes during 1999. Shoplifting decreased 5.4% and thefts from motor vehicles decreased 4.3% for 37.2% of all larceny crimes reported.
MOTOR VEHICLE THEFT	Motor Vehicle Theft registered a decrease of 60 offenses during 1999, from 1,517 in 1998 to 1,457. A high of 2,764 motor vehicles were reported stolen during 1978.
ARSON	The crime of Arson was added to the list of reportable index crimes in 1980. During 1999 there were 198 arsons reported, down 4 (2.0%) from the 202 arsons reported for 1998. Estimated property loss caused by arson totaled nearly \$1.2 million during 1999 — down 47.2%.
HATE CRIME	Beginning in 1992, Hate Crime was added as a new reporting requirement. During 1999, police reported 22 incidents involving 24 victims and resulting in a total of 25 offenses.
STOLEN/RECOVERED PROPERTY	During 1999 law enforcement agencies recorded \$24,635,862 worth of property stolen during the commission of index crimes — an increase of 3.6% from the \$23,785,312 stolen during 1998. Police were able to recover 35.1% (\$8,658,459) of stolen property during 1999.

CLEARANCE RATE	Law enforcement agencies cleared 29.1% of all index crimes in 1999 — compared to 28.1% in 1998.
ARRESTS	The total number of persons arrested, summoned or cited by police, including juveniles and adults, was 56,247 — a decrease of 2.0% from the 57,374 persons recorded in 1998. Drug arrests decreased 3.1% with 3,819 adults and 675 juveniles charged with drug offenses.
OFFICER ASSAULTS	There were 175 assaults on law enforcement officers in 1999, a 29.1% decrease from the 1998 figure of 247.
POLICE EMPLOYMENT DATA	Statewide there were 2,163 full-time sworn law enforcement officers representing a ratio of 1.73 officers per 1,000 population. Nationally the average rate per 1,000 is 2.5.
TRENDS	The chart on the following pages shows the 10-year trend data for the index crimes recorded by Uniform Crime Reporting. Shown are the number of offenses, the crime rate per 1,000 residents of Maine, the percent cleared in Maine, the national crime rate per 1,000, and the percent change in the number of reported offenses in Maine.

CRIME SUMMARY

			Crim	e Sumn	iary				
	10-year average	1999	Percent change	1998	Percent change	1997	Percent change	1996	Percent change
Murder									
Offenses	24	25	-3.8%	26	36.8%	19	-24.0%	25	19.0%
Percent cleared	92	96		96		79		80	
Rate/1000	0.02	0.02		0.02		0.02		0.02	
National rate/1000	0.08	0.06		0.06		0.07		0.08	
Rape									
Offenses	274	273	19.2%	229	-9.8%	254	-4.5%	266	-0.7%
Percent cleared	49	46		35		44		43	
Rate/1000	0.22	0.22		0.19		0.21		0.22	
National rate/1000	0.38	0.33		0.34		0.36		0.37	
Robbery									
Offenses	276	196	-25.5%	263	1.9%	258	-10.4%	288	-13.0%
Percent cleared	44	55		41		43		45	
Rate/1000	0.22	0.16		0.21		0.21		0.23	
National rate/1000	2.26	1.50		1.65		2.02		2.21	
Aggravated Assault									
Offenses	996	789	-25.0%	1,052	9.5%	961	-0.9%	970	-5.0%
Percent cleared	73	76		70		69		74	
Rate/1000	0.81	0.64		0.85		0.78		0.79	
National rate/1000	4.11	3.36		3.60		3.88		4.18	
Burglary									
Offenses	9,175	7,622	-8.2%	8,300	1.0%	8,218	-11.0%	9,230	0.1%
Percent cleared	21	21		19		21		20	
Rate/1000	7.45	6.17		6.72		6.65		7.47	
National rate/1000	10.39	7.70		8.62		9.43		9.88	
Larceny									
Offenses	28,466	25,381	-4.1%	26,464	-3.6%	27,449	-6.0%	29,193	2.4%
Percent cleared	29	29		28		29		27	
Rate/1000	23.10	20.55		21.43		22.23		23.64	
National rate/1000	30.02	25.51		27.28		29.76		30.45	
<b>Motor Vehicle Theft</b>									
Offenses	1,746	1,457	-4.0%	1,517	-7.6%	1,642	-7.0%	1,766	2.7%
Percent cleared	41	44		39		39		35	
Rate/1000	1.42	1.18		1.23		1.33		1.43	
National rate/1000	5.72	4.21		4.59		5.26		5.61	
Arson									
Offenses	272	198	-2.0%	202	-20.2%	253	-12.2%	288	14.7%
Percent cleared	33	29		31		30		39	
Rate/1000	0.22	0.16		0.16		0.20		0.23	
National rate/1000	0.45	0.37		0.38		0.44		0.45	
Total									
Offenses	41,229	35,941	-5.6%	38,053	-2.6%	39,054	-7.1%	42,026	1.7%
Percent cleared	29	29		28		29		28	
Rate/1000	33.46	29.10		30.81		31.62		34.03	
National rate/1000	52.75	42.67		46.15		50.79		52.78	-

				Crim	e Summ	ary				
1995	Percent change	1994	Percent change	1993	Percent change	1992	Percent change	1991	Percent change	199
1995	Change	1994	change	1993	change	1992	Change	1991	change	199
21	-25.0%	28	75.0%	16	-36.0%	25	4.2%	24	-17.2%	2
105		82		113		92		83		9
0.02		0.02		0.01		0.02		0.02		0.0
0.08		0.09		0.10		0.09		0.10		0.0
268	-14.9%	315	-9.5%	348	16.8%	298	22.6%	243	0.8%	24
52		50		65		50		58		
0.22		0.26		0.28		0.24		0.20		0.2
0.37		0.39		0.42		0.43		0.42		0.4
331	19.5%	277	5.3%	263	-9.6%	291	3.2%	282	-8.7%	30
45	17.570	39	3.370	42	7.070	46	3.270	42	0.770	
0.27		0.22		0.21		0.24		0.23		0.2
2.21		2.38		2.71		2.64		2.72		2.:
1,021	4.4%	978	3.5%	945	-5.6%	1,001	-7.1%	1,078	-7.5%	1,10
72	4.470	71	3.370	76	-3.0%	76	-7.170	74	-7.370	1,1
0.83		0.79		0.77		0.81		0.88		0.9
4.20		4.30		4.54		4.42		4.33		4.
4.20		4.50		4.54		4.42		4.33		
9,218	3.4%	8,915	0.0%	8,918	-11.4%	10,061	-9.6%	11,127	9.7%	10,1
20		21		21		24		25		
7.46		7.22		7.22		8.15		9.10		8.
9.88		10.42		11.42		11.68		12.52		12.
28,504	1.3%	28,138	5.1%	26,769	-9.6%	29,604	-6.4%	31,635	0.3%	31,5
28		28		29		30		31		
23.08		22.78		21.68		23.97		25.88		25.
30.45		30.25		31.23		31.03		32.29		31.
1,720	-2.1%	1,756	5.5%	1,665	-5.1%	1,755	-12.6%	2,008	-7.7%	2,1
38		43		43		46		45		
1.39		1.42		1.35		1.42		1.64		1.
5.61		5.91		6.50		6.32		6.59		6.
251	-10.7%	281	-13.8%	326	14.0%	286	-4.0%	298	-11.0%	3
40		39		30		34		28		
0.20		0.23		0.26		0.23		0.24		0.
0.45		0.47		0.46		0.48		0.48		0.
41,334	1.6%	40,688	3.7%	39,250	-9.4%	43,321	-7.2%	46,695	1.7%	45,9
28	1.070	29	5.770	29	2.170	31	7.270	31	1.770	73,7
33.47		32.95		31.78		35.08		38.21		37.
52.78		53.74		54.83		56.60		58.98		58.2

5

#### *INTRODUCTION*

The Uniform Crime Reporting (UCR) Program is a nationwide cooperative effort of over 16,000 city, county and state law enforcement agencies voluntarily reporting data on crime brought to their attention. The monthly contributions of Maine's 150 law enforcement agencies represent the initial step in establishing an efficient statewide criminal justice information system (CJIS). Ideally, the UCR data will eventually merge with that of the other major components of the criminal justice system (i.e., prosecutors, courts, corrections) to form an integrated system for the exchange of vital management information. The availability of such data will allow for the provision of complete and timely criminal histories of offenders and their progress through the criminal justice system.

Since July 1973, the State Police have administered the program as a statewide, uniform method of collecting statistics on crime as it is reported to law enforcement and producing a reliable set of criminal statistics for use in law enforcement administration, operation and management. Additionally, Maine's statistics are forwarded monthly to the Federal Bureau of Investigation for inclusion in the annual Crime in the U.S. Report.

Over the years the UCR data has become one of Maine's and America's leading social indicators. Maine's citizens look to UCR as the primary information source on the nature and extent of crime, while criminologists, sociologists, legislators, state and local planners, the media and academicians use the statistics for wide and varied research and planning purposes.

#### NATIONAL UCR REPORTING SYSTEM

During the 1920s the members of the International Association of Chiefs of Police formed the Committee on Uniform Crime Reporting with the intent to develop a standardized system of police statistics.

After much studying of state criminal codes nationwide and the methods of bookkeeping, the committee completed a reporting plan which identified seven basic offense definitions and data requirements.

In January of 1930, 400 cities representing 20 million inhabitants in 43 states began participating in the UCR program. In that same year Congress authorized the Attorney General to gather crime information. He in turn designated the FBI to serve as the national clearinghouse for the collection of crime statistics.

Since that time the FBI has continued to serve as the coordinator for the UCR program, which has since grown to a system representing over 16,000 municipal, county and state law enforcement agencies voluntarily reporting data on crimes brought to their attention.

The National Sheriffs Association in June of 1966 established a Committee on UCR, serving in joint capacity with the IACP UCR committee in an advisory capacity, to

encourage sheriffs throughout the country to participate in UCR. In 1979 a congressional mandate made Arson the eighth Part I Index offense in the UCR program.

For over 62 years the UCR program virtually remained unchanged in terms of the amount and type of data collected and disseminated. By the 1980s it had become obvious the nature of modern-day law enforcement had outstripped the utilization of UCR system and was in need of a thorough evaluation.

Commencing in 1982 the FBI and the Bureau of Justice Statistics (BJS) began a joint venture to formulate a phased-in redesign effort intent upon meeting the needs of law enforcement into the 21st century. Utilizing the services of Abt Associates of Cambridge, Massachusetts, the joint steering committee produced a draft report entitled Blueprint for the Future of the Uniform Crime Reporting Program.

Based on the recommendations of their 1985 report, the FBI and BJS have proceeded to implement significant revisions to the UCR system to include:

- the addition of significant new offenses
- increased information on victims, offenders, arrestees
- improved quality control
- · expanded user services

The major point of revision is the change from a summary-based reporting program to incident-based reporting where information on each offense, offender, victim, and arrestee is linked by a common incident number.

Based on the success of a recent pilot project in South Carolina, the FBI released the final data elements and offense specifications in July, 1988. At that time Maine and other state programs commenced a careful implementation of the enhanced program, now known as the National Incident Based Reporting System (NIBRS).

Due to the increased reporting requirements of the new program, the FBI is encouraging a phased-in transition where law enforcement agencies will be able to adopt the new program as they acquire the data-processing capabilities. It is anticipated that many states will be operating a dual collection program with some departments reporting under summary-based guidelines while others with automated records systems will make a quick transition.

## MAINE UCR PROGRAM DEVELOPMENT

The Maine UCR Program started July 15, 1973, as a module of the Comprehensive Data System Program. It was originally funded by LEAA Discretionary Grant No. 74-DF-01-0001 to the Maine Criminal Justice Planning and Assistance Agency with the State Bureau of Identification, Bureau of State Police, as the implementing subgrantee.

One year was spent researching and developing the reporting system. The staff was selected, the project researched; a manual was designed and printed; 250 people were trained in regional seminars; standard arrest sheets

and complaint sheets were developed; all reporting forms were designed and printed; staff visits to all operational departments were made; and all objectives of the original grant were completed.

On July 1, 1974, the Maine UCR system was certified as operational by Director Clarence Kelly of the FBI, and Maine became the 22nd state to have a Uniform Crime Reporting System. Forty-one states have state-level Uniform Crime Reporting systems acting as effective intermediaries between the FBI and local contributors.

The success of this program is directly related to the interest and cooperation of the Maine contributors. Indicative of the cooperation is a 100 percent reporting record for all communities with organized departments, the county sheriffs' departments, who are reporting 100 percent, and the state police by county areas. The result is a complete statewide coverage of crime statistics under supervised rules and controls to insure the integrity of the program.

Crime in Maine July–December, 1974 was our first publication. This year we are publishing our twenty-fifth publication. All publications have been well received, and the accumulated information becomes more valuable and widely used each year. Crime in Maine 1999 itself is a product of new technology utilizing modern desktop publishing software and laser printing to enhance the quality of the print and graphics. Subsequent issues of this report can be quickly produced by maintaining the format and updating it with the new year's data.

Due to problems of abuse and domestic violence between family or household members, the 109th Maine Legislature enacted a law entitled "An Act Concerning Abuse between Household and Family Members." The law, Chapter 578 of the Public Laws of 1979, mandates the reporting of domestic violence data by law enforcement agencies and the collection of such data (Title 19, § 770 [1]) by the Uniform Crime Reporting Unit, State Bureau of Identification, Department of Public Safety. The analysis of 1999 domestic violence is displayed starting on page 32 of this report.

Commencing January 1, 1992, Maine law enforcement agencies began collecting and reporting Hate/Bias crimes as part of the Uniform Crime Reporting System. Reporting is via the submission of specialized supplemental report forms which capture detailed information concerning the offense(s), victim and offender, and circumstances surrounding the incident. The analysis of 1999 hate/bias crime is displayed starting on page 42 of this report.

During 1999, the State Fire Marshal's Office continued direct reporting of arson incidents via the monthly UCR report forms. This effort helped to validate the complete and accurate reporting of all arsons as identified by law enforcement agencies each month.

During the year the UCR Program was represented during guest lectures at the University of Southern Maine's Criminology Program. The UCR supervisor continues to actively participate in the Maine Chiefs of Police Association through his role as Chairman of the Technical Services Committee and as a member of the Law Enforcement Memorial Committee.

During 1999, the Maine Department of Public Safety continued its automation efforts towards the creation of the state-wide integrated management information system referred to as MCJUSTIS (Maine Criminal Justice Information System). Following the completion of the UCR program's high level design specifications for the FBI's new National Incident-Based Reporting System (NIBRS), Maine identified a software vendor capable of delivering a NIBRS-compliant repository package. During 1999 the UCR staff evaluated the software's ability to allow local law enforcement contributors to submit the expanded crime data to the state program via electronic media. Concurrent with the software testing and evaluation, UCR staff also designed and piloted prototype police field report forms capable of capturing all data necessary for participation in NIBRS reporting.

Once fully operational, the new software will give the UCR staff greater access to the data, provide faster processing of inquiries for information, and generate the more sophisticated analytical reports that today's modern law enforcement executives require.

#### **CRIME FACTORS**

Statistics gathered under the Uniform Crime Reporting Program are submitted by the law enforcement agencies of Maine and represent a spectrum of Maine crime on statewide, regional, and county levels. Awareness of the presence of certain crime statistics presented is necessary if fair and equitable conclusions are to be drawn. These crime-influencing factors are present, to some degree, in every community and their presence affects, in varying degrees, the crime developments of the community. Comparison of crime figures between communities should not be made without first considering the individual factors present in each community.

Crime, as an outgrowth of society, remains a social problem of grave concern and the police are limited in their role as to its suppression and detection, as stated by the President's Commission on Law Enforcement and Administration of Criminal Justice in their report "The Challenge of Crime in a Free Society" (1967 — Page 92):

"But the fact that the police deal daily with crime does not mean that they have unlimited power to prevent it, or reduce it, or deter it. The police did not create and cannot resolve the social conditions that stimulate crime. They did not start and cannot stop the convulsive social changes that are taking place in America. They do not enact the laws that they are required to enforce, nor do they dispose of the criminals they arrest. The police are only one part of the criminal justice system; the government is only one part of society. Insofar as crime is a social phenomenon, crime prevention is the responsibility of every part of society. The criminal process is limited to case by case operations, one criminal or one crime at a time."

Set forth below are some of the conditions which will,

by type and volume, affect the crime that occurs from place to place:

- Density and size of the community population and the degree of urbanization in the surrounding area.
- Compositions of the population with reference particularly to youth concentration.
- Economic status of the population, median income and job availability.
- Relative stability of the population, including commuters, seasonal, and other transient types.
- Modes of transportation and highway systems in the area.
- Climate, including seasonal weather conditions.
- Cultural conditions such as educational, recreational, and religious characteristics.
- Standards governing appointments to the police force.
- Policies of the prosecuting officials, the courts, correctional and probation/parole officials.
- Effective strength of law enforcement agencies.
- Attitude of the public toward reporting crime and participation in the prosecution of the offenders.
- The administrative and investigative efficiency of the local law enforcement agency, including the degree of adherence to crime-reporting standards.
- Organization and cooperation of adjoining and overlapping police jurisdictions.

The main goal of this program is to identify crime and related problems. The statistics in this publication should not be used to measure or evaluate the workloads and results of the individual contributing departments. While most police agencies are collectively thought of as crime-fighting units, considerable independent research shows only a small portion of the workload of many departments is spent fighting crime. Because of other assigned duties, the peculiar cycle of crime and clearances, and the different community factors that normally affect crime statistics, no conclusions on individual departments should be reached without consulting their in-house duties and records.

Crime rates in this publication are based on the stable population of the community. Seasonal population figures are too inaccurate and fluctuating to be used as a measurement for determining crime rates. Communities with extra high seasonal populations may show a higher crime rate per thousand than might be normal for a community their size.

This should not impair the ability of the police administrator from using this standard measure for planning and administrative purposes as data is available to him on a monthly basis and months of population influx can be taken into consideration.

#### **UCR POTENTIAL USES**

The Maine program was unique from the beginning, as it was dedicated to doing more than just gathering statistics. The program received national recognition when individual monthly crime profiles were developed by computer for all contributors. These crime profiles set the stage for extensive use of the data by police administrators and other criminal justice agencies.

This brings us to the question — what good are Uniform Crime reports and how may they be used? The initial thought response is limited, but as the information unfolds many various uses are revealed. Foremost is keeping the public informed as to the volume and nature of crime so they may judge and act accordingly.

Actually, UCR is a many-faceted vehicle with many varied uses. Here are a few, but by no means all, of the possible uses as they relate to various groups and agencies.

#### I. Contributors

Administrative information relating to:

- 1. Budget need and justification.
- 2. Staffing number needed as to state average employees vs. population and crime rate.
- 3. Department makeup Laboratory, Detective Division, Juvenile Officers, as related to particular crime problems in the community.
- 4. Problem crimes identified.
- Disbursement of personnel and shifts according to the crime picture of the individual communities.
   In cases of State Police and sheriffs with concurrent jurisdiction, placement according to need and avoiding duplication of services.
- 6. Training needs training according to crime problems in the areas of priority.
- Equipment purchase according to justified need.
- 8. Selective enforcement by crime volume as identified by particular times and seasons through UCR information.
- 9. Community crime profiles identifying particular problems.
- 10. Long-range planning as anticipated by crime trends.

#### II. Governor and Legislature

- 1. Broad true picture of crime in Maine by location, volume, type and crime rate as derived from records of all enforcement agencies.
- 2. Guide to valid funding needs of special-interest groups and their requests for same.
- 3. Need for additional or less specialized type programs.
- 4. Identification of crime trends and their relation to training, courts, corrections and other criminal justice agencies.
- 5. Identification of various social problems relating to drugs, alcohol, juveniles and rehabilitation.
- 6. Effectiveness of various social programs relating to the above.

#### III. Courts — prosecution

1. Valuable general research information in crimes within the areas being served.

- 2. Crime trend information
- 3. Identifies problem crimes to be considered in the prosecution or judicial process.

#### IV. Press

A factual source for use in reporting crime problems and socially related problems.

#### V. Social Agencies

- 1. Identifies problem areas on which to concentrate.
- 2. Some basis for general evaluating of the effectiveness of their programs.

#### VI. Educational Institutions (for various studies)

These are but a few possible uses, and surely many more exist. The broader the base data accumulated, the clearer the value of UCR will become. If effective problemsolving begins with the identification of the problem, then UCR will continue to be meaningful for years to come.

Interestingly enough, the by-products of a Maine UCR system have proven nearly as valuable as the information obtained from it.

It has served as a catalyst for many departments to set up realistic record systems for the first time and to institute upgrading of records in many others.

Administrators on the Chief and City Manager level have been taking a new look at their police departments, and as a result internal operational changes have taken place.

An awareness among subordinate personnel that their reports and arrests are being used, and not just filed, has resulted in better and more comprehensive reporting.

Finally, the periodic release of this crime information to the general public keeps the crime problem in its proper perspective.

## OBJECTIVES OF UNIFORM CRIME REPORTING

The fundamental objective of the Uniform Crime Reporting Program is to produce a reliable set of criminal statistics on a state and national basis for use in law enforcement administration, operation and management. This compiled data is also intended for the use of other professionals and scholars who have an interest in the crime problem. At the same time, this information is important as a reference source for the general public as an indicator of the crime factor in our society.

The objectives of the Maine Uniform Crime Reporting Program are:

- Inform the governor, legislature, other governmental officials and the public as to the nature of the crime problem in Maine its magnitude and its trends.
- 2. Provide law enforcement administrators with criminal statistics for administrative and operational use.
- 3. Determine who commits crimes by age, sex, and

- race, in order to find the proper focus for crime prevention and enforcement.
- Provide proper base data and statistics to measure the workload and effectiveness of Maine's Criminal Justice System.
- 5. Provide base data and statistics for research to improve the efficiency, effectiveness and performance of criminal justice agencies.
- Provide base data and statistics to measure the effects of prevention and deterrence programs.
- 7. Provide base data to assist in the assessment of social and other causes of crime for the development of theories of criminal behavior.

The methods used to obtain these objectives include the measurement of:

- 1. The extent, fluctuation, distribution, and nature of serious crime in the State of Maine through presentation of data on the eight Crime Index Offenses.
- 2. The total volume of serious crime known to the police.
- 3. The activity and coverage of law enforcement agencies through arrest counts, clearance of reported offenses, and police employee strength data.

#### **CRIME INDEX**

The offenses of murder, forcible rape, robbery, aggravated assault, burglary, larceny-theft, motor vehicle theft and arson are used to establish an index in the Uniform Crime Reporting Program. They measure the trend and distribution of crime in the United States and, more significantly, within the geographic regions of contributing states such as Maine. These crimes are counted by law enforcement agencies as they become known and reported on a monthly basis. The crime index offenses were selected as a measuring device because, as a group, they represent the most common crime problems. They are all serious crimes, either by their very nature or due to the volume and frequency in which they occur.

The offenses of murder, forcible rape, aggravated assault and robbery make up the violent crime category. The offenses of burglary, larceny-theft, motor vehicle theft and arson make up the property crime category.

Although "offenses known" statistics are gathered in the classification of manslaughter by negligence (1b) and simple assault (4e), they are not computed into the crime index for purposes of establishing crime trends.

Classification in all Part I offenses is based solely on police investigation as opposed to the determination of a court, medical examiner, coroner, jury or other judicial body.

The total number of criminal acts that occur is unknown, but those that are reported to the police provide the first means of a count. Not all crimes come readily to the attention of the police; not all crimes are of sufficient importance to be significant in an index; and not all important crimes occur with enough regularity to be meaningful in an index. With these considerations in mind, and with all state and national reporting jurisdictions using uniform reporting procedures, the above crimes were selected as a group to furnish an abbreviated and convenient measure of the crime problem.

The crime counts used in the Crime Index and set forth in this publication are based on actual offenses established and determined by police investigation. When a law enforcement agency receives a complaint of a criminal matter and the follow-up investigation discloses no crime occurred, it is "unfounded". These "unfounded" complaints are eliminated from the actual crime counts.

#### REPORTING PROCEDURE

In Maine's Uniform Crime Reporting Program, contributing law enforcement agencies are wholly responsible for compiling their own crime reports and submitting them to the Uniform Crime Reporting Division in Augusta.

The UCR Division, in an effort to maintain quality and uniformity in data received, furnishes to the contributing agencies continuous training and instruction in Uniform Crime Reporting procedures. All contributors are also furnished with a State of Maine UCR guide manual which outlines in detail procedures for scoring and classifying offenses. The guide manual illustrates and discusses the monthly and annual reporting forms, as well as providing a question-and-answer training syllabus in the eight crime index categories.

A centralized record system is necessary to the sound operation of any law enforcement agency. The record system is an essential basis for crime reporting by the agency. Trained Uniform Crime Reporting personnel are utilized to assist contributors in the established reporting procedures of Uniform Crime Reporting.

On a monthly basis, law enforcement agencies (state, county and local) report the number of offenses that become known to them during the month in the following crime categories.

#### 1. Criminal Homicide

- a. Murder and Non-Neg. Manslaughter
- b. Manslaughter by Negligence (not an index crime)

#### 2. Forcible Rape

- a. Rape by Force
- b. Attempts to Commit Forcible Rape

#### 3. Robbery

- a. Firearm
- b. Knife or Cutting Instrument
- c. Other Dangerous Weapon
- d. Strong-Arm (Hands, Fists, Feet, etc.)

#### 4. Assault

- a. Firearm
- b. Knife or Cutting Instrument
- c. Other Dangerous Weapon

- d. Hands, Fists, Feet, etc., Aggravated
- e. Hands, Fists, Feet, Not Aggravated (not an index crime)

#### 5. Burglary

- a. Forcible Entry
- b. Unlawful Entry No Force
- c. Attempted Forcible Entry

#### 6. Larceny-Theft (except motor vehicle theft)

#### 7. Motor Vehicle Theft

- a. Autos
- b. Trucks and Buses
- c. Other Vehicles

#### 8. Arson

- a. Structures
- b. Mobile Property (vehicles, trailers, etc.)
- c. Other Property (crops, timber, etc.)

Arson, designated as a national index offense by the U.S. Congress in 1979, is now being reported to the UCR system by contributing agencies.

In July of 1979, the Maine Legislature enacted a new "Domestic Violence" law that deals with abuse and assaults occurring between household or family members. The law mandates the reporting of such incidents by police agencies as an addition to the Uniform Crime Reporting function.

A count is taken from a record of all complaints of crime received by the law enforcement agency from victims, other sources, and/or discovered by officers.

Whenever complaints of crime are determined through investigation to be unfounded or false, they are eliminated from the actual count. The number of "actual offenses known" in these crime categories is reported to the UCR Division whether or not anyone is arrested for the crime; the stolen property is recovered; prosecution is undertaken; or any other restrictive consideration is in effect. Law enforcement agencies on a monthly basis report the total number of these reported crimes which they clear, either by arrest or exceptional means. A separate count of crimes cleared which involve only persons under the age of 18 is shown. The number of law enforcement officers killed or assaulted and the value and type of property stolen and recovered during the month are also reported.

Arrests are reported monthly for all criminal acts, except traffic violations, by crime category and include the age, sex and race of each person arrested.

#### **VERIFICATION PROCEDURE**

Uniformity and accuracy of crime data collected under this program is of primary concern. With the receipt of reports covering approximately 150 reporting jurisdictions within the state of Maine, the problems of attaining uniformity are readily apparent. Issuance of instructions and training of personnel within contributing agencies does not complete the role of the UCR Division. It is standard operating procedure to examine each incoming report for mathematical accuracy and completeness and, perhaps of even greater importance, for reasonableness as a possible indication of error. Clearance factors, recovery rates and other possible benefits are scrutinized, and changes are suggested to the contributors where noted. In the instance of minor mathematical corrections, the contributing agency is either contacted by phone or in-person visitations are made by qualified UCR program personnel.

The possibility of duplication in crime reporting is given constant attention when reports are received and verified by internal consistency checks. If duplication is suspected, the contributing agencies are immediately contacted and the matter is resolved in accordance with existing guidelines. A continual analysis of reports is maintained to assist contributors when needed and to maintain the quality necessary for a factual and successful program. Personal visitations are made to contributors to cooperatively assist in needed revisions of records and reporting methods.

Regardless of the extent of the statistical verification process used by the Uniform Crime Reporting Division, the accuracy of the data assembled under this program depends on the sincere effort exerted by each contributor to meet the necessary standards of reporting.

## STATEMENT OF POLICY FOR RELEASE OF UCR STATISTICAL INFORMATION

The following regulations will be observed by this agency concerning the release of UCR statistical information. Employees of this agency will observe these procedures and will not deviate from this policy without the express consent of the Supervisor, UCR Division. All information to be released will originate from, and will be approved prior to being released by, the UCR Division.

#### REGULATIONS

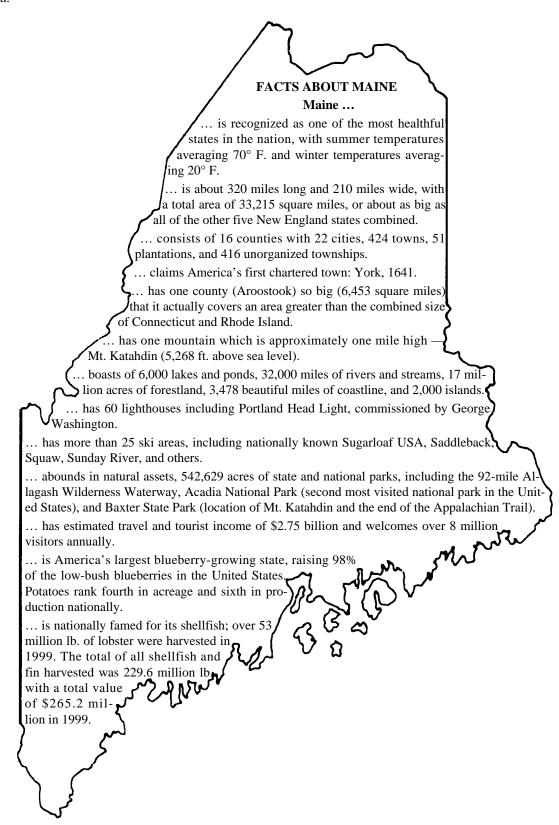
- This agency will publish an annual report reflecting crime in Maine. This report will be distributed to the Governor, to members of the Legislature, to the Attorney General, to law enforcement agencies or to any agency or committee dedicated to law enforcement or criminal justice work.
- Published reports will be released to the abovenamed agencies prior to their being released to individuals or agencies extraneous to the criminal justice community.
- 3. UCR Information requests:

No person or agency will be furnished statistical information which has not previously been published, concerning any individual agency's report, without the written consent of the Chief Administrator of that agency. The Uniform Crime Reporting division will maintain for one year a copy of the information released along with the request and the authority of release.

- A. Information contained in the published annual report may be released via phone, letter, etc., to any interested party.
- B. All requests for unpublished information from agencies or individuals should be directed by letter to the Supervisor, UCR Division. These special requests will be honored only with the written consent of the agency whose statistics are requested.
- C. Law enforcement agencies may receive interim, unpublished specialized reports identifying their agency only, providing the request is not unreasonable. Law enforcement agencies may also receive their respective county totals along with state or district totals.

#### PROFILE OF THE STATE OF MAINE

This profile is presented to provide some general knowledge and facts about the state of Maine. It is hoped that this information might assist in understanding the environment in which reported crime incidence and arrest data detailed in this report occurred.



#### **CRIME RATES**

The computation of crime rates as they appear in this report is based on 1999 population estimates received from the Uniform Crime Reporting division of the FBI, using provisional estimates of the Bureau of Census. Rural populations are arrived at by deleting the population figures for each direct reporting municipal department from their respective county totals.

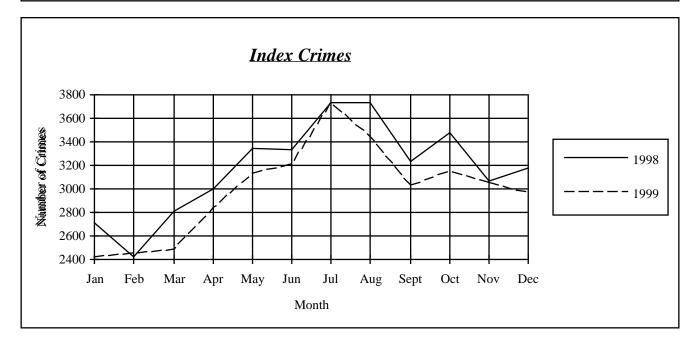
Monthly and annual Uniform Crime Reports currently received from approximately 150 municipal, county and state law enforcement agencies in Maine represent 100 percent of the estimated Maine population.

The crime rate involves the number of Index Crimes

per unit of population, usually per 100,000 persons. Because Maine has such a low population total, a rate per 1,000 persons has been used to reflect a more realistic volume. No attempt has been made to incorporate either transient population or other factors which contribute to the ratio and type of crime in a given area. Any effort to make comparisons of crime rates between one area and another should recognize these population changes and varying environmental factors.

The crime index rate for Maine for the year 1999 was 29.10 offenses per 1,000 persons. Violent crimes occurred at a rate of 1.04 offenses per 1,000 persons, property crimes at a rate of 28.06.

	1999 Ci	rime Rates	
Offense	Number of Offenses	Percent of Total	Rate/1,000 Population
Murder	25	.07%	.02
Rape	273	.76%	.22
Robbery	196	.55%	.16
Aggravated Assault	789	2.20%	.64
Burglary	7,622	21.21%	6.17
Larceny-Theft	25,381	70.62%	20.55
M/V Theft	1,457	4.05%	1.18
Arson	198	.55%	.16
Totals	35,941	100.00%	29.10
Total Violent Crime	1,283	3.57%	1.04
Total Property Crime	34,658	96.43%	28.06



					C	Crime by County	County					
County		Annual Crime Rate per 1,000	Total Index Crimes	Murder	Rape	Robbery	Aggravated Assault	Burglary	Larceny	Motor Vehicle Theft	Arson	Percent Clearance
Androscoggin	199 <b>8</b> 1999	38.60 35.11	4,086 3,717	7	19 49	41 27	94 92	1,114 910	2,692 2,515	122 111	4 11	23.7% 30.2%
Aroostook	1998	19.18	1,677	ω I	14 7	7	3.4	338 372	1,188	72 105	13 2	36.1%
Cumberland	1998	38.85 33.70	9,503 8,243	r 4	72 51	106	273 173	1,936	6,726 6,194	316 242	67	27.5% 28.4%
Franklin	1998	37.02 33.35	1,080	1 c	9 4	1. 2	9	219	807 723	38	21 73	25.1% 24.2%
Hancock	1998	27.49 28.66	1,298		27	2 %	30	276 321	922 930	8 %	æ 7	34.2%
Kennebec	1998	27.8 <del>4</del> 30.38	3,245 3,541	w 1	119	14	89 45	687 748	2,297 2,500	116 146	41	32.3% 33.2%
Knox	1998	21.25 22.26	776 813	2	9	v w	17	95 153	605 587	40 37	2 7	32.2%
Lincoln	1998	16.87	515 571	 	1 7	 	11	92 112	376 404	32 48	Ι ω	54.8% 45.9%
Oxford	1998	28.39 24.16	1,502 1,278	T	4 w	4 v	22 21	499 420	892 768	<b>44</b>	5	21.6% 23.0%
Penobscot	1998	32.85 26.94	4,843 3,972	4	26	3,5	22.22	82 43 53	3,550 2,983	231	28	27.5% 28.9%
Piscataquis	1998	26.18 19.67	491 369		6	 	47	111	291 207	23	4 v	28.7% 32.0%
Sagadahoc	1998	26.30 31.34	887 1,057		5	3	5 15	155 224	671 747	43 59		21.4%
Somerset	1998	34.04 35.64	1,704	1 2	9	2 %	132	427 391	1,050 1,230	100	1 2	29.2% 24.5%
Waldo	1998	14.58 14.82	<b>4</b> 49 264		4	2	11 41	<b>2</b> 8	369 353	16	2 -	47.5% 40.9%
Washington	1998	22.98 24.53	816 871	w 1	3 10	<b>4</b>	9 61	229	501 516	38	4	21.9% 25.8%
York	199 <b>8</b> 1999	31.09	5,146 5,245	2 2	29 47	34 26	142 91	1,146	3,527 3,593	236 236	27	25.7% 24.7%
TOTALS	1998 1999	30.81 29.10	38,053 35,941	26 25	229 273	263 196	1,052 789	8,300 7,622	26,464 25,381	1,517 1,457	202 198	28.1% 29.1%

			Total Index Crimes by County, January–December 1999	dex Crii	nes by C	ounty,	January	-Decen	1991 <i>ber</i>	6			
County	Jan	Feb	Mar	Apr	May	Jun	Jul	Aug	Sept	Oct	Nov	Dec	Total
Androscoggin	344	303	265	777	335	323	314	334	273	339	327	283	3,717
Aroostook	115	126	109	130	148	151	187	150	136	145	137	128	1,662
Cumberland	533	543	635	695	959	708	924	776	674	673	691	735	8,243
Franklin	68	85	82	%	\$	77	06	95	09	71	71	73	973
Hancock	83	89	24	87	121	114	163	145	130	152	115	98	1,353
Kennebec	235	277	236	273	333	345	379	301	323	294	293	253	3,541
Knox	62	75	59	65	<b>%</b>	61	1	88	71	89	\$9	52	813
Lincoln	47	31	26	94	47	09	1	52	28	43	45	47	571
Oxford	98	2/8	22	94	109	91	117	142	101	131	116	129	1,278
Penobscot	247	265	250	372	349	337	371	357	372	414	310	328	3,972
Piscataquis	14	17	31	32	20	23	37	51	29	47	33	35	369
Sagadahoc	57	74	91	74	82	109	101	117	87	88	81	1111	1,057
Somerset	88	8	88	115	185	239	171	170	158	170	159	151	1,784
Waldo	26	32	41	41	31	45	61	**	42	8	41	35	492
Washington	84	4	52	74	100	08	79	73	74	88	9/	101	871
York	346	351	347	379	439	451	584	547	4	41	498	418	5,245
1999 Total	2,420	2,456	2,490	2,844	3,130	3,213	3,732	3,447	3,030	3,162	3,052	2,965	35,941
1998 Total	2,710	2,414	2,806	3,002	3,350	3,340	3,742	3,733	3,232	3,481	3,069	3,174	38,053
% Change	-10.7%	1.7%	-11.3%	-5.3%	<b>%9.9</b> –	-3.8%	-0.3%	-7.7%	-6.3%	-9.2%	<b>%9.0</b> -	<b>%9'9</b> -	-5.6%

Offense	Murder	Forcible Rape	Robbery	Aggravated Assault	l Burglary	Larceny- Theft	Motor Vehicle Theft	Arson	Totals
1998, Maine	26	229	263	1,052	8,300	26,464	1,517	202	38,053
Crime Rate per 1,000 Population	0.02	0.19	0.21	0.85	6.72	21.43	1.23	0.16	30.81
1999, Maine	25	273	196	789	7,622	25,381	1,457	198	35,941
Crime Rate per 1,000 Population	0.02	0.22	0.16	0.64	6.17	20.55	1.18	0.16	29.10
Numerical Change	-1	44	-67	-263	-678	-1,083	-60	-4	-2,112
Percent Change	-3.8%	19.2%	-25.5%	-25.0%	-8.2%	-4.1%	-4.0%	-2.0%	-5.6%
U.S. 1998–1999 Percent Change	-8.5%	-4.3%	-8.4%	-6.2%	-10.0%	-5.7%	-7.7%	-4.0%	-6.8%
New England 1998–1999 Percent Change	-3.8%	-3.5%	-1.8%	-12.0%	-10.2%	-4.1%	-4.0%	N/A	-5.9%

		Forcible		Aggravate	d	Larceny-	Motor Vehicle		
Offense	Murder	Rape	Robbery	Assault	Burglary	Theft	Theft	Arson	Totals
Maine # of Offenses	25	273	196	789	7,622	25,381	1,457	198	35,941
Maine # Cleared	24	126	108	599	1,604	7,316	639	57	10,473
Maine % Cleared	96.0%	46.2%	55.1%	75.9%	21.0%	28.8%	43.9%	28.8%	29.1%
U.S. % Cleared	69.1%	49.5%	28.5%	59.2%	13.7%	19.1%	14.9%	17.2%	21.4%
New England % Cleared	59.0%	45.0%	25.9%	60.2%	13.7%	19.0%	12.3%	14.9%	21.5%



## **INDEX CRIMES**



Rape



Robbery



Aggravated Assault



Burglary



Larceny-Theft



Motor Vehicle Theft



Arson

#### **VIOLENT CRIMES**

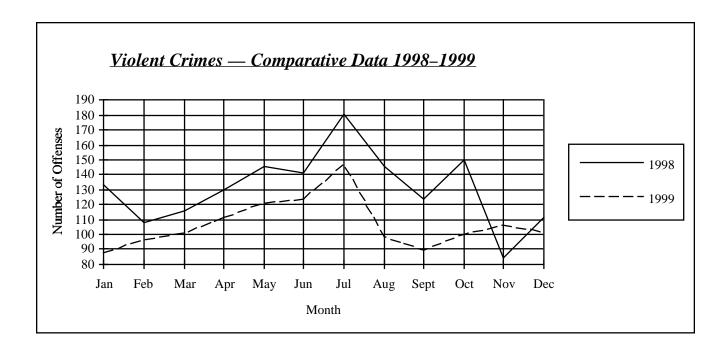
Crimes of violence involve the element of personal confrontation between the perpetrator and victim and entail the use or threat of violence. By their very nature, violent crimes — murder, rape, robbery and aggravated assault — are considered more serious than property crimes. The total number indicates only the number of incidents reported to police and does not reflect the number of criminals who committed them or the number of injuries inflicted.

During the year 1999, violent crimes showed a decrease from the previous year. There were 1,283 reported offenses during 1999 — compared with 1,570 for 1998. This decrease of 287 crimes reported represents a decrease of 18.3%.

The 1999 crime rate for violent crime is 1.04 offenses per 1,000 population. Violent crimes represent 3.6% of all reported index crimes. Police cleared 857 violent crimes for a 60.7 clearance rate.

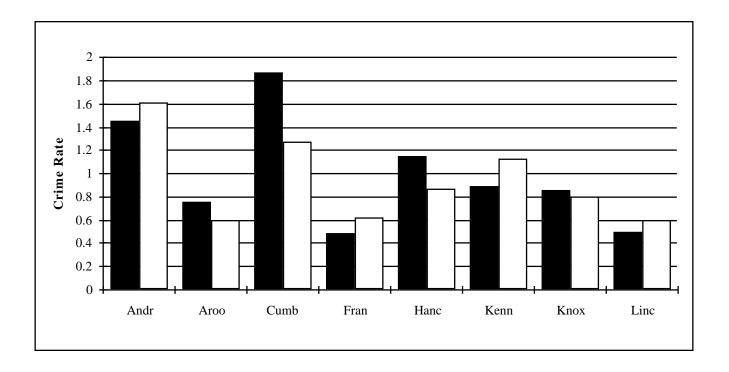


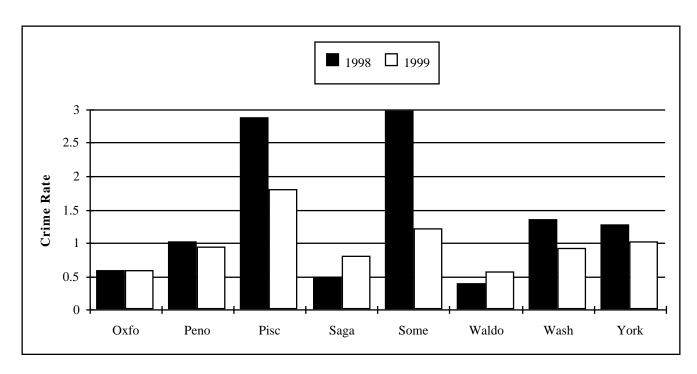
	Number of C	Offenses —	Comparativ	e Data 1998–1999	
	Murder	Rape	Robbery	Aggravated Assault	Totals
1998	26	229	263	1,052	1,570
1999	25	273	196	789	1,283
Number Change	-1	44	-67	-263	-287
Percent Change	-3.8%	19.2%	-25.5%	-25.0%	-18.3%



#### Violent Crime by County

(State Violent Crime Rate: 1.04)





#### **PROPERTY CRIMES**

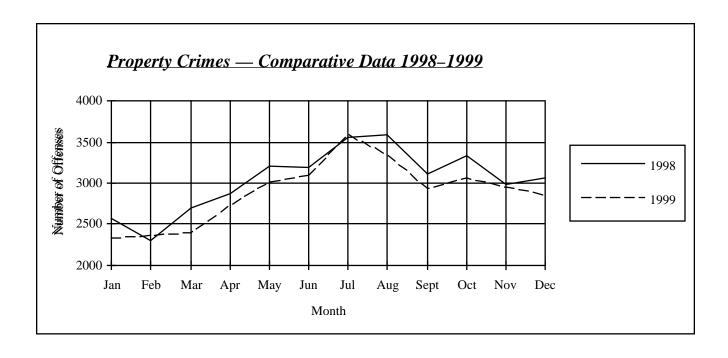
Property crimes include burglary, larceny, motor vehicle theft, and arson. These crimes do not involve the threat of violence, but entail property taken from one by another, or the destruction of property by arson.

Property crimes showed a decrease during 1999, falling by 1,825 reported offenses. The 1999 total of 34,658 represents a 5.0% decrease from the 1998 figure of 36,483.

Law enforcement agencies cleared 9,616 property crimes during 1999 for a 27.7% clearance rate. Property crimes represent 96.4% of all reported index crimes and account for a crime rate of 28.06 offenses per 1,000.

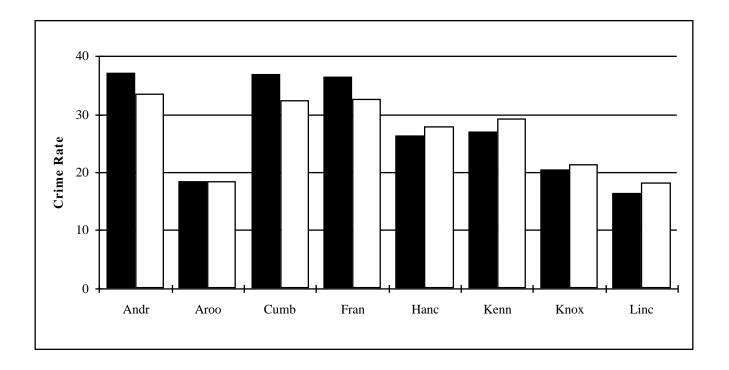
# 1 Property Crime every 15 minutes, 10 seconds

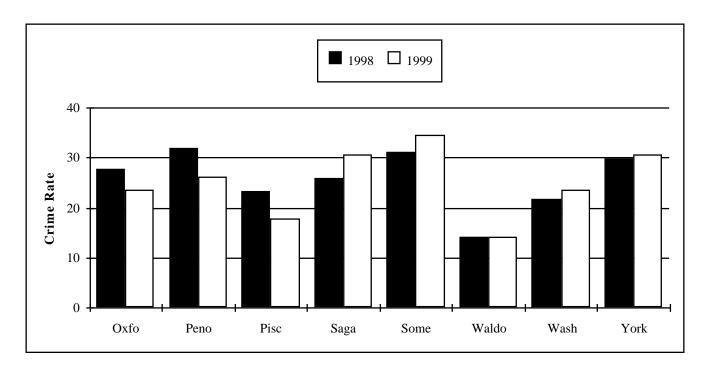
Number of Offenses — Comparative Data 1998–1999						
	Burglary	Larceny	<b>Motor Vehicle Theft</b>	Arson	Totals	
1998	8,300	26,464	1,517	202	36,483	
1999	7,622	25,381	1,457	198	34,658	
Number Change	-678	-1,083	-60	-4	-1,825	
<b>Percent Change</b>	-8.2%	-4.1%	-4.0%	-2.0%	-5.0%	



#### **Property Crime by County**

(State Property Crime Rate: 28.06)





#### MURDER/NON-NEGLIGENT MANSLAUGHTER SUMMARY, 1999

Date and Location	Victi	n	Ass	ailant	Weapon	Relationship of Victim to	Circumstances
of Incident	Age	Sex	Age	Sex	Used	Offender	Circumstances
01/14/99 York	21	М	21	М	Rifle	Friend	Verbal confrontation between friends. Offender shot and killed victim.
01/20/99 Orland	36	F	25	М	Hands/ tire rim	Girlfriend	Victim angered offender. Offender choked/struck victim.
02/07/99 Westbrook	39	F	37	М	Shotgun	Stranger	Victim, a bartender, was shot and killed by customer.
02/10/99 Scarborough	15	F	_	_	Strangled	Unknown	Victim found dead in roadway.
02/27/99 Kenduskeag	40	F	36	М	Knife	Girlfriend	Victim stabbed to death by boyfriend.
03/28/99 Lewiston	18	М	20	М	Handgun	Acquaintance	Victim shot to death over drugs.
03/29/99 Lebanon	43 30	M M	35	М	Hands/knife	Acquaintance Acquaintance	Both victims beaten and stabbed following breakup of a marriage.
04/11/99 Searsport	4 wks.	М	25	F	Hands	Son	Victim suffocated by mother.
04/20/99 Lyman	41	F	_	_	Vehicle	Unknown	Victim was run down by a vehicle.
04/22/99 Farmington	32	М	16	М	Knife	Acquaintance	Victim and offender were fighting. Victim stabbed to death by offender.
06/30/99 Farmington	11	F	36	М	Hands	Stepdaughter	Victim strangled by stepfather.
07/09/99 York	22	М	28	М	Firearm	Friend	Victim shot by offender.
07/13/99 Mercer	51	F	59	M	Shotgun	Wife	Husband shot wife at town hall. Offender returned home, set home on fire and shot himself and died (murder/suicide).
07/22/99 Wilton	74	F	81	М	Revolver	Wife	Husband shot and killed wife, then shot himself (murder/suicide).
08/10/99 Lewiston	38	F	38	М	Rifle	Girlfriend	Victim shot by boyfriend. Offender then shot himself (murder/suicide).
08/28/99 Rockland	22	F	30	М	Handgun	Friend	Victim and offender argued. Offender shot and killed victim.
09/16/99 Brownville	37	М	29	М	Handgun	Acquaintance	Offender shot and killed victim. Offender later shot by police.
10/01/99 Hartland	62	М	55	F	Handgun	Husband	Victim shot and killed by wife.
11/10/99 Portland	20	F	22	М	Handgun	Friend	Victim shot and killed by her roommate, who later killed himself (murder/suicide).
12/03/99 Dexter	20 2½ mos.	F M	36	М	Handgun	Girlfriend Acquaintance	Victim babysitting. Former boyfriend charged with killing victim and child.
12/04/99 Portland	45	М	40	М	Handgun	Acquaintance	Victim shot and killed by offender.
12/21/99 Orono	59	F	28	М	Knife	Mother	Victim stabbed to death inside her apartment by offender.
12/27/99 Thomaston	36	M	48	М	Handgun	Acquaintance	Offender shot and killed victim. Victim was the boyfriend of offender's estranged wife.



#### MURDER AND NON-NEGLIGENT MANSLAUGHTER

Murder and non-negligent manslaughter are described by UCR as the willful (non-negligent) killing of one human being by another — or a death that results from the commission of another criminal act.

Murder — "1. A person is guilty of murder if: A. He intentionally or knowingly causes the death of another human being; B. He engages in conduct which manifests a depraved indifference to the value of human life …; or C. … causes another human being to commit suicide by the use of force, duress or deception." M.R.S.A. Title 17-A, § 201

1 Murder
every
14 days,
14 hours,
24 minutes

Felony Murder — "1. A person is guilty of felony murder if

acting alone or with one or more other persons in the commission or attempt to commit im - mediate flight after committing or attempting to commit ... [another felony offense], he or an -

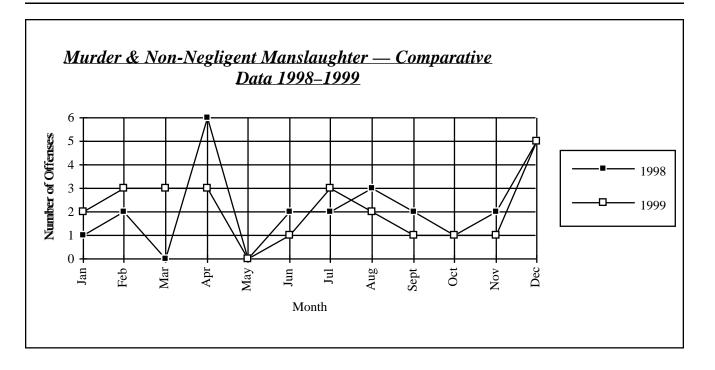
other participant in fact causes the death of another human being ..." M.R.S.A. Title 17-A, § 202

Manslaughter — "1. A person is guilty of manslaughter if he: B. ... causes the death of another human being ... while under the influence of extreme anger or extreme fear ..." M.R.S.A. Title 17-A, § 203

Not included in the count for this offense classification are deaths caused by negligence, suicide, or accident. Although manslaughter by negligence is recorded on the "offenses known to police" form along with murder, it is not considered an index offense and is not discussed in this report. Attempts to murder or assaults to murder are scored as aggravated assaults and not murder.

Trend							
Year	1995	1996	1997	1998	1999		1995–1999
Number reported	20	25	19	26	25		
% change from previous year	-28.6%	25.0%	-24.0%	36.8%	-3.8%		
						% change	25.0%
Rate per 1,000	0.02	0.02	0.02	0.02	0.02		
% change from previous year	_			_	_		
						% change	_

Characteristics — 1999				
Victim-Offender Relationship	<b>Months of Highest Occurrence</b>			
Non-Stranger to Non-Stranger88.0%	December			
Stranger to Stranger4.0%	Feb., Mar., Apr., July12.0%			
Unknown8.0%	January, August8.0%			
Type of Weapon Used	Value of Property Stolen during Offense			
Firearm60.0%	Total\$0.00			
Knife/Cutting Instrument20.0%	Per Incident Average\$0.00			
Other Dangerous Weapon8.0%	Clearance Rate			
Hands, Fists, Feet24.0%	24 Offenses Cleared96.0%			
Other/Undetermined	Arrests/Crime Ratio0.72			



Profile of Persons Arrested — 18 Arrests					
Age			Sex		
17 and under	5.6%	Male	94.4%		
18–24	11.1%	Female	5.6%		
25–29	22.2%				
30–34	5.6%				
35–39	38.9%				
40 and over	16.7%				
4 offenders comm	itted suicide				

Relationship*	Number	% of Total
Husband	1	4.0%
Wife	2	8.0%
Mother	1	4.0%
Son	1	4.0%
Stepdaughter	1	4.0%
Total Family	6	24.0%
Girlfriend/Boyfriend	4	16.0%
Acquaintance	12	48.0%
Stranger	1	4.0%
Unknown	2	8.0%
Total Other	19	76.0%
TOTAL	25	100.0%

Age of Victims	Male	Female	Total	Age of Offenders	Male	Female	Tota
0–14 years	2	1	3	0–14 years	_	_	_
15–24 years	3	4	7	15–24 years	4	_	4
25–34 years	2	_	2	25–34 years	5	1	
35–44 years	3	5	8	35–44 years	7	_	
15–54 years	1	1	2	45–54 years	1	_	
55–64 years	1	1	2	55–64 years	1	1	
65+ years	_	1	1	65+ years	1	—	
Total	12	13	25	Total	19	2	2
\	64	40.0% 0-24 years		45		19.0% 24 years	

\*Due to the unlimited set of possible circumstances surrounding homicides, it is difficult to provide a clear-cut or precise statistical category. In the intent of uniformity, the number of circumstance categories has been kept to a minimum. Caution is suggested in drawing generalizations from the data without more deliberate analysis. This table makes no attempt to analyze the motives of offenders, but rather to display general circumstances surrounding the events.

Murder Distribution by Weapon					
Weapon	Number	% of Total	7.1% Other Weapons or Means		
Firearm	4	14.3%	3.6% Blunt Instrument		
Shotgun	2	7.1%			
Handgun	9	32.1%			
Knife, Cutting Instrument	5	17.9%			
Hands, Fists, Feet	5	17.9%	17.9%		
Blunt Instrument	1	3.6%	Hands, etc. 53.6%		
Strangled	1	3.6%	Firearms		
Other/Unknown	1	3.6%	17.9% Knife		
Total	28	100.0%	17.5 % Kinic		



#### FORCIBLE RAPE

Forcible rape is the carnal knowledge of a female forcibly and against her will.

"A person is guilty of gross sexual assault if that person engages in a sexual act (direct genital contact) with another person and the person submits as a result of compulsion." M.R.S.A. Title 17-A, § 253

This category is broken down into two categories: Rape by Force, and Attempted Forcible Rape. Carnal abuse without force (statutory rape) and other sex offenses are not included.

Forcible rape differs from other violent crimes in that the victim, in many cases, is reluctant to report the offense to police. The

investigation by police, medical examination, court procedure, embarrassment and fear of any accompanying stigma have a deterrent effect on the victim's willingness to make the offense known to police.

**Crime Clock** 

1 Rape

every

32 hours,

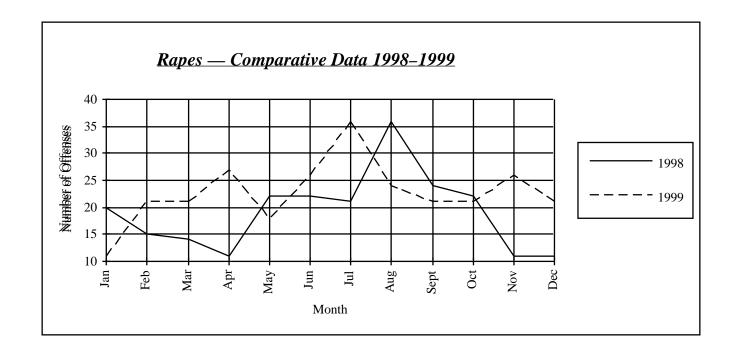
5 minutes

Maine has experienced increased availability in services such as rape crisis centers providing 24-hour hot lines and counselors, witness/victim assistants in district attorneys' offices, improved medical practices and increased sensitivity by law enforcement personnel. The increased number of offenses identified in this report may be, in part, influenced by the increasing confidence of victims in the criminal justice system.

Trend							
Year	1995	1996	1997	1998	1999		1995–1999
Number reported	268	266	254	229	273		
% change from previous year	-14.9	-0.7%	-4.5%	-9.8%	19.2%		
						% change	1.9%
Rate per 1,000	0.22	0.22	0.21	0.19	0.22		
% change from previous year	-15.4%	—	-4.5%	-9.5%	15.8%		
						% change	_

Characteristics — 1999					
Type of Offense					
Rape by Force	89.7%				
Attempts to Rape	10.3%				
<b>Months of Highest Occurrence</b>					
July	13.2%				
June, November	9.5%				
August	8.8%				
Value of Property Stolen during Offense					
Total	\$2,200.00				
Per Incident Average	\$8.06				
Clearance Rate					
126 Offenses Cleared	46.2%				
Arrests/Crime Ratio	0.38				

Profile of Person 105 Arro	
Age	
17 and under	12.4%
18–24	36.2%
25–29	9.5%
30–34	9.5%
35–39	15.2%
40 and over	17.1%
Sex	
Male	100.0%
Female	0.0%



Rape by Type of Offense, 1998–1999					
	1998	1999	% change		
Forcible Rape	208	245	17.8%		
Attempted Rape	21	28	33.3%		
Totals	229	273	19.2%		



#### **ROBBERY**

Robbery is defined by UCR as "the felonious and forcible taking of the property of another against his will by violence or by putting him in fear." All attempts to rob are included in the UCR report.

"1. A person is guilty of robbery if he commits or attempts to commit theft and at the time of his actions: A. He recklessly inflicts bodily injury on another; B. He threatens to use force against any person present with the intent (1) to prevent or overcome resistance to the taking of the property, ...; or (2) to compel the person in control of the property to give it up ...; C. He uses physical force on another

1 Robbery
every
44 hours,
42 minutes

with the intent enumerated in paragraph B, subparagraphs (1) and (2); D. He intentional -

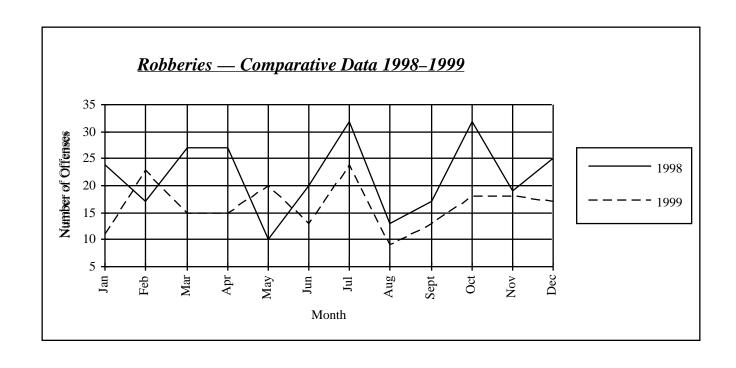
ly inflicts or attempts to inflict bodily injury on another; or E. He or an accomplice to his knowledge is armed with a dangerous weapon ... "M.R.S.A. Title 17-A,  $\S$  65, I

		Tre	nd				
Year	1995	1996	1997	1998	1999		1995–1999
Number reported	331	288	258	263	196		
% change from previous year	19.5%	-13.0%	-10.4%	1.9%	-25.5%		
						% change	-40.8%
Rate per 1,000	0.27	0.23	0.21	0.21	0.16		
% change from previous year	22.7%	-14.8%	-8.7%		-23.8%		
						% change	-40.7%

	Characteris	tics — 1999			
Type of Weapon Use	ed	Months of Highest (	Occurrence		
Hands, Fists, Feet	62.2%	July	12.2%		
Firearm	16.3%	February			
Knife/Cutting Instrument	10.2%	May	10.2%		
Other Dangerous Weapon	11.2%	Value of Property Stolen during Offense			
Place of Occurrenc		Total	\$104,633.00		
Street, Alley	32.1%	Per Incident Average	\$533.84		
Business Establishment	27.6%	Clearance F	Rate		
Miscellaneous	25.0%	108 Offenses Cleared	55.1%		
Residence	13.3%	Arrests/Crime Ratio	0.65		
Banks	2.0%				

Profile of Persons A 127 Arrests	rrested
Age	
17 and under	32.3%
18–24	40.9%
25–29	10.2%
30–34	4.7%
35–39	5.5%
40 and over	6.3%
Sex	
Male	91.3%
Female	8.7%

Robbery by Weapon Type, 1998–1999						
	1998	1999	% change			
Firearm	37	32	-13.5%			
Knife	36	20	-44.4%			
Other Weapon	26	22	-15.4%			
Strong Arm	164	122	-25.6%			
Totals	263	196	-25.5%			



Robbery by Classification, 1998–1999										
Number of Offenses Value Stolen										
Classification	1998	1999	% change	1998	1999	% change				
Highway	85	63	-25.9%	\$12,638.00	\$23,307.00	84.4%				
Commercial House	26	33	26.9%	\$12,424.00	\$5,928.00	-52.3%				
Gas/Service Station	4	3	-25.0%	\$3,977.00	\$1,457.00	-63.4%				
Convenience Store	41	18	-56.1%	\$9,743.00	\$7,662.00	-21.4%				
Residence	55	26	-52.7%	\$36,457.00	\$40,297.00	10.5%				
Bank/Lending Inst.	5	4	-20.0%	\$20,634.00	\$7,619.00	-63.1%				
Miscellaneous	47	49	4.3%	\$8,030.00	\$18,363.00	128.7%				
Totals	263	196	-25.5%	\$103,903.00	\$104,633.0	0.7%				

			Robber	ry Type	by County				
County		Highway	Commercial House	Gas Station	Convenience Store	Residence	Bank	Misc.	Total
Androscoggin									
	1999	12	3	_	3	4	_	5	27
	1998	15	1	1	4	10	1	9	41
Aroostook									
	1999	_		_	_	1	_	_	1
	1998	1			3	2		1	7
Cumberland									
	1999	26	17	1	6	9	2	22	83
	1998	30	11	3	17	22	3	20	106
Franklin									
	1999			_	1	_	_	1	2
	1998			_		_	_	1	1
Hancock									
	1999	1	1	_	_	_	_	1	3
	1998	_	1	_	1	_		_	2
Kennebec									
remener	1999	2	2	_	_	_		2	6
	1998	4	$\overset{2}{2}$		3	1	_	4	14
Knox	1,,,0							•	
Kilox	1999		1					2	3
	1998	1	4		_		_		5
	1990	1	<del></del>		<del></del>				
Lincoln	1000								0
	1999			_		_			0
	1998	1							1
Oxford		_			_				_
	1999	2	_	_	2	_		1	5
	1998	2			1	1			4
Penobscot									
	1999	8	4	1	4	8		5	30
	1998	14	3		7	6	1	3	34
Piscataquis									
	1999					_			0
	1998	_	_	_	1	_	_	_	1
Sagadahoc									
-	1999	_	1	_	_	1	1	_	3
	1998	1	1	_		2	_	3	7
Somerset									
<del>.</del>	1999	_	_	1	_	_	_	2	3
	1998	_		_	1	_	_	1	2
Waldo									
	1999	_	_	_	_		_	_	0
	1998		_	_	1	1			2
Washington									<u>-</u>
, asmington	1999		1			_		3	4
	1998	_			1	1	_	_	2
Vonle	-//0				*				
York	1999	12	2		2	3	1	5	26
	1999	12 16	3 3	_	2 1	3 9	1	5 5	26 34
	1770	10	3		1	9		J	34



#### AGGRAVATED ASSAULT

An aggravated assault is an attempt or offer, with unlawful force or violence, to do physical injury to another. This type of assault is usually accompanied by the use of a weapon or other means likely to produce death or serious bodily injury. Attempts are included since it is not necessary that an injury result when a gun, knife, or other weapon is used which could and probably would result in serious personal injury if the crime is successfully completed. Assaults with personal weapons (hands, fists, feet) are scored as aggravated if there is personal injury requiring more than simple first aid to treat.

1 Aggravated
Assault every
11 hours,
6 minutes

Aggravated Assault: "1. A person is guilty of aggravated assault if he ... causes: A. Serious bodily injury to another; or, B. Bodily injury to another with use of a dangerous weapon; or, C. Bodily injury to another under circumstances manifesting extreme indifference to the value of human life." M.R.S.A. Title 17-A, § 208

Assault while Hunting: "1. A person is guilty of assault while hunting if ... he, with crimi -

nal negligence, causes bodily injury to another with the use of a dangerous weapon." M.R.S.A. Title 17-A, § 208-A

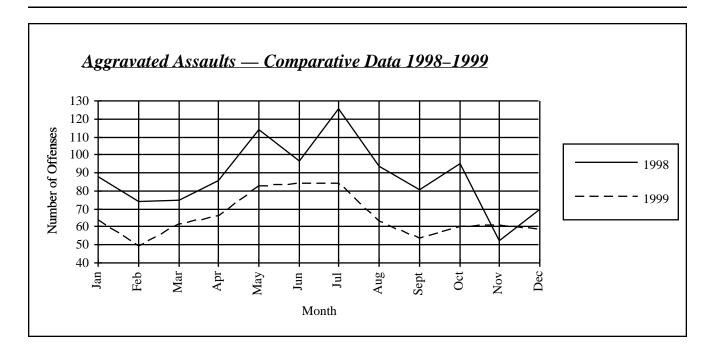
Assault on an Officer: "1. A person is guilty of assault on an officer if: A. ... causes bodily injury to a law enforcement officer while the officer is in the performance of his official duties; or, B. While in custody in a penal institution or other facility pursuant to an arrest or ... court order, he commits an assault on a member of the staff of the institution ..." M.R.S.A. Title 17-A, § 752-A

Not included in this class are simple (non-aggravated) assaults. Simple assaults are non-index offenses, although a record is kept of these assaults on an "offenses known to police" form. During 1999 there were 10,539 simple assaults reported (+2.3% from 1998), with a clearance rate of 78.4%. These simple assaults are included in the report of domestic assaults, and assaults on law enforcement officers.

		Trei	nd				
Year	1995	1996	1997	1998	1999		1995–1999
Number reported	1,021	970	961	1,052	789		
% change from previous year	4.4%	-5.0%	-0.9%	9.5%	-25.0%		
						% change	-22.7%
Rate per 1,000	0.83	0.79	0.78	0.85	0.64		
% change from previous year	5.1%	-4.8%	-1.3%	9.0%	-24.7%		
						% change	-22.9%

Characteristics — 1999				
Type of Weapon Used				
Hands, Fists, Feet	53.9%			
Other Dangerous Weapons	25.7%			
Knife/Cutting Instrument	16.3%			
Firearms				
Months of Highest Occurrence				
June, July	10.6%			
May	10.5%			
April				
Clearance Rate				
599 Offenses Cleared	75.9%			
Arrests/Crime Ratio	0.66			

Profile of Persons A 523 Arrests	rrested
Age	
17 and under	19.7%
18–24	30.6%
25–29	12.4%
30–34	10.3%
35–39	
40 and over	
Sex	
Male	80.9%
Female	19.1%



Aggravated Assault by Weapon Type, 1998–1999							
	Firearm	Knife	Other Weapon	Strong Arm	Totals		
1998	35	122	274	621	1,052		
1999	32	129	203	425	789		
% change	-8.6%	5.7%	-25.9%	-31.6%	<b>-25.0%</b>		

#### DOMESTIC VIOLENCE

Due to problems of abuse and domestic violence between family or household members, the 109th Maine Legislature enacted a law entitled "An Act Concerning Abuse between Household and Family Members." The law, Chapter 578 of the Public Laws of 1979, mandates the reporting of domestic violence data by law enforcement agencies and the collection of such data (Title 19, § 770 [1]) by the Uniform Crime Reporting Unit, State Bureau of Identification, Department of Public Safety.

**During 1999:** 

 Of a grand total of 11,328 reported assaults, 3,986 or 35.2% were identified as occurring between household

- or family members.
- Domestic assaults increased 3.4% (131 offenses) from the 1998 figure of 3,855.
- Law enforcement agencies cleared 3,714 domestic assaults for a clearance rate of 93.2%.
- Of the 3,986 domestic assaults, 98.0% involved personal weapons (hands, fists, feet).



Domestic Violence Assaults Comparison Data 1998–1999									
1998 19 Number of %	of Number of	1999 % of Fotal							
Male Assault on Female									
Firearm 10	.3 4	.1							
Knife, Cutting Instrument 14	.4 11	.3							
Other Dangerous Weapon 33	.9 16	.4							
	1.3 48	1.2							
, 20 3 3		56.6							
, 66		58.6							
Female Assault on Male									
Firearm 1 <	<b>-</b>	_							
Knife, Cutting Instrument 8	.2 9	.2							
Other Dangerous Weapon 15	.4 6	.2							
Hands, Aggravated Injury 11	.3 7	.2							
, 26 3 3		12.1							
		12.7							
Parent Assault on Child									
Firearm 2	<b>-</b>								
Knife, Cutting Instrument 1	c.1 1	<.1							
Other Dangerous Weapon 1	<.1 2	<.1							
Hands, Aggravated Injury 9	.2	.2							
Hands, Not Aggravated 217 5	5.6 252	6.3							
	5.0 261	6.5							
Child Assault on Parent									
Firearm —	<u> </u>	<.1							
Knife, Cutting Instrument 1	<.1 2	<.1							
Other Dangerous Weapon 4	.1 4	.1							
Hands, Aggravated Injury 5	.1 6	.2							
	5.3 211	5.3							
Total Child Assault on Parent 213	5.5 224	5.6							
All Other Domestic Assaults									
	<.1 3	<.1							
Knife, Cutting Instrument 4	.1 3	<.1							
Other Dangerous Weapon 16	.4 10	.3							
, ee 3 3	2.4 29	.7							
, 66		15.4							
	5.4 660	16.6							
Grand Total All Domestic Assaults 3,855 100	0.0 3,986 1	100.0							
Domestic Assaults/Type of Weapon									
Firearm 14	.4 8	.2							
Knife, Cutting Instrument 28	.7 26	.7							
	1.8 38	1.0							
	1.4 96	2.4							
		95.8							
Total Domestic Assaults 3,855 100	, , , , , , , , , , , , , , , , , , ,	100.0							
Total All Domestic Assaults 3,855 34	1.0 3,986	35.2							
<u> </u>									
Total All Reported Assaults 11,351 100	0.0 11,328 1	100.0							

Break	Breakdown of Reported Domestic Assaults by County, 1998–1999								
County	1998 Number of Offenses	1998 Percent of Total	1999 Number of Offenses	1999 Percent of Total	Percent Change Offenses				
Androscoggin	340	8.8%	424	10.6%	24.7%				
Aroostook	225	5.8%	246	6.2%	9.3%				
Cumberland	895	23.2%	899	22.6%	0.4%				
Franklin	92	2.4%	108	2.7%	17.4%				
Hancock	119	3.1%	105	2.6%	-11.8%				
Kennebec	181	4.7%	289	7.3%	59.7%				
Knox	116	3.0%	122	3.1%	5.2%				
Lincoln	48	1.2%	48	1.2%	_				
Oxford	132	3.4%	115	2.9%	-12.9%				
Penobscot	443	11.5%	436	10.9%	-1.6%				
Piscataquis	41	1.1%	36	0.9%	-12.2%				
Sagadahoc	129	3.3%	166	4.2%	28.7%				
Somerset	207	5.4%	233	5.8%	12.6%				
Waldo	80	2.1%	73	1.8%	-8.8%				
Washington	81	2.1%	110	2.8%	35.8%				
York	726	18.8%	576	14.5%	-20.7%				
Totals	3,855	100.0%	3,986	100.0%	3.4%				



# **BURGLARY**

Burglary, also known as breaking and entering, is "the unlawful entry or attempted forcible entry of any structure to commit a felony or larceny."

"A person is guilty of burglary if he enters or surreptitiously remains in a structure, knowing that he is not licensed or privileged to do so, with the intent to commit a crime therein." M.R.S.A. Title 17-A, § 401

## **Crime Clock**

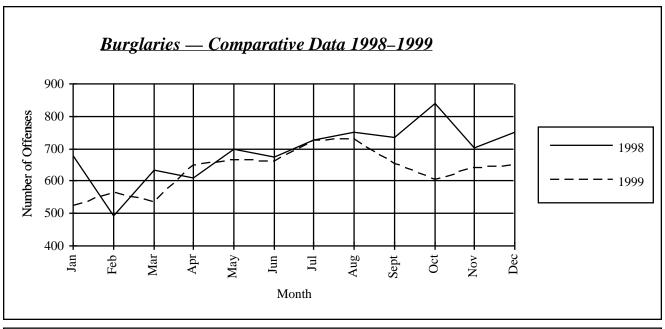
1 Burglary every 68 minutes, 57 seconds

Trend						
Year	1995	1996 1997	1998	1999		1995–1999
Number reported	9,218	9,230 8,218	8,300	7,622		
% change from previous year	3.4%	0.1% -11.0%	1.0%	-8.2%		
					% change	-17.3%
Rate per 1,000	7.46	7.47 6.65	6.72	6.17		
% change from previous year	3.3%	0.1% -11.0%	1.1%	-8.2%		
2 2					% change	-17.3%

Characteristics — 1999					
Place of Occurrence		<b>Months of Highest Occurrence</b>			
Residence	65.5%	August	9.6%		
Non-Residence	34.5%	July	9.6%		
Type of Entry		May	8.8%		
Forcible Entry	54.8%	Value of Property Stolen during (			
Unlawful Entry — No Force		Total	\$5,894,134.00		
Attempted Forcible Entry	7.0%	Per Incident Average	\$773.31		
Time of Day		Clearance 1	Rate		
Unknown	34.3%	1,604 Offenses Cleared	21.0%		
Night — 6 p.m.–6 a.m	33.5%	Arrests/Crime Ratio	0.20		
Day — 6 a.m.–6 p.m					

Profile of Persons Arrested 1,562 Arrests				
Age				
17 and under	48.2%			
18–24	32.5%			
25–29	5.6%			
30–34	3.5%			
35–39	3.3%			
40 and over	6.9%			
Sex				
Male	89.3%			
Female	10.7%			

Type of Entry, 1998–1999						
	1998	1999	% change			
Forcible Entry Unlawful Entry,	4,501	4,176	-7.2%			
no force Attempted	3,129	2,909	-7.0%			
Forcible Entry	670	537	-19.9%			
Totals	8,300	7,622	-8.2%			



Burglary by Time of Day, 1998–1999								
	Nı	ımber of Of	ffenses	Estimate	ed Value of Prop	erty Loss		
	1998	1999	% change	1998	1999	% change		
Residence								
6 p.m.–6 a.m.	1,391	1,235	-11.2%	\$803,168	\$626,837	-22.0%		
6 a.m.–6 p.m.	1,934	1,903	-1.6%	\$1,669,164	\$1,702,839	2.0%		
Unknown	2,013	1,853	-7.9%	\$1,725,099	\$1,520,105	-11.9%		
Subtotals	5,338	4,991	<b>-6.5%</b>	\$4,197,431	\$3,849,781	-8.3%		
Non-Residence								
6 p.m.–6 a.m.	1,387	1,320	-4.8%	\$1,171,712	\$1,007,984	-14.0%		
6 a.m.–6 p.m.	508	546	7.5%	\$287,549	\$341,274	18.7%		
Unknown	1,067	765	-28.3%	\$668,668	\$695,095	4.0%		
Subtotal	2,962	2,631	-11.2%	\$2,127,929	\$2,044,353	-3.9%		
Grand Totals	8,300	7,622	-8.2%	\$6,325,360	\$5,894,134	-6.8%		



## LARCENY-THEFT

Larceny is the unlawful taking of the property of another with the intent to deprive him of ownership.

Maine has consolidated conduct denoted as Theft under Title 17-A, Chapter 15, § 351, Consolidation, embracing numerous separate crimes previously known as larceny, embezzlement, false pretenses, extortion, blackmail, shoplifting, and receiving stolen property. In properly classifying/scoring these offenses under UCR guidelines, certain offenses fall under Larceny-Theft, while others more appropriately fit under Part II offense definitions such as Fraud, Embezzlement, Stolen Property or All Other Offenses.

1 Larceny every 20 minutes, 43 seconds

Theft by unauthorized taking or transfer — "1. A person is guilty of theft if he obtains or exercises unauthorized control over the property of another with intent to deprive him thereof." M.R.S.A. Title 17-A, § 353

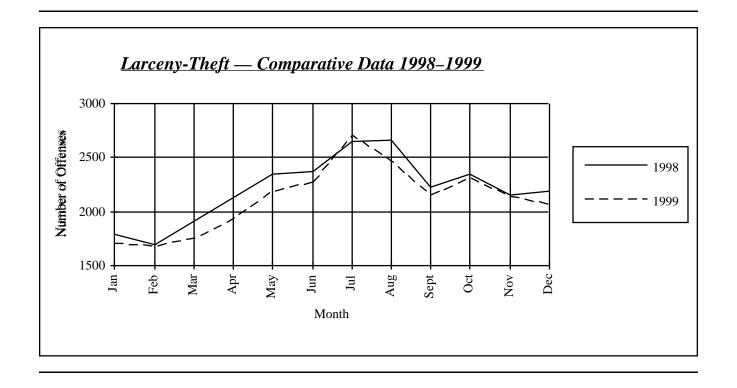
Burglary of a motor vehicle — "A person is guilty of theft if the actor enters a motor vehicle knowing the actor is not licensed or privileged to do so, with the intent to commit a crime therein (and that crime is theft)." M.R.S.A. Title 17-A, § 405

Trend							
Year	1995	1996	1997	1998	1999		1995–1999
Number reported	28,504	29,193	27,449	26,464	25,381		
% change from previous year	1.3%	2.4%	-6.0%	-3.6%	-4.1%		
						% change	-11.0%
Rate per 1,000	23.08	23.64	22.23	21.43	20.55		
% change from previous year	1.3%	2.4%	-6.0%	-3.6%	-4.1%		
						% change	-11.0%

Characteristics — 1999					
Type of Criminal Activit	y	Over \$200	32.4%		
All Other36.4%		\$50 to \$200	26.0%		
From Motor Vehicles20.9%		Months of Highest	Occurrence		
Shoplifting	16.3%	July	10.7%		
From Buildings		August			
Bicycles	6.4%	October	9.1%		
Motor Vehicles Parts & Accessories	2.5%	Value of Property Stolen during Offense			
Purse-Snatching	0.6%	Total	\$9,778,284.00		
From Coin-Op Machines	0.5%	Per Incident Average	\$385.26		
Pocket-Picking		Clearance 1			
Value per Incident		7,316 Offenses Cleared	28.8%		
Under \$50	41.6%	Arrests/Crime Ratio	0.24		

Profile of Persons Arrested 6,174 Arrests				
Age				
17 and under	40.8%			
18–24	29.3%			
25–29	7.1%			
30–34	5.9%			
35–39	6.0%			
40 and over	10.9%			
Sex				
Male	67.6%			
Female	32.4%			

Larceny by Classification, 1998–1999									
	N	umber of O	ffenses		Value Stolen				
	1998	1999	% change	1998	1999	% change			
Pocket-Picking	43	47	9.3%	\$24,503	\$6,212	-74.6%			
Purse-Snatching	149	153	2.7%	\$27,313	\$27,913	2.2%			
Shoplifting	4,380	4,144	-5.4%	\$467,322	\$517,748	10.8%			
From Motor Vehicles	5,537	5,299	-4.3%	\$1,739,777	\$1,782,749	2.5%			
M/V Parts & Accessories	968	637	-34.2%	\$331,465	\$218,929	-34.0%			
Bicycles	1,759	1,618	-8.0%	\$427,781	\$415,989	-2.8%			
From Buildings	4,510	4,114	-8.8%	\$2,422,794	\$2,771,134	14.4%			
From Coin-Op Machines	147	137	-6.8%	\$46,738	\$117,180	150.7%			
All Other	8,971	9,232	2.9%	\$3,735,064	\$3,920,430	5.0%			
Totals	26,464	25,381	-4.1%	\$9,222,757	\$9,778,284	6.0%			





## **MOTOR VEHICLE THEFT**

Uniform Crime Reporting defines Motor Vehicle Theft as the larceny or attempted larceny of a motor vehicle, including "joy riding." Excluded from this class is a reported offense where there is lawful access to the vehicle, such as a family situation, or unauthorized use by others with lawful access, such as with employees.

Motor vehicles are defined by UCR as self-propelled vehicles that run on the surface of the land and not on rails, such as automobiles, trucks, buses, motorcycles, motor scooters, snow-mobiles, ATVs, etc. Not included are farm equipment, construction equipment, airplanes, motorboats.

1 Motor
Vehicle Theft
every 6 hours,
1 minute

Unauthorized use of property — "1. A person is guilty of theft if: A. Knowing that he does not have the consent of the owner, he takes, operates or exercises control over a vehicle,

or knowing that the vehicle has been wrongfully obtained, he rides in such vehicle." M.R.S.A. Title 17-A § 360

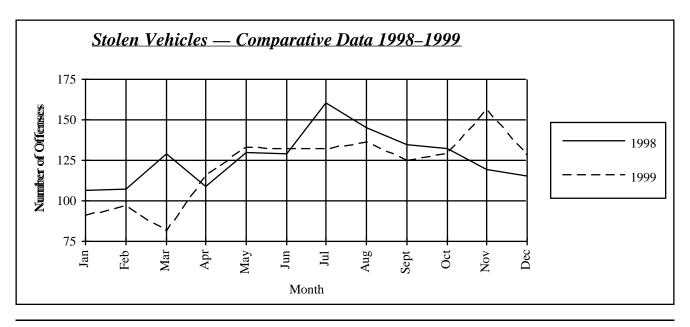
Trend							
Year	1995	1996	1997	1998	1999		1995–1999
Number reported	1,720	1,766	1,642	1,517	1,457		
% change from previous year	-2.1%	2.7%	-7.0%	-7.6%	-4.0%		
						% change	-15.3%
Rate per 1,000	1.39	1.43	1.33	1.23	1.18		
% change from previous year	-2.1%	2.9%	-7.0%	-7.6%	-4.1%		
						% change	-15.1%

<i>Type of Vehicle 1998–1999</i>						
	Auto- mobiles	Trucks/ Buses	Other Vehicles	Totals		
1998	1,011	199	301	1,517		
1999	978	171	308	1,457		
% change	-3.3%	-14.1%	0.3%	<b>-4.0%</b>		

Locally Stolen M/Vs Recovered 1999							
No. Recovered % Recovered							
Recovered Locally	718	49.3%					
Recovered — Other	Jurisdictions						
269 18.5%							
Total Recovered 987 67.7%							
Not Recovered	470	32.3%					

Characteristics — 1999						
Type of Vehicle Value of Property Stolen during Offense						
Automobiles	67.1%	Total	\$8,856,611.00			
Other Vehicles	21.1%	Per Incident Average	\$6,078.66			
Trucks/Buses	11.7%	Number of Locally Stolen M/V	s Recovered987			
Months of Highest	Occurrence	Value of Property Recovered				
November	10.8%	Total	\$6,366,357.00			
August	9.3%	Clearance I	Rate			
May	9.1%	639 Offenses Cleared	43.9%			
Arrests/Crime Ratio0.33						

Profile of Persons Arrested 477 Arrests					
Age					
17 and under	49.5%				
18–24	31.2%				
25–29	5.2%				
30–34	4.8%				
35–39	2.7%				
40 and over					
Sex					
Male	79.9%				
Female	20.1%				





# **ARSON**

Arson is defined by the Uniform Crime Reporting program as any willful or malicious burning or attempt to burn, with or without intent to defraud, a dwelling house, public building, motor vehicle or aircraft, personal property of another, etc. Only fires determined through investigation to have been willfully or maliciously set are classified as arson. Fires of suspicious or unknown origins are excluded.

are excluded.

"1. A person is guilty of arson if he starts, causes, or maintains a fire or explosion; A. On the property of an other with the intent to damage or destroy property

1 Arson every 44 hours, 15 minutes

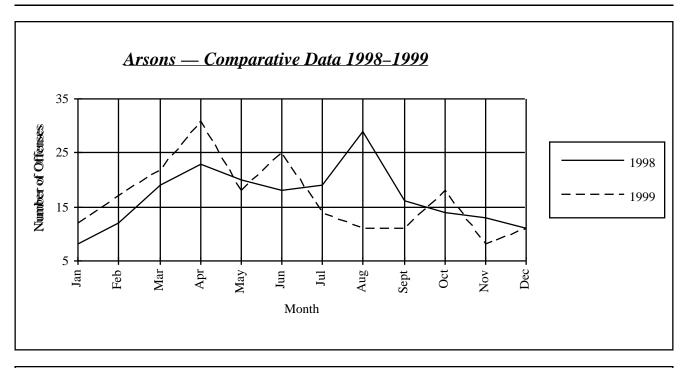
thereon; or B. On his own property or the property of another (1) with the intent to enable any person to collect insurance proceeds for the loss caused by the fire or explosion; or (2) which recklessly endangers any person or the property of another." M.R.S.A. Title 17-A, § 802.

		Tre	nd				
Year	1995	1996	1997	1998	1999		1995–1999
Number reported	251	288	253	202	198		
% change from previous year	-10.7%	14.7%	-12.2%	-20.2%	-2.0%		
						% change	-21.1%
Rate per 1,000 population	0.20	0.23	0.20	0.16	0.16		
% change from previous year	-13.0%	15.0%	-13.0%	-20.0%	_		
						% change	-20.0%

Characteristics — 1999						
Type of Pro	perty					
Structural	51.0%					
Mobile	18.7%					
Other	30.3%					
Months of Highest	Occurrence					
April	15.7%					
June	12.6%					
March	11.1%					
Value of Property	<b>Damaged</b>					
Total	\$1,197,275.00					
Per Incident Average	\$6,046.84					
Clearance Rate						
57 Offenses Cleared	28.8%					
Arrests/Crime Ratio	0.44					

Profile of Persons Arrested 87 Arrests					
Age					
17 and under	40.2%				
18–24	10.3%				
25–29	5.7%				
30–34	8.0%				
35–39	3.4%				
40 and over	8.0%				
Sex					
Male	83.9%				
Female	16.1%				

Arson by Property Type, 1998–1999							
	Number of Offenses Estimated Value of Property Loss						
Classification 1998 1999 % change 1998 1999 %					% change		
Structural — Residential	68	55	-19.1%	\$636,180	\$466,382	-26.7%	
Structural — Non-residential	51	46	-9.8%	\$1,532,805	\$431,425	-71.9%	
Mobile (cars, trailers, boats, etc.)	32	37	15.6%	\$91,600	\$259,493	183.3%	
All other (crops, fields, signs, etc.)	51	60	17.6%	\$8,501	\$39,975	370.2%	
Totals	Totals 202 198 -2.0% \$2,269,086 \$1,197,275 -47.2%						



Arson Breakdown by County						
	1	Number of (	Estimated Value of Property Loss			
County	1998	1999	% change	1998	1999	% change
Androscoggin	4	11	175.0%	\$4,000	\$213,705	5,242.6%
Aroostook	13	2	-84.6%	\$117,250	\$16,050	-86.3%
Cumberland	67	93	38.8%	\$1,052,255	\$259,370	-75.4%
Franklin	2	2	_	\$7,500	\$15,000	100.0%
Hancock	3	2	-33.3%	\$18,000	\$2,020	-88.8%
Kennebec	41	16	-61.0%	\$153,160	\$87,480	-42.9%
Knox	5	7	40.0%	\$500,575	\$54,800	-89.1%
Lincoln	_	3	100.0%	_	\$25,000	100.0%
Oxford	6	5	-16.7%	\$7,650	\$8,010	4.7%
Penobscot	26	23	-11.5%	\$56,261	\$307,707	446.9%
Piscataquis	4	5	25.0%	\$68,000	\$28,393	-58.2%
Sagadahoc	1	_	-100.0%	_	_	_
Somerset	1	2	100.0%	\$280	\$8,000	2,757.1%
Waldo	2	1	-50.0%	\$2,075	\$500	-75.9%
Washington	_	4	100.0%	_	\$300	100.0%
York	27	22	-18.5%	\$282,080	\$170,940	-39.4%
Totals	202	198	-2.0%	\$2,269,086	\$1,197,275	-47.2%

Note: Arson figures shown by UCR may not agree with figures shown by the Fire Marshal's office due to local depart-ments handling cases informally.

# HATE CRIME

Commencing in 1992, law enforcement officers are to report hate crimes as a supplementary report to the UCR program. Under Title 25 sec. 1544, hate crimes are defined as those that "manifest evidence of prejudice based on race, religion, sexual orientation or ethnicity ...". On June 26, 1997, disability bias was added to the definition of hate crime, creating two new categories: Anti-Mental Disability and Anti-Physical Disability. Maine's hate crimes are further reported to the FBI as part of the federal Hate Crimes Statistics Act.

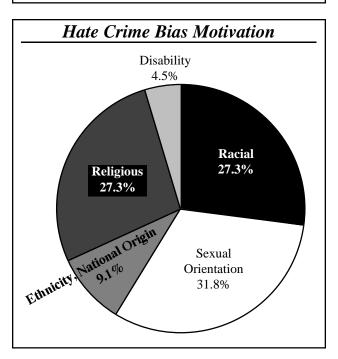
The reported number of hate crime incidents in Maine in 1999 was 22. These incidents involved 24 victims with at least 35 offenders, and resulted in a total of 25 offenses.

Hate Crime 1999				
Number of incidents	22			
Number of victims	24			
Number of offenders	35			
Number of offenses	25			

In 1999, the most commonly reported bias motivation was sexual orientation. The second largest percentages were racial and religious hate crimes.

Hate Crime Bias Motivation						
Bias Nature	Group % Bias Type		Inci- dents of bias	% of Total		
Racial	27.3%	Anti-White	_	_		
		Anti-Black	5	22.7%		
		Anti-American Indi	an/			
		Alaskan Native				
		Anti-Asian/Pacific				
		Islander	1	4.5%		
		Anti-Multi-Racial				
		Group		_		
Sexual	31.8%	Anti-Male				
Orientat	ion	Homosexual	7	31.8%		
		Anti-Female				
		Homosexual				
		Anti-Homosexual				
		(Male & Female)	_			
		Anti-Heterosexual		_		
		Anti-Bisexual	_	_		
Ethnicity	y, 9.1%	Anti-Arab	_	_		
National	Origin	Anti-Hispanic	_	_		
		Anti-Other Ethnic/				
		National Origin	2	9.1%		
Religiou	ıs27.3%	Anti-Jewish	6	27.3%		
		Anti-Catholic	_	_		
		Anti-Protestant				
		Anti-Islamic (Moslen	n) —	_		

Hate	Hate Crime Bias Motivation (cont.)							
Bias Nature	Group %	Bias Type	Inci- dents of bias	% of Total				
Religiou	ıs27.3%	Anti-Other Religion Anti-Multi-Religious	- s	_				
		Group Anti-Atheist/ Agnostic	_	_				
Disabilit	ty 4.5%	Anti-Mental Disabilit Anti-Physical	у —					
		Disability	1	4.5%				
Not Rep	orted	•	_					
Total	100.0%	Total	22	100.0%				



The most frequently reported location of bias crimes in 1999 was residences and homes. The second most common location was highways, roads, alleys and streets.

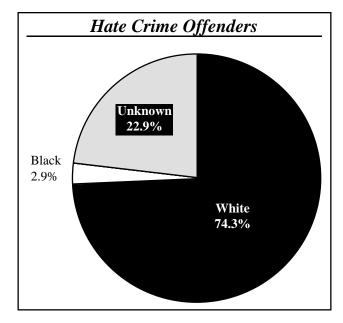
Hate Crime Locations									
Location	Incidents	%							
Air/Bus/Train Terminal	_	_							
Bank/Savings and Loan	1	4.5%							
Bar/Nightclub	_								
Church/Synagogue/Temple	1	4.5%							
Commercial/Office Building	1	4.5%							
Construction Site									
Convenience Store	_	_							

Hate Crime Loca	tions (con	t.)
Location	Incidents	%
Department/Discount Store		_
Drug Store/Doctor's Office/Hos	spital —	_
Field/Woods	_	_
Government/Public Building	2	9.1%
Grocery/Supermarket	_	_
Highway/Road/Street/Alley	3	13.6%
Hotel/Motel	_	_
Jail/Prison	_	_
Lake/Waterway	_	_
Liquor Store	_	_
Parking Lot/Garage	2	9.1%
Rental Storage Facility	_	_
Residence/Home	8	36.4%
Restaurant	_	_
School/College	2	9.1%
Service/Gas Station	_	_
Specialty Store	_	_
Other/Unknown	2	9.1%
Total	22	100.0%

Hate Crin	ne Locations
Other/Unknown 9.1% School/ College 9.1%  Residence/Home 36.4%	Bank/Savings and Loan 4.5% Church/Synagogue/ Temple 4.5% Commercial/ Office Building 4.5%  Government/ Public Building 9.1%  Highway/Road/ Street/Alley 13.6%  Parking Lot/ Garage 9.1%

The most common race of suspected offender of hate crimes was white.

Hate Crime Offenders by Race									
Suspected Offenders' Race	No.	% of Total							
White	26	74.3%							
Black	1	2.9%							
American Indian/Alaskan Native		_							
Asian/Pacific Islander	_	_							
Multi-Racial Group	_	_							
Unknown	8	22.9%							
Total	35	100.0%							



Information on the victims of hate crimes is limited to victim type. While bias motivation information identifies the offender's bias, it is important to note that the victim may not actually belong to the group the offender sought to harm. For this reason, information on the victims' actual group membership is not recorded.

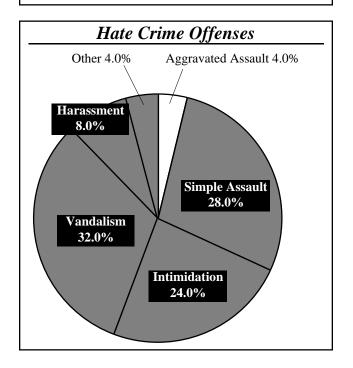
Victim type, in the hate crime data collection program is listed as: individual, business, financial institution, government, religious organization, society/public, other and unknown. Of these victim types, individuals were reported to be the main hate crime target.

Hate Crime Offenses by	v Vict	im Type
Victim Type	No.	% of Total
Individual	19	79.2%
Business	2	8.3%
Financial Institution	—	_
Government	—	_
Religious Organization	1	4.2%
Society/Public	2	8.3%
Other	—	_
Unknown	_	_
Not Reported	_	
Total	24	100.0%

Offense information in the hate crime data collection program are defined in accordance with federal Uniform Crime Reporting definitions and do not necessarily conform to Maine state definitions. Complete offense definitions are available in the appendix to this publication.

Hate crime offense information falls into the eight index crimes — murder, rape, robbery, aggravated assault, burglary, larceny-theft, motor vehicle theft, and arson — plus the non-index crimes of simple assault, intimidation and vandalism. Additionally, Maine's hate crime reporting statute provides for the reporting of harassment as a supplemental offense category.

Offense	Volume	% of Total
Murder		_
Rape	_	_
Robbery	_	_
Aggravated Assault	1	4.0%
Burglary	_	_
Larceny-Theft	_	_
Motor Vehicle Theft	_	_
Arson	_	_
Simple Assault	7	28.0%
Intimidation	6	24.0%
Vandalism	8	32.0%
Harassment*	2	8.0%
Other	1	4.0%
Total	25	100.0%



# Offenses Reported by Agency

#### Augusta Police Dept.

- 2 Simple Assault Anti-Male Homosexual (Gay)
- 2 Simple Assault Anti-Physical Disability
- 1 Harassment Anti-Other Ethnicity/National Origin
- 1 Other (Terrorizing)

Anti-Physical Disability

1 Vandalism Anti-Jewish

#### Carrabassett Valley Police Dept.

1 Intimidation Anti-Male Homosexual (Gay)

#### **Dover-Foxcroft Police Dept.**

1 Vandalism Anti-Male Homosexual (Gay)

#### Farmington Police Dept.

1 Harassment Anti-Other Ethnicity/National Origin

## Portland Police Dept.

1 Aggravated Assault

Anti-Male Homosexual (Gay)

2 Simple Assault Anti-Black

1 Simple Assault Anti-Male Homosexual (Gay)
1 Intimidation Anti-Asian/Pacific Islander

1 Intimidation Anti-Black2 Intimidation Anti-Jewish

1 Intimidation Anti-Male Homosexual (Gay)

2 Vandalism Anti-Black2 Vandalism Anti-Jewish

1 Vandalism Anti-Male Homosexual (Gay)

#### Presque Isle Police Dept.

1 Vandalism Anti-Jewish

6 Agencies 25 Offenses

## STOLEN AND RECOVERED PROPERTY VALUES

Supplementary reports relating to property stolen and recovered provide information on the estimated value of such property. The investigating officer has the obligation to assess the value of property stolen and recovered in each crime index offense. The officer is guided by the following instructions:

- 1. Use fair market value for items subject to depreciation.
- 2. Use wholesale cost of goods stolen from retail establishments.
- 3. Use victim's evaluation of non-depreciable items.
- 4. Use cost of replacement to victims for new or almost new items.

There was more than 24 million dollars' worth of property reported stolen in Maine during 1999. This value does not include the value of property damaged due to vandalism, malicious mischief or arson.

#### **During 1999:**

- Property stolen totaled \$24,635,862, up 3.6% from the 1998 figure of \$23,785,312.
- There was \$8,658,459 worth of property recovered, up 6.9% from \$8,100,971 in 1998.
- The rate of recovery was 35.1%, compared to 34.1% for 1998.
- The property type with the highest recovery rate was Locally Stolen Motor Vehicles, 71.8%.
- The dollar value of property stolen and recovered less motor vehicles was \$15,764,794 stolen, \$2,292,102 (14.5%) recovered.

Breakdown by Type and Value of Property									
<b>Type of Property</b>	Value Stolen	Value Recovered	Percent Recovere						
Currency, Notes, etc.	\$2,978,295	\$313,293	10.5%						
Jewelry, Precious Metals	\$1,638,231	\$224,058	13.7%						
Clothing and Furs	\$556,408	\$143,512	25.8%						
Locally Stolen Motor Vehicles	\$8,871,068	\$6,366,357	71.8%						
Office Equipment	\$470,495	\$96,358	20.5%						
TVs, Radios, VCRs, Cameras	\$2,020,390	\$213,923	10.6%						
Firearms	\$221,654	\$51,921	23.4%						
Household Goods	\$471,693	\$61,095	13.0%						
Consumable Goods	\$232,013	\$49,520	21.3%						
Livestock	\$29,806	\$7,981	26.8%						
Miscellaneous	\$7,145,809	\$1,130,441	15.8%						
Totals	\$24,635,862	\$8,658,459	35.1%						

## Clearance Rate

For Uniform Crime Reporting purposes, a crime index offense is cleared when a law enforcement agency has identified the offender, there is enough evidence to charge him, and he is actually taken into custody. The arrest of one person can clear several crimes, or several persons may be arrested in the process of clearing one crime.

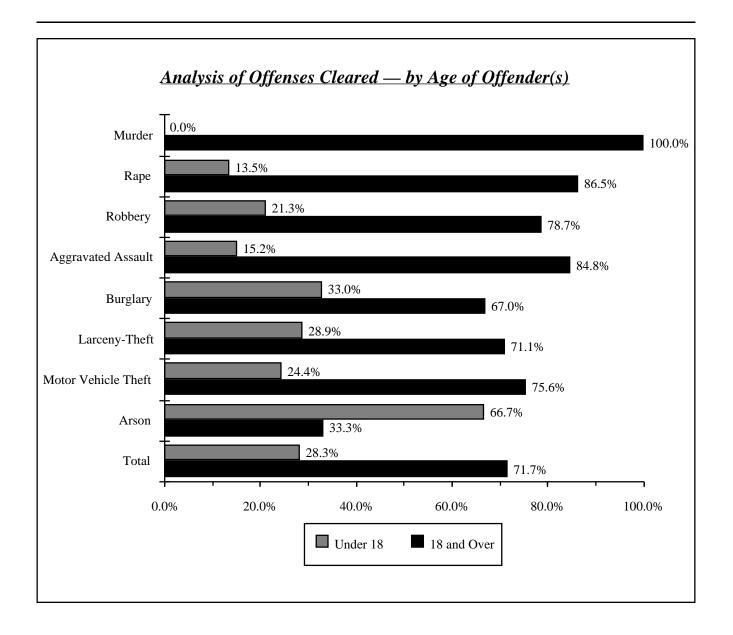
Crime solutions are also recorded in exceptional circumstances when some elements beyond law enforcement control precludes formal charges against the offender. An offense may be exceptionally cleared when it falls into one of the following categories:

- 1. The offender commits suicide.
- 2. A double murder occurs (two persons kill each other).
- 3. The offender dies after making a confession (dying declaration).
- 4. The offender is killed by law enforcement officers.
- 5. The offender confesses to committing a crime while already in custody for another crime or serving a sentence.
- 6. The offender is prosecuted in another city for a different crime by federal, state or local authorities, or for the same offense, and the other jurisdiction refuses to release the offender.
- 7. Another jurisdiction refuses to extradite the offender.
- 8. The victim of a crime refuses to cooperate in the prosecution.
- 9. The offender is prosecuted for a less serious charge than the one for which he was arrested.
- 10. The offender is a juvenile who is handled by a verbal or written notice to the parents in instances involving minor offenses such as petit or simple larceny.

During 1999, 29.1% of reported index crimes were cleared, either by arrest or exceptional means. The state clearance rate, slightly higher than the 28.1% rate for 1998, continues to be consistently higher than the national average of approximately 21.4%. The percentage of violent crimes cleared in 1999 was 60.7%, while the clearance rate for property crimes was 27.7%.

Clearance Rate of Index Offenses, January-December 1999										
Classification	Number of Offenses	Number Cleared	Percent Cleared							
Murder	25	24	96.0%							
Forcible Rape	273	126	46.2%							
Robbery	196	108	55.1%							
Aggravated Assault	789	599	75.9%							
Burglary	7,622	1,604	21.0%							
Larceny-Theft	25,381	7,316	28.8%							
Motor Vehicle Theft	1,457	639	43.9%							
Arson	198	57	28.8%							
Totals	35,941	10,473	29.1%							

(Note: Offenses cleared do not necessarily relate to the actual offenses during the January–December period. Offenses can be cleared from prior periods.)



# ARREST DATA

In addition to the monthly reports on the number of index crimes reported, law enforcement agencies also submit monthly forms detailing the number of persons arrested. For UCR statistical purposes, "arrests" also include those persons cited or summonsed for criminal acts in lieu of actual physical custody. These forms categorize the arrests by offense classification (both Part I and Part II crimes), and by age, sex and race. The same individual may be arrested several times over a period of time; each separate arrest is counted. A person may be arrested on several charges at one time; only one arrest is counted and is listed under the most serious charge. For UCR purposes, a juvenile is counted as "arrested" when the circumstances are such that if he or she were an adult, an arrest would result; in fact, there may not have been a formal charge.

#### **During 1999:**

- 19.2% of all arrests were juveniles, 80.8% were adults.
- Index offenses accounted for 34.3% of juvenile arrests.
- For adults, 11.8% of arrests were for index offenses.
- Over one quarter (27.3%) of adult arrests were between the ages of 25–34, inclusive.

The total number of arrests for 1999 was down 2.0%. Part I offenses were down 4.9%, Part II offenses were down 1.4%.

The report form on juvenile arrests used by the police agencies in Maine includes a section on the disposition of each person. These categories are as follows.									
Disposition	Number	Percent Distribution							
1. Handled within the department (released to parents, etc.)	1,255	11.6%							
2. Referred to juvenile court or juvenile intake	9,025	83.7%							
3. Referred to welfare agency (i.e., Dept. of Human Services)	15	0.1%							
4. Referred to other police agency	20	0.2%							
5. Referred to criminal or adult court	464	4.3%							
Total Dispositions	10,779	99.9%							
(Percentages may not equal 10	0% because of ro	ounding.)							

Opposite is a summary of total arrests made this year and last. On page 50 begins a section showing arrests made by each reporting agency in the state. County arrest summaries and a statewide total may be found on pages 73–75.

The table on pages 76–77 shows total state arrests classified by age and sex; that on pages 78–79 gives arrest data for the last ten years; and that on page 80 shows a breakdown of arrests by age category.

Total Arrests — Percent Change 1998–1999									
Offenses	1998	1999	% Change						
Murder	19	18	-5.3%						
Forcible Rape	72	105	45.8%						
Robbery	146	127	-13.0%						
Aggravated Assault	651	523	-19.7%						
Burglary	1,682	1,562	-7.1%						
Larceny-Theft	6,436	6,174	-4.1%						
Motor Vehicle Theft	462	477	3.2%						
Arson	76	87	14.5%						
Subtotal for Part I Offenses	9,544	9,073	-4.9%						
Manslaughter	4	_	-100.0%						
Other Assaults	6,901	6,932	0.4%						
Forgery and Counterfeiting	316	325	2.8%						
Fraud	1,170	1,037	-11.4%						
Embezzlement	5	10	100.0%						
Stolen Property: Buy, Receive, Possess	427	377	-11.7%						
Vandalism	1,878	1,805	-3.9%						
Weapons: Possession, etc.	359	281	-21.7%						
Prostitution and Commercialized Vice	95	55	-42.1%						
Sex Offenses	290	277	-4.5%						
Drug Abuse Violations	4,639	4,494	-3.1%						
Gambling	1	2	100.0%						
Offenses against Family	290	409	41.0%						
Driving under the Influence	8,007	7,293	-8.9%						
Liquor Laws	3,164	3,194	0.9%						
Drunkenness	33	28	-15.2%						
Disorderly Conduct	2,172	2,119	-2.4%						
All Other (except Traffic)	17,401	17,873	2.7%						
Curfew and Loitering	212	246	16.0%						
Runaways	466	417	-10.5%						
Subtotal for Part II Offenses	47,830	47,174	-1.4%						
GRAND TOTALS — ARRESTS	57,374	56,247	-2.0%						

		Androscoggin County											
Off C. A.	G.		sc. SO	l	rn PD	Lewist	ton PD	Livern	ı. F. PD	Lisbo		1	ic F. PD
Offense Category Murder & Non-negligent	Sex	Juv.	Adult	Juv.	Adult	Juv.	Adult	Juv.	Adult	Juv.	Adult	Juv.	Adult
Manslaughter	M						1						
Manslaughter by Negligence	F M												
Forcible Rape	F M			4	14		8						
Robbery	F M			3	6	3	3 12						
Aggravated Assault	F M		1	1 5	1 8		5 14		1	2 4	2	1	5
Burglary, Breaking &	F	1		9	3	14	10	2	2	<u> </u>		1	
Entering Larceny-Theft (except	M F	5	5	12 54	18 46	51 54	53 73	3	5	20			
Auto Theft)	M	11	8	65	108	109	167	14	32	45	5	3	1
Motor Vehicle Theft	F M	6	6	3	2	1 3	1 1	3 2	1	1 5	1	2	
Other Assaults	F	3	7	23	39	24	92	3	1		7	2	4
	M	3	38	26	134	41	305	11	26	3	18	4	17
Arson	F M			1		1	1						
Forgery & Counterfeiting	F M			1 1	1 3	1	2 9		1	1 7	2 10		
Fraud	F		6	2	10	1	21			•	6		3
Embezzlement	M F		3		18	1	43		3		1		1
Embezziement	м				1		1						
Stolen Property: Buying,	F			2	1		4						
Receiving, Possessing		1		1 7	10	9	20				1	1	
Vandalism	F M	7	2 4	5 18	3 38	7 33	12 78	6	3	2 15	1 5	1 3	1
Weapons: Carrying,	F M	•	•		7		2 21			5	2		
Possessing, etc.  Prostitution &	F			2	/	5	6			3			
Commercialized Vice Sex Offenses	M F						25				1		
	M	1	3		14	6	17		2		1		
Drug Abuse Violations	F M	2 12	4 44	1 15	16 96	34	28 161		5	7	6 24		17
Gambling	F M												
Offenses Against Family & Children					5 48	1	7 37						
Driving Under the	F		8		24	3	50		5		10		5
Influence	M	1	30	2	83		200	1	30		26		28
Liquor Laws	F M	3 4	8	5 10	3 23	15 20	12 50	1	1	3 8	2 11	3 7	5 28
Drunkenness	F M			2					1	4			
Disorderly Conduct	F		3	6	22	10	85		1	1	5	1	1
	M		4	9	61	12	191		2	1	18		7
All Other Offenses (Except Traffic)	F M	1 13	22 67	43 88	177 414	41 96	236 800	7 24		2 15	4 15	1 6	6 37
Curfew & Loitering	F	13	07	00	414	42	000	24	/0		13	2	
Runaways	M F	2		74		54				12		37	
	M			25						2			
Total	F M	16 60	53 221	226 292	352 1,105	214 479	650 2,215	17 60	26 186	27 142	43 140	12 62	24 142
<b>Grand Total</b>		76	274	518	1,457	693	2,865	77	212	169	183	74	166

Sabattu Juv.	Aı ıs PD Adult	ndroscog   MDEA/   Juv.	gin Cour Lq. Enf. Adult	Andros	c. SP Adult	Aroosto Juv.	ook SO Adult	Carib Juv.	ou PD Adult	Aroostoo   Ft. Fair   Juv.	k Count field PD Adult	Fort K	ent PD Adult	Houlto Juv.	on PD Adult
	1				5				1					1	
1	3						1			1	4				1
3	3				2	1		1	2	1	9				1
5				9	4	8	2	3	22	5				3	6
4	4			3	8	5	2 3	2 17	17 36	2 6		11	3 6	8 15	16 35
1	1			2 2	1		4	2 5	4		1			6 7	2 3
1	3 14			2 9	9 28	2	3	10 23	9 32		3	1 1	1 10	4 7	7 25
1	1 15			-					1 1						
1	- 13				4		2		1				1		6
	2 3				2 5		9		1		2		3		
	3				5		6						8		
					1	1	1	3	2 2				3		1
2	2					10	5	10				2	1	9	15
	1		3					1	4		1		1		
									1						
					7			1	1 8		1 2		2		1
	1 3	2	18 68	2	3 14	1	4	1 6	23	1	8	1	5	4	1 8
					1				2 4		2				
1	2			1	6		6	2	15		5		10		4
1	2		5	1	30	1	11	4	4	3		2	32 12	4	21
3	4		25		3	3	9	6	11	4	15	4	35		10
	1							2	3		1		2		2
	10		1	12	35	1	13	9			5	3	4	5	11 40
5	44	1	9	17	87	5	67	31	113	10		17	21	26	76
														1	
				15 2								1			
6 24 30	23 113 136	3 3	106	31 45 76	57 200 257	4 35 39	42 120 162	34 109 143	116 336 452	6 28 34	100	7 36 43	36 128 164	23 77 100	80 214 294

				1 -				k County					
Offense Category	Sex	M'was Juv.	ka PD Adult	Presque Juv.	Isle PD Adult		en PD Adult	Ashlan Juv.	d PD Adult	Limesto Juv.	one PD Adult	Washb Juv.	urn PD Adult
Murder & Non-negligent		ou ··	Traure	guv.	Traure	ouv.	Tuuit	Juv.	iuuii	Ju.	Traure	Juv.	11uuit
Manslaughter	M												
Manslaughter by Negligence	F M												
Forcible Rape	F M				4								
Robbery	F M												
Aggravated Assault	F M			1	3				1	1	4		
Burglary, Breaking & Entering	F M	3		2 2	6	4	1		1	3		1	1
Larceny-Theft (except	F	3	1	12	32	4	1		1	3	4	4	1
Auto Theft)	M	1	2	31	52	1	2	1	4	3	5	1	
Motor Vehicle Theft	F M	2	1		1 1	1							
Other Assaults	F M	2 2	4 13	5 6	15 45	2 8	6 15	1	1	2 1	4 10	4	2 5
Arson	F M				2								
Forgery &	F				3								
Counterfeiting	M		1		4								
Fraud	F M		3 2										
Embezzlement	F M												
Stolen Property: Buying, Receiving, Possessing	F M			2	1			1	1				
Vandalism	F				1			1				2	
Weapons: Carrying,	M F				1	5			1	4	2	3	1
Possessing, etc.	M				1		1					1	
Prostitution & Commercialized Vice	F M												
Sex Offenses	F M	2	1	1	3	2	1						1
Drug Abuse Violations	F			2	1						2		
Gambling	M F	7	6	3	18		1		2		3		1
	M												
Offenses Against Family & Children	F M												
Driving Under the Influence	F M	2	5 21	1 2	19 55		2 9		4 9	1	3 12		1 5
Liquor Laws	F M	1	2 2	1 11	9 27					4	2 10		2 2
Drunkenness	F	1		11						4	10		
Disorderly Conduct	M F				6	2	2			1			
	M		1	1	21		3		2		3		
All Other Offenses (Except Traffic)	F M	2 13	3 7	12 26	55 97	7	2 6	1	2 7		1 5		8
Curfew & Loitering	F M												
Runaways	F M					1 3				1			
Total	F	4	18	35	142	6	12	1	6	3	14	6	5
Grand Total	M	33 37	57 75	86 121	339 481	30 36	39 51	3 4	29 35	18 21	61 75	10 16	24 29

		k County						Cur	nberla	nd County					
MDEA/Lq Juv. A	. Enf. dult	Aroostoo Juv.	ok SP Adult	Cumberla Juv.	and SO Adult		ck PD Adult	Cape Eliz Juv. A	z. PD Adult	Falmout Juv. A	h PD Adult	Gorhan Juv.	n PD Adult	Portlaı Juv.	nd PD Adult
						00211						00111			
															1
						1	2		1	1					7
						1	2		1	1					7
					6						1		3	7	20
		1	2 7	1	11	3 1	1 2						1	7	8 29
		1		_	2	2						3		11	5
		29	22 10	3	24	42	38		1		12	5	1	17 7	58 51
		24	26	1	55	26	52	2	1	3	1	13	4	28	189
		1 5	2 11	1		2	1			3			1	5 4	1 7
		3	11		3	4	19		1		1			10	81
		13	69	2	27	20	74	3	6		6	1	6	10	386
								2						1	2 3
		1	4		1 2		2		1		2		1		4 9
			1		1	5	1 4		1				1		3
			3			1	9								10
															1
			_			1	3							1	1
		2	5	1	2	2	6		1				2	1	8 7
				1	8	11	14			2				6	51
			1 5		6		1						2	6	40
					0		1								2
		1												1	15
		1 4	4		4							1			4
3	4 30	1 5	4 37	4	2 25	1 6	6 51	3	13	1	2		1	4	8 50
3	30	3	31	4	23	0	31	3	15	1			1	4	30
							1								
			1		15 71		1 8					1 1	2 14		1 7
			26		11				2		8		10		73
	7	6	148 8		72 1	5	3 8	3	7 2	4	15	1	62	3	291 17
1	19	7	24		10	9	16	9	9	5	1			4	211
															1
		1	6		5		3					1		3	38
	1	13	14 25	1	19 38	1 19	19 117		5	1	20	1	11	7 16	222
1	1 4	64	186	1	233	25	380	7	13	1 6	68	6	74	47	1,377
	1														
				40		4						2			
	12	26	100	17	02		202	2	11		44	-	25		505
0 5	12 53	26 163	100 563	43 29	92 573	88 107	202 649	3 26	11 52	5 21	41 97	7 29	25 173	56 151	537 2,997
5	65	189	663	72	665	195	851	29	63	26	138	36	198	207	3,534

						C	umberla	nd Coun	ıtv				
0.00	~		land PD		ro' PD	Westbr	ook PD	Bridg	ton PD		'd PD		ort PD
Offense Category	Sex	Juv.	Adult	Juv.	Adult	Juv.	Adult	Juv.	Adult	Juv.	Adult	Juv.	Adult
Murder & Non-negligent Manslaughter	M						1						
Manslaughter by Negligence	F M												
Forcible Rape	F M		2				2		1				
Robbery	F M		3				2						
Aggravated Assault	F M		3		6 26	1	3	1	1				
Burglary, Breaking & Entering	F M	2	6		1 7	3	3				3		
Larceny-Theft (except Auto Theft)	F M	168 109	78 86	10 9	17 22	3 10	11 18	2 4		1 1	4 6	13 24	25 78
Motor Vehicle Theft	F M	1 3	1			1	1 1	1					1
Other Assaults	F M	10 17	15 47	2 5		2 6	11 56	1	1 6	1	1 2	1	2 10
Arson	F M					1				1		1	
Forgery & Counterfeiting	F M	1	1		1		2 3						
Fraud	F M		2		4		1 4						4
Embezzlement	F M												
Stolen Property: Buying, Receiving, Possessing		1	3	1			1 2	1					
Vandalism	F M	1 26	2 7	3	3	1 4	17	1	1		1 1	8	4
Weapons: Carrying, Possessing, etc.	F M	1		1		3	10		1				2
Prostitution & Commercialized Vice	F M												
Sex Offenses	F M		4		2		3		4				
Drug Abuse Violations	F M	5 23	9 38	1 5	2 13	12	9 74		1 8	3 9	2 4	4	3 17
Gambling	F M		30			12							
Offenses Against Family & Children			1						1				
Driving Under the Influence	F M	2	32 111	1 2	20 79	1	20 64		3 19	1	4 7		4 27
Liquor Laws	F M	5	4 5		1	3 6	1 12		1			1	1 6
Drunkenness	F M		-										
Disorderly Conduct	F M	1		1 1	1		6 12	2	3 3			1	1
All Other Offenses (Except Traffic)	F M	5 16	56 190	8 17	40 211	10 23	27 217	1 1	6	2 9	4 18	2 12	27
Curfew & Loitering	F	10	190	1/	211	23	21/			9	10	12	129
Runaways	F	22		2				5					
Total	M F	215	199	2 23	86	19	90	10 <b>8</b>		6	19	18	62
Grand Total	M	209 424	507 706	46 69	370 456	71 90	504 594	24 32	91	22 28	38 57	50 68	279

Yarmout	h PD	Windha		umberland USM	l Coun I	ty   MDEA/L	a. Enf.	Cumberla	and SP	Frankliı		Franklin ( Farmingt		Jay	PD
Juv. A	Adult		Adult	Juv. A	Adult	Juv.	Adult	Juv.	Adult	Juv. A		Juv.	Adult	Juv.	Adult
												1	1		
			2					2	2				1		
		1						1 1							
		1	5						2			3			1
	1	10	3						1	1 3	1	5	1	2 7	2
1 3	3	21 34	24 32	1	2			5 3	4 12	1 3	1 5	7 17	5 11	6 27	2 9
	1	3 6	1 8						5					1 5	4
1 2	1 6	7 8	15 33	1	1		1	2 9	5 45	5 4	7 16	7 12	12 16	5 9	14 45
		1									1	1 2			
			1				1		5 2		1 2	1	2		12
		1	1 1						3 2		3		6 7		28 27
													1		
		8							2 2			2	1	3	1
	2 4	1 8	1 9		2						1	7	1 5	13	1
	2		1		1			1	5						1
			2					2	4		2	4	2		
2	1 17	6	3 33		1	1 3	29 145	9	9 81		1 20	17	2 68		1 9
			10		1						3			1	1
	3 17	2	11 81		2		1	1 2	33 192	1	7 31	3	9 50	1	3 34
3	4 5	1	7			1 5	12 35	2	4 14	5 2	4	1 3	1 16		2 3
		1 1	1 9		2				1 3	1	1		1 6		1
3 2	6 23	15 30	22 69	1	4 10		2 12	4 20	39 178	1 14	10 36	3 14	8 35	3 18	30 62
								1							
_								1 4						12 2	
5 12 17	17 79 96	50 116 166	79 306 385	1 2 3	4 22 26	2 8 10	43 195 238	14 56 70	105 550 655	13 28 41	28 126 154	20 90 110	47 221 268	30 85 115	82 212 294

			<b>.</b>	-				n County				_	~-
Offense Category	Sex	Wilton Juv.	n PD Adult	Rangele Juv.	ey PD Adult		F PD Adult	Carraba Juv.	assett PD Adult	MDEA/ Juv.	Lq. Enf. Adult	Frank Juv.	lin SP Adult
Offense Category Murder & Non-negligent		Juv.	Adult	Juv.	Adult	Juv.	Adult	Juv.	Adult	Juv.	Aduit	Juv.	Adult
Manslaughter	М												
Manslaughter by	F												
Negligence	M												
Forcible Rape	F												
Dahham	M F												
Robbery	г М												
Aggravated Assault	F												
	M												2
Burglary, Breaking &	F	_			_							_	
Entering	M F	2	2	3	6				2			2	12
Larceny-Theft (except Auto Theft)	F M	6	9		3		1	7	4 14			1	3 12
Motor Vehicle Theft	F	2			3				17			1	12
	M	_	4						1			2	
Other Assaults	F	3	6		1								2
	M	1	18	1	3		1		16			3	10
Arson	F M			1 2	2 3								
Forgery &	F				3								
Counterfeiting	M		1						1				
Fraud	F							1	3				
	M							2	16				
Embezzlement	F												
G( 1 D	M												
Stolen Property: Buying, Receiving, Possessing													
Vandalism	F								2				1
	M	1		6	8		1	3				4	1
Weapons: Carrying,	F												
Possessing, etc.	M			1					1				
Prostitution & Commercialized Vice	F												
Sex Offenses	M F												
SCA Officiacs	M												
Drug Abuse Violations	F	1	4						1		7	1	5
	M	9	14					1	5		23	3	10
Gambling	F												
Off. A : 4 E :1	M		1										
Offenses Against Family & Children	F M		1										
Driving Under the	F	1	4						1				2
Influence	M	-	10		4				2			1	37
Liquor Laws	F								6	1	8		4
	M		1	3	2	1		18	15		18	3	5
Drunkenness	F						4						
Disorderly Conduct	M F		1										
Disorderly Conduct	г М		1	1			2		4				
All Other Offenses	F	1	6	<u> </u>	2		2		4	1	1	1	4
(Except Traffic)	M	3	39	2	11		11	1	12	3	6	5	37
Curfew & Loitering	F												
	M												
Runaways	F M												
Total	M F	8	22	1	5	0	6	2 1		2	16	2	21
1 Utai	г М	22	99	19	40	1		34		3	47	24	126
<b>Grand Total</b>		30	121	20	45	1		35		5	63	26	147

Hancoc	k SO	Bar Harb	or PD	Ellswort	h PD	H Buckspo	Iancock	County Mt. Deser	rt PD	SW Harb	or PD	Gouldsboro PD	Swan's	s I. PD
Juv.	Adult	Juv.	Adult	Juv.	Adult	Juv.	Adult	Juv. A	dult		Adult	Juv. Adult		Adult
				1	1				1					
			4	2	2							1		
1	1	1	6	2	1	1 3	5					1		
1 1	2	4	1	1	4	4	4	4	1					
1 9	1 24	3 8	4 7	21 13	19 36	1 2	7 12	6	1 3	1	1	1		
1	3				3	1	2 3	3		1				
2 6	6 25	1	1 7	3 8	14 40	1	1 32	1	1 1		1 6			1 2
0			,	G	+0				1		<u> </u>			
					1		1							
	3		1	2	16		1							
	1		2		18		1							
	1 1		1		1						1			
9	5 14	10	3	2	1 6	2 5	1 7							
	1				1		2							
			1				2							
	2	1	1	1	5		3				1			
6	7	2	20	15	14	1	3	1		1	2	1		
			1.7		10		10				1			
1	6 49	1	17 39		12 24	2	10 22		2 9		2 11	1		
3 3	6 20	11	5 28	2 8	4 12	2	6 10	7 9	3 7	1				
			1											
	4	1 1	2 9	3 5	4 23	1	4 8		1		1 3			1
1	18	7	17		7	1	0				2	1		1
2	66	22	111	1	18			3	2		19	2		
		1						1						
8	48	14	53	1 32	84	8	35	1 9	8	0	7	0 2	0	1
38	220	60	236	59	208	18	112	27	25	4	44	0 6	0	3 4
46	268	74	289	91	292	26	147	36	33	4	51	0 8	0	4

		Winter	H'r PD		ck Cty. /Lq. Enf.	Hance	ock SP	Kenne	bec SO	Kennebe	c County sta PD	Gardiı	ner PD
Offense Category	Sex	Juv.	Adult	Juv.	Adult	Juv.	Adult	Juv.	Adult	Juv.	Adult	Juv.	Adult
Murder & Non-negligent Manslaughter	F						1						
Manslaughter by Negligence	F M												
Forcible Rape	F M						1		1				
Robbery	F M										1	1	
Aggravated Assault	F M						1	2	1 2	3 5	4 10	2	2 6
Burglary, Breaking & Entering	F M					1	3	5 5	3 15	7	2 17	2	1 4
Larceny-Theft (except Auto Theft)	F M					6	7	13	4 27	39 45	49 58	4 13	10 27
Motor Vehicle Theft	F M					0	/	2	27	3	1 3	13	
Other Assaults	F M					3	2 17	3 8	22 65	17 30	42 135	2 2	3
Arson	F M						17	8	03		133		13
Forgery &	F						1			1	3		
Counterfeiting Fraud	F F						3		18	6	14		2
Embezzlement	F								12	6	29		6
Stolen Property: Buying,	F												
Receiving, Possessing Vandalism	F						2	1	1	1	5	1	2
Weapons: Carrying,	F					2	5	8	9	21	42		
Possessing, etc. Prostitution &	F					1	3		2	3	6		
Commercialized Vice Sex Offenses	F										1		
Drug Abuse Violations	M F				1	1	6	1	11	2 2	7 4	4	1
Gambling	M F				2	3	24	4	35	12	16	4	1
Offenses Against Family	M F								4	1	4		1
& Children Driving Under the	M F						6		21 12		7 42	1	2
Influence Liquor Laws	M F			4	6	1	36	1	64	5	104	3	40
	M F			1		2	6	6	5	7	5	7	11
Drunkenness	M										- 10	1	
Disorderly Conduct	F M					3	3		1 4	5	18 42	2 2	3 3
All Other Offenses (Except Traffic)	F M		2	1	1	7	4 51	8	21 106	4 15	64 196	1 6	12 43
Curfew & Loitering	F M											2 2	
Runaways	F M												
Total	F M	0	2 1	5	29	0 30	20 164	10 57	100 374	74 176	252 687	16 46	37 157
<b>Grand Total</b>		0	3			30	184	67	474		939	62	194

Hallowel Juv. A	l PD dult	Watervi Juv.	ille PD Adult	Oakland Juv. A	d PD Adult	Monmo Juv.	Kennebe outh PD Adult	c County Winslo Juv.		Winthro	p PD Adult	Clinton Juv.	n PD Adult	MDEA/ Juv.	/Lq. Enf. Adult
			3												
	1	1	1												
	1	1	1 3	2	1 1				1						
5	3	1 20 35	18	11	1 14			2	1		1				
4	1 3	55	49 75 3	5 19	13		1	3	3 7	2	1 2				
	1	2 2	9	1 1				1	2	2	1				
	1 6	14 20	40 118	7	5 22		1	1 5	2 19	2 7	5 17				
	1	1	3 5 13			2			2						
		1	30 54		2 11		1		10 10		3 4				
		7	2 12		1			1							
		4 39	6 33	2	1 2		1	9	2 3	1 7	6				
			2								1				
2 1		1	7				1		2		1				
3	5	1 10	18 95	4	1 17				10	2 3	3 4				2 10
			1												
	7		44		3		2		6		8				
1	30	23	158 64	1	23		10	1	33	9	29				26
1	8	41	140	1	1		1	1	4	8	8			5	49
	1	2	9	2	1	1			1	A					
1	1	7 9 40	41 87 298	2 1 6	4 37	1		1	7 15	4	6 8 18				1
1		6 2	298	1	31		10	1	13	1	18				1
		2 1		1				3							
3 15 18	13 60 73	102 247	359 1,082 1,441	9 55 64	19 147 166	1 3 4	26	8 23 31	34 112 146	14 32 46	31 97 128	0 0 0	0 0 0	5	60

		Kenneb Kennel	bec SP	Knox			en PD	Knox ( Rockla	nd PD		ston PD	Rockp	
Offense Category	Sex	Juv.	Adult	Juv.	Adult	Juv.	Adult	Juv.	Adult	Juv.	Adult	Juv.	Adult
Murder & Non-negligent Manslaughter	M								1		1		
Manslaughter by Negligence	F M												
Forcible Rape	F M				4				2				
Robbery	F M				1			1					
Aggravated Assault	F	2	2	1	1			1	2		1		
Burglary, Breaking &	F M	20	2	1	7				1	2	1		
Entering Larceny-Theft (except	M F	29	8	18	18 10		6	13	21	3		2	1
Auto Theft) Motor Vehicle Theft	M F	5 2	16 1	17	27	9	8	35	38	13		2	2
	M	8	3		2					1	5		
Other Assaults	F M	5 12	28 61	1 6	10 56		3 12	7 11	14 32	5 3	3 5	1	4 6
Arson	F M							1	2				
Forgery & Counterfeiting	F M		1					4	11 6				
Fraud	F M		8 14		1								
Embezzlement	F		14		1								
Stolen Property: Buying,			3		5			1	1				
Receiving, Possessing Vandalism	F M	2	3 5	1	6			7	3		3		
Weapons: Carrying,	M F	9	25 1	4	14			6	30	9	3		
Possessing, etc.  Prostitution &	M F		1		3			7					
Commercialized Vice	M												
Sex Offenses	F M	1	5		5								
Drug Abuse Violations	F M	1	15 116	3	1 31	8	1 13	5 10	14 63	6	3	1 3	8 31
Gambling	F M												
Offenses Against Family & Children				1 1	2 34								
Driving Under the	F	5	25 160		8 69		7 27	2	30 87		10		10
Influence Liquor Laws	M F	3	7	_			3	3	12	3	11	6	9
Drunkenness	M F	10	33	2	11		8	21	68	2	2	6	12
Discussion C. 1	M		4	1	4				10				
Disorderly Conduct	F M	1	1 4	1	1 12		2 2	3 5	12 53				1
All Other Offenses	F	2	72	1	25	1 13	5	17	113	7	7	1	18
(Except Traffic) Curfew & Loitering	F	18	264	5	111	13	22	45	348	16	33	13	54
Runaways	M F			9									
	M	1	4=0	4						1.5		4.0	
Total Grand Total	F M	17 107 124	179 719 898	17 65 82	78 414 492	1 30 31	27 93 120	52 161 213	232 739 971	15 53 68	23 64 87	10 25 35	51 140 191

MDEA/Lq. Juv. Ac	Enf.	Knox	SP	I inceln CO		. II PP								
Juv. At		Juv. A	Adult	Lincoln SO Juv. Adult	Juv.	/ H. PD Adult	Juv. A	ta PD	Waldobo Juv.	ro PD Adult	Wiscasse Juv. A	t PD Adult	MDEA/	Lq. Enf. Adult
I	uuit	Juv. I	Yuuit	Juv. Adult	Juv.	Auuit	Juv. A	luit	Juv. 1	Mult	Juv. A	luuit	Juv.	Adult
<u></u>														
				3										
				1				4	1	4				
1				3					17	1		1	1	1
			2		5	2	1	2	1	6	1	4		
		3	4	1	4	2	1		10	9	4	3		
ı			2	1				1 1	4					
			2	3		4			4	2		3		
		1	3	9	2	12		2	8	18	2	4		
ı										1 6				
 I			5											
			3	1				1						
İ														
 I														
			1	1					1	2				
			5	3		1			6	2				
						1								
<del> </del>			2	1	1	2								
				2										
	7		3	3	1	1				2				2
1	16	2	8	3	5	8		4	7	2	1	3	1	
 I				1						1				
<del>                                     </del>				18						3		1		
		1	4 34	10 35	1	6 30		2 5		5 15	1	4 8		
	2 5	2 2	2			1				-		2		2 3
	5	2	3	3	5									3
				1		1						1		
	1		12	3 2		9	1	1	2.	7		1 1		
-	1	2	43	27	5	32	2	5	2 6	30	2	9		
	10	2	20	0 17		25	2	•	7		1	15	Δ.	
0 2	10 22	11	30 108	0 17 0 116	23	25 90	3	6 22	60	24 92	1 10	30	0 2	12
2	32	13	138	0 133	29	115	5	28	67	116	11	45	2	16

		Lincol	n Ctv.					Oxford	County				
2.00	~	Linco	ln SP	Oxford		Rumfo		Dixfie	eld PD		co PD	Norwa	
	Sex	Juv.	Adult	Juv.	Adult	Juv.	Adult	Juv.	Adult	Juv.	Adult	Juv.	Adult
Murder & Non-negligent Manslaughter	г М												
Manslaughter by Negligence	F M												
Forcible Rape	F M					1							
Robbery	F M												1
Aggravated Assault	F M			1	1	1	1 1		1		1		2
Burglary, Breaking & Entering	F M	2 4		1 3	7	2 3	3	1 12	3				2
Larceny-Theft (except Auto Theft)	F M	1 2	1 3	4	1 5	9	8 7	1	1 4	2	1 2	5	8
Motor Vehicle Theft	F M	2	1				1		<u> </u>	2		2	3
Other Assaults	F M	1	1 10	3	2 20	5 8	24 28	2	1		6	1 3	10 41
Arson	F M		10		20		1				,		
Forgery &	F						1						
Counterfeiting	M										1		
Fraud	F M		4 6										1
Embezzlement	F		0										
	M												
Stolen Property: Buying, Receiving, Possessing	F M												3
Vandalism	F										2	1	2
Weapons: Carrying, Possessing, etc.	F M		4		1	1	1	2	1	1	3	1	6
Prostitution & Commercialized Vice	F M				1							1	
Sex Offenses	F M				2						1		
Drug Abuse Violations	F M	2	3 30		1 1	1	5		1		1	1	2 9
Gambling	F M		30		1	1					1		
Offenses Against Family & Children	F M				1				3		1 1		1
Driving Under the Influence	F M	1	6 26		14		15 34	1	1 10		8 19		10 34
Liquor Laws	F M		-		2	1	2		1		1 1	1 2	6
Drunkenness	F M					-					-		1 1
Disorderly Conduct	F M				3	1	5 13		2		1 4	1	2 17
All Other Offenses	F	3	7	1	3		19		4	4		3	12
(Except Traffic)	M	6	39	1	13	6	82	2	14	2	19	7	43
Curfew & Loitering	F M												
Runaways	F M												
Total	F	9	22	6	7	17	74	1	12	4	18	8	41
<b>Grand Total</b>	M	15 24	119 141	8 14	70 77	31 48	176 250	20 21	45 57	7 11	62 80	21 29	180 221

Paris P Juv. A		Bethel	PD	Fryebur	p PD	County Oxford	l PD	MDEA	Lq. Enf.	Oxford	1 SP	Penobsc	ot SO	t County Bango	r PD
	dult		dult	Juv. A	dult		Adult	Juv.	Adult	Juv.	Adult	Juv.	Adult	Juv.	
														2	1
3			1								1			4	1 5
			1		2						1	2	2	1	1 7
3			3	2		3				1 6	3	15	3 12	2 17	2 33
2	1		3	1	_	7	6			1	1	2	3	110	115
14	8			10	3	3	12			1	6	15	21	141	152
	2				2						2	4		3	7
2 11	9 13		4	8	1 1	1	2			3 8	7 37	3 21	28 102	11 23	55 265
														1 1	
											2		4	1	3
	1				1						2	1	7		5 43
					1								15	1	57
															4
			1				1						$\begin{bmatrix} 1 \\ 2 \end{bmatrix}$	8	2 13
			1	7	5						1	1 12	2 12	2 9	13 58
			1	/					1			12			
	1				2				1		1		1	4	3
				1	1	1	1			1	6	3	3		10
1	3						5		7 41	12	1 8	1 2	4 20	5 16	8 42
															1
1	3		1		2		1				4		2 18	3	70
3	11		28		7		18				31		71	4	289
1				1 1	1 7				1		3	2	6	6 7	10 18
													1		
			1										2	4	29
6	7 2	2	2	4	6		6		1	3	1 11	1	3 61	5 45	126 105
7	18	4	30	4	25	1	26		1	13	66	26	257	74	536
_						6				3 3		4			
14	16	2	4	6	11	13	13	0	10	12	29	9	139	196	459
42 56	63 79	4 6	72 76	33 39	57 68	9 22	68 81	0	43 53	44 56	166 195	106 115	536 675	317 513	1,633 2,092

						P	enobsco	ot County				
0.00	a	Brewer		Dexter		Lincol	ln PD	Old To	I	Orono PD	Hampd	
Offense Category  Murder & Non-negligent	Sex	Juv.	Adult	Juv. A	Adult	Juv.	Adult	Juv.	Adult	Juv. Adult	Juv.	Adult
Manslaughter	М				2					1		
Manslaughter by Negligence	F M											
Forcible Rape	F M											
Robbery	F M	2										
Aggravated Assault	F M		2	1	6		1					
Burglary, Breaking & Entering	F M	2	2 5			8	4	1	2	1		
Larceny-Theft (except Auto Theft)	F M	7 22	22 40	2 7	3	1 9	3 10	3 4	2 7	2	4 6	6
Motor Vehicle Theft	F M	1 2	1 2	3 3	5	1	2	4	1	1	2	1
Other Assaults	F M	5 4	18 40	3 6	5 11	4	4 12	6	10 35	2 6	1	2 18
Arson	F M		1					-	-	<u> </u>	4	
Forgery & Counterfeiting	F M	5	1 2	1	1						1	1 1
Fraud	F M		4 8		1				3 2	1		2
Embezzlement	F M											
Stolen Property: Buying, Receiving, Possessing					1							
Vandalism	F M	7	2 9			2	2	3	10		3	1
Weapons: Carrying, Possessing, etc.	F M	1			1				1			
Prostitution & Commercialized Vice	F	1			1				1			
Sex Offenses	F M								2		1	1
Drug Abuse Violations	F M	1 11	12 59	4	7	5	5 6	1 3	2 11		2 1	1 10
Gambling	F M											
Offenses Against Family & Children	F M								1	2		
Driving Under the	F	2	18		4	1	7		6	7	1	2
Influence Liquor Laws	F M	1	63	3	18	2	7	1	29	26	1	2
Drunkenness	F M	4	3	11	3	1	17	1	1		2	9
Disorderly Conduct	F M	1	1 3	2	1 4				9	2 2	1	1
All Other Offenses (Except Traffic)	F M	21 54	23 98	2 3	5 16	1 2	4 29	1 8	11 63	3 22	5	9 28
Curfew & Loitering	F M	J <b>4</b>	90		10		<i></i>	0	03		, ,	20
Runaways	F M											
Total	F M	36 117	106 334	15 36	21 76	4 33	32 111	5 30	35 175	0 14 0 64	6 28	19 91
<b>Grand Total</b>	17.	153	440	51	97	37	143	35	210	0 78	34	110

Millinock Juv. A	ket PD Adult	E. M'no Juv.	cket PD Adult	Newpor	rt PD Adult	Edding	Penobsco gton PD Adult	ot County Veazi Juv.	e PD Adult	U of Mai	ne PD Adult	MDEA/ Juv.	Lq. Enf. Adult	Penobs	scot SP Adult
															1
															1
	1													1	
		2	2	1	1 1		1 1							2	
1		2		7	3			2			6			23	1 15
	2	1 5	4	4 15	8 18		1	1			9			2 11	12 25
	1			2	2			1			2			2	2
	3 8		4 10	3	4	2					1				11
	8		10	11	25	2			6		7			10	62
					1										
			2	1	6			1	1		2				3
				1	5				1						
											2 5				
				1				1			5			5	8
	2	5								2	18			20	13
	2														4
	2	2	1	1	3				2		1		6	4 2	12
				1 5	18				2 8	3	40	1	29	9	116
									1		1				
	1 18		8 22		5 21				4 8		9 30				5 34
			1 2	6	3				1	1	3 41	2	36 51	4	1 9
	3	1	3	2	2				1 1		1 17				2 8
	1 5	1 7	3 21	2 14	4 21			2	5 22		7 51		1	9 36	20
				1											
0 1 1	5 44 49	2 24 26	18 65 83	11 66 77	32 120 152	0 2 2	2	1 6 7	13 48 61	0 6 6	25 230 255	2 1 3	81	18 122 140	74 530 604

							Piscataqu	is Coun	ty				
Offense Cotegowy	Sex	Piscata Juv.	quis SO Adult	Dover-F Juv.	oxc. PD Adult	Mil Juv.	o PD Adult		ville PD Adult	Greenv Juv.	ville PD Adult	MDEA Juv.	/Lq. Enf. Adult
Offense Category  Murder & Non-negligent		Juv.	Adult	Juv.	Adult	Juv.	Adult	Juv.	Adult	Juv.	Adult	Juv.	Adult
Manslaughter Manslaughter	M												
Manslaughter by	F												
Negligence Forcible Rape	M F												
Torcioic Rape	M												
Robbery	F												
Aggravated Assault	M F				5		1				1		
Aggravated Assault	и			1	6		5			6	3		
Burglary, Breaking &	F		9							2			
Entering	M	3	22	2	2						2		
Larceny-Theft (except Auto Theft)	F M		2 1	1 6	4 17		2 1		1		2 3		
Motor Vehicle Theft	F												
	M	1			2						1		
Other Assaults	F M	2	1 19	1 1	3 4	1 3	6				3		
Arson	F		19	1	4	3	O				3		
	M			1	1		1						
Forgery &	F				2								
Counterfeiting	<u>M</u>		1		2						12		
Fraud	F M		1 1		2 7		7			2	12 8		
Embezzlement	F												
	M												
Stolen Property: Buying, Receiving, Possessing					1								
Vandalism	F				1								
	M		2		5		3			1	1		
Weapons: Carrying,	F												
Possessing, etc. Prostitution &	M F		2							1			
Commercialized Vice													
Sex Offenses	F												
D 11 17 1 1	M												
Drug Abuse Violations	F M		1	$\begin{vmatrix} 3\\2 \end{vmatrix}$	9	5	8						1
Gambling	F						0						
	M												
Offenses Against Family							1						
& Children Driving Under the	M F		2		5		4		1		1		
Influence	M		21		19		11		7		2		
Liquor Laws	F	1	2		2		2						
<del>-</del>	M		2	2	10	2	1		3	2	2		
Drunkenness	F M				1								
Disorderly Conduct	F		1		2								
	M				2	1	1				1		
All Other Offenses	F	2	3		3	3	2		2	_	1		
(Except Traffic) Curfew & Loitering	M F	2	22		13	9	28		5	3	8		
Currew & Loncing	и												
Runaways	F												
	M				•			_				_	
Total	F M	1 8	21 93	5 15	39 100	4 20				2 15	17 34	0 0	
<b>Grand Total</b>		9	114	20	139	24				17	51	0	

Piscata	quis Cty. quis SP Adult	Sagadal	hoc SO Adult	Bath Juv.	PD Adult	Topsh	am PD Adult	Sagadaho Richm Juv.	oc Count ond PD Adult	y   Phipps   Juv.	burg PD Adult	MDEA Juv.	/Lq. Enf. Adult	Sagad	ahoc SP Adult
	120020	94,1	1200020	July 1	110010		114411	July	120020	Jan	11441	- Gan	124412	Jan	114411
			1				1		3						
			1		1		1								
1			2 4		1			1	3						
	2 4	3	8	2 8	4	3	2	2							
1 1	1 4		3 14	9 35	7 28	5	6	12	9						
1	4	2	2	2			4								
4	1	1	10	4	13	2	3	4	1					1	1
4	5	1	28	13	58	3		1	9					1	
					1	2	1	1							1
	2				3		1	1							
							1								
				1	1	1	2								
1 3	1 2	3	1 3	5 1 28	6 1 11	1 6 4		6	4	3					1
3		3	3		11	4		0	4	3	1				1
	1			1			1								
			1		1		2								
1	1	2	9	1 3	1 4 6	3 3	10		4				2		2
1	1	2	9	3	0	3	10		4				2		3
			2		2				2						
	1	2	8 44	1	21 51	1	7 19	1	4 9						1 9
	1	2	1 2	9 24	8 42	1 1 2		2 4				1			9
					42		3	4				1	6		
			2 15	6	12	1	1	2	1						1
	1	4	2	3	13 30	3	5	2							10
4	6	4	43	32	124	1	14		3					2	9
						4 2									
3	6	1	29	33	102	19	21	6	14	0	0	1	. 0	0	14
13 16	26 32	18 19	176 205	156 189	354 456	26 45	77 98	31 37	50 64	6	0 0	1 2	8	3 3	23 37

							Somerse	t County					
Offense Category	Sex	Somei Juv.	set SO Adult	Fairfic Juv.	eld PD Adult		egan PD Adult	Madiso	on PD Adult	Pittsfi Juv.	eld PD Adult	MDEA Juv.	/Lq. Enf. Adult
Murder & Non-negligent		Juv.	Adult	Juv.	Auuit	Juv.	Adult	Juv.	Auuit	Juv.	Auuit	Juv.	Adult
Manslaughter	M												
Manslaughter by Negligence	F M												
Forcible Rape	F M		2										
Robbery	F M					3	2						
Aggravated Assault	F M	1	7	1		1 1	1 3	4	2		1		
Burglary, Breaking & Entering	F M	5	12	2	3	2 11	4	3	10		1		
Larceny-Theft (except Auto Theft)	F M	1 7	10 24	4 12	2 6	6 22	8 26	1 9	1 15	5 10	2 4		
Motor Vehicle Theft	F M	7	5	12	2		1	2		10	1		
Other Assaults	F M	3 14	16 60	11 15	3 20	7 3	14 26	3	3 16	3 2	3 14		
Arson	F M	14	00	13	20	3	20	1	10	2	14		
Forgery &	F		-				1	1	1		1		
Counterfeiting Fraud	F		2		6		17	2	7		1		
Embezzlement	M F				8		3		1				
Embezziement	и												
Stolen Property: Buying, Receiving, Possessing	F M				2	12	1 6				1 1		
Vandalism	F M			1	1	2 7	4 10			2	2		
Weapons: Carrying, Possessing, etc.	F M			1		,		1			1		
Prostitution & Commercialized Vice	F M							1					
Sex Offenses	F M						2				3		
Drug Abuse Violations	F			1 24	5 40	3	4 22	2	1 9		1 5		2 9
Gambling	F M			24	40	6		2	9		3		9
Offenses Against Family											1		
& Children Driving Under the	F M				3		14	1	4		2		
Influence Liquor Laws	F			1	33	7	1	1	29	2 2	6		
Drunkenness	F		1	3	13	7	8	6	4	3	16	1	4
Disorderly Conduct	F				1	2	36		1	1	1		
All Od Off	M				1	11	40	5	8	1	8		
All Other Offenses (Except Traffic)	F M			6 12	18 70	18 35	14 78	3	10	5 11	8 29		
Curfew & Loitering	F M			12	, 3	21 41				2 2			
Runaways	F M					9 2							
Total	F	4	26	23	41	71	115	2	16	19	26	0	
Grand Total	M	34 38	113 139	70 93	199 240	161 232	262 377	42 44	106 122	33 52	104 130	1 1	

	Adult	Waldo Juv.	SO Adult	Belfast Juv.	PD Adult	Searsp	County ort PD Adult	MDEA/ Juv.	Lq. Enf. Adult	Wald Juv.	lo SP Adult	Washing	ashingtogton SO Adult	Cala	is PD Adult
	1						1			00.0					
	1						1			1	1				
														2	
1	1			2	2		1				2		3		4
1 4	3	1	2	7	23	8	1			5	1	4	9	12	
9	12	2	6	21	18	7	6				3		8	9	
2	5	1	2		3		1				1		7	2	
6	23	5	32	3	24	3	13				16	1	27	1	18
	1				1						1		1		1 4
	1 3				1						5 4				3 9
	1			2	1								1		1
5	2			5	4 12	6	1				4			1	5
	1		2				1				1		1		2
1				1	1 4		1								
2 2	5 48	1 1	1 15	1 6	4 39	2	1		7	7	7 43	2	1 13	1 3	11 34
	- 10	1	13		37				,	,	73		13		34
															1
1	18 98		6 32	3	12 57		0			2	7 37	2	9 58		6
1	2		5		1	2	1		5	2	1	3	2	10	9
7	12	2	11	3	9		2	1	8		5	3	14	17	22
			1		4	1					2			5	
	7 24	1	5	2	10 19		3			1	25		5 28	1	21
14	141		14	9	90	5	22			2	79	15	171	4	55
						1						1			
10	59	1	25	12	72	1	7	0	5	1	48	0	53	31	80
47 57	356 415	13 14	118 143	56 68	269 341	34 35	61 68	1	15	17 18	198	29	308 361	43 74	239

Arrests by Agency

							Vashingt						
0.00	a	Eastpo			ias PD	Bailey	ville PD	Milbr	idge PD		Lq. Enf.		
Offense Category Murder & Non-negligent	Sex	Juv.	Adult	Juv.	Adult	Juv.	Adult	Juv.	Adult	Juv.	Adult	Juv.	Adult
Manslaughter	м												
Manslaughter by	F												
Negligence	M												
Forcible Rape	F M		1				1						
Robbery	F		1				1						
	M												
Aggravated Assault	F						3						
D1 D1 0	M F	1	1		2								
Burglary, Breaking & Entering	Р М	1 2	1 3		2		2					8	8
Larceny-Theft (except	F		2		4								3
Auto Theft)	M		1		2		7		2			19	22
Motor Vehicle Theft	F M		,		1				1			1	1
Other Assaults	F		1 2		4				1			1	2
Other Assaurts	M	5	19		18		2	1	. 1			1	39
Arson	F												
	M								1				
Forgery & Counterfeiting	F M		2		2 5		1		1				2 5
Fraud	F						1		3				
Traud	M						1		8				
Embezzlement	F												
	M												
Stolen Property: Buying, Receiving, Possessing					1 1		2						6
Vandalism	F				1							1	1
v diredisiii	M		4	2					1			10	13
Weapons: Carrying,	F												
Possessing, etc.	M				1							7	4
Prostitution & Commercialized Vice	F M												
Sex Offenses	F												
	M											2	1
Drug Abuse Violations	F	_	1		1		6				5		1
C 11'	<u>M</u>	2	3		13		8		1		18		21
Gambling	F M												
Offenses Against Family							1						
& Children	M		1										
Driving Under the	F				3		4		-				1
Influence Liquor Laws	M F		6	1	13		8		5	2	3	1	25 1
Liquoi Laws	M	5	3	3	2	1	5		1	1		4	18
Drunkenness	F												
	M												
Disorderly Conduct	F M	2 2	1		4		1						2
All Other Offenses	F		1		3		3			-	1	1	5
(Except Traffic)	M	6	26	1	28	3					•	16	76
Curfew & Loitering	F												
	M			1						-			
Runaways	F M												
Total	F	3	7	1	18	0	21	0	4	2	9	2	17
	M	22	71	7	92	4	50	1	. 22	1	26	69	240
<b>Grand Total</b>		25	78	8	110	4	71	1	26	3	35	71	257

3 2 1 3 2 2 3 3 3 2 2 3 4 5 3 1 4 5 4 1 5 1 1 1 1 9 4 16 10 8 8 8 22 2 44 28 2 2 1 1 1 1 1 1 1 1 1 1 1 1 1 1 1 1	York Juv.	SO Adult	Biddefo Juv.	ord PD Adult	Kittery Juv.	PD	OOB Juv.	York ( PD Adult	Saco	PD Adult	Sanford Juv.	d PD Adult	Berwick	k PD Adult	Eliot Juv.	t PD Adult
1	ouv.	Tuur	Jui.	- I a di I	ou.	Tuurt	ouv.	Tuuit	9471	- Idair	9411	Tuur	ouv.	Tuuit	ou	Traure
1																
The color of the																
1		3		2								3		2		
1			2	1		3					3	2				
66         2         1		6	1				2		3	1		2				
4       15       11       19       4       16       10       8       8       8       22       24       28       2       2         13       34       53       15       21       6       17       38       38       34       49       2       1         11       10       4       3       2       2       2       1       1       1       1       1         8       31       13       95       8       7       7       20       12       24       10       27       1       4       1         17       128       37       214       1       20       12       92       25       76       26       112       10       27       2         3       2       2       2       2       2       2       5       1       2       1       1       1	6	2	1	1			1	1	1	1	_					
4       3       2       1       4       1       1       1       1       1       1       1       4       1					4									2		
11				53	15	21	6		38	38			2	1		
17	11	10	4		2			1				1				
2     2     2     2     2     5     1       1     31     2     2     1     2     5     4     6       2     2     1     5     4     6     3     1     1     1     3     1     1       2     2     1     1     1     6     1     6     1     2     1     1     1     1     1     1     2     1     1     1     1     1     2     1     1     1     1     2     4     2     2     1     1     1     1     2     4     4     2     2     1     1     1 </th <td></td> <td></td> <td></td> <td></td> <td>1</td> <td></td> <td>1 5</td>					1											1 5
2     2     2     2     2     5     1       1     31     2     2     1     2     5     4     6       2     2     1     5     4     6     3     1     1     1     3     1     1       2     2     1     1     1     6     1     6     1     2     1     1     1     1     1     1     2     1     1     1     1     1     2     1     1     1     1     2     4     2     2     1     1     1     1     2     4     4     2     2     1     1     1 </th <td>3</td> <td></td> <td></td> <td></td> <td></td> <td></td> <td>1</td> <td></td> <td></td> <td></td> <td></td> <td></td> <td>1</td> <td></td> <td></td> <td></td>	3						1						1			
1       31       2       2       1       2       4       5         2       2       1       3       2       1       1       5       4       6         2       2       1       1       1       1       1       3       1       1         7       4       3       9       2       1       6       1       6       2       13       1       1         20       8       11       30       6       6       6       28       17       17       21       34       3       1       1         3       3       2       1       1       1       1       2       4       2       2         2       1       3       1       1       1       2       4       2       2         2       1       3       1       2       4       2       2       1       1       1       2       4       2       2         2       1       3       1       2       1       1       1       2       4       2       2         1       1       2       1 <t< th=""><td></td><td>2</td><td></td><td></td><td></td><td>2</td><td></td><td>2</td><td></td><td>2</td><td>_</td><td>1</td><td></td><td></td><td></td><td></td></t<>		2				2		2		2	_	1				
2       2       2       1       1       1       1       1       1       1       3       1       1         2       2       7       3       2       2       5       1       3       1       4       3       1       1         20       8       11       30       6       6       6       6       28       17       17       17       21       34       3       1       1         3       3       2       1       1       1       1       2       4       2       2       2       1       1       2       4       2       2       2       1       1       2       4       2       2       2       1       1       2       4       2       2       2       1       1       5       2       7       1       1       1       2       4       2       2       2       1       1       1       2       4       2       2       2       1       1       1       2       4       2       2       1       1       1       2       4       2       2       1       1       1	1	31		2			2	1		2		5				
7       4       3       9       2       1       6       1       6       2       13       1       1         20       8       11       30       6       6       6       28       17       17       21       34       3       1       1         3       3       2       1       1       1       2       4       2       2         2       1       3       13       1       2       4       2       2         2       1       3       13       2       2       1       1       5       2       7       1       1         11       28       7       56       2       11       24       12       42       12       56       3       5       1         1       12       1       1       2       4       2       2       1       1       1       2       4       2       2         1       14       1       2       1       11       2       4       2       7       1       1       1       1       1       1       1       1       1       1       1		36	1	3		2		1		5	4	6				
7       4       3       9       2       1       6       1       6       2       13       1       1         20       8       11       30       6       6       6       6       28       17       17       21       34       3       1       1         3       3       2       1       1       1       2       4       2       1         8       4       6       1       1       1       5       2       7       1       1       1       2       4       2       1       1       1       2       4       2       1       1       1       2       4       2       2       1       1       1       5       2       7       1       1       1       2       4       2       2       1       1       1       2       4       2       2       1       1       1       2       4       2       2       1       1       1       2       4       2       1       1       1       2       4       2       1       1       1       2       3       5       1       1       1	2			1				1		1	1	2				
20     8     11     30     6     6     6     28     17     17     21     34     3     1     1       3     3     2     1     1     2     4     2     1       8     4     6     1     1     1     2     4     2       2     1     3     13     2     2     1     1     5     2     7     1     1       11     28     7     56     2     11     24     12     42     12     56     3     5     1       2     14     2     2     1     18     2     43     13     7     7     1       14     4     2     1     18     2     43     13     7     7     14     2       1     47     1     88     54     1     58     5     158     2     70     2     14     2       3     1     4     56     1     14     9     28     3     8     3     16     4     2       3     4     32     2     5     4     8     5     1     2     8     1	7	4	3	9				6		6	2	13	1	1		
8     4     6     1     1     2     4     2       2     1     3     13     2     2     1     1     5     2     7     1     1       11     28     7     56     2     11     24     12     42     12     56     3     5     1       2     14     2     2     1     18     2     43     13     7     7     2     14     2       1     47     1     88     54     1     58     5     158     2     70     2     14     2       2     3     23     3     2     3     10     2     1     1     1     1     1     2     14     2       3     4     32     3     3     10     2     3     8     3     16     4     2       3     4     32     5     4     8     1     2     8     1     1     3       4     13     67     2     12     2     28     5     8     2     53     1     3       4     13     67     2     12     2     2	20		11										3	1	1	
8     4     6     1     1     2     4     2       2     1     3     13     2     1     1     5     2     7     1     1       11     28     7     56     2     11     24     12     42     12     56     3     5     1       2     14     2     2     1     18     2     43     13     7     7     2     14     2       1     47     1     88     54     1     58     5     158     2     70     2     14     2       2     3     2     3     10     2     1     1     1     1     1     2       3     4     32     3     10     2     3     1     1     1     1       3     4     32     5     4     8     1     2     8     1     1     3       4     13     67     2     12     2     28     5     8     2     53     1     3       4     13     67     2     12     2     28     5     8     2     53     1     3       <		3	3	2		1					1	2				4
2     1     3     13     2     2     11     24     12     42     12     56     3     5     1       11     28     7     56     2     11     24     12     42     12     56     3     5     1       2     14     2     2     1     18     2     43     13     7     7       1     47     1     88     54     1     58     5     158     2     70     2     14     2       3     1     4     56     1     14     9     28     3     8     3     16     4     2       3     4     32     5     4     8     1     2     8     1     1     3       11     19     32     155     7     18     35     2     33     9     44     1     9       20     101     71     570     2     13     32     158     20     103     54     263     19     63		3				1					1					
2     1     3     13     2     2     11     24     12     42     12     56     3     5     1       2     1     1     2     1     18     2     43     13     7     13     7       1     47     1     88     54     1     58     5     158     2     70     2     14     2       3     1     4     56     1     14     9     28     3     8     3     16     4     2       3     4     32     5     4     8     1     2     8     1     3       11     19     32     155     7     18     35     2     33     9     44     1     9       20     101     71     570     2     13     32     158     20     103     54     263     19     63       7     9     7     7     7     7     7     1     1     1     1     9       28     1     1     8     1     1     2     8     1     1     9     1     1     9																
11     28     7     56     2     11     24     12     42     12     56     3     5     1       2     1     14     2     1     18     2     43     13     7     7       1     47     1     88     54     1     58     5     158     2     70     2     14     2       3     1     4     56     1     14     9     28     3     8     3     16     4     2       3     1     4     56     1     14     9     28     3     8     3     16     4     2       3     4     32     5     4     8     5     8     2     53     1     3       11     19     32     155     7     18     35     2     33     9     44     1     9       20     101     71     570     2     13     32     158     20     103     54     263     19     63       7     9     7     7     7     7     7     1     1     1     1     1     1     1     1     1     1     1	2		3			6	2		1							2
14       2       15       38       22       1 18       2 43       13       7       7       2       14       2         1 47       1 88       54       1 58       5 158       2 70       2 14       2         2 3 23       1 2 3 10       2 1 1 1 1 1       1       1       1       1       1         3 1 4 56       1 14       9 28       3 8 3 16       4 2       2       1       1       1       1       1       1       1       1       1       1       1       1       1       2       1       1       1       1       2       1       1       1       1       2       1       1       1       1       2       1       1       1       1       2       1       1       1       1       2       8       1       1       2       8       1       1       3       1       3       1       3       4       4       2       2       1       3       1       3       3       1       3       1       3       3       1       3       1       3       3       1       3       3       1       3       3	11		7			2	11				12		3		1	19
14       2       15       38       22       1 18       2 43       13       7       7       2       14       2         1 47       1 88       54       1 58       5 158       2 70       2 14       2         2 3 23       1 2 3 10       2 1 1 1 1 1       1       1       1       1       1         3 1 4 56       1 14       9 28       3 8 3 16       4 2       2       1       1       1       1       1       1       1       1       1       1       1       1       1       2       1       1       1       1       2       1       1       1       1       2       1       1       1       1       2       1       1       1       1       2       1       1       1       1       2       8       1       1       2       8       1       1       3       1       3       1       3       4       32       1       2       8       2       53       1       3       3       1       3       3       1       3       3       1       3       1       3       3       1       3       3       1																
15       38       22       1 18       2 43       13       7       2 14       2         1 47       1 88       54       1 58       5 158       2 70       2 14       2         2 3 23       1 2 3 10       2 1 1 1 1 1 1 1 1 1 1 1 1 1 1 1 1 1 1 1												1				
3     1     4     56     1     14     9     28     3     8     3     16     4     2       3     4     32     5     4     8     1     2     8     1     3       4     13     67     2     12     2     28     5     8     2     53     1     3       11     19     32     155     7     18     35     2     33     9     44     1     9       20     101     71     570     2     13     32     158     20     103     54     263     19     63       7     9     7     28     7     2     28     8     2     2     2     2     2       6     1     8     8     8     8     8     8     8     1     1     1	1	15	1	38							2		2		2	25 54
3     4     32     5     4     8     1     2     8     1     3       4     13     67     2     12     2     28     5     8     2     53     1     3       11     19     32     155     7     18     35     2     33     9     44     1     9       20     101     71     570     2     13     32     158     20     103     54     263     19     63       7     9     7     7     7     7     2     2     2       6     1     8     8     1     2     8     1     1		2	3	23		2	3	10	2		1	1	1			1
4     13     67     2     12     2     28     5     8     2     53     1     3       11     19     32     155     7     18     35     2     33     9     44     1     9       20     101     71     570     2     13     32     158     20     103     54     263     19     63       7     9     7     7     7     28     7     2     1       6     1     8     8     8     8     8     1     1	3	1	4	56	1	14	9	28	3	8	3	16	4	2		
4     13     67     2     12     2     28     5     8     2     53     1     3       11     19     32     155     7     18     35     2     33     9     44     1     9       20     101     71     570     2     13     32     158     20     103     54     263     19     63       7     9     7     7     7     28     7     2     1       6     1     8     8     8     8     8     1     1		2	Α	22		5	A	0		1	2	0		1		
20         101         71         570         2         13         32         158         20         103         54         263         19         63           7         9         7         7         28         7         2         2         2         1		4	13	67	2	12	2	28		8	2	53		3		
7 7 28 228 2 2 1 1 8 1 1 1 1 1 1 1 1 1 1 1					2		18 32									
7 28 2 2 1 1 8 1 1 1 1 1 1 1 1 1 1 1 1 1									7							
					1				,							
	46				8	65	78				51	142			3	29
141     461     216     1,185     30     161     98     463     140     470     174     691     46     121     7       187     589     294     1,578     38     226     176     575     169     607     225     833     49     145     10			216 294	1,185 1,578												82 111

							York (	County					
0.00	a				sport PD		wick PD	Oguno	quit PD		wick PD		ls PD
	Sex	Juv.	Adult	Juv.	Adult	Juv.	Adult	Juv.	Adult	Juv.	Adult	Juv.	Adult
Murder & Non-negligent Manslaughter	M												
Manslaughter by Negligence	F M												
Forcible Rape	F M												
Robbery	F M												
Aggravated Assault	F M				1		1		1		1		2 11
Burglary, Breaking & Entering	F M	1	2	3		1	3		2		-	12	1 10
Larceny-Theft (except Auto Theft)	F M	1 4	2 6	1 4	2	1			8		3	2 12	7 20
Motor Vehicle Theft	F	2	0	4	12	1				1			
Other Assaults	F	4	9		2				2	1	1	5	3
Arson	F	8	26	1	4	1	2		4	1	8	5	19
Forgery &	F											1	3
Counterfeiting Fraud	M F		1		3						1		1
Embezzlement	M F	2	3		1								1
	M												
Stolen Property: Buying, Receiving, Possessing			1								2	3	3
Vandalism	F M	5	1		3			1	1	5	4	1 3	1 12
Weapons: Carrying, Possessing, etc.	F M		2				2						
Prostitution & Commercialized Vice	F M												
Sex Offenses	F		4		1						2		
Drug Abuse Violations	F		1	_	1				5	1	1	1	3
Gambling	M F	7	10	2	7	2	5		17	1	9	3	26
Offenses Against Family	M F												
& Children Driving Under the	M F		11		5				8		1		7
Influence	M		20		8		9		41	1	8		40
Liquor Laws	F M	3	1 7	2	4		5	1 2	9 18	1	5	3 10	3 6
Drunkenness	F M												
Disorderly Conduct	F M	3	3		2						1	1	1 1
All Other Offenses	F	4	28		5		2		14	1	5	4	13
(Except Traffic)	M	14	101		25	2	22	2	58	7	26	16	86
Curfew & Loitering	F M												
Runaways	F M											1	
Total	F M	11 51	52 187	1 12		0 7	2 49	2 4		2 17	8 72	18 70	45 235
<b>Grand Total</b>		62	239	13		7		6		19	80	88	280

			York (								County	Totals			
York 1		Buxton		MDEA/Lo	q. Enf.			Andros		Aroos		Cumbe		Fran	
Juv. A	Adult	Juv. A	Adult	Juv. A	Adult	Juv.	Adult	Juv.			Adult		Adult		Adult
	2						2	0	0 1	0	0	0	0 2	0	0 1
								0	0	0	0	0	0	0	0
		1						0 4	0 28	0	0 5	0 4	0	0	0
		1						0	3	0	0	1	1	0	0
	1							7	21 8	0	7	9 5	35 15	0	0
	5		1			1	7	10 27	35 13	5	25 2	10 16	83	3	3
4	2	6	3			20	15	100	83	61	68	44	113	22	26
2 10	1 30	7	2 8			1 9	16	119 254	125 333	31 116	89 171	273 271	280 567	14 61	15 64
		2	2			1 3	5	7 24	1 13	10 19	5 25	11 19	4 25	3 7	0 9
6	8 30	1	4 16			7 9	21 63	58 98	162 580	30 67	62 236	39 86	156 712	20 30	42 125
0	30	U	10			7	03	1	1	0	1	1	2	2	2
								4	16 5	0	3 15	6	3 14	1	3
	1		1				1	8	27	0	12	0	25	0	16
	3 1		1 1				2	3	50 77	0	18 19	5 2	15 34	1 2	37 53
								0	2	0	0	0	0	0	0
								2	5	0	0	2	7	0	0
7	2		2				1	11 15	31 18	6	14	14	24 15	5	2 4
25	6	2						84	131	43	36	70	121	34	34
		1				1	8	0 12	2 34	0 2	3 11	0 12	0 71	0	0 2
								1 0	6 26	0	1 1	0 1	2 15	0 0	$\begin{bmatrix} 0 \\ 0 \end{bmatrix}$
		1 2					1	0 7	0 44	1 10	2 23	0 3	0 27	0 4	0 4
1 10	1 19	1	1 7	2	18 81	1 11	21 135	3 72	76 432	4 31	14 142	11 91	84 573	2 30	21 149
10	19	1			01	11	133	0	0	0	0	0	0	0	0
								0	12	0	0 2	0	20	0	0 2
1	22		7			1	25	3	86	0	7	1 4	112	0	3 26
4	66		25			2	145	6	438	18	413	11	1,050	6	168
10 25	8 51	1	1	2 1	7 16	4	4 28	30 52	31 153	12 41	50 164	20 50	54 333	7 30	21 69
							1	0	0 1	0	1 1	0	0	0	4 0
2	2							18 22	117 288	6	21 74	7 14	57 294	0	4 15
5	22	2	5		1	7	35	107	504	45	210	88	658	10	67
20	82	10	25			39	282	265 44	1,549 0	201	612	221	3,241	60	249
1		1.1				4		92	0	1 2	0	74	0	0	0
2		11 13				4 6		103 29	0 0	4	0 0	74 37	$0 \\ 0$	12 4	0
30 106	67 299	15 52	23 89	4 1	26 97	22 105	106 714	549 1,167	1,251 4,428	155 633	606 2,063	563 979	1,629 7,482	77 306	248 998
136	366	67	112	5	123	127	820	1,716	5,679	788	2,669	1,542	9,111	383	1,246

Arrests by Agency

							County	Totals					
0.00	~	Hand		Kenn		Kn	ox	Line		Oxf		Penol	
Offense Category	Sex	Juv.	Adult	Juv.	Adult	Juv.	Adult	Juv.	Adult	Juv.	Adult	Juv.	Adult
Murder & Non-negligent Manslaughter	F M	0	0	0	0	0	0 2	0 0	0	0	$\begin{bmatrix} 0 \\ 0 \end{bmatrix}$	0	$\begin{bmatrix} 0 \\ 4 \end{bmatrix}$
Manslaughter by Negligence	F M	0	0	0	0	0	0	0	0	0	0	0	0
Forcible Rape	F	0	0	0	0	0	0	0	0	0	0	0	0
Robbery	M F	0	0	0	<u>4</u> 0	0	6	0	0	0	0	2	1
Aggravated Assault	M F	0	6	6	2	1	1	0	0	3	3 2	7	6
	M	4	15	11	30	3	12	1	9	1	9	8	22
Burglary, Breaking & Entering	F M	4 15	1 15	6 81	9 80	1 28	8 26	2 22	0 6	5 32	3 19	2 78	8 81
Larceny-Theft (except Auto Theft)	F M	26 45	32 91	87 159	125 229	17 79	40 79	9 21	15 18	20 49	19 55	136 236	165 300
Motor Vehicle Theft	F	1	2	5	5	0	0	2	1	5	0	7	4
Other Assaults	M F	5 8	9 27	16 44	20 148	13	36	5	13	14	10 60	23 25	34 147
	M	17	130	91	457	22	114	12	55	41	164	88	607
Arson	F M	$0 \\ 0$	0	0 5	0 3	1 0	0 2	$\begin{bmatrix} 0 \\ 0 \end{bmatrix}$	1 6	0	0 1	1 5	$\begin{bmatrix} 1 \\ 0 \end{bmatrix}$
Forgery & Counterfeiting	F M	0	2 8	2 6	11 17	0 4	11 6	0	0	0	2 1	1 8	11 20
Fraud	F	2	21	0	87	0	5	0	4	0	5	2	75
Embezzlement	M F	0	22	7	141	0	0	0	8	0	0	0	89
	M	0	0	0	0	0	0	0	0	0	0	0	4
Stolen Property: Buying, Receiving, Possessing	F M	0	1 6	0 14	5 24	1 7	6 8	0	0 3	0	0 5	0 10	6 20
Vandalism	F M	2 28	7 35	8 95	20 121	2 19	12 52	0 6	0 10	1 11	2 16	8 63	27 123
Weapons: Carrying,	F	0	0	0	2	0	1	0	1	0	1	03	0
Possessing, etc. Prostitution &	M F	0	7	0	11	7	5	0	0	0	12	5	12
Commercialized Vice	M	0	0	0	1	0	0	0	0	0	0	0	1
Sex Offenses	F M	0 1	0 5	2 5	0 27	0	0 5	0 0	0 3	0	0 11	0 10	0 21
Drug Abuse Violations	F M	2 29	19 73	11 46	55 309	6 33	34 165	1 16	8 58	0 15	11 74	13 60	55 366
Gambling	F	0	0	0	0	0	0	0	0	0	0	0	0
Offenses Against Family	M F	0	0	0	10	0	2	0	0 2	0	0 2	0	0
& Children	M	0	1	0	33	1	34	0	22	0	6	0	10
Driving Under the Influence	F M	0 5	55 191	1 11	151 651	0 4	69 262	0 3	33 119	1 4	45 206	3 8	164 674
Liquor Laws	F M	16 37	31 109	43 87	106 265	15 33	28 109	0 5	5 6	3 4	5 20	14 39	65 164
Drunkenness	F	0	0	1	0	0	0	0	0	0	1	0	1
Disorderly Conduct	M F	0 4	1 12	6	33	3	16	0	3	0	1 11	6	39
	M	10	52	22	107	6	67	0	7	1	51	10	182
All Other Offenses (Except Traffic)	F M	9 35	51 271	19 96	276 988	27 94	181 612	6 21	27 142	23 47	66 337	83 231	261 1,399
Curfew & Loitering	F M	0	0	8 5	0	0	0	0	0	0	0	0	0
Runaways	F	2	0	5	0	9	0	0	0	9	0	1	0
	M	2	0	2 254	1.054	4	0	0	112	3	0	205	1.025
Total Grand Total	F M	76 237 313	267 1,048 1,315	254 766 1,020	1,054 3,521 4,575	97 347 444	451 1,580 2,031	25 113 138	113 481 594	83 219 302	235 1,002 1,237	305 895 1,200	1,035 4,140 5,175

					County							State 7	
Piscata Juv.	aquis Adult	Sagad Juv.	ahoc Adult	Some Juv.	erset Adult	Wal Juv.	do Adult	Washi Juv.	ngton Adult	Juv.	rk Adult	Ma Juv.	ine Adult
0	Addit	<b>Juv.</b> 0	Auuit 0	0	Auuit 1	<b>Juv.</b> 0	Auuit 1	<b>Juv.</b> 0	Auuit 0	<b>Juv.</b> 0	Auuit 0	<b>Juv.</b> 0	2
0	0	0	0	0	0	0	0	0	0	0	4	1	15
0	0	0	0	0	0	0	0	0	0	0	0	0	0
0	0	0	0	0	0 3	0	0	0	0	0	0 10	0 13	0 92
0	0	0	5	0	0	0	0	0	0	2	0	5	6
0	0	0	1	3	2	0	0	0	0	3	6	36	80
1 7	7 14	0	2 8	1 8	1 14	$0 \\ 0$	0 5	2 0	3 7	1 8	10 53	24 79	76 344
2 5	11 30	2 16	0 16	2 22	0 33	2 16	0 6	1 18	4 26	9 104	8 103	89 664	78 731
2	11	9	25	21	24	7	24	12	35	68	124	851	1,148
7	27	53	54	69	87	30	33	28	84	189	316	1,667	2,508
0	0	2 4	0 9	0 9	3 10	0 1	1 2	0 3	2 3	10 34	5 24	63 173	33 208
2	5	9	28	26	44	0	11	1	17	69	260	363	1,218
10	37	19	110	43	159	11	85	8	124	167	846	810	4,541
0	0 2	0 0	0 1	0 1	0 1	$0 \\ 0$	0 0	0	0 1	0 5	$0 \\ 0$	6 29	8 44
0	2	2	1	1	1	0	0	0	7	1	10	14	95
0	4	1	1	2	8	0	2	0	18	5	17	34	182
0 2	15 23	0 0	3 1	0	32 15	0	6 4	0	7 18	3 7	47 62	16 23	427 571
0	0	0	0	0	0	0	0	0	0	0	0	0	3
0	0	0	0	0	0	0	0	0	0	0	0	0	7
0	1 0	1 6	1 8	0 12	2 10	$0 \\ 2$	0 1	0	4 8	3 18	8 50	9 108	46 214
1	2	7	2	4	4	0	4	1	1	16	27	75	148
4	13	44	20	14	15	11	17	13	23	125	151	664	918
0	0	0	0 1	0 1	0 2	0	0 4	0 7	0 8	0 6	0 24	0 61	10 210
0 0	0	0 0	0	0	0	0	0	0	0	0 0	0	1 1	9
0	0	0	0	0	0	0	1	0	0	1	0	4	3
3	9	0 4	4	6	5 18	1 2	5 12	1	26	16	34 81	51 85	219 527
8	20	8	34	34	133	16	105	7	111	94	548	590	3,292
0	0	0	0	0	0	0	0	0	0	0	0	0 1	0 1
0	0	0	2	0	0	0	0	0	1	0	4	3	60
0	1	0	5	0	1	0	0	0	2	0	20	3	343
0	13 61	1 4	41 132	1 4	41 204	0 7	25 134	0 6	23 149	5 21	267 905	21 118	1,397 5,757
1	6	13	9	4	12	0	13	13	16	27	71	218	523
0	18	31	53	27	58	0	35	34	73	76	266	558	1,895
0	1	0	1	0 1	1	0	0	0	0	0	1	1 10	10
0	3	0	15	2	38	1	7	7	1	13	59	74	436
3	12	9	31 47	17 29	64 64	3	16	3	20	28 96	184 432	153 555	1,456 2,970
18	82	39	193	75	328	16	52 205	1 45	62 370	328	1,978	1,792	12,556
0	0	0 0	0	23 43	0	0 1	0	0 2	0	7 17	0	82 164	$\begin{bmatrix} 0 \\ 0 \end{bmatrix}$
0	0	4	0	9	0	0	0	0	0	54	0	284	0
15	0	5 <b>60</b>	100	120	205	0	157	0	0 <b>209</b>	37	1 412	133	0 220
71	97 343	241	180 688	129 388	285 1,153	15 121	157 661	39 176	1,048	401 1,277	1,413 5,602		9,230 36,238
86	440	301	868	517	1,438	136	818	215	1,257	1,678	7,015	10,779	45,468

Arrest Data

	<u> </u>	State Arres	303 1777	( <i>by</i> 11gc	unu sen	<i></i>		
Classification of Offenses	Sex	10 and under	11–12	13–14	15	16	17	Tota <18
Murder and	F	_	_	_	_	_	_	
Non-negligent Manslaughter	M					1		
Manslaughter by Negligence	F	_	_	_			_	
Equalita Dana	M F							
Forcible Rape	г М	_	1	3	5	3	1	1
Robbery	F			1	2	1	1	
Robbery	M	3	1	5	8	5	14	3
Aggravated Assault	F	_	_	6	7	2	9	2
	M	1	4	15	19	19	21	7
Burglary, Breaking and Entering	F	6	14	32	12	14	11	8
	M	14	27	154	154	165	150	66
Larceny-Theft (except Auto Theft)		8	63	276	179	166	159	85
	M	38	142	419	293	375	400	1,66
Motor Vehicle Theft	F	_	2 4	25 28	11 37	13 58	12 46	6 17
Other Assoults	M F	4	33	104	91	60	71	36
Other Assaults	Р М	27	33 84	199	151	154	195	81
Arson	F	1	1	1		2	1	01
1 110011	M	4	6	12	2	1	4	2
Forgery and Counterfeiting	F	1		1	2	3	7	1-
	M	_	_	6	9	10	9	3
Fraud	F	_	1	2	3	3	7	1
	M	1			3	11	8	2
Embezzlement	F	_	_	_	_		_	•
	M							(
Stolen Property: Buying,	F			2	2	1	4	10
Receiving, Possessing	M F	1 4	4	36 16	21 16	25 15	21 20	10 7
Vandalism	Р М	28	77	164	121	140	134	66
Weapons: Carrying,	F			—				
Possessing, etc.	M	1	4	15	10	13	18	6
Prostitution and	F	_				1	_	
Commercialized Vice	M	_	_		_	_	1	
Other Sex Offenses	F	_	_	2		2	_	
	M	3	9	19	9	5	6	5
Drug Abuse Violations	F		1	17	22	24	21	8.
	M	4	10	68	81	182	245	59
Gambling	F	_	_	_	_		_	•
020	<u>M</u>	<u> </u>				1		
Offenses Against Family and Children	F M	1		1	_	_	1 3	
Driving Under the Influence	F			1		6	11	2
Diving Onder the influence	г М	5	_	1	3	26	83	11
Liquor Laws	F		3	44	32	70	69	21
<b>11</b>	M	3	4	48	52	166	285	55
Drunkenness	F	_	_	_	_	1	_	
	M			4	1	1	4	1
Disorderly Conduct	F		_	18	18	8	30	7
	M	_	10	26	26	43	48	15
All Other Offenses	F	6	24	160	115	137	113	55
(Except Traffic)	<u>M</u>	27	97	321	329	450	568	1,79
Curfew and Loitering	F	_	3	20 55	22 34	23	14 36	8 16
Dunawaya	M F	3	2 14	142	59	37 43	36 23	16 28
Runaways	F M	3 1	2	34	39 37	43 37	23 22	28 13
Grand Total		198	651	2,503	1,998	2,523	2,906	10,77
Total Female		37	163	2,303 871	593	2,323 595	584	2,84
Total Male		161	488	1,632	1,405	1,928	2,322	7,93

				To	tal S	tate 1	Arres	sts 19	99 (l	by Ag	ze an	d Sex	r)				
18	19	20	21	22	23	24	25– 29	30- 34	35– 39	40– 44	45– 49	50- 54	55- 59	60– 64	65+	Total >18	Grand Total
			_				1		_		_		1			2	2
		1	1				3	1	7	1	1					15	$\frac{16}{0}$
	_	_	_	_	_	_	_	_	_	_	_	_	_	_	_	0	0
7	7	7		 6			10	10	 16	8	3	_ 1	3	_ 1		0 92	0 105
	_	1	_	1	_	_	2		1	1	_	_				6	11
	11	14	1 2	5	2	3	11	6 16	6 14	6	5	2		<u> </u>		80 76	116
29	27	22	22	12	20	10	53	38	43	35	13	11	4	2	3	344	423
6 152	7 106	11 68	6 66	2 33	5 25	1 19	7 81	7 47	7 45	15 46	39	1 1	1 1		2	78 731	167 1,395
119	95	68	51	42	36	39	144	128	165	78	66	48	25	17	27	1,148	1,999
$\frac{430}{2}$	327 7	211	151	108	69	62	295 2	236 7	207	159	80	60	46	28	39	2,508	4,175
46	36	17	13	10	5	6	23	16	10	13	9	_	_	1	3	208	381
85 227	58 199	70 191	64 180	45 166	34 174	54 184	197 693	220 734	169 727	118 536	54 239	20 138	15 75	7 42	8 36	1,218 4,541	1,581 5,351
2			1	_	_			2	1	2	_	_	_	——————————————————————————————————————	_	8	14
$\frac{3}{9}$	7	9 8	2 4	3 2	2		20	20	12	1 7	2 2	1	1		5	95	73 109
11	21	14	14	11	7	9	35	18	20	12	6	3	1			182	216
18 34	22 36	19 19	21 27	26 27	16 25	11 22	85 78	59 87	70 76	41 54	17 36	13 17	6 8	2 6	1 19	427 571	443 594
							1		1		1		_			3/1	3)4
$\frac{-}{3}$	10	1 4		1 2	1 2		1 4	1 4	6	6	3					7 46	7 55
36	35	25	13	12	7	4	31	21	11	12	3	3	1	_	_	214	322
20 153	15	11 85	9 55	5	4	6	18	22	17 82	8 42	8 22	3 14	 9	1	1	148	223
	90	1	1	49	52	40	136	81	1	1				3	5	918	1,582
25	18	13	12	4	8	7	22	25	18	24	11	15	4	3	1	210	271
_	_	1 1	1	_	1	1	4	2 6	3 5	1 8	2 4	3	4	5	1	9 44	10 45
1			_	1	1		23				— 19			_	_	3	7
$\frac{12}{50}$	43	30	34	11 27	20	21	80	33 67	71	47	21	13	8		9	219 527	612
391	374	284	213	158	137	116	477	379	339	228	118	52	14	9	3	3,292	3,882
_	1	_	_	_	_	_	_	_	_	_	_	_	_	_	_	0 1	0 2
3		5	2	4	2	1 7	7	11	6 47	15	3			_	1 3	60	63
	35	37	35	39	48	47	206	69 222	288	203	32 94	62	29	12	8	343 1,397	346 1,418
179	226	184	237	207	214	181	830	816	857	723	453	328	147	79		5,757	5,875
157 450	160 489	121 434	18 85	7 44	5 34	4 29	11 71	11 65	17 54	7 54	3 47	1 18	9		1 7	523 1,895	741 2,453
2	2	1	_	_	_	_			2		_			_	_	7	8
19	26	28	26	20		26	66	63	60	36	23	1 14	7			10 436	<u>20</u> 510
93	101	88	118	76	63	61	249	193	174	120	67	25	13	6	9	1,456	1,609
135 868	202 845	188 795	163 735	150 580	133 497	125 495	473 2,029	438 1,680	444 1,587	240 1,102	144 638	56 359	47 168	11 75		2,970 12,556	3,525 14,348
											_	_	_		_	0	82
																0	164 284
					—						_	_	_	_	_	0	133
	3,669		2,404							4,101			657	327			56,247
668 3.173	696 2.973	612 2.501	440 1.964	375 1,534	326 1.361		1,337 5,210			834 3.267	447 1.844	236 1.077	133 524	56 271			12,073 44,174
3,173	4,713	<i>2,3</i> 01	1,704	1,334	1,501	1,201	J,410	7,304	7,3/0	J,4U1	1,044	1,077	344	4/1	J <b>++</b> .	20,430	77,1/4

Ten-Year Arrest Data

Classification of Offenses	Sex	'99 Adult	'99 Juv.	'98 Adult	'98 Juv.	'97 Adult	'97 Juv.	'96 Adult	'96 Juv.
Murder and	F	2	0	2	0	0	0	0	0
Non-negligent Manslaughter	M	15	1	16	1	10	2	21	1
Manslaughter by Negligence	F M	0 0	0	0 4	0	0	1 0	0 3	0
Forcible Rape	F	0	0	0	0	0	0	0	1
	M	92	13	57	15	61	20	59	17
Robbery	F	6	5	7	1	7	3	14	10
Aggravated Assault	M F	80 76	36 24	104 83	34 29	110 69	59 12	86 85	74 23
Aggravateu Assautt	M	344	79	451	88	340	92	405	106
Burglary, Breaking and Entering	F	78	89	71	108	63	79	59	108
To the Co. ( ) A ( TO C)	M	731	664	754	749	861	849	956	995
Larceny-Theft (except Auto Theft)	F M	1,148 2,508	851 1,667	1,091 2,379	999 1,967	1,099 2,489	1,044 2,290	1,118 2,644	1,077 2,343
Motor Vehicle Theft	F	33	63	23	40	31	39	27	35
	M	208	173	222	177	232	231	250	213
Other Assaults	F M	1,218	363	1,186 4,493	373	1,120	368 860	1,001 4,696	388
Arson	F	4,541	810	3	849 5	4,561	10	4,696	905
	M	44	29	28	40	23	107	45	83
Forgery and Counterfeiting	F	95	14	104	12	66	16	55	20
 Fraud	M F	182	34	160	40	143	25	145	23
rraud	г М	427 571	16 23	595 549	8 18	519 539	8 29	587 743	30
Embezzlement	F	3	0	2	0	4	0	8	0
	M	7	0	3	0	9	0	6	0
Stolen Property: Buying, Receiving, Possessing	F M	46 214	9 108	60 230	35 102	36 202	13 128	40 261	21 117
Vandalism	F	148	75	146	84	128	100	142	87
	M	918	664	892	756	892	754	894	858
Weapons: Carrying, Possessing, etc.	F	10	0	21	3	18	4	10	1
Prostitution and Commercialized Vice	M E	210	61	265 15	70	282 18	68	214	87
Prostitution and Commercianized Vice	м	44	1	79	1 0	81	0	28	4
Sex Offenses (except Forcible Rape	F	3	4	7	4	13	3	5	0
and Prostitution)	M	219	51	230	49	208	65	237	76
Drug Abuse Violations, Grand Total	F M	527 3,292	85 590	534 3,416	99 590	469 3,027	96 604	430 2,920	95 641
Gambling Total	F	0	0	0,410	0	0	0	1	041
	M	1	1	1	0	0	0	2	0
Offenses Against Family and	F	60	3	60	2	31	1	36	1
Children Driving Under the Influence	M F	343 1,397	21	225 1,411	36	151	44	173 1,347	31
Driving Olider the influence	M	5,757	118	6,439	121	6,048	115	6,549	123
Liquor Laws	F	523	218	463	231	419	216	376	223
	M	1,895	558	1,865	605	1,670	483	1,685	547
Drunkenness	F M	7 10	1 10	4 9	13 7	3 9	7 5	2 17	7 9
Disorderly Conduct	F	436	74	438	62	421	66	378	66
	M	1,456	153	1,521	151	1,431	243	1,314	205
All Other Offenses (Except Traffic)	F	2,970	555 1 702	2,795	604	2,308	568 2.047	2,074	531
Curfew and Loitering Law Violations	M F	12,556	1,792 82	12,136	1,866	10,941	2,047	10,243	1,983
Curren and Lonering Law Violations	М	0	164	0	148	0	212	0	74
Runaways	F	0	284	0	289	0	402	0	344
	M	0	133	0	177	0	258	0	223
Total Female		9,230	2,843	9,121	3,102	8,149	3,193	7,818	3,116
Total Male Grand Total		36,238 45,468	7,936 10,779	36,528 45,649	8,623 11,725	34,320 42,469	9,548 12,741	34,596 42,414	9,740 12,856

				Ten-	Year A	rrest De	ata				
'95 Adult		'94 Adult		'93 Adult		'92 Adult		'91 Adult		'90 Adult	
1 19	0	0 11	0 1	3	0 0	0 11	0 2	3 14	0 1	3 25	0 1
4 3	0	0 4	0	2 2	0	0 2	1 0	0 3	0	0 4	0
4	0	0	0	5	1	0	0	0	0	0	0
69	16 7	77 5	18	7	23	75 9	23	71	13	83	10
111	75	67	49	92	15	105	33	76	23	102	26
87 328	30 91	79 417	20 89	74 604	31 89	112 763	9 89	100 702	16 85	109 729	14 73
62 897	85 843	70 866	99 804	47 893	94 882	41 1,039	59 812	59 1,271	52 919	53 1,014	55 848
1,062	1,064	993	877	940	800	1,133	717	1,275	824	1,163	589
2,497	2,414	2,572	2,296	2,545	2,161	3,029	2,301	3,118	2,391	3,012	1,882
202	228	206	241	245	152	226	169	262	266	278	201
999 4,592	309 837	991 4,604	331 870	883 4,498	308 780	829 4,673	275 841	776 4,504	217 739	628 4,076	211 666
4 27	10 93	4 44	15 70	1 39	15 73	7 44	3 62	9 38	6 69	7 36	20 61
60	8	54	11	53	14	53	3	65	7	84	7
153 493	32 25	167 288	19 24	162 286	31 12	177 346	20 7	166 404	25 10	185 304	46
558	61	401	27	339	25	572	27	535	31	459	13
7 4	$0 \\ 2$	5 8	$0 \\ 0$	9 4	0 1	3 7	$0 \\ 0$	6 5	1 0	15 4	0
48	20	32 250	18	33	7	47	11	48	18	40	107
238 127	124 76	135	109 64	254 137	119 57	286 144	112 119	301 127	101 74	276 126	107 59
896 12	917	943	740	1,046	728 5	1,080	909	1,049 18	851 2	1,009	769 0
235	64	237	88	221	45	262	61	256	27	310	36
13 63	$0 \\ 0$	29 39	1 0	15 32	0	25 82	2 1	45 58	2 3	54 42	0
15	5	1	5	11	2	10	7	9	1	5	1
262 382	72 81	348 364	126 60	345 279	113 26	270 251	103	303 302	93 18	296 326	70 13
2,473	482	2,269	343	2,161	185	2,079	146	1,790	127	1,877	116
0	0	7	0	2	0	9	0	2	0	0	0
31 229	9 5	38 219	0 9	44 201	2 4	28 223	4 10	31 173	1 4	18 143	1 6
1,143	17	1,109	25	1,225	13	1,383	15	1,359	12	1,488	15
5,930 371	80 164	5,830 336	72 108	6,278 306	71 88	7,278 364	90	7,875 446	108 104	8,899 413	130 160
1,482	446 5	1,381	335 7	1,371	289	1,700	316	1,798	348	2,314	439
18	7	18	12	11	8	8	4	15	14	11	8
310 1,150	51 161	319 1,133	45 169	313 1,333	42 150	342 1,471	38 152	386 1,689	38 116	436 2,102	46 151
1,884 9,868	359 1,574	1,572 9,015	287 1,300	1,496 8,505	263 1,070	1,571 9,214	260 1,171	1,765 10,492	210 1,111	1,660 10,734	217 1,026
0	20	0	60	0	28	0	19	0	20	0	36
0	72 309	0	104 264	0	56 207	0	58 178	0	90 218	0	77 179
0	215	0	254	0	146	0	135	0	170	0	226
7,155	2,714	6,453	2,392	6,207	2,058	6,731	1,900	7,261	1,885	6,972	1,669
32,304 39,459	8,911 11,625	31,133 37,586	8,146 10,538	31,287 37,494	7,216 9,274	34,685 41,416	7,647 9,547	36,566 43,827	7,725 9,610	38,020 44,992	6,989 8,658

	Number of Persons Arrested	by Age Category —	1999
Age	<b>Number of Persons Arrested</b>	Percent Distribution	Cumulative Percent
Juveniles	100	0.40/	0.40/
10 and under	198	0.4%	0.4%
11–12	651	1.2%	1.5%
13–14	2,503	4.4%	6.0%
15	1,998	3.6%	9.5%
16	2,523	4.5%	14.0%
17	2,906	5.2%	19.2%
Total Juveniles	10,779	19.2%	
Adults			
18	3,841	6.8%	26.0%
19	3,669	6.5%	32.5%
20	3,113	5.5%	38.0%
21	2,404	4.3%	42.3%
22	1,909	3.4%	45.7%
23	1,687	3.0%	48.7%
24	1,598	2.8%	51.6%
25–29	6,547	11.6%	63.2%
30–34	5,865	10.4%	73.6%
35–39	5,728	10.2%	83.8%
40–44	4,101	7.3%	91.1%
45–49	2,291	4.1%	95.2%
50–54	1,313	2.3%	97.5%
55–59	657	1.2%	98.7%
60–64	327	0.6%	99.3%
65 and over	418	0.7%	100.0%
Total Adults	45,468	80.8%	

See explanation of juvenile arrest procedure on page 48. (Cumulative percentage may not total 100% because of rounding.)

100.0%

56,247

 ${\bf GRAND\ TOTAL-ARRESTS}$ 

# Arrests — Drug and Liquor Violations

Due to the nature of the violations and a high interest and concern by public officials and the citizens of Maine generally, a special review is provided of drug and alcohol-related arrests. The charts displayed reveal the number and age of people arrested during 1999.

The information provided here should be of interest to social agencies involved in the study of drugs and alcohol problems in Maine. The information pinpoints the predominant drug and liquor arrests in Maine by age and identifies possible problem areas.

Facts revealed by the chart on drug violations:

- 87.3% of all juvenile drug arrests involved possession violations, while 12.7% were for sale or manufacturing of drugs.
- 77.7% of all adult drug arrests involved possession violations, while 22.3% were for sale or manufacturing of drugs.
- Of the 4,494 total drug arrests: 3,882 were male, 612 were female.
- Total drug arrests decreased by 3.1% from the 4,639 arrests in 1998.

Facts revealed by the chart on liquor violations:

- 84.8% of all juvenile arrests involving liquor were for violations of liquor laws, while 15.2% were for driving under the influence of liquor.
- 74.7% of all adult arrests involving liquor were for driving under the influence of liquor, while 25.3% were for violations of liquor laws.
- Arrests for driving under the influence of liquor during 1999 decreased by 8.9% from the 1998 total. There were 8,007 OUI arrests in 1998 7,293 in 1999. Adult OUI arrests decreased 8.9% and juvenile OUI arrests decreased 11.5%.
- Of the 7,293 OUI arrests in 1999, 5,875 were male 1,418 were female.
- Adults accounted for 98.1% of all OUI arrests for 1999.
- Juvenile liquor arrests decreased 7.9%, from 993 in 1998 to 915 in 1999.

# Drug and Liquor Arrests by Age — 1999 (includes those released without having been formally charged)

	DR	UG ARRES	TS	LI(	ESTS	Total	
Age	Sale or Manufacturing	Possession	Total	Operating Under Influence	Liquor Laws	Total	Drug & Liquor Arrests
10 and under	1	3	4	8	3	11	15
11–12	1	10	11	_	7	7	18
13–14	19	66	85	2	92	94	179
15	18	85	103	3	84	87	190
16	24	182	206	32	236	268	474
17	23	243	266	94	354	448	714
Total Juvenile A	rrests 86	589	675	139	776	915	1,590
Percent of Total	12.7%	87.3%	100.0%	15.2%	84.8%	100.0%	
18	68	373	441	211	607	818	1,259
19	70	347	417	261	649	910	1,327
20	58	256	314	221	555	776	1,090
21–29	278	1,005	1,283	2,044	308	2,352	3,635
30–39	215	641	856	2,183	147	2,330	3,186
40–49	120	294	414	1,473	111	1,584	1,998
50–59	38	42	80	566	28	594	674
60 and over	5	9	14	195	13	208	222
Total Adult Arro	ests 852	2,967	3,819	7,154	2,418	9,572	13,391
Percent of Total	22.3%	77.7%	100.0%	74.7%	25.3%	100.0%	
<b>Grand Totals</b>	938	3,556	4,494	7,293	3,194	10,487	14,981
Percent of Total	20.9%	79.1%	100.0%	69.5%	30.5%	100.0%	

				Drug Ai	rrest A	Analysis 1	999				
Age	Opium, cocaine and derivatives	Mari-	Synthetic	Other dangerous non-	Sub- totals	Opium, cocaine and derivatives	Mari-	Synthetic	Other dangerous non-	Sub- totals	Grand Totals Drug Arrests
10 and un	der 1	_	_	_	1	_	3	_	_	3	4
11–12	_	_	_	1	1		8	_	2	10	11
13–14	1	8	2	8	19	_	52	2	12	66	85
15	1	10	1	6	18		71	4	10	85	103
16	2	15	_	7	24	6	149	7	20	182	206
17	3	15	_	5	23	6	194	17	26	243	266
Total < 1	8 8	48	3	27	86	12	477	30	70	589	675
18	10	42	5	11	68	9	313	9	42	373	441
19	20	35	4	11	70	18	283	9	37	347	417
20	8	32	7	11	58	11	215	7	23	256	314
21	13	25	2	5	45	13	157	8	24	202	247
22	11	23	6	3	43	7	119	4	12	142	185
23	8	14	3	5	30	11	102	1	13	127	157
24	4	10	1	4	19	6	99	5	8	118	137
25–29	45	62	8	26	141	41	329	19	27	416	557
30–34	44	58	7	15	124	28	254	14	26	322	446
35–39	24	55	7	5	91	20	259	14	26	319	410
40–44	17	45	3	13	78	18	159	5	15	197	275
45–49	11	26	2	3	42	10	69	3	15	97	139
50–54	8	18	4	4	34	3	24	3	1	31	65
55–59		4		_	4	3	8		_	11	15
60–64		2		1	3	1	4		1	6	9
Over 65		1	1	_	2	_	2		1	3	5
Total > 1	8 223	452	60	117	852	199	2,396	101	271	2,967	3,819
Grand Total	231	500	63	144	938	211	2,873	131	341	3,556	4,494

# POLICE EMPLOYMENT DATA

The Uniform Crime Reporting System in Maine incorporates a collection of important data relating to police within the state. Information such as ratio of police to population, assaults on officers, and related analysis are covered in this section.

As of October 31, 1999, the following information was gathered from 138 reporting agencies.

#### **Sworn Personnel**

- There were 1,540 full-time municipal law enforcement officers, representing 1.86 officers per 1,000 population for urban population areas.
- There were 259 full-time sworn law enforcement officers employed by Maine's 16 Sheriff's Departments. There were 330 sworn officers employed by the Maine State Police. The ratio of officers per 1,000 population in rural areas is 1.38.
- Statewide, there were 2,163 full-time sworn law enforcement officers. The total complement of officers represents a rate of 1.73 officers per 1,000 population.
- Nationally, the average rate per 1,000 is 2.5. The average rate for the New England states is 2.2.

#### Civilian Personnel

- The number of full-time civilian support personnel employed by the municipal departments in Maine was 431.
- There were 63 civilians employed full-time by the county Sheriff's Departments. The Maine State Police employed 147 full-time civilians.
- The total number of full-time civilian support personnel employed statewide was 641.

Caution should be exercised in using rates for comparative purposes, since a wide variety of factors dictate the number of employees necessary to various law enforcement agencies. The term "full-time sworn" officers does not mean that these personnel are performing regular police enforcement duties in investigations, patrol and deterrent practices. The need for regulatory duties, correction duties, administrative duties and assigned special duties affects the number of personnel available for regular law enforcement duties. Comparing agencies should not be done without considering the "in-house" duties and responsibilities of the agencies involved.

Figures for Sheriff's Department personnel for the year 1999 do not include persons serving as correctional or court personnel in all Sheriff's Departments. Population figures given here may vary from those shown in the County Crime Analysis (pp. 90–96), which reflect a population update at another part of the year.

	P	olice En	nployn	nent Date	a 1999				
	\$	Sworn Law Off	icers	Officers/		ilian onnel	To	otal	
Agency	Population	М	F	1,000	M	F	М	F	Total
Androscoggin SO	23,673	13	_	0.5	3	2	16	2	18
Auburn PD	22,777	42	1	1.9	3	3	45	4	49
Lewiston PD	36,442	75	4	2.2	3	9	78	13	91
Livermore Falls PD	3,219	5	1	1.9	3	2	8	3	11
Lisbon PD	9,300	14	_	1.5	4	1	18	1	19
Mechanic Falls PD	2,859	5	_	1.7	_	_	5	_	5
Sabattus PD	3,725	5	1	1.6	_	1	5	2	7
Total Androscoggin	101,995	159	7	1.6	16	18	175	25	200
Aroostook SO	29,231	9	1	0.3	1	4	10	5	15
Caribou PD	7,966	13	1	1.8	1	1	14	2	16
Ft. Fairfield PD	3,405	4	_	1.2	_	_	4	_	4
Ft. Kent PD	3,717	5	_	1.3	1	3	6	3	9
Houlton PD	5,684	13	1	2.5	3	1	16	2	18
Madawaska PD	4,222	6	_	1.4	_	1	6	1	7
Presque Isle PD	8,935	17	1	2.0	3	1	20	2	22
Van Buren PD	2,508	4	_	1.6	_	_	4	_	4
Ashland PD	1,378	3	_	2.2		_	3	_	3
Limestone PD	7,988	4	1	0.6		_	4	1	5
Washburn PD	1,589	3	_	1.9	_	_	3	_	3
Total Aroostook	76,623	81	5	1.1	9	11	90	16	106
Cumberland SO	44,130	41	1	1.0	_	3	41	4	45
Brunswick PD	20,925	31	3	1.6	5	7	36	10	46
Cape Elizabeth PD	9,086	13	_	1.4	4	_	17	_	17
Falmouth PD	8,672	14	_	1.6	2	5	16	5	21
Gorham PD	13,390	19	_	1.4	3	3	22	3	25
Portland PD	63,191	137	15	2.4	14	41	151	56	207
South Portland PD	22,971	47	4	2.2	3	2	50	6	56
Scarborough PD	14,894	25	3	1.9	7	3	32	6	38
Westbrook PD	16,797	32	2	2.0	5	6	37	8	45

		Sworn Law			Civi		т.	-4-1	
Agency	Population	M	icers F	Officers/ 1,000	Perso M	onnei F	M	otal F	Total
Bridgton PD	4,569	8	_	1.8	1	3	9	3	12
Cumberland PD	6,574	9	1	1.5	_	5	9	6	15
Freeport PD	7,594	11	1	1.6	2	3	13	4	17
Yarmouth PD	8,191	11	_	1.3	2	3	13	3	16
Windham PD	14,350	20 15	3	1.4	4 4	2 3	24 19	2 6	26 25
U.S.M. Campus PD Total Cumberland	255,334	433	33	1.8	<del>4</del> 56	8 <b>9</b>	4 <b>89</b>	122	611
Franklin SO	10,606	12	1	1.2	5	5	17	6	23
Farmington PD	7,763	11	1	1.5	_	1	11	2	13
Jay PD	5,625	7	2	1.6	1	1	8	3	11
Wilton PD	3,885	5	_	1.3	_	_	5	_	5
Rangeley PD	965	3	_	3.1	_	_	3	_	3
U.M.F. Campus PD	_	4	_		_	_	4	_	4
Carrabassett Valley PD	293	1	_	3.4	5	2	6	2	8
Total Franklin	29,137	43	4	1.6	11	9	54	13	67
Hancock SO	26,563	13	_	0.5	_	_	13	_	13
Bar Harbor PD Ellsworth PD	4,621 6,327	8 12	1 1	1.9 2.1	3 2	1 2	11 14	2 3	13 17
Bucksport PD	4,948	7		1.4	2		9	<u> </u>	9
Mt. Desert PD	2,019	4	1	2.5	2	2	6	3	9
So. West Harbor PD	2,119	5		2.4	2	2	7	2	9
Gouldsboro PD	2,123	1	_	0.5	_	_	1	_	1
Swan's Island PD	417	2	_	4.8	_	_	2	_	2
Winter Harbor PD	1,148	1	_	0.9	_	_	1	_	1
Total Hancock	50,285	53	3	1.1	11	7	64	10	74
Kennebec SO	44,562	23	1	0.5	5	3	28	4	32
Augusta PD Gardiner PD	20,119 6,336	39 10	2	2.0 1.6	5 2	9 3	44 12	11 3	55 15
Hallowell PD	2,473	5	_	2.0	_	<u> </u>	5	<u> </u>	5
Waterville PD	16,378	29	1	1.8	2	6	31	7	38
Oakland PD	5,310	9	_	1.7	_	1	9	1	10
Monmouth PD	3,508	4	_	1.1	_	_	4	_	4
Winslow PD	7,942	5	1	0.8	<del>_</del>	1	5	2	7
Winthrop PD	5,994	8	1	1.5	4		12	1	13
Clinton PD Total Kennebec	3,399 <b>116,021</b>	1 <b>133</b>		0.3 <b>1.2</b>	 18		1 <b>151</b>		1 <b>180</b>
Knox SO	18,700	16	1	0.9	10	1	16	2	18
Camden PD	5,073	10		2.0	2	2	12	2	14
Rockland PD	7,921	19	_	2.4	1	1	20	1	21
Thomaston PD	3,294	4	1	1.5	_		4	1	5
Rockport PD	3,126	5	_	1.6	1	_	6	_	6
Total Knox	38,114	54	2	1.5	4	4	58	6	64
Lincoln SO	19,149	17	1	0.9	_	2	17	3	20
Boothbay Harbor PD	2,226	7	_	3.1	1	4	8	4	12
Damariscotta PD	1,786	4	_	2.2	_	_	4	_	4
Waldoboro PD Wiscasset PD	5,503 3,376	5 3	<u> </u>	0.9 1.2	_	1 1	5 3	1 2	6 5
Total Lincoln	32,040	<b>36</b>	2	1.2 1.2	1	8	<b>37</b>	10	4 <b>7</b>
Oxford SO	22,647	12		0.5	 1	1	13	1	14
Rumford PD	6,808	15	1	2.4			15	1	16
Dixfield PD	2,563	3	1	1.6	_	_	3	1	4
Mexico PD	3,285	4	_	1.2	_		4	_	4
Norway PD	4,831	6	1	1.4	_	1	6	2 1	8
Paris PD	4,577	8	_	1.7	_	1	8	1	9
Bethel PD	2,614	3	_	1.1	_	_	3	_	3
Fryeburg PD Oxford PD	2,910	4 4	_	1.4 1.0	_	<u> </u>	4 4		4 5
Total Oxford	3,817 <b>54,052</b>	59	3	1.0 <b>1.1</b>	1	4	6 <b>0</b>	1 <b>7</b>	6 <b>7</b>
Penobscot SO	54,191	20		0.4		3	20	3	23
Bangor PD	30,724	20 68	<u> </u>	2.2	<u> </u>	3 8	73	3 9	23 82
Brewer PD	8,522	14	1	1.8	_	3	14	4	18
Dexter PD	5,059	5	_	1.0	_	1	5	1	6
Lincoln PD	5,324	5	_	0.9	_	1	5	1	6
Old Town PD	7,817	14	1	1.9	4	1	18	2	20

	;	Sworn Law				ilian <sub>.</sub>	_		
Agency	Population	Off M	icers F	Officers/ 1,000	Perso M	onnel F	M To	otal F	Total
Orono PD	8,454	14	_	1.7	_	_	14	_	14
Hampden PD	6,077	8	2	1.6	_	1	8	3	11
Millinocket PD	6,373	9	_	1.4	_	_	9	_	9
E. Millinocket PD Newport PD	3,906	5 5	_	1.3 1.7	_	_	5	_	5
Eddington PD	2,896 1,892	<u>5</u>	_	1.7		_	5 —		5
Veazie PD	1,628	5	_	3.1	_	1	5	1	6
U.M.O. Campus PD	· —	19	3	_	7	4	26	7	33
Penobscot Nation	465	5	_	10.8	4	_	9	_	9
Total Penobscot	143,328	196	8	1.4	20	23	216	31	247
Piscataquis SO	8,500	7	_	0.8	_	_	7	_	7
Dover-Foxcroft PD Milo PD	4,236 2,490	5 3	_	1.2 1.2	_	_	5 3	_	5 3
Brownville PD	1,382	2		1.4	_	_	2		2
Greenville PD	1,803	2	_	1.1	_	_	2	_	2
Total Piscataquis	18,411	19	_	1.0	_	_	19	_	19
Sagadahoc SO	11,780	15	_	1.3	4	2	19	2	21
Bath PD	9,729	17	1	1.9	3	4	20	5	25
Topsham PD	9,236	11	1	1.3	1	3	12	4	16
Richmond PD Phippsburg PD	3,262 2,025	4 1		1.2 0.5		_	4 1		4 1
Total Sagadahoc	36,032	48	2	1.4	8	9	56	11	67
Somerset SO	27,680	14	_	0.5	4	4	18	4	22
Fairfield PD	6,531	8	2	1.5	_	1	8	3	11
Skowhegan PD	10,016	15	1	1.6	_	1	15	2	17
Madison PD	4,481	5	_	1.1	_	1	5	1	6
Pittsfield PD <b>Total Somerset</b>	4,042 <b>52,750</b>	4 <b>46</b>	1 <b>4</b>	1.2 <b>0.9</b>	1 <b>5</b>	2 <b>9</b>	5 <b>51</b>	3 <b>13</b>	8 <b>64</b>
Waldo SO	27,316	12		0.4		1	12	1	13
Belfast PD	6,686	12	_	1.8	3	2	15	2	17
Searsport PD	2,721	3	_	1.1	_	_	3	_	3
Total Waldo	36,723	27		0.7	3	3	30	3	33
Washington SO	21,659	10	_	0.5	5	1	15	1	16
Calais PD Eastport PD	3,766	8 4	_	2.1 2.2	1	3	9 4	3	12 4
Machias PD	1,836 2,484	4	_	1.6		_	4		4
Jonesport PD	1,410		_	_	_	_		_	
Baileyville PD	1,936	5	_	2.6	_	_	5	_	5
Pleasant Point PD	666	5	_	7.5	8	1	13	1	14
Indian Twp.	712 1,284	6 1	_	8.4 0.8	1	2	7 1	2	9 1
Milbridge PD <b>Total Washington</b>	35,753	43	_	1.2	 15	7	58	7	65
York County SO	36,686	17	2	0.5		3	17	5	22
Biddeford PD	20,998	41	2	2.0	6	12	47	14	61
Kittery PD	9,342	20	_	2.1	1	5	21	5	26
Old Orchard PD	7,811	17	2	2.4	2	4	19	6	25
Saco PD	16,182	27	2	1.8	5	5	32	7	39
Sanford PD Berwick PD	21,143 6,380	33 10	3	1.7 1.6	4	9 1	37 10	12 1	49 11
Eliot PD	5,833	5	2	1.0	_		5	2	7
Kennebunk	9,165	18	1	2.1	1	4	19	5	24
Kennebunkport PD	3,520	11	_	3.1	3	2	14	2	16
North Berwick PD	4,110	10	1	2.7	_	1	10	2	12
Ogunquit PD South Berwick PD	997 6,321	6 7	1	7.0 1.1		1 2	6 9	2 2	8 11
Wells PD	8,399	20	3	2.7	2 2	4	22	7	29
York PD	12,164	22	_	1.8	1	8	23	8	31
Buxton PD	7,351	5	2	1.0	2	2	7	4	11
Total York	176,402	269	21	1.6	29	63	298	84	382
All Other State Maine State Police	_	31 308	3 22		47 78	43 69	78 386	46 91	124 477
Totals	1,253,000	2,038	125	1.7	332	399	2,370	524	2,894

# ASSAULTS ON LAW ENFORCEMENT OFFICERS

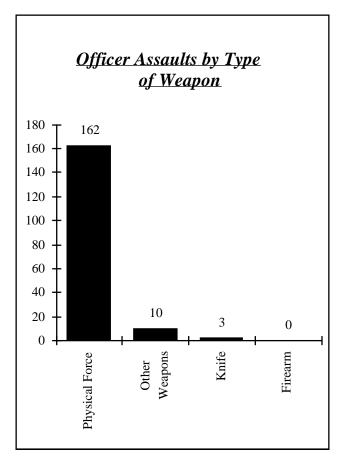
The following information is based on a detailed monthly collection of data in the Uniform Crime Reporting system regarding the problem of assaults on municipal, county and state law enforcement officers.

# **During 1999:**

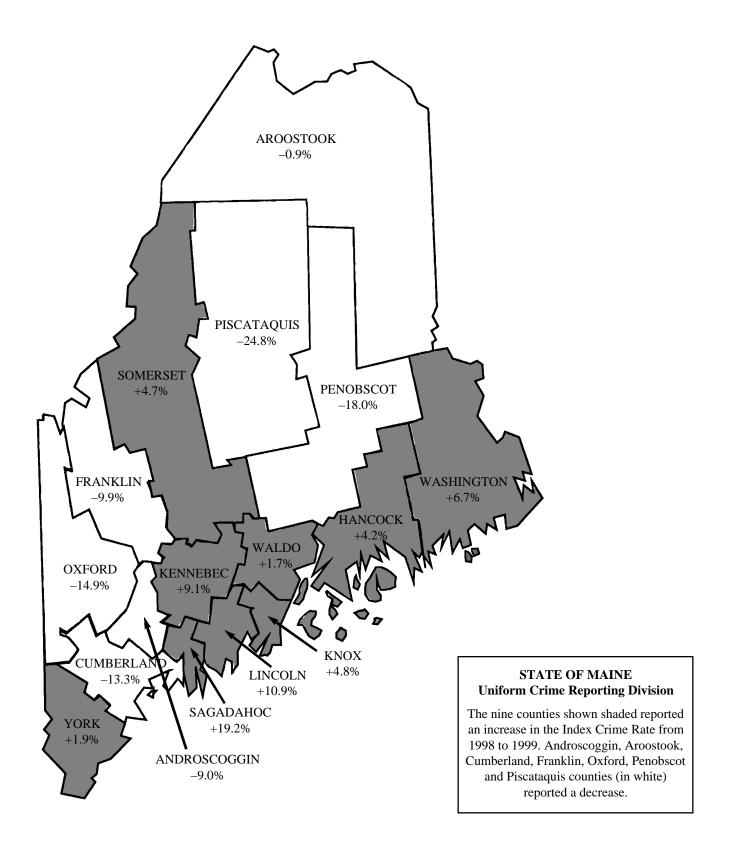
- There were 175 assaults on law enforcement officers, a 29.1% decrease from the 1998 figure of 247.
- The ratio of assaults per 100 officers during 1999 was 8.1, compared to 11.6 assaults per 100 officers during 1998.
- The greatest number of officer assaults occurred while the officer was responding to disturbance calls 90, or 51.4% of the total.
- Personal weapons (hands, fists, feet, etc.) were used in 92.6% or 162 of the assaults.
- Of the 175 assaults, 13.1% (23) resulted in personal injury to the officer, while 86.9% (152) produced no injury.
- 18.9% of assaults were aimed at officers who were alone (33), 81.1% were directed at assisted officers (142).
- The most common time period of assaults was 8 p.m. to 2 a.m. (48.0%), with 23.4% occurring from 12 a.m. to 2 a.m.
- Law enforcement cleared 98.9% (173) of all assaults on officers.
- Of the 175 reported assaults on officers, 27 were on sheriff's deputies, none were on state police officers, and 148 were on municipal officers.

Officer Assaults	by Time of Day
12 mi	dnight
10 p.m. 24 13.7% 8 p.m. 19 10.9%	2 a.m. 41 23.4% 14 8.0% 4 a.m.
6 p.m. 20 11.4%	3 1.7% 5
4 p.m. 5.7% 6 3.4% 2 p.m.	9 5.1% 8 a.m. 10 a.m.
=	noon

Assau	lts on	Offi	cers by (	County
County	Assat 1998	ults on 1999		1999 Rate Per 100 Officers
Androscoggin	5	9	80.0%	5.4
Aroostook	2	3	50.0%	3.5
Cumberland	118	67	-43.2%	14.4
Franklin	3	3	_	6.4
Hancock	7	2	-71.4%	3.6
Kennebec	13	28	115.4%	20.1
Knox	16	7	-56.3%	12.5
Lincoln	_	1	100%	2.6
Oxford	6	3	-50.0%	4.8
Penobscot	27	18	-33.3%	8.8
Piscataquis	3	_	-100.0%	_
Sagadahoc	11	12	9.1%	24.0
Somerset	4	3	-25.0%	6.0
Waldo	_	1	100%	3.7
Washington	1	1	_	2.3
York	31	17	-45.2%	5.9
Totals	247	175	-29.1%	8.1



Officer Assaults by Circumstances — 1999  Type of Weapon Type of Assignment													
		ŗ	Гуре об	Weapo	n			Type	of Assig	gnment			
	ılts		rer.	gerous	ý,	<u>.</u>	l .	Officer hicle		tive or Assign.	Ot	her	ult
	Total Assaults	Firearm	Knife or Other Cutting Instrument	Other Dangerous Weapon	Hands, Fists, Feet, etc.	Two-Officer Vehicle	Alone	Assisted	Alone	Assisted	Alone	Assisted	Police Assault Cleared
Type of Activity	(A)	<b>(B)</b>	(C)	( <b>D</b> )	(E)	<b>(F)</b>	( <b>G</b> )	(H)	(I)	<b>(J)</b>	<b>(K)</b>	(L)	(M)
Responding to disturbance calls	90	_	1	6	83	11	15	57	_	_	2	5	90
Burglaries in progress or pursuing burglary suspects	2	_	_	_	2		_	2		_		_	2
3. Robberies in progress or pursuing robbery suspects	1		_	_	1		_	1			_		1
4. Attempting other arrests	12	_		_	12	_		10		2	_	_	12
5. Civil disorder (riot, mass disobedience)	4	_	_	_	4	_	_	4	_	_	_	_	4
6. Handling, transporting, custody of prisoners	18	_	_	1	17	2	2	2	_	_	_	12	18
7. Investigating suspicious persons or circumstances	11	_	_	_	11	1	3	5	_	_	_	2	11
8. Ambush — no warning	1	_	_	_	1	_	1	_	_	_	_	_	1
9. Mentally deranged	7	_	_	_	7	_	1	6	_	_	_	_	7
10. Traffic pursuits and stops	5	_		_	5	1	2	2	_	_	_	_	5
11. All other	24	_	2	3	19	4	4	5	_	4	3	4	22
12. Totals (1–11)	175	_	3	10	162	19	28	94	_	6	5	23	173
13. Number with personal injury	23	_	2	3	18								
14. Number without personal injury	152	1	1	6	144								
15. Time of assaults													
A.M.	41	14	3	3	5	9							
P.M.	6	10	20	21	19	24							
12	2:01 2:	00 4:	:00 6:	00 8:	00 10	:00 12	:00						



Androscoggin Count	ty						Janua	ıry–D	ecei	mber 1	999	
Contributing Agency	Estimated Population	-	Murder	Rape	Robbery	Aggravated Assault	Burglary	Larceny	M/V Theft	Arson	Total Index Crimes	Clearance Rate
Androscoggin SO	_	_		_	_	1	88	216	14	1	320	27.8
Auburn	22,915	42.85		18	9	8	259	661	26	1	982	34.4
Lewiston	36,698	45.18	2	21	15	19	370	1,191	31	9	1,658	27.1
Livermore Falls	3,223	40.34		_	1	2	34	85	8	_	130	36.2
Lisbon	9,309	29.76		2	_	50	40	171	14		277	48.4
Mechanic Falls	2,863	11.53	—	—	_	6	12	14	1	—	33	33.3
Sabattus	3,670	27.25	—	3	2	3	21	66	5	—	100	22.0
Androscoggin SP	_	_	_	5	_	3	86	111	12	_	217	14.7
Androscoggin County Total	s 105,861	35.11	2	49	27	92	910	2,515	111	11	3,717	30.2
Total Urban Areas Total Rural Areas	78,678 27,183	40.42 19.75	2	<b>44</b> 5	27 —	88 4	736 174	2,188 327	85 26	10 1	3,180 537	31.5 22.5

Aroostook County								Janua	ıry–D	ecei	mber 1	999
Contributing Agency	Estimated Population	Crime Rate	Murder	Rape	Robbery	Aggravated Assault	Burglary	Larceny	M/V Theft	Arson	Total Index Crimes	Clearance Rate
Aroostook SO	_					2	49	69	9		129	22.5
Caribou	8,210	30.57		1	_	2	73	165	9	1	251	42.2
Fort Fairfield	3,464	12.41				12	5	22	4		43	74.4
Fort Kent	3,789	15.31 -				1	_	56	1		58	50.0
Houlton	5,864	55.93 -	—	2	1	2	56	248	19	_	328	28.0
Madawaska	4,252	6.11	_	_	_	_	4	19	3	_	26	34.6
Presque Isle	9,167	35.56 -	—	—	_	3	21	289	12	1	326	50.3
Van Buren	2,598	9.62	_	_	_	_	11	13	1	_	25	32.0
Ashland	1,404	27.07	_	1	_	2	5	25	5	_	38	31.6
Limestone	8,129	8.12 -	_	_	_	3	23	40	_	_	66	39.4
Washburn	1,631	12.88 -		_	_	3	3	13	2	_	21	47.6
Aroostook SP	_			3	_	14	122	172	40	_	351	32.2
<b>Aroostook County Totals</b>	87,431	19.01		7	1	44	372	1,131	105	2	1,662	37.9
Total Urban Areas Total Rural Areas	48,508 38,923	24.37 - 12.33 -	_	4 3	1	28 16	201 171	890 241	56 49	2	1,182 480	41.3 29.6

<b>Cumberland County</b>				Janua	ury–D	ecei	mber 1	1999			
Contributing Agency	Estimated Population	Crime Rate	Rape	Robbery	Aggravated Assault	Burglary	Larceny	M/V Theft	Arson	Total Index Crimes	Clearance Rate
Cumberland SO	_		4		8	236	402	37	10	697	29.6
Brunswick	20,999	35.62 —	8	3	16	108	585	23	5	748	30.1
Cape Elizabeth	9,068	11.25 —	1			20	77	2	2	102	17.6
Falmouth	8,348	20.48 —	2	1	3	13	144	8	_	171	7.6
Gorham	13,012	19.37 —	_	2	5	47	189	9	_	252	8.7
Portland	63,592	47.66 2	18	51	101	569	2,176	50	64	3,031	16.4
South Portland	23,174	43.19 —	4	12	8	57	897	23	_	1,001	53.2
Scarborough	14,191	28.12 1	1	1	3	77	306	10		399	20.6
Westbrook	16,595	29.17 1	2	8	13	53	383	24		484	63.4
Bridgton	4,568	45.53 —	1		3	31	167	6		208	28.8
Cumberland	6,437	8.08 —	_	_	_	4	47		1	52	26.9
Freeport	7,363	49.30 —	1		1	47	300	7	7	363	43.5
Yarmouth	8,147	11.42 —	_		2	15	72	3	1	93	48.4
Windham	14,090	25.69 —	1	4	6	76	251	21	3	362	33.7
University of Southern Maine	· —		3	1		3	106		_	113	3.5
Cumberland SP	_		5		4	47	92	19		167	20.4
<b>Cumberland County Totals</b>	244,589	33.70 4	51	83	173	1,403	6,194	242	93	8,243	28.4
Total Urban Areas Total Rural Areas	209,584 35,005	35.21 4 24.68 —	42	83	161 12	1,120 283	5,700 494	186 56	83 10	7,379 864	28.4 27.8

Franklin County								Janua	ry–D	ecei	mber 1	1999
Contributing Agency	Estimated Population	-	Murder	Rape	Robbery	Aggravated Assault	Burglary	Larceny	M/V Theft	Arson	Total Index Crimes	Clearance Rate
Franklin SO	_	_		1		1	66	108	10		186	26.3
Farmington	7,935	35.41	2	3	1	5	38	225	6	1	281	26.0
Jay	5,523	21.00	_	_	_	1	27	78	10	_	116	36.2
Wilton	3,990	20.05	1	_	_		16	55	7	1	80	26.3
Rangeley	981	37.72	_				9	28		_	37	18.9
University of ME Farmington	n —		_	_	1		2	8		_	11	9.1
Carrabassett Valley	298	647.65	_	_			10	182	1	_	193	11.4
Franklin SP	_	_		_		2	23	39	5	_	69	29.0
Franklin County Totals	29,172	33.35	3	4	2	9	191	723	39	2	973	24.2
Total Urban Areas Total Rural Areas	18,727 10,445	38.34 24.41	3	3 1	2	6 3	102 89	576 147	24 15		718 255	23.1 27.1

Hancock County								Janua	ıry–L	ecei	mber I	1999
Contributing Agency	Estimated Population		Murder	Rape	Robbery	Aggravated Assault	Burglary	Larceny	M/V Theft	Arson	Total Index Crimes	Clearance Rate
Hancock SO	_	_	_			4	88	142	13		247	74.1
Bar Harbor	4,617	40.72	_	_	_	8	30	143	7	_	188	18.6
Ellsworth	6,355	51.46			2	6	32	272	14	1	327	41.0
Bucksport	4,974	29.75	_	1	1	9	27	104	5	1	148	33.1
Mount Desert Island	2,005	34.41		1		1	11	52	4		69	43.5
Southwest Harbor	2,117	39.68	_	1	_	1	23	54	5	_	84	45.2
Gouldsboro	2,122	17.44			_		4	32	1		37	24.3
Swan's Island	403	19.85	_		_	_	5	2	1	_	8	12.5
Winter Harbor	1,156	6.06			_		2	5	—		7	42.9
Hancock SP	_	_	1	4	—	1	99	124	9		238	12.2
<b>Hancock County Totals</b>	47,215	28.66	1	7	3	30	321	930	59	2	1,353	37.8
Total Urban Areas Total Rural Areas	23,749 23,466	36.55 20.67	<u>_</u>	3 4	3	25 5	134 187	664 266	37 22		868 485	34.4 43.7

Kennebec County								Janua	ıry–D	ecei	mber I	1999
Contributing Agency	Estimated Population	-	Murder	Rape	Robbery	Aggravated Assault	Burglary	Larceny	M/V Theft	Arson	Total Index Crimes	Clearance Rate
Kennebec SO	_	_	_	2	_	4	172	221	16	1	416	33.9
Augusta	20,434	50.99		17	2	37	148	795	33	10	1,042	39.0
Gardiner	6,467	61.85	_	1	1	20	55	306	15	2	400	36.0
Hallowell	2,502	24.78		1	1	2	14	39	5		62	27.4
Waterville	16,394	44.65	_	6	2	11	110	571	32	_	732	35.1
Oakland	5,371	32.40				5	44	122	2	1	174	32.8
Monmouth	3,507	4.85				1	6	10			17	5.9
Winslow	7,959	16.21	_	_	_	1	18	105	5	_	129	13.2
Winthrop	6,013	19.96	_	3	_	3	22	85	7		120	30.0
Clinton	3,345	0.00	_		_		_	_			0	0.0
Kennebec SP	_			1		10	159	246	31	2	449	21.8
<b>Kennebec County Totals</b>	116,569	30.38		31	6	94	748	2,500	146	16	3,541	33.2
Total Urban Areas Total Rural Areas	71,992 44,577	37.17 19.40	_	28 3	6	80 14	417 331	2,033 467	99 47	13 3	2,676 865	34.9 27.6

Knox County								Janua	ıry–D	ecei	mber 1	999
Contributing Agency	Estimated Population		Murder	Rape	Robbery	Aggravated Assault	Burglary	Larceny	M/V Theft	Arson	Total Index Crimes	Clearance Rate
Knox SO	_	_	_	5	1	9	87	96	17	_	215	37.2
Camden	5,106	10.77	_	1	_		1	53		_	55	23.6
Rockland	7,921	49.74	1	4	2	2	34	337	9	5	394	29.4
Thomaston	3,320	19.88	1	_	_	1	12	46	4	2	66	33.3
Rockport	3,026	16.85	_	_	_		9	39	3	_	51	5.9
Knox SP	_	_	_	1	_	1	10	16	4	_	32	28.1
<b>Knox County Totals</b>	36,518	22.26	2	11	3	13	153	587	37	7	813	29.9
Total Urban Areas Total Rural Areas	19,373 17,145	29.22 14.41	2	5 6	2 1	3 10	56 97	475 112	16 21	7	566 247	27.2 36.0

Lincoln County								Janua	ury–D	ecei	mber 1	1999
Contributing Agency	Estimated Population		Murder	Rape	Robbery	Aggravated Assault	Burglary	Larceny	M/V Theft	Arson	Total Index Crimes	Clearance Rate
Lincoln SO	_	_	_	7	_	2	32	133	13	2	189	76.7
Boothbay Harbor	2,240	25.89	_	_	_		4	49	5	_	58	39.7
Damariscotta	1,797	29.49	_	_	_	4	10	38	1	_	53	28.3
Waldoboro	5,278	27.47	_	_	_	5	43	89	7	1	145	33.1
Wiscasset	3,325	24.66	_	_	_		9	70	3		82	18.3
Lincoln SP	_		_	_	_		14	25	5	_	44	36.4
<b>Lincoln County Totals</b>	30,530	18.70		7		11	112	404	34	3	571	45.9
Total Urban Areas Total Rural Areas	12,640 17,890	26.74 13.02	_	7	_	9 2	66 46	246 158	16 18	1 2	338 233	29.9 69.1

Oxford County							,	Janua	ury–D	ecei	mber 1	1999
Contributing Agency	Estimated Population	Crime Rate	Murder	Rape	Robbery	Aggravated Assault	Burglary	Larceny	M/V Theft	Arson	Total Index Crimes	Clearance Rate
Oxford SO	_			2	1	1	140	149	11	_	304	17.8
Rumford	6,904	26.94	—	2	_	5	45	127	4	3	186	25.8
Dixfield	2,589	33.60	_	_		2	19	63	3	_	87	23.0
Mexico	3,304	25.73	—	_	_	3	15	60	7	_	85	30.6
Norway	4,837	10.75			1	2	18	25	5	1	52	46.2
Paris	4,616	20.15	_	_	1		28	60	4	_	93	33.3
Bethel	2,597	15.02	—	_	1	1	14	22	1	_	39	15.4
Fryeburg	2,964	39.81			_	4	30	79	4	1	118	17.8
Oxford	3,804	30.76					18	92	7		117	34.2
Oxford SP	_			1	1	3	93	91	8	_	197	12.2
Oxford County Totals	52,901	24.16	_	5	5	21	420	768	54	5	1,278	23.0
Total Urban Areas Total Rural Areas	31,615 21,286	24.58 23.54	_	2 3	3 2	17 4	187 233	528 240	35 19	5 —	777 501	27.8 15.6

Penobscot County								Janua	ıry–D	ecei	nber 1	999
Contributing Agency	Estimated Population	Crime Rate	Murder	Rape	Robbery	Aggravated Assault	Burglary	Larceny	M/V Theft	Arson	Total Index Crimes	Clearance Rate
Penobscot SO	_	_	_			4	146	298	24	1	473	19.0
Bangor	31,569	55.59		6	20	24	248	1,389	65	3	1,755	31.4
Brewer	8,662	34.75	_	2	3	2	28	252	12	2	301	42.2
Dexter	4,910	19.14	2		1	17	16	48	10		94	34.0
Lincoln	5,393	14.46				2	11	61	4		78	50.0
Old Town	7,983	17.29	_	2	2		23	100	10	1	138	31.9
Orono	9,096	22.21	1	1	_	1	29	164	6		202	9.9
Hampden	6,112	13.91	_	_	1	_	17	59	4	4	85	27.1
Millinocket	6,502	2.46			1	1	5	8	1		16	62.5
East Millinocket	3,935	11.94	_	_	_	6	11	30	_	_	47	36.2
Newport	2,910	54.64	_	1	_	2	19	131	5	1	159	37.7
Eddington	1,903	2.63				1	1	3	_		5	40.0
Veazie	1,646	16.40		1		1	8	16	1		27	25.9
University of ME Orono	_	_	_	1	_	_	8	232	4	11	256	7.4
Penobscot SP	_	_	1	7	2	23	85	192	26		336	31.8
<b>Penobscot County Totals</b>	147,440	26.94	4	21	30	84	655	2,983	172	23	3,972	28.9
Total Urban Areas Total Rural Areas	90,621 56,819	34.90 14.24	3	14 7	28 2	57 27	424 231	2,493 490	122 50	22 1	3,163 809	30.1 24.4

Piscataquis County								Janua	ury–D	ecei	mber 1	999
Contributing Agency	Estimated Population	-	Murder	Rape	Robbery	Aggravated Assault	Burglary	Larceny	M/V Theft	Arson	Total Index Crimes	Clearance Rate
Piscataquis SO	_	_	_	_	_	_	39	34	4	_	77	22.1
Dover-Foxcroft	4,272	30.90	_	1	_	14	18	94	2	3	132	47.0
Milo	2,521	19.44			_	5	10	30	3	1	49	18.4
Brownville	1,379	3.63	1	_	_		1	2	1	_	5	80.0
Greenville	1,797	37.28	_	_	_	10	21	33	2	1	67	20.9
Piscataquis SP	_		_	_	_	3	22	14	_	—	39	30.8
<b>Piscataquis County Totals</b>	18,758	19.67	1	1	_	32	111	207	12	5	369	32.0
Total Urban Areas Total Rural Areas	9,969 8,789	25.38 13.20	1	1	_	29 3	50 61	159 48	8 4	5	253 116	35.2 25.0

Sagadahoc County								Janua	ıry–D	ecei	mber 1	1999
Contributing Agency	Estimated Population	-	Murder	Rape	Robbery	Aggravated Assault	Burglary	Larceny	M/V Theft	Arson	Total Index Crimes	Clearance Rate
Sagadahoc SO	_	_	_	2	_	4	78	112	25	_	221	17.2
Bath	10,264	53.78			2	3	73	454	20		552	17.9
Topsham	9,163	21.61		3	_		55	134	6		198	20.7
Richmond	3,254	19.98	_	4	_	8	6	39	8		65	90.8
Phippsburg	2,005	8.48			1		10	6			17	17.6
Sagadahoc SP	_	_	_	_			2	2	_		4	0.0
Sagadahoc County Totals	33,726	31.34		9	3	15	224	747	59	_	1,057	22.7
Total Urban Areas Total Rural Areas	24,686 9,040	33.70 24.89	_	7 2	3	11 4	144 80	633 114	34 25	_	832 225	24.3 16.9

Somerset County								Janua	ıry–L	)ecei	mber 1	1999
Contributing Agency	Estimated Population		Murder	Rape	Robbery	Aggravated Assault	Burglary	Larceny	M/V Theft	Arson	Total Index Crimes	Clearance Rate
Somerset SO	_	_	_	3	_	17	148	267	41	1	477	26.2
Fairfield	6,721	26.34	_	1	_	2	34	134	6	_	177	28.2
Skowhegan	9,795	67.59		1	3	20	115	499	24		662	24.2
Madison	4,581	39.51		2	_	5	36	125	12	1	181	17.7
Pittsfield	4,118	35.70				1	13	126	7		147	24.5
Somerset SP	_	_	2	2	—	2	45	79	10	_	140	24.3
<b>Somerset County Totals</b>	50,052	35.64	2	9	3	47	391	1,230	100	2	1,784	24.5
Total Urban Areas Total Rural Areas	25,215 24,837	46.28 24.84		4 5	3	28 19	198 193	884 346	49 51	1 1	1,167 617	23.8 25.8

Waldo County								Januo	ury–D	ecei	mber 1	999
Contributing Agency	Estimated Population	-	Murder	Rape	Robbery	Aggravated Assault	Burglary	Larceny	M/V Theft	Arson	Total Index Crimes	Clearance Rate
Waldo SO	_	_	_			1	29	58	9	1	98	14.3
Belfast	6,520	41.87	_	1	_	9	29	225	9	_	273	48.7
Searsport	2,751	25.08	1	1	_	1	20	44	2	_	69	55.1
Waldo SP	_		_	2	_	3	19	26	2	_	52	30.8
Waldo County Totals	33,207	14.82	1	4	_	14	97	353	22	1	492	40.9
Total Urban Areas Total Rural Areas	9,271 23,936	36.89 6.27	1	2 2	_	10 4	49 48	269 84	11 11	_ 1	342 150	50.0 20.0

Washington County								Janua	ıry–L	)ece	mber I	1999
Contributing Agency	Estimated Population	-	Murder	Rape	Robbery	Aggravated Assault	Burglary	Larceny	M/V Theft	Arson	Total Index Crimes	Clearance Rate
Washington SO	_	_	_		1	2	131	148	8	2	292	22.6
Calais	3,908	66.02	_	1	2	8	40	198	7	2	258	27.9
Eastport	1,898	28.98		2		_	16	35	2		55	29.1
Machias	2,486	8.05	_	_	_	2	3	14	1	_	20	85.0
Jonesport	1,445	0.00	_	_	_					_	0	0.0
Baileyville	1,986	39.78	_	3	_	4	29	41	2	_	79	11.4
Milbridge	1,309	16.04					3	17	1		21	19.0
Washington SP	_		_	4	1	3	67	63	8	_	146	28.1
<b>Washington County Totals</b>	35,506	24.53	_	10	4	19	289	516	29	4	871	25.8
Total Urban Areas	13,032	33.23	_	6	2	14	91	305	13	2	433	27.3
<b>Total Rural Areas</b>	22,474	19.49	_	4	2	5	198	211	16	2	438	24.4

York County								Janua	ıry–D	ecei	mber 1	999
Contributing Agency	Estimated Population	Crime Rate	Murder	Rape	Robbery	Aggravated Assault	Burglary	Larceny	M/V Theft	Arson	Total Index Crimes	Clearance Rate
York SO	_	_	_	4		14	178	260	50	3	509	31.4
Biddeford	21,081	48.05	_	11	9	23	193	737	35	5	1,013	21.9
Kittery	9,285	22.72	_	2	2	1	21	177	6	2	211	23.7
Old Orchard Beach	7,821	52.81		9	5	19	93	264	21	2	413	25.2
Saco	15,902	41.63	_	_	4	7	124	505	21	1	662	28.9
Sanford	21,094	40.58		15	3	4	113	678	36	7	856	23.4
Berwick	6,314	18.85	_	3	_	1	12	94	8	1	119	14.3
Eliot	5,596	9.29		_	1	1	12	37	1		52	0.0
Kennebunk	8,911	20.54	_	1	_	2	39	133	8	_	183	19.7
Kennebunkport	3,459	21.10		1	_	_	14	56	2		73	23.3
North Berwick	4,043	2.23	_	_	_	1	6	2	_	_	9	44.4
Ogunquit	1,001	55.94	—	_	_	2	14	39	1	_	56	14.3
South Berwick	6,198	11.13		_	_	_	11	51	7		69	24.6
Wells	8,263	45.50	_	_	1	5	189	174	7	_	376	33.0
York	10,305	25.33	2	_	_	6	47	202	4	_	261	21.5
Buxton	7,138	25.08	_	1	_	_	53	113	11	1	179	17.3
York SP			3	_	1	5	106	71	18		204	27.5
York County Totals	165,525	31.69	5	47	26	91	1,225	3,593	236	22	5,245	24.7
Total Urban Areas Total Rural Areas	136,411 29,114	33.22 24.49	2 3	43	25 1	72 19	941 284	3,262 331	168 68	19 3	4,532 713	23.8 30.3

			S	tate	Total	s						
Grand Total	1,235,000	29.10	25	273	196	789	7,622	25,381	1,457	198	35,941	29.1
Total Urban Areas	824,071	34.47	18	208	188	638	4,916	21,305	959	174	28,406	29.4
Total Rural Areas	410,929	18.34	7	65	8	151	2,706	4,076	498	24	7,535	28.2

# **COMMUNITY PROFILE**



# PROGRAMMED CRIME PROFILES

Reprogramming of UCR-generated data was initiated in 1975 to provide maximum utilization of computer efficiency. In January of 1976 the new programs became operational. Chief benefactors of the new format are the contributors who make this comprehensive program possible by their outstanding support and cooperation.

On the following pages are sample printouts of generated data which are available monthly to every contributor. Quarterly printouts are mailed routinely to every reporting agency. The state total data has been selected as the sample for explanation in this publication. This sample is applicable monthly to every community submitting data through direct reporting to the UCR Division, the state police by the county and troop, the sheriff's departments, the county totals, state totals, and urban and rural breakdowns.

#### **PRINTOUT 1**

Printout number 1 consists of offense data submitted monthly on Part I, or index, crimes.

Specific monthly data is identified and recorded in columns to the left of the first vertical line. In between the lines are the cumulative figures on each index crime to date, and the projected crime rate per 1,000 population. The final column reflects the cumulative crime-to-date comparison from the preceding year, and the percent change in all crime classifications, based on the comparison figures.

Totals for all reported offenses appear at the bottom of the printout, with distinctions being made between the total index crimes and total crimes reported (includes manslaughter by negligence, and non-aggravated assault). Law enforcement officers assault data for the reporting month and the accumulated total is included. The sample printout is for the month of December; however, any particular selected monthly printout will provide similar data, both for the monthly data and the year-to-date data, as well as last-year-to-date comparison data.

# **PRINTOUT 2**

Printout number 2 consists of data on property stolen and recovered by property type and value. The printout includes data for the reporting month, year to date, and last year to date comparison figures. Recovery percentages are computed for each property type on all monthly and cumulative entries. Totals of each column, and a total with motor vehicle values removed, are included.

#### **PRINTOUT 3**

Printout number 3 is a breakdown of offense data reported on form number 1. It primarily identifies locations of crime occurrence in crimes of robbery and burglary, and expands data on larceny by the analysis of larceny types and location. This printout systematically records the values of property stolen during commission of the various types and methods of the criminal act. This particular printout records the monthly data, year-to-date data, and year-to-date totals from the previous year. The final column indicates percentage of change from the previous year in both the number of offenses and the value of stolen property by crime.

# **PRINTOUT 4**

Printout number 4 relates to the clearance of particular offenses by the reporting agency. The form is divided into three individual areas: current month, year to date, and last year to date for comparison purposes. It reflects the number of actual offenses, number of offenses cleared, percentage of offenses cleared, and the number of clearances involving only persons under 18 years of age.

#### **PRINTOUT 5**

Printout number 5 is intended to indicate to the police administrator on a month-to-month, year-to-year comparison any large variances in crime that require further analysis. The final column, showing change in a crime class, may signal needed change.

		90						
Classification of Offenses	Offenses Reported	Unfounded	Actual Offenses	Number Cleared	This YTD	Projected Rate/1000	Last YTD	Percent Change
1. Criminal Homicide								
A. Murder	$\epsilon$		æ	2	25	0.02	26	-3.8%
B. Manslaughter*	2		2	2	4	<0.01	1	300.0%
2. Forcible Rape, Total	27	9	21	6	273	0.22	229	19.2%
A. Rape by Force	27	9	21	6	245	0.20	208	17.8%
B. Attempts to Commit					28	0.02	21	33.3%
3. Robbery, Total	20	8	17	6	196	0.16	263	-25.5%
A. Firearm	4		4	2	32	0.03	37	-13.5%
B. Knife	2		2		20	0.02	36	-44.4%
C. Other Weapon	9		9	E	22	0.02	26	-15.4%
D. Strong Arm	$\infty$	κ	ν	4	122	0.10	164	-25.6%
4. Assault — Aggravated, Total	61	2	59	9	789	0.64	1,052	-25.0%
A. Firearm	T	1			32	0.03	35	~8.6%
B. Knife	10		10	∞	129	0.10	122	5.7%
C. Other Weapon	6		6	7	203	0.16	274	-25.9%
D. Hands, Fist, Feet, etc.	41	1	40	25	425	0.34	621	-31.6%
5. Burglary, Total	683	32	651	117	7,622	6.17	8,300	-8.2%
A. Forcible Entry	380	7	373	78	4,176	3.38	4,501	-7.2%
B. Unlawful — No Force	251	18	233	35	2,909	2.36	3,129	-7.0%
C. Attempt Forcible Entry	52	7	45	4	537	0.43	670	-19.9%
6. Larceny-Theft, Total	2,196	123	2,073	641	25,381	20.55	26,464	4.1%
7. Motor Vehicle Theft, Total	<u> </u>	16	128	58	1,457	1.18	1,517	-4.0%
A. Autos	105	16	68	43	978	0.79	1,011	-3.3%
B. Trucks and Buses	12	0	12	7	171	0.14	199	-14.1%
C. Other Vehicles	27	0	27	8	308	0.25	307	0.3%
8. Arson Total	12	1	11	3	198	0.16	202	-2.0%
Index Crimes Total	3,146	183	2,963	628	35,941	29.10	38,053	-5.6%
Index Crimes Less Arson	3,134	182	2,952	928	35,743	28.94	37,851	-5.6%
E. Other Assaults — Simple*	850	51	799	674	10,539		10,299	2.3%
Reported Offenses Total	3,998	234	3,764	1,555	46,484		48,353	-3.9%
Officers Killed or Assaulted Month	nth	- <del> -</del>	20‡					
Officers Killed or Assaulted YTD		1‡	175‡					
		·						

St	State Totals		This Period			This Year to Date	te		Last Year to Date	ıte
l É	Type of Property	Stolen	Recovered	Percent Recovered	Stolen	Recovered	Percent Recovered	Stolen	Recovered	Percent Recovered
A	. Currency, etc.	\$341,089	\$29,820	8.7%	\$2,978,295	\$313,293	10.5%	\$2,353,248	\$311,782	13.2%
lщ	Jewelry and Precious Metals	\$176,045	\$33,987	19.3%	\$1,638,231	\$224,058	13.7%	\$1,668,453	\$282,801	16.9%
U	. Clothing and Furs	\$44,623	\$15,327	34.3%	\$556,408	\$143,512	25.8%	\$442,780	\$194,446	43.9%
	D. Locally Stolen Motor Vehicles	\$710,125	\$491,926	%8:69	\$8,871,068	\$6,366,357	71.8%	\$8,216,819	\$5,502,833	%0.79
lцi	Office Equipment	\$32,939	\$12,582	38.2%	\$470,495	\$96,358	20.5%	\$551,286	\$95,324	17.3%
ഥ	Televisions, Radios, Cameras, etc.	\$175,810	\$16,185	9.2%	\$2,020,390	\$213,923	10.6%	\$2,150,644	\$218,950	10.2%
Ü.	. Firearms	\$22,316	\$11,490	51.5%	\$221,654	\$51,921	23.4%	\$206,584	\$58,484	28.3%
H	. Household Goods	\$55,347	\$1,717	3.1%	\$471,693	\$61,095	13.0%	\$485,973	\$53,810	11.1%
	Consumable Goods	\$27,092	\$4,409	16.3%	\$232,013	\$49,520	21.3%	\$324,679	\$48,852	15.0%
l	Livestock	9\$		1	\$29,806	\$7,981	26.8%	\$28,488	\$16,234	27.0%
$\vdash \lor \vdash$	K. Miscellaneous	\$550,837	\$106,771	19.4%	\$7,145,809	\$1,130,441	15.8%	\$7,356,358	\$1,317,455	17.9%
	Totals \$	\$2,136,229	\$724,214	33.9%	\$24,635,862	\$8,658,459	35.1%	\$23,785,312	\$8,100,971	34.1%
ı <u>-</u>	Total Less Locally Stolen MVs \$	\$1,426,104	\$232,288	16.3%	\$15,764,794	\$2,292,102	14.5%	\$15,568,493	\$2,598,138	16.7%

Printout 3	– Prop	erty Stolen	by Class	Property Stolen by Classification for December 1999	. Decembe	r 1999		
State Totals	This ]	This Period	This Ye	This Year to Date	Last Ye	Last Year to Date	Percent	Percent Change
Classification of Offenses (	Offenses	Value	Offenses	Value	Offenses	Value	Offenses	Value
1. Murder and Non-Negligent Manslaughter, Total			25		56		-3.8%	1
2. Forcible Rape, Total	21		273	\$2,200	229	\$158	19.2%	1,292.4%
3. Robbery, Total	17	\$6,790	13%	\$104,633	263	\$103,903	-25.5%	.7%
A. Highway (Streets, Alleys, etc.)	2	\$40	83	\$23,307	85	\$12,638	-25.9%	84.4%
B. Commercial House (except $C, D \& F$ )	S	\$1,138	33	\$5,928	26	\$12,424	26.9%	-52.3%
C. Gas or Service Station	_	\$1,200	B	\$1,457	4	\$3,977	-25.0%	-63.4%
D. Convenience Store		\$252	18	\$7,662	4	\$9,743	-56.1%	-21.4%
E. Residence (anywhere on premises)	2	\$50	26	\$40,297	55	\$36,457	-52.7%	10.5%
F. Bank		\$1,200	4	\$7,619	S	\$20,634	-20.0%	-63.1%
G. Miscellaneous	Ŋ	\$2,910	49	\$18,363	47	\$8,030	4.3%	128.7%
5. Burglary — Breaking & Entering, Total	651	\$510,796	7,622	\$5,894,134	8,300	\$6,325,360	-8.2%	%8.9-
(1) Residence Night 6 p.m.–6 a.m.	8	\$56,244	1,235	\$626,837	1,391	\$803,168	-11.2%	-22.0%
(2) Residence Day 6 a.m.—6 p.m.	131	\$131,134	1,903	\$1,702,839	1,934	\$1,669,164	-1.6%	2.0%
(3) Residence Unknown	175	\$117,009	1,853	\$1,520,105	2,013	\$1,725,099	%6'L'-	-11.9%
(1) Non-Residence Night 6 p.m.–6 a.m.	124	\$93,190	1,320	\$1,007,984	1,387	\$1,171,712	4.8%	-14.0%
(2) Non-Residence Day 6 a.m.—6 p.m.	65	\$31,754	35	\$341,274	508	\$287,549	7.5%	18.7%
(3) Non-Residence Unknown	98	\$81,465	765	\$695,095	1,067	\$668,668	-28.3%	4.0%
6x. Nature of Larcenies, Total	2,073	\$914,457	25,381	\$9,778,284	26,464	\$9,222,757	4.1%	90.9
A. Pocket-Picking	Ŋ	\$1,048	47	\$6,212	8	\$24,503	9.3%	-74.6%
B. Purse-Snatching	16	\$1,953	153	\$27,913	149	\$27,313	2.7%	2.2%
C. Shoplifting	341	\$119,973	4,14	\$517,748	4,380	\$467,322	-5.4%	10.8%
D. From Motor Vehicles (except E)	422	\$151,837	5,299	\$1,782,749	5,537	\$1,739,777	4.3%	2.5%
E. Motor Vehicle Parts & Accessories	61	\$36,505	637	\$218,929	896	\$331,465	-34.2%	-34.0%
F. Bicycles	57	\$15,252	1,618	\$415,989	1,759	\$427,781	%0·8-	-2.8%
G. From Buildings (except $C \& H$ )	382	\$248,221	4,114	\$2,771,134	4,510	\$2,422,794	%8.8~	14.4%
H. From Any Coin-Operated Machine	16	\$5,841	137	\$117,180	147	\$46,738	%8.9-	150.7%
I. All Other	773	\$333,827	9,232	\$3,920,430	8,971	\$3,735,064	2.9%	5.0%
6. Larceny Value, Total	2,073	\$914,457	25,381	\$9,778,284	26,464	\$9,222,757	4.1%	%0.9
A. Over \$200	699	\$845,327	8,218	\$8,916,109	8,694	\$8,172,187	-5.5%	9.1%
B. \$50 to \$200	515	\$53,503	6,599	\$704,286	6,961	\$756,777	-5.2%	%6'9-
C. Under \$50	895	\$15,627	10,564	\$157,889	10,809	\$293,793	-2.3%	-46.3%
7. Motor Vehicle Theft, incl. Joy Rides, Total	128	\$704,186	1,457	\$8,856,611	1,517	\$8,132,984	-4.0%	%6.8
- = -		\$2,136,229		\$24,635,862		\$23,785,162		3.6%
7x. Total Locally Stolen Motor Vehicles Recovered			286		896		2.0%	
A. Stolen Locally and Recovered Locally	88		718		689		4.2%	
B. Stolen Locally, Recovered Other Jurisdiction			569	\$903	279		-3.6%	
C. Stolen Out of Town, Recovered Locally	24		168		170		-1.2%	

		Printo	Printout 4 — Analysis of Clearances for December 1999	nalysis	of Clear	ances fo	r Decem	ber 1999				
State Totals Classification of Offenses	Reported	This Cleared	This Month red Rate	< 18	Reported	This Yea Cleared	This Year to Date Cleared Rate	<18	Reported	Last Year to Date Cleared Rate	r to Date Rate	<18
1. Criminal Homicide	4				•				1			
A. Murder	m	2	%2.99		25	24	%0.96		36	25	96.2%	-
B. Manslaughter**	2	2	100.0%		4	co	75.0%		1	T	100.0%	
2. Forcible Rape, Total	21	6	42.9%	H	273	126	46.2%	17	229	81	35.4%	16
A. Rape by Force	21	6	42.9%	$\vdash$	245	108	4.1%	11	208	71	34.1%	4
			1		28	18	64.3%	9	21	10	47.6%	2
3. Robbery, Total	17	6	52.9%	4	138	108	55.1%	23	263	109	41.4%	18
A. Fiream	4	2	50.0%	_	32	17	53.1%	3	37	23	62.2%	5
B. Knife	2		1		20	11	55.0%	2	36	17	47.2%	3
C. Other Weapon	9	3	50.0%	2	22	13	59.1%	2	26	6	34.6%	1
D. Strong Arm	5	4	80.0%	<b>—</b>	122	<i>L</i> 9	54.9%	16	161	99	36.6%	6
4. Assault — Aggravated,												
Total	<i>S</i> 9	4	67.8%	6	789	599	75.9%	91	1,052	738	70.2%	75
A. Fiream			1		32	25	78.1%	7	35	88	%0.08	8
B. Knife	10	∞	80.0%	$\vdash$	129	95	73.6%	15	122	87	71.3%	17
C. Other Weapon	6	7	77.8%	$\epsilon$	203	169	83.3%	38	274	168	61.3%	11
D. Hands, Fists, Feet, etc	c. 40	25	62.5%	S	425	310	72.9%	36	621	455	73.3%	4
5. Burglary, Total	651	117	18.0%	41	7,622	1,604	21.0%	530	8,300	1,610	19.4%	461
A. Forcible Entry	373	82	20.9%	53	4,176	950	22.7%	303	4,501	42	21.0%	258
B. Unlawful, No Force	233	35	15.0%	11	2,909	597	20.5%	202	3,129	574	18.3%	182
C. Attempt Forcible												
Entry	45	4	8.9%		537	27	10.6%	25	029	25	13.7%	21
6. Larceny-Theft, Total	2,073	641	30.9%	181	25,381	7,316	28.8%	2,112	26,464	7,477	28.3%	2,461
7. Motor Vehicle Theft,												
Total	128	88	45.3%	16	1,457	639	43.9%	156	1,517	594	39.2%	157
A. Autos	68	4	48.3%	13	876	472	48.3%	119	1,010	428	42.4%	116
B. Trucks and Buses	12	7	58.3%	2	171	78	456%	16	200	82	41.0%	8
C. Other Vehicles	27	$\infty$	29.6%	_	308	68	28.9%	21	307	<b>%</b>	27.4%	21
8. Arson, Total	11	$\kappa$	27.3%	æ	198	57	28.8%	38	202	63	31.2%	32
Index Crimes Total	2,963	628	29.7%	255	35,941	10,473	29.1%	2,967	38,053	10,697	28.1%	3,221
Index Crimes Less Arson	2,952	876	29.7%	727	35,743	10,416	29.1%	2,929	37,851	10,634	28.1%	3,189
E. Other Assaults — Simple***	799	674	84.4%	103	10,539	8,259	78.4%	1,378	10,299	8,060	78.3%	1,270
Reported Offenses Total	3,764	1,555	41.3%	358	46,484	18,735	40.3%	4,345	48,353	18,758	38.8%	4,491
**Are not included in index total	total											

			Printout 5 —	ut 5 –		ysis of	Index	Analysis of Index Crimes 12 Months	es 12 l	Month	S				
Total State		Jan.	Feb.	Mar.	Apr.	May	June	July	Aug.	Sep.	Oct.	Nov.	Dec.	% QLX	YTD % Change
Murder Murder	This Year Last Year	2 1	2 3	3	3		1 2	3	3.2	1 2	П П	1 2	v v	25 26	-3.8%
Rape Rape	This Year Last Year	111	21 15	21 41	27	18 22	22 23	36	36	12 24	22	26	21	273 229	19.2%
Robbery Robbery	This Year Last Year	11 24	23	15 27	15 27	20	13 20	25 32	9 13	13	18	81	17	196 263	-25.5%
Agg. Assault Agg. Assault	This Year Last Year	2 %	6 <del>4</del> 47	62 75	99	83	\$ 72	<b>2</b> 25 25 25 25 25 25 25 25 25 25 25 25 25	& ¥	¥ 18	98	61	59	789	-25.0%
Burglary Burglary	This Year Last Year	524 680	<i>5</i> 67 493	538	651	999	663 675	728 729	731	653 735	605	702	651	7,622 8,300	-8.2%
Larceny Larceny	This Year Last Year	1,705	1,679	1,748	1,935	2,190	2,269	2,711	2,471	2,152	2,310 2,346	2,138	2,073	25,381 26,464	4.1%
M/V Theft M/V Theft	This Year Last Year	91 106	97	81 129	116	133	132	132	136	125	129	157	128	1,457	4.0%
Arson Arson	This Year Last Year	12	17	22 19	31	18 20	25	119	11 29	11 16	81 41	8 13	11	198	-2.0%
Index Offenses Index Offenses	This Year Last Year	2,420	2,456 2,414	2,490	2,844 3,002	3,130 3,350	3,213 3,340	3,732 3,742	3,447 3,733	3,030	3,162	3,052	2,965 3,174	35,941 38,053	-5.6%
Percent Change		-10.7% 1.7% -11.3%	1.7% -		-5.3%	· %9 <b>.</b> 9–	-3.8%	-0.3%	-7.7%	-6.3%	-9.2%	<b>%9.0</b> –	<b>~9.9</b>	-5.6%	

# **CLASSIFICATION OF OFFENSES**

Uniformity in reporting under the Maine Uniform Crime Reporting System is based on the proper classification of offenses reported to or known by the police.

The adoption of the National System of Uniform Crime Reporting included the utilization of the offense classifications of that system. Law enforcement in this state has made accurate application of those classifications in the reports submitted to the Maine Uniform Crime Reporting System.

In view of the need for compatibility with the National System, "offenses" under the program are not distinguished by designation of "misdemeanors," "felonies" or violations of municipal ordinances.

The explanations of offense classifications may vary slightly from language used by those familiar with Maine state law. However, the major categories of offense classification remain the same between the national and state levels.

#### PART I OFFENSES

Offense data consists of information that has been extracted from reports of Part I crimes that have come to the attention of Maine law enforcement agencies. In general, Part I crimes are usually reported to law enforcement agencies. Part I crimes are comprised of the following offenses.

#### 1. HOMICIDE

- **1a.** Murder and Non-Negligent Manslaughter The unlawful killing of a human being with malice aforethought.
  - **General Rule** Any death due to a fight, quarrel, argument, assault or commission of a crime.
- **1b.** Manslaughter by Negligence The unlawful killing of a human being, by another, through gross negligence.

**General Rule** — The killing may result from the commission of an unlawful act or from a lawful act performed with gross negligence.

# 2. FORCIBLE RAPE

- **2a. Rape by Force** The carnal knowledge of a female forcibly and against her will.
  - **General Rule** Forcible rape of a female excluding carnal abuse (statutory rape) or other sex offenses.
- **2b. Attempted Forcible Rape** All assaults and attempts to rape.

#### 3. ROBBERY

The felonious and forcible taking of the property of an other, against his will, by violence or by putting him in fear. Includes all attempts.

**3a. Gun** — All robberies and attempted robberies involving the use of any type of firearm (revolvers, automatic pistols, shotguns, zip guns, rifles, pellet guns, etc.).

- **3b. Knife or Cutting Instrument** All robberies and attempted robberies involving the use of cutting or stabbing objects (knife, razor, hatchet, axe, scissors, glass, dagger, ice pick, etc.)
- **3c.** Other Dangerous Weapon All robberies or attempted robberies when any other object or thing is used as a weapon. (This includes clubs, bricks, jack handles, explosives, acid, etc.)
- **3d.** Strong Arm Hands, Fists, Feet, Etc. All robberies which include mugging and similar offenses where no weapon is used, but strong arm tactics are employed to deprive the victim of his property. This is limited to hands, arms, fists, feet, etc. As in armed robbery, includes all attempts.

#### 4. ASSAULT

An assault is an attempt or offer, with unlawful force or violence, to do physical injury to another.

**General Rule** — All assaults will be classified in the following categories excluding assaults with intent to rob or rape.

- **4a. Gun** All assaults and attempted assaults involving the use of any type of firearm (revolvers, automatic pistols, shotguns, zip guns).
- **4b. Knife or Cutting Instrument** All assaults and attempted assaults involving the use of cutting or stabbing objects (knife, razor, hatchet, axe, scissors, glass, dagger, ice pick, etc.)
- **4c.** Other Dangerous Weapon All assaults or attempted assaults when any other object or thing is used as a weapon (clubs, bricks, jack handles, explosives, acid, poison, burning, and cases of attempted drowning, etc.).
- **4d. Hands, Fists, Feet, Etc. Aggravated** Assaults which are of an aggravated nature when hands, fists, feet, etc., are used. To be classified as aggravated assault, the attack must result in serious injury.

#### 5. BURGLARY

**Breaking and Entering** — Unlawful entry or attempt - ed forcible entry of any structure to commit a felony or larceny.

**Note:** For Uniform Crime Reporting purposes, the terms "Burglary" and "Breaking and Entering" are considered synonymous. All such offenses and attempts are scored as burglary. Do not score the larceny. Breaking and Entering of a motor vehicle is classified as a larceny for Uniform Crime Reporting purposes.

General Rule — Any unlawful entry or attempted forcible entry of any dwelling house, attached structure, public building, shop, office, factory, storehouse, apartment, house trailer (considered to be a permanent structure), warehouse, mill, barn, camp, other building, ship or railroad car.

**5a. Forcible Entry** — All offenses where force of any kind is used to enter unlawfully a locked structure, with intent to steal or commit a felony.

This includes entry by use of a master key, celluloid, or other device that leaves no outward mark but is used to open a lock. Concealment inside a building, followed by the breaking out of the structure, is also included.

- **5b.** Unlawful Entry No Force Any unlawful entry without any evidence of forcible entry.
- **5c. Attempted Forcible Entry** When determined that forcible entry has been attempted.

# 6. LARCENY-THEFT (Except Auto Theft)

The unlawful taking of the property of another with intent to deprive him of ownership.

General Rule — All larcenies and thefts resulting from pocket-picking, purse snatching, shoplifting, larceny from auto, larceny of auto parts and accessories, theft of bicycles, larceny from buildings, and from coin-operated machines. Any theft that is not a robbery or the result of breaking and entering is included. Embezzlement, larceny by bailee, fraud or bad check cases are excluded.

# 7. MOTOR VEHICLE THEFT

The larceny or attempted larceny of a motor vehicle.

General Rule — This classification includes the theft or attempted theft of a motor vehicle which, for Uniform Crime Reporting designation, is described as a self-propelled vehicle that runs on the surface of the land and not on rails. Excludes reported offenses where there is a lawful access to the vehicle, such as a family situation or unauthorized use by others with lawful access to the vehicle (chauffeur, employees, etc.). Includes "joy riding." Excluded from this category are airplanes, boats, farm equipment and heavy construction vehicles, which are scored in the larceny category.

# 8. ARSON

Includes all arrests for violations of state laws and municipal ordinances relating to arson and attempted arson.

The willful or malicious burning to defraud, a dwelling house, church, college, jail, meeting house, public building, or any building, ship or vessel, motor vehicle or aircraft, contents of buildings, personal property of another, goods or chattels, crops, trees, fences, gates, lumber, woods, bogs, marshes, meadows, etc., should be scored as arson.

#### PART II OFFENSES

The Maine Uniform Crime Reporting System requires information on persons arrested and charged by municipal, county and state agencies on a monthly basis.

In compiling data for the monthly returns, the violations of municipal ordinances as well as state laws are to be included.

# 9. OTHER ASSAULTS

This class is comprised of all assaults and attempted assaults which are simple or minor in nature. These "Other Assaults" are also scored on ME UCR-1 under item 4e as an offense known to police. However, for the

purpose of this return, arrests for non-aggravated assaults are scored in this class.

#### 10. FORGERY AND COUNTERFEITING

Place in this class all offenses dealing with the making, altering, uttering or possessing, with intent to defraud, anything false in the semblance of that which is true.

#### **Include:**

- Altering or forging public or other records.
- Making, altering, forging or counterfeiting bills, notes, drafts, tickets, checks, credit cards, etc.
- Forging wills, deeds, bonds, seals, etc.
- Counterfeiting coins, plates, checks, etc.
- Possessing or uttering forged or counterfeited instruments.
- Signing the name of another or fictitious person with intent to defraud.
- All attempts to commit any of the above.

#### 11. FRAUD

Fraudulent conversion and obtaining money or property by false pretense.

# **Include:**

- Bad checks, except forgeries or counterfeiting.
- Leaving full-service gas station without paying attendant.
- Unauthorized withdrawal of money from an automatic teller machine.
- Failure to return rented VCRs or videotapes.

# 12. EMBEZZLEMENT

Misappropriation or misapplication of money or property entrusted to one's care, custody or control.

# 13. STOLEN PROPERTY: BUYING, RECEIVING, POSSESSING

Include in this class all offenses of buying, receiving, and possessing stolen property, as well as all attempts to commit any of these offenses.

# 14. VANDALISM

Vandalism consists of the willful or malicious destruction, injury, disfigurement or defacement of any public or private property, real or personal, without consent of the owner or person having custody or control by cutting, tearing, breaking, marking, painting, covering with filth, or any other such means as may be specified by local law. Count all arrests for the above, including attempts.

# 15. WEAPONS: CARRYING, POSSESSING

This class deals with violations of weapons laws such as:

- Manufacture, sale or possession of deadly weapons.
- Carrying deadly weapons.
- Furnishing deadly weapons to minors.
- · Aliens possessing deadly weapons.
- All attempts to commit the above.

# 16. PROSTITUTION & COMM. VICE

Include in this class the sex offenses of a commercial -

ized nature such as:

- Prostitution.
- Keeping a bawdy house, disorderly house or house of ill repute.
- Pandering, procuring, transporting or detaining women for immoral purposes.
- All attempts to commit the above.

# 17. SEX OFFENSES

(Except forcible rape, prostitution, and commercial - ized vice.) Include offenses against chastity, common de - cency, morals, and the like.

- Adultery and fornication.
- Buggery.
- Incest.
- Indecent exposure.
- Sodomy.
- Statutory rape (no force).
- All attempts to commit any of the above.

# 18. DRUG ABUSE VIOLATIONS

Drug abuse violation arrests are requested on the basis of the narcotics used. Include all arrests for violations of state and local ordinances, specifically those relating to the unlawful possession, sale, use, growing, manufacturing and making of narcotic drugs. Make the following subdivisions of drug law arrests, keeping in mind to differentiate between sale/manufacturing and possession.

- Opium or cocaine and their derivatives: morphine, heroin, codeine.
- Marijuana.
- Synthetic narcotics, manufactured narcotics which can cause true drug addiction: Demerol, methadones.
- Dangerous non-narcotic drugs: barbiturates, benzedrine.

#### 19. GAMBLING

All charges which relate to promoting, permitting or engaging in gambling. To provide a more refined collection of gambling arrests, the following breakdown should be furnished:

- Bookmaking (horse and sport books).
- Numbers and lottery.
- All other (include all attempts).

# 20. OFFENSES AGAINST FAMILY & CHILDREN

Include here all charges of non-support and neglect of family and children.

- Desertion, abandonment, or non-support.
- Neglect or abuse of children.
- Non-payment of alimony.

Note: Do not count victims of these charges who are merely taken into custody for their own protection.

# 21. DRIVING UNDER THE INFLUENCE

This class is limited to the driving or operating of any vehicle while drunk or under the influence of liquor or nar-cotic drugs.

#### 22. LIQUOR LAWS

With the exception of "Drunkenness" (Class 23) and "OUI" (Class 21), liquor law violations, state or local, are placed in this class. Do not include federal violations.

#### **Include:**

- Manufacturing, sale, transportation, furnishing, possessing, etc.
- Maintaining unlawful drinking places.
- Operating a still.
- Furnishing liquor to a minor.
- Illegal transportation of liquor.
- Possession of liquor by a minor.
- All attempts to commit any of the above.

#### 23. DRUNKENNESS

Include in this class all offenses of drunkenness or intoxication, with the exception of "OUI" (Class 21).

**NOTE:** Although "Drunkenness" and/or "Intoxication" offenses have been removed from a criminal offense category by the Maine Legislature, the category remains in the Uniform Crime Reporting Part II offenses and is to be used administratively. Persons taken into custody and/or referred to alcohol rehabilitation or "De-Tox" centers should be scored in this category by age, sex and race.

#### 24. DISORDERLY CONDUCT

Count in this class all disorderly persons arrested except those counted in classes 1 through 23.

#### 25. VAGRANCY

Maine criminal code has eliminated this as a violation, therefore arrests should no longer be scored for this of fense.

# 26. ALL OTHER OFFENSES

Include in this class every other state or local offense not included in classes 1 through 25.

- Admitting minors to improper places.
- Bigamy and polygamy.
- Blackmail and extortion.
- Bribery.
- Contempt of court.
- Discrimination, unfair competition.
- Kidnapping.
- Offenses contributing to juvenile delinquency (except as provided for in classes 1 through 25), such as employment of children in immoral vocations or practices, etc.
- Perjury and subornation of perjury.
- Possession, repair, manufacture, etc. of burglar's tools
- Possession or sale of obscene literature, pictures, etc.
- Public nuisances.
- Riot and rout.
- Trespass.
- Unlawfully bringing contraband into prisons or hospitals.
- Unlawful use, possession, etc. of explosives.

- Violations of state regulatory laws and municipal ordinances.
- Service of warrants.
- All offenses not otherwise classified.
- All attempts to commit any of the above.

#### 27. SUSPICION

Not reported in Maine.

#### 28. CURFEW AND LOITERING LAWS

(Juveniles) Count all arrests made for violations of local curfew or loitering ordinances.

# 29. RUNAWAY (Juveniles)

For purposes of the UCR program, report in this cate - gory apprehensions for protective custody as defined by local statute. Arrest of runaways from one jurisdiction by another agency should be counted by the home jurisdiction. Do not include protective custody actions with respect to runaways taken for other jurisdictions.

# **CALCULATION OF RATES**

The Uniform Crime Reporting program provides data for police executives to measure local problems. To facilitate this function, the local data must be converted into terms of rates and percentages. Simple formulas are presented which may assist in these computations.

#### **CRIME RATES**

One of the most meaningful crime statistics is the crime rate. This is the number of Part I offenses per 1,000 inhabitants. This rate can be calculated for any city, town or county.

To compute crime rates, divide the community population by 1,000 and divide the number of offenses in each class by that number. The answer is the number of offenses per 1,000 population and is the crime rate for that particular offense.

# Example:

- a. Population = 75,000.
- b. Number of burglaries = 215.

Divide  $75,000 \div 1,000 = 75.0$ .

Divide  $215 \div 75.0 = 2.87$ .

The crime rate for burglary is 2.87 per 1,000 inhabitants. This same computation can be completed to give you arrest rates per 1,000 inhabitants.

#### **CLEARANCE RATES**

The percentage of crimes cleared is obtained by dividing the number of offenses cleared by the number of offenses known. This answer is then multiplied by 100.

# Example:

- a. Number of clearances in robbery = 38.
- b. Number of total robberies = 72.

Divide  $38 \div 72 = 0.528$ .

Multiply  $0.528 \times 100 = 52.8$ .

The clearance rate for robbery is 52.8%.

#### CRIME TREND DATA

Local agencies can compute crime trends for a given offense for their individual agency for a particular period of time.

#### **Example:**

- a. Auto thefts in your jurisdiction for July through December last year were 21.
- b. Auto thefts in your jurisdiction for July through December this year were 29.

Subtract 29 - 21 = 8. Notice that 8 is an increase over the past year.

Divide  $8 \div 21 = 0.38$ . Always divide the difference by the total in the earlier time period.

Multiply  $0.38 \times 100 = 38.0$ .

Your trend in auto theft is a 38.0% increase for the last six months of this year as compared to the last six months of last year.

# POLICE EMPLOYEE DATA

Police employee rates are expressed as the number of employees per 1,000 inhabitants of your city or town. To compute this rate, divide your population by 1,000 and divide the number of employees in your department by this number.

# **Example:**

- a. Your jurisdiction's population = 75,000.
- b. Your agency's number of employees = 102.

Divide  $75,000 \div 1,000 = 75$ .

Divide  $102 \div 75 = 1.36$ .

Your employee rate is 1.36 employees per 1,000 inhabitants.

# **AUTHORITY**

The Maine Uniform Crime Reporting Act was passed by the Special Session of the 106th Legislature and was signed into law by the Honorable GOVERNOR KENNETH M. CURTIS on February 28, 1974.

# AN ACT RELATING TO THE INSTALLATION OF A UNIFORM CRIME REPORTING SYSTEM.

Revised Statutes, Title 25, Section 1544, amended. Section 1544 of Title 25 is amended by adding the new paragraph at the end to read as follows:

It shall be the duty of all state, county and municipal law enforcement agencies, including those employees of the University of Maine appointed to act as policemen, to submit to the State Bureau of Identification uniform crime reports, to include such information as is necessary to establish a Criminal Justice Information System and to enable the supervisor to comply with section 1544. It shall be the duty of the Bureau to prescribe the form, general content, time and manner of submission of such uniform crime reports. The Bureau shall correlate the reports submitted to it and shall compile and submit to the Governor and Legislature annual reports based on such reports. A copy of such annual reports shall be furnished to all law enforcement agencies.

The Bureau shall establish a category for abuse by adults of family or household members and a category for crimes that manifest evidence of prejudice based on race, religion, sexual orientation, ethnicity, or disability that are supplementary to its other reported information. The Bureau shall prescribe the information to be submitted in the same manner as for all other categories of the uniform crime reports.

Maine Department of Public Safety Uniform Crime Reporting Division 36 Hospital Street Augusta, Maine 04333-0042