


Picture Cards #1: Copy 5 sets. Cut apart and place one set in each envelope.




### Word Work Station U2 W2



Picture Cards #2: Copy 5 sets. Cut apart and place one set in each envelope.

Word Work Station U2 W2

Picture Cards #3: Copy 5 sets. Cut apart and place one set in each envelope.



Word Work Station U2 W2

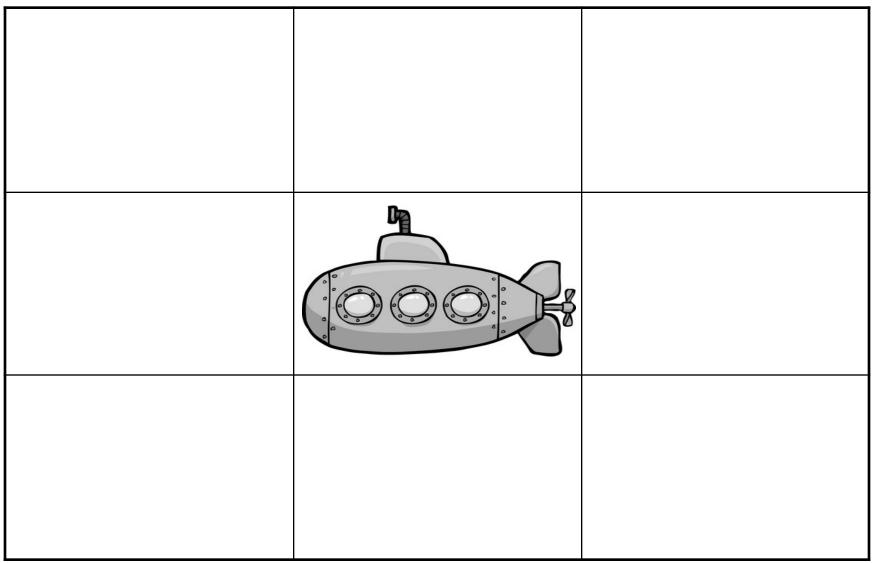
Word Bank #1				
robot	soap	elevator		
scissors	escalator	robe		
excited	roots	emotion		

# Word Bank #2

sad	ring	roll
roof	seal	exit
sand	suit	sandwich

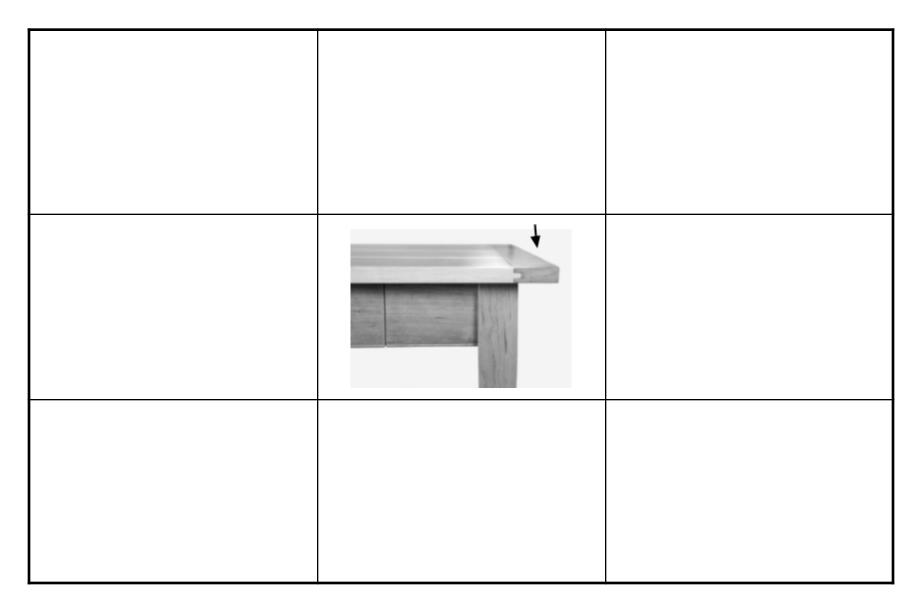
# Word Bank #3

ram	salad	rescue
sofa	sailboat	enemy
ruffle	rooster	exercise




RF.K.1, RF.K.2


$\begin{array}{c} \begin{array}{c} & 1 \\ $	



Picture Cards #1: Copy 5 sets. Cut apart and place one set in each envelope.



### Word Work Station U2 W2



Picture Cards #2: Copy 5 sets. Cut apart and place one set in each envelope.

Word Work Station U2 W2

Picture Cards #3: Copy 5 sets. Cut apart and place one set in each envelope.

