MAINE DEPARTMENT OF EDUCATION

# Child Nutrition Financial Reporting January 25, 2024

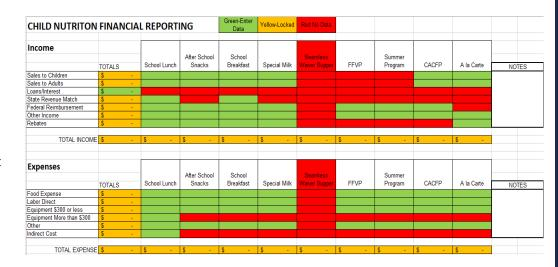
Presented by: Jodi Truman, Financial Specialist



Jodi.Truman@maine.gov

#### **Financial Worksheet**

Today we will be reviewing the Financial Worksheet provided to Sponsors as a tool to complete your Annual Financial Report.



Financial Management – A Financial worksheet of the school nutrition programs will establish and maintain financial accountability and integrity of the programs.



 $\underline{\mathsf{Home}} \to \underline{\mathsf{Maine Schools}} \to \underline{\mathsf{Child Nutrition}} \to \underline{\mathsf{Financial Information}} \to \underline{\mathsf{Financial Information}}$ 

Child Nutrition Home

Programs

CNPWeb/NFO

Student Eligibility & Applications

#### Financial

Legal References

Webinars and Training

Contact Us

#### **Financial Information**

If you have questions, please contact a member of the Child Nutrition staff.

Financial information is available for all child nutrition programs including income guidelines, reimbursement rates and expenses. In addition, the USDA and the Maine Department of Education provide guidance to help school districts submit and review reports that participate in the National School Lunch Program.

- · Catalog of Federal Domestic Assistance (CFDA) Numbers
- <u>Federal Meal Reimbursement Rates and Eligibility Guidelines</u> Current and previous years reimbursement rates, eligibility guidelines, and USDA food rates as well as the Catalog of Federal Domestic Assistance.
- Food Service Management Companies Samples of food service management contract as well as state and federal
  regulations pertaining to food service management companies in the school meals programs.
- MealPerWorkerHourTool Labor and staffing spreadsheet used during a review for labor evaluation. It is a guidance
  document and should be done regularly to determine an adequate MPWH for each kitchen.
- Student and Adult Pricing and Charging Information and guidance for student and adult pricing, bad debt, unallowable
  costs, and the most recent meal prices for districts across the state.
- Summer Food Service Program Reimbursement Rates

#### ✓ Financial Resources and Guidance

∧ Financial Reporting

Financial Reporting

Financial Reporting - Monthly, Yearly (xls)

## Financial Worksheet Location

 Financial Information | Department of Education (maine.gov)



## Account Summary from Business Office

#### ACCOUNT SUMMARY TRIAL BALANCE FOR FY23/JUL TO EOY

**FUND 0600** 

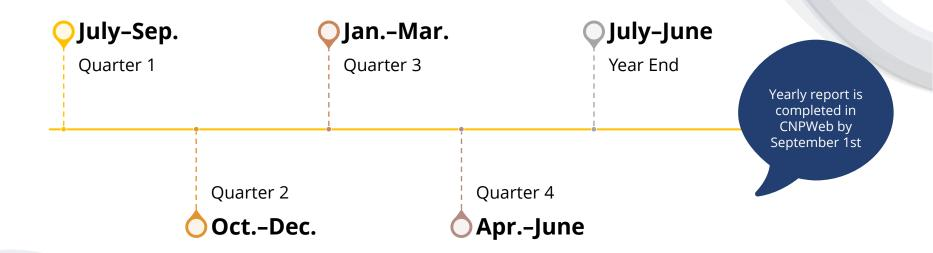
ACCOUNT ACCOUNT NAME	BEG. BALANCE	ORG	DEBITS	CREDITS	NET CHANGE	END BALANCE
600 1215	BEG. BALANCE	600	DEBTIS	CREDITS	NET CHANGE	END BALANCE
LOCAL FUNDS-SNP	.00	600	.00	100,000.00	-100,000.00	-100,000.00
600 1620	.00	600	.00	100,000.00	100,000.00	100,000.00
DAILY SALES NON-REIMB-SNP	.00		.00	44,446.50	-44,446.50	-44,446.50
600 1630		600				
SPECIAL FUNCTIONS	.00		.00	5,809.17	-5,809.17	-5,809.17
600 1996 REFUNDS/REBATES/EQUIPSALE-SNP	.00	600	.00	467.38	-467.38	-467.38
600 3250	.00	600	.00	467.36	-407.30	-467.36
STATE FUNDS-SNP	.00	000	.00	340,847.93	-340,847.93	-340,847.93
690 3251		600		,	,	,
LOCAL PRODUCE SNP	.00		.00	3,996.56	-3,996.56	-3,996.56
600 3254		600				
BREAKFAST REDUCED STATE SNP	.00		.00	2,346.50	-2,346.50	-2,346.50
600 3258 BREAKFAST PAID STATE SNP	.00	600	.00	03 314 16	02 214 16	03 314 16
600 4549	.00	600	.00	92,214.16	-92,214.16	-92,214.16
SUMMER FOOD SERVICE REVENUE	.00	000	.00	35,320.90	-35,320.90	-35,320.90
600 4551		600		33,323133	33,320130	55,525155
FED_SUBSIDY-LUNCH-REG-SNP	.00		.00	104,072.30	-104,072.30	-104,072.30
600 4553		600				
FED SUBSIDY-LUNCH-FREE\SNP	.00		.00	76,791.32	-76,791.32	-76,791.32
600 4554 FED SUBSIDY-BREAKFAST SNP	.00	600	.00	55,257.78	-55,257.78	-55,257.78
600 4557	.00	600	.00	33,237.78	-33,237.76	-33,237.76
PEBT SNP	.00	000	.00	1,884.00	-1,884.00	-1.884.00
600 4561		600		_,	_,	_,
SUPPLY CHAIN ASSISTANCE FUNDIN	.00		.00	33,263.50	-33,263.50	-33,263.50
TOTALS FOR FUND 0600						
SCHOOL NUTRITION PROGRAM	.00		.00	896,718.00	-896,718.00	-896,718.00
REPORT TOTALS	.00		.00	896,718.00	-896,718.00	-896,718.00



## MEFS Revenue Codes

	Description from Payment	MEFS Revenue # MEF	S Fund #
CFDA	SNP Federal Funds for School Meals		
	EDUC. SCHOOL NUTRITION, LUNCH (S.A.) Free and Reduced Meals	4553	2930
	EDUC. SCHOOL NUTRITION, LUNCH (REG.) Paid Meals	4551	2930
10.553	EDUC. SCHOOL NUTRITION, BREAKFAST	4554	2930
10.582	FFVP PAYMENT	4559	2930
10.555	EDUC. SCHOOL NUTRITION, AFTERSCHOOL SNACK	4556	2930
10.556	EDUC. SCHOOL NUTRITION, MILK PROG.	4555	2930
	SFSP Federal Funds for Meals		
10.559	SFSP ADMINISTRATIVE	4549	2930
10.559	SFSP OPERATIONAL	4380	2930
	CACFP Federal Funds for Meals		
10.558	CHILD ADULT CARE, CENTER MEALS	4560	2930
10.558	CHILD ADULT CARE, FDCH MEALS	4560	2930
10.558	CHILD ADULT CARE, FDCH ADMIN	4560	2930
10.558	CHILD ADULT CARE, CIL	4560	2930
	State of Maine Funding for School Meals		
	EDUC. SCHOOL NUTRITION, LUNCH REDUCED STATE	3254	2930
	EDUC. SCHOOL NUTRITION, LUNCH PAID STATE	3250	2930
	EDUC. SCHOOL NUTRITION, BREAKFAST REDUCED STATE	3258	2930
	EDUC. SCHOOL NUTRITION, BREAKFAST PIAD STATE	3258	2930
	EDUC. SCHOOL NUTRITION, STATE FUNDS LUN/BRK	3250	2930
	MEALS PUBLICLY FUNDED STUDENTS PRIVIATE ACADEMIES	3250	2930
	Special: Federal Funding Grants		
10.579	School Meals Equipment Grant	4547	2930
10.555	Supply Chain Assistance	4561	2930
10.649	Local PEBT	4557	2930
10.185	Description: EDUC. SCHOOL NUTRITION, LOCAL PRODUCE (LFS) New 2024	4353	2930
	Special: Maine Funding		
	Local Produce - Maine	3251	2930
	LD1183 New Funding for Breakfast and Lunch	3256	2930

## **Reporting Periods**





## **Programs**

- NSLP
- After School Snack
- School Breakfast
- Special Milk
- Seamless Supper Waiver (not to be used)
- FFVP
- SFSP From previous year
- CACFP
- A la Carte

Income											
			0-11	After School	School	0	Seamless	EE) (D	Summer	04055	A 1- 0-1-
	TOTALS		School Lunch	Snacks	Breakfast	Special Milk	Waiver Supper	FFVP	Program	CACFP	A la Carte
Sales to Children	\$	-									\$ -
Sales to Adults	\$	-									
Loans/Interest	\$	-									
State Revenue Match	\$	-									
Federal Reimbursement	\$	-									
Other Income	\$	-									
Rebates	\$	-									

## Reporting Child Nutrition Income

- Sales to Children
- Sales to Adults
- Loans/Interest
- State Revenue Match (meals)
- Federal Reimbursement (meals)
- Other Income
- Rebates

#### State Revenue Match and Federal Reimbursement Income

Sponsor Sur	mmary									Schools (2)
Checklis	st A	pplications	Forms	Activities			Claims	Payments		Users
										York County
Open Balance Tr	ansactions	Lunch	Breakfast	Snack	Mil	lk	Match	FFVP	Produce	Total Payable
Total Open Trans	actions	0.00	0.00	0.00	0.0	00	0.00	0.00	0.00	0.00
Batch Number	Date	Lunch	Breakfast	Snack	Mil	lk	Match	FFVP	Produce	Total Paymen
> 1279	1/8/2024	5,234.61	1,821.38	0.00	0.0	00	10,167.55	0.00	0.00	17,223.54
> 1274	12/11/2023	6,443.81	2,402.36	0.00	0.0	00	11,056.70	0.00	1,245.38	21,148.2
1268	11/10/2023	6,073.60	2,376.02	0.00	0.0	00	12,441.80	0.00	0.00	20,891.42
1262	10/12/2023	5,229.48	2,128.36	0.00	0.0	00	12,660.45	0.00	0.00	20,018.29
> 1253	9/12/2023	460.82	154.18	0.00	0.0	00	1,180.10	0.00	0.00	1,795.1
Total Payments		23,442.32	8,882.30	0.00	0.0	00	47,506.60	0.00	1,245.38	81,076.60



#### Income – State Revenue Match Maine Reimbursement Funds for Meals

- Listed as "Match "under the "Payment Tab" in CNPWeb
- Breakout Breakfast and Lunch using the totals from the "Claims Tab" in CNPWeb

Lunch Reimbursement	Lunches Served	Rate	Reimb Amount
Regular Free Lunch	795	4.3300	3,442.35
Regular Reduced-Price Lunch	161	3.9300	632.73
Regular Paid Lunch	2,405	0.4800	1,154.40
Total Lunches Served	3,361		5,229.48
State Reduced Lunch Reimbursement	161	0.4000	64.40
State Paid Lunch Reimbursement	2,405	3.8500	9,259.25
Total Lunch Reimbursement	3,361		14,553.13
Breakfast Reimbursement	Breakfasts Served	Rate	Reimb Amount
Regular Free Breakfast	501	2.2800	1,142.28
	501 166	2.2800 1.9800	
Regular Free Breakfast Regular Reduced-Price Breakfast Regular Paid Breakfast			328.68
Regular Reduced-Price Breakfast	166	1.9800	1,142.28 328.68 657.40 2,128.36
Regular Reduced-Price Breakfast Regular Paid Breakfast	166 1,730	1.9800	328.68 657.40
Regular Reduced-Price Breakfast Regular Paid Breakfast fotal Regular Breakfast	166 1,730	1.9800	328.68 657.40 2,128.36
Regular Reduced-Price Breakfast Regular Paid Breakfast	166 1,730 2,397	1.9800 0.3800	328.68 657.40



#### Income – Federal Reimbursement for Meals

- Listed as "Breakfast" and "Lunch" under the Payment Tab in CNPWeb
- Breakfast and Lunch amount totals from the Claims Tab in CNPWeb

Lunch Reimbursement	Lunches Served	Rate	Reimb Amount
Regular Free Lunch	795	4.3300	3,442.35
Regular Reduced-Price Lunch	161	3.9300	632.73
Regular Paid Lunch	2,405	0.4800	1,154.40
Total Lunches Served	3,361		5,229.48
State Reduced Lunch Reimbursement	161	0.4000	64.40
State Paid Lunch Reimbursement	2,405	3.8500	9,259.25
Total Lunch Reimbursement	3,361		14,553.13
Breakfast Reimbursement	Breakfasts Served	Rate	Reimb Amount
Regular Free Breakfast	501	2.2800	1,142.28
Regular Reduced-Price Breakfast	166	1.9800	328.68
Regular Paid Breakfast	1,730	0.3800	657.40
Total Regular Breakfast	2,397		2,128.36
State Reduced Breakfast Reimbursement	166	0.3000	49.80
State Paid Breakfast Reimbursement	1,730	1.9000	3,287.00
Total Breakfast Reimbursement	2,397		5,465.16
im Reimbursement Amount			20,018.29
			0.00
rious Reimbursement Amount			0.00



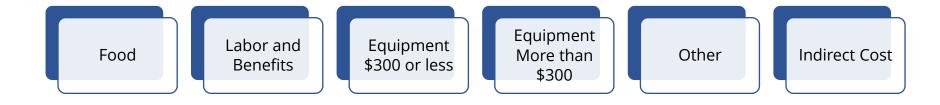
#### Sponsor Summary

	Sc	h	00	ls	(2)	)

Checklis	st A	pplications	Forms	Activitie	s	Claims	Payments		Users
						'			York County
Open Balance Tr	ansactions	Lunch	Breakfast	Snack	Milk	Match	FFVP	Produce	Total Payable
Total Open Trans	actions	0.00	0.00	0.00	0.00	0.00	0.00	0.00	0.00
Batch Number	Date	Lunch	Breakfast	Snack	Milk	Match	FFVP	Produce	Total Payment
> 1279	1/8/2024	5,234.61	1,821.38	0.00	0.00	10,167.55	0.00	0.00	17,223.54
> 1274	12/11/2023	6,443.81	2,402.36	0.00	0.00	11,056.70	0.00	1,245.38	21,148.25
> 1268	11/10/2023	6,073.60	2,376.02	0.00	0.00	12,441.80	0.00	0.00	20,891.42
> 1262	10/12/2023	5,229.48	2,128.36	0.00	0.00	12,660.45	0.00	0.00	20,018.29
> 1253	9/12/2023	460.82	154.18	0.00	0.00	1,180.10	0.00	0.00	1,795.10
Total Payments		23,442.32	8,882.30	0.00	0.00	47,506.60	0.00	1,245.38	81,076.60

Income												
				After School	School		Seamless	55.5	Summer	04.055		
	TOTA	ALS	School Lunch	Snacks	Breakfast	Special Milk	Waiver Supper	FFVP	Program	CACFP	A la Carte	NOTES
Sales to Children	\$	-										
Sales to Adults	\$	-										
Loans/Interest												
State Revenue Match	\$	12,660.45	\$ 9,323.65		\$ 3,336.80							
Federal Reimbursement	\$	7,357.84	\$ 5,229.48		\$ 2,128.36							
Other Income	\$	-										
Rebates	\$	-										
TOTAL INCOME	\$	20,018.29	\$ 14,553.13	\$ -	\$ 5,465.16	\$ -	\$ -	\$ -	\$ -	\$ -	\$ -	

## Reporting Child Nutrition Expenses by Program



## Financial Worksheet -Expenses

Expenses												
	TOTALS		School Lunch	After School Snacks	School Breakfast	Special Milk	Seamless Waiver Supper	FFVP	Summer Program	CACFP	A la Carte	NOTES
Food Expense	\$	-										1,0120
Labor Direct	\$	-										
Equipment \$300 or less	\$	-										
Equipment More than \$300	\$	-										
Other	\$	-										
Indirect Cost	\$	-										
TOTAL EXPENSE	\$	-	\$ -	\$ -	\$ -	\$ -	\$ -	\$ -	\$ -	\$ -	\$ -	

## **Net Income / Loss**

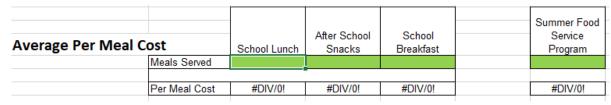
Based on the total income minus total expenses reported in the worksheet, the profit or loss is indicated here.



The Yearly Tab will combine all months for you giving you a complete picture of the program.

		O-hadlush	After School	School	Caracial Mills	Seamless	EE/D	Summer	CACED	A I- O- I-
		School Lunch	Snacks	Breakfast	Special Milk	Summer	FFVP	Program	CACFP	A la Carte
NET INCOME / LOSS	\$ 20,018.29	\$ 14,553.13	\$ -	\$ 5,465.16	\$ -	\$ -	\$ -	\$ -	\$ -	\$ -

### Average Per Meal Cost






By entering the number of meals served for the month of reporting, an average meal cost is determined for

- Lunch
- After School Snacks
- Breakfast





### Fund Balance/Checkbook Balance

✓ Beginning Balance

Use 1<sup>st</sup> quarter beginning balance as of July 1st

√ Total Expenses

Total expenses reported from July 1 – June 30

√ Total Income

This is the income reported from July 1 – June 30

✓ Ending Balance

Beginning Balance + Income
- Expenses = Fund Balance





## **Open Office Hours**

- January 30<sup>th</sup> 1pm-2pm
- February 6<sup>th</sup> 1pm-2pm
- February 13<sup>th</sup> 1pm-2pm

#### Email jodi.Truman@maine.gov

I will send you a link to the meeting if you wish to attend





Stay Connected!

### **Find Us Online!**

- www.maine.gov/doe
- @MaineDOEComm
- @mainedepted
- @mdoenews
- @MaineDepartmentofEducation1