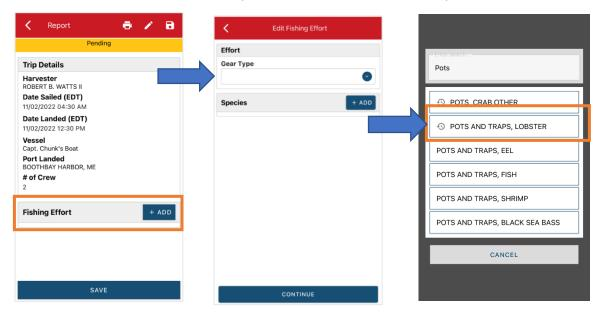
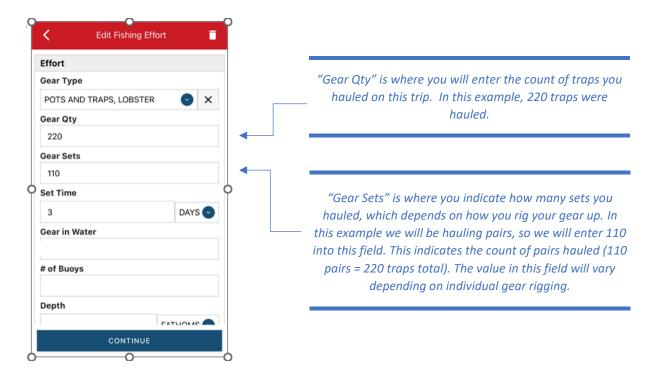
## ENTERING LOBSTER FISHING EFFORT INFORMATION IN THE VESL APP

The instructions below explain how to fill out reporting fields that relate to traps hauled and traps in the water. Please contact us at 207-633-9414 if you have questions.

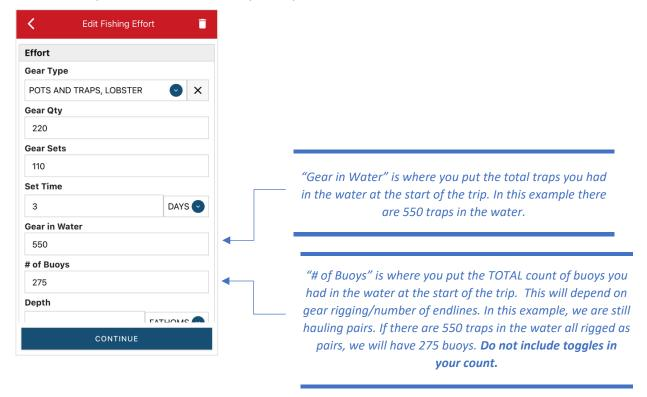
1) After you've created a new report in the VESL app and entered your Trip Details, you will click the +ADD button next to Fishing Effort. The first question asks for "Gear Type". For lobster, the "Gear Type" is always POTS AND TRAPS, LOBSTER. This is important as it will dictate the fields you see next.



2) Once you choose Pots and Traps, Lobster for "Gear Type", you will enter the total traps hauled and number of sets hauled on this trip.

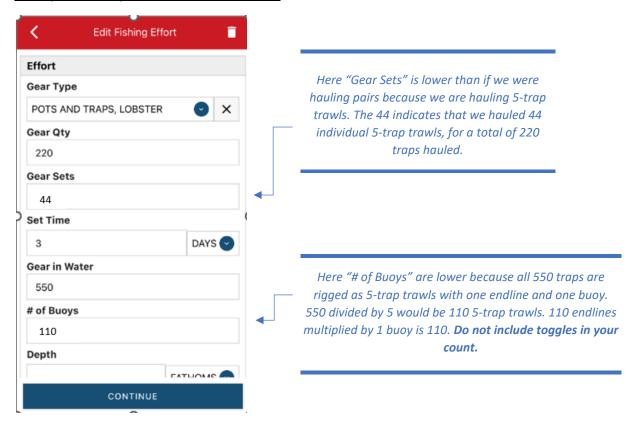


3) Once you fill out your "Set Time" (typically "days" for set time unit), the report asks for total traps in water and total buoys in water at the start of your trip.



4) What if you don't haul pairs? Below you will find two other examples with different gear configurations but with the same number of total traps and buoys in the water.

**Example 1: 5-Trap Trawls with ONE endline** 



**Example 2: 10-Trap Trawls with TWO endlines** 

