Maine CDC WIC Nutrition Program Civil Rights Training

> FFY2024 Adapted with permission from California WIC Program



Equality for All

Civil Rights Facilitator's Guide Maine CDC WIC Nutrition Program Adapted from California WIC Program, with permission

Revised for FFY2024

Equality for All

Who:	Who is this training designed for?
	The United States Department of Agriculture (USDA) mandates that all programs receiving Food and Nutrition Services (FNS) funding to train their staff on civil rights. This training is designed for local agency and state WIC staff to meet this requirement.
What:	What is this training about?
	This training provides information on discrimination, federal and state civil rights requirements, and civil rights complaint procedures.
	USDA requires the Civil Rights training include:
	• Collection and Use of Data
	Effective Public Notification System
	Complaint Process
	Monitoring Visits
	Noncompliance
	Reasonable Accommodations for Persons with Disabilities
	Language Assistance Requirements
	Customer Service / Conflict Resolution
	The Facilitator's Guide provides directions, instructions and actual training content. The instructions are written to assist the trainer in facilitating specific segments. The directions give step-by-step procedures for conducting each training activity. Learner centered activities have been incorporated.
Why:	Why is this training required?
	The USDA Food and Nutrition Service establishes policies prohibiting discrimination in all FNS nutrition programs and activities, whether federally funded or not.
Duration	3 hours
Materials	Trainee workbook
	Computer and projector for PowerPoint slides
~	Pens or pencils
Set-up:	Tables for small groups or pairs of trainees

Agenda

1.	Welcome, Introductions, Agenda and Objectives Review	10 minutes
2.	Warm-Up Activity	15 minutes
3.	Ethnicity and Race	20 minutes
4.	Data Collection	15 minutes
5.	WIC Protected Categories	15 minutes
6.	Discrimination Concepts	20 minutes
7.	Accommodating Participants with Disabilities and	20 minutes
	Limited English Proficiency	
8.	Customer Service and Conflict Resolution	20 minutes
9.	Complaint Procedures	30 minutes
10.	Public Notification, Monitoring Visits, and Resolution of	5 minutes
	Noncompliance	
11.	Closing Activity, Evaluation	10 minutes

Objectives

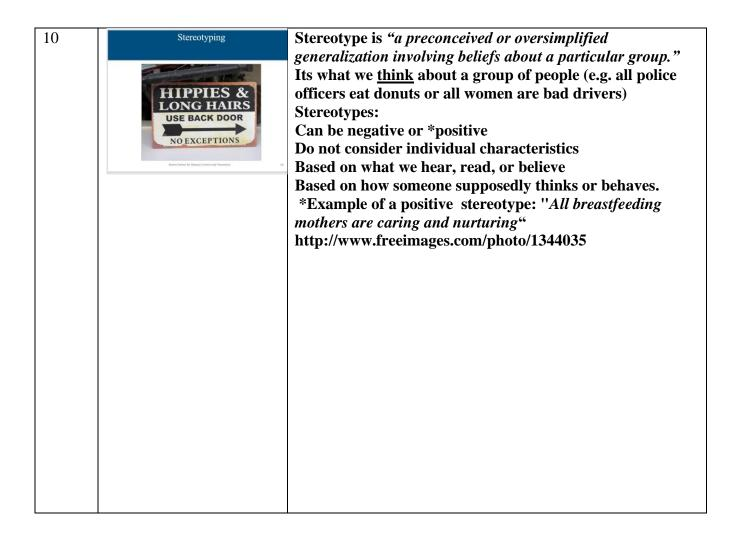
At the end of this training, trainees will be able to:

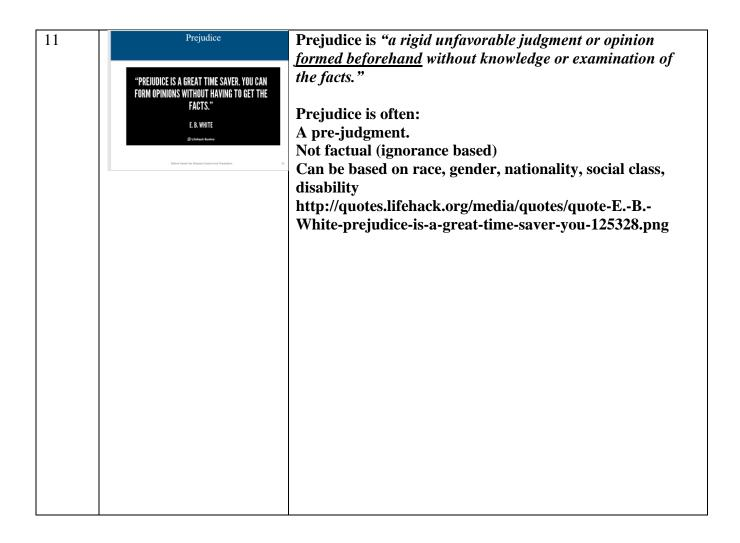
- Understand Maine CDC WIC policies regarding civil rights and discrimination
- Identify examples of the protected categories listed in the Rights and Responsibilities section of the Maine CDC WIC Participant Booklet
- Distinguish between stereotype, prejudice, and discrimination and explore their roles in protecting civil rights.
- Describe methods for making reasonable accommodations for participants with disabilities and limited English proficiency.
- Differentiate between ethnicity and race and review USDA's reporting requirements regarding these terms.
- Learn the steps WIC staff must take in the discrimination complaint process.
- Explore ways to prevent complaints using customer service and conflict resolution techniques.

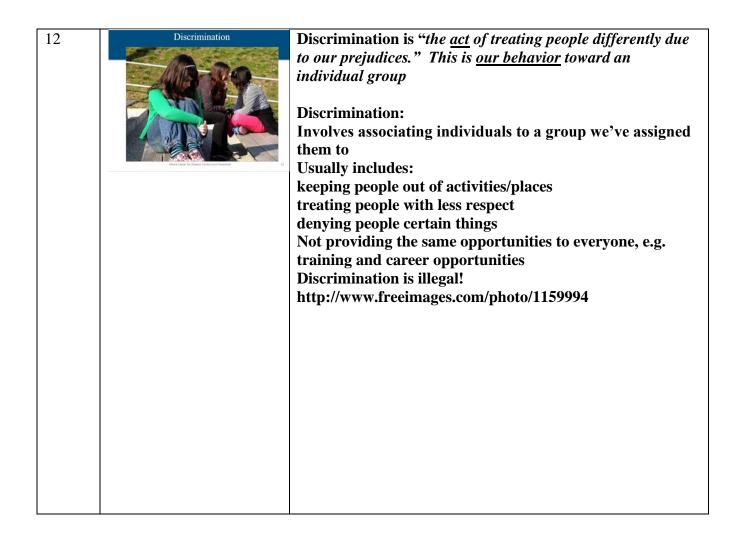
Slide 2	Equality for All	Welcome trainees to the "Equality for All" civil rights
	Civil Rights Training	training.
		uuning.
	and the second se	Training purpose:
		• USDA requires all WIC staff attend civil rights training
		annually to prevent discrimination
		• This training plays a key role in high quality customer
		services
		Instruct trainees to turn to the Agenda and Objectives on
Slide 3	Equality for All	pages 2 and 3 in their workbooks and review. Ask trainees:
Since 5	Civil Rights Training	What does the term "civil rights" mean?
	PEAN	What does the term civil rights that you have?
	tet et t	Explain: Our society was built on rights for the people and by
	10.00	the people. The Declaration of Independence mentions
		"inalienable rights". We have constitutional rights, and we
	Maine degeneration of Headland Halance Services	have civil rights. Civil rights are the rights of individuals to be
		treated equally. All civil rights categories must be honored
	December 1 Charles	and protected to ensure all people are treated fairly.
Slide 4	Protected Categories	Say: The protected categories are mandated by State and
	🕅 Federal	Federal Laws
	State	
Slide 5	Mains Center for Disease Control and Prevention 4	Dath state and federal WIC metasted Ciril Dickts
Silde 5		Both state and federal WIC protected Civil Rights categories are listed in Rights & Responsibilities on in
		Spirit MIS, on our website and in the WICShopper App.
	Version for any sector of the secto	:
	Mains Center for Disease Central and Pressuition c	
Slide 6	WIC Protected Categories	Say: Here is a list of the state and federal protected categories.
		Read: categories out loud.
	Federal State • Race • Update: Per Bostock Memo	In agreement with USDA/FNS, Maine WIC/DHHS only
	Color dated May 5, 2022 National Origin FNS has changed the nondiscrimination protected	processes civil rights complaints regarding sex or disability
	Age parties to now include gender Sex identity or sexual orientation. Disability This means all complaints will	internally. All other complaints are sent directly to
	Creed Sexual Orientation	USDA/FNS. Ask trainass: Are there any categories you were not aware
	Make Center for Disase Central and Prevention 6	Ask trainees: Are there any categories you were not aware of?
		Activity 2: WIC Protected Classes
		Instruct trainees to turn to page 5 in their workbooks and
		complete the matching exercise. They may work alone, in pairs
		, or table groups.
		Debrief: Answers to matching exercise.
		Activity 3:

		 Ask: trainees to turn to page 6-7 and review the definitions and the examples of each class. They can use this page for a reference. Discuss with a partner what protected class you found interesting Read aloud the following story, or tell a personal story in your own words: Imagine you are in a bank applying for a loan and you notice the loan officer is staring at you. After collecting your loan information, she excuses herself to discuss your application with her supervisor. You overhear the loan officer mentioning to her supervisor that you don't look like the type of person who would repay a loan. The loan officer returns and informs you that you do not qualify for the loan and your application has been denied. Debrief: Ask Trainees what they thought of the story Ask trainees how that would make them feel.
Slide 7	Race An individual belonging to one of the accepted anthropological groups; or the perception, based usually on physical characteristics, that a person is member of a racial group. Color Color of skin, including shade of skin within a racial group. National Origin The country or part of the world that an individua or his or her accestors are from. Age Age discrimination Act of 1967 applies to person 40 years old and over. Sex Gender, sexual harassment, prognancy, childbirth breastfeeding Disability Physical or metal impairment, permanent or temporary Creed A followed spiritual belief Sexual Orientation The direction of one's affection, sexual, or emotional attractions involving others.	Race (read definition) Color (read definition) National Origin - (read definition) ***Most complaints associated with language or accents are covered here. Age (read definition) Sex ** includes Gender and sexual harassment, as well as pregnancy, childbirth, & breastfeeding status. This means pregnancy-related conditions are protected, including mastitis, gestational diabetes, postpartum depression, loss or end of pregnancy or recovery from loss or end of pregnancy. Lactation accommodations require employers to provide reasonable time to allow employee to express breastmilk, and place to pump milk in private that is near workplace; A toilet stall is not acceptable. Disability ** (read definition) Creed (read definition) – it is important to note that this does not have to be an organized group, traditional denomination, or world religion in order to be protected. Sexual Orientation (read definition) In addition to these protected categories, the UDSA also requires accommodations for individuals with disabilities and/or limited English proficiency.
Slide 8	Americans with Disabilities Act (ADA)	The Americans with Disabilities Act (ADA) is the most comprehensive federal legislation that prohibits discrimination against people with disabilities Who is protected by ADA? ADA protects individuals with disabilities. A disability is a physical or mental impairment that substantially limits an individual's major life activities. Major life activity means functions such as caring for one's self, performing manual tasks, walking, seeing hearing, speaking, breathing, learning and working. This includes function of the

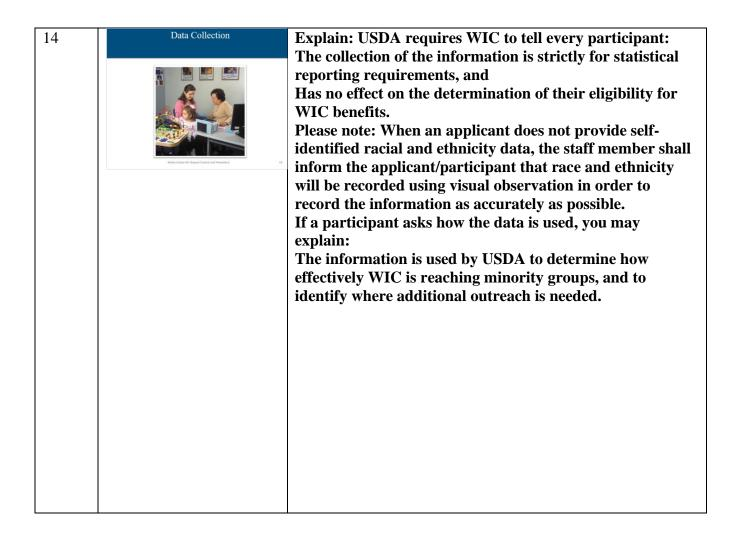
		immune system, normal cell growth, digestive, bowel, bladder, neurological, brain, respiratory, circulatory, cardiovascular, endocrine, and reproductive functions (ADA Amendments Act 2008). In addition, women, infants and children must be accommodated if medically or nutritionally warranted (nutrition tailoring)
Slide 9	Limited English Proficiency (LEP)	State and local agencies must take reasonable steps to ensure "meaningful" access to program information and services by people with Limited English Proficiency (LEP). These services may include: • Providing interpreters • Providing printed materials in different languages Who is protected? Individuals for whom English is not their primary language and who have a limited ability to read, speak, write or understand English. Local agencies must adhere to LEP policies Procedures taken by LA staff must include: • Proper identification of individuals needing language assistance • Consistent provision of interpreter services to LEP participants • Documentation in participant record when interpreter service is refuse Service provisions for LEP participants may depend on the number and frequency of LEP participants served. Volunteers or children may be used if they are competent enough to understand and interpret English. A shortage of resources does not eliminate the LEP requirement. Now we will review some potential causes for a Civil Rights complaint.








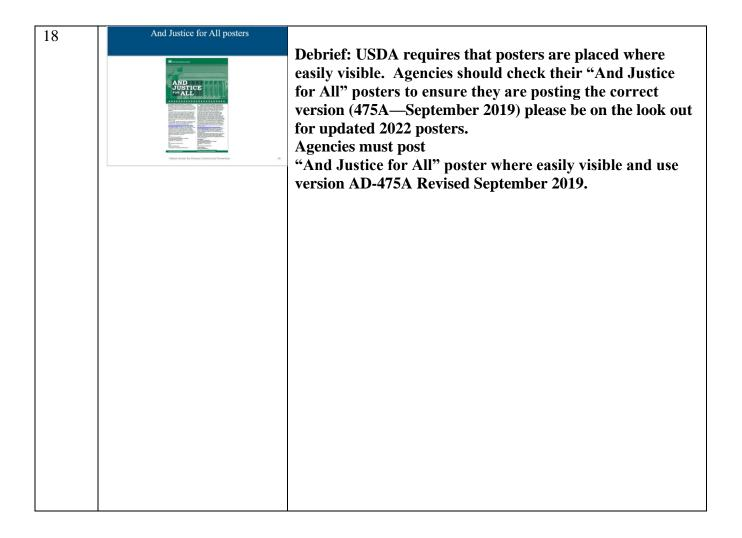
13	Data Collection	Ask: So Why does WIC collect Ethnicity and Race data? Debrief: All USDA funded programs are required to collect this data. Data is used to determine how well WIC is reaching potential eligible persons. Data helps identify areas where additional outreach is needed.



15	Customer Service & Conflict Resolution	We can often prevent conflict from occurring by providing excellent customer service to our participants during individual consultations, group education, front
	Conflicts can happen Be Prepared!	 during individual constitutions, group education, front desk contact, phone calls, and language on signage and outreach materials. Be patient and polite Listen with presence and compassion Avoid sarcasm Be empathetic Do not be afraid to ask for help to resolve a situation Smile whenever possible ^a Apologize where appropriate To avoid offending anyone, be open to valuing the other person's opinion Do not feel you have the need to have the last word Treat everyone the same no matter who they are, how they look, or how they act Impose policies that impact all people the same Treat everyone with dignity and respect While many conflicts can be resolved using the aforementioned strategies, your safety is the number one priority. Be safe Call 911 if needed (better safe than sorry) And trust your instincts

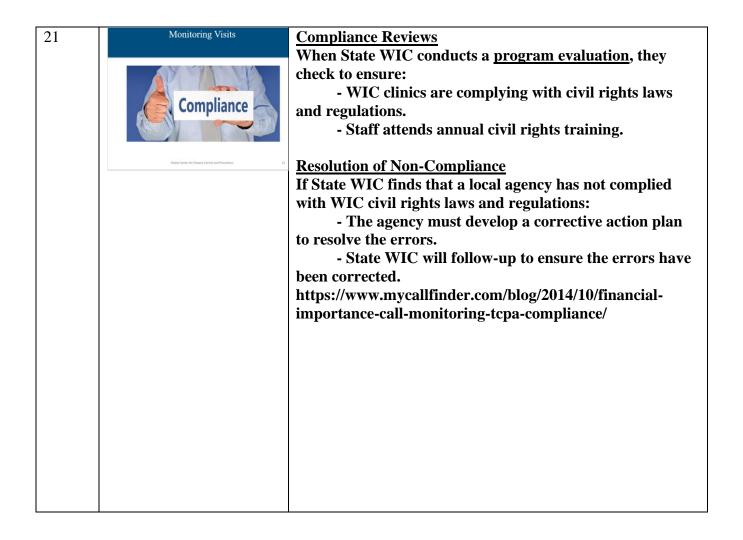
16	Complaints What are the Local Agency responsibilities?	If a participant claims to have been discriminated against, these steps must be followed:
	<image/> <image/> <image/> <image/> <image/> <text><text></text></text>	 these steps must be followed: Step 1 Apologize to the participant and inform a supervisor immediately. Note: the participant has up to 180 days after the incident to report the complaint. Complaints may be written, verbal or anonymous. Step 2 If the supervisor cannot resolve the situation: Share the rights and responsibilities information in the on our webpage and in the WICShopper app with the participant. Assist the participant with filing a complaint, if necessary. Note: Maine CDC WIC Policy CR-4 provides detail on filing a complaint. Step 3 Send the complaint to the addresses listed here. If the participant files the complaint her/himself, provide the addresses for where to send the complaint.
		• Note: the agency must respond to the complaint within 5 days.
		You must protect the individual's confidentiality. Details of the complaint should only be shared among: - WIC supervisors the neuron filing the complaint
		- the person filing the complaint - State WIC Civil Rights Coordinator
		- Staff involved in the incident
		http://www.freeimages.com/photo/680529

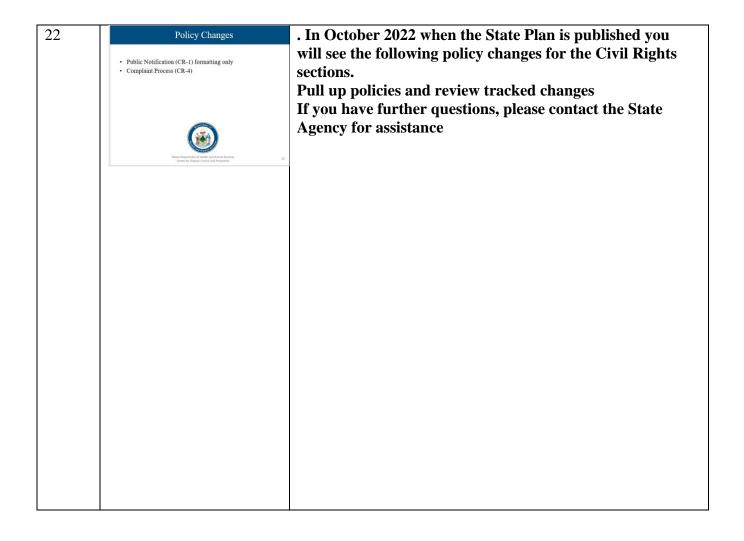




19	<section-header><section-header><section-header><section-header><section-header><section-header><section-header><section-header><text><text><text><text><text></text></text></text></text></text></section-header></section-header></section-header></section-header></section-header></section-header></section-header></section-header>	There are two kinds of nondiscrimination statements: the "full" version and the "short" version. Maine CDC WIC Program Policy CR-1 provides details on use of each statement. The nondiscrimination statement is not required for nutrition education and breastfeeding promotion and support materials that strictly provide a nutrition message and simply carry the WIC logo with no other mention of the WIC program.

20	Public Notification Nondiscrimination Statement – Short Statemen Short statement: This institution is an equal opportunity provider.	The short statement may be used if material is too small to permit the full statement, however must be the same size font as the body of the text to ensure the important of the statement is not overlooked Full details can be found
	I has institution is an equal opportunity provider.	in Policy CR-1





Activity 1

(p.4)

Ethnicity and Race

Instructions: Review the USDA ethnicity and race categories below. In your table groups, share which categories you would choose for yourself and why.

Ethnic Category (Choose one)	Definition
Hispanic or Latino	A person of Cuban, Mexican, Puerto Rican, South or Central America, or other Spanish culture or origin regardless of race. The term "Spanish origin" can be used in addition to "Hispanic" or Latino".
Not Hispanic or Latino	A person not having Cuban, Mexican, Puerto Rican, South or Central American, or other Spanish culture or origin, regardless of race.
Race Category (Choose as many as apply)	Definition
American Indian or Alaska Native	A person having origins in any of the original peoples of North or South American (including Central America), and who maintains tribal affiliation or community attachment.
Asian	A person having origins in any of the original peoples of the Far East, Southeast Asia, the Indian subcontinent including, for examples, Cambodia, China, India, Japan, Korea, Malaysia, Pakistan, the Philippine Islands, Thailand, or Vietnam.
Black or African American	A person having origins in any of the black racial groups of Africa. Terms such as "Haitian" can be used in addition to "Black or African American".
Native Hawaiian or Other Pacific Islander	A person having origins in any of the original peoples of Hawaii, Guam, Samoa, or other Pacific Islands.
White	A person having origins in any of the original peoples of Europe, Middle East, or North Africa.

Ethnic / Racial Categories as Identified in SPIRIT

Slide	Data Collection	Ask: Why does WIC collect Ethnicity and Race data:
10	Anneren Bitter Bitter Hotes Hetertenstellt Bitter Hetertenstellt Bitter Hetertenstellt Bitter	 Debrief: All USDA funded programs are required to collect this data. Data is used to: Determine how well WIC is reaching potential eligible persons Identify areas where additional outreach is needed
Slide 11	Data Collection	 Data Collection: Explain: USDA requires WIC to tell every participant: The collection of the information is strictly for statistical reporting requirements, and Has no effect on the determination of their eligibility for WIC benefits If a participant asks how the data is used, you may explain: <i>The information is used by USDA to determine how effectively WIC is reaching minority groups, and to identify where additional outreach is</i>
		<i>Explain:</i> While explaining this information to each participant, WIC staff must assess the applicant's understanding of the verbal explanation of ethnicity and race.
		Explain: <u>Ethnicity and race</u> questions must be asked at <u>initial</u> certification.
		The <u>Rights and Responsibilities</u> information must be reviewed with every participant at <u>all</u> certifications.
		Encourage participants to self-report their ethnicity and race, and stress the importance of the information. If the participant refuses, WIC staff must select and enter an ethnicity and race for them in the MIS. Explain: While many staff may feel uncomfortable asking the questions, it is a USDA requirement (like asking the drug and alcohol questions).
		Refer trainees to Appendix I <i>Ethnicity and Race</i> (p.18) and Appendix II <i>Ethnicity and Race Data Collection Flowchart</i> (p.19). Review both.
		Ask: what questions do you have?
		Activity 2—Data Collection Ask trainees to turn to Activity 2 on page 5 in their workbooks and answer the questions individually.
		Debrief: Review answers as a group. Ask a few people to share ways they have effectively asked the ethnicity and race questions (question 6 in the activity).
		Probe for other comments and ideas as time permits.

Activity 2 (p.5)

Ethnicity and Race Data Collection

Instructions: Answer each question below independently.

- 1. What are the two civil rights questions that WIC staff must ask all participants?
 - □ Height and Weight
 - □ Ethnicity and Race
- 2. When is WIC staff required to collect ethnicity and race data?
 - □ Whenever time is available
 - □ At initial certification or enrollment
- 3. What are the two items that WIC staff must explain to participants when collecting ethnicity and race data?
 - □ The collection of the information is necessary to receive their food benefits, and could have an effect on receiving WIC benefits.
 - □ The collection of the information is strictly for statistical reporting and has no effect on the determination of their eligibility for WIC benefits.
- 4. What information must WIC staff review with a participant / authorized representative at <u>all</u> certifications?
 - □ Rights and Responsibilities
 - \Box Race and Ethnicity
- 5. What should WIC staff do if a participant refuses to state her ethnicity or race?
 - \Box Ask them why they won't answer
 - □ Select and enter an ethnicity and race for them and enter it into SPIRIT

Optional Discussion Question: What are some ways that you have effectively asked the ethnicity and race questions?

Slide 12	<section-header><image/><image/><image/> Protected Categories Federal Federal State</section-header>	Explain: WIC has protected civil rights categories that are mandated by State and Federal laws.
Slide 13		These WIC protected Civil Rights categories are listed in the Rights and Responsibilities of the WIC participant booklet. Both state <u>and</u> federal WIC protected Civil Rights categories are listed in the Rights & Responsibilities on page 3 of the WIC participant booklet
Slide 14	<section-header><section-header><section-header><section-header></section-header></section-header></section-header></section-header>	 Say: Here is a list of the protected categories. Read list. What categories, if any, have you never heard before? Activity 3: WIC Protected Categories Instruct trainees to turn to page 6 in their workbooks and complete the matching exercise. They may work alone, in pairs, or table groups. Debrief: Answers to matching exercise. Activity 4: WIC Protected Categories review Ask trainees to turn to page 7 and review the definitions and the examples of each category. They can use this page for a reference. Discuss with a partner what protected class you found interesting, and which class(es) apply to you. The full USDA Nondiscrimination Statement lists the federally protected categories in the first paragraph. USDA Nondiscrimination Statement, required for all WIC Programs to use, is included for your reference. This statement is in the participant handbook; full statement must also be included on all notifications of ineligibility, adverse action (such as appeal notice), program home webpage (or a link to it), and public information, including program literature. The shorter version can be used for printed materials put out by your program if the document is too small to include the full version. Read aloud the following story, or tell a personal story in your own words:

 Imagine you are in a bank applying for a loan and you notice the loan officer is staring at you. After collecting your loan information, she excuses herself to discuss your application with her supervisor. You overhear the loan officer mentioning to her supervisor that you don't look like the type of person who would repay a loan. The loan officer returns and informs you that you do not qualify for the loan and your application has been denied. Debrief: Ask trainees what they thought, and how that would make them feel?
 Instruct trainees to break up into their small groups. Ask them to share a situation in which they <u>felt</u> they were discriminated against and the impact that it had on them. Debrief: Ask for a volunteer(s) to share their story with the larger group. Thank them for sharing.

Activity 3 (p. 6) WIC Protected Categories

Instructions: For each **Category** listed below, match the Civil Rights **definition** in the right-hand column. Write the letter of the definition in the **Answer** column.

Answer	Class	Definition
H	Disability	A. A followed spiritual belief. It does not have to be an organized group or traditional denomination
F	Ancestry	B. An individual belonging to one of the accepted anthropological groups; or the perception, based usually on physical characteristics.
С	Color	C. Includes shade of skin within a racial group.
D	Sex	D. Gender (including breastfeeding)
<u> </u>	Religion	E. The country or part of the world that an individual or his or her ancestors are from.
J	Sexual Orientation	F. The people who were in a person's family in past times.
<u> I </u>	Political affiliation or opinion	G. Applies to persons 40 years old and over.
G	Age	H. Physical or mental impairment, permanent or temporary.
<u> </u>	Race	I. Known to be a member of a political group or to have certain political views.
<u> </u>	National Origin	J. The direction of one's affection, sexual or emotional attractions involving others.
K	Reprisal	K. The act of being threatened or retaliated against for participating in any aspect of the discrimination complaint process.

Activity 4 (p. 7) WIC Protected Categories (or Classes)

Blue shaded items: Federally protected groups for WIC Gray shaded items: State protected groups Pink shaded items: Both Federal and State

Protected	Definition	Examples
Category		
Creed	A followed spiritual belief. It does not have to be an organized group, traditional denomination, or world religion.	Catholic, Latter-Day Saints, Muslim, Jewish, etc.
Race	An individual belonging to one of the accepted anthropological groups; or the perception, based usually on physical characteristics, that a person is a member of a racial group.	African American—Black Caucasian—White Mongolian—Asian
Color	Color of skin; including shade of skin within a racial group.	Black, light brown, brown, dark brown, white, etc.
National Origin	The country or part of the world that an individual or his or her ancestors are from. (Most complaints associated with language or accents are covered here.)	Mexican, Cuban, Japanese, Vietnamese, Chinese, etc.
Age	Age discrimination Act of 1967 applies to persons 40 years old and over.	An individual 40 and over.
Disability	Physical or mental impairment, permanent or temporary	Blind, alcoholic, paraplegic, amputee, epileptic, arthritic, etc.
Sexual Orientation	The direction of one's affection, sexual or emotional attractions involving others.	Heterosexual, homosexual, bisexual
Sex	Gender, sexual harassment, pregnancy, childbirth, breastfeeding	Female, male, hermaphrodite; pregnancy-related medical conditions include mastitis, gestational diabetes, postpartum depression, loss or end of pregnancy or recovery from loss or end of pregnancy. Lactation accommodation: requires employer to provide a reasonable amount of time to allow employee to express breastmilk, and a place to pump milk in private that is near the workplace. A toilet stall is not an acceptable place to pump.
Gender	See description above	
Reprisal	No one employed or representing USDA shall intimidate, threaten, harass, coerce, or discriminate against anyone who participates in any aspect of the discrimination complaint process.	A person files a complaint and is treated unfairly or retaliated against.

Nondiscrimination Statement FNS food assistance programs other than SNAP and FDPIR (available in Spanish from USDA)

In accordance with Federal civil rights law and U.S. Department of Agriculture (USDA) civil rights regulations and policies, the USDA, its Agencies, offices, and employees, and institutions participating in or administering USDA programs are prohibited from discriminating based on race, color, national origin, sex (including gender identity and sexual orientation), disability, age, or reprisal or retaliation for prior civil rights activity in any program or activity conducted or funded by USDA.

Persons with disabilities who require alternative means of communication for program information (e.g. Braille, large print, audiotape, American Sign Language, etc.), should contact the Agency (State or local) where they applied for benefits. Individuals who are deaf, hard of hearing or have speech disabilities may contact USDA through the Federal Relay Service at (800) 877-8339. Additionally, program information may be made available in languages other than English.

To file a program complaint of discrimination, complete the <u>USDA Program Discrimination Complaint</u> <u>Form</u>, (AD-3027) found online at: <u>http://www.ascr.usda.gov/complaint_filing_cust.html</u>, and at any USDA office, or write a letter addressed to USDA and provide in the letter all of the information requested in the form. To request a copy of the complaint form, call (866) 632-9992. Submit your completed form or letter to USDA by:

- mail: U.S. Department of Agriculture Office of the Assistant Secretary for Civil Rights 1400 Independence Avenue, SW Washington, D.C. 20250-9410;
- (2) fax: (202) 690-7442; or
- (3) email: program.intake@usda.gov.

This institution is an equal opportunity provider.

Short version to be used if material is too small to permit full statement—Policy CR-1: This institution is an equal opportunity provider.

Slide 15	Stereotyping	Stereotype is "a preconceived or oversimplified generalization involving beliefs about a particular group". It is what we <u>think</u> about a group of people (e.g., all police officers eat donuts, or all women are bad drivers).
	Minis Barren of Walt self-trans in case 3	 Stereotypes: Can be negative or positive (ask for positive examples—such as "All breastfeeding mothers are caring and nurturing") Do not consider individual characteristics Based on what we hear, read, or believe Based on how someone supposedly thinks or behaves
Slide 16	Prejudice "PREJUDICE IS A GREAT TIME SAVER, YOU CAN FORM OPINIONS WITHOUT HAVING TO GET THE FACTS." E.B. WHITE @ Unders Survey	 Prejudice is "a rigid unfavorable judgment or opinion <u>formed</u> <u>beforehand</u> without knowledge or examination of the facts." Prejudice is often: A pre-judgment Not factual (ignorance based) Can be based on race, gender, nationality, social class, disability

Slide 17	Discrimination	 Discrimination is "the act of treating people differently due to our prejudices." It is making a distinction of one person or a group of persons from others, either intentionally, by neglect, or by the actions or lack of actions based on a protected class. This is <u>our behavior</u> toward an individual group. Discrimination involves associating individuals to a group we've assigned them to. It usually includes: Keeping people out of activities / places Treating people with less respect Denying people certain things Not providing the same opportunities to everyone, e.g., training and career opportunities Discrimination is illegal
		Verification of Citizenship or Immigration Status: not required for WIC participation; it is illegal for this issue to result in discrimination from program enrollment.
		Activity 5: Discrimination Concepts Instruct trainees to turn to Activity 5, page 9 in their workbooks. Have them work in small groups or alone and answer each question.
		Debrief: Have trainees share their answers with the larger group. Discuss as needed.
		Optional activity: read <u>Brown Eyes, Blue Eyes</u> ; debrief with large group.
		Ask trainees to turn to Activity 6, pages 10-11 in their workbooks. Have them work in their groups; ¹ / ₂ group review and answer questions to scenario 1, and ¹ / ₂ group review and answer questions to scenario 2. Review as a group at end.

Activity 5 (p. 9) Discrimination Concepts

- Stereotype: an oversimplified generalization or belief about a particular group
- **Prejudice:** a rigid <u>unfavorable</u> judgment or opinion formed beforehand, without knowledge or examination of the facts
- Discrimination: the <u>act</u> of treating people differently due to prejudices

Instructions: Read each statement and determine which concept(s) apply.

- 1. "I can't stand her. She always wears those nose rings."
 - □ Stereotype □ Discrimination
 - □ Prejudice □ All of these
- 2. "She's going to have to wait for her food benefits. As big as she is, she obviously doesn't need more food."
 - □ Stereotype □ Discrimination
 - $\Box Prejudice \qquad \Box All of these$
- 3. "Most participants come from poor families."
 - □ Stereotype □ Discrimination
 - □ Prejudice □ All of these
- 4. "I think if she wants to be a part of WIC, she should speak English."
 - □ Stereotype □ Discrimination
 - □ Prejudice □ All of these
- 5. "I am not going to approve her for WIC. She is obviously not eligible since she is wearing a diamond ring."
 - □ Stereotype □ Discrimination
 - □ Prejudice □ All of these

Brown Eyes, Blue Eyes

Martin Luther King, Jr. was assassinated on April 4, 1968. The next day, Jane Elliott, an elementaryschool teacher in Iowa, found herself trying to explain his death to her classroom of third-graders. In the all-white town of Riceville, Iowa, students were familiar with King but could not understand who would want him dead, or why.

Elliott said, "I knew it was time to deal with this in a concrete way, because we'd talked about discrimination since the first day of school. But the shooting of Martin Luther King, Jr., one of our 'Heros of the Month' two months earlier, couldn't be explained to little third-graders in Riceville, Iowa."

She came to class the next day with a plan: she aimed to make prejudice tangible to her students. At the start of class, she divided the students into two groups: brown-eyed kids and blue-eyed kids. She then made a shocking announcement: Brown-eyed kids were superior to blue-eyed kids— "They're the better people in the room." The groups were separated: Blue-eyed kids were forced to sit at the back of the classroom. Brown-eyed kids were told that they were smarter. They were given extra time at recess. The blue-eyed kids had to wear special collars, so that everyone would know their eye color from a distance. They two groups were not allowed to mix at recess.

Elliot was shocked at how quickly the class was transformed. "I watched those kids turn into nasty, vicious, discriminating third-graders...it was ghastly," she said. Friendships seemed to dissolve instantly, as brown-eyed kids taunted their blue-eyed former friends. One brown-eyed student asked Elliott how she could be the teacher "if you've got blue eyes."

At the start of class, the following day, Elliott walked in and announced that she had been wrong. It was actually the brown-eyed children who were inferior. This reversal of fortune was embraced instantly. A shout of glee went up from the blue-eyed kids as they ran to place their collars on their lesser, brown-eyed counterparts.

On the day when they were in the inferior group, students described themselves as sad, bad, stupid, and mean. "When we were down," one boy said, his voice cracking, "it felt like everything bad was happening to us." When they were on top, the students felt happy, good, and smart.

Even their performance on academic tasks changed. One of the reading exercises was a phonics card pack that the kids were supposed to go through as quickly as possible. The first day, when the blueeyed kids were on the bottom, it took them 5.5 minutes. On the second day, when they were on top, it took 2.5 minutes. "Why couldn't you go this fast yesterday?" Elliott asked. One blue-eyed girl said, "We had those collars on..." Another student chimed in, "We couldn't stop thinking about those collars."

Elliott's simulation made prejudice concrete—brutally concrete. It also had an enduring impact on the students' lives. Studies conducted ten and twenty years later showed that Elliott's students were significantly less prejudiced than their peers who had not been through the exercise.

Excerpt from Made to Stick by Chip Heath and Dan Heath, pp. 111-112

Activity 6 (p. 10-11) Case Studies

Following are two civil rights discrimination case studies. Each scenario provides a real-life situation that may exist in a WIC site. Answer the question below each case study.

1. Case Study — Ms. Diaz

Ms. Diaz has an appointment at 9:15 at the Funtown City Hall site. She arrives at the site 15 minutes prior to her appointment. The site serves a high number of refugees from Africa. Ms. Diaz, who is not an African refugee, attends this site because it is close to her workplace. She notices that she is the only non-African descent participant in the site when she arrives.

It is now 9:45, and Ms. Diaz is still waiting for the nutritionist. She sees participants who came into the office after her, who have had their appointments and are leaving. She lets the receptionist know that she is still waiting and was told that it would probably be only an additional 5 minutes. However, 10 minutes pass and Ms. Diaz is still waiting to be seen. She tells the receptionist that she needs to be at work in 45 minutes. Ms. Diaz asks to speak with the supervisor. Ms. Diaz lets the supervisor know that she's seen other participants come and go within 15 minutes of coming into the site. She tells the supervisor that she feels that the staff sees other participants first because they are of African descent, and she is not. The supervisor tells her that if she wants to file a complaint, she can call the State WIC Program. The supervisor gives Ms. Diaz the State WIC Program's telephone number and explains to her about her right to file a complaint.

Ms. Diaz eventually sees the nutritionist who provides her with an excellent nutrition education session and issues her food benefits to her. Ms. Diaz leaves the Funtown City Hall site frustrated and unhappy due to the delay in waiting time and she calls the State WIC Program to complain.

Which protected class would this discrimination complaint fall under?

- □ Race
- □ Reprisal
- □ National origin

Optional question for added discussion: What could staff have done differently?

- They could have explained the reason for the wait time.
- Supervisor could have apologized and tried to be more empathetic.

2. Case Study – Ms. Johnson

Ms. Johnson has just learned that she is four months pregnant and wants to sign to receive WIC services. She was previously on the WIC program with her other children who are now teenagers. She calls the Southend WIC office and schedules an appointment.

On the day of her appointment, Ms. Johnson arrives at the clinic site 15 minutes late for her appointment, but has all the required eligibility information with her. When she walks up to the receptionist desk, the receptionist notices that Ms. Johnson is legally blind and unable to read the signs and other information at the desk. The receptionist becomes nervous and does not know how to help Ms. Johnson, so she speaks loudly to inform her that they will need to reschedule her appointment. When Ms. Johnson asks why the appointment needs to be rescheduled, the receptionist loudly states that "It is because we are not equipped to assist people with your condition." The receptionist informs her that there may be someone to assist her "kind of people" at an appointment time next week.

Which protected class would this discrimination complaint fall under?

- □ Race
- □ Disability
- □ Religion

Optional question for added discussion: What could staff have done differently?

- Serve the participant because she has all the required eligibility information.
- Do no yell at the participant, use a normal voice.
- Always sincerely apologize for situations.
- The receptionist could have asked a more experienced co-worker or supervisor for assistance when she did not know what to do.

Slide 18	Americans with Disabilities Act (ADA)	 <u>ADA</u> Activity 7: ADA and LEP Ask trainees to refer to Activity 7 on page 12 (ADA and LEP) in their workbooks. Ask for a volunteer to read the top half under ADA. Definition of disability: physical or mental impairment which substantially limits one or more major life activities. Major life activity means functions such as caring for one's self, performing manual tasks, walking, seeing hearing, speaking, breathing,
		learning and working. This includes function of the immune system, normal cell growth, digestive, bowel, bladder, neurological, brain, respiratory, circulatory, cardiovascular, endocrine, and reproductive functions (ADA Amendments Act 2008). Instruct the group to state ways their agency provides reasonable
		 accommodation for participants with disabilities. Probe for: Parking lots Entrances / exits and halls Elevators and restrooms Sign language interpreters Braille Service animals
		• * women, infants and children must be accommodated if medically or nutritionally warranted (nutrition tailoring)
Slide 19	Limited English Proficiency (LEP) Image: Comparison of the second seco	 LEP 1. Ask for a volunteer to read the bottom half of the page under LEP 2. Instruct the group to state ways their agency provides reasonable accommodation for participants with LEP. Probe for: Interpreters Written materials in different languages
		 Volunteers or family members, including spouses or children, may not be used unless the participant refuses interpreter services and requests the volunteer or family member to interpret for them. Requirements regarding language and sign language interpreter services is included in Policy CR-6 Language Access.
		Debrief: Ask trainees to state ways an agency might discriminate against a WIC applicant / participant with a disability or limited English proficiency or share some of the following ideas and ask if they are discriminatory (trainer can add some additional scenarios that are not discriminatory). Probe for:

• Compaction (comparation)
• Segregation (separation)
 Different waiting times
• Facilities or services not accessible to people with disabilities
• Failing to advise a LEP participant that an interpreter will be provided free of charge
• Requiring people with LEP to bring their own interpreter
 Treating people with disabilities differently from other participants
• Operating a WIC site in an area that is not accessible to people in certain groups (no public transportation)
 Providing different WIC benefits to individuals based on their membership in a protected class

Activity 7 (p. 12)

Americans with Disabilities Act and Limited English Proficiency

Americans with Disabilities Act (ADA)				
What is it?	The Americans with Disabilities Act (ADA) is the most comprehensive federal legislation			
	that prohibits discrimination against people with disabilities			
Who is protected	ADA protects individuals with disabilities. A disability is a physical or mental impairment			
by ADA?	that substantially limits an individual's major life activities			
ADA mandates	Reasonable accommodation is a modification or adjustment to enable individuals with			
reasonable	disabilities to have equal access to benefits and privileges of a service or program, such as:			
accommodation				
	Changing existing facilities to make them accessible or usable			
	Acquiring or modifying equipment			
	 Modifying tests, training materials, or policies to accommodate program 			
participants with disabilities				
Limited English Proficiency (LEP)				
What is it?	State and local agencies must take reasonable steps to ensure "meaningful" access to			
	program information and services by people with Limited English Proficiency (LEP).			
	These services may include:			
	Providing interpreters			
	Providing printed materials in different languages			
Who is	Individuals for whom English is not their primary language and who have a limited ability			
protected?	to read, speak, write or understand English.			
Local agencies	Procedures taken by LA staff must include:			
must adhere to				
LEP policies	 Proper identification of individuals needing language assistance 			
	 Consistent provision of interpreter services to LEP participants 			
	 Documentation in participant record when interpreter service is refused 			

Slide 20	<section-header></section-header>	 <u>Customer Service</u> <u>Activity 8: Customer Service</u> <u>Ask trainees to turn to Activity 8 on page 13 in their workbooks.</u> Have a volunteer read the scenario as trainees follow along. Instruct trainees to read the instructions for Activity 8. Debrief: Ask trainees to select one spokesperson from each table group and share their answers with the larger group. Ask trainees to provide one example of how someone helped resolve a similar situation at WIC and prevented a discrimination complaint. Explain that often we can prevent conflict from occurring by providing excellent customer service to our participants during individual consultations, group education, front desk contact, phone
Slide 21	Great Service Minimizes Conflict "I do not like this person. I must get to know him better." Abraham Lincoln	calls, and language on signage and outreach materials.Ask trainees what this quote means to them.Probe: for situations where the initial contact with a person may have been an unfavorable experience.

Activity 8

(p. 13)

Customer Service

Scenario: It is 11:50 A.M.; you have had computer network issues all morning, and the waiting room is packed. The front door open and a woman comes in with her two toddlers, voice raised as she is waving her hands in the air. There is a room full of participants patiently waiting to be assisted when the woman walks to the front desk, points her finger in your face, and states very loudly, "Get me your supervisor now! I have a complaint!"

Instructions: Answer the following questions in your groups. (Possible answers)

1. How do you handle this situation?

Let the participant know that you are here to help her Have a coworker get the supervisor, while you try to find out what's wrong Stay calm!!

- What can you say to her that might make her feel valued? Apologize for the situation that has obviously upset her Let her know that you are going to help; you have asked for your supervisor to come, and the supervisor will be able to address her concerns in a private office
- 3. What actions might you use to calm the situation (tone of voice, body language, eye contact)? Use a calm, pleasant voice Keep your body language open and relaxed Make eye contact with the participant Let the participant speak without interruptions
- 4. Describe how she might be feeling or what may have upset her.

She might be feeling angry because of the way she was treated at a store
She might have been embarrassed at a store when she picked up the wrong food items and was told she could not buy them
She may have thought you released information to an unauthorized person, such as her former partner
She may have been expecting her benefits to be mailed, but she has not received them

5. What words can you use to convey you understand, have compassion for, empathize with, and respect the participant?

Let her know that you will make sure she has a better experience with you Let her know that WIC values her commitment to making sure her children are healthy and safe

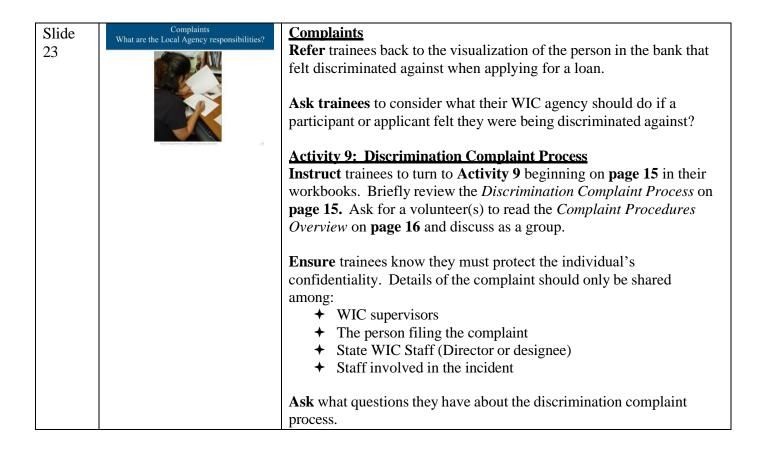
Slide	Conflict Re	esolution	Conflict Resolution
22		Conflicts <u>can</u> happen	Explain: Many things can cause frustration or confusion for WIC participants, which can lead to complaints. These complaints can often be prevented or diffused.
		Be Prepared!	Ask trainees:
	Mana Department of Holds a	erd Barne Service 77	Do all participants understand how WIC works when they leave an appointment?
			Are all participants comfortable with asking questions?
			Do all participants retain the information provided to them?
			Review handout: In Times of Conflict, on page 14
			• Ask: what methods have you found difficult to do?
			• Emphasize the need to:
			Be safe
			• Call 911 if needed (better safe than sorry)
			Trust your instincts

In Times of Conflict

(p.14)

We can often prevent conflict from occurring by providing excellent customer service to our participants.

- ✤ Be patient and polite
- + Listen with presence and compassion
- + Avoid sarcasm
- ✦ Be empathetic
- + Do not be afraid to ask for help to resolve a situation
- + Smile whenever possible
- + Apologize where appropriate
- + To avoid offending anyone, be open to valuing the other person's opinion
- ✤ Do not feel you have the need to have the last word
- + Treat everyone the same no matter who they are, how they look, or how they act
- + Impose policies that impact all people the same
- ✦ Treat everyone with dignity and respect



Activity 9

(page 15)

Discrimination Complaint Process

If a participant claims to have been discriminated against, these steps must be followed:

Step 1

- Apologize to the participant and inform a supervisor immediately.
- Note: the participant has up to 180 days after the incident to report the complaint. Complaints may be written, verbal or anonymous.

Step 2

If the supervisor cannot resolve the situation:

- Share the rights and responsibilities information in the WIC Participant Booklet with the participant.
- Assist the participant with filing a complaint, if necessary.
- Note: Maine CDC WIC Policy CR-4 provides detail on filing a complaint.

Step 3

Send the complaint to the addresses listed below. If the participant files the complaint her/himself, provide the addresses for where to send the complaint.

• Note: the agency must respond to the complaint within 5 days.

Send the complaint form to:

United States Department of Agriculture Office of the Assistant Secretary for Civil Rights 1400 Independence Avenue, SW Washington, DC 20250-9410 Fax: (202) 690-7442 Email: program.intake@usda.gov

AND

Send a copy to: Maine CDC WIC Nutrition Program ATTN: Ginger Roberts-Scott 11 SHS 286 Water Street, 4th Floor Augusta, ME 04333

Office of DHHS Legal Counsel 11 SHS Augusta, ME 04333

Note: Details of the complaint are <u>confidential</u> and should only be shared among WIC supervisors, staff involved in the incident, the person filing the complaint, and the State WIC Director or designee.

Complaint Procedures Overview (pg. 16)

Local Agency staff must advise the participant that their identity is kept confidential, except for the purpose of investigating the complaint, or conducting hearings or judicial proceedings.

The Local Agency shall ensure the following information is provided in the written complaint:

1. Participant Information

- a. Name
- b. Address
- c. Telephone number
- d. Or other means of contacting the individual

2. Local Agency Information

- a. LA name
- b. Location where the participant receives WIC services

3. Complaint Description

a. The nature of the incident/action that led to the participant feeling discriminated against

4. Persons involved or who may have knowledge of the incident / action

- a. Names
- b. Titles
- c. Business addresses
- 5. **Date(s)**
 - a. Date the incident/action occurred
 - b. If continuing, the duration of incidents/actions

The Local Agency **shall not** interfere with any rights or privileges of a participant because she/he made a complaint or allegation, testified, assisted, or participated in the investigation, proceeding, or hearing relating to the incident/action.

Because of a complaint, the LA must ensure that no person is:

- Intimidated
- Threatened
- Coerced
- Discriminated against

Slide	Public Notification	Public Notification
24	60	Explain: Federal law requires WIC programs to inform potential
		 WIC applicants or participants about: + Program availability—inform applicants and potentially
		eligible persons of the availability of the program and the
		steps necessary for participation
	Kina Angerer of Noti Johnson Kina (Rights and responsibilities—inform applicants, participants and potentially eligible persons of their program rights & responsibilities
		 Complaint procedures—advise applicants and participants at the service delivery point of their right to file a complaint, and the complaint procedures.
		 Nondiscrimination policy—all information and sources, including web sites, used to inform the public about FNS programs must contain a nondiscrimination statement. The statement is not required to be included on every page of the program web site; at a minimum, the nondiscrimination statement or a link to it must be included on the home page of the program information.
		Ask trainees to state ways in which their agency notifies the public of their civil rights.
		Probe for:
		• Outreach
		 "And Justice for All" poster—prominent display Nondiscrimination statement on materials
		 Make program information available to public upon request
		• Inform potentially eligible persons, applicants, participants
		and community partners of program or changes in program
		• Convey message of equal opportunity in all photos and other graphics used to provide program or program-related information
		 Provide information in alternative formats for persons with disabilities and in appropriate language(s) for LEP individuals.
Slide		Ask trainees: Where should "And Justice for All" posters be in
25		your WIC sites?
		Debrief: USDA requires that posters are placed where they are easily visible. LA's should check their "And Justice for All" posters to ensure they have the correct version (AD-475A).
		Refer trainees to Appendix IV on page 21 in their notebooks for instructions on downloading the current "And Justice for All" posters. Supplies may also be ordered through the State Agency.

Slide 26	<section-header><section-header><text><text><text><list-item><list-item><list-item><list-item><list-item></list-item></list-item></list-item></list-item></list-item></text></text></text></section-header></section-header>	 Explain: There are two kinds of nondiscrimination statements: the "full" version and the "short" version. Maine CDC WIC Program Policy CR-1 provides details on use of each statement. Explain: The nondiscrimination statement is not required for nutrition education and breastfeeding promotion and support materials that strictly provide a nutrition message and simply carry the WIC logo with no other mention of the WIC program.
Slide 27	Public Notification Nondiscrimination Statement – Short Statement	Explain: The short statement may be used if material is too small to permit the full statement. Full details can be found in Policy CR-1
	Short statement: This institution is an equal opportunity provider.	
	Minis Department of Multi-Ard Farence Factors 21	
Slide 28	Monitoring Visits Compliance	 Monitoring Visits: Explain: When the SA conducts a program monitoring visit, they check to ensure: WIC clinics are complying with civil rights laws and regulations All staff members attend annual civil rights training
	Hard Raution of Hald and Society 20	 Resolution of Non-Compliance Explain: If the SA finds that a LA has not complied with WIC civil rights laws and regulations: The LA must develop a corrective action plan to resolve the issue(s) The SA will follow up to ensure the issues have been corrected

Slide 29		 Read the following: The Museum of Tolerance in Los Angeles welcomes its visitors in a unique and compelling way. Visitors must wait in the lobby until invited into the museum by a tour guide. The guide points out there are only two doors to enter the museum: One door is marked "Prejudiced" The other door is marked "Unprejudiced" Visitors are instructed to enter the door that most represents them. Almost always, the door marked "unprejudiced" is selected. The brave visitor who is first to try the door is unable to turn the knob. Much to everyone's surprise, the "unprejudiced" door is locked. The only way to enter the museum is through the door marked "prejudiced." Debrief: This is a powerful lesson. We are all prejudiced in some way for some reason. We must acknowledge this to ourselves. The real question is not "Am I acting on my prejudices?" It is in the action that discrimination exists. Thank trainees for their participation. Certificates of Completion can be found in the Trainee Workbook. Ask trainees to complete the evaluation at the back of their workbooks.
Slide 30	Questions? Presenter's Name Title Contact Information	If you have further questions, please contact the State Agency for assistance.

Appendix I

(**p. 18**)

Ethnicity and Race

When asking the ethnicity and race questions, WIC staff must explain:

- 1. The collection of the information is strictly for statistical reporting requirements
- 2. Has no effect on the determination of their eligibility for WIC benefits.

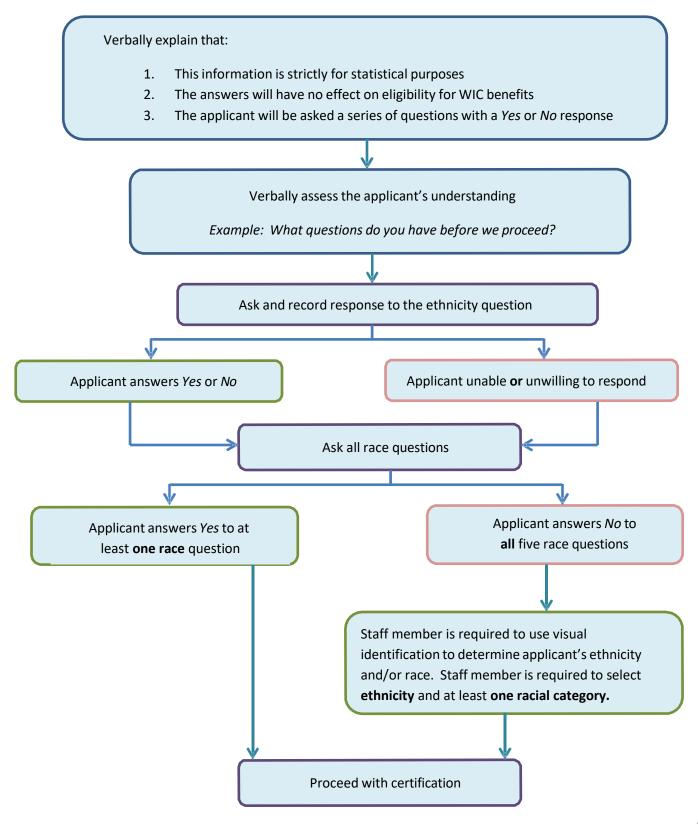
If a participant asks how the data is used, you may explain:

3. The information is used by USDA to determine how effectively WIC is reaching minority groups and to identify where additional outreach is needed.

Appendix II

(**p. 19**)

Ethnicity and Race Data Collection Flowchart




Appendix III (pg. 20)

Maine CDC WIC Policies Related to Civil Rights

- **CR-1** Public Notification
- CR-2 Compliance
- CR-3 Data collection
- **CR-4** Complaint Process
- **CR-5** Training
- **CR-6** Language Access
- **CR-7** Special Populations

Appendix IV (p. 21)

And Justice for All Posters



n accordance with Federal law and U.S. Department of Agriculture (USDA) civil rights regulations and policies, this institution is prohibited from discriminating on the basis of race, color, national origin, sex, age, disability, and reprisal or retaliation

for prior civil rights activity. (Not all prohibited bases apply to all programs.) Program information may be made available in languages other than English. Persons with disabilities who require alternative means of communication for program information (e.g., Braille,

large print, audiotape, and American Sign Language) should contact the responsible State or local Agency that administers the program or USDA's TARGET Center at (202) 720-2600 (voice and TTY) or contact USDA through the Federal Relay Service at (800) 877-8339.

To file a program discrimination complaint, a complainant should complete a Form AD-3027, USDA Program Discrimination Complaint Form, which can be obtained online, at https://www aint-

Software Policy Start Contract of Contract to USDA. The letter must contain the complainant's name address, telephone number, and a written description of the alleged discriminatory action in sufficient detail to inform the Assistant Secretary for Civil Rights (ASCR) about the nature and date of an alleged civil rights violation. The completed AD-3027 form or letter must be submitted to USDA by:

mail: U.S. Department of Agriculture Office of the Assistant Secretary for Civil Rights 1400 Independence Avenue, SW Washington, D.C. 20250-9410; or

fax: (833) 256-1665 or (202) 690-7442; email:

program.intake@usda.gov. This institution is an equal opportunity provider.

Form AD-475-A-Assisted Poster/ Revised September 2019

onforme a la ley federal y las políticas y regulaciones de derechos civiles del Departamento de Agricultura de los Estados Unidos (USDA), esta institución tiene prohibido discriminar por motivos de casa, color, orgen nacional, sexo, edad, discapacidad, venganza o represala por actividades realizadas en el pasado relacionadas con los derechos civiles (no todos los principios de prohibición aplican a todos los programas).

La información del programa puede estar disponible en otros idiomas además del inglés. Las personas con discapacidades que requieran medios de comunicación alternativos para obtener información sobre el programa (por ejemplo, Braille, letra ootener informacion sobre el programa (por ejempio, Braile, ietra agrandada, grabación de autiol y lengueja de señas americano) deben comunicarse con la agencia estatal o local responsable que administra el programa o con el TARGET Center del USDA a (202) 720-2600 (voz y TTY) o comunicarse con el USDA a través del Servicio Federal de Transmisión de Información al (600) 877-8339.

Para presentar una queja por discriminación en el programa, el reclamante debe completar un formulario AD-3027, Formulario de queja por discriminación del programa del USDA, que se puede obtener en linea, en https://www.ascr.usda.gov/sites/default/files/ USDA-OASCR%20P-Complaint-Form-0508-0002-508-11-28-USDA-OASCR%20P-Complaint-Form-5080-0002-508-11-28-17Faz/Malpdf, en cualquier oficina del USDA, llamando al (666) 632-9992, o escribiendo una carta dirigida al USDA. La carta debe contener el nombre, la dirección y el número de teléfono del reclamante, y una descripción escrita del a supuesta acción discriminatoria con suficiente detalle para informar al Subsecretario de Derechos Civiles (ASCR, por sus iglias en inglés) sobre la naturaleza y la fecha de la presunta violación de los derechos civiles. La carta o el formulario AD-3027 completado debe enviarse al USDA or medio de: al USDA por medio de:

correo postal:

Correo postal: U.S. Department of Agriculture Office of the Assistant Secretary for Civil Rights 1400 Independence Avenue, SW Washington, D.C. 20250-9410; o'

fax: (833) 256-1665 o' (202) 690-7442; correo electrónico: program.intake@usda.gov. Esta institución ofrece igualdad de oportunidades.

nario al Formulario A0-475-A / Revisado Seutiembre 201

Version AD-475A of the And Justice for All posters can be downloaded from the USDA FNS website at: https://www.ascr.usda.gov/sites/default/files/JFAgreen508.pdf