# THE ECONOMICS AND DEMOGRAPHICS OF MAINE

**NLC** Institute

March 10, 2018

Amanda Rector

Maine State Economist

Department of Administrative and Financial Services

### Overview

- Demographics
- Employment and GDP
- Wages and Income
- Spending
- Government and Economic Development
- Data Sources
- Individual/Group Exercises

# Demographics

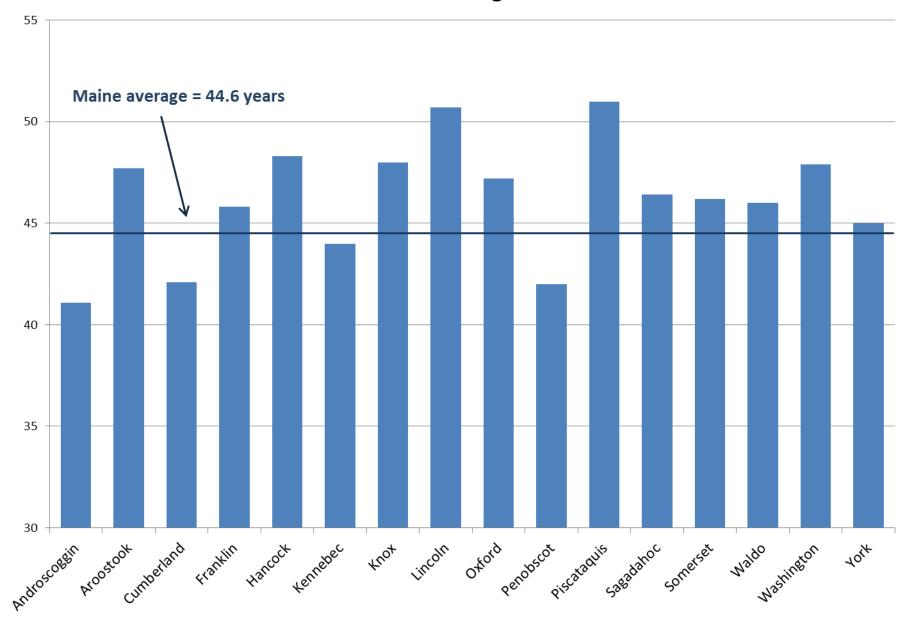


### Maine

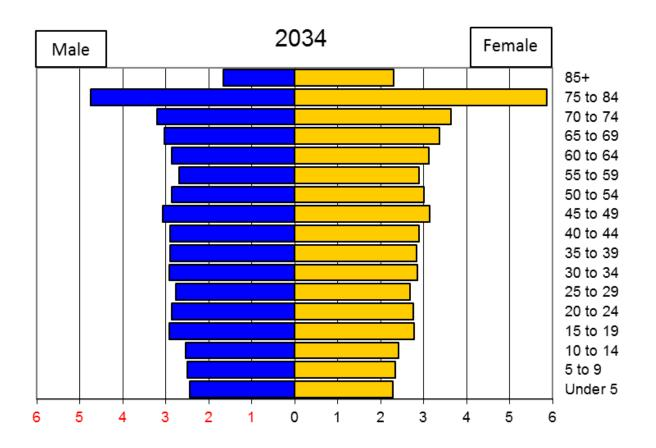
- 2017 Population Estimate: 1,335,907
  - 42<sup>nd</sup> largest in US
- □ 2010 2017 Population Change: +0.6%
  - 45<sup>th</sup> in US (ahead of WV, VT, IL, CT, and MS)
- 2016 Median age: 44.6
  - Oldest in US
- □ 93.5% White, Non-Hispanic
  - Highest percentage in US

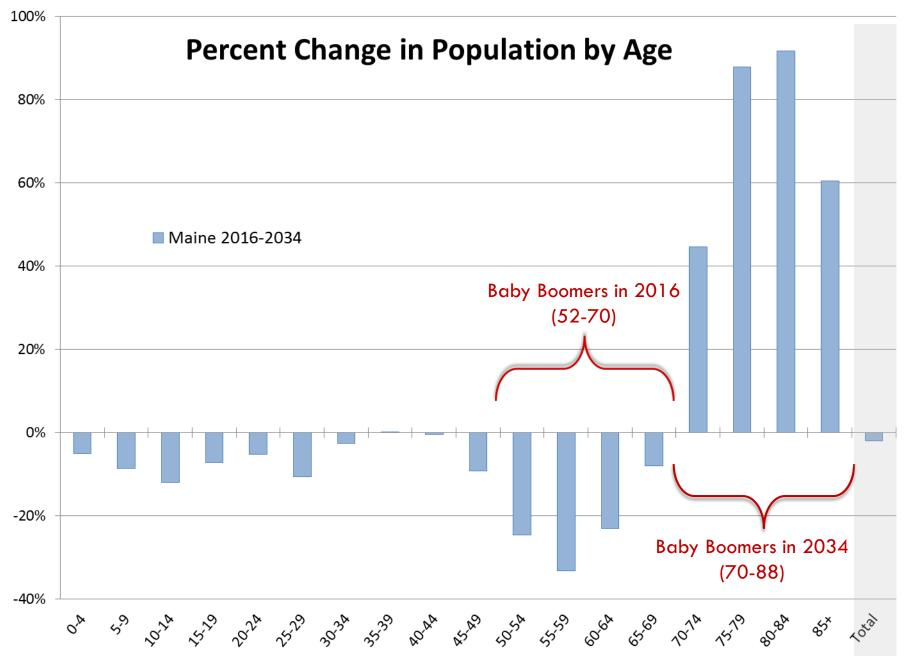


#### **Median Age**



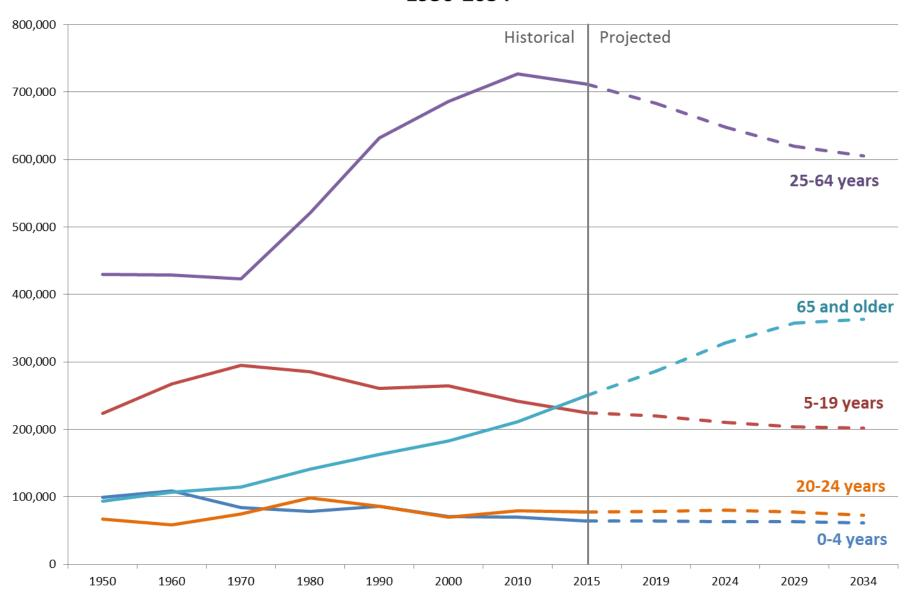
### The Baby Boom Wave





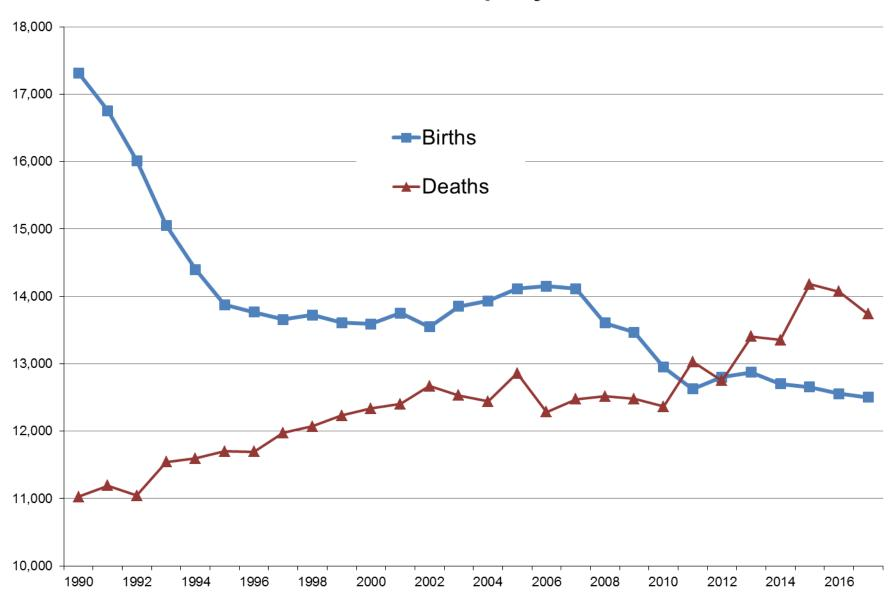
Sources: Governor's Office of Policy and Management, Maine State and County Population Projections to 2034; U.S. Census Bureau 2016 Population Estimates

### Maine Population Trends by Age 1950-2034

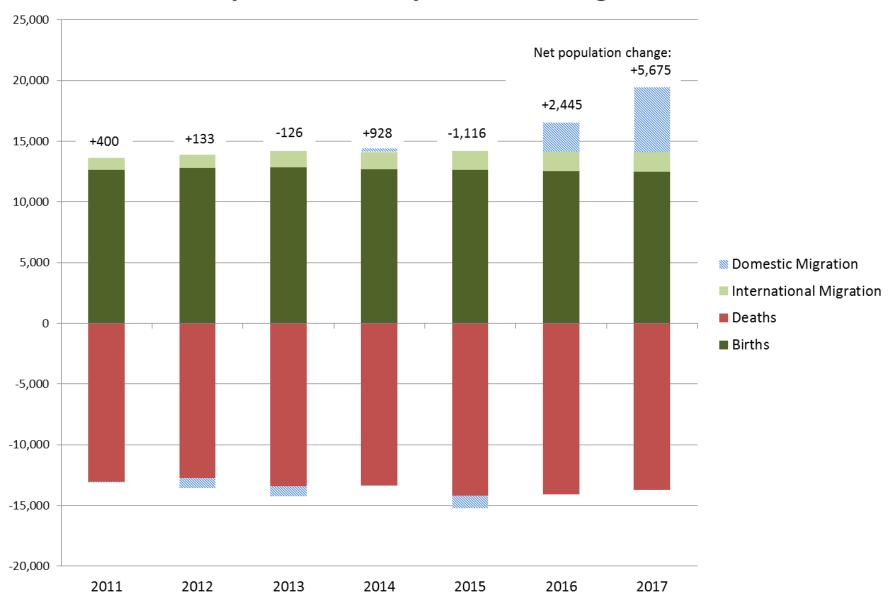


Sources: U.S. Census Bureau Decennial Census, Governor's Office of Policy and Management, Maine State and County Population Projections to 2034

#### Births and Deaths per year in Maine

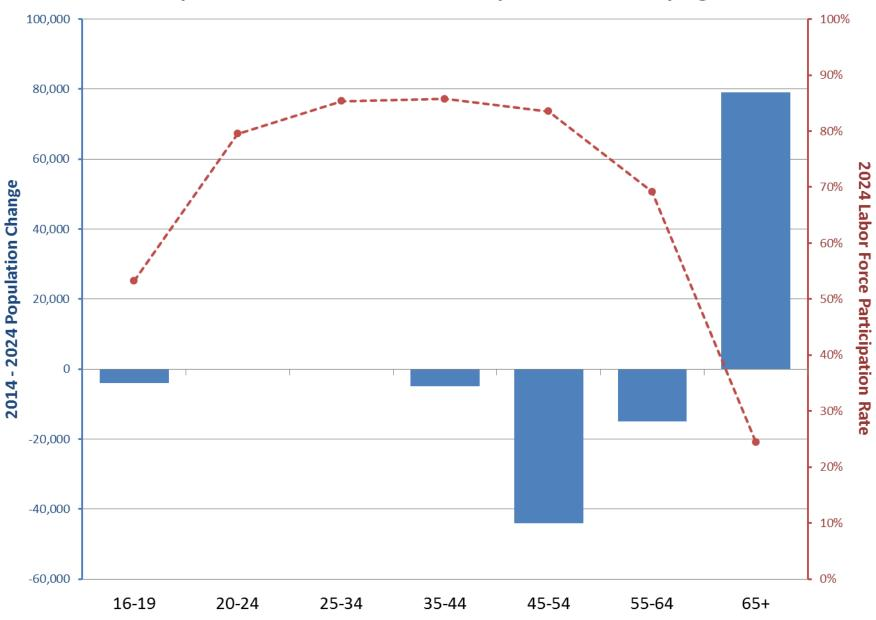


#### **Components of Population Change, Maine**



Source: U.S. Census Bureau, Population Estimates Program

#### Population and Labor Force Participation Outlook by Age



Source: Maine Department of Labor, Maine Workforce Outlook 2014 to 2024

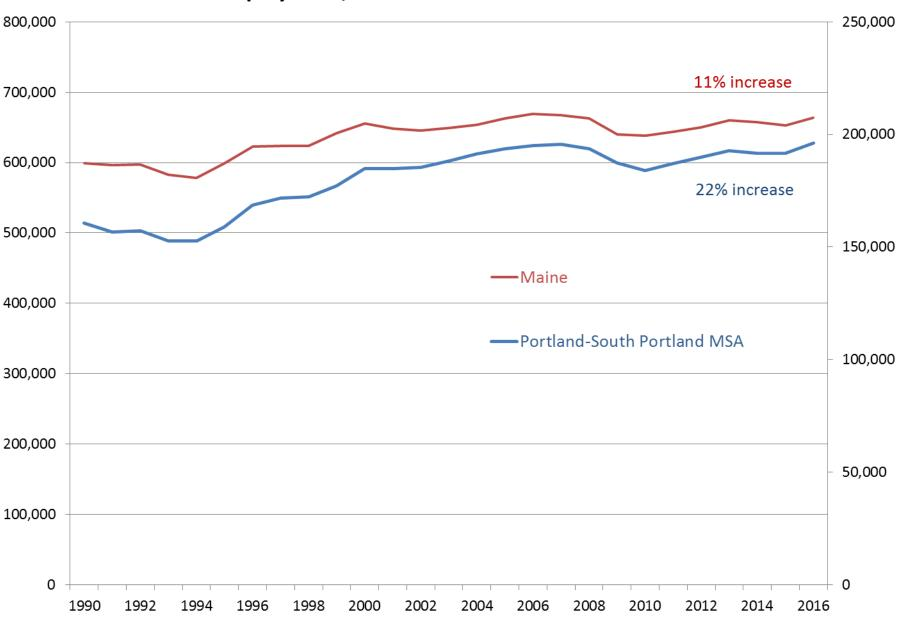
# Employment and GDP







#### **Annual Employment, Maine and Portland-South Portland MSA**



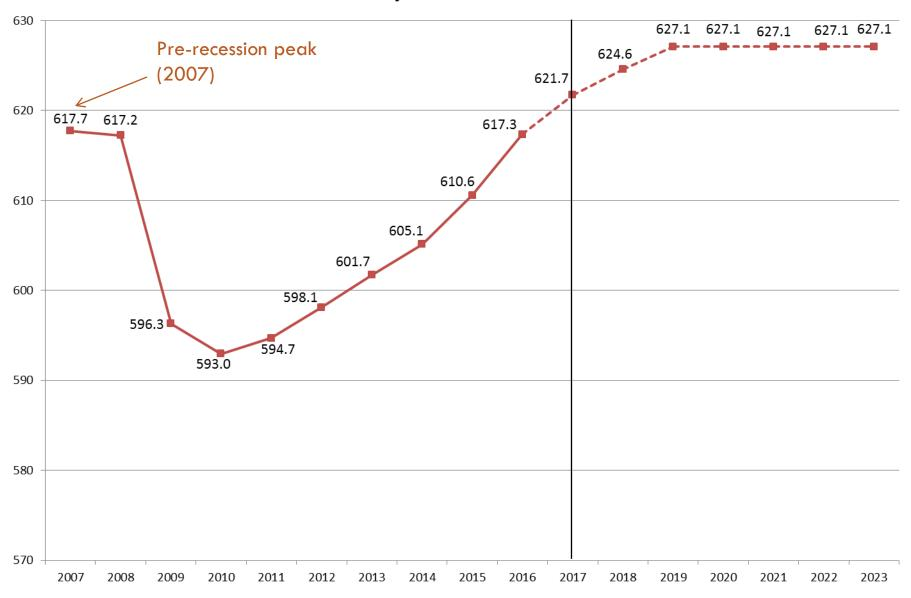
Source: U.S. Bureau of Labor Statistics

#### **Annual Unemployment Rate**



Source: Maine Department of Labor, Center for Workforce Research and Information

# Total Nonfarm Employment (in thousands) History and CEFC forecast



Sources: Maine Department of Labor and Consensus Economic Forecasting Commission report, February 1, 2018

Emp	loyment	Range:
All		

#### Top 50 Private Employers in Maine by Average Monthly Employment 1st Quarter 2017

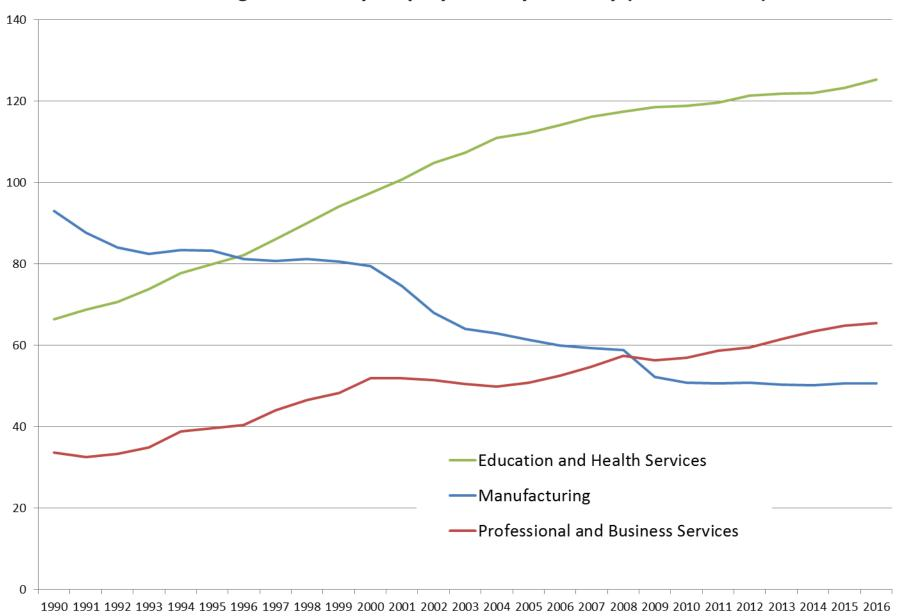
		13t Quarter 2017		
Name	Location	Business Description	Employment Range	Rank
MAINEHEALTH	STATEWIDE	General medical and surgical hospitals	8,501 to 9,000	1
HANNAFORD BROS CO	STATEWIDE	Supermarkets and other grocery stores	8,001 to 8,500	2
WAL MART / SAM'S CLUB	STATEWIDE	Warehouse Clubs and Supercenters	7,001 to 7,500	3
BATH IRON WORKS CORPORATION	BATH	Ship building and repairing	5,501 to 6,000	4
L.L.BEAN, INC.	STATEWIDE	Electronic Shopping and Mail-Order Houses	4,501 to 5,000	5
EASTERN MAINE MEDICAL CENTER	STATEWIDE	General medical and surgical hospitals	4,001 to 4,500	6
MAINEGENERAL MEDICAL CTR	STATEWIDE	General medical and surgical hospitals	3,501 to 4,000	7
CENTRAL MAINE HEALTHCARE CO	LEWISTON	General medical and surgical hospitals	3,001 to 3,500	8
T D BANK N A	STATEWIDE	Commercial banking	3,001 to 3,500	9
UNUM PROVIDENT	PORTLAND	Direct life insurance carriers	3,001 to 3,500	10
SHAWS SUPERMARKETS INC	STATEWIDE	Supermarkets and other grocery stores	2,001 to 2,500	11
MAINEHEALTH	STATEWIDE	General medical and surgical hospitals	2,001 to 2,500	12
PRATT & WHITNEY AIRCRAFT GRO	NORTH BERWI	Aircraft engine and engine parts mfg.	1,501 to 2,000	13
ST MARY'S REGIONAL MEDICAL CTR	STATEWIDE	General medical and surgical hospitals	1,501 to 2,000	14
MERCY HOSPITAL	PORTLAND	General medical and surgical hospitals	1,001 to 1,500	15
UNIVERSITY OF NEW ENGLAND	STATEWIDE	Colleges and universities	1,001 to 1,500	16
HOME DEPOT USA INC	STATEWIDE	Home centers	1,001 to 1,500	17
GOODWILL INDUSTRIES OF NORTH	STATEWIDE	Vocational rehabilitation services	1,001 to 1,500	18
MID COAST HOSPITAL	BRUNSWICK	General medical and surgical hospitals	1,001 to 1,500	19
THE JACKSON LABORATORY	BAR HARBOR	Research and Development in Biotechnology	1,001 to 1,500	20
CIRCLE K	STATEWIDE	Gasoline stations with convenience stores	1,001 to 1,500	21
LOWES HOME CENTERS LLC	STATEWIDE	Home centers	1,001 to 1,500	22
S D WARREN	STATEWIDE	Paper, except newsprint, mills	1,001 to 1,500	23
BOWDOIN COLLEGE	BRUNSWICK	Colleges and universities	1,001 to 1,500	24
RITE AID OF MAINE INC	STATEWINE	Pharmacies and drun stores	1 001 to 1 500	25

Maine Department of Labor, Center for Workforce, Research and Information, Quarterly Census of Employment and Wages survey.

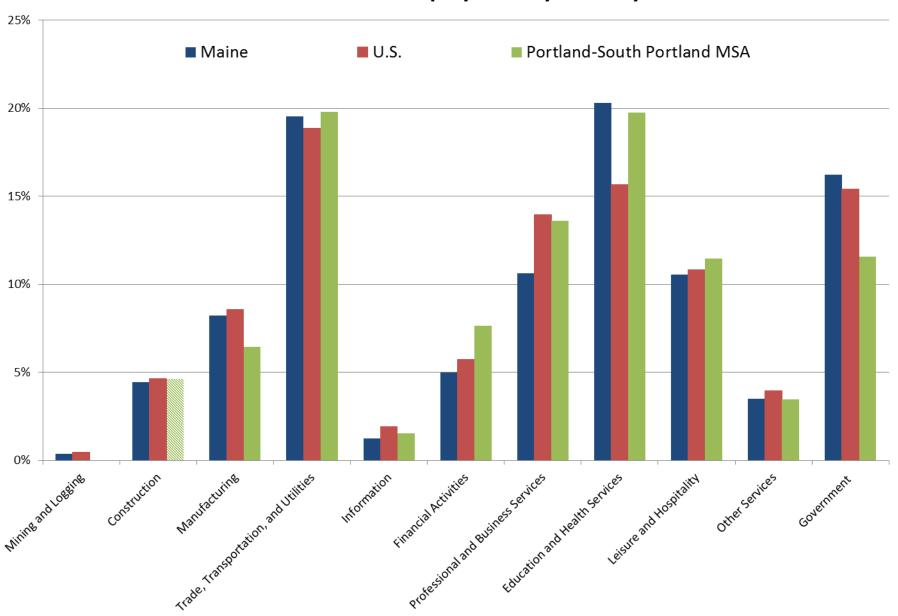
Employment Range:	Top 25 Private Employers in Maine by Average Monthly Employment by County 1st Quarter 2017			
	County	Name	Business Description	Employment Ra
	CUMBERLAND	MAINEHEALTH	General medical and surgical hospitals	8,501 to 9,00
County:		L.L.BEAN, INC.	Electronic Shopping and Mail-Order Houses	4,001 to 4,50
☐ ANDROSCOGGIN ☐ AROOSTOOK		UNUM PROVIDENT	Direct life insurance carriers	3,001 to 3,50
CUMBERLAND		HANNAFORD BROS CO	Supermarkets and other grocery stores	2,501 to 3,00
FRANKLIN		MERCY HOSPITAL	General medical and surgical hospitals	1,001 to 1,50
HANCOCK		MID COAST HOSPITAL	General medical and surgical hospitals	1,001 to 1,50
KENNEBEC		BOWDOIN COLLEGE	Colleges and universities	1,001 to 1,50
☐ KNOX		WAL MART / SAM'S CLUB	Warehouse Clubs and Supercenters	1,001 to 1,50
OXFORD		IDEXX LABORATORIES INC	Pharmaceutical preparation manufacturing	1,001 to 1,50
PENOBSCOT		T D BANK N A	Commercial banking	1,001 to 1,50
PISCATAQUIS		SHAWS SUPERMARKETS INC	Supermarkets and other grocery stores	501 to 1,000
SAGADAHOC		MAINE BEHAVIORAL HEALTHCARE	Psychiatric and substance abuse hospitals	501 to 1,000
SOMERSET		MARTINS POINT HEALTH CARE INC	Offices of physicians, except mental health	501 to 1,000
☐ WALDO ☐ WASHINGTON		GOODWILL INDUSTRIES OF NORTH	Vocational rehabilitation services	501 to 1,000
YORK		IDEXX DISTRIBUTION INC	Other professional equip. merchant wholesaler	501 to 1,000
		INTERMED PA	Offices of physicians, except mental health	501 to 1,000
		WEX LLC	Financial transaction processing and clearing	501 to 1,000
		TYLER TECHNOLOGIES INC	Custom computer programming services	501 to 1,000
		UNIVERSITY OF NEW ENGLAND	Colleges and universities	501 to 1,000
		IDEXX OPERATIONS INC	Druggists' goods merchant wholesalers	501 to 1,000
		SPURWINK SERVICES INCORPORA	Residential mental and substance abuse care	501 to 1,000
		ST JOSEPHS COLLEGE	Colleges and universities	501 to 1,000
		S D WARREN	Paper, except newsprint, mills	501 to 1,000
		NORDX	Medical laboratories	501 to 1,000
		SPECTRUM MEDICAL GROUP PA	Offices of physicians, except mental health	1 to 500

Maine Department of Labor, Center for Workforce, Research and Information, Quarterly Census of Employment and Wages survey.

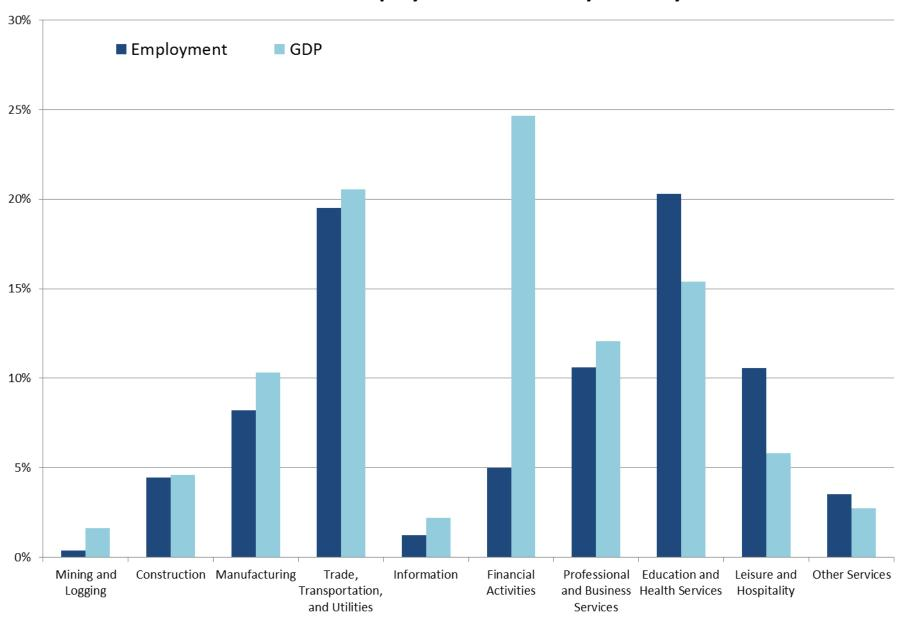
#### Maine Wage and Salary Employment by Industry (in thousands)



#### 2016 Share of Employment by Industry

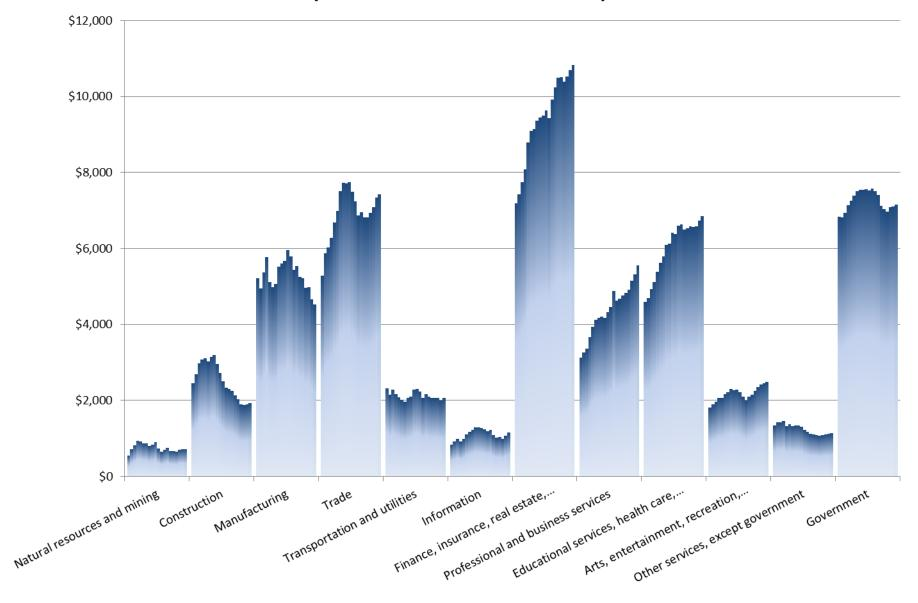


#### 2016 Maine Employment and GDP by Industry

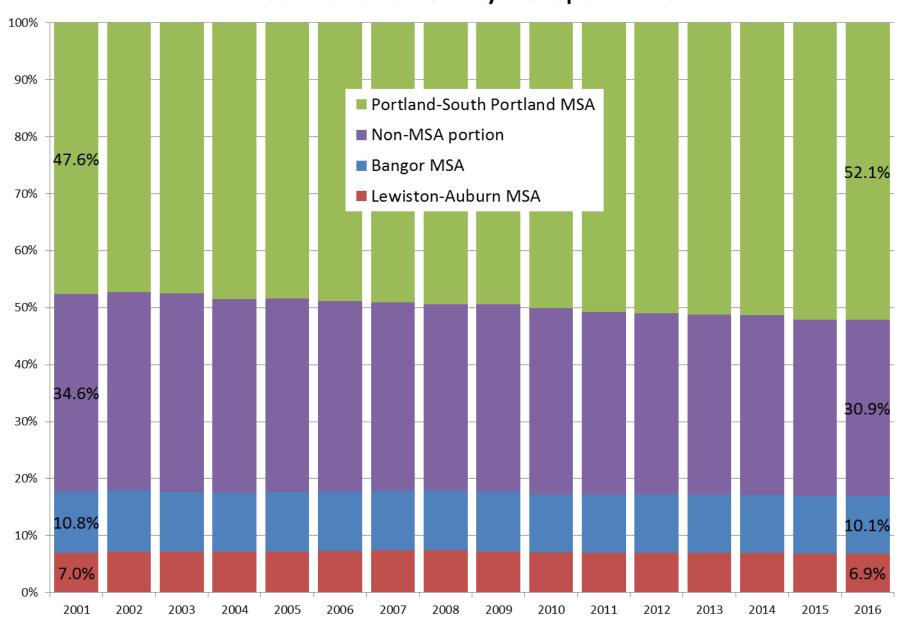


Sources: Maine Department of Labor, Center for Workforce Research and Information and U.S. Bureau of Economic Analysis

# Maine Real GDP by Industry, 1997-2016 (in thousands of 2009 dollars)



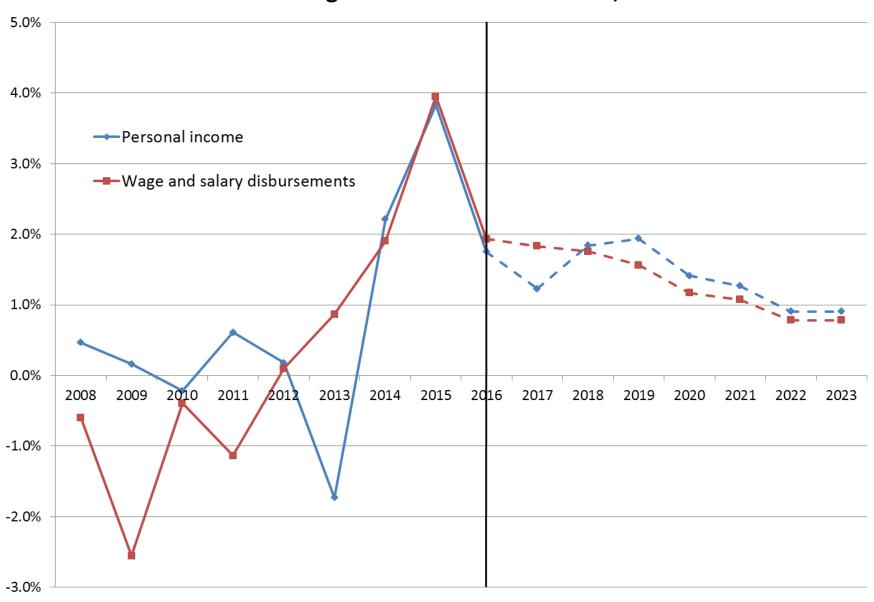
#### **Share of Maine Real GDP by Metropolitan Area**



# Wages and Income



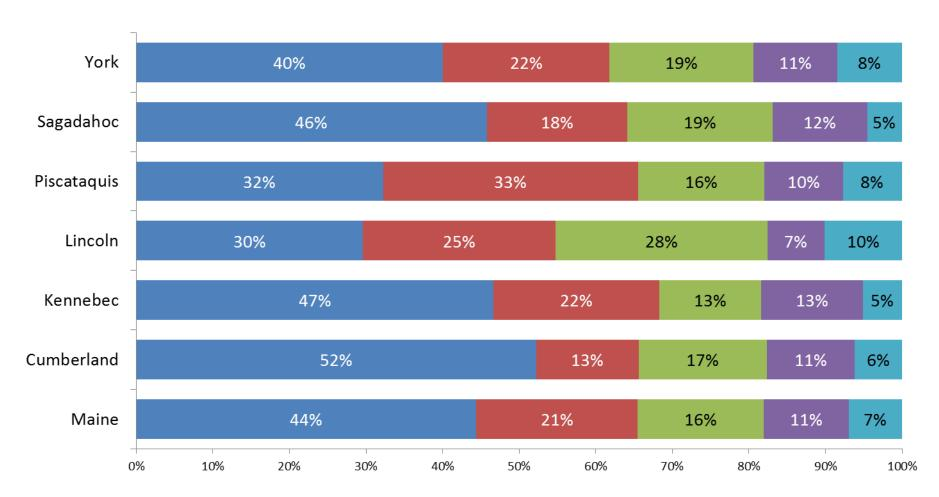
#### Percent Change in Real Personal Income, Maine



Sources: U.S. Bureau of Labor Statistics, U.S. Bureau of Economic Analysis, and Consensus Economic Forecasting Commission report, February 1, 2018

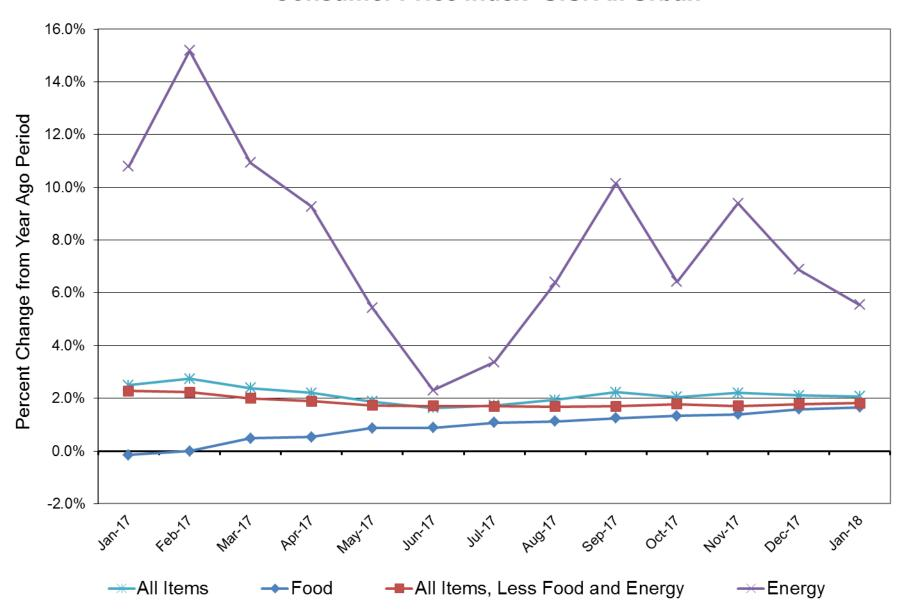
#### Major Components of Personal Income, 2016





Source: U.S. Bureau of Economic Analysis

#### Consumer Price Index- U.S. All Urban



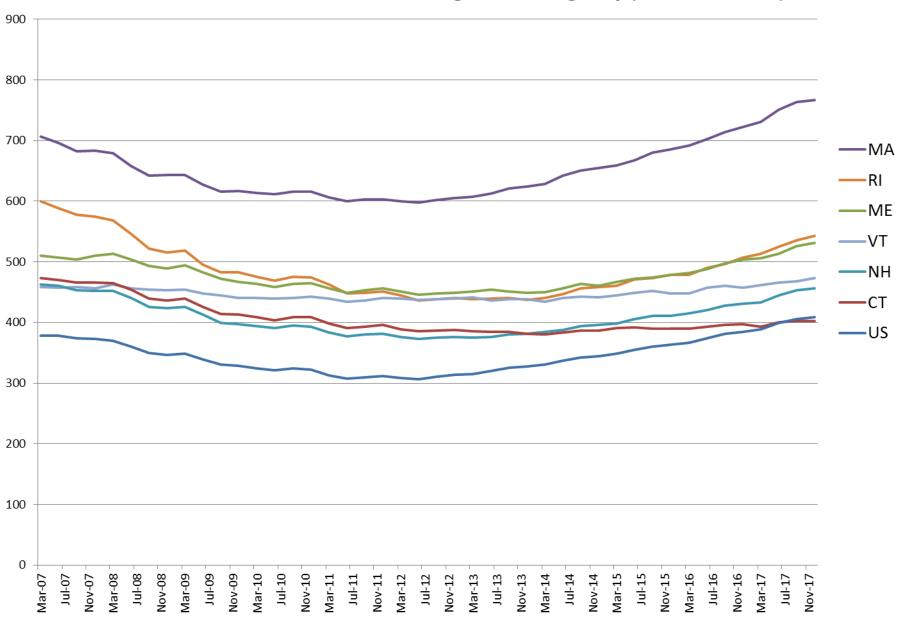
# Spending



Maine Retail Sales	% Change from Dec. 2016 to Dec. 2017	% Change last three months / same 3 month period one year ago
Building Supply	8.3%	10.0%
Food Store	3.9%	4.4%
General Merchandise	8.7%	9.9%
Other Retail	-6.2%	-1.3%
Restaurant	3.6%	5.6%
Lodging	-7.8%	6.4%
Auto Transportation	-1.6%	3.5%
Total	1.8%	5.2%
Business Operating	-0.2%	3.4%
Personal Consumption	2.1%	5.4%

Source: Maine Revenue Services

#### **Home Price Index: Federal Housing Finance Agency (Q1 1980 = 100)**

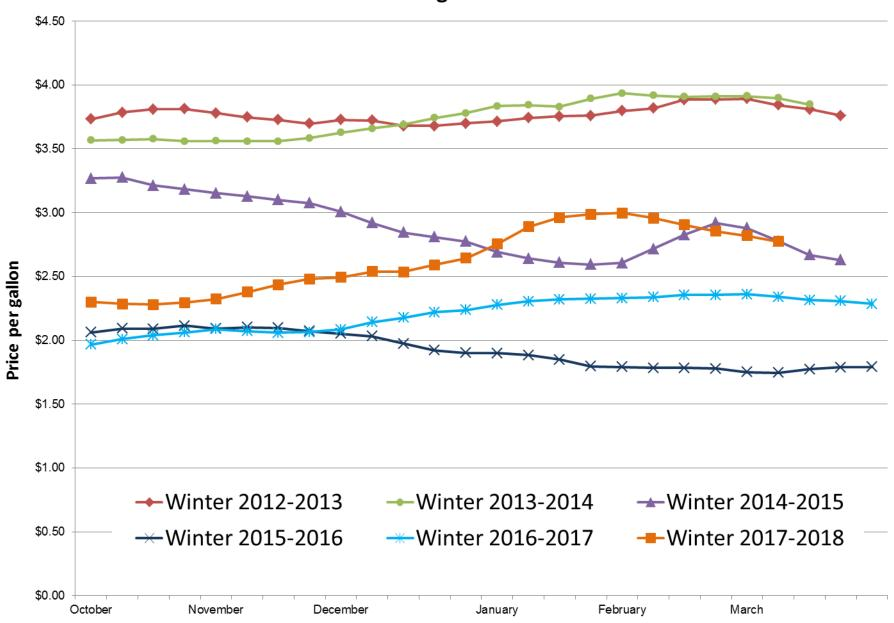


Source: Federal Housing Finance Agency, via Federal Reserve Bank of Boston

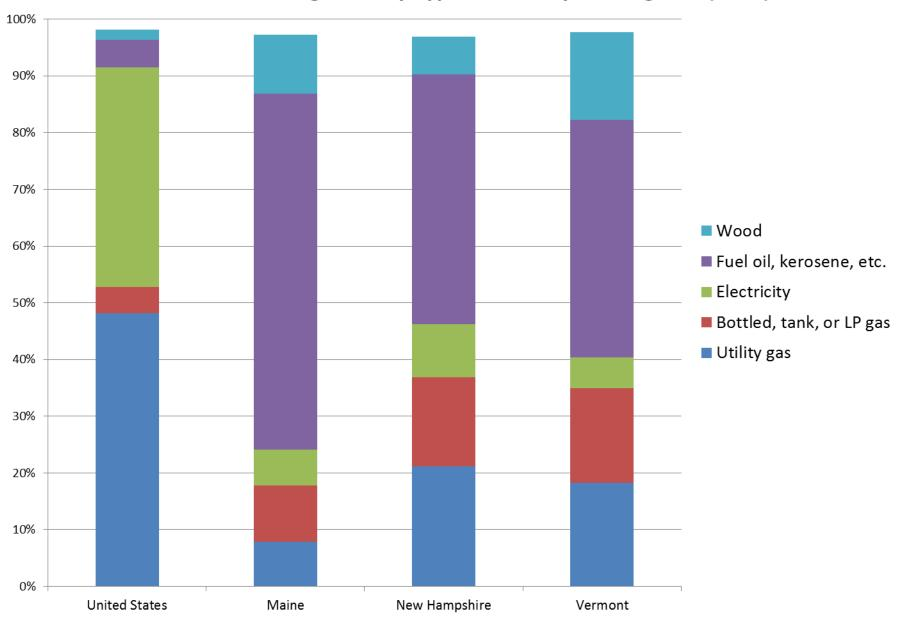
Homeownership Affordability - 2017						
				Income Needed to	Home Price	
		Median Home	Median	Afford Median Home	Affordable to	
	Index	Price	Income	Price	Median Income	
Maine	0.93	\$197,000	\$53,190	\$57,089	\$183,546	
Portland-South						
Portland MSA	0.83	\$270,000	\$64,581	\$77,593	\$224,721	
	Rental Affordability - 2017					
			Renter			
		Average 2 BR	Household	Income Needed to	2 BR Rent	
		Rent (with	Median	Afford Average 2 BR	Affordable to	
	Index	utilities)	Income	Rent	Median Income	
Maine	0.88	\$880	\$30,804	\$35,181	\$770	
Portland-South						
Portland MSA	0.92	\$1,027	\$37,824	\$41,077	\$946	

Source: MaineHousing

#### Maine No. 2 Heating Oil Residential Price



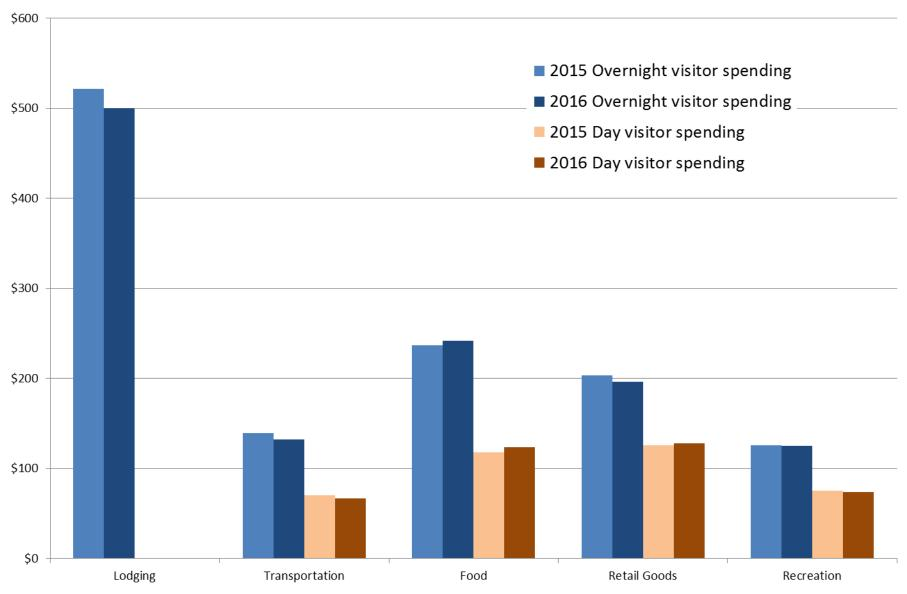
#### Percent of Housing Units by Type of Primary Heating Fuel (2016)



# Weekly New England Retail Gasoline Prices (Dollars per Gallon)



## Average Visitor Spending on Trips to Maine per Travel Party (excluding parties who did not spend money in that category)

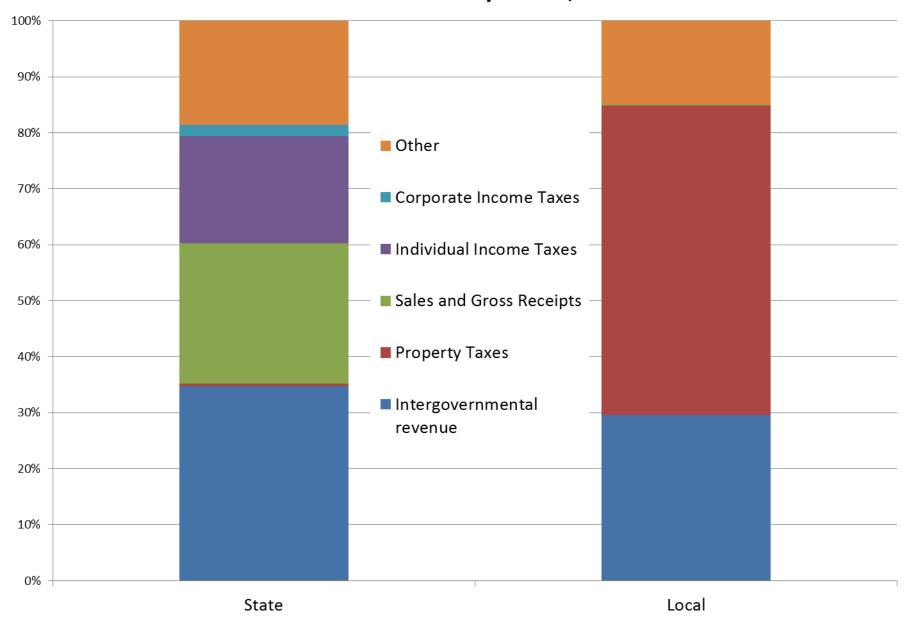


Source: Maine Office of Tourism, 2016 Visitor Tracking Research Annual Report

### Government and Economic Development



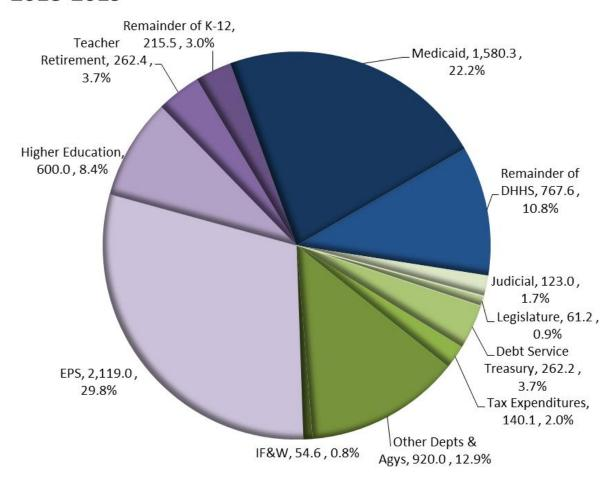
#### **General Revenues by Source, 2015**



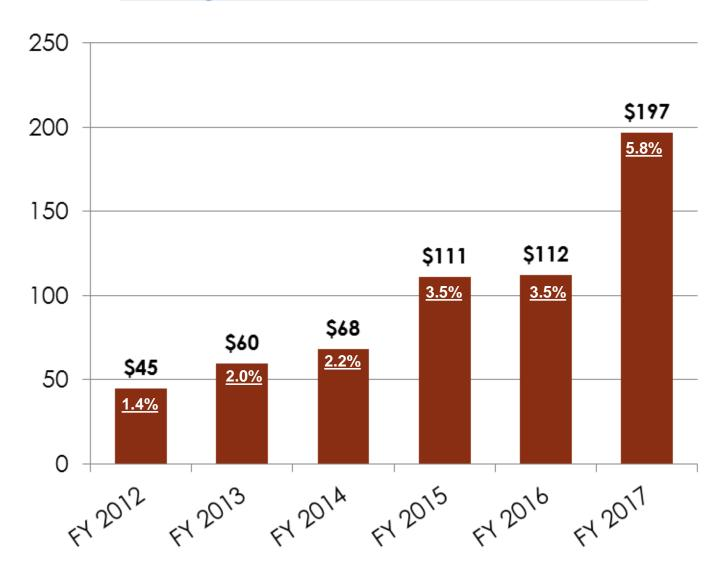
Source: U.S. Census Bureau, 2015 Annual Survey of State and Local Government Finances

# Original General Fund Budgeted Appropriations through the 128th 1st Special Session for the FY 2018-2019 biennium were \$7.107 billion

#### 2018-2019



#### \$ Budget Stabilization Fund / % of GF



# **Economic Development**

- Programs at DECD:
  - Start at <a href="http://www.maine.gov/decd/">http://www.maine.gov/decd/</a>
  - Governor's Account Executives can help navigate
  - CDBG program
  - □ ETIF, PTDZ, BETR, etc.

# Other places for help

- □ MTI: <a href="https://www.mainetechnology.org/">https://www.mainetechnology.org/</a>
- □ FAME: <a href="https://www.famemaine.com/">https://www.famemaine.com/</a>
- Maine Venture Fund: <a href="https://maineventurefund.com/">https://maineventurefund.com/</a>
- □ CEI: <a href="https://www.ceimaine.org/">https://www.ceimaine.org/</a>
- Maine Community Foundation (for non-profits):

http://www.mainecf.org/

# Data Sources

#### U.S. Census Bureau

- Wealth of information on different topics
- Aka: So. Much. Data.

https://www.census.gov/

# Maine Department of Labor

- State and local employment and workforce data
- Aka: anything and everything to do with jobs data

http://maine.gov/labor/cwri/

#### State Economist website

- Assortment of commonly requested data from various sources
- Aka: better than having to go to three different places to find the one number you want

http://econ.maine.gov/

### Other federal sites

- U.S. Bureau of Labor Statistics
  - CPI in addition to employment data
  - https://www.bls.gov/
- □ U.S. Bureau of Economic Analysis
  - GDP and Personal Income
  - https://www.bea.gov/

#### Other state sites

- MaineHousing
  - http://www.mainehousing.org/
- Maine Department of Education
  - http://www.maine.gov/doe/data/
- Maine Department of Health and Human Services
  - http://www.maine.gov/dhhs/data\_reports.shtml

## Exercises (time for your data workout!)

#### Exercise 1

□ Explore the Jobs Outlook at:

http://maine.gov/labor/cwri/outlook.html

- □ What are some of the high-wage, in-demand jobs?
- Which industries and occupations are expected to see the biggest increases?
- Which industries and occupations are expected to see the biggest decreases?
- What else stands out?

### Exercise 2

Explore QuickFacts for Maine at:

https://www.census.gov/quickfacts/ME

- □ What percent of Maine's population is age 65+?
- What percent of people were living in the same house one year ago?
- What was the mean travel time to work?
- What else stands out?

### **Contact Information**

**Amanda Rector** 

Maine State Economist

Department of Administrative and Financial Services

amanda.rector@maine.gov

(207) 287 - 2873