THE ECONOMICS AND DEMOGRAPHICS OF MAINE

PPM 611: Economics and Public Policy Muskie School of Public Service

September 9, 2020

Amanda Rector

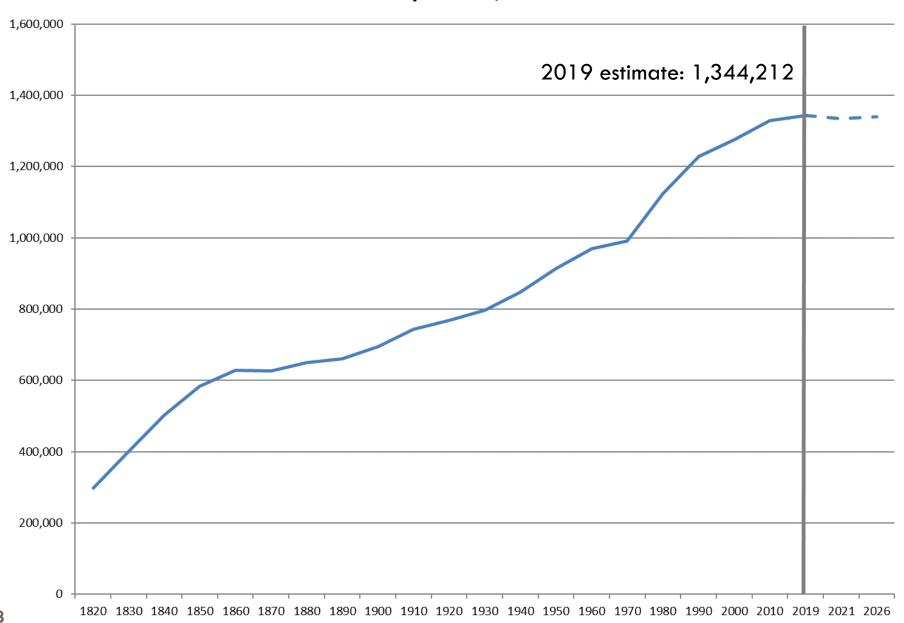
Maine State Economist

Department of Administrative and Financial Services

Demographics



Total Population, Maine



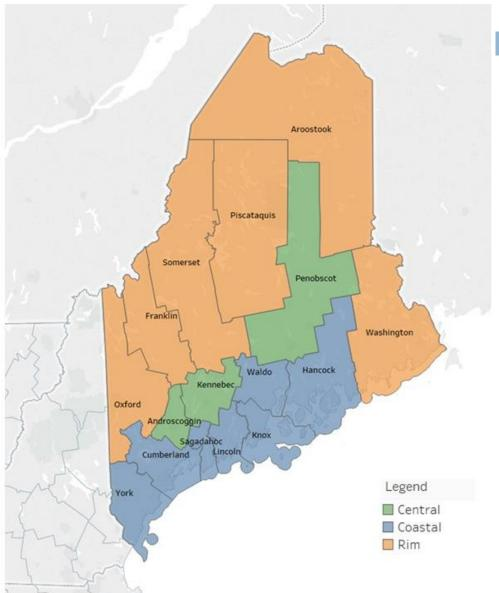
Regions of Maine

Three counties had peak decennial population in a year other than 2010:

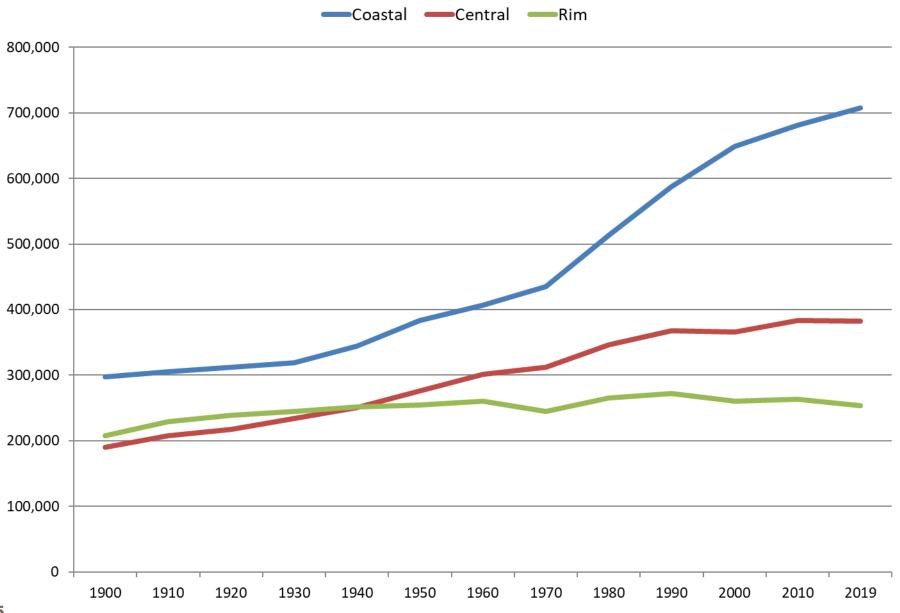
Aroostook: 1960

• Piscataquis: 1920

Washington: 1900



Total Population, Regions of Maine

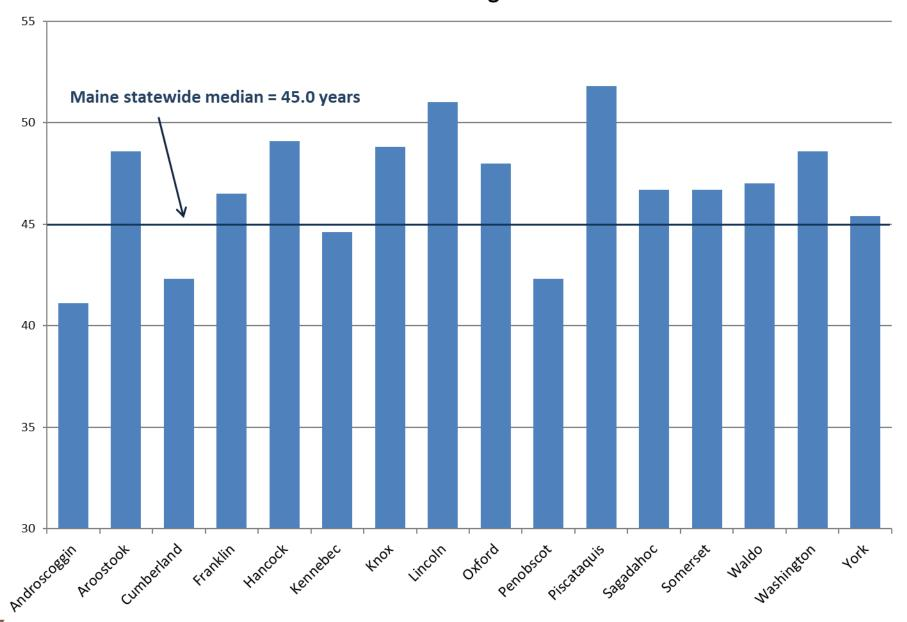


Maine: a demographic snapshot

- 2019 Population Estimate: 1,344,212
 - 42nd largest in US
- 2010 2019 Population Change: +1.2%
 - 40th among U.S. states (ahead of WV, IL, VT, CT, MS, NY, RI, PA, NJ, MI)
- □ Median age: 45.0 years
 - Oldest in US
- □ 7.0% not identifying as white, non-Hispanic
 - Lowest percentage in US

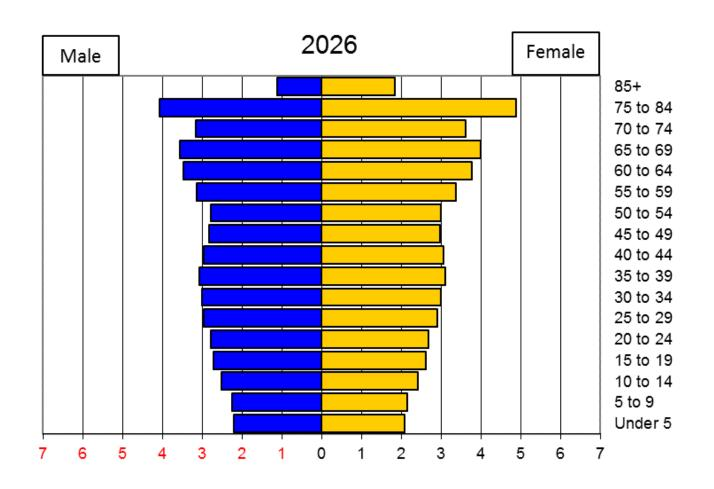


Median Age

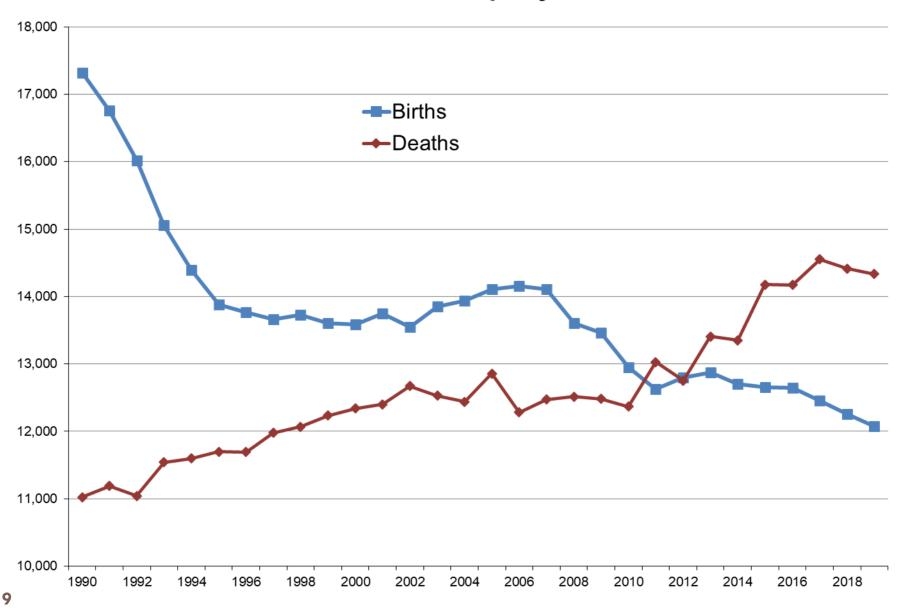


7

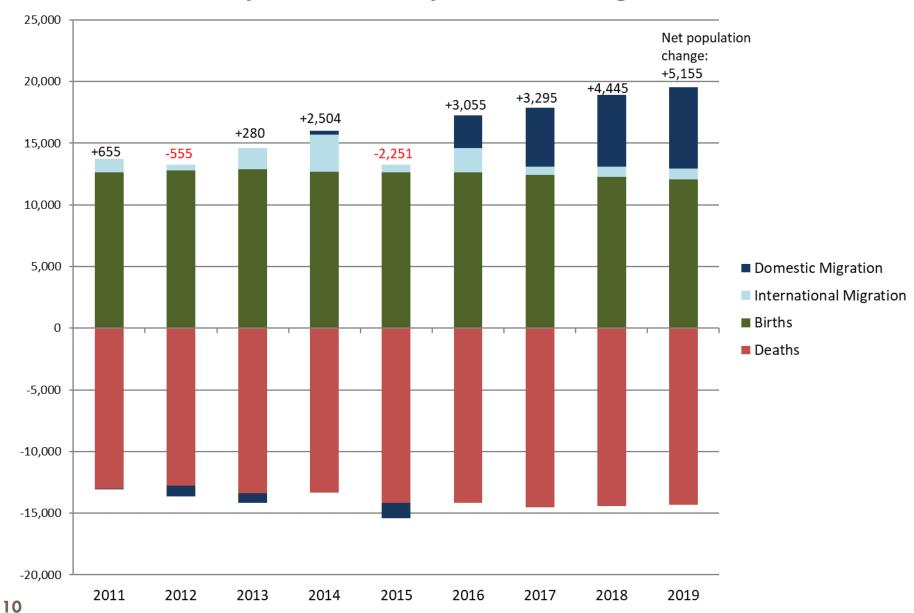
The Baby Boom Wave



Births and Deaths per year in Maine



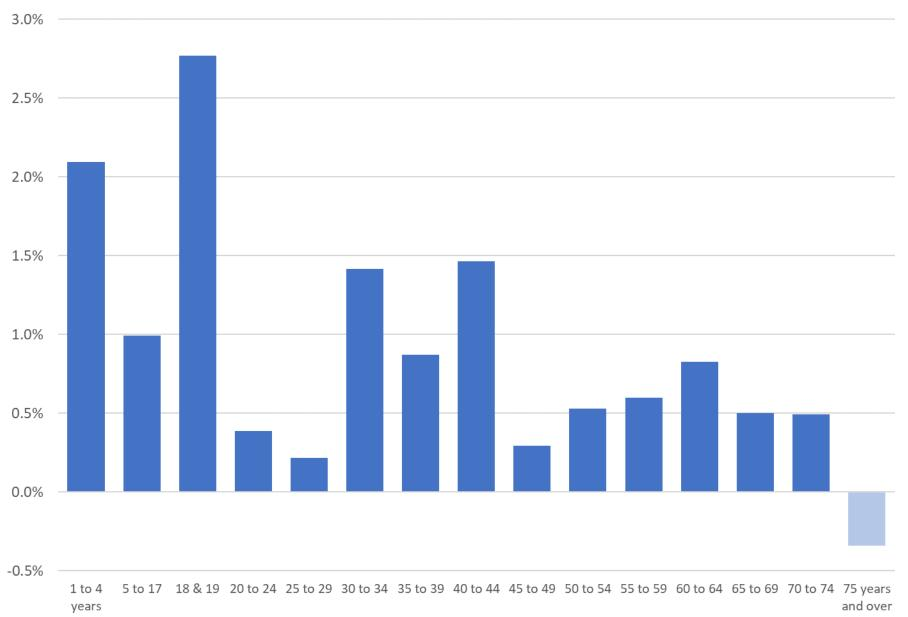
Components of Population Change, Maine



Where are people moving to/from?

2018 State-to-State Migration Patterns							
Moved to Maine from:		Moved from Maine to:					
Massachusetts	5,775	New Hampshire	4,016				
New Hampshire	4,731	Massachusetts	3,188				
New York	2,909	Florida	2,783				
Texas	2,386	Connecticut	1,342				
Florida	2,082	California	1,294				
Connecticut	1,734	North Carolina	1,235				
Pennsylvania	1,393	Maryland	990				
Michigan	1,320	Pennsylvania	916				
North Carolina	1,049	Colorado	912				
Vermont	997	Texas	815				

Annual Domestic Migration Rate by Age, 2018



Who are the people moving to Maine?

Net domestic migration, Maine, 2018							
	Number	Migration rate					
Less than HS graduate	-870	-1.3%					
HS graduate/equivalent	762	0.2%					
Some college or associate's degree	1,374	0.5%					
Bachelor's degree	2,152	1.1%					
Graduate or professional degree	2,308	2.1%					

Percent of Population Age 25+ with a Bachelor's Degree or Higher



Migration effects from COVID-19?

 Maine's lower population density may prove increasingly attractive to people in the coming months and years

The ability to work remotely is making it easier for people to consider a move to Maine, especially if high speed internet access improves

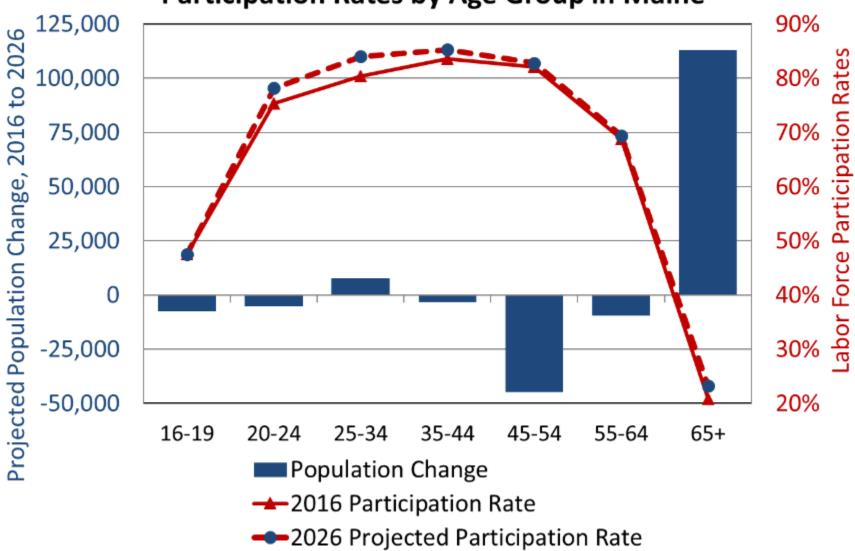
Labor Force and Employment

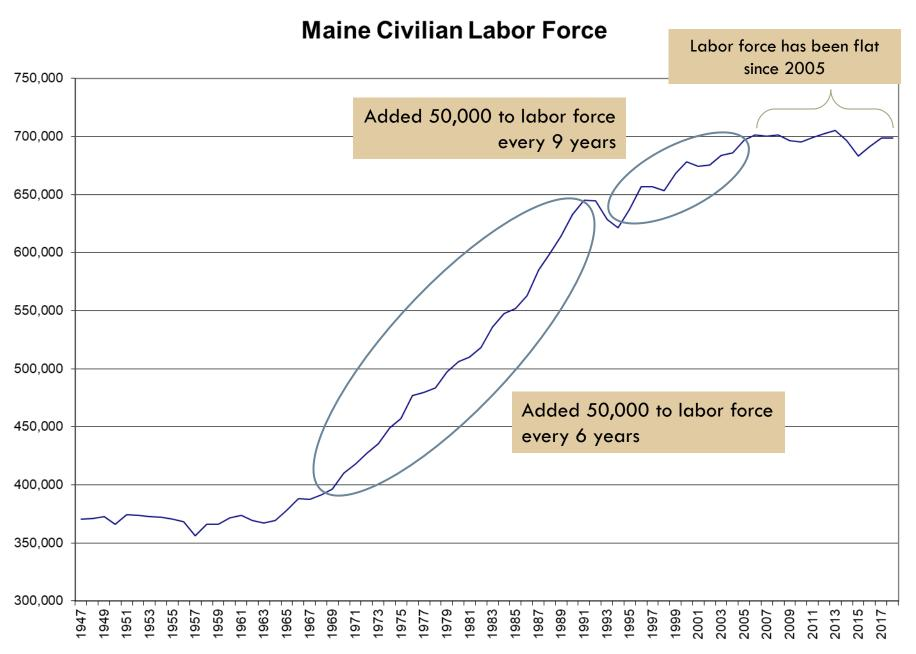




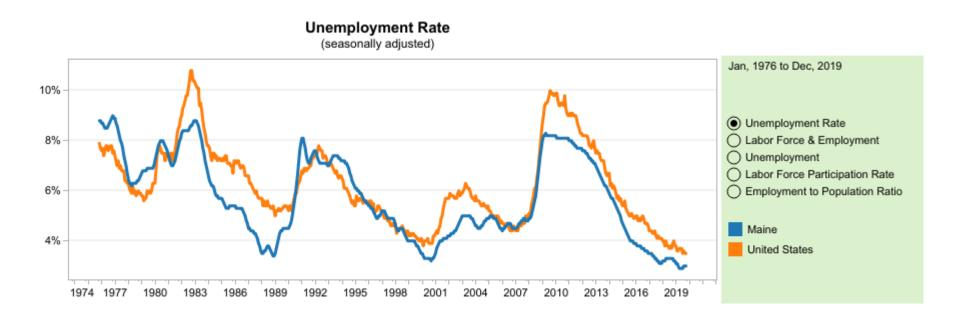


Projected Population Change and Participation Rates by Age Group in Maine

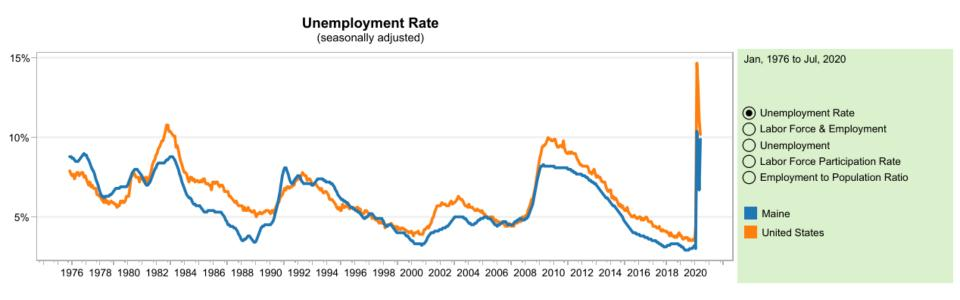




Unemployment rates in Maine and the U.S. were at or near record lows at the end of 2019



In April 2020, unemployment rates were the highest on record and rose more than in any other month; even so, they underrepresented the true unemployment rate due to technical issues



The Census Bureau is conducting weekly pulse surveys of households and small businesses

- 56% of households with children under age 18 present reported a loss of employment income compared to 43% of households without children
- 94-98% of those not working in the last 7 days due to reasons related to COVID-19 reported receiving no pay during time not working
 - Excluding retirees, does not include unemployment benefits

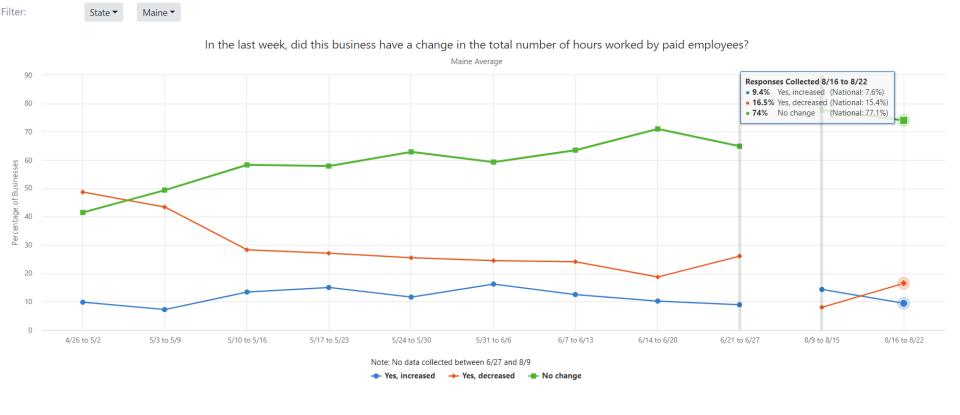
Survey Question:

Time Range:

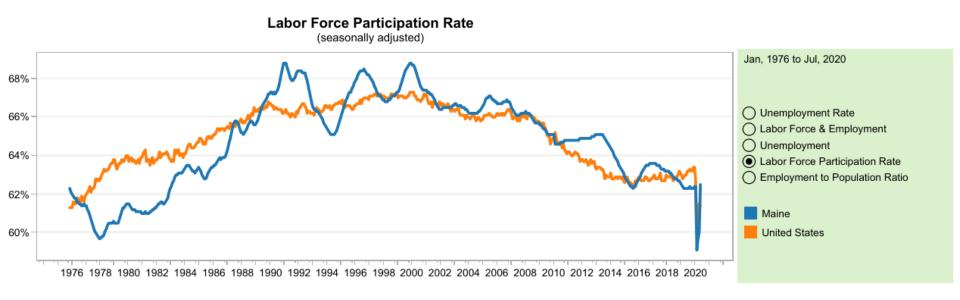
Change in hours ▼

Phase 1 and Phase 2 -

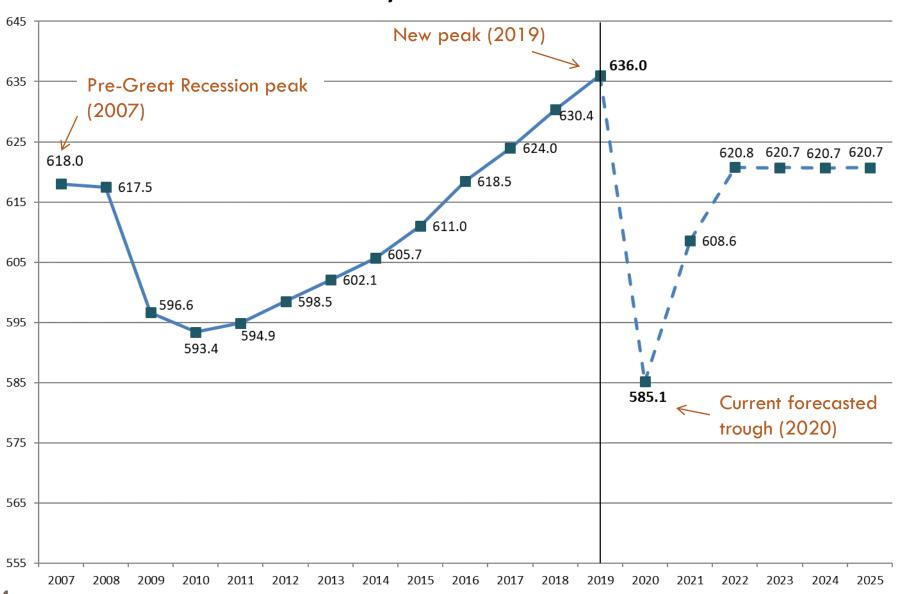
Declines in small business employee hours seem to have mostly leveled off

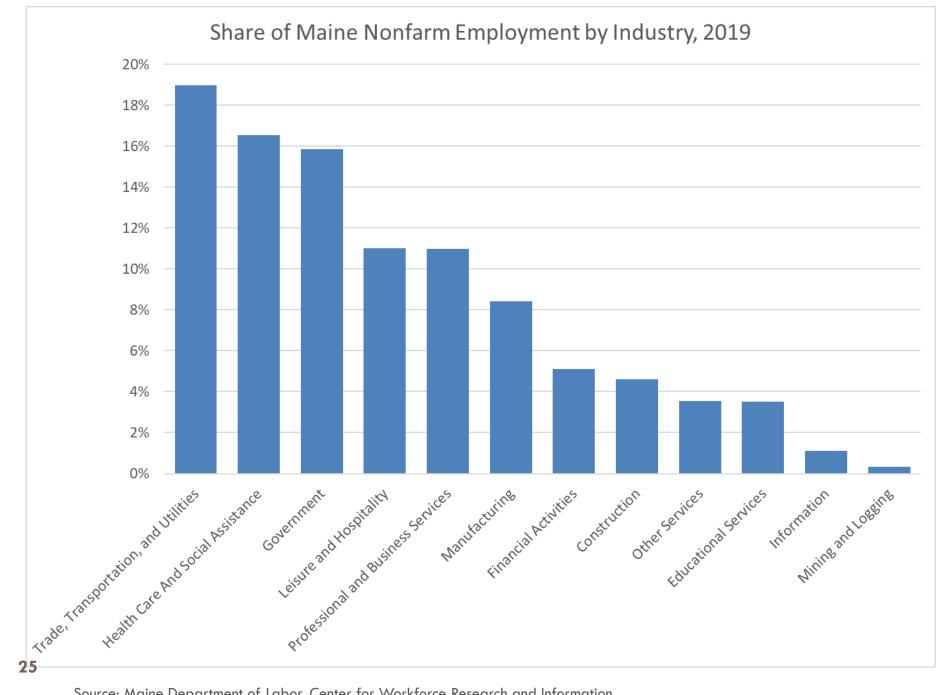


Labor force participation rates dropped in April, but have since recovered



Total Nonfarm Employment (in thousands) History and CEFC forecast





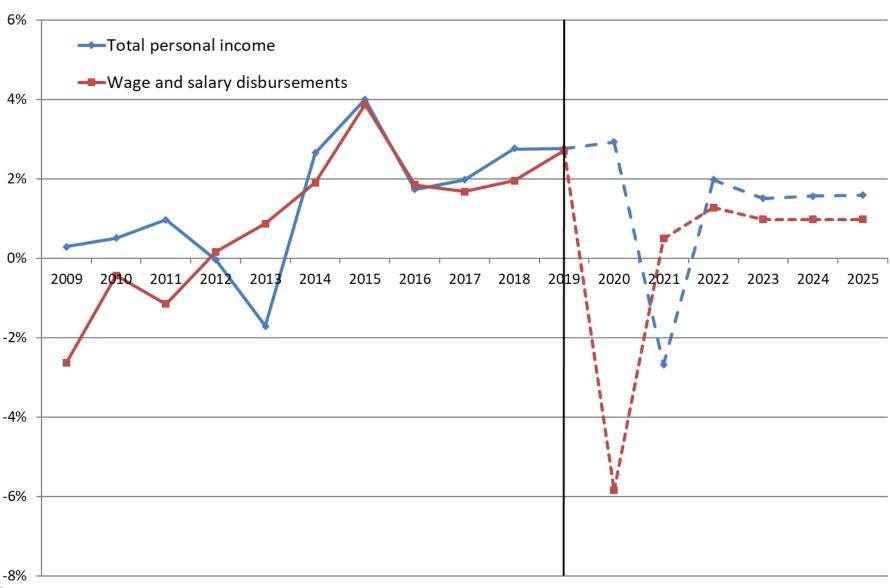
Leisure & hospitality has seen the most job losses since February (seasonally adjusted)

Sector/Area	Jobs (in thousands)		Net Change		Percent Change Since	
	Feb	June	July	Over Month	Since February	February
Total Nonfarm Jobs	637.3	566.6	576.7	10.1	-60.6	-9.5%
Private Sector	535.7	474.3	478.6	4.3	-57.1	-11%
Leisure & Hospitality	69.9	41.7	47.3	5.6	-22.6	-32%
Manufacturing	53.2	48.4	44.9	-3.5	-8.3	-16%
Health Care & Social Assistance	107.3	99.1	99.8	0.7	-7.5	-7%
Professional & Business Services	68.2	65.0	64.4	-0.6	-3.8	-6%
Educational Services	22.7	19.1	19.1	0.0	-3.6	-16%
Other Services	23.1	20.3	20.0	-0.3	-3.1	-13%
Retail Trade	80.8	76.0	78.4	2.4	-2.4	-3%
Information	7.4	5.6	5.5	-0.1	-1.9	-26%
Financial Activities	33.3	31.7	31.7	0.0	-1.6	-5%
Wholesale Trade	19.1	18.3	18.1	-0.2	-1.0	-5%
Transportation, Warehousing & Utilities	18.5	17.7	17.7	0.0	-0.8	-4%
Construction, Mining & Logging	32.2	31.4	31.7	0.3	-0.5	-2%
Government	101.6	92.3	98.1	5.8	-3.5	-3%
Local Government	59.2	52.0	56.7	4.7	-2.5	-4%
State Government	25.7	23.5	23.5	0.0	-2.2	-9%
Federal Government	16.7	16.8	17.9	1.1	1.2	7%

Income and GDP

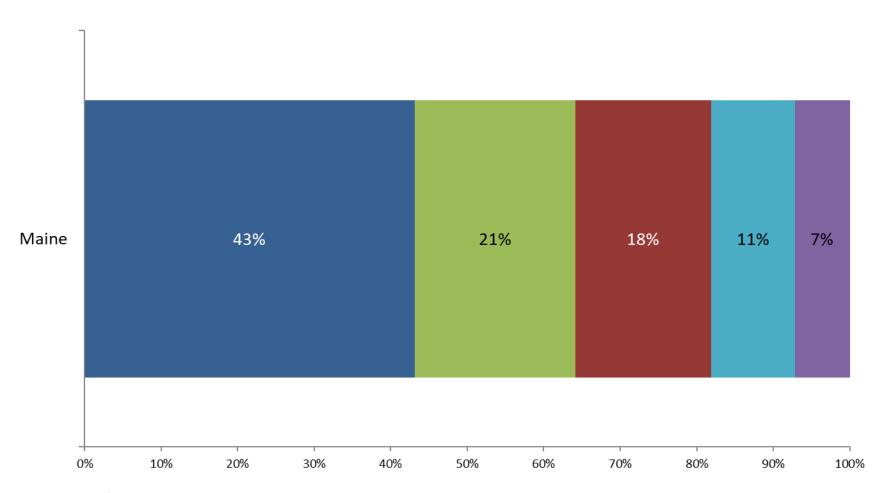


Percent Change in Real Personal Income, Maine 2009-2019 and forecast to 2025

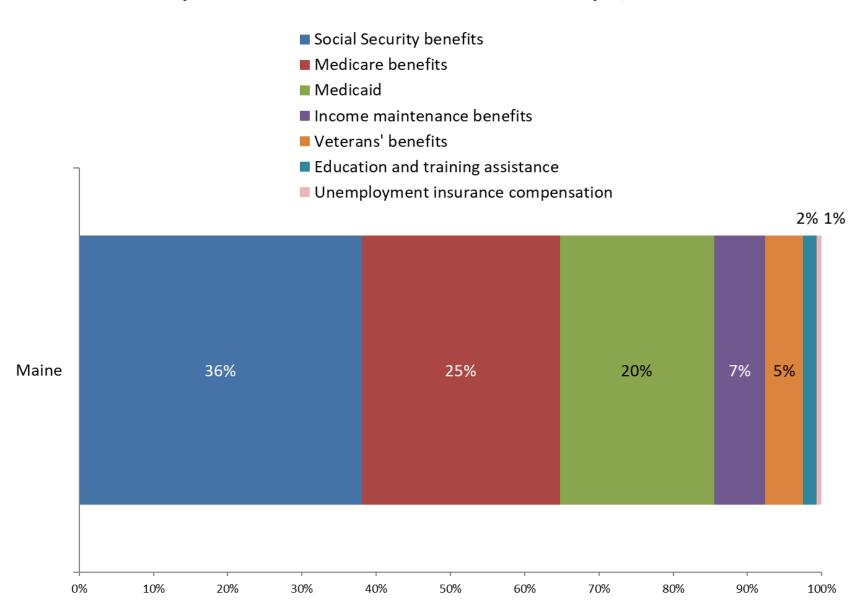


Major Components of Personal Income, 2019

- Wages and salaries Personal current transfer receipts Dividends, interest, and rent
- Supplements to wages and salaries Proprietors' income

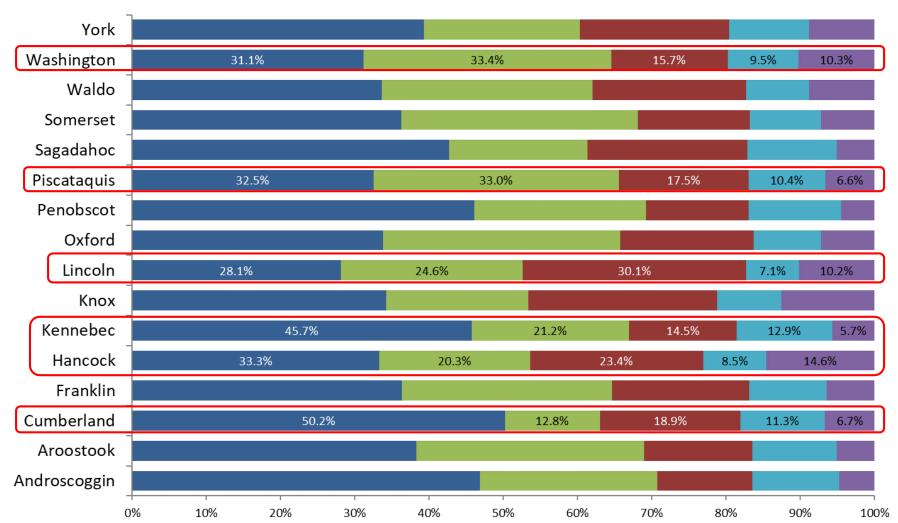


Components of Personal Current Transfer Receipts, 2018

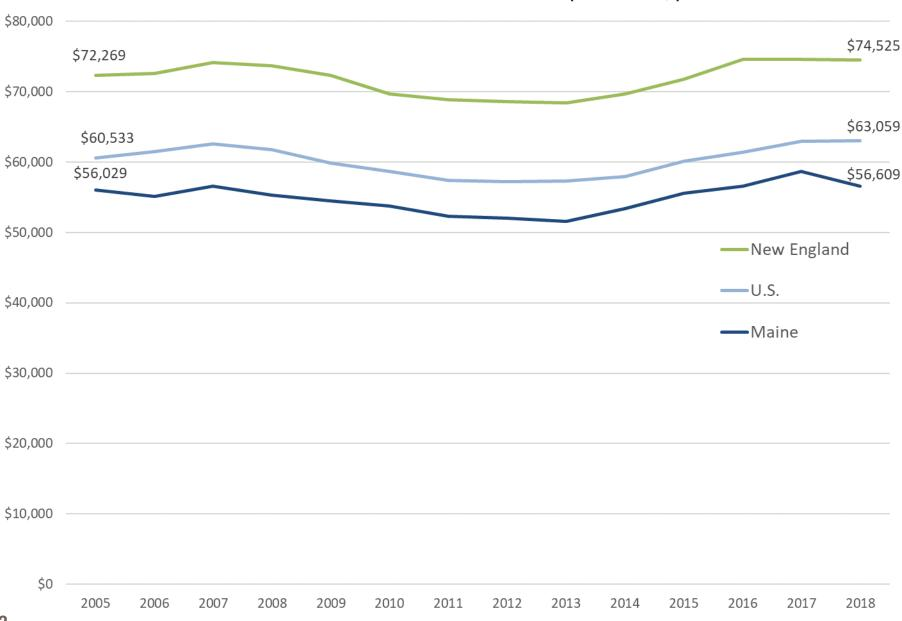


Major Components of Personal Income, 2018

- Wages and salaries Personal current transfer receipts Dividends, interest, and rent
- Supplements to wages and salaries Proprietors' income



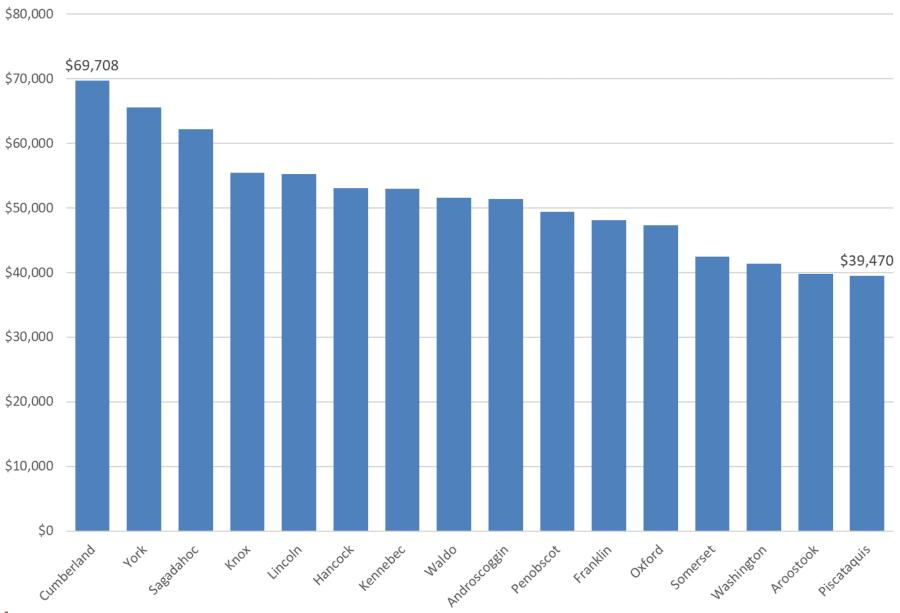
Real Median Household Income (in 2019 \$)



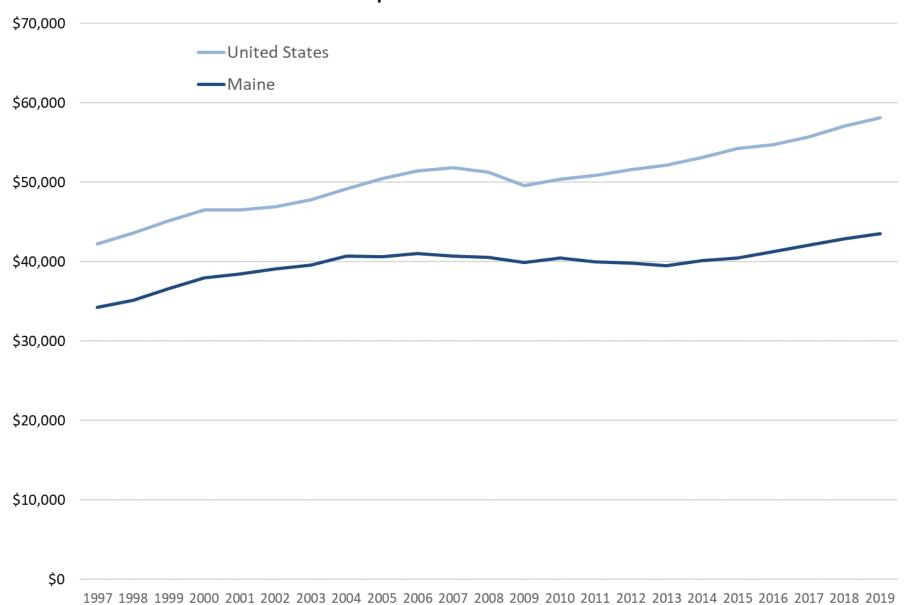
Percent of Households by Income Level, 2018



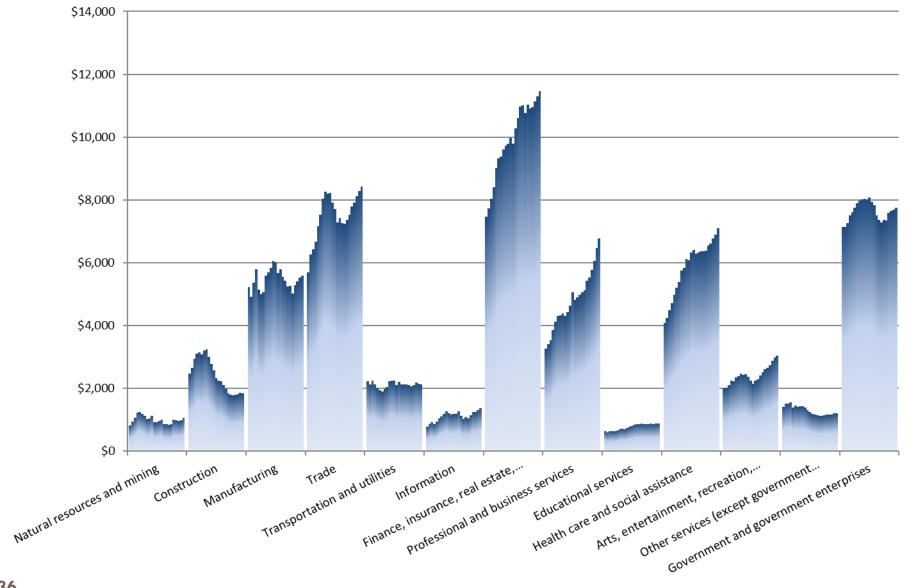
Median Household Income



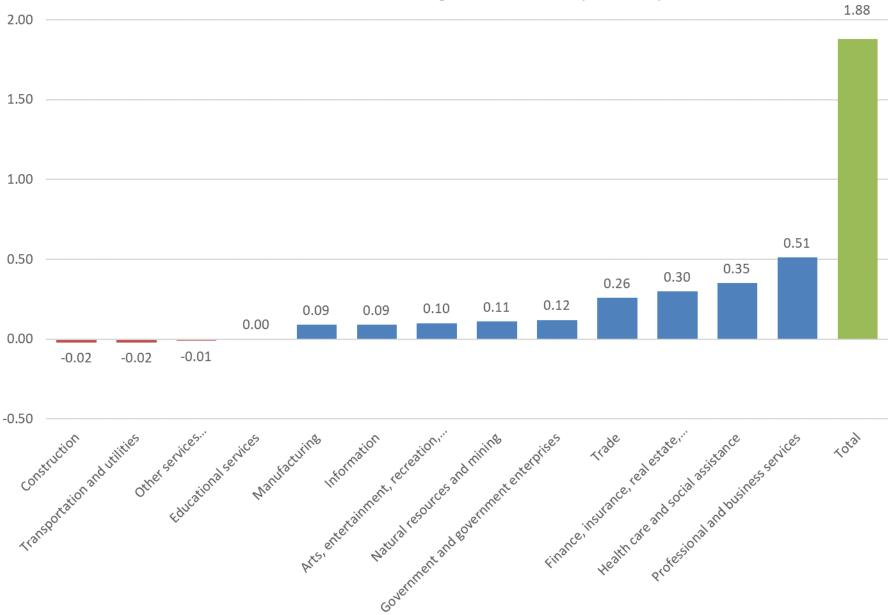
Per Capita Real Total GDP



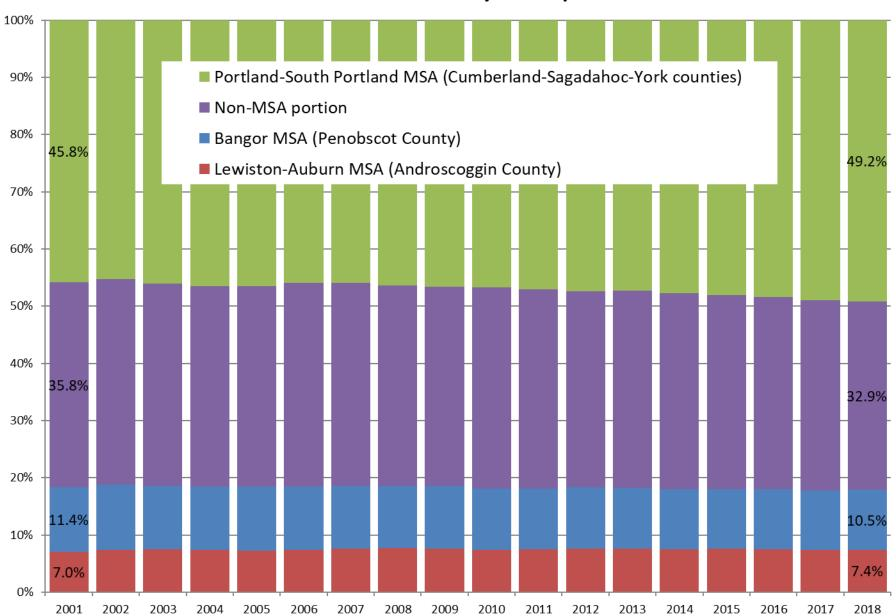
Maine Real GDP by Industry, 1997-2019 (in millions of chained 2012 dollars)







Share of Maine Real GDP by Metropolitan Area



It's not too late to be counted in the 2020 census!

- Once a decade chance to count <u>everyone</u> in the country
- Sets the benchmark for all other demographic data
- Around \$7.5 billion of federal funds are distributed to Maine each year on the basis of census data

- For the first time, people can self-respond online, by phone, or by mail
- Census workers take a lifetime oath not to reveal any personal information violating this oath results in a fine of up to \$250,000 and five years in prison

To respond go to http://my2020census.gov

Contact Information

Amanda Rector

Maine State Economist

Department of Administrative and Financial Services

amanda.rector@maine.gov

(207) 215-6095