# An Overview of Maine's Economy

Biddeford+Saco Chamber Annual Meeting January 24, 2019

> Amanda Rector Maine State Economist

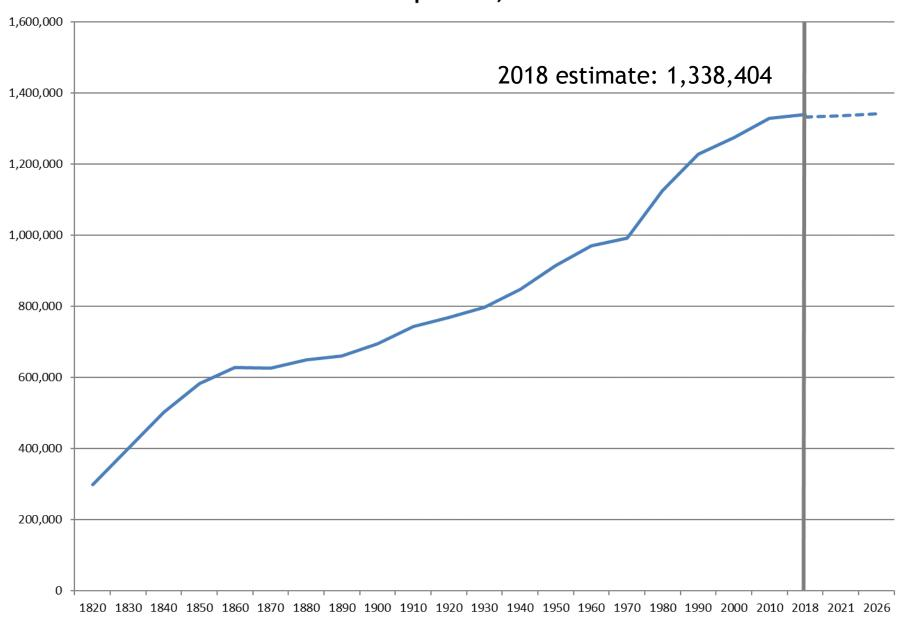
Dept. of Administrative and Financial Services

## Maine: a demographic snapshot

- 2018 Population Estimate: 1,338,404
  - ▶ 42<sup>nd</sup> largest in US
- 2010 2018 Population Change: +0.8%
  - ▶ 42<sup>nd</sup> in US (ahead of WV, IL, CT, VT, RI, MS, NY, PA)
- ▶ 2017 Median age: 44.7 years
  - Oldest in US
- 93.3% White, Non-Hispanic
  - Highest percentage in US

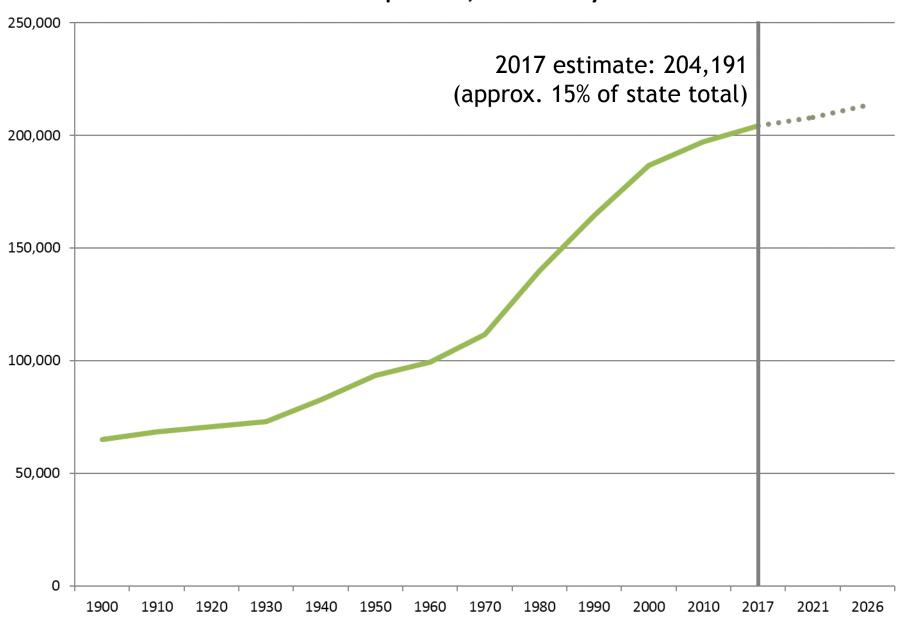


#### **Total Population, Maine**

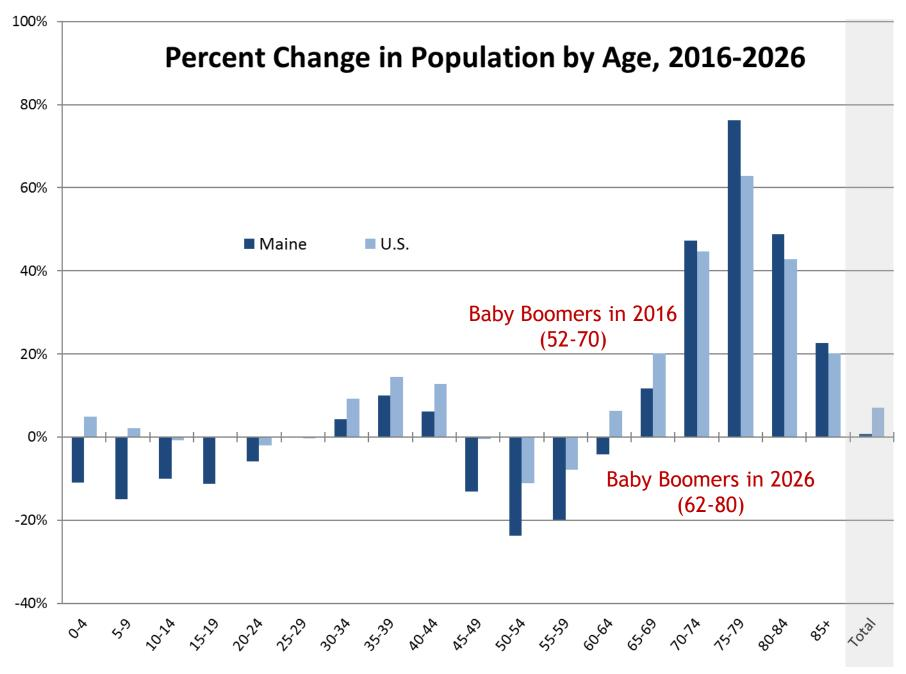


Sources: U.S. Census Bureau; State Economist population projections

#### **Total Population, York County**

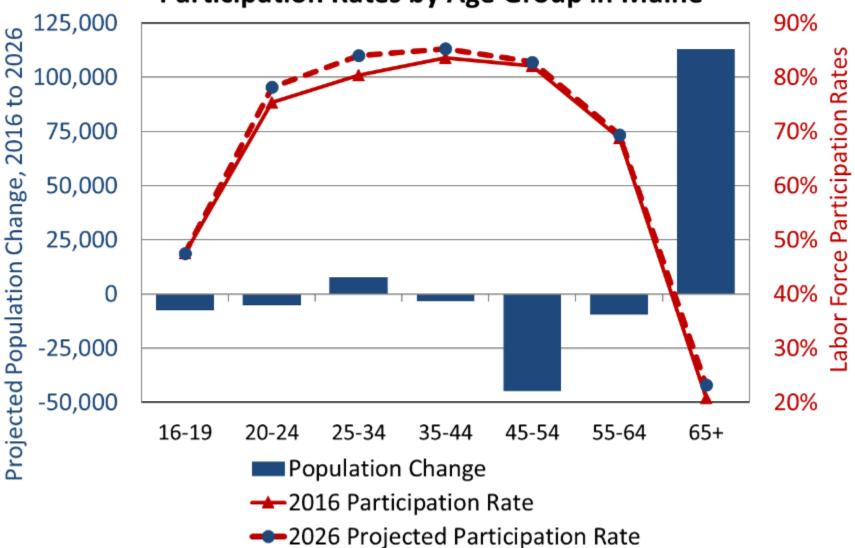


Sources: U.S. Census Bureau; State Economist population projections



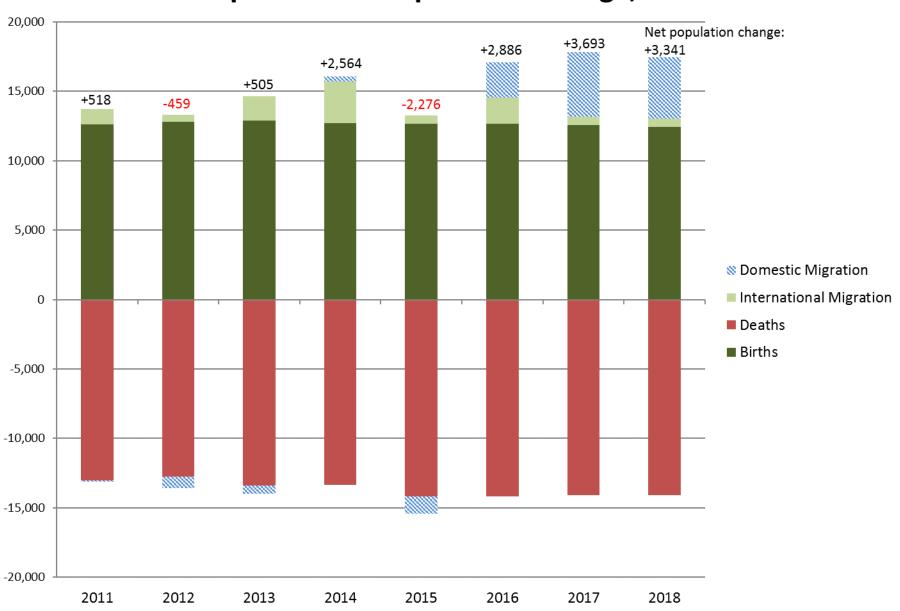
Sources: State Economist population projections (Maine) and U.S. Census Bureau population projections (U.S.)

#### Projected Population Change and Participation Rates by Age Group in Maine



Source: Maine Department of Labor, *Employment Outlook to 2026*; https://cwri1.blogspot.com/2018/07/employment-outlookto-2026.html

#### **Components of Population Change, Maine**



Source: U.S. Census Bureau, Population Estimates Program

## Where are people moving to/from?

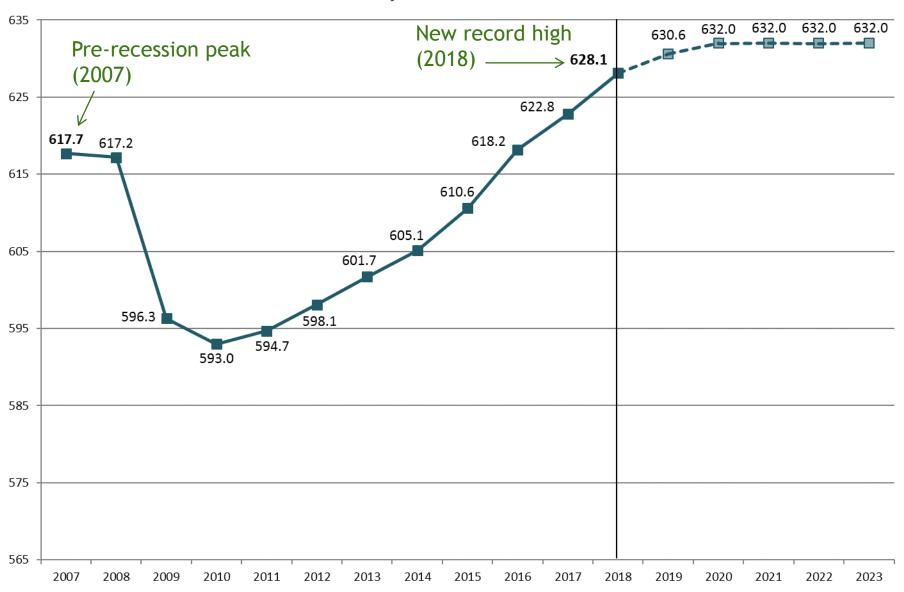
2017 State-to-State Migration Patterns			
Moved to Maine from:		Moved from Maine to:	
Massachusetts	7,567	Massachusetts	4,099
New Hampshire	4,274	New Hampshire	3,950
Florida	3,059	Florida	2,960
New York	2,478	California	2,578
Connecticut	1,690	New York	1,611
Pennsylvania	1,629	Pennsylvania	1,156
California	1,578	Virginia	1,135
Georgia	1,241	North Carolina	1,014
Virginia	1,162	Wisconsin	904
North Carolina	1,074	Texas	648

## Who are the people moving to Maine?

#### Age:

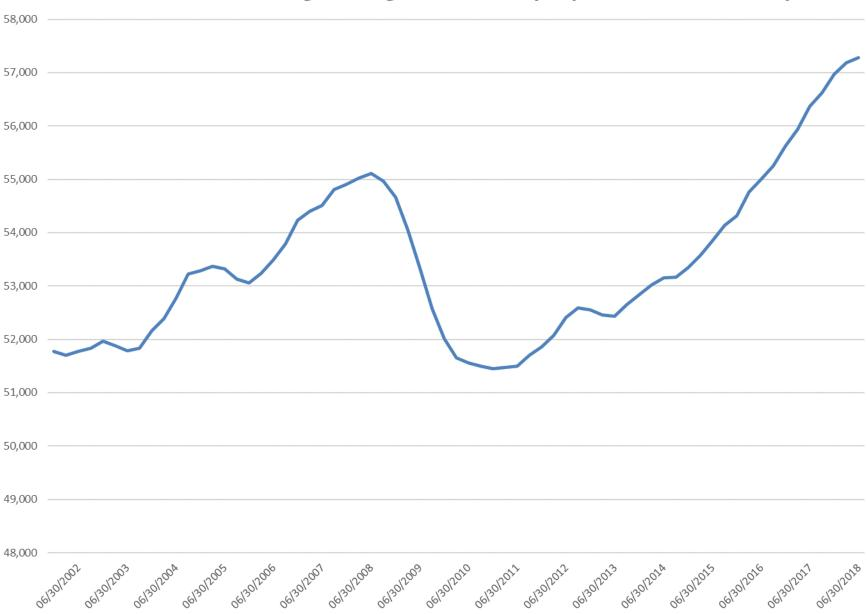
- 25-29: net gain of 2,658 (annual migration rate 3.5%)
- **•** 30-34: +1,565 (2.0%)
- Educational attainment:
  - Bachelor's Degree: net gain of 2,966
  - Graduate or Professional Degree: +1,896

## Total Nonfarm Employment (in thousands) History and CEFC forecast



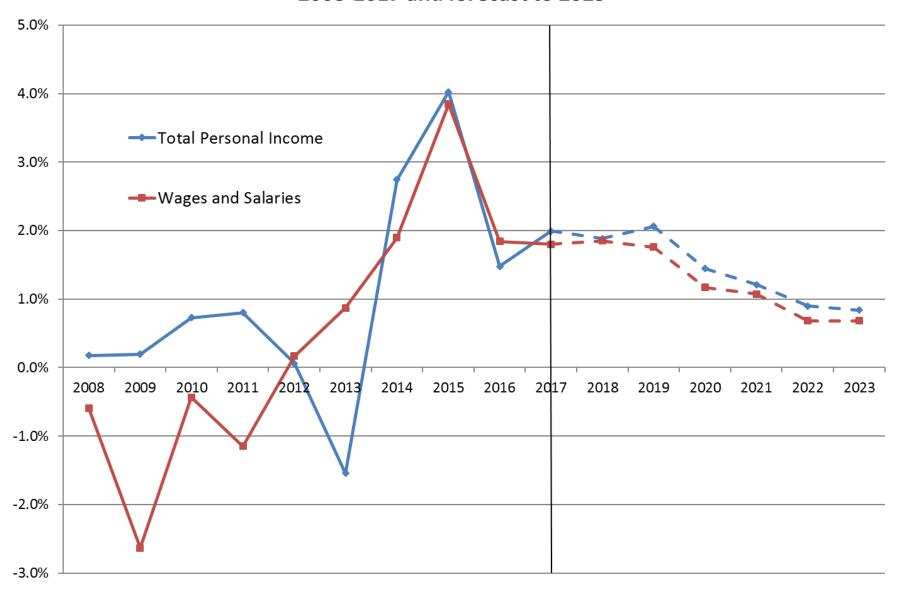
Sources: Maine Department of Labor and Consensus Economic Forecasting Commission report, November 1, 2018

#### Four-Quarter Rolling Average Private Employment - York County



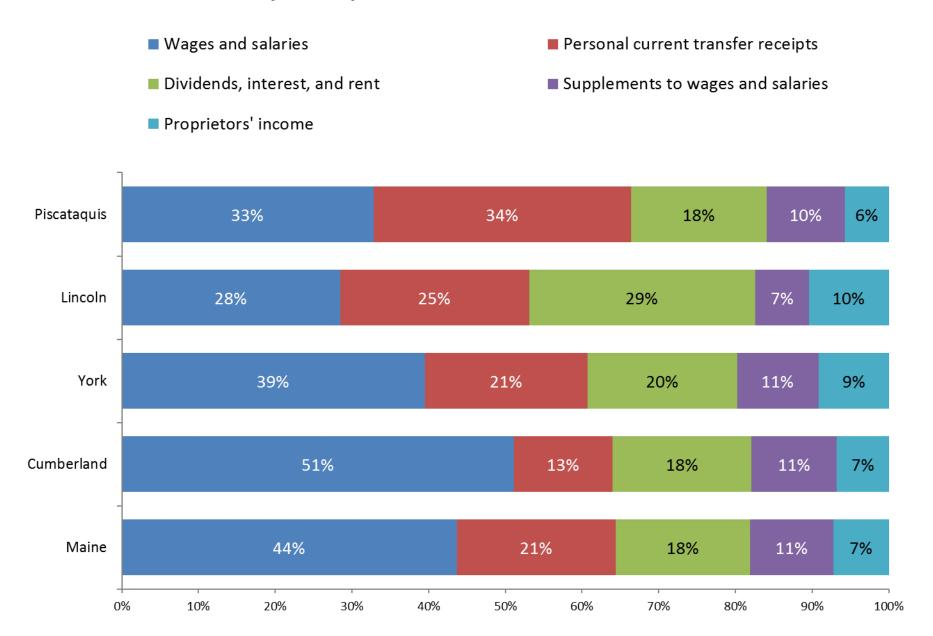
Source: Maine Department of Labor

### Percent Change in Real Personal Income, Maine 2008-2017 and forecast to 2023



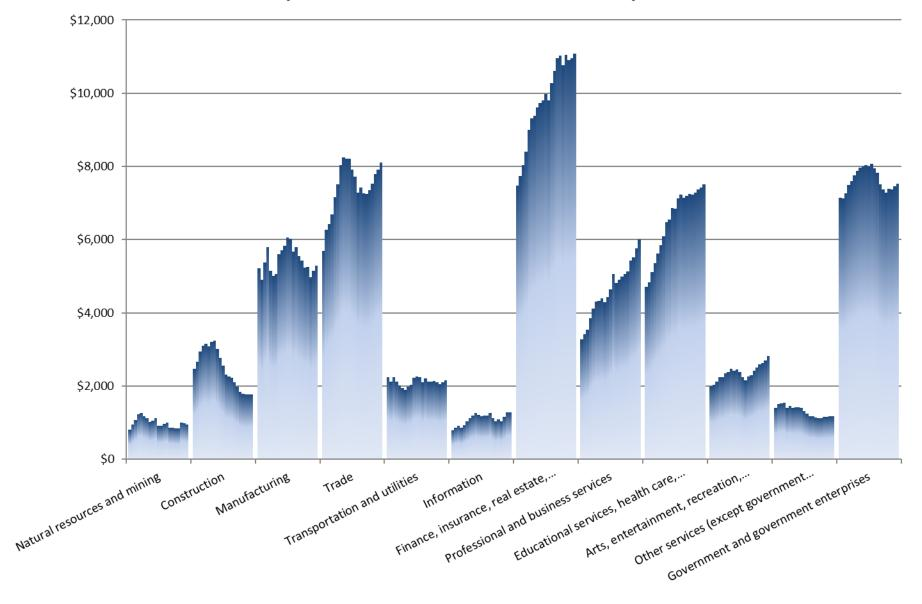
Sources: U.S. Bureau of Labor Statistics; U.S. Bureau of Economic Analysis; CEFC report, November 1, 2018

#### Major Components of Personal Income, 2017

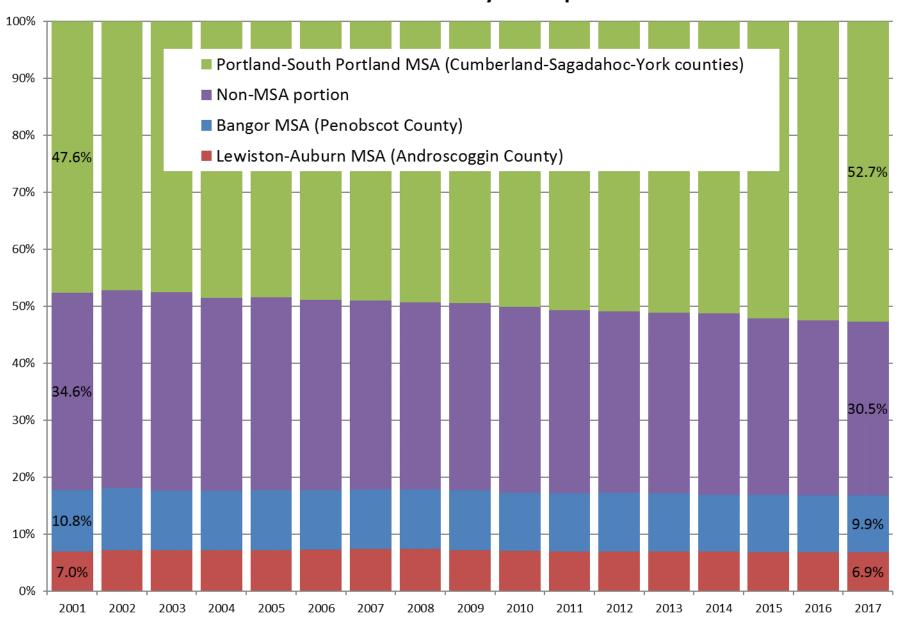


Sources: U.S. Bureau of Economic Analysis; State Economist calculations

## Maine Real GDP by Industry, 1997-2017 (in millions of chained 2012 dollars)

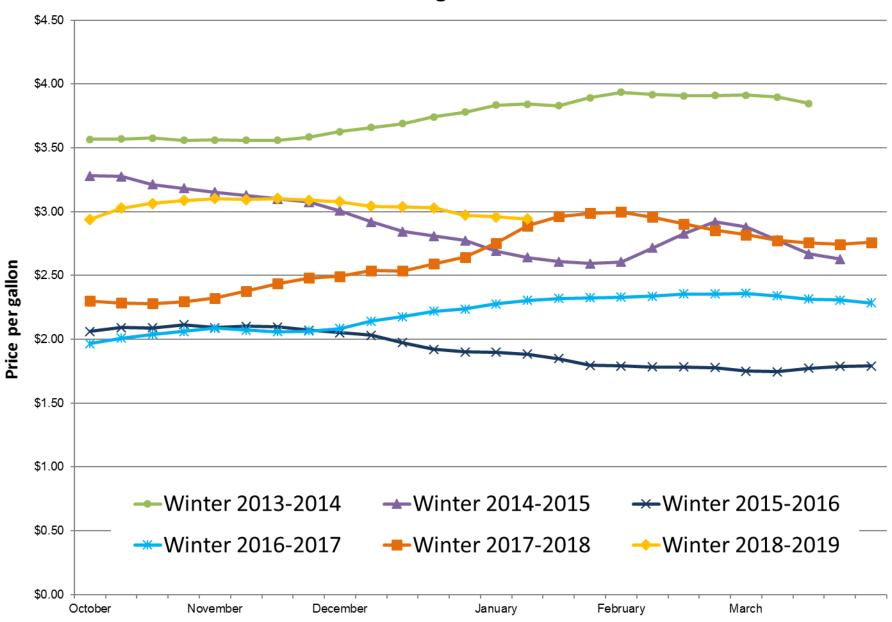


#### **Share of Maine Real GDP by Metropolitan Area**



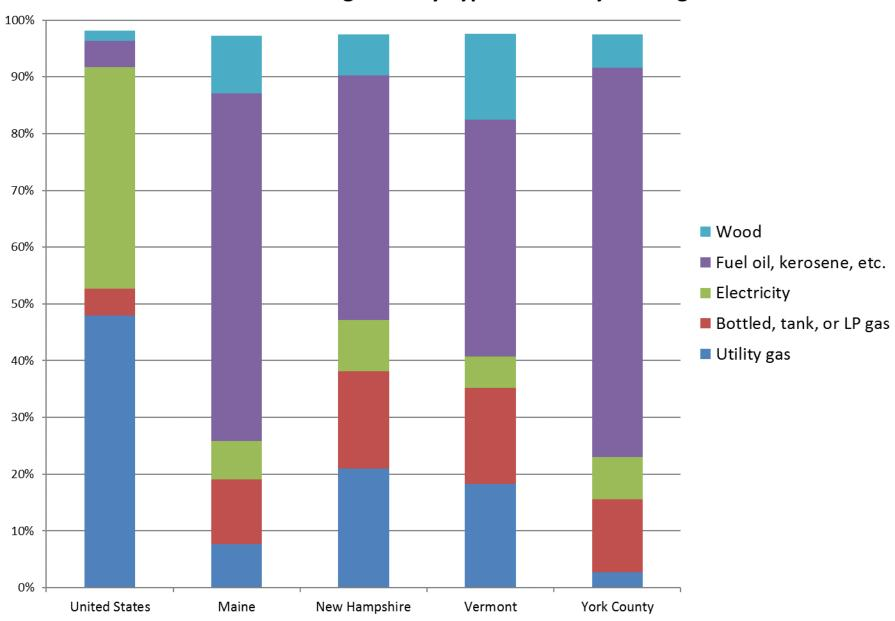
Source: U.S. Bureau of Economic Analysis

Maine No. 2 Heating Oil Residential Price



Source: U.S. Energy Information Administration

#### **Percent of Housing Units by Type of Primary Heating Fuel**



Source: U.S. Census Bureau, 2017 American Community Survey 1-year estimates

## Closing thoughts

Maine's demographics are a limiting factor for employment and economic growth, but there have been some positive signs lately

We are likely closer to the next recession than the last one, but timing is still uncertain

Biddeford-Saco region appears wellpositioned for continued growth

#### **Contact Information**

#### Amanda Rector

Maine State Economist

Dept. of Administrative and Financial Services

amanda.rector@maine.gov

(207) 287-2873