Economic Overview

AGC Maine Annual Meeting January 23, 2019

Amanda Rector

Maine State Economist

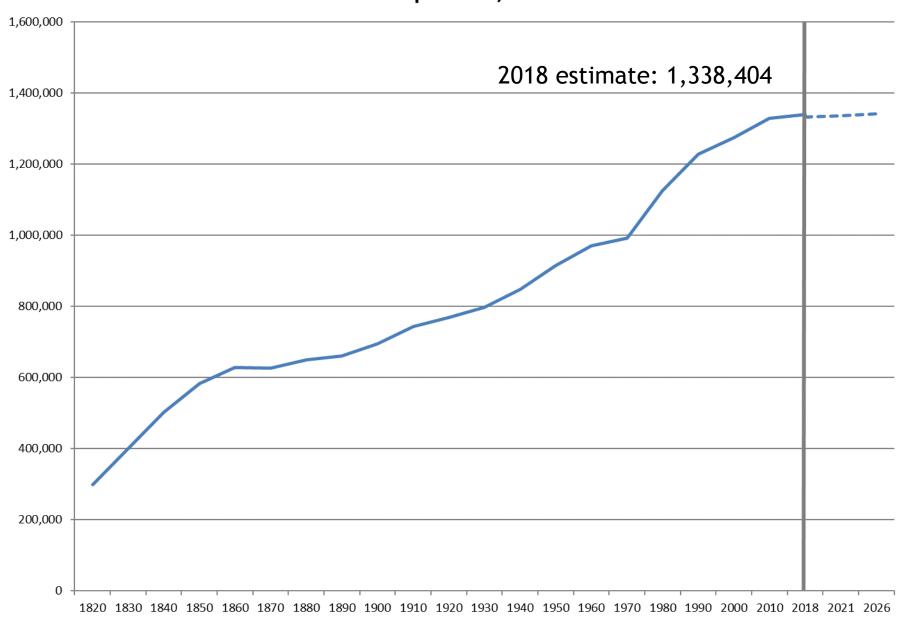
Dept. of Administrative and Financial Services

Maine: a demographic snapshot

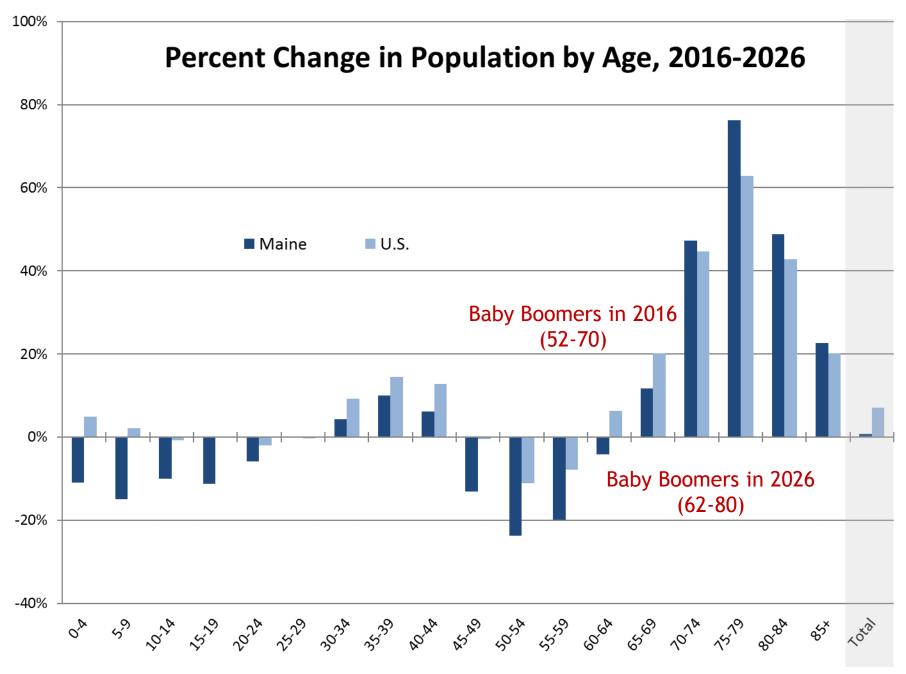
- 2018 Population Estimate: 1,338,404
 - ▶ 42nd largest in US
- 2010 2018 Population Change: +0.8%
 - ▶ 42nd in US (ahead of WV, IL, CT, VT, RI, MS, NY, PA)
- ▶ 2017 Median age: 44.7 years
 - Oldest in US
- 93.3% White, Non-Hispanic
 - Highest percentage in US



Total Population, Maine

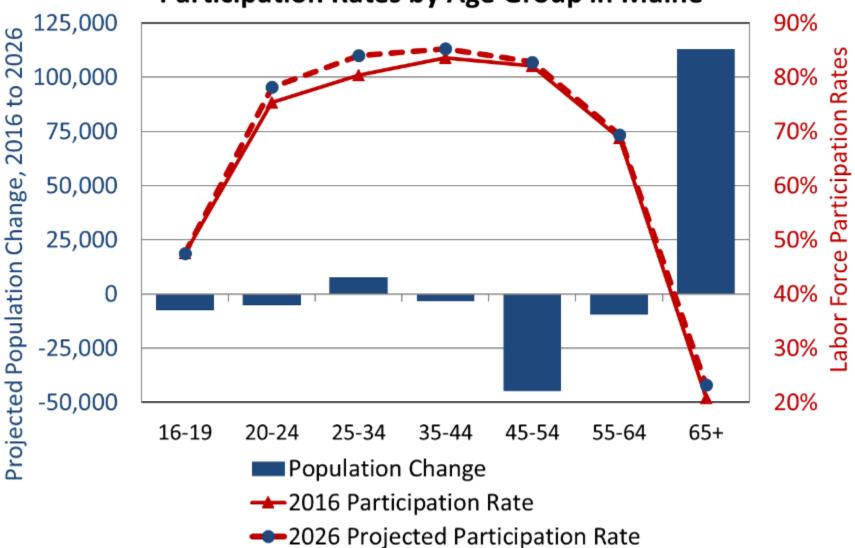


Sources: U.S. Census Bureau; State Economist population projections



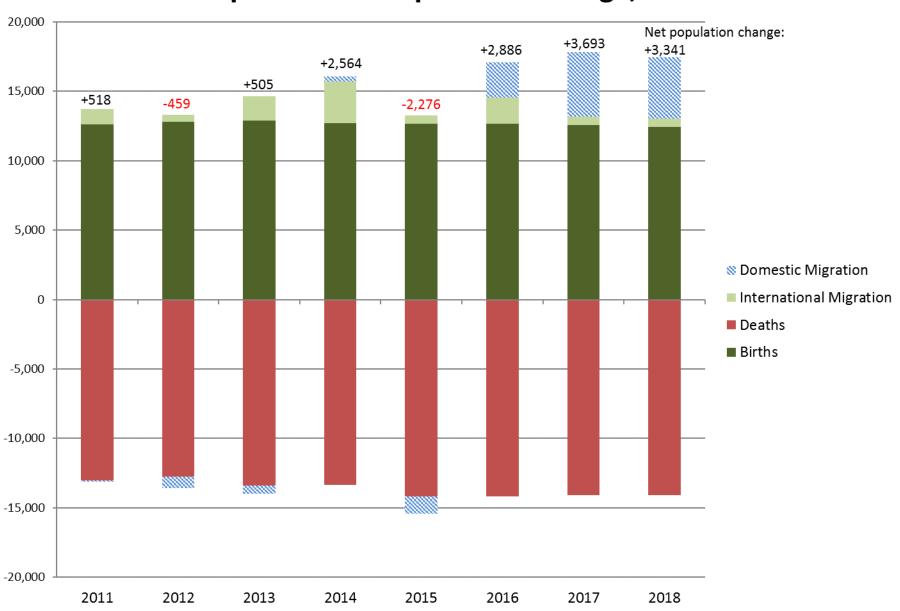
Sources: State Economist population projections (Maine) and U.S. Census Bureau population projections (U.S.)

Projected Population Change and Participation Rates by Age Group in Maine



Source: Maine Department of Labor, *Employment Outlook to 2026*; https://cwri1.blogspot.com/2018/07/employment-outlookto-2026.html

Components of Population Change, Maine



Source: U.S. Census Bureau, Population Estimates Program

Where are people moving to/from?

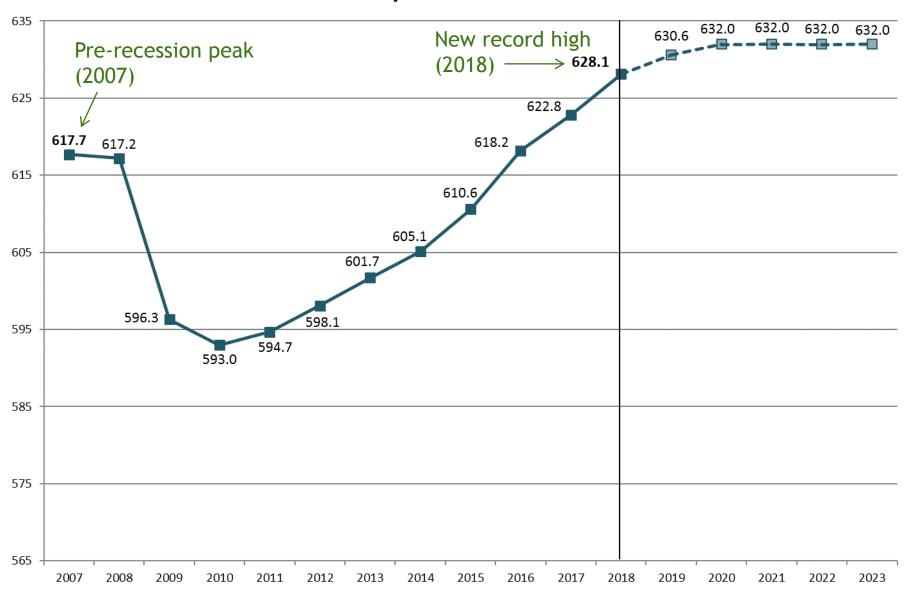
2017 State-to-State Migration Patterns			
Moved to Maine from:		Moved from Maine to:	
Massachusetts	7,567	Massachusetts	4,099
New Hampshire	4,274	New Hampshire	3,950
Florida	3,059	Florida	2,960
New York	2,478	California	2,578
Connecticut	1,690	New York	1,611
Pennsylvania	1,629	Pennsylvania	1,156
California	1,578	Virginia	1,135
Georgia	1,241	North Carolina	1,014
Virginia	1,162	Wisconsin	904
North Carolina	1,074	Texas	648

Who are the people moving to Maine?

Age:

- 25-29: net gain of 2,658 (annual migration rate 3.5%)
- **•** 30-34: +1,565 (2.0%)
- Educational attainment:
 - Bachelor's Degree: net gain of 2,966
 - Graduate or Professional Degree: +1,896

Total Nonfarm Employment (in thousands) History and CEFC forecast



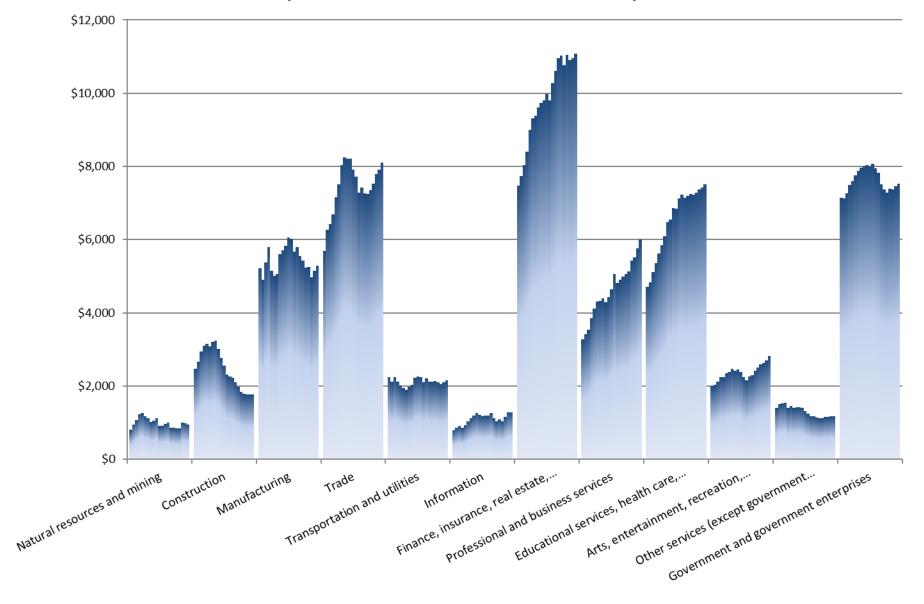
Sources: Maine Department of Labor and Consensus Economic Forecasting Commission report, November 1, 2018

Percent Change in Real Personal Income, Maine 2008-2017 and forecast to 2023

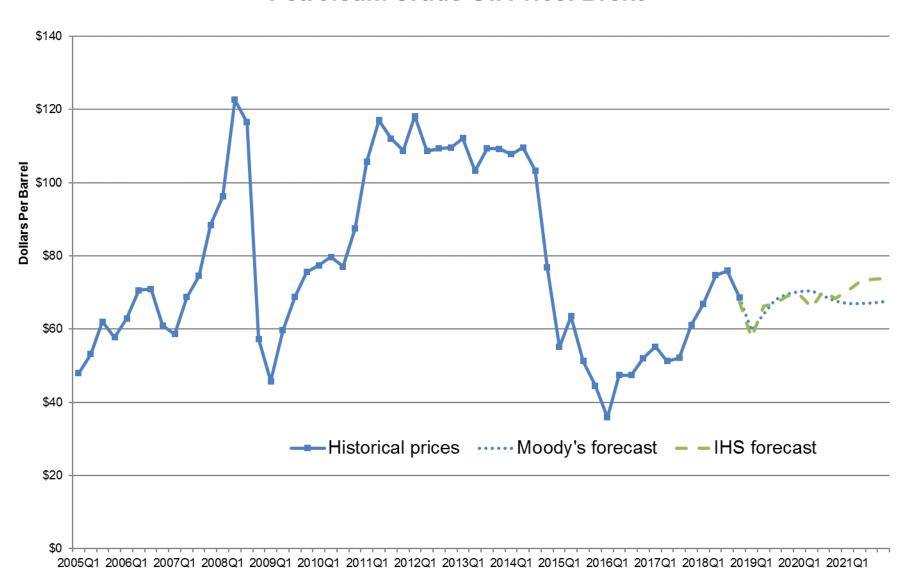


Sources: U.S. Bureau of Labor Statistics; U.S. Bureau of Economic Analysis; CEFC report, Nov. 1, 2018

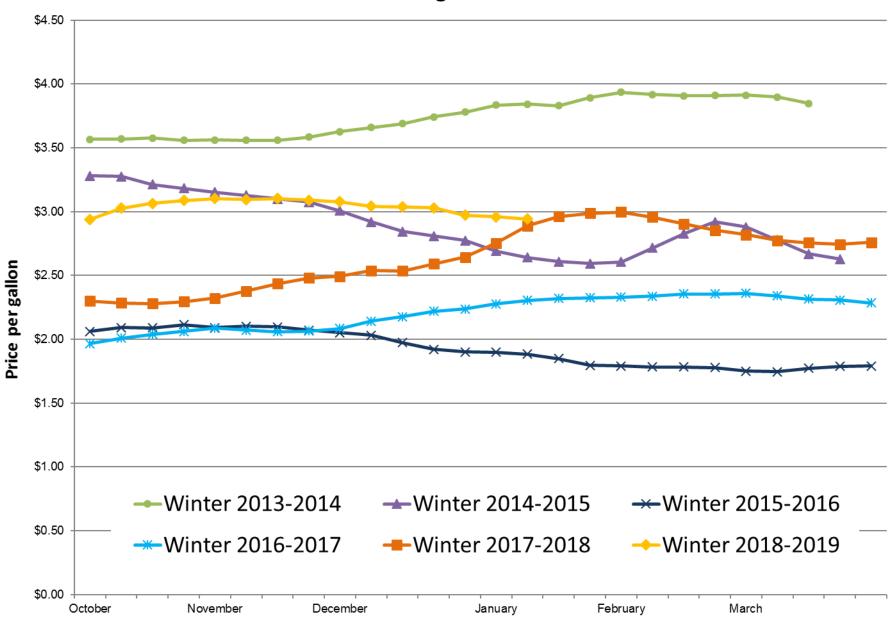
Maine Real GDP by Industry, 1997-2017 (in millions of chained 2012 dollars)



Petroleum Crude Oil Price: Brent



Maine No. 2 Heating Oil Residential Price



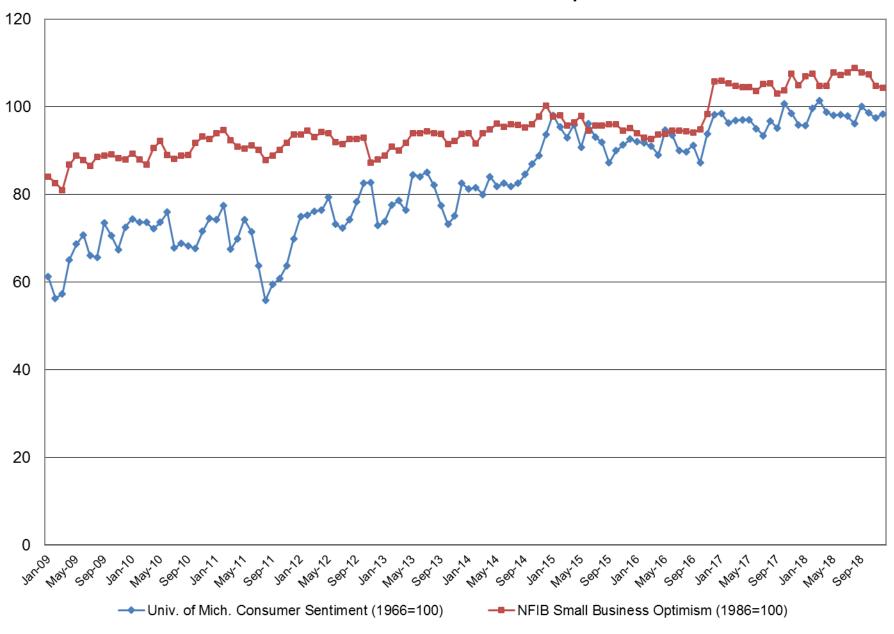
Source: U.S. Energy Information Administration

Weekly New England Retail Gasoline Prices (Dollars per Gallon)



Source: U.S. Energy Information Administration

Consumer Sentiment and Small Business Optimism Indexes



Sources: University of Michigan; National Federation of Independent Businesses

Closing thoughts

Maine's demographics are a limiting factor for employment and economic growth, but there have been some positive signs lately

We are likely closer to the next recession than the last one, but timing is still uncertain

Keep an eye on...

- Augusta
 - ▶ New administration, new legislature
- ► Federal level
 - Shutdown consequences
 - ▶ Tariffs
 - Monetary policy

Contact Information

Amanda Rector

Maine State Economist

Dept. of Administrative and Financial Services

amanda.rector@maine.gov

(207) 287-2873