## ECONOMIC AND DEMOGRAPHIC TRENDS IN MAINE

#### Bath Savings Institution Breakfast with the Bank

April 24, 2018

Amanda Rector Maine State Economist

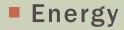
#### OVERVIEW

Demographics


Employment and GDP

Wages and Income

Sales and Housing



#### DEMOGRAPHICS



#### MAINE

2017 Population Estimate: 1,335,907
 42<sup>nd</sup> largest in US

2010 – 2017 Population Change: +0.6%
 45<sup>th</sup> in US (ahead of WV, VT, IL, CT, and MS)

2016 Median age: 44.6
Oldest in US

93.5% White, Non-HispanicHighest percentage in US



#### BATH SAVINGS INSTITUTION REGION

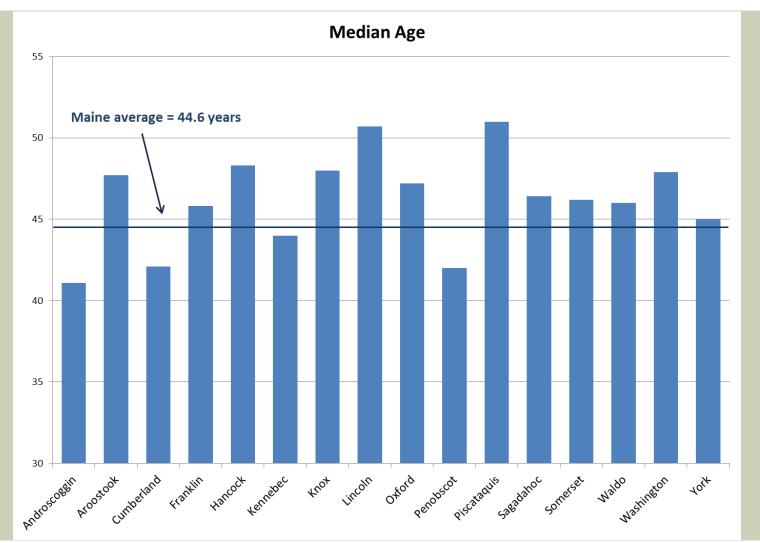
2017 Population Estimate:

- Cumberland: 292,500 (1<sup>st</sup> in Maine)
- Lincoln: 34,204 (13<sup>th</sup>)
- Sagadahoc: 35,392 (12<sup>th</sup>)
- 2010 2017 Population Change:
  - Cumberland: +3.8% (1<sup>st</sup> in Maine)
  - Lincoln: -0.7% (10<sup>th</sup>)
  - Sagadahoc: +0.3% (4<sup>th</sup>)

#### 2016 – 2017 Population Change:

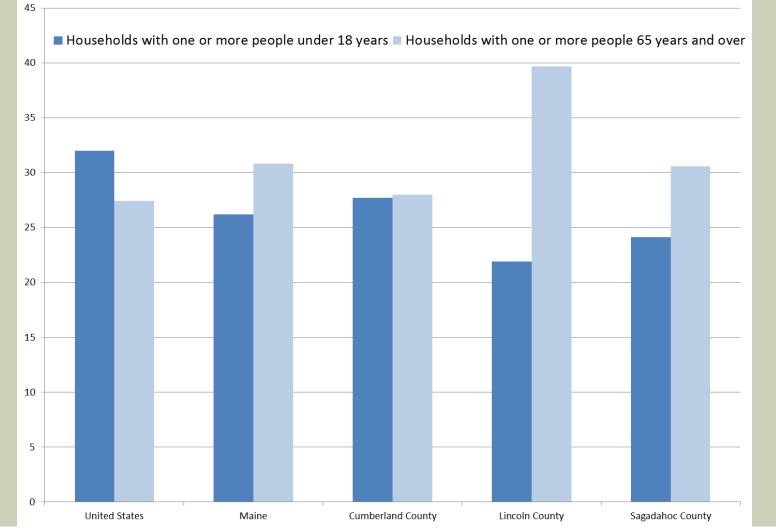
- Cumberland: +0.5% (6<sup>th</sup> in Maine)
- Lincoln: +0.6% (4<sup>th</sup>)
- Sagadahoc: +0.7% (3<sup>rd</sup>)

#### THE FOUR COUNTIES BELOW THE STATEWIDE MEDIAN AGE HAVE SOMETHING IN COMMON

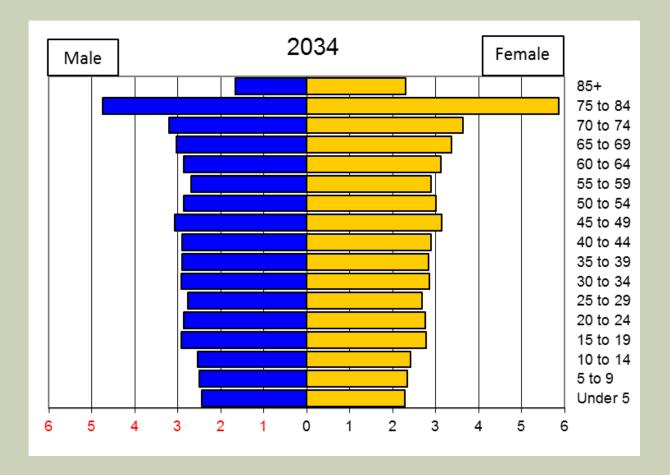


Source: U.S. Census Bureau, 2016 Population Estimates

#### LINCOLN COUNTY HAS MANY MORE HOUSEHOLDS WITH 65+ THAN <18

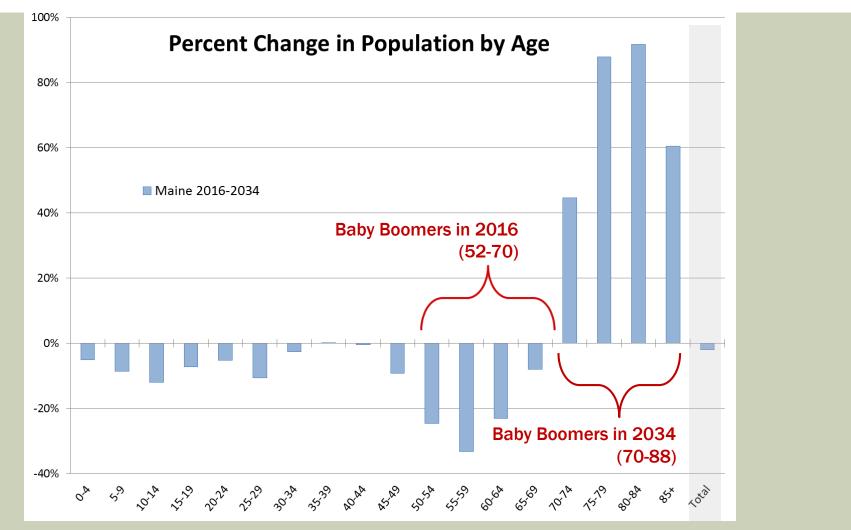


#### THE BABY BOOM WAVE



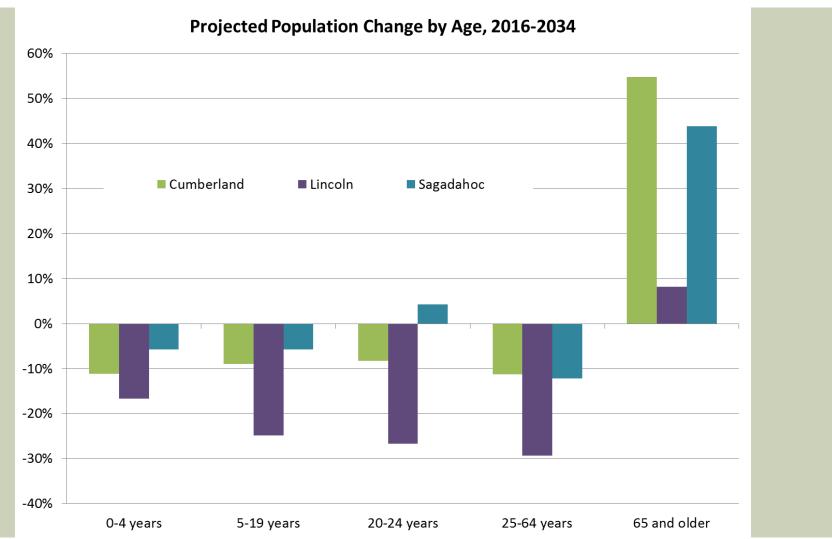
Source: U.S. Census Bureau, Decennial Censuses and Governor's Office of Policy and Management population projections to 2034

#### BABY BOOMERS WILL BE AGING INTO POST-RETIREMENT YEARS



Sources: Governor's Office of Policy and Management, Maine State and County Population Projections to 2034; U.S. Census Bureau 2016 Population Estimates

## POPULATION LOSS IN KEY WORKING-AGE GROUPS; GAIN IN OLDER COHORTS



Source: Governor's Office of Policy and Management population projections to 2034

#### WHAT DOES THIS MEAN?

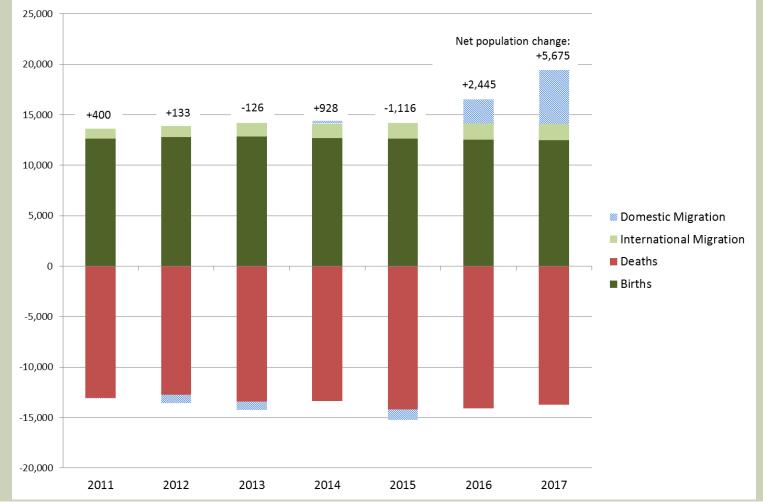
# Changing demand for goods and services

#### Fewer available workers

Low birth rates; population growth reliant on in-migration

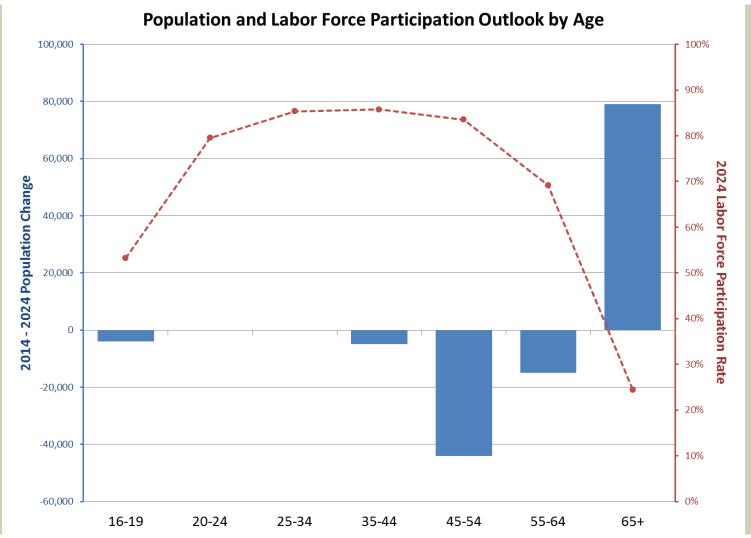
#### SOME GOOD NEWS ON MIGRATION...

**Components of Population Change, Maine** 



Source: U.S. Census Bureau, Population Estimates Program

#### **ABOUT THOSE WORKERS...**



Source: Maine Department of Labor, Maine Workforce Outlook 2014-2024

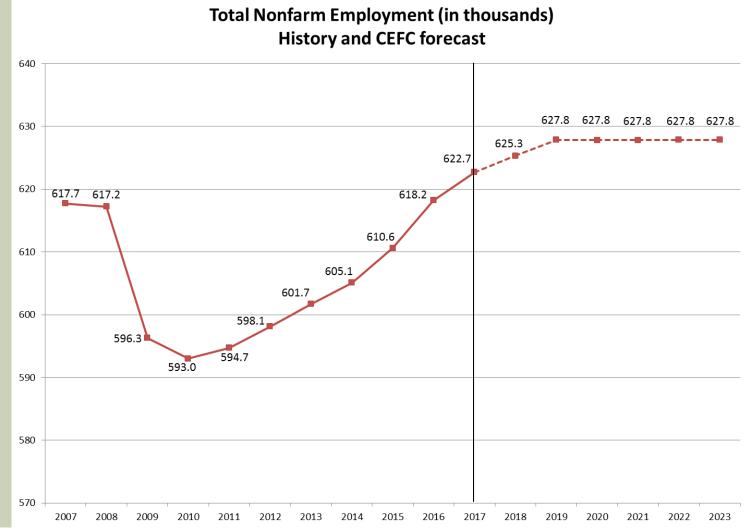
#### EMPLOYMENT AND GDP





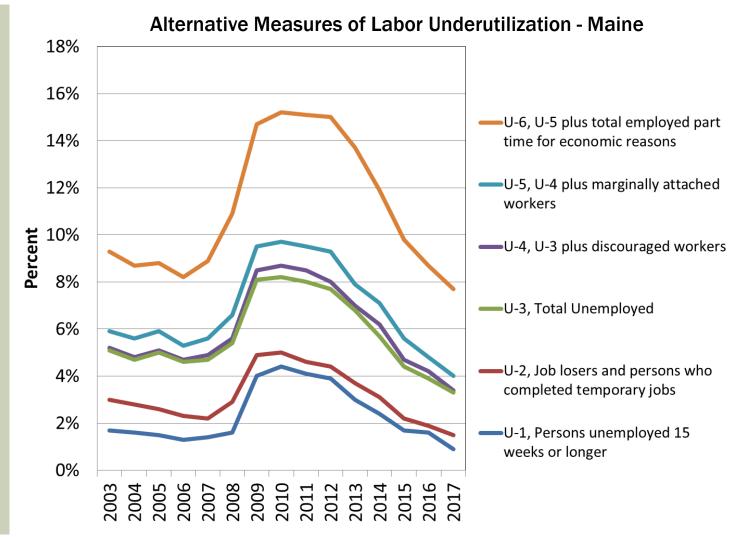


#### TOTAL EMPLOYMENT HAS SURPASSED PRE-RECESSION PEAK LEVEL



Sources: U.S. Bureau of Labor Statistics and Maine Consensus Economic Forecasting Commission (Feb. 1, 2018 report)

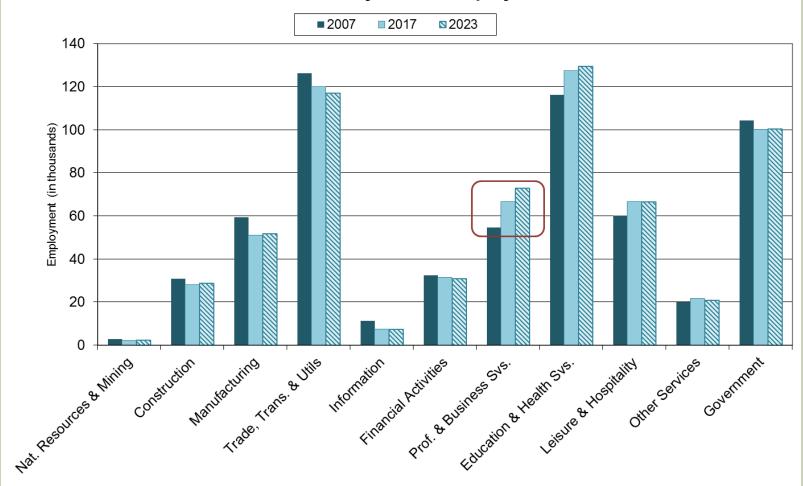
#### ALL MEASURES OF UNEMPLOYMENT ARE AT RECORD LOWS



Source: Maine Department of Labor, Center for Workforce Research and Information

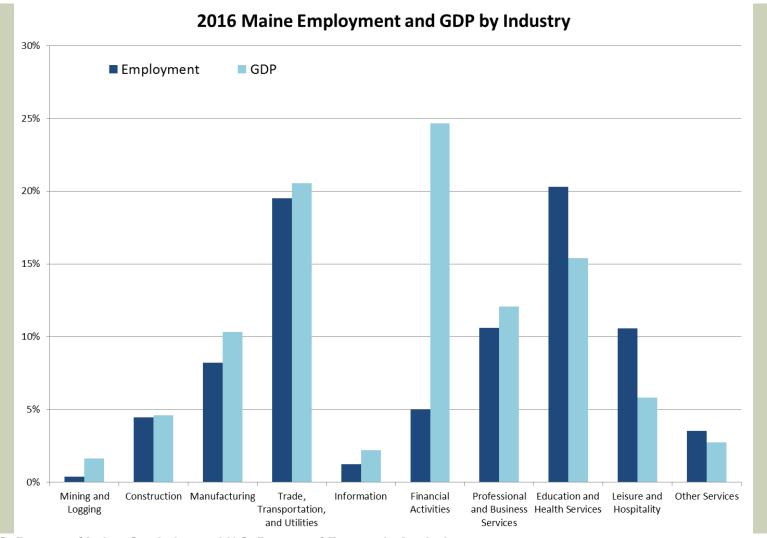
#### PROFESSIONAL AND BUSINESS SERVICES FORECAST TO CONTRIBUTE MOST GAINS

#### **Maine Industry Sector Employment**



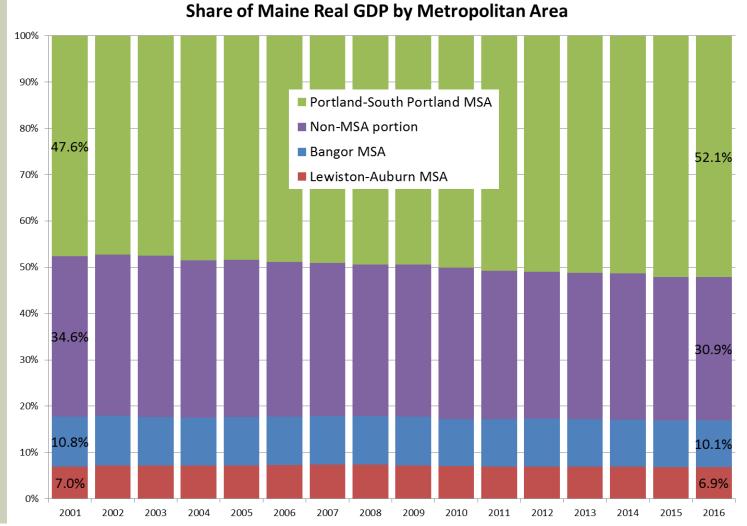
Sources: U.S. Bureau of Labor Statistics and Maine Consensus Economic Forecasting Commission (Feb. 1, 2018 report)

#### WHAT IS THE LARGEST INDUSTRY IN MAINE?



Sources: U.S. Bureau of Labor Statistics and U.S. Bureau of Economic Analysis

## PORTLAND-SOUTH PORTLAND MSA HAS AN INCREASING SHARE OF STATE GDP

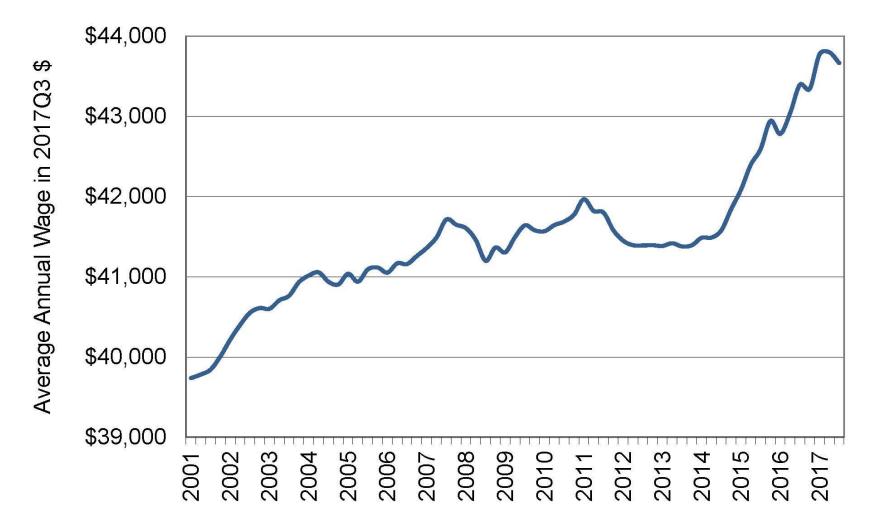


Source: U.S. Bureau of Economic Analysis

#### **INCOME AND WAGES**

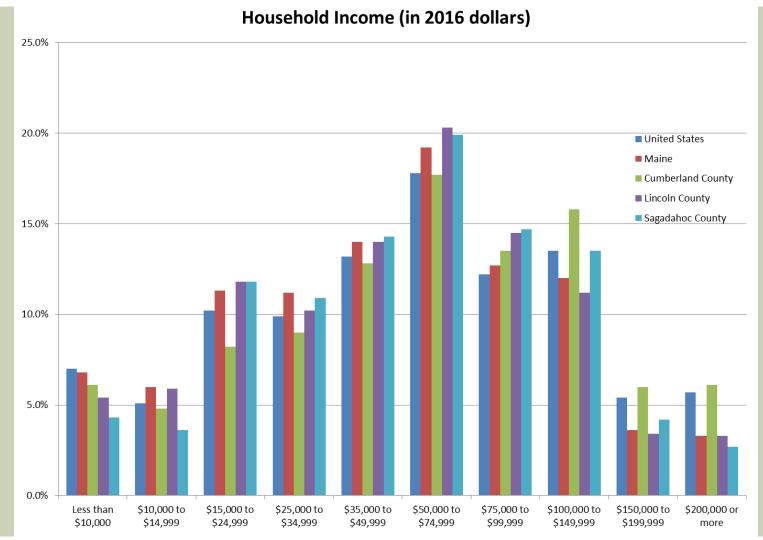


#### The average wage per job has been rising at the fastest rate in nearly two decades, reflecting the competitive hiring and retention environment (adjusted for inflation to 2017 Q3 dollars)



Source: Presentation by Glenn Mills, Maine Department of Labor, to Consensus Economic Forecasting Commission, Jan. 26, 2018

#### CUMBERLAND HAS HIGHER SHARE OF HOUSEHOLDS AT TOP INCOME LEVELS



#### MEDIAN HOUSEHOLD INCOME

U.S.: \$55,322

Maine: \$50,826

Cumberland County: \$61,902

Lincoln County: \$53,515

Sagadahoc County: \$55,766

**MEDIAN FAMILY INCOME** 

U.S.: \$67,871

Maine: \$64,294

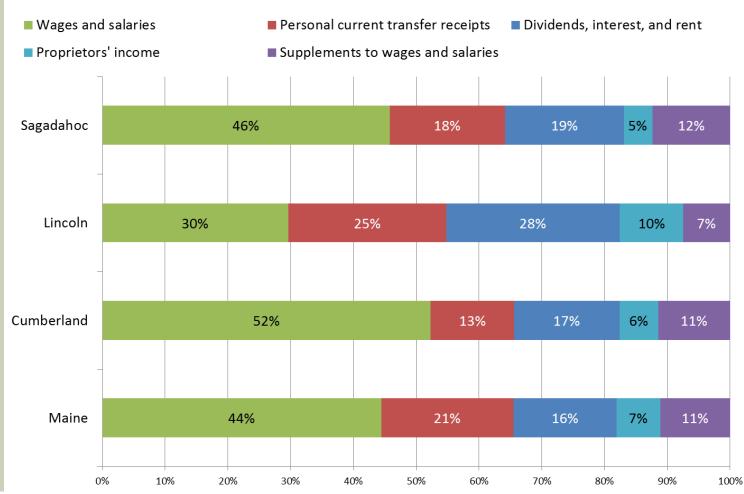
Cumberland County: \$80,740

Lincoln County: \$65,281

Sagadahoc County: \$69,509

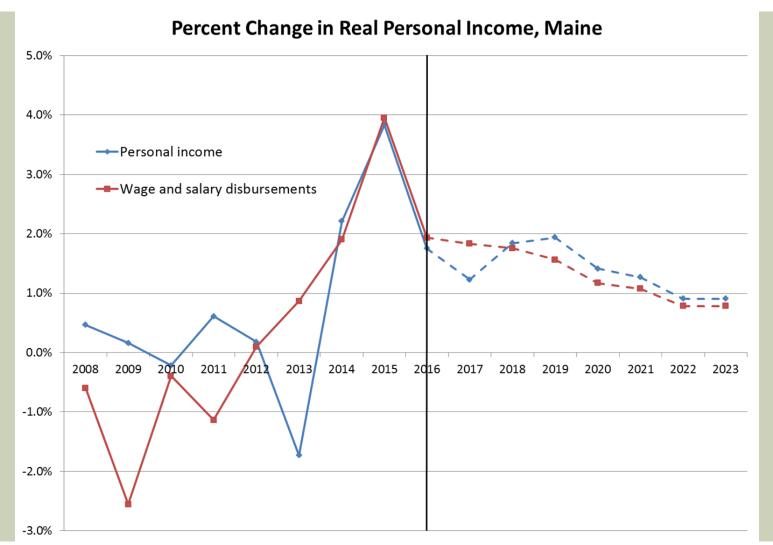
#### LINCOLN COUNTY IS LESS RELIANT ON WAGE AND SALARY INCOME

#### Major Components of Personal Income, 2016



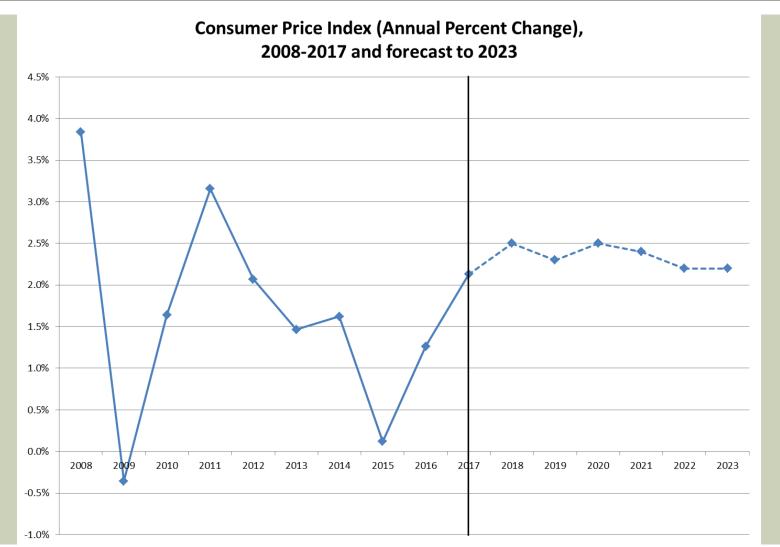
Source: U.S. Bureau of Economic Analysis

#### REAL PERSONAL INCOME IS FORECAST TO CONTINUE GROWING



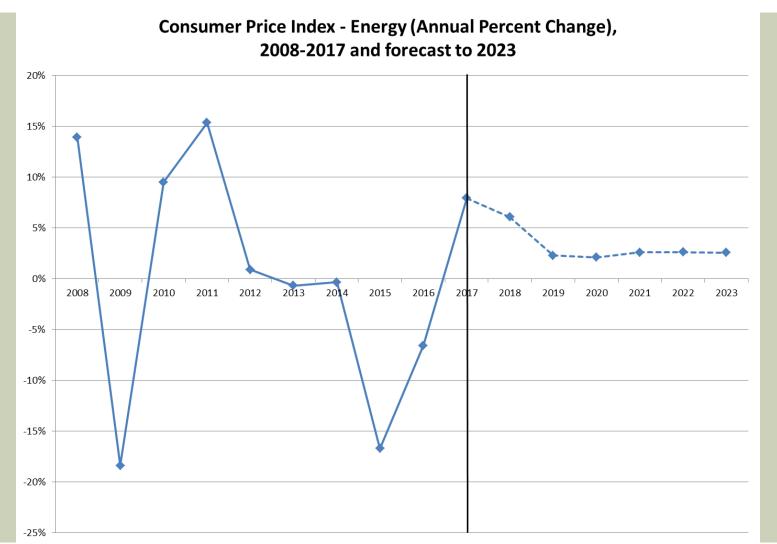
Sources: U.S. Bureau of Economic Analysis and Maine Consensus Economic Forecasting Commission (Feb. 1, 2018 report)

#### INFLATION IS FORECAST TO REMAIN BETWEEN 2.0% AND 2.5%



Sources: U.S. Bureau of Labor Statistics and Maine Consensus Economic Forecasting Commission (Feb. 1, 2018 report)

## ENERGY PRICES NOT EXPECTED TO SPIKE (BUT VERY DIFFICULT TO FORECAST)



Sources: U.S. Bureau of Labor Statistics and Maine Consensus Economic Forecasting Commission

#### SALES AND HOUSING



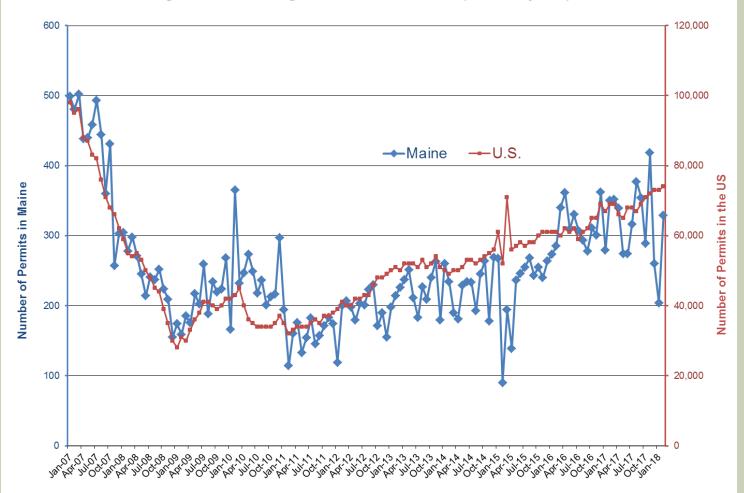
#### TAXABLE RETAIL SALES SAW STRONG GROWTH IN 2017

	% Change from	% Change last three
Maine Retail Sales	December 2016 to	months / same 3 month
	December 2017	period one year ago
Building Supply	8.5%	10.0%
Food Store	4.1%	4.5%
General Merchandise	8.9%	10.0%
Other Retail	-5.5%	-1.0%
Restaurant	4.1%	5.8%
Lodging	-7.3%	6.5%
Auto Transportation	-1.1%	3.7%
Total	2.2%	5.4%
Business Operating	0.4%	3.7%
Personal Consumption	2.5%	5.6%

Source: Maine Revenue Services

#### HOUSING PERMIT GROWTH TREND HAS LEVELED OFF IN MAINE

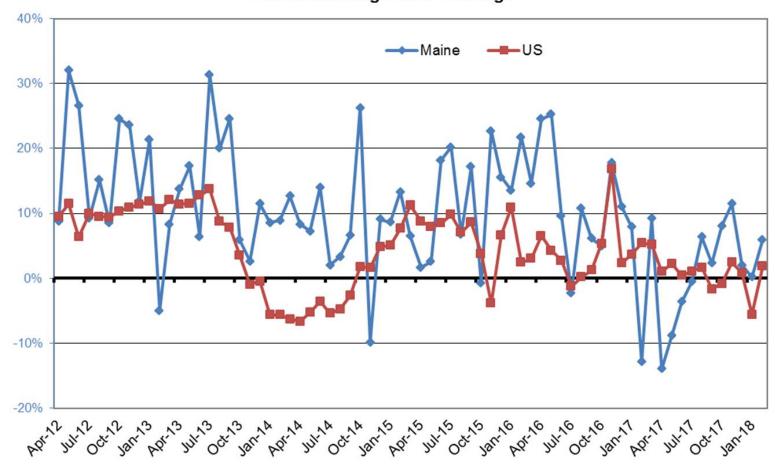
Single Unit Housing Permits Authorized (Monthly, SA)



Sources: U.S. Census Bureau via Federal Reserve Bank of Boston

#### GROWTH IN EXISTING HOME SALES IN MAINE HAS SLOWED

Single Family Existing-Home Sales, Percent Change from Year Ago




Sources: National Association of REALTORS® and Maine Association of REALTORS®

#### HOME PRICES HAVE RISEN ABOVE PRE-RECESSION LEVELS

Home Price Index: Federal Housing Finance Agency (Q1 1980 = 100) 900 800 700 MA RI 600 -ME VT 500 NH CT 400 US 300 200 100 0 Mar-07 Jul-07 Mar-08 Jul-08 Nov-08 Mar-09 90-lu l Nov-09 Mar-10 Jul-10 Nov-10 Mar-11 Jul-11 Nov-11 Jul-12 Mar-13 Jul-13 Vov-13 Jul-14 Mar-15 Jul-15 Nov-15 Mar-16 Jul-16 Nov-16 Mar-17 Jul-17 Nov-17 Vov-07 Mar-12 Nov-12 Mar-14 Nov-14

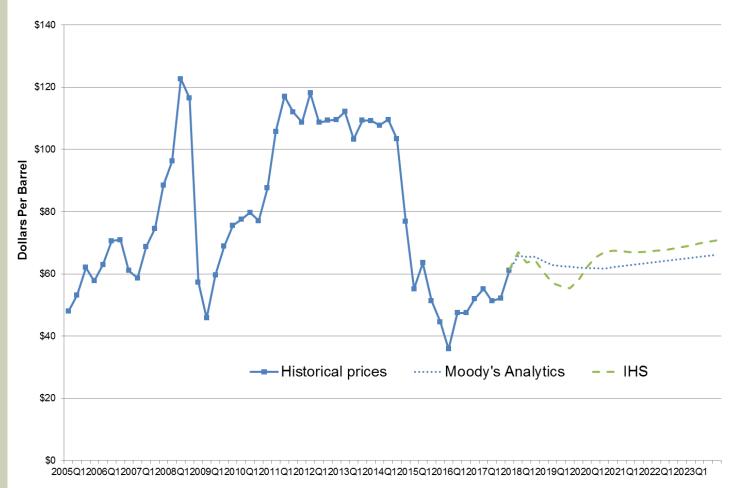
Source: Federal Housing Finance Agency, via Federal Reserve Bank of Boston

#### **ENERGY PRICES**



#### OIL PRICES INCREASES ARE EXPECTED TO LEVEL OFF THIS YEAR

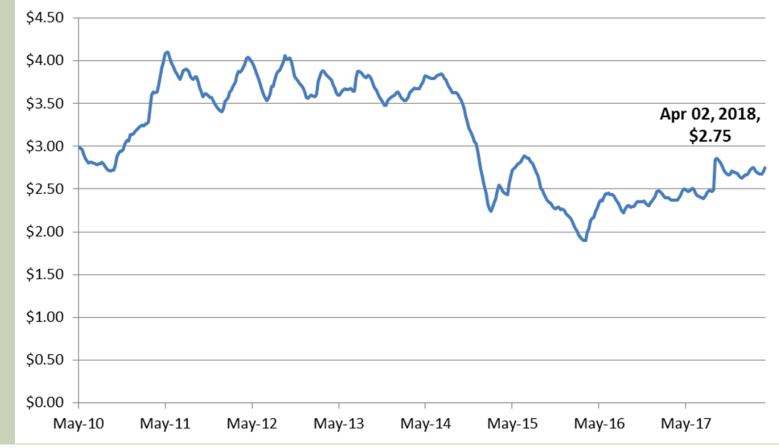
**Petroleum Crude Oil Price: Brent** 



Sources: U.S. Energy Information Administration and Moody's Analytics

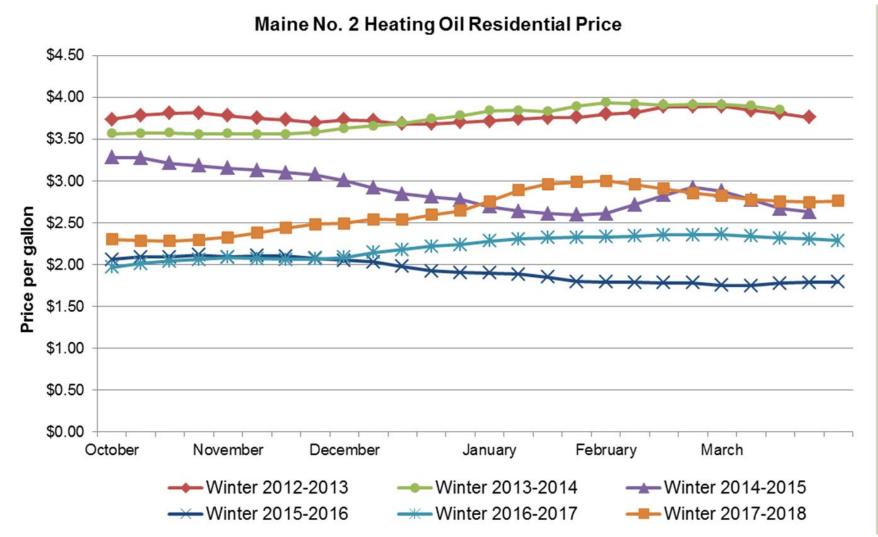
#### GASOLINE PRICES HAVE BEEN INCREASING GRADUALLY BUT REMAIN RELATIVELY LOW

#### Weekly New England Retail Gasoline Prices (Dollars per Gallon)



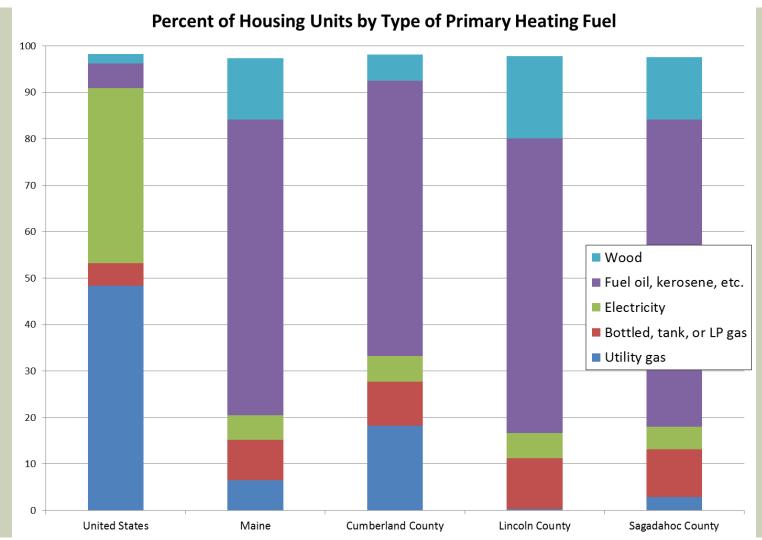
Source: U.S. Energy Information Administration

#### HEATING OIL PRICES ENDED THE SEASON SOMEWHAT HIGHER THAN THEY STARTED



Source: U.S. Energy Information Administration

#### MAINE HAS THE HIGHEST SHARE OF HOMES IN THE U.S. HEATED PRIMARILY WITH FUEL OIL



#### IN SUMMARY

- Maine's demographics are a challenge, but there are some signs of improvement
- Overall, the economy is in a pretty good place
- Region includes areas with strong economic growth as well as older populations
- Maine must continue to work on policies that will help the state compete for workers and businesses

#### **THANK YOU!**

#### **Further questions?**

#### Amanda Rector Maine State Economist Dept. of Administrative and Financial Services <u>amanda.rector@maine.gov</u> (207) 287-2873