# Addendum #1

This Addendum modifies, amends, and supplements designated parts of the Contract Documents, Specifications and Drawings for:

# Brewer Armory Telecom (IT) Room Repair Project - Project No: 23SR19-310-D4, Bid Number #23-029

Directorate of Facilities Engineering

28 August 2023

It shall be the responsibility of the Contractor to notify all Subcontractors and Suppliers for various portions of the work of any changes or modifications contained in this Addendum.

# **Specification Items:**

1. Specification Section 00 41 13, Bid Form-Stipulated Sum (Single-Prime Contract), <u>**Remove**</u> in entirety and <u>**Insert**</u> attached Specification Section 00 41 13, Bid Form-Stipulated Sum (Single-Prime Contract). Change is addition of Alternate Bid Item #1, Concrete pad for heat pump.

2. Specification Section 01 00 00, Administrative Provisions, **<u>Remove</u>** page 2 and <u>Insert</u> attached page 2, Specification Section 01 00 00, Administrative Provisions. Change is the addition of Alternate Bid Item #1, Concrete pad for heat pump. There is also a correction to Owner-furnished Products on this page: There are none.

# Drawing Items:

1. <u>Remove</u> Sheets C-101, M101 and M-501 and <u>Insert</u> attached Sheets C-101, M101 and M-501. All changes regard either the attachment of the mini-split condensate unit to the facility or its placement on a concrete pad immediately adjacent to the facility (ABI#1)

**Questions (Clarifications):** 

Q: Does the refrigerant need to be insulated and encased?

A: Yes

Q: Is there a vault with an alarm?

A: Yes there is a vault on the other side of the building with seismic sensors. When you core through the walls you will need to ask Unit to change alarm to test mode then back again or it will set off the alarm.

Q: Is the Fire system to be active during construction?

A: Fire alarms will need to be put into test mode during the daily work but operational and active again at the end of each day.

- Q: Is an escort required to be in the IT room?
- A: Yes an escort will be required when the IT room door is open with work crew in it.
- Q: Is the condensate going across the floor to the floor drain?
- A: Many options were discussed and MEARNG prefers a pipe to the floor drain with a protective cover over it as specified in the plans. Note 6 on sheet M-101. Changes can be proposed after the bid is awarded.
- Q: Does mounting exterior unit on concrete foundation wall trigger issues with Historic Society?
- A: TBD. MEARNG has reached out to the Historical Society for a determination. Design drawings have been revised to show painting of the unit to match the brick façade if the unit is allowed to be mounted on the wall.

An ABI has also been added to the design plans. ABI scope is to provide a concrete pad to mount the unit on if that turns out to be the Historical Society's determination.

Q: Re: Section 096519, paragraph 3.1, this reads to me that the GC is responsible to carry the cost to mitigate if the test results are not within range. Is this correct, or would we carry testing submission of results only and if the test are not in range a change order would be issued to do this work?

A: Per 096519-pg4: If a test fails Contractor would need to provide a corrective action plan based on the testing results. Testing should be done before non-returnable materials are ordered.

Attachments:

- 1. Specification Section 00 41 13, Bid Form-Stipulated Sum (Single-Prime Contract)
- 2. Specification Section 01 00 00, Administrative Provisions, page 2
- 3. Sheet C-101
- 4. Sheet M-101
- 5. Sheet M-501
- 6. Pre-Bidding Conference Minutes
- 7. Points of Contact List
- 8. Pre-Bidding Conference Attendee List

# 00 41 13 Contractor Bid Form

# Brewer Armory Telecom (IT) Room Repair Project 23SC19-310-D4

Bid Form submitted by: paper documents only to address below

**Bid Administrator:** 

*Ms. Sara Thompson* Directorate of Facilities Engineering Bldg. 7, Camp Keyes 194 Winthrop Street Augusta, Maine 04330

Bidder:

Signature:	
Printed name and title:	
~	
Mailing address:	
City, state, zip code:	
Phone number:	
Email address:	
State of incorporation,	
if a corporation:	
List of all partners, if a partnership:	

The Bidder agrees, if the Owner offers to award the contract, to provide any and all bonds and certificates of insurance, as well as Schedule of Values, Project Schedule, and List of Subcontractors and Suppliers if required by the Owner, and to sign the designated Construction Contract within twelve calendar days after the date of notification of such acceptance, except if the twelfth day falls on a State of Maine government holiday or other closure day, or a Saturday, or a Sunday, in which case the aforementioned documents must be received before 12:00 noon on the first available business day following the holiday, other closure day, Saturday, or Sunday.

As a guarantee thereof, the Bidder submits, together with this bid, a bid bond or other acceptable instrument as and if required by the Bid Documents.

BGS# 3231

# 00 41 13 Contractor Bid Form

1. The Bidder, having carefully examined the <u>Brewer Armory Telecom (IT) Room Repair Project</u> Project Manual dated <u>8 August 2023</u>, prepared by <u>Colby Company Engineering, LLC</u>, as well as Specifications, Drawings, and any Addenda, the form of contract, and the premises and conditions relating to the work, proposes to furnish all labor, equipment and materials necessary for and reasonably incidental to the construction and completion of this project for the **Base Bid** amount of:

		\$ .00
2.	Allowances <i>are not included</i> on this project. <i>No Allowances</i> <i>N/A</i>	\$ 0 <u>.00</u>

 Alternate Bids are included on this project. *Alternate Bids are as shown below* Any dollar amount line below that is left blank by the Bidder shall be read as a bid of \$0.00.

1	Concrete pad for heat pump	\$ <u>.00</u>
2	"not used"	\$ <u>.00</u>
3	"not used"	\$ .00
4	"not used"	\$ .00

- 4. Bid security *is required* on this project. If noted above as required, or if the Base Bid amount exceeds \$125,000.00, the Bidder shall include with this bid form a satisfactory Bid Bond (section 00 43 13) or a certified or cashier's check for 5% of the bid amount with this completed bid form submitted to the Owner.
- 5. Filed Sub-bids *are not required* on this project. If noted above as required, the Bidder shall include with this bid form a list of each Filed Sub-bidder selected by the Bidder on the form provided (section 00 41 13F).

- 4. Limit access to Owner's site, hours of operations are 7:00 A.M. 4:00 P.M.
- 5. The Contractor must work with each organization to gain access to certain area through-out the building. When the Contractor needs to gain access to certain areas, he must notify each organization seven working days in advance.
- 6. Due to the nature of some of the spaces involved with this project, an escort is required based upon where actual work is being performed. Contractor will advise the owner of any work required in these spaces at least seven (7) days in advance of work being performed in these spaces.
- 7. Coordinate use of premises under direction of Owner.
- 8. The Contractor shall be responsible for his/her security in Construction Area until substantial completion. The contractor shall coordinate security of Building with Owner.
- 9. Winter Conditions N/A
- E. Owner Occupancy
  - 1. Owner will occupy surrounding areas during entire period of construction, to conduct Owner's normal operations. The Contractor shall cooperate with Owner to minimize conflict to the Owner's operations.

F.	Owner-furnished Products:	N/A
G.	Schedule of Allowances:	ABI#1: Concrete pad for heat pump.
H.	Alternate Bids:	Not Used

- I. Unit Prices:
- J. Applications for Payment:

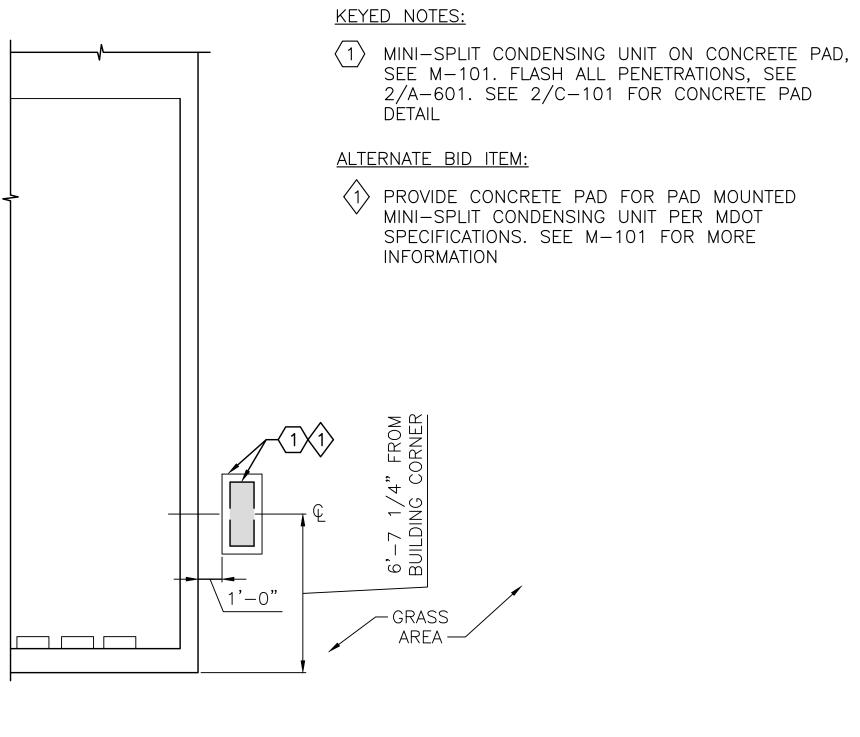
1. Submit One (1) copy of each application under procedures of 00 72 13 Section 31, on B.G.S. Form "Application for Payment, 00 62 76 and 00 62 76.01", revised 4 May 2021.

K. Coordination:

1. Work of this Contract includes coordination of the entire Work of the Project.

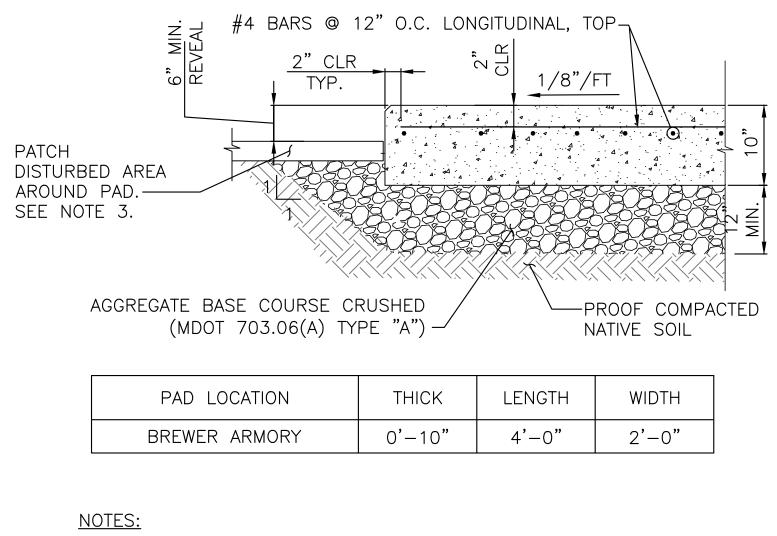
2. Coordinate work with all utilities. Interruption of services shall be coordinated with an appropriate official at the facility to minimize the disruption of operations within the facility.

3. Coordinate the work of equipment and material suppliers and subcontractors.



ABI#1 CONCRETE PAD MOUT C-101 SCALE: 1/4" = 1'-0"

PROVIDE CONCRETE PAD FOR PAD MOUNTED MINI-SPLIT CONDENSING UNIT PER MDOT SPECIFICATIONS. SEE M-101 FOR MORE



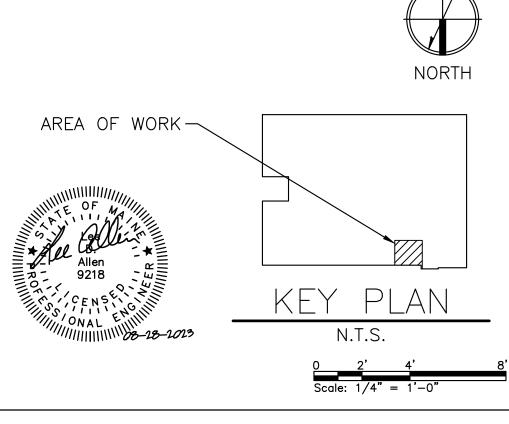
- 1. CONCRETE MUST BE 4,500 PSI WITH 6% AIR ENTRAINMENT
- 2. PROVIDE A BROOM FINISH, AND  $\frac{3}{4}$ " Chamfered edges
- 3. DISTRURBED AREA PATCHING:

3.1. GRASSED AREAS MUST BE LEVELED WITH COMPACTED NATIVE SOIL AND RECEIVE A MIN OF 4" OF LOAM AND SEED.

INTED	UNIT
	A-101

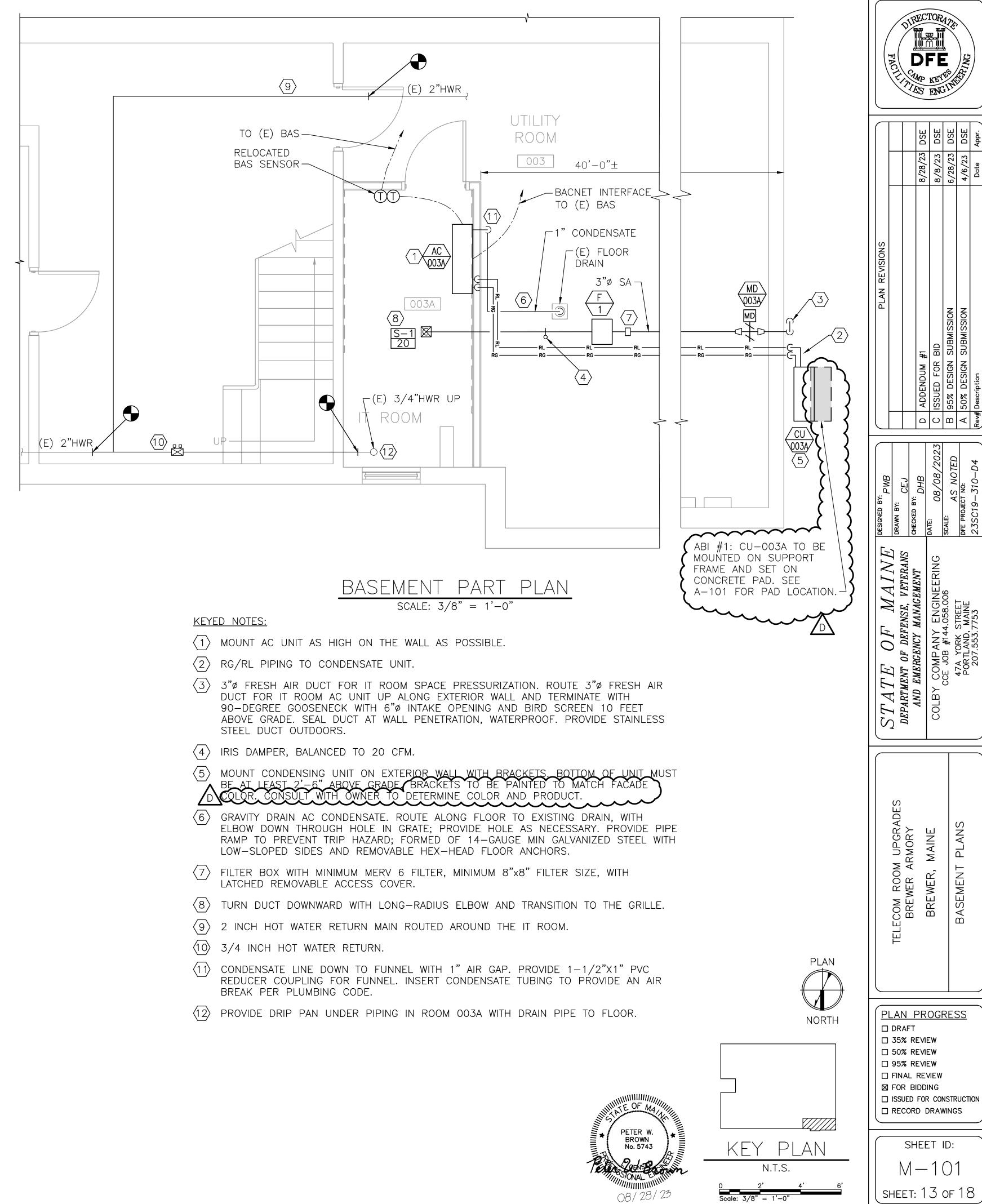
TYPICAL CONCRETE PAD DETAIL C-101 SCALE: NTS

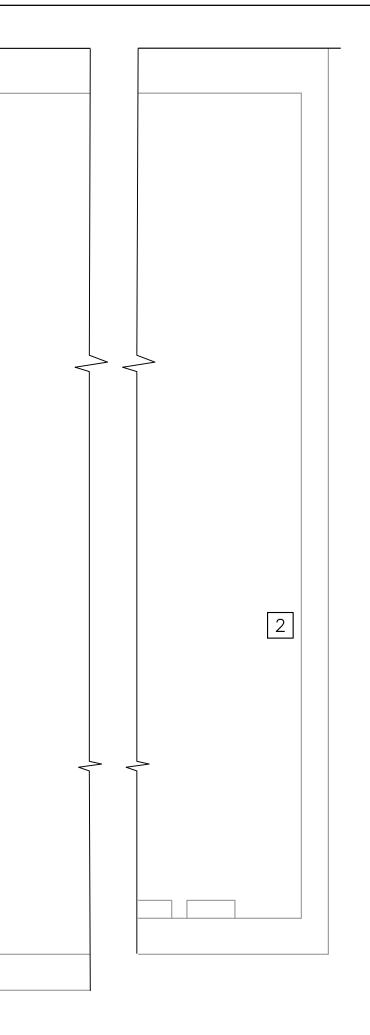
	/<	JIP	<u>.</u>       (			$\langle \rangle$		
	FACILY			KEY	ES	NI NC		
			DSE	DSE	DSE	DSE	Appr.	
			8/28/23 D		6/28/23 D	4/6/23 D	Date Ap	
					9			
ISIONS								
PLAN REVISIONS					Z	Z		
			Ц	BID	B 95% DESIGN SUBMISSION	A 50% DESIGN SUBMISSION		
			D ADDENDUM #1	C ISSUED FOR BID	S% DESIGN	2% DESIGN	Rev# Description	
							Rev# De	
DSE			LDA	08/08/2023	AS NOTED	ö	10-D4	
Designed By:	DRAWN BY:	CHECKED BY:		date: 08,	SCALE:	DFE PROJECT NO:	23SC19-310-D4	
						1		
OF MAINE	TATTY IN TO TTY IN TARENAL VEREDANS	177 A '7 CM	AND EMERGENCI MANAGEMENI	COLBY COMPANY ENGINEERING	058.006	IREE I AAINE	753	
	C	שיושע יוט	KULNUI M	MPANY	JOB #144.	PORTLAND, MAINE	207.553.77	
STATE	DAPTNENT		AND EME	OLBY CC	CCE	4 4 0		
				Ŭ				)
						AIL		
	GRADES	JRY	l	ZF		AND DET		
	ROOM UF	BREWER ARMORY		BKEWEK, MAINE		D PLAN		
	TELECOM ROOM UPGRADES	BREWI		ДҚТ <		CONCRETE PAD PLAN AND DETAIL		
	Ш					CONC		
	LAN		PR	OGI		<u>SS</u>		
	DRA 35% 50% 95%	SR SR	EVI	ΞW				
	FIN/ FOR	AL 8 Bi IED	RE IDDI FOF	VIEW ING R COI			ION	
	REC							
    S	HEE			10		18	3	

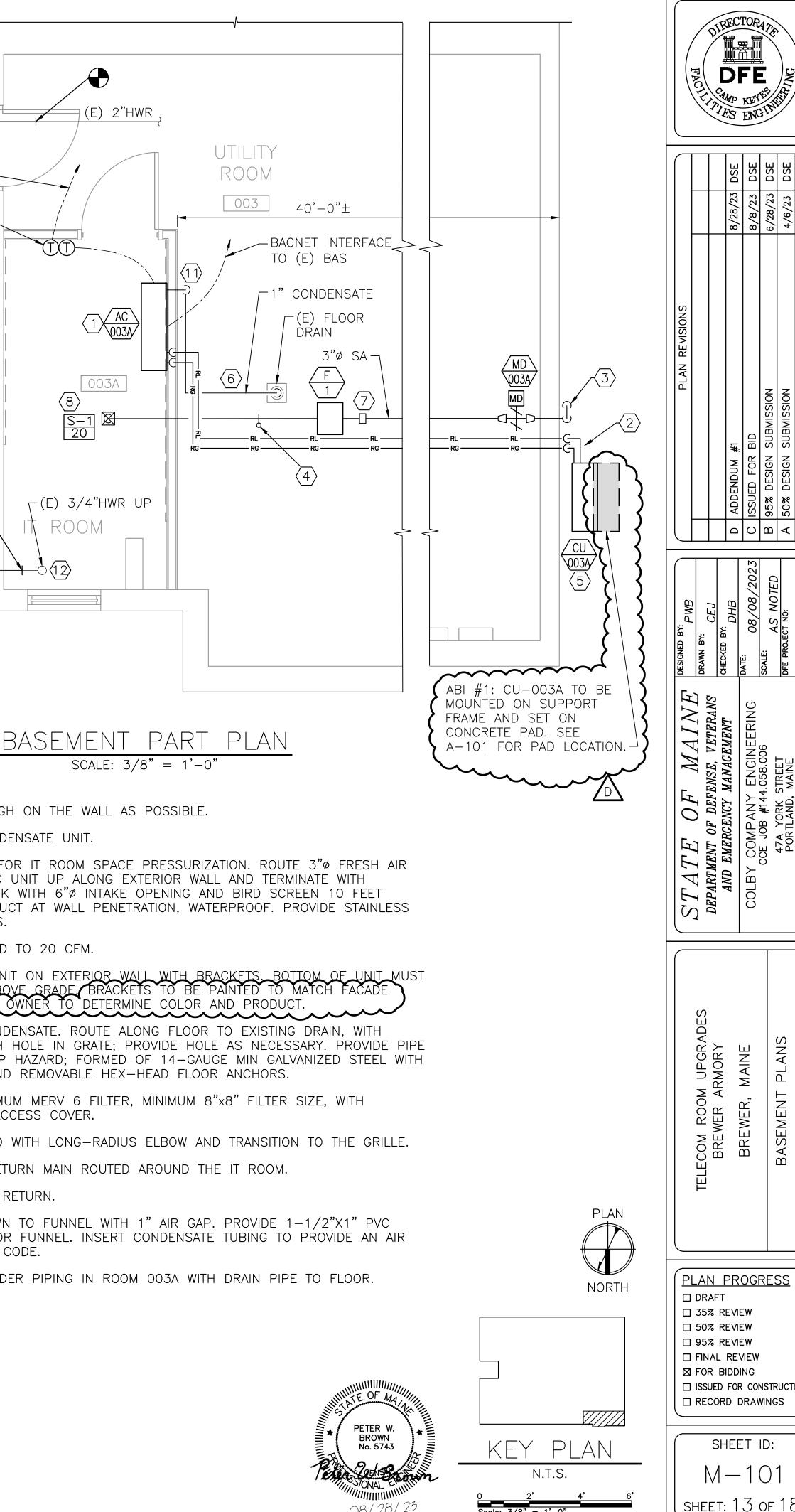


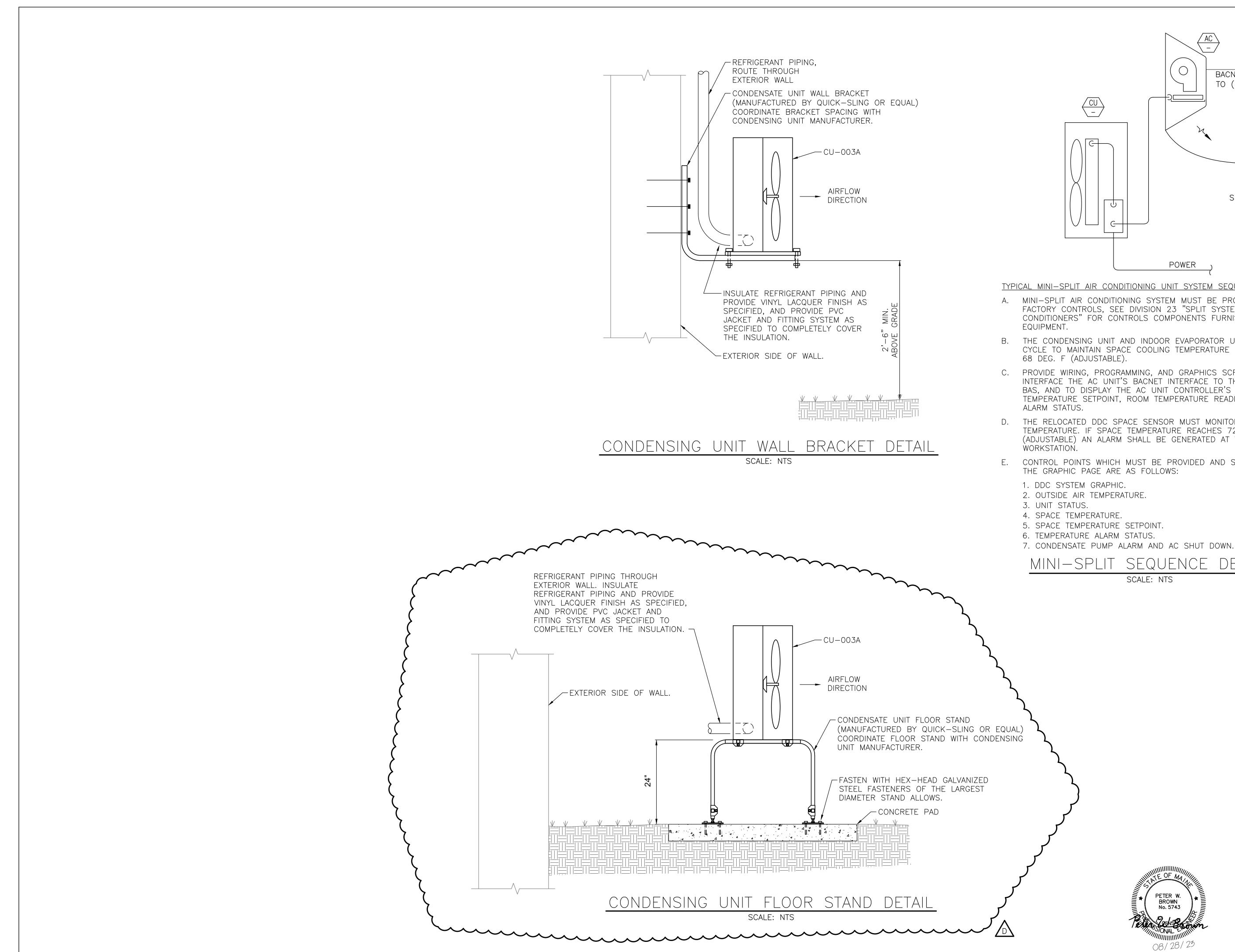
PLAN

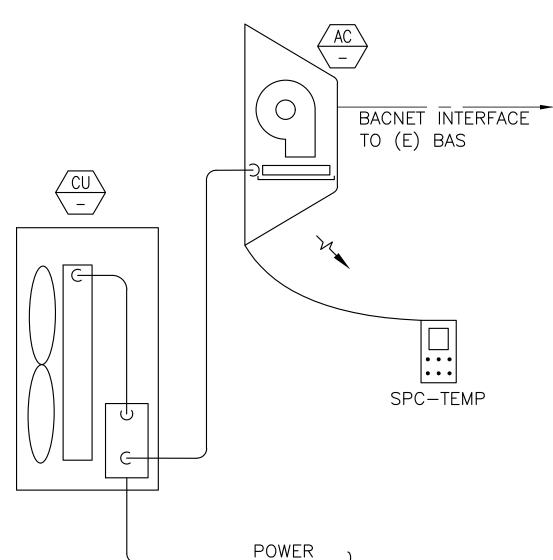
		(E)	<u>2"HWR</u>
			UTILITY ROOM 003 3 
			A
(E) 2"HWR		T FOOM	3/4"HWR UP
			PART PLAN
DEMOLITION KEYED NO		SCALE: 3/8" = 1'- For new pipe inst	
1REMOVE PORTION2CORE DRILL SLE CONDUIT AND DU SEISMIC ALARMS3REMOVE AND STO	<u>OTES:</u> N OF 2 INCH HWR. PREPARE EVES THROUGH EXTERIOR WAI UCT. COORDINATE WITH THE P BEFORE CORE DRILLING. ORE BAS TEMPERATURE SENS	FOR NEW PIPE INST L FOR REFRIGERAN ROJECT MANAGER A	ALLATION. F PIPING, BOUT THE
1REMOVE PORTION2CORE DRILL SLE CONDUIT AND DU SEISMIC ALARMS	<u>OTES:</u> N OF 2 INCH HWR. PREPARE EVES THROUGH EXTERIOR WAI UCT. COORDINATE WITH THE P BEFORE CORE DRILLING. ORE BAS TEMPERATURE SENS	FOR NEW PIPE INST L FOR REFRIGERAN ROJECT MANAGER A	ALLATION. F PIPING, BOUT THE
1REMOVE PORTION2CORE DRILL SLE CONDUIT AND DU SEISMIC ALARMS3REMOVE AND STO	<u>OTES:</u> N OF 2 INCH HWR. PREPARE EVES THROUGH EXTERIOR WAI UCT. COORDINATE WITH THE P BEFORE CORE DRILLING. ORE BAS TEMPERATURE SENS	FOR NEW PIPE INST L FOR REFRIGERAN ROJECT MANAGER A	ALLATION. F PIPING, BOUT THE
1REMOVE PORTION2CORE DRILL SLE CONDUIT AND DU SEISMIC ALARMS3REMOVE AND STO	<u>OTES:</u> N OF 2 INCH HWR. PREPARE EVES THROUGH EXTERIOR WAI UCT. COORDINATE WITH THE P BEFORE CORE DRILLING. ORE BAS TEMPERATURE SENS	FOR NEW PIPE INST L FOR REFRIGERAN ROJECT MANAGER A	ALLATION. F PIPING, BOUT THE
1REMOVE PORTION2CORE DRILL SLE CONDUIT AND DU SEISMIC ALARMS3REMOVE AND STO	<u>OTES:</u> N OF 2 INCH HWR. PREPARE EVES THROUGH EXTERIOR WAI UCT. COORDINATE WITH THE P BEFORE CORE DRILLING. ORE BAS TEMPERATURE SENS	FOR NEW PIPE INST L FOR REFRIGERAN ROJECT MANAGER A	ALLATION. F PIPING, BOUT THE
1REMOVE PORTION2CORE DRILL SLE CONDUIT AND DU SEISMIC ALARMS3REMOVE AND STO	<u>OTES:</u> N OF 2 INCH HWR. PREPARE EVES THROUGH EXTERIOR WAI UCT. COORDINATE WITH THE P BEFORE CORE DRILLING. ORE BAS TEMPERATURE SENS	FOR NEW PIPE INST L FOR REFRIGERAN ROJECT MANAGER A	ALLATION. F PIPING, BOUT THE











TYPICAL MINI-SPLIT AIR CONDITIONING UNIT SYSTEM SEQUENCE:

A. MINI-SPLIT AIR CONDITIONING SYSTEM MUST BE PROVIDED WITH FACTORY CONTROLS, SEE DIVISION 23 "SPLIT SYSTEM AIR CONDITIONERS" FOR CONTROLS COMPONENTS FURNISHED WITH

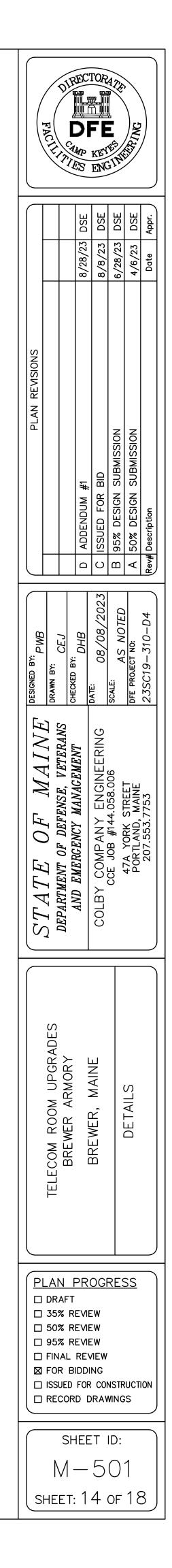
THE CONDENSING UNIT AND INDOOR EVAPORATOR UNIT SHALL CYCLE TO MAINTAIN SPACE COOLING TEMPERATURE SETPOINT OF

C. PROVIDE WIRING, PROGRAMMING, AND GRAPHICS SCREEN TO INTERFACE THE AC UNIT'S BACNET INTERFACE TO THE EXISTING BAS, AND TO DISPLAY THE AC UNIT CONTROLLER'S TEMPERATURE SETPOINT, ROOM TEMPERATURE READING, AND

THE RELOCATED DDC SPACE SENSOR MUST MONITOR SPACE TEMPERATURE. IF SPACE TEMPERATURE REACHES 72 DEG. F (ADJUSTABLE) AN ALARM SHALL BE GENERATED AT THE DDC

CONTROL POINTS WHICH MUST BE PROVIDED AND SHOWN ON THE GRAPHIC PAGE ARE AS FOLLOWS:

MINI-SPLIT SEQUENCE DETAIL



# PROJECT NAME: BREWER ARMORY IT ROOM REPAIR PROJECT 23SC19-310-D4 DATE: 17 AUGUST 2023 @ 11 AM LOCATION OF MEETING: BREWER ARMORY

## A. Attendees

Record names of each individual and their entity.

- Critical that everyone signs the pre bid attendance sheet and that the information is legible.
- Owner (DVEM)
- Owner's Representative: Paul R. Lapointe DFE Facilities Project Manager Consultant (Colby Company Engineering CCE)
  - Ms. Darlene Estabrook Project Manager
  - Mr. Jason Beaulieu. P.E.
- Unit: 172 Infantry Company (Mountain)
  - SFC Kyle Bartman (not available)

General Contractors Subcontractors Commissioning agent: N/A Bureau of General Services (BGS) – BGS PM is Mr. Deane Rykerson, Architect Other State agencies: N/A

- B. General Information on the Bid Process
  - Note requirement for attendance at this conference for eligibility to bid.
  - Bids are due NLT 2:00 pm, 31 August 2023. Bids must be hand carried to DFE, 194 Winthrop Street, Augusta, Maine
  - Deadline for questions is 3 pm, Thursday, August 24, 2023. All questions must be in writing.
  - Note bid security is required for bid submission. Payment and performance bonds are required for contract.
  - Address means of access to bidding documents, including Addenda: See Notice to Contractors, bidding documents.
  - Note bidder's responsibility to review all project requirements.
  - Technical questions go to the AE.
  - Bidding questions are directed to the contract grant specialists.
  - DFE PM is to be copied on all correspondence.
  - See POC list attached.

- C. Specific Information on the Project
  - Bidders to note all insurance requirements, including Builder's Risk insurance (N/A)
  - Review the overall scope of work. Renovate existing IT room to UFC standards.
  - Note parking requirements-TBD.
  - Note lay-down areas, location for trailers-TBD.
  - Address access to the facility, if needed Unit personnel
  - Define work hour restrictions M-F 7am-4pm unless a compressed manning schedule is in effect.
  - No work to be performed on weekends, state/federal holidays.
  - Note the project schedule: May start upon receipt of a signed contract. Substantial completion is 31 January 2024; Final Completion is 15 February 2024. Contract expiration date is 31 March 2023.
  - Any utility interruptions require a 72 hours' notice and permission from the Owner.
  - State the roles of each entity:
    - DFE PM is responsible for everything that happens or fails to happen on the project. Manages project funding and contract modifications.
    - o AE:
      - o Reviews all submittals, substitutions and RFI's.
      - Issues clarifications regarding project contract specifications and drawings.
      - Creates as built drawings and ensures that project closeout requirements are met.by the contractor.
    - o Unit:
      - Provide reasonable access to the facility.
      - Informs DFE PM of any issues.
    - GC:
      - Responsible for the actions of all contractor and subcontractor personnel.
      - Provide information for background checks.
      - Inform Owner and AE of any discrepancies between the contract documents and existing conditions.
      - Ensures project schedule is maintained. Informs Owner and AE of any changes to the schedule.
  - Tour the site and facility; note other pre-bid possibilities for access if any.
  - Conclude the tour.
  - Record questions and answers from this conference in the next Addendum

POINTS OF CONTACT: Brewer Armory IT Room Repair Project

PROJECT NUMBER: 23SR23-310-D4

- 1. All technical questions to be directed to the AE.
- 2. All bidding questions to be directed to the contract Grant Specialist
- 3. All other questions to be directed to the DFE Project Manager.
- 4. DFE PROJECT MANAGER IS TO BE COPIED ON ALL CORRESPONDENCE.
- 5. ALL QUESTIONS WILL BE IN WRITING

### DFE PROJECT MANAGER

PAUL R. LAPOINTE, FACILITIES PROJECT MANAGER PHONE (207) 430-6329 EMAIL: <u>PAUL.R.LAPOINTE.NFG@ARMY.MIL</u>

### <u>AE FIRM:</u>

COLBY COMPANY ENGINEEERING (CCE) DARLENE ESTABROOK: PROJECT MANAGER EMAIL <u>darlenee@colbycoengineering.com</u>

### DFE CONTRACT GRANT SPECIALISTS

SARA THOMPSON PHONE: (207) 430-5223 EMAIL: <u>SARA.THOMPSON@MAINE.GOV</u>

WENDY DAY PHONE: (207) 430-5694 EMAIL: WENDY.L.DAY@MAINE.GOV

PLEASE DO NOT SEND TECHNICAL PROJECT QUESTIONS TO THE CONTRACT GRANT SPECIALISTS

	Pre B Brewer Arm	Pre Bid Attendance sheet Brewer Armory IT Room Repair Project	neet air Project
	Fill out Compl	Fill out Completely and Please Print Clearly	Print Clearly
Project Number 23SC19-310-D4	Bid Number 23-029 August 17, 2023 @ 11 am Incomplete or illegible information may exclude you from bidding	formation may e	August 17, 2023 @ 11 am <i>cclude you from bidding</i>
Company name Mailing address	Attendee Name	Phone #	e-mail
Ganneston Construction	Mika Mulahy	717-7444	Mmulcahy @ Gannestorconstruction, com
Grey Pinkham 41 Freedom Park Hermon, Mer 04401	1	852-9550	Greg Pinkham 852-9550 Spinkham@Smcinc. Net
Ruster Truerd 2 p.o. 82x 688 Stowner me 6897 (		299-4447 474-5829	Rusty @ Travers Electric. Com Scottle Travers Electric. Com
Brewer, ME	Spencer Hunnicell 207 399	207 399 6581	shunne de ll@nickeday.com
-b	JACOR WARTAYAD	814 0420	3 Acozs when my gerning proved with them c in
			ч.

,