Common Room Layouts at the Maine Agricultural Trades Show

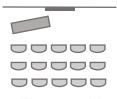


This guide is designed to help applicants and participants understand conference and meeting room layout choices, plus the general layouts of the Listening Post and "Maine" Stage. Participants selected to join the show may be able to make special requests for individual situations. → Read more online






Greatest capacity for attendees in a space.



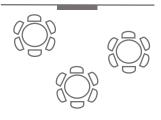
Theater with presentation panel

Default set up plus a head table for a panel of 3-5 people.

Minimal capacity reduction.

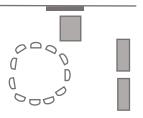


Ideal for lectures and courses where attendees benefit from real-time review of course materials. Reduces spacing capacity in half.



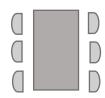
Seated Rounds

Best for those needing catering or setting up workshops.



Head table for A/V, side tables, circle of inward facing chairs

Best for interactive sessions. Subject to day of service charges for changeovers, depending on space.

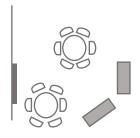



Meeting

Best for private meetings, focus groups, etc. Subject to day of service charges for changeovers, depending on space.

Listening Post

Low cost, volunteer supported resource hub, near main lobby entry





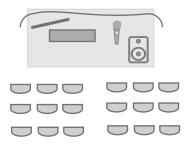
Business Advising Area

888 \$28



The "Maine" Stage

- Located in auditorium
- A/V: projector, screen, microphone. Selected participants BYO devices and connectors, materials.



Updated August, 2023