

STATE OF MAINE PUBLIC UTILITIES COMMISSION

> Harry Lanphear ADMINISTRATIVE DIRECTOR

Philip L. Bartlett, II CHAIRMAN

Patrick Scully Carolyn C. Gilbert COMMISSIONERS

CASD MEMO 2024-01

- To: All Electric and Natural Gas Utilities
- From: Kathleen Poetzsch, Kuthleen Pretzich Secretary, Consumer Assistance and Safety Division (CASD)
- Date: January 5, 2024

Re: Reminder to File 2023 Annual Credit and Collection Report / Procedure for Filing

This memo is a reminder that all electric and natural gas utilities must file the **2023 Annual Credit and Collection Report** by **February 15, 2024**. The period covered by the report would be from January 1 through December 31, 2023.

All utilities must file annual credit and collection reports using the Commission's Case Management System (CMS). In order to file the report, utilities must be registered users.

Included with this memo are the following:

- Instructions for becoming a registered user (if you are not currently registered).
- Instructions for filing your annual credit and collection report.

A copy of the 2023 report form to submit is available on the PUC's website, at the following link, under Forms for Utilities: <u>https://www.maine.gov/mpuc/online-services/forms-applications</u>.

If you have any questions, please contact me, at 207-287-4940 or by e-mail at: <u>kathy.poetzsch@maine.gov</u>. Thank you.

How do I Register to Participate in Cases in the New Electronic Case Filing Application?

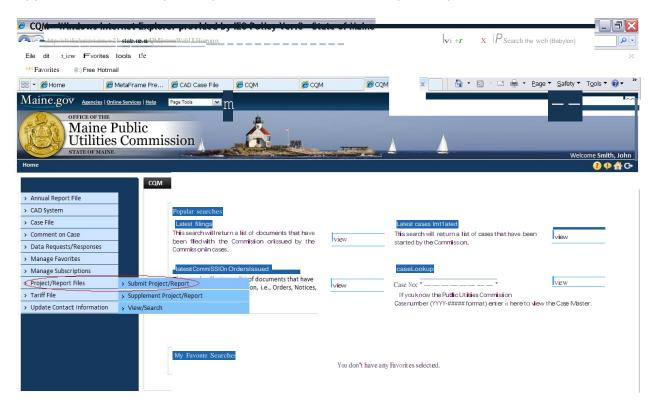
If you are participating in a case at the MPUC now, there are steps you should take when the new Electronic Case Filing Application becomes effective.

- First, register as a User. Click on the Registered Users button on the MPUC web page, then click on New User Registration. Fill in the fields, considering the following:
 - Required fields are denoted by red asterisks.
 - User IDs must be at least 8 characters long and cannot have spaces
 - Passwords must be at least 8 characters long and must include numbers, at least one Upper Case Letter, and at least one special character
 - The first Company/Organization field is the company you work for (which may not be the company you represent for PUC purposes)
- The Representing Company/Organization field is for the company you represent. This is not required except that if you will be filing in cases as representing a company or companies, then you will need to add those companies to your profile.
 - To populate your profile with the companies that you represent, click the "Add" hyperlink. All regulated utilities will be available to choose from. The window allows you to add criteria to shorten the list to select from, such as utility type, the first few letters of the company name, etc. Check the box next to the company(ies) you wish to add and click on the select button.
 - If you represent an organization that is not a utility, you may choose "Other" and "Other" as the Industry Type and Subtype, and search for your organization. If it is not present, call the Commission at 287-3831 and ask that it be added.
 - You may add more than one company or organization. You may return to the screen in the future to add more companies/organizations or to remove them.
- The Registration screen requires the use of SPAM proof software called reCAPTCHA, so you will have to enter the two odd words presented to you in order to complete the registration process. If you cannot read one or more of the words, click on the refresh icon on the top right to get a new pair of words until you can read both.
- After submitting your registration you will receive an email notification with a hyperlink and instructions. You must go to the hyperlinked page and confirm your registration. (if clicking on the hyperlink does not work in your email system, copy and paste it into your browser's URL field to go to the confirmation screen. Once this is done you will be registered to submit documents into the new application.
- Next, put yourself on the "Notification List" for each case you are participating in. To do
 this, again click on the Registered User button and log in using your User ID and
 password. Click on Manage Subscriptions. Partway down the screen, click on Subscribe
 to Case Notification List.
- On the next screen, enter the case number you are participating in. Click in all three boxes to receive notification of all filings made in the case. Hit Subscribe.
- The Lead MPUC staff person in the case will be alerted that you have completed this process.

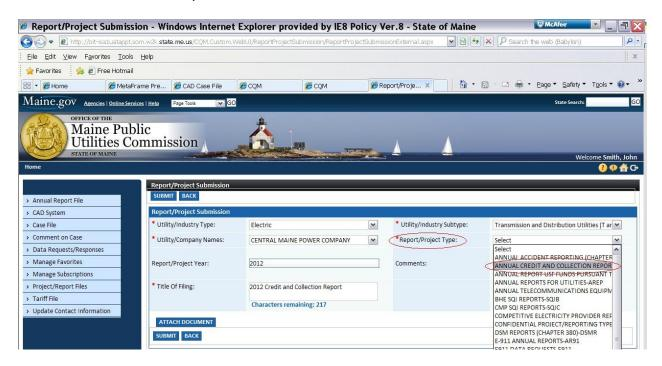
How to File an Annual Credit and Collection Report

Please Note: the PUC's updated link to reach the report filing section of our new website is: <u>https://www.maine.gov/mpuc/online-services/forms-applications</u>

Once you have logged in using your Username and Password, the screen below will appear. Click on Project/Report Files then Submit Project/Report



After clicking Submit Project/Report, the screen below will appear. All of the required fields must be completed in order to file report. On this screen, you will choose Annual Credit and Collection Report

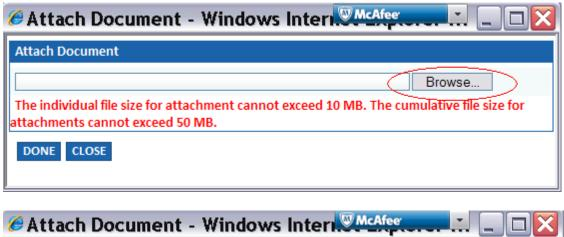


You must attach your saved report on this screen.

🖉 Report/Projec	t Submission - Windows Interr	net Explorer pr	ovided by IE8 Po	licy \	/er.8 - State o	of Maine	W McAfee	
💽 🗢 🖻 http://o	iit-isa1uatappt.som.w2k. state.me.us /CQM.Custr	om.WebUI/ReportProje	tSubmission/ReportProje	ctSubmis	ssionExternal.aspx	v 🔊 4,	🗴 🔎 Search the web (Babylon)	- ۹
Eile Edit View Fa	vorites <u>T</u> ools <u>H</u> elp							×
🙀 Favorites 🛛 🙀 🙋	🔋 Free Hotmail							
88 • 🏈 Home	🏉 MetaFrame Pre 🏾 🏉 CAD Case File	CQM	CQM	<i>€</i> R	eport/Proje ×	- 🙆	🔊 – 🖃 🖶 🕶 Bage 🕶 Safety	▼ T <u>o</u> ols ▼ 🔞 ▼
Maine.gov Are	encies Online Services Help Page Tools 🗸	GO					State Search	u GC
OFFICE Ma Uti	of the ine Public lities Commission	态		7		▲ .	w	elcome Smith, John
nome	22 ×							
	Report/Project Submission	on						
> Annual Report File	SUBMIT BACK							
> CAD System	Report/Project Submission	DN						
> Case File	* Utility/Industry Type:	Electric		~	* Utility/Industry	y Subtype:	Transmission and Distribution U	tilities (T ar 💌
> Comment on Case	* Utility/Company Names:	CENTRAL MA	INE POWER COMPANY	~	*Report/Project	Type:	ANNUAL CREDIT AND COLLECTI	ION REPOR 🗸
> Data Requests/Respo	nses							
> Manage Favorites	Report/Project Year:	2012			Comments:			
> Manage Subscriptions							Characters remaining: 250	
> Project/Report Files	* Title Of Filing:	2012 Credit ar	nd Collection Report					
> Tariff File		Characters re	emaining: 217					
> Update Contact Infor								
	ATTACH DOCUMENT							
	SUBMIT BACK							

After clicking Attach Document, the following pop up window will appear. By clicking Browse, you will be allowed to search the documents on your computer for the saved

Annual Credit and Collection Form. Once you have located the form and clicked open, you will click Done on the Attach Document Window.



Attach Document
C:\Documents and Settings\Shawn.C.Brooks\Desktop\Document.pdf Browse
The individual file size for attachment cannot exceed 10 MB. The cumulative file size for attachments cannot exceed 50 MB.
DONE CLOSE

Once your attached form is showing in the grid on the screen, click Submit.

Report/Project	Submission -	Windows Inte	rnet Explorer p	rovided by IE8 Po	olicy V	er.8 - State o	f Maine	W McAfee	
🗿 🕤 🔻 🖉 http://oit-	isa1uatappt.som.w2k.	.state.me.us/CQM.Cu	stom.WebUI/ReportPro	jectSubmission/ReportProje	ctSubmiss	sionExternal.aspx	v 🛛 4	🗙 🔎 Search the web (Babylon)	Q
<u>Eile E</u> dit ⊻iew F <u>a</u> vo	rites <u>T</u> ools <u>H</u> elp								2
🖕 Favorites 🕴 👍 🔊	Free Hotmail								
🔠 🔹 🌈 Home	🧭 MetaFrame Pre	e 🌈 CAD Case Fi	le 🏾 🏀 COM	СОМ	<i>€</i> Re	port/Proje ×	∂ •	🔊 - 🖃 🖶 - Page - Safety	• Tools • 🔞 •
Maine.gov Agenc			v GO					State Search	n: G
office of Main	ne Public ties Comn		Å			<u> </u>	\wedge	W	elcome Smith , Johr
Home									eicome sinich, John
		Port/Project Submis	sion						
> Annual Report File									
> CAD System		port/Project Submis	Participante -						
> Case File		Utility/Industry Type:	Electric		~	* Utility/Industry	Subtype:	Transmission and Distribution U	tilities (T ar 💌
 Comment on Case 		Utility/Company Nam	ES: CENTRAL N	IAINE POWER COMPANY	 Image: A start of the start of	*Report/Project 7	Гуре:	ANNUAL CREDIT AND COLLECT	ION REPOR
> Data Requests/Respons	es								
 Manage Favorites 	Re	eport/Project Year:	2012			Comments:			
> Manage Subscriptions								Characters remaining: 250	
> Project/Report Files		Title Of Filing:	2012 Credit	and Collection Report					
> Tariff File			Characters	remaining: 217					
> Update Contact Information				and a state of the					
		ATTACH DOCUMENT							
		#	File Name					Size	
	1	L (Document.pdf			3.01 MB	×		
		SUBMIT BACK							

Once you click Submit, you will get the following confirmation message.

